



GREAT TASTE FOR GREAT FANS.

THE OFFICIAL BEER SPONSOR OF THE MINNESOTA VIKINGS.





VIKINGS STEP UP COMMITMENT TO ENVIRONMENT

In conjunction with the NFL's Green Team, the Vikings will be unveiling an organization-wide initiative this fall dedicated to helping sustain our environment and using renewable energy resources.

The Minnesota Vikings are committed to developing sustainable business practices, utilizing renewable energy sources and implementing environmentally-conscious programs in an effort to lessen our tax on the environment and improve the quality of life in Vikings Country. It is our corporate responsibility as a global citizen to:

- · Accept our responsibility to help preserve and replenish our environment
- Educate ourselves and others on the environmental issues we are facing
- Evaluate our consumption of natural resources and energy expenditures
- · Develop reasonable alternatives and solutions to bring about a positive change to our impact on the environment

Renewable/Sustainable Stadium Proposal

One goal behind the Vikings new stadium proposal is to create an environmentally-responsible venue by leveraging existing infrastructure and land, implementing green initiatives and becoming the first LEED-certified NFL stadium. By selecting the current Metrodome site, existing materials can be reused, as can current transportation systems and utility infrastructure. Two opportunities for the new stadium include:

- · Re-using the crushed concrete from the Metrodome alone would save nearly 10,000 truckloads of new concrete.
- The unique angle of the proposed retractable roof will be designed to accommodate future Photovoltaic technology (solar panels).

Modular Green Roof at Winter Park

Plastic trays with plants have been placed in front of the air conditioning intake on top of the Winter Park practice facility as an energysaving measure. The plants create a cooler environment on the roof so that the air conditioning intake temperature in the summer months is around 80 degrees instead of the normal 120 degrees it is without the plants. The result is less energy used during the months when the facility needs to be cooled, which in turn decreases costs and protects the environment.

2009 Media Guide Page Reduction

The 2009 Minnesota Vikings Media Guide is 52 less pages than last year's guide and the Vikings printed 3,000 fewer media guides this year. The net result is 156,000 fewer pages and 78,000 fewer sheets of paper used.

Zero-Waste Playground Build

The Vikings helped take some "green" ideas off site with the 4th Annual Minnesota Vikings Playground Build in June, 2009. With the help of Toro Company and KaBOOMI, the Vikings participated in a zero-waste playground build at Crestview Elementary School in Brooklyn Park. All materials from the old playground were reused or recycled and all unused material during the build was also recycled.

Waste-Reduction Recycling Program

A recycling program has been instituted at Winter Park that has reduced waste output by 67 percent.

New Lighting System

T5 fluorescent lights have replaced the metal-halide lights used at the facility since 1991, resulting in a 30 percent decrease in energy costs. The new lights also have increased brightness and longevity.

Use of Sustainable Earth Cleaning Products

Corporate Express, the Vikings cleaning products provider, offers friendly commercial cleaning products that provide superior performance. Many of the products are certified by the EPA and Green Seal.

Sustainable Construction Projects and Reduced-Flow Plumbing Fixtures at Winter Park

There is a focus on using recycled materials for new construction projects, reduced-flow plumbing fixtures and energy-efficient lighting. The players' clubhouse area and athletic training area were renovated with reduced-flow plumbing fixtures in 2008.

Look for an announcement during 2009 about the Vikings organization-wide green initiative. In addition to instituting many environmentally-sensitive programs internally, the Vikings plan to dedicate a week during the football season to publicly highlight the importance of potecting the environment and ensuring Minnesota's outstanding quality of life.



2009 MINNESOTA VIKINGS OFFICIAL TEAM GUIDE

Kickoff 2009

Vikings Stadium Vision	4-5
Viking Children's Fund	6
Viking Youth Football	7
Vikings Community Relations	
Vikings Staff Directory	12
Administration	
Zygi Wilf	14
Mark Wilf, Leonard Wilf, Jeffrey Wilf	15-16
Ownership Partners	17
Board of Advisors	18
Vikings Vice Presidents	19-23
Coaching Staff	
Head Coach Brad Childress	26-29
Assistant Coaches and Staff	30-57
Super Bowl Results	58
Vikings Personnel/Scouting Staff	
George Paton	60
Scott Studwell	61
Vikings Scouting and Personnel Staff	62-73
Support Staff	
Vikings Media Policy	78
Players	
Veterans	79-189
Rookies and Free Agents	192-201
Vikings Alphabetical Roster	202
2008 Season	
Regular Season Statistics	204
Regular Season Defensive Statistics	205
Participation Chart	206
Game-By-Game Starters	207
The Last Time	208
2008 NFL Standings	209
NFL Teams of the Decades	210
Records	
All-Time Leaders	213-218
Individual Records	219-225
Vikings Big Days Rushing/	
Passing/Receiving	
All-Time Scoring	228-231

Records cont.

All-Time Starting QB	231
All-Time Passing/Receiving/Rushing	232-235
Touchdowns by Season	235
Team Records	236-239
Opening Day Results/Highs	239
Final NFL Offensive/Defensive Rankings	240
Playoff Records	
All-Time Playoff Leaders	241
Big Days/Playoffs	241
Individual Playoff Records	242
Team Playoff Records	243-244
History	
Vikings Lore	246-249
Vikings Coaching History	
Results: Year-by-Year	
Vikings All-Time Records	
Overtime Games	
Primetime/Thanksgiving Games	
Series Standings	
Vikings Alumni	
Vikings All-Time Games Played/Started	
Vikings All-Time Drafts	
Pro Football Hall of Fame	271-272
Vikings Ring of Honor	273-276
Retired Jersey Numbers	276
Korey Stringer Good Guy Award	276
All-Time Players/Week/Month	277-278
Vikings All-Time Honors	
Pro Bowl Honorees	
Year-by-Year	281-283
Homes of the Vikings	284
Extra Points	
2009 Vikings Training Camp	
Vikings Preseason Television	
Vikings Radio Network	
2009 NFL Schedule	
Vikings Schedule	
Players cont.	
Brett Favre Bio	

The Minnesota Vikings 2009 Official Team Guide is a production of the Minnesota Vikings Public Relations Department. Cover and inside page design by Erin Swartz and Jess Lowenberg. Printing and layout by Bolger Vision Beyond Print, Minneapolis, MN. Design and Technical Support - Bill Doll, Monica Smith and the Bolger staff. Inside photography by Amos Smith Photography, Rick Kolodziej, Brad Madson, Steve Lucas, Paul Spinelli & Spin Photos, Brad Madson and Paul Odegard. Editor - Tom West. Editorial Assistants - Evan Koch, Jeff Anderson, Bob Hagan, Tom Halkin and Mike Wobschall.







VIKINGS STADIUM VISION



ELEMENTS OF THE PROPOSED NEW STADIUM INCLUDE:

- 65,000 seats, expandable to 72,000 for Super Bowl and other events
- Up to 7,500 club seats and up to 150 private box suites
- 20,000 parking spaces within one-quarter mile of the new stadium
- Vikings Game Day Plaza comprising approximately 144,000 square feet of land area
- Vikings Hall of Fame and Vikings Team Store

STADIUM CONSTRUCTION BENEFITS ECONOMY DURING TOUGH ECONOMIC TIMES

Presented to the House Local Government Committee on 2/23/09

In February 2009, the MSFC released the findings of a jobs and economic impact analysis by Conventions, Sports & Leisure, International (CSL), which showed the construction and operation of a new stadium and the Minnesota Vikings franchise provides significant economic benefits to the State of Minnesota.

Key findings of the CSL report included:

 The construction of a new stadium will support approximately 13,400 jobs, including 8,000 construction and trades workers that would be utilized during the building process.

 Upon completion of the stadium, 3,400 full and part-time jobs will be supported by the economic activity generated by a new stadium and the Vikings.

 The economic activity from a new stadium will generate over \$32 million per year in tax revenue, which includes the \$18 million annually generated by the Vikings. In 2008, the Vikings paid more than \$18 million in taxes in Minnesota, through property, income and sales taxes.



VIKINGS STADIUM VISION

As committed as the Vikings are to bringing a Super Bowl championship to the fans and to the State, the franchise is equally devoted to securing a long-term home for the team in Minnesota. The Vikings are one of the few remaining NFL franchises without a stadium solution, but the team is collaborating with the State Legislature, the Governor and local leaders to resolve this issue. With just 20 games remaining in the Metrodome after the 2009 season and a lease set to expire following the 2011 season, the Vikings have stepped up their dialogue with State leaders. While current economic conditions present a challenge, those conversations are set to continue this fall in order to find a solution during the 2010 Legislative Session.

Working with the Metropolitan Sports Facilities Commission (MSFC), the Vikings are moving forward on a public-private partnership that will open a new, multi-purpose stadium on the current Metrodome site. The ultimate goal is to build the "best stadium at the lowest cost," and in so doing, take advantage of the existing infrastructure at the site and utilize green initiatives to deliver a facility that performs with renewable and sustainable energy.

"The Metrodome site makes great sense for a new stadium because the necessary infrastructure is already in place," Vikings Owner/ Chairman Zygi Wilf said. "However, while Minneapolis is the proposed location for this stadium, the facility will be a statewide asset used for events that student-athletes and fans from across Minnesota will attend and benefit from."

Vikings ownership has also pledged to invest hundreds of millions in private dollars for a new facility and to rebuild the area around the current Metrodome with residences, office buildings, shops and restaurants. By leveraging this private investment, the state will experience a significant economic stimulus.

Building a new home for Vikings football will dramatically improve the fan experience at games, help the franchise meet basic NFL program requirements, and generate revenue to keep the team competitive over the long term. Addressing the issue now will also give the State its only major multi-use facility to be used year-round, keep the Vikings in Minnesota for the next generation and provide muchneeded employment and economic activity.

HOW YOU CAN HELP:

- Much work remains between now and the 2010 Legislative Session, and the Vikings need your help. You can help by:
 - Joining Minnesota Momentum, the grassroots coalition of stadium supporters (www.minnesotamomentum.com).
 - Contacting your elected officials and encouraging them to support a stadium solution in 2010.



Aerial view of the proposed Winter Garden Light Rail Station, Vikings Game Day Plaza and multi-use stadium.

Images courtesy of ROMA Design Group and HOK Sport



VIKINGS CHILDREN'S FUND

There have been many changes on and off the field for the Minnesota Vikings since the team's inception, but the organization's steadfast commitment to children has alwavs remained the same.

In light of the organization's commitment to community, the Vikings Children's Fund (VCF) was established in 1978 and has since raised nearly \$8 million to give back to those in need. The VCF is a means for Vikings players, coaches, cheerleaders, stafff and their families to focus their community support to help children. The VCF distributes grants to health, education and family services organizations benefiting children.



In 2008 the VCF provided more than 120 grants to nonprofit organizations, including \$160,000 to the University of Minnesota Department of Pediatrics. In total, the VCF has donated more than \$4.5 million to support the University of Minnesota Department of Pediatrics, which boasts highly-skilled pediatricians and excels in break-through research.

To learn more about the VCF - or to make a donation - please call Patrick Leopold at (952) 828-6500. If your charitable organization is interested in applying for a VCF grant, log on to Vikings.com to download a grant application form. Grant applications need to be mailed by the end of March each year for fall awards.

VIKING CHILDREN'S FUND FACTS AND FIGURES

 The University of Minnesota Department of Pediatrics has been awarded over \$4.5 million to support research fighting childhood diseases.

The Vikings Children's Fund supported over 50 organizations in 2008.

• The Vikings Children's Fund has supported over 300 child-related organizations across Vikings country since beginning in 1978.



The Vikings have a long-standing tradition of cooperation and progress in the areas of child and family health with the University of Minnesota. The Vikings donation to the Department of Pediatrics in 2008 was a signature moment for the Vikings Children's Fund and the University.



VIKINGS YOUTH FOOTBALL

MINNESOTA VIKINGS YOUTH ADVISORY BOARD:

Rufus Bess- Head Coach Park Center High and Vikings alumni; Pete Globa- USA Football; Mike Grant- Head Coach Eden Prairie High; E.J. Henderson- Vikings LB; Mimi Kalb- Minneapolis Park and Recreation Board; Dwight Lundeen- Head Coach Becker High; Brad Madson- Vikings Community Relations; Dave Nelson- Head Coach Minnetonka High; Jeff Robinson- Vikings Pro Scout; Bob Smith- St. Paul Municipal Athletics; Ron Stolski- Head Coach Brainerd High; Ray Tri- Head Coach Eden Valley-Watkins.



The Vikings Youth Football mission statement is to grow, support and promote youth football through fair play, health/wellness and academics and we did just that in 2008. Through several innovative programs, the Vikings reached youngsters competing in our great game and encouraged them to be their best on and off the field. Vikings Youth Football connects thr community through the High School Player Development 7-on-7 Tournament, Youth Football Camps, USA Football Coaching School, equipment and field grants, the Vikings All-State Football Team and Minnesota Mr. Football, the High School Coach of the Week Program and the High School Coach of the Year.



CLOCKWISE: The Vikings recognized some of the top prep players in the state during the Mr. Minnesota Football awards ceremony... The Vikings of Tomorrow program gives youth football teams from across the region the chance to play on the same field as the Vikings...Lakeville South High School's squad won the 2009 Vikings 7-on-7 Tournament and competed in the 16-team National 7-on-7 Tournament hosted by the Vikings in July.





THE MINNESOTA VIKINGS "ON THE FIELD AND IN THE COMMUNITY - YOUR SPECIAL TEAM"

The Minnesota Vikings are more than a football team. The coaches, players and staff are your neighbors. Their wives or husbands may be your co-workers. Their children attend school with your children. The Vikings are a part of our community. Many schools, hospital charities and civic groups have been impacted by player involvement, staff participation and family volunteerism.

The Vikings organization is your neighbor too, as a corporate citizen actively involved in policy and service to Minnesota. The Vikings community relations department and Vikings Children's Fund handle a broad range of requests including player appearances, in-kind donations, partnering with non-profit groups on fundraisers, the production of public service announcements and team philanthropy. Since its inception in 1978, the VCF has donated more than \$4.5 million to the University of Minnesota Department of Pediatrics. The VCF has maintained a commitment to youth and families by distributing funds toward youth development, family services and education support- a total of over \$8 million given back to our community.

VIKINGS IN THE COMMUNITY

CLOCKWISE: Ben and Abby Leber led the Vikings Victory Visits to the University of Minnesota Children's Hospital, Fairview for the 2nd straight year in 2008, joining Qwest Pioneers volunteers bringing smiles and presents to patients...Adrian Peterson hosted the Special Olympics Minnesota Punt, Pass and Kick competition at Winter Park again in May 2009, joining teammates in teaching the game and encouraging participants...Kenechi Udeze's inspirational story as he battled Leukemia and went through a bone marrow transplant during 2008 and 2009 raised awareness of the disease and helped fundraising for research. Udeze recognized local elementary school students who rallied their support through the Pennies for Patients program with the Leukemia & Lymphoma Society. Chaska Middle School West led the state and ranked 3rd nationally with over \$30,000 raised and Udeze hosted an ice cream party at Oak Point School in Eden Prairie to thank them for their work with the program.







CLOCKWISE: The Vikings You Made the Team community tour stopped in Duluth, MN to help with the dedication of a new turf field at the Duluth Heritage Sports Center with a Vikings/ NFL \$200,000 grassroots grant through LISC (Local Initiatives Support Corporation). The funding helped with the installation of the new field that will benefit the Boys and Girls Clubs of Duluth. The Vikings tour has reached out to fans across the state and connected with fans who normally don't see the team up close in their home towns...Vikings All-Pro Steve Hutchinson and wife, Landyn, hosted early Thanksgiving and Holiday meals and provided gifts for patients and their families at University of Minnesota Children's Hospital, Fairview. The Hutchinsons have hosted events for the past 3 holiday seasons at the hospital and hosted a fundraising golf tournament in June 2009...A contingent of Vikings, including Chris Kluwe, Garrett Mills, Charles Gordon, John Sullivan and Albert Young held an American Heart Association "What Moves U" fitness and life camp at Catholic Charities' St. Joseph's Home for Children in 2008.







CLOCKWISE: Ryan Longwell and Chris Kluwe teamed up with the Radio City Rockettes and Vikings cheerleaders to host an exercise-themed assembly at Hilltop Primary School through the NFL Play 60 initiative. Play 60 is the NFL movement aimed at getting children to be active for at least 60 minutes a day ... Husain Abdullah and Chad Greenway, along with their families, took part in the 2009 Susan G. Komen Race for the Cure as part of the Team Vikings contingent in the annual event at the Mall of America in Bloomington...Jim and Christa Kleinsasser co-chaired the 2009 Make-A-Wish "Wish Ball", a cause that has been special to the couple for Kleinsasser's entire Vikings career. Kleinsasser was joined by teammates and Vikings alumni, including John Randle and Chris Liwienski for the fundraiser...Sidney Rice was joined by teammates Benny Sapp, John Sullivan, Kenny Onatolu, Roderick Rogers and Fred Evans for an offseason visit to Gillette Children's Specialty Healthcare through the Children's Miracle Network.









CLOCKWISE: All-Pro Jared Allen joined fellow NFL players on a USO Tour to visit troops in Iraq and Kuwait during the 2009 offseason, a cause that hits close to home as his younger brother is a recent United State Marine Corps recruit. Allen described the event as eye-opening and life-changing...Anthony Herrera served as the Vikings spokesman in the 2008 "Tackle Influenza" initiative, a partnership the Vikings entered into in 2007 with the University of Minnesota Department of Pediatrics. Herrera and teammates visited the Midtown YWCA as part of a trio of free flu clinics held throughout the Twin Cities metro designed to protect children and families against the illness...Several Vikings players and cheerleaders helped pack Easter baskets for families impacted by the spring flooding along the Red River in North Dakota. The Vikings teamed with The Salvation Army to deliver cheer on the holiday ... The Vikings undertook their biggest Playground Build yet in 2009, contstructing a new facility at Crestview Elementary School in Brooklyn Park. The team has undertaken a Playground Build each spring since 2006.





2009 VIKINGS STAFF DIRECTORY

OWNER/CHAIRMAN	Zygi Wilf
OWNER/PRESIDENT. OWNER/VICE CHAIRMAN	Mark Wilf
OWNER/VICE CHAIRMAN	Leonard Wilf
OWNERSHIP PARTNERS Reggie Fowler, Alan Landis, D	Jettrey Wilt,
EXECUTIVE STAFF	avid iviandelbaum
VP of Public Affairs & Stadium Development	Lester Badlev
VP of Football Operations	Rob Brzezinski
VP of Football Operations VP of Sales & Marketing/Chief Marketing Office	erSteve LaCroix
VP of Finance/Chief Financial Officer	Stave Ponnen
VP of Player Personnel VP of Legal Affairs/Chief Administrative Offic	Rick Spielman
VP of Legal Affairs/Chief Administrative Offic	er Kevin Warren
CONSULTANTS	Dud Onest
Consultant Consultant-Team Historian	Bud Grant
Executive Assistant to Owners Executive Assistant	Trish Huizinga
Executive Assistant	Tracy McDonald
Recentionist	Mary Nevers
Office Assistant	Lois Hyde
COACHING STAFF	
COACHING STAFF Head Coach Defensive Coordinator/Assistant Head Coach	Brad Childress
Defensive Coordinator/Assistant Head Coach	Leslie Frazier
Offensive Coordinator Special Teams Coordinator	Darrell Bevell
Running Backs	Eric Bieniemy
Defensive Line	Karl Dunhar
Defensive Line Assistant Offensive Line	Jim Hueber
Tight Ends	Jimmie Johnson
Assistant Defensive Backs	Derek Mason
Uttensive Line	Pat Worris
Linebackers	Fred Pagac
Assistant Defensive Line	Diron Reynolds
Quarterbacks	Coorgo Stowart
Wide Receivers Assistant Special Teams Defensive Backs	Chris White
Defensive Backs	Joe Woods
Hood Strongth and Conditioning	Tom Kanawy
Assistant Strength and Conditioning	Juney Barnett
Assistant Strength and Conditioning	Martin Streight
Assistant Strength and Conditioning Assistant Strength and Conditioning Special Teams Assi/Player Development Coord Offensive Assistant/WRs. Defensive Assistant/LBs.	Jason Glenn
Offensive Assistant/WRs	Ryan Ficken
Defensive Assistant/LBS	Jeff Imamura
Defensive Assistant/DL Quality Control/Offense-QBs	Kyan Silverileid
Assistant to Head Coach	Dennis Polian
Coaching Assistant	Todd Nielson
Executive Assistant to Head Coach	Marv Redmond
Coaching Assistant Executive Assistant to Head Coach PLAYER PERSONNEL/FOOTBALL ADMINISTR	ATION
Director of Player Personnel Director of College Scouting Director of Football Administration Assistant Director of College ScoutingJa	George Paton
Director of College Scouting	Scott Studwell
Director of Football Administration	Dave Blando
Assistant Director of College Scouting Ja	maal Stephenson
Pro Scout Pro Scout	Rvan Monnene
Pro Scout.	
Regional Scout	Conrad Cardano
Regional Scout Regional Scout	Paul Roell
Area Scout Area Scout Area Scout	Frank Acevedo
Area Scout	Terrance Gray
Area Scout	Kevin McCabe
Area Scout	Mike Sholiton
Area Scout Blesto Scout Manager-Football Information Systems Manager of Football Administration	Paul Nelson
Manager of Football Administration	Anne Doenner
Computer Programmer	Luke Burson
Computer Programmer Executive AsstPlayer Personnel	Kelly Wilske
Personnel Consultant	Jerry Reichow
Personnel Consultant	Paul Wiggin
EQUIPMENT	
Equipment Manager	Dennis Kyan
Assistant Equipment Manager	
Assistant Equipment Manager MEDICAL	Auain Groeile
Head Athletic Trainer	Fric Sugarman
Assistant Athletic Trainer	Tom Hunkele
Assistant Athletic Trainer Assistant Athletic Trainer	Rob Roche
Team PhysicianShe	. Joel Boyd, M.D.
Team PhysicianShe	ldon Burns, M.D.
Team PhysicianC	nris Larson, M.D.
Team Physician	Javiu UISUII, IVI.D.

FACILITY

FACILITY	N: 1 T:
Facilities Director Turf Manager Facilities Assistant	NICK LIGUE
Facilities Assistant	Fric Charlson
OPERATIONS	
Director of Operations-Team Travel	Luther Hinne
Director of Operations-Team Travel Director of Operations-Stadium & Logistics	Chad Lundeen
Operations Assistant	Paul Martin
DINING	
Director of Food Convice Operations	Geji McKinney
Executive Chef	Tím Sheehan
Dietician Consultant	Carrie Peterson
Director of Poul Service Operations Dietician Consultant. PLAYER DEVELOPMENT/LEGAL Exec. Director of Player Development/Leg VIDEO	
Exec. Director of Player Development/Leg	al Les Pico
VIDEO	
Director of Video	BOD Marcus
Assistant Video Director	Steven Hicks
Video Assistant	Ryan Logan
SECURITY	Kim Klowiter
Director of Security	
Director of Marketing & Business Development	Dannon Hulskotter
Evente & Hechitality Manager	Amy Anthony
Manager- Special Events	Debra Jones
Events & Hospitality Coordinator	Scott Erdahl
Marketing Manager- Branding and Promotio	nsErin Swartz
Graphic Design Specialist	Jess Lowenberg
Wanager Special Events Events & Hospitality Wanager Marketing Manager- Branding and Promotio Graphic Design Specialist Sr. Marketing Manager- Broadcasting & Entertain	nmentBryan Harper
Eultor & videographer	JOIUAII SLIUCK
Multimedia Specialist Interactive Marketing Coordinator	Jay Nelson
Interactive Marketing Coordinator	Ryan Cardinal
Marketing Coordinator	Brett Taber
Entertainment Marketing Coordinator Vikings.com Writer/Editor	Nikki Myers
Vikings.com Writer/Editor	IVIIKE WODSCHAII
Vikings.com Reporter MVC Head Coach & Coordinator	Jane Hirt
NIVE Head Coacil & Coordinator	rann Krause
CORPORATE SALES & SERVICE Director of Corporate Sales & Service	0.J. nuyii
Director of Corporate Sales & Service	Mike Slates
Marketing Partnerships Manager	Nathan Fiv
warketing rartherships wanager	
Marketing Partnerships Coordinator	Matt Guba
Marketing Partnerships Coordinator	Matt Guba
Marketing Partnerships Coordinator Marketing Partnerships Coordinator Sales & Partnerships Assistant	Matt Guba Courtney Walter Ren Rutkus
Marketing Partnerships Manager Marketing Partnerships Coordinator Marketing Partnerships Coordinator Sales & Partnerships Assistant Senior Corporate Sales Manager	Matt Guba Courtney Walter Ren Rutkus Marc Morgan
Marketing Partnerships Coordinator Marketing Partnerships Coordinator Sales & Partnerships Assistant Senior Corporate Sales Manager Corporate Sales Manager	Matt Guba Courtney Walter Ren Rutkus Marc Morgan Peter Duggan
Corporate Sales Manager Corporate Sales Manager	Marc Morgan Peter Duggan Natalie Kolander
Corporate Sales Manager Corporate Sales Manager	Marc Morgan Peter Duggan Natalie Kolander
Corporate Sales Manager Corporate Sales Manager	Marc Morgan Peter Duggan Natalie Kolander
Senior Corporate Sales Manager Corporate Sales Manager Corporate Sales Manager VIKINGS CHILDREN'S FUND VIKINGS CHILDREN'S FUND VIKINGS CHILDREN'S FUND	Marc Morgan Peter Duggan Natalie Kolander
Senior Corporate Sales Manager Corporate Sales Manager Corporate Sales Manager VIKINGS CHILDREN'S FUND Vikings Children'S Fund Coordinator TICKFTS/SUITES	Marc Morgan Peter Duggan Matalie Kolander Chris Poitras
Senior Corporate Sales Manager Corporate Sales Manager Corporate Sales Manager VIKINGS CHILDREN'S FUND Vikings Children'S Fund Coordinator TICKFTS/SUITES	Marc Morgan Peter Duggan Matalie Kolander Chris Poitras
Senior Corporate Sales Manager Corporate Sales Manager Corporate Sales Manager Vikings CHILDREN'S FUND Vikings Children's Fund Coordinator TICKETS/SUITES Director of Ticketing & Hospitality Director of Ticketing & Hospitality	Marc Morgan Peter Duggan Natalie Kolander Chris Poitras Pat Leopold Phil Huebner
Senior Corporate Sales Manager Corporate Sales Manager Corporate Sales Manager Vikings CHILDREN'S FUND Vikings Children's Fund Coordinator TICKETS/SUITES Director of Ticketing & Hospitality Director of Ticketing & Hospitality	Marc Morgan Peter Duggan Natalie Kolander Chris Poitras Pat Leopold Phil Huebner
Senior Corporate Sales Manager Corporate Sales Manager Vikings Children's Fund Vikings Children's Fund Director of Ticketing & Hospitality Director of Private Suite Sales & Service Manager of Trivate Suite Sales	Marc Morgan Peter Duggan Natalie Kolander Chris Poitras Pat Leopold Phil Huebner J.P. Paul Joe Mee Nicole Santelman
Senior Corporate Sales Manager Corporate Sales Manager Corporate Sales Manager VIKINGS CHILDREN'S FUND VIKINGS CHILDREN'S FUND VIKINGS CHILDREN'S FUND Director of Ticketing & Hospitality Director of Private Suite Sales & Service Manager of Private Suite Sales Manager of Private Suite Sales Ticket Sales Mananer	Marc Morgan Peter Duggan Natalie Kolander Chris Poitras Pat Leopold Phil Huebner J.P. Paul Joe Mee Nicole Santelman John Neopl
Senior Corporate Sales Manager Corporate Sales Manager Corporate Sales Manager VIKINGS CHILDREN'S FUND VIKINGS CHILDREN'S FUND VIKINGS CHILDREN'S FUND Director of Ticketing & Hospitality Director of Private Suite Sales & Service Manager of Private Suite Sales Manager of Private Suite Sales Ticket Sales Mananer	Marc Morgan Peter Duggan Natalie Kolander Chris Poitras Pat Leopold Phil Huebner J.P. Paul Joe Mee Nicole Santelman John Neopl
Senior Corporate Sales Manager Corporate Sales Manager Corporate Sales Manager VIKINGS CHILDREN'S FUND VIKINGS CHILDREN'S FUND VIKINGS CHILDREN'S FUND Director of Ticketing & Hospitality Director of Private Suite Sales & Service Manager of Private Suite Sales Manager of Private Suite Sales Ticket Sales Mananer	Marc Morgan Peter Duggan Natalie Kolander Chris Poitras Pat Leopold Phil Huebner J.P. Paul Joe Mee Nicole Santelman John Neopl
Senior Corporate Sales Manager Corporate Sales Manager VikiNGS CHILDREN'S FUND Vikings Children's Fund Coordinator TICKETS/SUITES Director of Ticketing & Hospitality Director of Ticket Operations Manager of Ticket Operations Manager of Private Suite Sales Ticket Sales Manager Ticket Sales Manager Ticket Sales Representative Ticket Sales Representative	Marc Morgan Peter Duggan Natalie Kolander Chris Poitras Pat Leopold Phil Huebner J.P. Paul Joe Mee Nicole Santelman John Neppl Mike Manahan Sharon Lohmar Chuck Pamperin
Senior Corporate Sales Manager Corporate Sales Manager VikiNGS CHILDREN'S FUND Vikings Children's Fund Coordinator TICKETS/SUITES Director of Ticketing & Hospitality Director of Ticket Operations Manager of Ticket Operations Manager of Private Suite Sales Ticket Sales Manager Ticket Sales Manager Ticket Sales Representative Ticket Sales Representative	Marc Morgan Peter Duggan Natalie Kolander Chris Poitras Pat Leopold Phil Huebner J.P. Paul Joe Mee Nicole Santelman John Neppl Mike Manahan Sharon Lohmar Chuck Pamperin
Senior Corporate Sales Manager Corporate Sales Manager VikiNGS CHILDREN'S FUND Vikings Children's Fund Coordinator TICKETS/SUITES Director of Ticketing & Hospitality Director of Ticket Operations Manager of Ticket Operations Manager of Private Suite Sales Ticket Sales Manager Ticket Sales Manager Ticket Sales Representative Ticket Sales Representative	Marc Morgan Peter Duggan Natalie Kolander Chris Poitras Pat Leopold Phil Huebner J.P. Paul Joe Mee Nicole Santelman John Neppl Mike Manahan Sharon Lohmar Chuck Pamperin
Senior Corporate Sales Manager Corporate Sales Manager Vikings Children's Fund Vikings Children's Fund Coordinator TICKETS/SUITES Director of Ticketing & Hospitality Director of Ticket Operations Manager of Private Suite Sales & Service Manager of Private Suite Sales Ticket Sales Manager Manager of Private Suite Sales Ticket Sales Representative Ticket Sales Representative Ticket Sales Representative Ticket Sales Representative Ticket Account Executive Ticket Account Executive Ticket Account Executive Ticket Acce AccountExecutive Ticket Sales	Marc Morgan Peter Duggan Natalie Kolander Pat Leopold Phil Huebner J.P. Paul Jeo Mee Nicole Santelman John Neppl Mike Manahan Sharon Lohmar Sharon Lohmar Sharon Lohmar Steve Reed Steve Reed
Senior Corporate Sales Manager Corporate Sales Manager Vikings Children's Fund Vikings Children's Fund Coordinator TICKETS/SUITES Director of Ticketing & Hospitality Director of Ticket Operations Manager of Private Suite Sales & Service Manager of Private Suite Sales Ticket Sales Manager Manager of Private Suite Sales Ticket Sales Representative Ticket Sales Representative Ticket Sales Representative Ticket Sales Representative Ticket Account Executive Ticket Account Executive Ticket Account Executive Ticket Acce AccountExecutive Ticket Sales	Marc Morgan Peter Duggan Natalie Kolander Phil Huebner J.P. Paul Mike Manaban Sharon Lohmar Sharon Lohmar Sharon Lohmar Sharon Lohmar Sharon Lohmar Sharon Lohmar Sharon Lohmar
Senior Corporate Sales Manager Corporate Sales Manager Vikings Children's Fund Vikings Children's Fund Coordinator TICKETS/SUITES Director of Ticketing & Hospitality Director of Ticket Operations Manager of Private Suite Sales & Service Manager of Private Suite Sales Ticket Sales Manager Manager of Private Suite Sales Ticket Sales Representative Ticket Sales Representative Ticket Sales Representative Ticket Sales Representative Ticket Account Executive Ticket Account Executive Ticket Account Executive Ticket Acce AccountExecutive Ticket Sales	Marc Morgan Peter Duggan Natalie Kolander Phil Huebner J.P. Paul Mike Manaban Sharon Lohmar Sharon Lohmar Sharon Lohmar Sharon Lohmar Sharon Lohmar Sharon Lohmar Sharon Lohmar
Senior Corporate Sales Manager Corporate Sales Manager Vikings Children's Fund Vikings Children's Fund Vikings Children's Fund Coordinator TICKETS/SUITES Director of Ticketing & Hospitality Director of Ticket Operations Manager of Private Suite Sales & Service Manager of Private Suite Sales Ticket Sales Manager Manager of Private Suite Sales Ticket Sales Representative Ticket Sales Representative Ticket Sales Representative Ticket Sales Representative Ticket Sales Representative Ticket Sales Representative Ticket Account Executive Ticket Account Executive Ticket Account Executive Controller Senior Accountant Pavroll Supervisor/Accountant	Marc Morgan Peter Duggan Natalie Kolander Pat Leopold Phil Huebner J.P. Paul J.P. Paul Joe Mee Nicole Santelman John Neppl Mike Manahan Sharon Lohmar Sharon Lohmar Sharon Lohmar Sharon Lohmar Carl Miklas Carl Miklas Carl Miklas Smith
Senior Corporate Sales Manager Corporate Sales Manager VikiNGS CHILDREN'S FUND Vikings Children's Fund Coordinator TICKETS/SUITES Director of Ticketing & Hospitality Director of Ticket Operations Manager of Ticket Operations Manager of Private Suite Sales Ticket Sales Manager Manager of Suite Operations Ticket Sales Representative Ticket Sales Representative Ticket Sales Representative Ticket Account Executive Ticket Account Executive Ticket Account Executive Ticket Sales Account Ticket Operations Controller Senior Accountant Payroll Supervisor/Accountant Finance Assistant.	Marc Morgan Peter Duggan Natalie Kolander Pat Leopold Phil Huebner J.P. Paul Joe Mee Nicole Santelman Mike Manahan Sharon Lohmar Chuck Pamperin Steve Reed Kent Bergsrud Travis Hamre Carl Miklas Ann Schumacher Carl Smith Bobbe Daggett
Senior Corporate Sales Manager Corporate Sales Manager Vikings Children's Fund Vikings Children's Fund Coordinator. TICKETS/SUITES Director of Ticketing & Hospitality Director of Ticket Operations Manager of Private Suite Sales & Service Manager of Private Suite Sales Ticket Sales Manager Ticket Sales Manager Ticket Sales Representative Ticket Sales Representative Ticket Account Executive Ticket Account Executive Ticket Account Executive Ticket Accc. Group Ticket Sales AccountTinG/FINANCE Controller Senior Accountant Finance Assistant	Marc Morgan Peter Duggan Natalie Kolander Chris Poitras Pat Leopold Phil Huebner J.P. Paul Je Mee Nicole Santelman John Neppl Mike Manahan Sharon Lohmar Chuck Pamperin Steve Reed Travis Hamre Carl Miklas .Ann Schumacher Carl Smith Bobbe Daggett Kisnet
Senior Corporate Sales Manager Corporate Sales Manager Vikings Children's Fund Vikings Children's Fund Coordinator. TICKETS/SUITES Director of Ticketing & Hospitality Director of Ticket Operations Manager of Private Suite Sales & Service Manager of Private Suite Sales Ticket Sales Manager Ticket Sales Manager Ticket Sales Representative Ticket Sales Representative Ticket Account Executive Ticket Account Executive Ticket Account Executive Ticket Accc. Group Ticket Sales AccountTinG/FINANCE Controller Senior Accountant Finance Assistant	Marc Morgan Peter Duggan Natalie Kolander Chris Poitras Pat Leopold Phil Huebner J.P. Paul Je Mee Nicole Santelman John Neppl Mike Manahan Sharon Lohmar Chuck Pamperin Steve Reed Travis Hamre Carl Miklas .Ann Schumacher Carl Smith Bobbe Daggett Kisnet
Senior Corporate Sales Manager Corporate Sales Manager Vikings Childpen's Fund Vikings Childpen's Fund Vikings Childpen's Fund Coordinator. TICKETS/SUITES Director of Ticketing & Hospitality Director of Ticket Operations Manager of Ticket Operations Manager of Private Suite Sales & Service Manager of Suite Operations Ticket Sales Ranager Ticket Sales Representative Ticket Sales Representative Ticket Account Executive Ticket Account Executive Ticket Account Executive Ticket Account Executive Ticket Account Executive Senior Accountant Payroll Supervisor/Accountant Finance Assistant Accounting Clerk Purchasing Agent Community REL ATIONS	Marc Morgan Peter Duggan Natalie Kolander Chris Poitras Pat Leopold Phil Huebner J.P. Paul Joe Mee Nicole Santelman John Neppi Mike Manahan Sharon Lohmar Chuck Pamperin Steve Reed Kent Bergsrud Travis Hamre Carl Miklas Ann Schumacher Carla Smith Bobbe Daggeth Kispert Alan Savage
Senior Corporate Sales Manager Corporate Sales Manager VikinGS CHILDREN'S FUND Vikings Children's Fund Coordinator. TICKETS/SUITES Director of Ticketing & Hospitality Director of Ticketing & Aspitality Director of Ticketing & Service Manager of Private Suite Sales & Service. Manager of Private Suite Sales Ticket Sales Manager Ticket Sales Manager Ticket Sales Representative Ticket Sales Representative Ticket Account Executive Ticket Account Executive Ticket Account Executive Ticket Account Executive Ticket Account Executive Senior Accountant Payroll Supervisor/Accountant Finance Assistant Accounting Clerk Purchasing Agent	Marc Morgan Peter Duggan Natalie Kolander Chris Poitras Pat Leopold Phil Huebner J.P. Paul Joe Mee Nicole Santelman John Neppi Mike Manahan Steve Reed Kent Bergsrud Travis Hamre Carl Miklas Ann Schumacher Carl Miklas Carla Smith Bobbe Daggett Kimi Kispert
Senior Corporate Sales Manager Corporate Sales Manager Vikings Children's Fund Vikings Children's Fund Coordinator TICKETS/SUITES Director of Ticketing & Hospitality Director of Ticket Operations Manager of Private Suite Sales & Service Manager of Private Suite Sales & Service Manager of Private Suite Sales Ticket Sales Manager Manager of Private Suite Sales Ticket Sales Representative Ticket Sales Representative Ticket Sales Representative Ticket Account Executive Ticket Account Executive Director of Community Relations/Youth Foc Director of Civic and Business Affairs	Marc Morgan Peter Duggan Natalie Kolander Chris Poitras Pat Leopold Phil Huebner J.P. Paul Joe Mee Nicole Santelman John Neppi Mike Manahan Steve Reed Kent Bergsrud Travis Hamre Carl Miklas Ann Schumacher Carl Miklas Carla Smith Bobbe Daggett Kimi Kispert
Senior Corporate Sales Manager Corporate Sales Manager Vikings Children's Fund Vikings Children's Fund Vikings Children's Fund Coordinator. TICKETS/SUITES Director of Ticketing & Hospitality Director of Ticketing & Aspitality Director of Ticketing & Service Manager of Private Suite Sales & Service Manager of Private Suite Sales Ticket Sales Manager Manager of Suite Operations Ticket Sales Representative Ticket Account Executive Ticket Account Executive Ticket Account Executive Ticket Account Executive Ticket Account Executive Senior Accountant Payroll Supervisor/Accountant Finance Assistant Accounting Clerk Purchasing Agent COMMUNITY RELATIONS	Marc Morgan Peter Duggan Natalie Kolander Chris Poitras Pat Leopold Phil Huebner J.P. Paul Joe Mee Nicole Santelman John Neppi Mike Manahan Steve Reed Kent Bergsrud Travis Hamre Carl Miklas Ann Schumacher Carl Miklas Carl Miklas Carla Smith Bobbe Daggett Kimi Kispert Alan Savage ttallBrad Madson Kimberly Fields
Senior Corporate Sales Manager Corporate Sales Manager Vikings Children's Fund Vikings Children's Fund Vikings Children's Fund Coordinator. TICKETS/SUITES Director of Ticketing & Hospitality Director of Ticketing & Aspitality Director of Ticketing & Service Manager of Private Suite Sales & Service Manager of Private Suite Sales Ticket Sales Manager Manager of Suite Operations Ticket Sales Representative Ticket Account Executive Ticket Account Executive Ticket Account Executive Ticket Account Executive Ticket Account Executive Senior Accountant Payroll Supervisor/Accountant Finance Assistant Accounting Clerk Purchasing Agent COMMUNITY RELATIONS	Marc Morgan Peter Duggan Natalie Kolander Chris Poitras Pat Leopold Phil Huebner J.P. Paul Joe Mee Nicole Santelman John Neppi Mike Manahan Steve Reed Kent Bergsrud Travis Hamre Carl Miklas Ann Schumacher Carl Miklas Carl Miklas Carla Smith Bobbe Daggett Kimi Kispert Alan Savage ttallBrad Madson Kimberly Fields
Senior Corporate Sales Manager. Corporate Sales Manager. Corporate Sales Manager. Wikings Children's Fund Vikings Children's Fund Coordinator TICKETS/SUITES Director of Ticket Iog & Hospitality. Director of Ticket Operations Manager of Ticket Operations Manager of Private Suite Sales & Service Manager of Private Suite Sales. Ticket Sales Manager. Manager of Suite Operations Ticket Sales Representative Ticket Sales Representative Ticket Sales Representative Ticket Sales Representative Ticket Account Executive Ticket Account Executive Ticket Account Executive Senior Accountant. Payroll Supervisor/Accountant. Finance Assistant. Accounting Clerk. Purchasing Agent. ComMUNITY RELATIONS Exec. Director of Community Relations/Youth Foc Director of Civic and Business Affairs HUMAN RESOURCES Human Resources Manager. MEDRMACHION TECHNOLOGY	Marc Morgan Peter Duggan Natalie Kolander Chris Poitras Pat Leopold Phil Huebner J.P. Paul Joe Mee Nicole Santelman John Neppl Mike Manahan Sharon Lohmar Chuck Pamperin Steve Reed Kent Bergsrud Travis Hamre Carl Miklas Ann Schumacher Carla Smith Bobbe Daggett Kimi Kispert Alan Savage wtballBrad Madson Kimberly Fields Lisa Larson
Senior Corporate Sales Manager. Corporate Sales Manager. Corporate Sales Manager. Wikings Children's Fund Vikings Children's Fund Coordinator TICKETS/SUITES Director of Ticket Iog & Hospitality. Director of Ticket Operations Manager of Ticket Operations Manager of Private Suite Sales & Service Manager of Private Suite Sales. Ticket Sales Manager. Manager of Suite Operations Ticket Sales Representative Ticket Sales Representative Ticket Sales Representative Ticket Sales Representative Ticket Account Executive Ticket Account Executive Ticket Account Executive Senior Accountant. Payroll Supervisor/Accountant. Finance Assistant. Accounting Clerk. Purchasing Agent. ComMUNITY RELATIONS Exec. Director of Community Relations/Youth Foc Director of Civic and Business Affairs HUMAN RESOURCES Human Resources Manager. MEDRMACHION TECHNOLOGY	Marc Morgan Peter Duggan Natalie Kolander Chris Poitras Pat Leopold Phil Huebner J.P. Paul Joe Mee Nicole Santelman John Neppl Mike Manahan Sharon Lohmar Chuck Pamperin Steve Reed Kent Bergsrud Travis Hamre Carl Miklas Ann Schumacher Carla Smith Bobbe Daggett Kimi Kispert Alan Savage wtballBrad Madson Kimberly Fields Lisa Larson
Senior Corporate Sales Manager Corporate Sales Manager Vikings Children's Fund Vikings Children's Fund Coordinator. TICKETS/SUITES Director of Ticketing & Hospitality Director of Ticket Operations Manager of Private Suite Sales & Service Manager of Private Suite Sales Ticket Sales Manager Manager of Suite Operations Ticket Sales Manager Ticket Sales Representative Ticket Account Executive Ticket Account Executive Controller Payroll Supervisor/Accountant Finance Assistant Accounting Clerk Purchasing Agent COMMUNITY FIELATIONS Exec. Direct of Community Relations/Youth Foc Director of Civic and Business Affairs HUMAN RESOURCES Human Resources Manager INFORMATION TECHNOLOGY Information Technology Manager	Marc Morgan Peter Duggan Natalie Kolander Chris Poitras Pat Leopold Phil Huebner J.P. Paul Joe Mee Nicole Santelman John Neppl Mike Manahan Sharon Lohmar Chuck Pamperin Steve Reed Kent Bergsrud Travis Hamre Carl Miklas Ann Schumacher Carla Smith Bobbe Daggett Kimi Kispert Alan Savage wtballBrad Madson Kimberly Fields Lisa Larson
Senior Corporate Sales Manager Corporate Sales Manager Corporate Sales Manager WiKINGS CHILDREN'S FUND Vikings Children's Fund Coordinator. TICKETS/SUITES Director of Ticket Ioga Hospitality Director of Ticket Operations. Manager of Ticket Operations. Manager of Private Suite Sales. Ticket Sales Manager Manager of Suite Operations. Ticket Sales Manager. Ticket Sales Representative Ticket Sales Representative Ticket Sales Representative Ticket Account Executive Ticket Account Executive Ticket Account Executive Ticket Account Executive Ticket Account Executive Ticket Account Executive Ticket Account Executive Controller. Senior Accountant. Payroll Supervisor/Accountant. Finance Assistant. Accounting Clerk Purchasing Agent. ComMUNITY RELATIONS Exec. Director of Civic and Business Affairs. HUMAN RESOURCES Human Resources Manager. INFORMATION TECHNOLOGY Information Technology Manager Network Operations Assistant.	Marc Morgan Peter Duggan Natalie Kolander Chris Poitras Pat Leopold Phil Huebner J.P. Paul Joe Mee Nicole Santelman John Neppl Mike Manahan Sharon Lohmar Chuck Pamperin Steve Reed Kent Bergsrud Steve Reed Kent Bergsrud Steve Reed Kent Bergsrud Steve Reed Kent Bergsrud Steve Reed Kent Bergsrud
Senior Corporate Sales Manager Corporate Sales Manager Corporate Sales Manager Vikings Children's FuND Vikings Children's FuND Vikings Children's Fund Coordinator TICKETS/SUITES Director of Ticket Operations Manager of Ticket Operations Manager of Ticket Operations Manager of Private Suite Sales Ticket Sales Manager Manager of Suite Operations Ticket Sales Representative Ticket Sales Representative Ticket Sales Representative Ticket Account Executive Ticket Account Executive Controller Payroll Supervisor/Accountant. Finance Assistant Accounting Clerk Purchasing Agent COMMUNITY RELATIONS Exec. Director of Coixe and Business Affairs HUMAN RESOURCES Human Resources Manager INFORMATION TECHNOLOGY Information Technology Manager. Network Operations Assistant PUBLIC RELATIONS Director of Public Relations	Marc Morgan Peter Duggan Natalie Kolander Pat Leopold Phil Huebner J.P. Paul Joe Mee Nicole Santelman John Neppl Mike Manahan Sharon Lohmar Chuck Pamperin Steve Reed Kent Bergsrud Travis Hamre Carl Miklas Ann Schumacher Carl Miklas Ann Schumacher Carl Smith Bobbe Daggett Kimi Kispert Kimi Kispert Lisa Larson Cheryl Nygaard Lisa Larson Cheryl Nygaard Cheryl Nygaard Machachachachachachachachachachachachacha
Senior Corporate Sales Manager Corporate Sales Manager Corporate Sales Manager Vikings Children's FuND Vikings Children's FuND Vikings Children's Fund Coordinator TICKETS/SUITES Director of Ticket Operations Manager of Ticket Operations Manager of Ticket Operations Manager of Private Suite Sales Ticket Sales Manager Manager of Suite Operations Ticket Sales Representative Ticket Sales Representative Ticket Sales Representative Ticket Account Executive Ticket Account Executive Controller Payroll Supervisor/Accountant. Finance Assistant Accounting Clerk Purchasing Agent COMMUNITY RELATIONS Exec. Director of Coixe and Business Affairs HUMAN RESOURCES Human Resources Manager INFORMATION TECHNOLOGY Information Technology Manager. Network Operations Assistant PUBLIC RELATIONS Director of Public Relations	Marc Morgan Peter Duggan Natalie Kolander Pat Leopold Phil Huebner J.P. Paul Joe Mee Nicole Santelman John Neppl Mike Manahan Sharon Lohmar Chuck Pamperin Steve Reed Kent Bergsrud Travis Hamre Carl Miklas Ann Schumacher Carl Miklas Ann Schumacher Carl Smith Bobbe Daggett Kimi Kispert Kimi Kispert Lisa Larson Cheryl Nygaard Lisa Larson Cheryl Nygaard Cheryl Nygaard Machachachachachachachachachachachachacha
Senior Corporate Sales Manager Corporate Sales Manager Corporate Sales Manager WiKINGS CHILDREN'S FUND Vikings Children's Fund Coordinator. TICKETS/SUITES Director of Ticket Ioga Hospitality Director of Ticket Operations. Manager of Ticket Operations. Manager of Private Suite Sales. Ticket Sales Manager Manager of Suite Operations. Ticket Sales Manager. Ticket Sales Representative Ticket Sales Representative Ticket Sales Representative Ticket Account Executive Ticket Account Executive Ticket Account Executive Ticket Account Executive Ticket Account Executive Ticket Account Executive Ticket Account Executive Controller. Senior Accountant. Payroll Supervisor/Accountant. Finance Assistant. Accounting Clerk Purchasing Agent. ComMUNITY RELATIONS Exec. Director of Civic and Business Affairs. HUMAN RESOURCES Human Resources Manager. INFORMATION TECHNOLOGY Information Technology Manager Network Operations Assistant.	Marc Morgan Peter Duggan Natalie Kolander Pat Leopold Phil Huebner J.P. Paul Joe Mee Nicole Santelman John Neppl Mike Manahan Sharon Lohmar Chuck Pamperin Steve Reed Kent Bergsrud Travis Hamre Carl Miklas Ann Schumacher Carl Miklas Ann Schumacher Carl Smith Bobbe Daggett Kimi Kispert Kimi Kispert Lisa Larson Cheryl Nygaard Lisa Larson Cheryl Nygaard Cheryl Nygaard Machachachachachachachachachachachachacha



EXECUTIVES



Zygi Wilf and his partners have relied on consistency and investment in building a winner in every aspect of their 5-year ownership of the Minnesota Vikings. The Wilf family and the ownership group has worked diligently at making the Vikings an important part of the fabric of the Upper Midwest.

The Vikings are fresh off a 2008 season that saw the opening stages of the model for success that the organization has undertaken since Wilf's ownership began. The club won the NFC North Division and hosted a playoff game for the 1st time since the 2000 season. The team featured 6 players that earned Pro Bowl berths and returns each of the honorees for the 2009 season.


As the franchise enters the 2009 season, a strong foundation has been established for success on the field and with civic and corporate leadership in the community. Over the last four years, the team has enhanced its already strong reputation as an NFL leader in community relations activities and has raised its level of involvement in the region. Under the stewardship of the Wilfs, the franchise has taken strides forward on the initiative for a stateof-the-art, multi-use stadium as the centerpiece of a downtown Minneapolis redevelopment. The Vikings ownership is committed to investing in the state's economy and are dedicated to a worldclass showcase for Minnesota's sporting future.

Wilf leads an ownership group that closely mirrors the structure that has led the Wilf family to national prominence in their business ventures with Garden Homes Development, a nationwide leader in retail, commercial and private residential development. Joining Wilf in the Vikings venture are his brother, Mark, cousin, Leonard, and nephew, Jeffrey, along with several associates from outside the family. The journey for Wilf from avid New York Giants fan sitting in the bleachers of Yankee Stadium in the 1960's to taking over the leadership of one of the NFL's proudest franchises has been marked by bold and well-founded business decisions, commitment to family and employees, and dedication to community.

Throughout the Wilf family's rise to prominence in real estate development, the consistent focus on philanthropy and never losing touch with family roots has been a foundation and philosophy.

Building a championship team with character has been at the foundation of the Wilf ownership group's growth as NFL owners. The Wilf family has stayed close to their roots, donating generously to heart-felt causes at home and throughout the world.

Wilf, the son of Joseph and Elizabeth Wilf, emigrated with his parents from Europe to the United States in the early 1950s and settled in New Jersey. Zygi attended nearby Fairleigh Dickinson University, earning a bachelor's degree in economics and later graduated from New York Law School in Manhattan. Wilf, 59, and wife, Audrey, have four children.



Vikings owner Zygi Wilf presented 2008 Vikings Ring of Honor inductee John Randle during his halftime ceremony at the Metrodome. The Wilf family has connected with Vikings fans and the history of the team as they enter their 5th season of stewardship for the historic franchise.



As the Vikings approach the 2009 season, team President Mark Wilf has played a key role in the development of the business aspects of the club and organizing the leadership of the franchise to mirror the proven family model that the Wilf family has implemented in other successful ventures.

The Vikings will play their 49th season on the field in the fall of 2009 and the Wilf family ownership group enters its 5th in supervision of the franchise. Following a 2008 season that was a success on and off the field, the building process continues as the team moves forward. Highlighted by winning the 2008 NFC North title and hosting an NFC Wild Card game for the 1st time since 2000, the Vikings prepare to build on the winning formula in 2009. The connection between the fans and the team continues to deepen as the You Made the Team Community Tour grows more popular and purposeful.

Along with dramatic facility upgrades at Winter Park since taking over the team, the ownership group has prided itself on improving the identity and atmosphere associated with the franchise. The Vikings have been a valuable part of the fabric of life in the region since beginning play in 1961. The Wilf family takes pride in building on the strong tradition of community involvement the franchise has been known for.

The Wilfs lead an ownership group that closely mirrors the structure that has led the Wilf family to national prominence in their business ventures with Garden Homes Development, a nationwide leader in retail, commercial and private residential development.

An NFL franchise is a valuable commodity to a community and the Wilf ownership group recognizes and embraces the role as a civic leader. Under Wilf's direction, the Vikings have taken a more prominent role as a business and community leader and embraced their fans and partners locally and worldwide.

Another lifelong fan of the NFL, Mark brings the same passion and desire to succeed in professional football as his elder sibling, Zygi. Throughout their professional lives, the brothers have worked tirelessly to involve everyone associated in their businesses as members of the family. The Minnesota Vikings are the latest extension of the family model and one that is especially close to the family's heart with the opportunity to be actively engaged in the game they grew up passionately following. Wilf has been actively involved with the Wilf family's Garden Homes Development enterprises and has served as a principal in the family business.

A long-time fan of college and professional football, Wilf is no stranger to the game or the thrill of competition. During his collegiate years, Mark served as the radio voice of Princeton Tigers football and basketball. Wilf earned his bachelor's degree from Princeton University and later graduated from the New York University School of Law. The Wilf family tradition of generous philanthropy and advancing causes with special meaning has been passed through the generations.

Wilf, 47, and wife, Jane, have four children. The couple is actively involved in several causes close to the heart of the Wilf family.



The Wilf family and their ownership group has been aggressive in community outreach during their stewardship of the Vikings franchise. The entire organization takes part in the annual Playground Build, a project that earned Crestview Elementary in Brooklyn Park a new playground in June 2009.



LEONARD WILF OWNER/VICE CHAIRMAN

Leonard Wilf joins cousins Zygi and Mark Wilf with the Vikings ownership group as Vice Chairman of the team for the fifth season in 2009. Away from the Vikings, Wilf also serves as President of family-owned Garden Homes Development, a nationwide leader in retail, commercial and private residential development based in New Jersey.

Wilf earned his bachelor's degree, Cum Laude, from Boston University. Following his undergraduate work, Wilf graduated with a law degree from Georgetown University. During his tenure at Georgetown, Wilf was editor of the Georgetown Law Review. Wilf went on to receive a Master of Law in Taxation from New York University.

Active with several professional and civic groups, Wilf is Vice Chairman on the Board of Trustees of NYU and the NYU Law School. He is a member of the New Jersey, New York and American Bar Associations. Wilf serves as Chairman of the American Society of Yad Vashem, a Board Member of New York Presbyterian Hospital and Allen-Stevenson School. He is an involved member of the International Council of Shopping Centers, New York Athletic Club and Friars Club.

Wilf and his wife, Beth, have four children and are active members of the community through the Central Park Conservancy and Metropolitan Opera. Wilf was appointed by President Clinton to the U.S. Holocaust Memorial Council in January 1997 and spearheaded the construction of the Metrowest Campus of UJA-Federation in East Hanover, NJ. He and his family reside in New York City.



Jeffrey Wilf, nephew of Zygi and Mark Wilf, continues the family involvement with all aspects of the Wilf businesses. He is involved with the Wilfs' Garden Homes operations and with the Minnesota Vikings. Wilf graduated from Harvard University with a bachelor of arts in government.



The Wilf family and their ownership group helped build a team that won the 2008 NFC North Division title with a dramatic win over the NY Giants, the team the Wilfs grew up rooting for. The title was the 1st for the Vikings since 2000 and the 17th in club history.



REGGIE FOWLER OWNERSHIP PARTNER

Reggie Fowler is a proven leader, insightful manager and creative visionary who has successfully operated and managed Spiral and its associated companies for the past 20 years. Under his guidance, Spiral has grown from a single distribution company to a collection of more than 33 companies. Fowler's background includes management positions in manufacturing, finance, aerospace, real estate development and distribution. He holds a Masters of Business Administration from the University of Arizona.



Alan Landis has achieved acclaim in the business world and the philanthropic community through his visionary thinking in each area. As founder and chairman of The Landis Group, he has put his stamp on the land development industry with a pair of landmarks, the Princeton Landmark Carnegie Center and Tower Center Office and Hotel Complex. A graduate of New York University, Landis holds a bachelor's degree in accounting. He is active in causes ranging from the National Prevent Child Abuse organization to the Foundation for Fighting Blindness. Alan and wife, Linda, have a son, Scott, and daughter, Dana. The couple resides in New York City.



David Mandelbaum has served as General Partner of Interstate Properties since 1968, a trustee of Vornado Realty since 1979 and Director of Alexander's, Inc. since 1995. Mandelbaum has been a member of the law firm Mandelbaum & Mandelbaum, P.A. since 1967 and holds a law degree from Harvard. He earned his undergraduate degree at Princeton University. Mandelbaum and wife, Karen, have been married over 40 years. The couple has four sons, Richard, Michael, Jeffrey and Jonathan and resides in Livingston, NJ.



In 2007, Vikings ownership reached out to a broad cross-section of Minnesota business and community leaders and recruited them to serve on the Vikings Board of Advisors.

The Minnesota Vikings Board of Advisors meets regularly to discuss and provide feedback on Vikings core issues, including the team's sales and branding initiatives, stadium development project and extensive community relations programs. The Board of Advisors helps keep the Vikings organization connected and focused on the key issues and dynamics facing Minnesota and our community.

2009 MINNESOTA VIKINGS BOARD OF ADVISORS

Dick Anfang, President; MN State Building & Construction Trades Council

Mick Anselmo, Sr. Vice President, Market Manager; CBS Radio Minneapolis

Senator Rudy Boschwitz, Founder and Chairman; Home Valu

Bill Dunlap, Chairman and CEO (retired); Campbell Mithun

Brian Dunn, President and COO; Best Buy Co., Inc.

Jay Fishman, President and CEO; The Travelers Companies, Inc.

Bud Grant, Former Head Coach; Minnesota Vikings

Sue Haigh, President; Twin Cities Habitat for Humanity

Michael Hoffman, Chairman and CEO; Toro Company

Meg Katzman, Executive Director; Ronald McDonald House Charities Upper Midwest

Wayne Kostroski, Founder and Owner; Taste of the NFL/Cuisine Concepts

Bob Lurtsema, Principal; Viking Update

Harvey Mackay, Chairman; MackayMitchell Envelope Company G. Mike Mikan, Executive Vice President and CFO; UnitedHealth Group

Ted Mondale, Chairman and CEO; Nazca Solutions, Inc.

David Olson, President; Minnesota Chamber of Commerce

Ray Owens, Executive Vice President - Capital Markets; Piedmont Office Realty Trust, Inc.

Alan Page, Justice; Minnesota Supreme Court

Tom Rosen, President and CEO; Rosen's Diversified

Steve Sanger, Former Chairman and CEO; General Mills, Inc.

Joe Schmit, President; John T. Petters Foundation

John Stanoch, President Minnesota; Qwest Communications

Jim Stapleton, President and CEO; B&R Consultants

Doug Steenland, Former CEO; Northwest Airlines

Charlie Weaver, Executive Director; Minnesota Business Partnership



Lester Bagley brings more than two decades of experience in the public affairs arena and serves the Vikings as Vice President of Public Affairs and Stadium Development, his 5th year in that role. Bagley oversees public relations, public affairs, community relations and charitable giving for the Vikings.

Bagley has been instrumental in the Wilf ownership group's efforts to enhance the Vikings' presence in the community and throughout the state. Bagley helped develop and oversees the Vikings Board of Advisors, a club initiative aimed at increasing the organization's interaction with CEO-level civic and business leaders in Minnesota. Bagley also leads the Vikings "You Made The Team" community tour, which connects the team with Vikings fans and charitable causes throughout Greater Minnesota. This ownership initiative has taken Vikings players and personnel into ten different communities across the state over the past two years.

Along with a prominent role in external relations, Bagley oversees internal communications for the team and has led the efforts to restructure the Vikings Children's Fund and enhance the team's youth football programs.

Bagley continues to lead the team's quest to finance and build a new home for Vikings football, which has become a priority for the National Football League. The Vikings have focused their stadium efforts on constructing a new facility in Minneapolis as part of a broader revitalization and economic development proposal for the area surrounding the Metrodome. Bagley oversees the public affairs and stadium development team that is working diligently to bring a world-class multi-event venue to downtown Minneapolis.

Before joining the Vikings, Bagley operated Bagley Public Affairs from 1999-2005. The Minneapolis firm specialized in issues management, public relations and public affairs. From 1993-99, Bagley served as associate director and helped lead the Minnesota Business Partnership, the public policy organization comprised of the chief executive officers of 100 of Minnesota's largest companies. He also spent five years working in public affairs and public relations in Washington, D.C.

A native of Barron, WI, Bagley began college at the University of Minnesota before graduating from the University of California at Los Angeles (UCLA) with a bachelor's degree in political science. He served as a White House intern and studied at Oxford University during his undergraduate days. Bagley serves on the boards of the Public Affairs Council, Athletes Committed to Educating Students (ACES), the Minneapolis Regional Chamber of Commerce, Meet Minneapolis and the Vikings Children's Fund.

Bagley's wife, Wendy, who has a bachelor's degree from the College of St. Catherine, has served on the staffs of three successive Minnesota governors. The couple resides in Minneapolis with their sons, Michael and Charles.



As Rob Brzezinski enters his 17th season in the NFL and 11th with the Minnesota Vikings in 2009, the team is positioned for long-term success with a favorable salary cap situation and several core players recently signed to long-term contracts. Brzezinski joined the Vikings in 1999 as Director of Football Administration and was promoted to Vice President of Football Administration in 2001. He was elevated to his current position as Vice President of Football Operations in 2002.

In 2008, the Vikings capitalized on the strategic salary cap management from the past several years. Armed with the highest net salary cap in the NFL, and core potential free agents already re-signed, the team filled key needs by trading for 2007 NFL sack leader DE Jared Allen and signed proven unrestricted free agent playmakers WR Bernard Berrian and S Madieu Williams.

The Vikings have had success in recent free agency, adding future Pro Bowlers in consecutive offseasons with CB Antoine Winfield (2004), DT Pat Williams (2005), G Steve Hutchinson (2006) and Allen in 2008. The Vikings also acquired key players on the 2008 NFC North title team through free agency with LB Ben Leber, RB Chester Taylor and K Ryan Longwell all joining Hutchinson in the 2006 free agent class and TE Visanthe Shiancoe joined the club in 2007.

Prior to joining the Vikings, Brzezinski spent the previous six seasons (1993-98) with the Miami Dolphins where he advanced to the position of Staff Counsel/Salary Cap. Brzezinski has been involved with teams that have finished .500 or better in 13 of his 16 seasons in the NFL, have made the playoffs 8 times and have won a Division title 3 times. During the salary cap era of the NFL (1994-present), both the Dolphins and Vikings are among the NFL's best in winning percentage and playoff appearances.

In his current role, Brzezinski works closely with Head Coach Brad Childress and Vice President of Player Personnel Rick Spielman on football-related strategic planning and roster decisions. Brzezinski is also responsible for management and strategic planning of the salary cap, negotiation of player contracts, football operations and administration, team operations, medical and training staff, equipment, video, and player development. He has also represented the Vikings at the League meetings.

Brzezinski has NFL management experience in nearly every area critical to operating a successful NFL franchise. He has worked as the top football executive responsible for all roster decisions in conjunction with the head coach, has experience running a player personnel department, and has researched, developed and implemented processes and technology for the efficient management of pro and college scouting, including the college draft. Brzezinski also has experience in managing the business operations of an NFL franchise and, while in Minnesota, has transformed a substantial salary cap deficit into a long-term competitive advantage. In 2006, Brzezinski played a significant role in the head coaching search and interview process that resulted in the hiring of Brad Childress, the first of 10 head coach hirings in the NFL that season. Brzezinski is a member of the NFL Management Council's Club Services Committee, which has developed new technology and systems for player contract reporting, salary cap management and information management. In 2004 Brzezinski was invited to participate in the NFL-Stanford

Program for Managers at the Stanford Graduate School of Business, a program developed by the NFL to promote development of leaders within the League.

In Miami, Brzezinski assisted in managing business affairs, which included salary cap administration, player contract negotiations, operations and legal affairs. In his tenure, the Dolphins compiled a 55-41 (.573) regular-season record and made the playoffs four times. Brzezinski earned degrees from Nova Southeastern University in Fort Lauderdale, a Juris Doctorate in 1995 and a Bachelor of Science in education in 1992. In addition, Brzezinski is a member of the Florida Bar. Brzezinski and his wife, Leah, who has earned a doctoral degree in education, have 4 children: Ki, Jae, Grace and Anna. The Brzezinski family resides in Edina is very active in the community raising money and awareness for adoption-related causes.



STEVE LACROIX VICE PRESIDENT OF SALES AND MARKETING/ CHIEF MARKETING OFFICER

Steve LaCroix enters his 9th season with the Vikings in 2009 as the team's Vice President of Sales and Marketing/ Chief Marketing Officer. LaCroix oversees all aspects of Vikings generated revenues, including corporate sales, sponsorships, media sales, ticket sales, suite sales and hospitality. LaCroix also leads the team's marketing, radio and television programming, websites, new media initiatives, merchandise and e-commerce operations, community and special events, marketing partnerships, advertising, branding, promotions and game day activities.

The 2008 Vikings used a 6-2 record at home to help claim the NFC North title and host a playoff game for the first time since 2000. LaCroix has led the team to record setting sales revenues in his tenure with the Vikings and cultivated new partnerships with the business community throughout Minnesota and the Upper Midwest. In 2008, the Vikings continued to build upon the "You Made the Team" branding campaign to reach a sellout streak of 115 straight home games.

In 2006, LaCroix and his staff undertook the successful introduction of a new, more modern design of the Vikings traditional uniforms and then added a throwback uniform starting in 2007. In addition, LaCroix's tenure has resulted in several new sales and marketing initiatives, including bringing radio and television broadcast rights in-house, the creation of weekly television programming, opening "Vikings Locker Room" official retail stores, full redesigns of vikings.com and the construction of two Terrace Suites that created the first premium seat offering in the Metrodome.

LaCroix serves on the NFL Club Business Working Group comprised of eight club executives to help shape strategies for implementing league and club initiatives. In addition, LaCroix serves on the Steering Committee of the National Sports Forum, the sports industry's leading annual conference. In 2005, LaCroix was invited to participate in the NFL-Stanford Program for Managers at the Stanford Graduate School of Business, a program developed by the NFL to promote development of leaders within the League.

LaCroix's charitable involvement includes serving as Treasurer of the Viking Children's Fund, which has raised over \$8 million since 1978 benefiting children's health, education and family services throughout the Upper Midwest, including the University of Minnesota Department of Pediatrics. LaCroix also serves on the Board of Directors and Executive Committees of Hunger Related Events and Summit Academy. Hunger Related Events has raised several million dollars for hunger related organizations through the creation of Taste of the NFL as an annual event at the Super Bowl and in many NFL cities. Summit Academy is a non-profit vocational training and educational center that empowers residents in the most economically depressed neighborhoods in the Twin Cities to become educated, employed and self-supporting members of our communities.

Prior to joining the Vikings, LaCroix worked as the Director of Sponsorship Sales for Pacers Sports and Entertainment in Indianapolis, IN from 1999-00. His main responsibilities included overseeing the corporate sales efforts for the National Basketball Association's Indiana Pacers, the WNBA's Indiana Fever and other sports and entertainment events held at Conseco Fieldhouse, for which he negotiated the naming rights deal.

During LaCroix's tenure with Pacers Sports and Entertainment, which began in 1991 as a sales representative, the organization saw dramatic increases in sponsorship, ticket sales and other major corporate partnerships.

LaCroix earned his bachelor's degree at the University of lowa and his master's at Western Illinois University. Steve and wife Sue, who holds her bachelor's degree in nursing from the University of lowa, have two children, Katie and Alex. The LaCroix family resides in Minnetonka.



Steve Poppen begins his 11th season with the Vikings in 2009, currently serving as Vice President of Finance/Chief Financial Officer. Poppen joined the Vikings in 1999 and is responsible for all financial aspects of the team including business planning, budgeting, day-today financial and administrative operations, human resources, information technology, facilities, new stadium project financing and is the team liaison with the Metropolitan Sports Facilities Commission.

A native of Watertown, SD, Poppen spent eight years before joining the Vikings as a Certified Public Accountant in the business assurance group of PricewaterhouseCoopers LLP in Kansas City. In 2006 Poppen participated in the NFL-Stanford Program for Managers at the Stanford Graduate School of Business, a program developed by the NFL to promote growth of leaders within the League. Poppen helped engineer the dramatic renovations to Winter Park during the 2006 off-season that featured a total remake of the locker room and equipment facilities and upgrade of the athletic training areas. In 2009, he joined the NFL's Green Committee to enhance environmental awareness among clubs.

Poppen received his bachelor's degree in accounting from Evangel University in Springfield, MO in 1991. An active member of his community, Poppen serves on the board of Minnesota Teen Challenge, a faith-based drug and alcohol rehabilitation program for Minnesota adults and teens. Poppen serves on the board of the Minneapolis Downtown Council, an organization promoting business development in downtown Minneapolis, and holds a position with the Minnesota State Fair Foundation board of directors and serves on both the Audit Committee and Governance Committee. The State Fair Foundation was created to preserve and improve the historic Minnesota State Fair buildings and grounds and support State Fair educational, scientific and agricultural programs.

Poppen and his wife Christy, who holds a bachelor's degree in elementary education from Evangel, have four children, Natalie, Andrew, Nathan and Avery. The Poppen family resides in Chanhassen.

RICK SPIELMAN VICE PRESIDENT OF PLAYER PERSONNEL

Entering his 4th season with the Vikings in 2009, Rick Spielman has put his stamp on the franchise with one of the most aggressive offseasons in team history and the most active in the NFL entering 2008. The 2008 Vikings added AlI-Pro DE Jared Allen via trade with Kansas City days before the 2008 Draft and saw immediate impact by the pass rushing phenom. The addition of Allen put an exclamation point on an offseason free agency period highlighted by the addition of dynamic WR Bernard Berrian and starting S Madieu Williams. The 2008 Vikings won the NFC North and hosted an NFC Wild Card Playoff game for the 1st time since the 2000 season. The Vikings sent 6 players to the Pro Bowl- DE Jared Allen, DT Pat Williams, DT Kevin Williams, CB Antoine Winfield, RB Adrian Peterson and G Steve Hutchinson- all of which return to the Vikings in 2009.

Spielman begins his 19th season as an NFL executive with his fourth franchise in 2009. Spielman assumed the Vikings' Vice President of Player Personnel role on May 30, 2006 and will be responsible for overseeing the Vikings' pro and college scouting departments. The 2008 Vikings featured standout performances by players signed as free agents, acquired by trade and drafted during Spielman's tenure with the team. Peterson built on his breakout 2007 rockie season by setting the Vikings single-season rushing record with 1,760 yards and became the 1st Vikings RB to lead the NFL in rushing in team history. Allen's impact on the defense was immediate as he led the team with 14.5 sacks to tie for 5th in the NFL. Allen's pressure on QBs along with the Williams DT duo imposing presence against the run allowed the team to rank #1 in the NFL in rushing defense for the 3rd straight season- the 1st team to accomplish the feat since the 1970 AFL-NFL merger. The defensive line's dominance also allowed Winfield to build on his play-making ability and earn All-Pro and Pro Bowl honors for the 1st time in his 10-year career.

Spielman has climbed the ranks of NFL personnel departments with Detroit, Chicago and Miami, ascending to General Manager of the Dolphins for the 2004 season. Spielman's tenure with all 3 franchises has been highlighted by drafting impact players throughout the seven rounds and making key trades and free agency acquisitions. Spielman's teams have won 4 divisional titles and advanced to the playoffs 7 times.

He began his NFL career as a scout with Detroit in 1990 and worked with the club in college scouting for 5 seasons before adding pro scouting duties in 1995 and '96. He moved to Director of Pro Personnel for the Bears from 1997-99 before joining the Dolphins in 2000 as Vice President of Player Personnel. He was promoted in 2002 to Senior Vice President-Football Operations/ Player Personnel and eventually General Manager in 2004. Spielman left the Dolphins during the 2005 off-season and worked with ESPN as an NFL analyst before joining the Vikings. While with Miami for 5 seasons, the team had a winning record 4 times, won the AFC East in 2000 and went to the playoffs in 2000 and 2001 but missed the playoffs in 2002 and 2003 despite 9-7 and 10-6 records respectively. The team drafted its top WR, Chris Chambers, in 2001 and traded for RB Ricky Williams in 2002. Williams posted the top two single-season rushing marks in Miami history with 1,853 yards in 2002 and 1,372 in 2003. The Dolphins' 2005 draft class included 1st-round RB Ronnie Brown, who led the team in rushing with 907 yards and ranked 2nd among all NFL rookies. Joining the impressive rookie group was LB Channing Crowder (3rd round) and CB Travis Daniels (4th round), who both went on to start 14 games in 2005 and finished the season ranked 2nd and 5th on the team in tackles respectively. During his 3 seasons with Chicago the team amassed some of the talent that has propelled the team to the top of the NFC North and found gems late in the draft. The 2000 draft class featured the core of the Bears defense in future years with 6-time Pro Bowler and NFL Defensive Player of the Year LB Brian Urlacher selected in the 1st round and Pro Bowl S Mike Brown, the Bears all-time leader in defensive TDs, drafted in the 2nd round. The team selected perennial Pro Bowl C Olin Kreutz in the 3rd round of the 1998 draft and followed with a 3rd-round find in 1999 by taking WR Marty Booker. The team uncovered 4th-rounders LB Rosevelt Colvin (1999) and LB Warrick Holdman (1999) along with CB Jerry Azumah in the 5th round (1999). The team traded a 7th-round pick in 1999 to arch-rival Green Bay for KR Glyn Milburn, who went on to the Pro Bowl that season. Spielman got his first taste of NFL personnel analysis as a college scout with Detroit from 1990-94 and added pro scouting responsibilities for his final 2 seasons (1995-96) in the Motor City. The Lions enjoyed one of the finest stretches in franchise history in the early 1990s, winning a pair of NFC Central titles in 1991 and 1993 and the team advanced to the playoffs in 1991, '93, '94 and '95. The trio of consecutive post-season berths was a first for the team. The 1991 team set a franchise record with a 12-4 regular season mark, hosted and won a playoff game for the first time since 1957 and advanced to the NFC Championship Game against Washington, losing out on the chance to play in Super Bowl XXVI at the Metrodome. The Lions drafted well during Spielman's tenure, selecting the core talent for the team and several players who earned regular Pro Bowl accolades. The club drafted WR Herman Moore in the 1st round of the 1991 draft and he went on to four Pro Bowl berths while defensive linemen Bohert Porcher and Luther Elliss were



1st-round picks in 1992 and 1995 respectively and each earned multiple trips to Hawaii. The 1995 draft class was especially deep, featuring Elliss, TE David Sloan (2nd round), LB Stephen Boyd (3rd round) and FB Cory Schlesinger (6th round). Elliss, Sloan and Boyd have been Pro Bowlers while Schlesinger was a 3-time Pro Bowl alternate. The team drafted Lions career scoring leader K Jason Hanson in 1992 (2nd round), who has earned a reputation as one of the top kickers of his era.

Following Spielman's playing career at Southern Illinois from 1983-86 he was invited to training camp with the San Diego Chargers (1987) and Lions (1988). As a collegiate player, Spielman was a 1st-Team All-Gateway Conference honoree as a junior and part of the 1983 NCAA Division I-AA national championship team as a redshirt freshman. His younger brother, Chris, was a Pro Bowl LB and a 2nd-round pick of the Lions in 1988. He played 11 NFL seasons with Detroit (1988-95) and Buffalo (1996-98).

Spielman has a bachelor's degree from Southern Illinois and a master's from Ohio State. He and his wife, Michele, have been active with children's charities. The couple has adopted six children, Juan, Luis, Ronnie, J.D., Omie and Whitney.

KEVIN WARREN Vice president of legal affairs/ Chief administrative officer

Kevin Warren's extensive background in athletics and unique perspective in both law and business have been instrumental to the Wilf family ownership group for the entire 5 seasons of their stewardship of the Minnesota Vikings.

Warren enters his 11th season in the NFL and his 5th with the Vikings in 2009. Warren is the Vikings' Vice President of Legal Affairs & Chief Administrative Officer with responsibility for various day-to-day business operational and administrative issues, special projects, legal affairs and strategic planning, while also serving as the Vikings' primary liaison with the NFL.

Prior to joining the Vikings, during 2003-05, Warren worked with the international law firm of Greenberg Traurig, including working with the Wilf ownership group during their acquisition of the Vikings. Warren spent 2001-03 with the Detroit Lions as Senior Vice President of Business Operations & General Counsel. While working with the Lions, he was recognized by Crain's Detroit Business on their "40 Under 40" list, recognizing the top 40 Detroit business leaders under the age of 40. Prior to joining the Vikings' NFC North rivals in Detroit, Warren worked from 1997-2001 with the St. Louis Rams, including the Rams' Super Bowl XXXIV championship over the Tennessee Titans. During his tenure with St. Louis, Warren served as Vice President of Football Administration in 2001 after working as Vice President of Player Programs & Football Legal Counsel from 1997-2000.

Following his graduation from law school, Warren's first exposure to sports law came when he worked with an Overland Park, KS law firm that specialized in representing universities charged with NCAA violations. Warren also worked as a sports and entertainment attorney/agent, representing various professional athletes and entertainers.

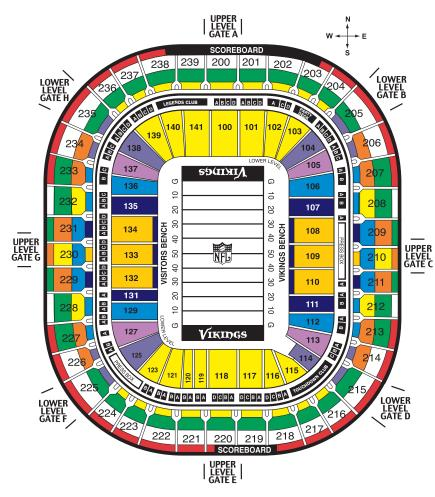
Warren's involvement in athletics helped pave the way for his future career. As a freshman on the University of Pennsylvania basketball team, Warren was a member of the Quakers' lvy. League championship team in 1982. A native of Tempe, AZ, Warren enrolled at Grand Canyon University in Phoenix to complete his undergraduate degree. While at Grand Canyon, he excelled both in the classroom and on the basketball court. Warren scored over 1,100 points during his 2 seasons at Grand Canyon and earned GTE/CoSida Academic All-America as a senior along with NAIA Academic All-America honors as both a junior and senior.

Warren earned his bachelor's degree in business administration from Grand Canyon University in 1986, his master's degree in business administration from Arizona State University in 1988, and his Juris Doctorate degree from the University of Notre Dame School of Law in 1990. Warren is a member of the Kansas and Michigan Bar Associations.

Several members of Warren's family have helped fuel his lifelong passion for sports, including his father, the late Dr. Morrison Warren, Sr., who played professional football for the Brooklyn Dodgers in 1948 during the era of the All-American Football Conference, before the league was merged with the NFL. The senior Warren would go on to be the first African-American President of a major college bowl game when he was named President of the 1982 Fiesta Bowl. Warren's oldest brother, Morrison, Jr., was one of the first African-American scholarship athletes at Stanford, playing football for the Cardinal in the early 1960s, before a severe knee injury cut short his promising athletic career.

An active member of the Twin Cities community, Warren was named to the United Way Board of Directors in 2007, named to the Page Education Foundation Board of Directors in 2006, has taken an active role in Twin Cities Habitat for Humanity and was recognized by Twin Cities Business Journal in 2006 as a Minority Business Leader. Warren has also been a member of the Fiesta Bowl Board of Directors since 2004. Warren and his wife, Greta, who holds a bachelor's degree from Kansas State University, have a daughter, Peri, and a son, Powers. The Warren family resides in Chanhassen, MN.

HUBERT H. HUMPHREY METRODOME



SEASON TICKETS ARE AVAILABLE BY CALLING 612-33-VIKES OR LOGGING ON TO VIKINGS.COM

G R I D I R O N

VIKIDO

VIKINGS VEEKLY SUNDAYS 10:30AM









BRAD CHILDRESS HEAD COACH COACHING EXPERIENCE: 32ND SEASON NFL EXPERIENCE: 12TH SEASON

VIKINGS EXPERIENCE: 4TH SEASON

The Vikings steady progress over the past 3 seasons manifested itself with the 2008 NFC North title and a 10-win season, laying the foundation for the 2009 season. The NFC North championship was the 1st division title for the club since 2000, also the last time the squad hosted a playoff game. The Vikings return a core of talented veterans that features 6 Pro Bowl players and several current team-record holders. Since coming to the Vikings in 2006, Childress has had 9 players earn Pro Bowl honors a combined 17 times.

Childress enters the 2009 season, his 32nd in coaching and 12th on an NFL sideline, with a team poised to build on the progress made in his opening 3 seasons with the Vikings. The NFC North title was Childress' 5th division crown in the past 8 seasons dating back to 2001 with Philadelphia and the 6th playoff appearance in his past 9 seasons. In his past NFL 9 seasons between Minnesota and Philadelphia, Childress has been part of teams that have only suffered 2 losing seasons

The Vikings continued to build on their identity as a physical team that dominates the lines of scrimmage in 2008. The

GETTING DEFENSIVE

The Vikings have established a strong reputation as an opportunistic defense that is able to translate turnovers into points and has elevated rushing defense to previously unmatched levels. The Vikings ranked #1 in NFL rushing defense in 2006, 2007 and 2008, the 1st time since the 1970 AFL-NFL merger a team has accomplished the feat 3 straight years.

NFL DEFENSIVE TDs 2006-08

Minnesota	15	(9 INTs, 6 FRs)
Green Bay	15	(11 INTs, 4 FRs)

NFL RUSHING YARDS ALLOWED 2006-08

Minnesota	. 3,400 yards	.70.8 YDS/GM
Baltimore	3,784 yards	78.8 YDS/GM

VIKINGS TOP DEFENSIVE RANKINGS

1969	#1
1970	#1
1975	
1988	#1
1989	#1
1993	#1
1971	#2
1968	
1972	#5
1994	#5
2008	#6
1966	#6
1967	
1976	

defense established an NFL standard by ranking #1 against the run for the 3rd straight season- the only team since the 1970 AFL-NFL merger to accomplish the feat. Offensively, the team featured the 1st NFL rushing title holder in franchise history when Adrian Peterson ran for a team-record 1,760 yards. Peterson was recognized with the prestigious Bert Bell Award as the Pro Football Player of the Year by the Maxwell Club, tied for runner-up in the Associated Press' Offensive Player of the Year balloting and tied for 4th in the Associated Press' Most Valuable Player voting. Six Vikings were recognized with Pro Bow berths, led by Peterson, G Steve Hutchinson, DT Kevim Williams, DT Pat Williams. DE Jared Allen and CB Antoine Winfield.

The 2008 Vikings were able to capitalize on the acquisition of key elements through free agency, trades and the draft. Allen's impact on the defense was immediate, helping the unit rank #6 in the NFL after finishing #20 in 2007. His 14.5 sacks were the most by a Viking in over a decade and his competitive nature was a natural fit with the team. Allen joined with the proven Williams DT duo to anchor the defense and make the trio the 1st threesome of Vikings defensive lineman to be honored with Pro Bowl berths since 1969 and the days of the Purple People Eaters. Winfield was recognized as a Pro Bowler for the 1st time in his 10th NFL season and was a force against the run and pass.

Another free agent find, WR Bernard Berrian, was 2nd in the NFL with an impressive 20.1 yards-per-catch average. His big-play ability was showcased when he scored on an NFL-record tieing 99-yard TD pass against his old Chicago teammates and followed that up 2 weeks later with an 82-yard punt return TD. Berrian tied with TE Visanthe Shiancoe for the team lead with 7 TD catches. Berrian set a new Vikings record by scoring 3 TDs of 80+ yards in a season.

ADDING TALENT AND KEEPING CHEMISTRY

During Childress' 3 seasons leading the Vikings the team has had 8 players earn 11 NFC Player of the Week honors, including 5 in 2008- 2 on offense, 2 on defense and 1 on special teams. Of those 8 players, 7 joined the Vikings via free agency or the draft since Childress came to the team.

The Vikings ability to add key elements through free agency, trades and the draft while keeping solid team chemistry has been a fundamental principle under Childress' leadership. Finding players whose talents fit the team-first philosophy and whose work ethic matches that of their teammates has helped build a roster that is single-minded and accountable to one another.

STAYING THE COURSE THROUGH ADVERSITY

Since taking over the Vikings in 2006, Childress' teams have one of the most productive rushing attacks in the NFL. The Vikings have the 3rd-best rushing yards per game average in the NFL since 2006 at 141.2 and are tied for 6th in the NFL with 49 TDs on the ground.

The Vikings have been able to overcome adversity and play their best football in the critical times of the season. The Vikings are 13-5 in the months of November and December during the 2007 and 2008 seasons combined. The 2008 squad bounced back from a 1-3 start to go 10-6, the only team in the playoff field that started the season 1-3. The 2008 squad also had to overcome the loss of 2 of the 3 team-voted MVPs from the previous season to injury early in the season. Emerging NFL star LB E.J. Henderson went on injured reserve with a season-ending injury in the 4th game of the year after being named 2007 Vikings Defensive MVP by his teammates and selected as the 2008 defensive captain. Fellow LB Heath Farwell was lost for the year in the preseason opener to a knee injury after being tabbed as the Vikings Special Teams MVP in 2006 and 2007. The Vikings coaching staff was able to move on by developing depth behind



The 2008 Vikings were represented by 6 players in the Pro Bowl, 3 of those players joined the team during Head Coach Brad Childress' tenure - G Steve Hutchinson, RB Adrian Peterson and DE Jared Allen.

each player and adjusting to the enormous loss of both players. PROVEN SUCCESS WITH PHILADELPHIA

Childress joined the Vikings following a 7-year stint with the Philadelphia Eagles, including the final 4 seasons as offensive coordinator. During his tenure in Philadelphia, the Eagles represented the NFC in Super Bowl XXXIX, amassed a 70-42 (.625) record in the regular season, won 4 straight NFC East titles from 2001-04 and advanced to the playoffs from 2000-04. During Childress' time as offensive coordinator (2002-05), the Eagles were 43-21 in the regular season, the most wins in the NFC over that span. Since joining the Eagles in 1999, Childress' teams had a 13-1 mark against NFC North teams including playoff wins over Chicago, Green Bay and Minnesota.

The Eagles offense under Childress was able to excel while adjusting to personnel transition and injuries. The team ranked in the NFL's top 10 in total offense twice in those 4 seasons and assembled numerous individual achievements. In the 4 seasons Childress guided the offense, the team amassed 5,000+ yards each season, averaging 333.8 yards per game in that span. The Eagles offense from 2000-05 featured 7 players who earned 14 berths in the Pro Bowl, highlighted by signal caller Donovan McNabb. Joining McNabb in Hawaii over the span were TE Chad Lewis (3 times), T Tra Thomas (2), G Jerrame Mayberry (1), T Jon Runyan (1), WR Terrell Owens (1) and RB Brian Westbrook (1).

The Eagles improvement during Childress' tenure was remarkable as the team went 5-11 in Andy Reid's staff's first season in 1999. A year later the 2000 Eagles won the 1st playoff game in 8 seasons for the franchise. The 2001 team that won the NFC East was the 1st division title for the Eagles since 1988 and the 2004 team that won 13 regular season games en route to the NFC title set the franchise record for wins.

<u>RUSHING IDENTITY</u>

In the past 3 seasons the Vikings committment to a top-notch running attack has been highlighted by record-setting individual performances, team records and the ability to have different RBs showcase their skills behind a strong offensive line. The team was led on the ground in 2008 by Adrian Peterson, who became the 1st Vikings RB to lead the NFL in rushing.

VIKINGS SINGLE-SEASON RUSHING

RB, SEASON	YARDS
Adrian Peterson, 2008	1,760
Robert Smith, 2000	1,521
Adrian Peterson, 2007	1,341
Michael Bennett, 2002	1,296
Robert Smith, 1997	1,266
Chester Taylor, 2006	1,216

NFL RUSHING AVERAGE 2006-08	
TEAM	YARDS PER CARRY
NY Giants	4.8
Minnesota Vikings	4.7
Atlanta Falcons	

COLLEGIATE PROGRAM BUILDING

Before joining Reid's staff with the Eagles, Childress spent 8 seasons, 1991-98, on the University of Wisconsin campus coaching quarterbacks, running backs and ascending to offensive coordinator. During his tenure in Madison the Badgers played in 5 bowl games, highlighted by Rose Bowl victories to cap the 1993 and 1998 seasons. The Badgers climbed out of the cellar of the Big Ten under the staff led by Barry Alvarez. The coaches inherited a team that was 1-10 in 1990, but turned the program around quickly by finishing as Big Ten co-champions in 1993 and topped UCLA in the Rose Bowl. The Big Ten title and Rose Bowl berth were the 1st for UW since 1963 and the team featured Vikings offensive coordinator Darrell Bevell at 0B. The Badgers repeated the accomplishment during the 1998 season, sharing the conference title and beating UCLA in the Rose Bowl in Childress' last season at the school.

His coaching career began at Illinois from 1978-84 where he began as a graduate assistant before coaching the Illini RBs and WRs. Childress' first taste of NFL coaching came as quarterbacks/quality control coach of the 1985 Indianapolis Colts. He went on to coaching stops at Northern Arizona from 1986-89 and Utah in 1990. It was at NAU where he first met Reid and worked on Lumberjack staffs that featured future NFL head coaches Marty Mornhinweg, Bill Callahan and Reid.

Childress and wife, Dru-Ann, have 4 children- Cara, Kyle, Andrew and Christopher. Born and raised in Aurora, IL, Childress attended Marmion Academy. Childress briefly played OB and WR at Illinois before graduating from Eastern Illinois with a bachelor's degree in psychology. In 2008 Childress was recognized by his alma mater with the Marmion Centurion Award, the highest honor bestowed on Marmion alumni for exceptional achievement in their chosen field.

Childress has expanded the Vikings community outreach efforts by players, welcoming special guests to watch normally closed Saturday practices during the regular season and taking the entire squad on an annual playground build to a local school. In 2008, every Vikings player participated in a community relations event.

Childress' Background	
Coach:	
1978-84	University of Illinois
1985	Indianapolis Colts
1986-89	Northern Arizona University
1990	University of Utah
	University of Wisconsin
1999-05	Philadelphia Eagles
2006	Minnesota Vikings

CHILD	RESS YEAR-BY-YEAR			NF	L PLA	YOF	FS
		W	L	Т	W	L	
1978	University of Illinois	1	8	2			
1979	University of Illinois	2	8	1			
1980	University of Illinois	3	7	1			
1981	University of Illinois	7	4	0			
1982	University of Illinois	7	5	Ó			Liberty Bowl
1983	University of Illinois	10	2				Big Ten Champions. Rose Bowl
1984	University of Illinois	7	4				3
1985	Indianapolis Colts	5	11				
1986	Northern Arizona University	7	4				
1987	Northern Arizona University	7	4				
1988	Northern Arizona University	6	5				
1989	Northern Arizona University	3	8				
1990	University of Utah	4	7				
1991	University of Wisconsin	5	6				
1992	University of Wisconsin	5	6				
1993	University of Wisconsin	10	1	1			Big Ten Co-Champions, Rose Bowl Champions
1994	University of Wisconsin	8	3	1			Hall of Fame Bowl Champions
1995	University of Wisconsin	4	5	2			
1996	University of Wisconsin	8	5				Copper Bowl Champions
1997	University of Wisconsin	8	5				Outback Bowl
1998	University of Wisconsin	11	1				Big Ten Co-Champions, Rose Bowl Champions
1999	Philadelphia Eagles	5	11				
2000	Philadelphia Eagles	11	5		1	1	NFC Divisional Playoffs
2001	Philadelphia Eagles	11	5		2	1	NFC East Champions, NFC Runner-Up
2002	Philadelphia Eagles	12	4		1	1	NFC East Champions, NFC Runner-Up
2003	Philadelphia Eagles	12	4		1	1	NFC East Champions, NFC Runner-Up
2004	Philadelphia Eagles	13	3		2	1	NFC East Champions, NFC Champs, Super Bowl XXXIX
2005	Philadelphia Eagles	6	10				
2006	Minnesota Vikings	6	10				
2007	Minnesota Vikings	8	8				
2008	Minnesota Vikings	10	6		0	1	NFC North Champions



Head Coach Brad Childress takes the Vikings role in the community to heart, starting new initiatives since moving to Minnesota including a program to invite special guests to the Saturday practice at Winter Park. The Vikings started an organization-wide Playground Build in 2006 and have donated a day to building new equipment for a local school each year.

2009 VIKINGS 28 TEAM GUIDE

CLIMBING THE COACHING LADDER



Minnesota Vikings



Brad Childress is named the 7th Head Coach in Vikings history on January 6, 2006. Childress guides the team to the 2008 NFC North title and the playoffs, the 1st Division crown since 2000 for the Vikings. In his opening 3 seasons, the Vikings have 9 players earn 17 Pro Bowl honors.



1991-1998 University of Wisconsin



COACHES

Back in the Big Ten after a 6-year absence, Childress coaches RBs and QBs before taking over offensive coordinator duties for Barry Alvarez. The team climbs to the top of the conference in a short time, plays in 5 bowl games in his final 6 seasons, including Rose Bowl wins after the '93 and '98 seasons. The '93 team is led by QB Darrell Bevell and the '98 team by future Heisman Trophy winner Ron Dayne.



1985 Indianapolis Colts

In his NFL debut, Childress works on the offensive staff under another disciple of the West Coast offense- Colts head coach Rod Dowhower. The Colts' offensive output jumps by 11 TDs over the previous season, interceptions decline and penalties and turnovers both drop.



1978-84 University of Illinois

Childress gets his start in coaching at the University of Illinois working as a graduate assistant in 1978 and working his way up to a full-time job coaching RBs and WRs. The Illini improve from 1 win in 1978 to the Big Ten title and a Rose Bowl berth in 1983. Childress works under Mike White and helps re-write the UI record book with a dominating passing attack. Childress is part of history, coaching against Bear Bryant in his final game in the 1982. Liberty Bowl in Memphis when the Illini face Alabama.



Ent.

1999-2005 Philadelphia Eagles

Reuniting with Reid in Philly, Childress is instrumental in developing 1st-round QB Donovan McNabb. The Eagles become the dominant team in the NFC, making the playoffs 5 times from 2000-05, winning 4 straight NFC East titles from 2001-04 and representing the NFC in Super Bowl XXXIX. McNabb is selected to 5 Pro Bowls with Childress and the team averages over 333 yards per game in his 4 years as Offensive Coordinator. From 2002-05 no NFC team wins more games than Philadelphia's 43.



1990 University of Utah

Joining Ron McBride's staff at Utah, Childress coaches the Utes' WRs where he works with Bryan Rowley, who leaves as the alltime leading WR in school history.



1986-89 Northern Arizona University



Returning to the collegiate ranks, Childress serves as offensive coordinator for the 1st time in his career and the results are immediate for NAU. The Lumberjacks finish #4 in the country in 1986 and TE Shawn Collins becomes the first 1st-round draft pick in school history. The NAU coaching staff includes future NFL head coaches Andy Reid, Bill Callahan and Marty Mornhinweg during the span.



DARRELL BEVELL OFFENSIVE COORDINATOR

COACHING EXPERIENCE: 14TH SEASON NFL EXPERIENCE: 10TH SEASON Vikings Experience: 4th Season

Darrell Bevell enters his 4th season as Offensive Coordinator of the Vikings in 2009, leading a unit that ranks among the NFL's best at running the ball and took dramatic steps forward in the passing game during the 2008 season.

The Vikings offense performed consistently despite making changes at the starting QB position twice during the season and being forced to make adjustments along the offensive line. The 2008 Vikings bounced back from a 1-3 start to finish 10-6 and win the NFC North title, the 1st division crown for the Vikings since 2000 and made the 1st playoff appearance since 2004. The Vikings' 2008 NFC North title marked Bevell's 4th in the past 7 seasons, having won in 2002, '03 and '04 with Green Bay.

The emergence of RB Adrian Peterson as one of the top players in the NFL in only 2 seasons has helped the Vikings establish a ground game that has re-written the Vikings record book. Peterson became the 1st RB in Vikings history to lead the NFL in rushing in 2008, broke the Vikings single-season rushing mark with 1,760 yards and set a new team record with 10 games over the 100-yard mark. Peterson became only the 3rd player in team history to win the Bert Bell Award from the Maxwell Club as the Pro Football Player of the Year. Peterson earned his 2nd Pro Bowl berth and was a 1st-Team All-Pro choice by the Associated Press.

The 2008 Vikings took strides forward in offensive balance by throwing 10 more TD passes than in 2007. Free agent addition WR Bernard Berrian led the team with 964 yards through the air and tied for the team lead with 7 TDs. Berrian's big-play ability helped him post a 20.1-yard receiving average and scored 5 receiving TDs over 40 yards. Berrian tied an NFL record with a 99-yard receiving TD from Gus Frerotte vs. Chicago- only the 11th NFL TD pass play of 99 yards and setting a new Vikings record. The Vikings passing game benefited in 2008 from the emergence of TE Visanthe Shiancoe as a scoring threat, matching Berrian for the team-high with 7 TD catches, 1 shy of the Vikings record for TD catches by a TE.

The 2007 Vikings featured a dynamic backfield that set a team record with 2,634 rushing yards and set a team record with a 5.33 yard-per-carry average. The Vikings scored 22 rushing TDs, an improvement of 10 over the 2006 club.

A rookie sensation in 2007, Peterson joined veteran Chester Taylor to give the Vikings an unrivaled 1-2 punch in the backfield as the tandem combined for a team-record 2,185 yards. Peterson burst onto the NFL scene in 2007 and left his name etched throughout the NFL's and the Vikings' record books. Peterson ran away with the 2007 Associated Press Offensive Rookie of the Year and becoming only the 4th Vikings player and 2nd Vikings RB to win the award. In his 5th NFL game Peterson broke the Vikings single-game rushing record with 224 yards rushing at Chicago and 3 games later he set a new NFL record with 296 yards on the ground against San Diego. Peterson ended the season with 1,341 yards to finish 2nd in the NFL rushing race and post the 2nd-best single-season rushing mark in Vikings history.

Peterson was the only offensive rookie in 2007 to earn Pro Bowl honors and was joined on the NFC squad by FB Tony Richardson, C Matt Birk and G Steve Hutchinson, who both repeated their trips from 2006.

The Vikings development of OB Tarvaris Jackson continued in 2007 as the 2nd-year pro went 8-4 in his 12 starts, guiding the Vikings to all 8 of their wins on the season. As a team the Vikings reduced turnovers dramatically, throwing only 14 interceptions, tied for the 2nd-fewest in a 16-game season in Vikings history. Jackson battled injuries early in the season but started all 5 games of the club's 5-game win streak in November and December.

The 2006 \tilde{V} ikings were led on the ground by free agent acquisition RB Taylor, who set a franchise record with 303 rush-

BIG PLAY CAPABILITY

The Vikings passing game evolved in 2008 and allowed the team to achieve more balance as an offense. The emergence of recent free agent pickups TE Visanthe Shiancoe and WR Bernard Berrian made defenses respect the Vikings air game and allowed RB Adrian Peterson to set the Vikings singleseason rushing record and become the 1st RB in team history to lead the NFL in rushing.

VIKINGS LONGEST PLAYS FROM SCRIMMAGE

PLAYER, GAME	PLAY
Bernard Berrian, vs. Chicago, 11/30/08	.99t catch
Chester Taylor, at Seattle, 10/22/06	95t rush
Charley Ferguson, vs. Chicago, 11/11/62	.89t catch
Bernard Berrian, vs. Detroit, 10/12/08	.86t catch

2008 NFL PASSING TDs OF 20+ YARDS	
TEAM	20+ TDs
Minnesota	13
Dallas	12
New Orleans	12

ing attempts and the 4th-highest total in team history with 1,216 rushing yards. The offense went through transitions during the season with 4 different starting groups in the offensive line and only 3 players starting all 16 games across the front. Of the 3 players who did start every game, 2 of them earned Pro Bowl berths- Birk and Hutchinson.

The Vikings produced a 100-yard rusher in 5 games during the 2006 season with Taylor notching 4 and Artose Pinner breaking the century mark once. The 5 games breaking the 100-yard plateau in 2006 was equal to the amount of 100-yard rushing performances in the previous 2 seasons combined for the Vikings. Minnesota was 5-0 in games with a 100-yard rusher.

When Brad Childress began building his Minnesota Vikings coaching staff he had certain qualities in mind for the men who would lead the team into the future. Childress wanted coaches who were good teachers, hard workers and dedicated to the task. Childress had seen all of those qualities years earlier in a gritty QB who led his 1993 Wisconsin Badger squad to the school's 1st Big Ten title and Rose Bowl berth in 31 years. Over a decade later, the coach and QB were reunited with the Vikings.

Bevell spent 6 seasons working with NFC North rivals Green Bay, spending the last 3 seasons as the Packers' QBs coach. During his tenure with Green Bay the team went 57-39 in regularseason play and won 3 straight North titles from 2002-04, the first 3 titles in the newly-realigned division. The Packers advanced to the playoffs 4 straight seasons from 2001-04. From 2003-05 Green Bay legend Brett Favre led the NFL with 1,026 completions, ranked 2nd with 82 TD passes and ranked 4th in the NFL over that span with 11,330 yards. From 2002-04 the Packers had a 41-game streak with at least 1 TD pass, all thrown by Favre, the 2nd-longest such streak in NFL history trailing 49 games held by Johnny Unitas' Colts from 1956-60.

In 2005, Green Bay led the NFL in completions (383) and attempts (626) and set a new team record in both categories. Favre extended his NFL record for QBs by starting his 221st consecutive game in the 2005 finale. Despite the Packers offense being decimated by injury, Favre still completed 61.3% of his passes on the season, his 5th straight season over 60%.

The 2004 Packers set a team record with 4,449 net passing

BY LAND AND AIR

The Vikings balance between the running game and passing game emerged in 2008 and was helped by the addition of deep threat WR Bernard Berrian. With Berrian's ability to stretch defenses, Adrian Peterson was able to lead the NFL in rushingthe 1st Vikings RB to accomplish the feat. The tandem each posted 100-yard days in 3 games during the season- all wins vs. Detroit, vs. Houston and vs. Chicago at the Metrodome.

MOST VIKINGS 100-YD RUSHER/100-YD	RECEIVER GAMES
PLAYERS, SEASON	100/100 GAMES
Robert Smith & Randy Moss, 2000	5
Bernard Berrian & Adrian Peterson, 200	83
Robert Smith & Cris Carter, 2000	

yards, breaking an 11-year old franchise record en route to ranking 3rd in the NFL in total offense. After setting a team record for rushing yards the season before, the Packers became the 1st NFL team since the 1988-89 San Francisco 49ers to set team marks in rushing and passing in back-to-back seasons. The Packers offense also set a new team record by allowing only 14 sacks on the season with Favre being caught a mere 12 times. The Packers signal-caller threw for 4,088 yards, his 4th career 4,000-yard season and 1st since 1999. His 61.4% completion rate was tied for the 2nd-best in his career.

Bevell stepped into the Packers' QB coaching role in 2003 with solid results. Favre set a career-high with a 65.4% completion rate, led the NFL with 32 TD passes and earned his 8th career berth in the Pro Bowl. The Packers offense was balanced as the team also set a new franchise record with 2,558 net yards rushing. Bevell's debut in the NFL came in 2000 as an offensive assistant with the team. Along with Favre, Bevell worked with future NFC Champion QB Matt Hasselbeck before his trade from



Beveli got his 1st taste of coaching at Westmar University in Lemars, IA in 1996 where he worked as passing game coordinator and QBs coach. He moved on to Iowa State in 1997 as a graduate assistant and then the University of Connecticut for 2 seasons in 1998 and '99 as WRs coach. The '98 UConn Huskies posted a 10-3 record, a school-record 461 points, won the Atlantic-10 Conference North Division title and advanced to the Division I-AA playoff quarterfinals.

As a collegiate player Bevell studied under Childress as the duo helped turn the dormant University of Wisconsin program into a national power. A 4-year starter for the Badgers, Bevell helped guide the team to a 10-1-1 mark as a sophomore in 1993. The squad claimed a share of the Big Ten championship for the 1st time since 1962 and won the Rose Bowl over UCLA. Between his sophomore and junior seasons, Bevell helped UW go 18-4-2. He left Madison as the school's all-time leading passer with 19 team records and a pair of Big Ten marks. His 67.8% completion mark set in 1993 still stands as the conference record while he was a 61.4% passer for his career.

A native of Yuma, AZ, Bevell was a standout at Chaparral High in Scottsdale where he played under his father, James. After redshirting in 1989 as a freshman at Northern Arizona, where Childress was on the coaching staff, Bevell went on a 2-year Mormon mission in Cleveland in 1990-91.

Bevell and his wife, Tammy, have 3 daughters- $\ensuremath{\mathsf{Kylie}}$, Morgan and Hailey.

Bevell's Background	
Player: 1989	Northern Arizona University (QB)
Coach:	,
1996	Westmar University
1997	Iowa State University
1998-99	University of Connecticut
2000-05	Green Bay Packers
2006	Minnesota Vikings



LESLIE FRAZIER ASST. HEAD COACH/DEFENSIVE COORDINATOR COACHING EXPERIENCE: 22ND SEASON

NFL EXPERIENCE: 17TH SEASON (11 COACHING/6 PLAYING) Vikings experience: 3rd season

In his 3rd season with the Vikings in 2009, Leslie Frazier helped guide the 2008 Vikings to the 1st division title since 2000 and 1st playoff berth since 2004 with a 10-6 regular season and the NFC North crown. The 2008 campaign marked Frazier's 2nd with the Vikings and his 1st as Assistant Head Coach/Defensive Coordinator, which expanded his role to include additional administrative tasks along with leading the Vikings rebounded from a 1-3 start to go 9-3 in the final 12 games in 2008, the only team in the NFL in 2008 to make the playoffs after a 1-3 start.

Combining a proven track record of winning as a player and a coach, Frazier joined the Vikings in 2007, mere days after winning Super Bowl XLI with the Indianapolis Colts. The Super Bowl title was the 2nd for Frazier, his 1st coming as a starting CB with the 1985 Chicago Bears in Super Bowl XX. Frazier marked his 10th season as an NFL coach in 2008 and has another 11 years of collegiate coaching experience. In his 10 seasons as an NFL coach, Frazier has suffered a losing season only once- his 1st season with Philadelphia in 1999. He has coached on 6 playoff teams in his 10 seasons and been a part of 5 division championships.

Frazier's 2008 defensive unit ranked #6 overall in the NFL and #1 in the league against the run, making the Vikings the 1st squad since the 1970 AFL/NFL merger to lead the league in rushing defense for 3 straight seasons. The Vikings #6 rank in total defense is the highest since the 1994 season. Of the teams ranked in the top 6 in the NFL, the other 5 had ranked in the NFL's top 10 in 2007 while the Vikings were #20 in 2007, making a 14-position improvement in 2008. The 2008 Vikings defense featured 4 players earning Pro Bowl berths, including 3 defensive linemen with DE Jared Allen and DTs Kevin Williams and Pat Williams and rounded out with 10th-year CB Antoine Winfield earning his 1st Pro Bowl honors. The Vikings dominant line showed prowess as pass rushers as well as against the run. Allen tied for 5th in the NFL with 14.5 sacks and the team total of 45 ranked 4th in the NFL. The Vikings ranked 3rd in the NFL in 2008 by allowing only a 33.5% conversion rate on 3rd down and were 5th in the NFL by allowing 15.8 offensive points per game.

The 2008 Vikings had to overcome the season-ending injury to emerging star E.J. Henderson at MLB in the 4th game and did not have the services of priority free agent signing Madieu Williams at FS until the 9th game of the year as he recovered from preseason injury. The club lost its top nickel back, Charles Gordon, for the 2nd half of the season and 3-time Pro Bowl DT anchor Pat Williams was sidelined the final 2 regular season games and Wild Card playoffs with a shoulder injury. The depth of the roster and the preparation of the coaching staff kept the team on track despite those setbacks.

In his debut season with the Vikings in 2007 the team maintained its dominance against the run, posting the #1 rush defense in the NFL and allowed a mere 3.1 yards per carry. The anchors of the Vikings defense- DTs Kevin Williams and Pat Williams were joined by S Darren Sharper as Pro Bowl honorees, the most defensive Vikings to earn trips to Hawaii since 1992.

Frazier's defense was opportunistic, scoring on 6 interception returns to tie a Vikings record and added a pair of TDs on fumble recoveries. The Vikings' 6 scores by interception return ranks tied for 5th-most in a season in NFL history. The team scored on 3 interceptions in a key road game against the NY Giants to set a team record against the eventual Super Bowl XLII champions. The Vikings tied for 3rd in the NFL in 2007 by allowing only 7 rushing TDs and were 5th in the NFC in total offensive points allowed, an average of 17.8 points per game.

The Vikings defense responded to new faces and new positions with impressive performances in 2007. The team was led in tackles by MLB E.J. Henderson's career-high 155 tackles in his 1st season playing MLB since 2004. Henderson added a careerbest 4.5 sacks and led the team with a career-best 14 tackles for loss while earning Pro Bowl alternate honors and garnering All-Pro votes. The Vikings LBs entered 2007 with only SLB Ben Leber playing his same position from the previous year. One of the most impressive individual performances came from 2nd-year WLB Chad Greenway, who missed his 2006 rookie season with a knee injury but came back in 2007 to rank 2nd on the team with 130 tackles, lead the NFL with 4 fumble recoveries and have a pair of interceptions, including scoring his 1st career TD.

The 2007 Vikings rush defense was the envy of the NFL, allowing 74.1 yards per game on the ground and allowed only 1 opponent RB to break the 100-yard mark.

Frazier came to Minnesota after coaching DBs with Indianapolis and serving as Special Assistant to Head Coach Tony Dungy for 2 seasons. The 2006 Colts defense clamped down on opponents throughout the playoff run that brought the franchise its 1st Super Bowl title since 1970. The team notched 7 interceptions, 8 sacks and took away 6 fumbles. The Indy defense allowed only 2 second-half TDs in the 4 post-season games and held the Bears out of the end zone for the final 3 quarters of Super Bowl XLI en route to the win.

In his 1st season with Indianapolis in 2005, Frazier helped S Bob Sanders earn a berth in the Pro Bowl in his 1st season as a full-time starter and became the 1st Colts DB to play in the game since 1971. The Colts ranked 11th in the NFL in total defense for the season after ranking 29th overall in 2004 and improved in yards allowed per game from 370.6 per game to 307.1.

Prior to his tenure with Indianapolis, Frazier served as defensive coordinator with Cincinnati in 2003 and '04 where he helped the Bengals go .500 in consecutive seasons for the 1st time in 12 seasons. Frazier's NFL coaching debut came from 1999-2002 with Philadelphia where he worked with the Eagles DBs while Vikings' Head Coach Brad Childress worked on the offensive side of the ball. While with the Eagles, Frazier helped CB Troy Vincent earn 4 Pro Bowl berths, S Brian Dawkins went to the game 3 times and Bobby Taylor appear in the all-star game once. The trio all earned Pro Bowl recognition in 2002. Frazier was part of an impressive program-building project in Philadelphia that saw the team improve from a 5-11 record in 1999 to 11-5 in 2000, 11-5 in 2001 and 12-4 in 2002. The team advanced to the playoffs in each of the final 3 seasons Frazier was with the Eagles, including winning the NFC East in 2001 and '02 and advancing to the NFC Championship game in both seasons.

Frazier had spent 11 seasons coaching at the collegiate level before returning to the NFL. In 1997 and '98 he worked with the DBs at Illinois on Ron Turner's staff, who Frazier would face 10 seasons later in the Super Bowl. The staff was part of an impressive rebuilding project with the Illini, going 0-11 in 1997 before winning a bowl game in 1999.

Building programs was not unusual for Frazier before going to Illinois and the Eagles. He started the Trinity College football

DEFENSIVE REBOUND

The Vikings improved pass rush in 2008 keyed a dramatic improvement in total defense for the team and factored into the squad ranking #6 overall, the highest mark since the 1994 team.

2008 NFL TOP-RANKED TOTAL	DEFENSES
TEAM	2008 RANK (2007 RANK)
Pittsburgh Steelers	#1 (#1)
Baltimore Ravens	#2 (#6)
Philadelphia Eagles	#3 (#10)
Washington Redskins	#4 (#8)
NY Giants	#5 (#7)
Minnesota Vikings	#6 (#20)

2007-08 NFL SACKS

TEAM	SACKS
Dallas Cowboys	105
NY Giants	
Pittsburgh Steelers	87
Philadelphia Eagles	85
Tennessee Titans	
Minnesota Vikings	83

program from the ground up as the school started a football team with Frazier as head coach in 1988. Frazier turned the team into a winner, claiming Northern Illinois Intercollegiate Conference titles twice. The school, now known as Trinity International University, named the football field in Frazier's honor in 1997 in tribute to his impact on the campus.

As a player, Frazier was part of the legendary Chicago Bears defense that keyed the Super Bowl XX win over New England. He was a starter at CB on the 1985 Super Bowl team and played for the Bears from 1981-86. He led Chicago in interceptions in 1983, '84 and '85 but his career was cut short by a severe knee injury suffered in the Super Bowl. During his career he had 20 interceptions in 65 games and returned a pair for TDs. Frazier was an All-America DB and standout baseball player at Alcorn State University. In 2007, Frazier was inducted into the SWAC Hall of Fame.

Frazier (4/3/59) was born in Columbus, MS and attended Columbus High School. He and wife Gale have 3 children-Kieron, Chantel and Corey. He holds a degree in business administration and was active in Fellowship of Christian Athletes throughout his playing career. Currently, Frazier works closely with All-Pro Dad, an organization that stresses the importance of fathers taking an active role in the lives of their children and putting family first.

Frazier's Background

Player:	
1977-80	Alcorn State (DB)
1981-86	Chicago Bears (CB)
Coach:	, ,
1988-96	Trinity International University
1997-98	University of Illinois
1999-02	Philadelphia Eagles
2003-04	Cincinnati Bengals
2005-06	Indianapolis Colts
2007	Minnesota Vikings

FG



BRIAN MURPHY SPECIAL TEAMS COORDINATOR **COACHING EXPERIENCE: 18TH SEASON** NFL EXPERIENCE: 4TH SEASON **VIKINGS EXPERIENCE: 4TH SEASON**

Brian Murphy takes over the duties as Special Teams Coordinator for the Vikings in 2009 after spending the past 3 seasons on the Vikings staff as Special Teams Assistant. Murphy brings experience with special teams units and specialists he has gained in various roles during his career. Murphy coordinated the University of Wisconsin special teams from 2002-05 before joining the Vikings.

Murphy will continue developing special teams units that set individual career-highs in 2008 and re-wrote the team record books along the way.

The 2008 special teams was highlighted by veteran K Ryan Longwell booting a career-best, and Vikings-record, 6 FGs of 50+ yards along with hitting 3 game-winning kicks, also a career-high and a team record. Longwell hit a pair of 54-yard FGs on the season, tied for the 3rd-longest FGs in Vikings history and tied for the 2nd-longest of his career. Longwell has now connected on 3 of the 6 longest FGs in team history despite only playing with the Vikings for 3 seasons. Fellow specialist P Chris Kluwe set a new team record with a 47.6-vard gross punting average, breaking a team mark that had stood since 1964. Kluwe's booming punts also set a new team record for 50-yard punts in a season with 35, breaking his own mark of 29 set in 2007. His marks for gross average ranked 4th in the NFL in 2008 and his 50-yarders ranked 3rd. Kluwe has also held on all of Longwell's record-setting kicks.

The 2008 Vikings special teams units found leadership from some new faces after 2-time defending Special Teams MVP Heath Farwell was lost to a preseason knee injury. Rookie free agent DB Husain Abdullah led the team in special teams tackles with 24 as he and fellow reserve DB Eric Frampton helped make up for Farwell's absence. The return game benefited from WR Bernard Berrian's ability to give the units a spark. Berrian returned a punt for an 82-vard TD at eventual NFC champions Arizona, the 3rdlongest punt return TD in team history and the 3rd kickoff or punt return TD in the past 3 seasons for the Vikings. The Vikings also tied for the NFL lead by forcing opponents to 10 missed FGs and notched a Vikings first when Antoine Winfield scored a TD on a 59-yard return of a blocked FG at New Orleans.

In 2007, the Vikings ranked near the top in several NFL categories, including kickoff return average, kickoff coverage, and punts inside the 20. The team finished 4th in the league with an average of 24.8 yards per kickoff return as they returned 59 kicks for 1,461 yards. KR Aundrae Allison led the NFC and finished 3rd in the NFL in kickoff return average, returning 20 kickoffs for 574 yards (28.7 avg.), including a team record 104-yard return for a TD against Detroit that ranks as not only the longest kickoff return but also as the longest play in team history. Allison became the only player in team history to have 3 kickoff returns of 60+ yards in the same season.

The 2007 squad allowed opponents an average starting field position just beyond the 26-yard line (26.2), which ranked 6th in the league. LB Heath Farwell led the team with 32 special teams tackles and was named the special teams MVP for a 2nd straight season. He also recovered 2 onside kicks in '07, setting a team record for the most onside recoveries in a single season and tying a team record for the most in a career. Farwell has found his niche as a special teams standout since he came into the league as an undrafted rookie free agent in 2005, collecting 70 stops in only 39 games played.

Vikings P Chris Kluwe left opponents inside their own 20-yard line 34 times in 2007, which ranked 3rd in the NFL and set a Vikings' single-season record. In the season opener against Atlanta, Kluwe tied a team record as he pinned the Falcons inside the 20-yard line on each of his 5 punts. He also broke a single

game team record at Detroit when he punted 4 times for 230 vards, a gross average of 57.5 yards per punt, and broke his previous single-season shared record with Mitch Berger of punts over 50 yards (22) as he finished the year with 29 kicks of 50+ yards.

In Murphy's NFL debut season, the 2006 Vikings special teams generated 4 takeaways, saw PR Mewelde Moore tie a franchise record with his 2nd career punt return TD and had newly acquired Longwell make all 21 of his field goal attempts under 46 yards. The Vikings successfully executed a fake FG for a TD when Longwell hit TE Richard Owens with a 16-yard pass, becoming the 1st Vikings kicker to throw a TD pass in team history. Vikings 2nd-year P Chris Kluwe matched a team record by landing 28 punts inside the 20 for the season. Moore moved into the top spot in Vikings history for career punt return average at 10.5 yards and ranked 4th in the NFC for the 2006 season with a 10.1 average. Moore returned a punt for a TD for the 2nd time in his career with a 71-varder vs. New England (10/30/06) on Monday Night Football.

Murphy jumped to the NFL after serving as the special teams coordinator/outside linebackers coach for the University of Wisconsin from 2002-05. During the 2005 season, Murphy helped Wisconsin rank at or near the top of the Big Ten in several special teams categories, including punting and kicking. Sophomore P Kenneth DeBauche finished 1st in the Big Ten and 7th among Division I-A players with a 44.8 yards-per-punt average, which stands as a University of Wisconsin singleseason record. DeBauche's performance earned him a spot on the 2005 1st-team All-Big Ten roster, the 2005 Sports Illustrated All-American 2nd team and the 2005 CollegeFootballNews.com Sophomore All-American 2nd team. With DeBauche's leg and the punting unit's outstanding coverage, the Badgers ranked 1st in the conference and 12th in the nation with a 39.3 net punting average. The team also averaged 41.5 yards per kickoff, which was good enough for 4th place in the Big Ten, and current Vikings K Taylor Mehlhaff finished 2nd in scoring among conference kickers, tallying 98 points on the season.

While his kicking and punting crews put up impressive statistics, Murphy's return units also led the Big Ten in punt and kickoff return categories, averaging 14.7 yards and 20.0 yards respectively during their 10-3 season in 2005. Returner Brandon Williams, who tied a Badgers' record with 2 punt returns for TDs.

H

The Vikings specialists and return teams had record-setting performances in 2008, highlighted by P Chris Kluwe and \breve{K} Ryan Longwell posting some of the best performances in team history.

LONGEST FGs IN VIKINGS HISTORY PLAYER, GAME

VIKINGS SINGLE-SEASON GROSS PUNTING AVG.	
PLAYER, SEASON	AVG
Chris Kluwe, 2008	47.6
Bobby Walden, 1964	46.4

<u>CLUTCH KICKING</u>

Ryan Longwell enjoyed a record-setting season in 2008 with the Vikings, setting a new team mark for most 50+ yard FGs and booting 3 game-winners, including the 50-yarder vs. NY Giants to seal the NFC North title.

VIKINGS MOST 50+ YARD FGs IN A SEASON	
PLAYER, GAME	50+ FGs
Ryan Longwell, 2008	6
Paul Edinger, 2005	3
Fuad Reveiz, 1992	3
Jan Stenerud, 1984	3

finished 2nd in the conference with a 14.6 yards-per-punt return average and ranked 2nd in kickoff returns, averaging 28.0 yards per attempt. As a result of his standout season, Williams was named to the 2005 Associated Press All-America 2nd team as an all-purpose player and the 2005 Rivals.com All-America 2nd team as a punt returner. He also earned Honorable Mention honors on the 2005 Sports Illustrated All-America team and the 2005 CollegeFootballNews.com All-America team. Williams currently ranks 2nd in school history for career kickoff return yards (2,349) and holds the University of Wisconsin team records for career punt return average and kickoff return average.

Murphy, now in his 18th year on the sideline, stepped into the coaching role for the first time in 1992 when he coached the defensive line at Benedictine University (IL). He then became an assistant recruiting coordinator and academic liaison for Wisconsin from 1993-94. As a graduate assistant, Murphy helped the Badgers' offensive and defensive lines from 1994-96 and the defensive backs at Baylor University in 1997. The following year he acted as the defensive coordinator/recruiting coordinator for the University of San Diego. After a season at USD he returned to his alma mater, Lehigh University to coach the defensive line and serve as the strength and conditioning coordinator, and before his final position with Wisconsin, Murphy was an administrative



assistant for UW from 2000-02.

Throughout his college coaching career, Murphy helped lead his squads to 8 bowl games ('94 Rose Bowl, '95 Hall of Fame Bowl, '96 Copper Bowl, '00 Sun Bowl, '02 Alamo Bowl, '03 Music City Bowl, '05 Outback Bowl, '06 Capital One Bowl), 6 of which his teams won. He coached 6 Big Ten Players of the Week and one Master Coaches Game-Changing Plays of the Week and one Master Coaches Survey-Special Teams Play of the Year. Prior to DeBauche and Williams, Murphy coached special teams stars Jim Leonhard, who holds the Big Ten career record for punt return yardage with 1,347 yards and NFL long snapper Matt Katula.

Murphy graduated with a bachelor of arts in international relations in 1992 from Lehigh, where he also was a four-year letterwinner as a defensive lineman. He went on to earn his master's in education administration from the University of Wisconsin in 1997. Murphy and his wife, Maggie, have a son, Eamon, and a daughter, Flynn.

Murphy's Background	
Player:	
1988-91	Lehigh University (DL)
Coach:	
1992	Benedictine University
1993-96	University of Wisconsin
	Baylor University
1998	University of San Diego
1999	Lehigh University
2000-05	University of Wisconsin
2006	Minnesota Vikings

ERIC BIENIEMY RUNNING BACKS

COACHING EXPERIENCE: 9TH SEASON NFL EXPERIENCE: 13TH SEASON (4 COACHING/9 PLAYING) Vikings Experience: 4th Season

In 3 seasons coaching the Vikings RBs, Eric Bieniemy has helped the unit perform at a record-setting pace that has improved in each campaign. With the unique perspective of a 9-year NFL vet himself, Bieniemy has guided his players to career-high totals.

Bieniemy landed his 1st NFL coaching position with the Vikings in 2006 and has responded by guiding a 1,000-yard rusher in all 3 seasons with Minnesota and helping Vikings RBs break the 100-yard mark 23 times in 48 regular season games.

In 2008 the Vikings ground game was the foundation for the NFC North champions winning 10 games. Highlighted by All-Pro RB Adrian Peterson setting Vikings records for rushing yards in a season with 1,760 and 100-yard games in a season with 10, the Vikings averaged over 146 yards per game rushing. Peterson became the 1st Vikings RB to lead the NFL in rushing and was honored with Pro Bowl and Associated Press 1st-Team All-Pro recognition. Peterson was honored by the Maxwell Club with the Bert Bell Award as the Pro Football Player of the Year and was tied for runner-up in the AP's Offensive Player of the Year voltage.

The 2007 Vikings featured the top-ranked rushing offense in the NFL and set a team record with 2,634 team rushing yards. Minnesota also set a team record with a 5.33 yard per carry average and scored 22 rushing TDs. The Vikings posted the top 2 team rushing varbormances in the league in '07 with a team-record 378 yards on the ground vs. San Diego and 311 yards at Chicago.

In 2007, Peterson joined veteran Chester Taylor as the tandem combined for a team-record 2,185 yards. Peterson made an immediate impact and set numerous NFL and team records in his 1st season in the league. He became only the 4th Vikings player and the 2nd Vikings RB to win the Associated Press Offensive Rookie of the Year, earned a starting nod in the Pro Bowl and was named MVP of the game. In his 5th NFL game Peterson broke the Vikings single-game rushing record with 224 yards rushing at Chicago and 3 games later he set a new NFL record with 296 vards on the ground against San Diego. Peterson ended the season with 1,341 yards to finish 2nd in the NFL rushing race despite missing 2 games. Peterson and Taylor became the 1st Vikings RB duo to rush for consecutive 1,000-yard seasons in Vikings history. Tony Richardson helped pave the way for Peterson and Taylor's recordsetting season on his way to being the 1st Vikings FB to earn Pro Bowl honors since Bill Brown in 1968.

In 2006, Bieniemy helped guide free agent pickup Taylor to 1,216 yards and recorded the longest rushing play from scrimmage in team history with a 95-yard TD gallop at Seattle. The Vikings RBs posted 5 games over the century mark on the season with Taylor accounting for 4 and Pinner adding another. Taylor became a full-time starter for the 1st time in his career with the Vikings and responded to the workload with a battering style. Bieniemy prepared Artose Pinner for his lone start of the season in

place of Taylor and he responded against his old Lions teammates with a career-high 125 yards and tied a Vikings record with 3 rushing TDs in the game. Bieniemy honed Jeff Dugan to step into the starting job at FB after veteran Tony Richardson was sidelined by injury. Dugan had not started a game at FB in his career before being called upon for the final 7 games of 2006.

Bieniemy spent the prior 3 seasons (2003-05) as RBs coach at UCLA and was also the Bruins' recruiting coordinator in 2005. In 2005, the Bruins finished with a 10-2 record, a #16 ranking in The Associated Press poll, and also earned a 50-38 Sun Bowl victory over Northwestern. Bieniemy tutored RB Maurice Jones-Drew for 3 seasons, who was drafted in the 2nd round of the 2006 NFL Draft by the Jacksonville Jaguars. In 2005, Drew rushed for 914 vards and 13 TDs and was selected to virtually every All-America 1st-Team as an all-purpose player/kick returner. In 2004, Drew became just the 10th Bruin to rush for 1,000 yards in a season (1,007) and set a single-game school record with 322 yards and 5 TDs at Washington. As a freshman in 2003, Drew earned 3rdteam Freshman All-America honors as a KR/RB after rushing for almost 600 yards and returning 2 kickoffs for TDs. Bieniemy also coached Chris Markey to 561 yards rushing in 2005, and in 2004, Manuel White had his most productive season as a Bruin, rushing for over 750 yards and catching 20 passes.

Prior to joining the UCLA staff, Bieniemy began his collegiate coaching career by working 2 seasons (2001-02) at his alma mater, Colorado, as RBs coach. In 2002, the Buffalces ranked 9th in team rushing in the NCAA with 232.8 yards per game on the ground. Chris Brown ranked 3rd in the nation with a 153.4 yards per game average, and the Colorado TBs and FBs combined for over 3,000 yards rushing to lead the nation. Bieniemy made an immediate impact at Colorado in his 1st season in 2001 as the Buffs ranked 8th in the nation in rushing, averaging 228.5 yards per game. The TBs and FBs combined for 2,620 yards, the most yards out of all the RB positions in college football in 2001. Bieniemy had returned to Colorado in order to complete his degree in sociology. He also served as an assistant at Thomas Jefferson High in Denver in the fall of 2000 before his return to Colorado.

Bieniemy played 9 seasons in the NFL (1991-99) and was a 2nd-round pick of the San Diego Chargers in the 1991 NFL Draft. He played 4 seasons in San Diego (1991-94) and was a member of the Chargers' 1994 AFC Championship team that played San Francisco in Super Bowl XXIX. Bieniemy went on to play 4 seasons with Cincinnati (1995-98) and one season with the Philadelphia Eagles in 1999. Vikings' head coach Brad Childress was in his first season with the Eagles as QB coach in '99.

Bieniemy's name continues to be prominent throughout

<u>RUSH TO EXCEL</u>

In the past 3 seasons the Vikings have had a 1,000-yard rusher each year and in 2008 Adrian Peterson became the 1st Vikings RB to lead the NFL in rushing. Peterson and Chester Taylor give the Vikings a great 1-2 punch and make defending the Vikings a tough task. In 3 seasons coaching the Vikings RBs, former NFL back Eric Bieniemy has coached Peterson and FB Tony Richardson each to Pro Bowl honors and helped Taylor and Peterson etch their names throughout the Vikings record books.

VIKINGS CAREER 100-YARD RUSHING GAM	ES
PLAYER	100+ GAMES
Robert Smith	
Chuck Foreman	
Adrian Peterson	16

2008 NFL RUSHING YARDS	
PLAYER	YARDS
Adrian Peterson, Minnesota	1,760
Michael Turner, Atlanta	1.699


 Colorado's record books as he remains the school's all-time leader in rushing yards (3,340), all-purpose yards (4,351), touchdowns (42), and scoring (254 points). He was the nation's 2nd-leading rusher in 1990 with 1,628 yards, along with 17 TDs, and he finished 3rd that year in the Heisman Trophy balloting behind BYU's Ty Detmer (the winner) and Notre Dame's Raghib Ismail. Bieniemy earned unanimous All-America honors in 1990 and was a 2-time All-Big Eight selection in 1988 and 1990, earning the conference's Offensive Player of the Year award in '90. He was part of Colorado's national championship team in 1991 that defeated Notre Dame in the Orange Bowl. As a junior, he was named to CU's prestigious 25-member "All-Century Football Team," the only active member selected to the team honoring the first 100 years of Buffalo football.

Bieniemy was born in New Orleans, LA (8/15/69) and earned 2nd-team All-America honors from USA Today at Bishop Amat High School in LaPuente, CA as a senior when he rushed for 2,002 yards and 30 TDs.

Bieniemy and wife, Mia, have sons, Eric III and Elijah.

Bieniemy's Background Player: 1987-90

1987-90	University of Colorado (RB)
1991-94	
1995-98	Cincinnati Bengals (RB)
1999	Philadelphia Eagles (RB)
Coach:	
2000	Jefferson (CO) High
2001-02	University of Colorado
2003-05	University of California-Los Angeles
2006	Minnesota Vikings





KARL DUNBAR DEFENSIVE LINE

COACHING EXPERIENCE: 14TH SEASON NFL EXPERIENCE: 10TH SEASON (5 COACHING/5 PLAYING) Vikings experience: 4th Season

In the past 3 seasons under Karl Dunbar the Vikings defensive line has become a benchmark for consistency and performance, establishing an NFL mark for rushing defense along the way.

Dunbar enters his 12th season on a collegiate or professional sideline in 2009 and his 5 seasons coaching in the NFL match his 5 as an NFL player. His current stint in the NFL is his 2nd after he worked as a defensive line coach for the Chicago Bears in 2004. An 8th-round draft choice by the Pittsburgh Steelers and legendary head coach Chuck Noll in 1990, Dunbar went on to play with New Orleans (1992-93) and Arizona (1994-95). He also spent a season each with Orlando and Rhein in the World League.

The 2008 Vikings became the 1st NFL club since the 1970 AFL-NFL merger to rank #1 in rushing defense for 3 straight seasons. By acquiring DE Jared Allen via trade, the standout DT tandem of Kevin Williams and Pat Williams were even more effective. The trio all earned Pro Bowl honors in 2008, the 1st trio of Vikings defensive linemen to be recognized since 1969 and the days of the Purple People Eaters.

The Vikings pass rush in 2008 was keyed by Allen's 14.5 sacks, the most by a Viking since 1997. Kevin Williams tied for the sack lead among NFL DTs with 8.5, his best total since 2004. The benefit was seen in the Vikings total defense ranking #6 in the NFL, the highest mark for the club since the 1994 season.

In 2007, the Vikings held opponents to 1,185 yards on the ground, or an average of 74.1 yards per game. The Vikings' tough interior was anchored by DTs Kevin Williams and Pat Williams, who both earned Pro Bowl honors for the 2nd consecutive season. Kevin Williams notched his 4th career interception, setting a team record for the most career INTs by a defensive lineman.

The outstanding 2007 performance came on the heels of a record-setting 2006 season when the Vikings defense allowed just 985 rushing yards, or 61.6 yards per game. That total set a team record and ranked 2nd in the NFL since the 1970 merger behind only the Baltimore Ravens' 970 yards allowed in 2000.

As the assistant head coach/defensive line coach in 2005 for his alma mater, LSU, Dunbar was reunited with head coach Les Miles, whom he worked under at Oklahoma State in 2002-03. The Tigers won the SEC West in 2005 and upset Miami in the Peach Bowl to end the season.

THREE'S COMPANY

The Vikings sent 3 defensive linemen to the Pro Bowl in 2008 and landed DT Kevin Williams and DE Jared Allen on the Associatd Press' 1st-Team All-Pro squad. Kevin Williams and Pat Williams became the 1st Vikings DT duo to earn Pro Bowl honors 3 times.

VIKINGS DT TANDEMS IN THE PRO BOWL

PLAYERS	SEASON
Kevin Williams/Pat Williams	2008
Kevin Williams/Pat Williams	2007
Kevin Williams/Pat Williams	2006
Gary Larsen/Alan Page	1970
Gary Larsen/Alan Page	1969

The 2005 season was Dunbar's 2nd tour of duty at LSU, as he had previously worked with the Tigers' strength and conditioning program in 2000-01. He returned to the Tigers in 2000 under head coach Nick Saban and helped kick-start the team to an 8-4 finish and a win in the Peach Bowl. The following season the squad went 10-3, won the SEC title for the 1st time since 1986, when Dunbar was a freshman defensive lineman, and won the Sugar Bowl. In 7 seasons as a player and coach with LSU, Dunbar helped amass a 60-24-1 record, win a pair of SEC titles and play in 6 bowl games.

During Dunbar's 1st stint in the NFL with the Bears in 2004, he helped tutor a young and talented line that included rookie 1st-round pick Tommie Harris and 2nd-rounder Tank Johnson. Harris opened all 16 games, the first Bears DT to accomplish the feat since 1975. The Bears' attack ranked #2 in the NFL in total defense in 2005 and saw Harris earn a Pro Bowl berth.

Dunbar tutored Vikings' All-Pro DT Kevin Williams at Oklahoma State during his senior season and helped him become the 1st OSU defensive lineman to be a 1st-round draft pick (9th in 2003) since Leslie O'Neal (8th in 1986).

A standout player at LSU, Dunbar was a starter for his final 3 seasons and earned 2nd-Team All-SEC acclaim as a senior in 1989. Dunbar was part of Tiger teams that won or shared a pair of SEC titles in 1986 and 1988, posted a 31-15-1 record and played in the Sugar, Gator and Hall of Fame bowls. As a senior in 1989, Dunbar was LSU's co-captain with QB Tommy Hodson. He was also a linemate at LSU with former Vikings Pro Bowler Henry Thomas.

Dunbar (5/18/67) graduated from LSU with a bachelor's degree in criminal justice. He and wife, Pamela, have 3 children – Karmichael MacKenzie II, Mickel Angelle and Nickolette Alyse.

Dunbar's Background Player:	
1990 1992-93	Louisiana State University (DL) Pittsburgh Steelers (DL) New Orleans Saints (DL)
Coach:	Arizona Cardinals (DL)
1997	Opelousas (LA) High Beau Chene (LA) High Nicholls State University
2000-01	
2005	Chicago Bears Louisiana State University Minnesota Vikings



JASON GLENN Special teams asst/player development coord.

COACHING EXPERIENCE: 1ST SEASON NFL EXPERIENCE: 7TH SEASON (1 COACHING/6 PLAYING) Vikings experience: 2nd season

Jason Glenn makes his coaching debut with the Vikings in 2009, pursuing a career in the NFL combining areas where he excelled during his own 6-year NFL playing career. Glenn will assist in dual areas with the Vikings- helping coach the special teams units and working with the Vikings Player Development programs.

Glenn's experience as a special teams standout and as a player who took advantage of opportunities at the club and NFL level through Player Development will allow him to relate closely with current players. Having players embrace roles on special teams and taking pride in performing in that phase of the game will enhance the units. At the same time, having players embrace continuing educational opportunities, internships and career development off the field will help those players successfully transition to post-football life.

Glenn worked diligently during his NFL career to finish his bachelor's degree at Texas A&M and pursue a master's degree. An active participant in Player Development projects during his career and a regular supporter of community outreach efforts, Glenn was able to give back to his community throughout his career.

Originally a 6th round (#173 overall) draft pick by Detroit in 2001, Glenn played for the NY Jets from 2001-04 before going to Miami in 2005 and joining the Vikings in 2006. A standout special teams player throughout his career, Glenn made 1 start on defense, opening a game at MLB for the Jets in 2003.

During his Jets career, Glenn had the chance to play with his older brother, Aaron, a former 1st-round draft choice at CB by the Jets. Glenn joined the Vikings in 2009 from the Houston, TX public school system where he worked as an assistant athletics director. A product of the Houston area, Glenn was named the Houston Touchdown Club's Defensive Player of the Year and a Texas 5A all-state honoree as a senior at Nimitz High. Glenn moved on to Texas A&M where he was an All-Big 12 choice as a senior.

Glenn and wife, Terrika, have a daughter, Kaidance and a son, Jason II. The family resides in suburban Minneapolis.

Glenn's Background Player:	
	Texas A&M (LB)
2001-04	NY Jets (LB)
2005	Miami Dolphins (LB)
2006	
Coach:	5 ()
2009	Minnesota Vikings



JIM HUEBER Assistant offensive line

COACHING EXPERIENCE: 36TH SEASON NFL EXPERIENCE: 4TH SEASON Vikings Experience: 4th Season

Jim Hueber has a proven track record as a collegiate and professional offensive line coach with 35 seasons of experience under his belt. Hueber's linemen have paved the way for some of the most impressive and record-setting rushing performances by running backs in the NFL and college football.

The 2008 Vikings rode the powerful offensive line to a 10-6 record and helped Adrian Peterson become the 1st Vikings RB to lead the NFL in rushing in the 48-season history of the franchise. Peterson set a new Vikings single-season rushing record with 1,760 yards and established a new team record with 10 games of 100+ rushing yards. He earned his 2nd straight Pro Bowl berth and became only the 5th player in NFL history to run for 3,000+ yards in his opening 2 seasons in the League. Steve Hutchinson represented the Vikings line at the Pro Bowl for the 3rd straight season with the club and for the 6th time in his career. The Vikings won the NFC North with a 10-6 record, the 1st Division title for the club since 2000.

The 2007 Vikings featured the top-ranked rushing offense in the NFL and set a team record with 2,634 rushing yards as a team. Minnesota also set a team record with a 5.33 yard per carry average, scored 22 rushing TDs, and had 8 games on the season featuring a 100-yard rushing performance. The Vikings posted the top 2 team rushing performances in the NFL in '07 with a team-record 378 yards on the ground vs. San Diego and 311 yards at Chicago.

Úp front, C Matt Birk and G Steve Hutchinson earned Pro Bowl honors for their performances in 2007 for the 2nd consecutive year, which was the 1st time since 1999-2000 that the Vikings had 2 offensive linemen earn the honor in back-to-back seasons. Rookie Adrian Peterson joined veteran Chester Taylor as the tandem combined for a team-record 2,185 yards. In his 5th NFL game Peterson broke the Vikings single-game rushing record with 224 yards rushing at Chicago and 3 games later he set a new NFL record with 296 yards on the ground against San Diego. Peterson ended the season with 1,341 yards to finish 2nd in the NFL rushing race and post the 2nd-best single-season rushing mark in Vikings history. Peterson and Taylor became the 1st Vikings Ris duo to rush for consecutive 1,000-yard seasons in Vikings history. Hueber made his NFL debut in 2006 after 33 seasons in the

Hueber made his NFL debut in 2006 after 33 seasons in the collegiate game. His proven talent for improving the running game

showed as Taylor took advantage of his 1st full-time starting role in the NFL to run for 1,216 yards, the 6th-highest single-season total in Vikings history. The 2006 Vikings posted 5 games with a 100-yard rusher, which matched the total of the 2004 and 2005 Vikings teams combined.

Hueber is familiar with the Twin Cities after spending 1984-91 on the Golden Gophers' coaching staff. In his current role he is reunited with Head Coach Brad Childress, whom he coached with at Wisconsin. Hueber works closely with a former pupil in Vikings Offensive Coordinator Darrell Bevell, who as a Badger QB, helped Wisconsin rise to national power.

Hueber spent the 1995-2005 seasons coaching the Wisconsin linemen after beginning his tenure in Madison, working with the RBs from 1992-94. Hueber moved to tutoring the linemen in 1995 and his group paved the way for 1999 Heisman Trophy winner Ron Dayne to leave with the all-time college football rushing title with 6,397 yards.

Hueber played a major part in rebuilding the Badger program. Wisconsin played in 11 bowl games in his 14 seasons in Madison. The 1993 Badgers went 10-1-1 to claim a share of the Big Ten title and a berth in the Rose Bowl for the 1st time since 1962. The 1993 win over UCLA was the 1st Rose Bowl title for the Badgers in school history and started a remarkable streak of success as the Badgers won or tied for the Big Ten crown 3 times from 1993-99. During Hueber's tenure, UW posted a 112-57-4 record, including an 8-3 bowl mark.

Prior to moving across the border to Wisconsin, Hueber guided the Golden Gophers offensive line for 8 seasons from 1984-91. Starting at Minnesota on the staff of legendary head



coach Lou Holtz. During his tenure with the Gophers, Hueber's linemen paved the way for all-time leading rusher and 1st-round draft pick Darrell Thompson to run for 4,654 yards.

Hueber and his wife, Nancy, are parents to Jeffrey, Jonathan, Joseph and Kristine. In the spring of 2009, Hueber was inducted into the Alumni Hall of Fame for his alma mater, Northeast Catholic High School in Philadelphia.

Hueber's Background	
Player:	
1967-68	University of South Dakota (C)
Coach:	
1974	University of Cincinnati
1975-78	Dodge City CC
1979-80	Wichita State University
1981-82	Temple University
1983	Memphis State University
1984-91	University of Minnesota
1992-2005	University of Wisconsin
2006	Minnesota Vikings

JIMMIE JOHNSON TIGHT ENDS

COACHING EXPERIENCE: 9TH SEASON NFL EXPERIENCE: 14TH SEASON (4 COACHING/10 PLAYING) Vikings experience: 4th season

Entering his 4th season with the Vikings' coaching staff in 2009, Jimmie Johnson brings a blend of NFL expertise as both a player and as a coach which has proved to be a valuable asset during his 3 years with the team. During his decade in the NFL as a player, Johnson was committed to the art of blocking, helping pave the way for 1,000-yard rushers in 8 of his 10 seasons. Now as a coach, he continues to stress the importance of the skill to his current TEs unit, which in 2009 will again include 11-year veteran Jim Kleinsasser and emerging pass catcher Visanthe Shiancoe, a 3rd-year Viking.

Last season Johnson saw the emergence of Shiancoe as a top-tier NFL TE. Shiancoe led the NFC and tied for 3rd among TEs in the NFL with 7 TD receptions. The 7 scores came up just 1 shy of the Vikings single-season record for TEs held by Joe Senser (8 in 1981). Shiancoe set new career highs in all major statistical categories with 42 receptions for 596 yards to go along with his 7 TDs. He also had a day for the records books, when he tied the Vikings single-game scoring mark for a TE with 2 TDs and matched the 2nd best effort by a Vikings TE with 136 yards vs. Atlanta (12/21/08). While Shiancoe racked up the accolades through the air. Kleinsasser continued to show his value in the running game as he helped pave the way for Adrian Peterson to finish the year as the NFL's rushing king and earn in his 2nd Pro Bowl berth in as many seasons. Peterson set records for single-season rushing yards (1,760) and games of 100+ yards (10) en route to becoming the 1st Viking to lead the NFL in rushing.

In 2007, Kleinsasser and Shiancoe assisted the Vikings recordsetting rushing attack and contributed in the passing game. In Shiancoe's 1st season with the Vikings, he finished with career highs in every category as he hauled in 27 receptions for 323 yards and 1 TD. He caught the longest pass by a Vikings' TE in team history, a 79-yarder on a reverse by WR Sidney Rice. Kleinsasser, who was recognized for his unselfish blocking with a spot on the USA Today's All-Joe Team, added 4 catches for 43 yards and a TD. In 2006, Johnson's TE corps helped newly-acquired Taylor run for 1,214 yards in his 1st season as a full-time starter. Taylor's total ranked as the 4th-highest single-season mark in Vikings' history. Jermaine Wiggins tied for 2nd on the team with 46 receptions.

During his 10 NFL seasons as a tight end, Johnson spent timel with Washington, Detroit, Kansas City and Philadelphia. Originally selected in the 12th round of the 1989 NFL Draft by the Washington Redskins, he was a long-shot rookie who not only made the final squad, but also went on to play in all 16 games that year. While with the Redskins, Johnson played under the legendary Joe Gibbs and was part of teams that went 34-14 in regular season action and

TIGHT END TWO STEP

Vikings TEs Visanthe Shiancoe and Jim Kleinsasser have elevated their games since playing together and offer a perfect complement to each others strengths. Shiancoe had a career year in 2008, highlighted by 7 TD catches to tie for the Vikings lead. Kleinsasser, a rugged blocker who re-signed with the team as a free agent in 2009, has been key to the Vikings dominant rushing attack.

VIKINGS TD CATCHES BY TEs

PLAYER, SEASON	TDs
Joe Senser, 1981	8
Visanthe Shiancoe, 2008	7
Joe Senser, 1980	7
VIKINGS CAREER STARTS BY TES	

VININGO UNILLII UTAITIO DI TES	
PLAYER	STARTS
Steve Jordan	149
Jim Kleinsasser	104

4-1 in the playoffs. He was a member of the 1991 Redskins team that reached the pinnacle of the NFL, winning Super Bowl XXVI over Burfla to in the stadium he now calls home – the Metrodome. His best season statistically was 1990, when he caught 15 passes for 218 yards and a pair of TDs. That year he averaged 14.5 yards per catch, which trailed only Gary Clark's team-leading 14.8 average, and caught his 1st NFL TD on a 4-yard pass from Stan Humphries in a 41-38 overtime win at Detroit (11/4/90). In 1991, Johnson caught 3 passes in the opening 6 games, including 2 for TDs from Mark Rypien in the 1st and 2nd games of the year vs. Detroit (9/1/91) and at Dallas (10/6/91) on Monday Night Football. A neck niµury suffered at Chicago (10/6/91), however, placed Johnson on injured reserve for the rest of the Redskins championship season.

Following his 3 seasons with Washington, Johnson joined the Lions in 1992 as a Plan B free agent and went on to start 10 of the 22 games he played from 1992-93 under head coach Wayne Fontes. After his release by Detroit in November 1993, Johnson joined Kansas City and head coach Marty Schottenheimer for the 1994 season. That year the Chiefs played against the Vikings in the preseason game held in Tokyo and went on to ride Hall of Famers Joe Montana and Marcus Allen to a 9-7 record and a berth in the playoffs. Johnson played in 7 games and started 1 that season.

In 1995, Johnson moved on to Philadelphia where he enjoyed his most productive seasons as part of the 2-TE power running game employed by the Eagles. Johnson blocked for Ricky Watters as he earned Pro Bowl berths in 1995 and '96 while breaking the 1,000-yard mark each season from 1995-97. In 1996, Watters set the Eagles team record for attempts with 353, the 2nd-most yards in team history with 1,411, and the 2nd-most rushing TDs with 13. The Eagles took NFC east runner-up honors in 1995 and '96 while advancing to the playoffs both seasons under Ray Rhodes. During that time, Johnson started 18 of the 51 games he played and had a career best 18.1-yard receiving average in 1996, when he caught 7 passes for 127 yards. His final NFLTD came from QB Bobby Hoying vs. Cincinnati (11/30/97).

As a player, Johnson was durable, seeing action in all 16 games in 6 of his 10 seasons. He finished his career with 61 catches for 723 yards and 5 Tbs while playing in 5 postseason games. He also blocked for 1,000 yards rushers in 8 of his 10 NFL seasons, helping Earnest Byner break the 1,000-yard mark and earn Pro Bowl honors in 1990 and 1991. Barry Sanders repeated the feats in Detroit in 1992 and '93, and in Philadelphia, Johnson helped Watters get over the 1,000-yard plateau in 1995, '96 and '97. Johnson finished his career clearing the way for Deuce Staley in 1998, who gained 1,000+ yards in only his 2nd NFL season.


After his playing days were over, Johnson entered coaching, beginning his career as the running backs coach at South Carolina State in 2001, where he helped the Bulldogs finish 6-5. He then held the offensive coordinator position at Shaw University in 2002 before becoming offensive coordinator/OBs coach at Texas Souther in 2004 and 2005. Johnson had an immediate impact in both positions. In 2005 at TSU, Johnson helped develop sophomore RB Brent Wilson into a 1st-Team All-SWAC performer with 1,032 rushing yards, 10 rushing TDs and 1 receiving TD. Wilson became the 1st TSU player to break the 1,000-yard mark since 1998 and was the lone sophomore on offense to earn 1st-Team honors after making a dramatic improvement over his freshman season when he finished with 16 rushing yards. At Shaw, Johnson helped resurrect the Bears football program that had been discontinued since 1978. The team went 7-3 in both 2002 and 2003 and rejoined the Central Intercollegiate Athletic Conference in '03.

Johnson attended Howard University, where he earned his bachelor's degree in consumer studies. As a senior he was an All-Mid-Eastern Athletic Conference choice after hauling in 31 receptions for 546 yards and 9 TDs. For his college career, Johnson finished with 16 TDs and 1,229 receiving yards on 73 catches.

A native of Augusta, GA, Johnson attended T.W. Josey High School. He and his family reside in Shakopee.

Johnson's Background

Player:	
1985-88	Howard University (TE)
1989-91	
1992-93	Detroit Lions (TE)
1994	Kansas City Chiefs (TE)
1995-98	Philadelphia Eagles (TE)
Coach:	
2001	
2002-03	
2004-05	Texas Southern University
2006	Minnesota Vikings
	=





DEREK MASON ASSISTANT DEFENSIVE BACKS COACHING EXPERIENCE: 16TH SEASON NFL EXPERIENCE: 3RD SEASON VIKINGS EXPERIENCE: 3RD SEASON

Following a 2008 season that saw the Vikings defense rank #6 overall and featured CB Antoine Winfield earn his 1st Pro Bowl in his 10th NFL season, Derek Mason returns to his role as Assistant Defensive Backs coach for his 3rd year with the Vikings.

Mason brings 15 seasons of coaching experience on both sides of the ball and was exposed to the NFL through the Minority Coaching Fellowship program in 1996 with the St. Louis Rams, 2000 with the NY Giants and 2006 with the Oakland Raiders. He joined the Vikings staff in 2007, working with Defensive Backs coach Joe Woods.

The 2008 Vikings DBs were solid in pass defense and run support during the year. All 5 Vikings DBs who started, Antoine Winfield, Darren Sharper, Cedric Griffin, Madieu Williams, Tyrell Johnson, and nickel backs Charles Gordon and Benny Sapp, posted INTs during the season. The ability to play the run by the DBs was a major factor in the Vikings leading the NFL in rushing defense for the 3rd straight year. Overall, the Vikings defense ranked #6 in the NFL, the highest ranking since 1994 by the Vikings.

Mason and DBs coach Joe Woods were forced to prepare several players to assume starting or key roles due to injury during the season. The team started 2008 2nd-round draft pick Johnson for the opening 7 games as safety opposite Sharper as Williams recovered from a preseason injury. The team had to deal with a season-ending injury to nickel back Gordon and elevate 2008 Vikings newcomer Sapp to take over the role. Against the run, Griffin ranked 2nd on the team with a career-best 100 tackles while Winfield was tied for 2nd on the team with 9 tackles for loss.

In 2007, Mason helped coach a defensive backfield that included Sharper, who went to the Pro Bowl and finished the season tied for the team lead with 4 INTs and scored on 1 in an upset win at Giants Stadium. Against the NY Giants, the Vikings set a team record as they returned 3 INTs for TDs, including a 93-yard return by Dwight Smith that ranks as the 4th-longest INT return in Vikings' history and a 20-yarder by Sharper.

Despite currently coaching on the defensive side of the ball, Mason has spent much of his career working with WRs and special teams. He helped elevate numerous college players to new heights and improve throughout their careers. In his most recent position before joining Minnesota, Mason tutored the Ohio University WRs under head coach Frank Solich and helped the Bobcats improve from a 4-7 season in 2005 to a 9-5 mark in 2006, ending their season in the GMAC Bowl against Southern Mississippi. The Bobcats won 7 consecutive games in the middle of the 2006 season, highlighted by a 20-17 win at Big Ten opponent Illinois. The team advanced to the Mid-America Conference title game against Central Michigan and the Bobcats berth in the GMAC Bowl marked the 3rd bowl appearance in school history and the first since the 1968 Tangerine Bowl.

Prior to joining the staff at Ohio, Mason spent 2004 coaching WRs at New Mexico State and helped the Aggies lead the conference in passing. In 2003, he was co-defensive coordinator/assistant head coach at Division I-AA St. Mary's College in California, where he helped DB Wes Boba earn All-America honors in the final season the Gaels fielded a football team. During the 2002 season, Mason mentored the receivers and assisted with special teams at Utah. The 2002 Utes finished with 2 of the top 10 WRs in the Mountain West Conference and led the league in kickoff returns. During Mason's season in Utah, the team also featured future #1 overall NFL Draft pick QB Alex Smith and WR draftee Paris Warren.

Mason made his 1st appearance on the defensive side of the ball in 2001 at Bucknell. Mason spent his early coaching years in the West, coaching running backs at Idaho State from 1997-98 after coaching wide receivers from 1995-96 at Weber State. His coaching career began at Mesa CC in 1994.

As a player, Mason was a 2-year starter and 4-year letterman at Northern Arizona, where he was teammates for a season with Vikings offensive coordinator Darrell Bevell and played under Larry Kentera and Steve Axman. During Mason's playing days at NAU, the Lumberjacks' staff included future NFL head coaches Brad Childress, Marty Mornhinweg and Bill Callahan.

A native of Phoenix, Mason attended Camelback High School. He and his wife, Leighanne, have two daughters – Makenzie and Sydney.

Mason's Background

Player:	
1988-91	Northern Arizona University (DB)
Coach:	
1994	Mesa Community College
1995-96	Weber State University
1997-98	Idaho State University
1999-2001	Bucknell University
2002	University of Utah
2003	St. Mary's College (CA)
2004	New Mexico State University
2005-06	Ohio University
2007	Minnesota Vikings



PAT MORRIS OFFENSIVE LINE COACHING EXPERIENCE: 34TH SEASON NFL EXPERIENCE: 13TH SEASON VIKINGS EXPERIENCE: 4TH SEASON

In the past 3 seasons with the Vikings, the offensive lines under Pat Morris' instruction have built a running game that has earned a place in the team and NFL record books. Morris will be entering his 13th season coaching in the NFL in 2009 and has 21 seasons of experience at the collegiate level.

In the past 12 seasons (1997-2008), Morris has coached lines that have cleared the way for the NFL's #1 rushing attack 3 times (1998, '99, '07) and ranked in the NFL's top 10 on 8 occasions.

The Viking's powerful 2008 rushing attack was key to the club winning the NFC North title with a 10-6 mark, the 1st Division championship for the Vikings since 2000. In his 2nd NFL season, RB Adrian Peterson became the 1st Viking to lead the league in rushing and broke team records with 1,760 yards rushing and 10 games over the 100-yard mark. Standout G Steve Hutchinson was named 1st-Team All-Pro and went to his 3rd straight Pro Bowl in his 3 seasons with Minnesota.

The 2007 Vikings featured the top-ranked rushing offense in the NFL and set a team record with 2,634 rushing yards. The team set a franchise record with a 5.33 yard per carry average, scored 22 rushing TDs, and had 8 games on the season featuring a 100-yard rushing performance. The Vikings posted the top 2 team rushing performances in the NFL in '07 with a team-record 378 yards on the ground vs. San Diego and 311 yards at Chicago

Two of Morris' players, C Matt Birk and Hutchinson, earned Pro Bowl honors for their performances in 2007 for the 2nd consecutive season, which was the 1st time since 1999-2000 that the Vikings had 2 offensive linemen earn the honor in back-toback years. Peterson joined veteran Chester Taylor as the tandem combined to rush for a team-record 2,185 yards. In his 5th NFL game Peterson broke the Vikings single-game rushing record with 224 yards on the ground at Chicago and 3 games later he set a new NFL record with 296 rushing on the ground against San Diego. Peterson ended the season with 1,341 yards to finish 2nd in the NFL rushing race and post the 2nd-best single-season rushing mark in Vikings history. Peterson and Taylor became the 1st Vikings RB duo to rush for consecutive 1,000-yard seasons in Vikings history.

In 2006 Taylor took advantage of his 1st full-time starting role

RUSH TO JUDGEMENT

During Pat Morris' 12 seasons coaching offensive line in the NFL his units have paved the way for some impressive rushing performances, including paving the way for 3 teams to lead the NFL in rushing in 1998, 1999 and 2007.

RBs BEHIND MORRIS' LINES PLAYER, TEAM

PLAYER, TEAM	YARDS
Garrison Hearst, San Francisco 1997	1,019
Garrison Hearst, San Francisco 1998 #	1,570
Charlie Garner, San Francisco 1999 #	1,229
Charlie Garner, San Francisco 2000	1,142
Garrison Hearst, San Francisco 2001	1,206
Garrison Hearst, San Francisco 2002	
Garrison Hearst, San Francisco 2003	
Kevin Jones, Detroit 2004	1,133
Kevin Jones, Detroit 2005	664
Chester Taylor, Minnesota 2006	1,216
Adrian Peterson, Minnesota 2007 #	
Adrian Peterson, Minnesota 2008 *	1,760
* NFL's leading rusher (individual)	
# NFL's #1 rushing offense (team)	

in the NFL to run for 1,216 yards, the 4th-highest single-season total in team history. The Vikings posted 5 games with a 100-yard rusher on the season, which matched the 2004 and 2005 Vikings teams combined.

Morris spent 2004 and 2005 in the NFC North as the offensive line coach for the Detroit Lions on Steve Mariucci's staff.

Before joining the Lions, Morris spent 7 seasons with the San Francisco 49ers, 2 as TEs/assistant offensive line coach (1997-98) and 5 as OL coach (1999-2003), and 6 of those seasons (1997-02) were under Mariucci. During the 6 seasons under Mariucci, the 49ers made the playoffs 4 times with a pair of NFC West titles. During his time with the 49ers, the team totaled the 2nd-highest rushing total in the NFL, averaging 135.5 yards per game over the 7-year span. San Francisco's offensive line cleared the way for 5 2,000-yard rushing seasons, with 2,544 in 1998 (franchise record), 2,095 in 1999, 2,244 in 2000, 2,244 in 2002, and 2,279 in 2003. Four offensive linemen played in the Pro Bowl during Morris' time working with the line, including G Kevin Gogan (1998), G Ray Brown (2002), C Jeremy Newberry (2002-03), and G Ron Stone (2003). The 49ers had 1,000-yard rushers in 6 of Morris' 7 seasons with the team, including Garrison Hearst's franchise-record 1,570 yards in 1998.

Morris also has familiarity with the state of Minnesota from his 4 seasons at the University of Minnesota (1979-82) as offensive line coach under Joe Salem. He spent a season at Northern Arizona (1978) before joining the Gophers' staff. Morris began his coaching career at Southern California as a graduate assistant from 1976-77. He graduated from USC following his playing days in 1976.

During his college playing and coaching career, Morris was associated with 5 Rose Bowl teams and 2 national championships. Morris was born in Cleveland, OH, and is married to wife, Kathy.

Worris' Background	
Player:	
1972-75	University of Southern California (OL)
Coach:	
1976-77	University of Southern California
1978	Northern Arizona University
1979-82	University of Minnesota
1983-86	University of Southern California
1987-94	Michigan State University
1995-96	Stanford University
1997-03	San Francisco 49ers
2004-05	Detroit Lions
2006	Minnesota Vikings

Marria¹ Deakground



FRED PAGAC LINEBACKERS

COACHING EXPERIENCE: 32ND SEASON NFL EXPERIENCE: 11TH SEASON (9 COACHING/2 PLAYING) **VIKINGS EXPERIENCE: 4TH SEASON**

The most experienced member of the Vikings defensive staff, Fred Pagac enters his 4th season with the team and his 32nd season of coaching in 2009. In his 3 Vikings seasons, Pagac's LBs have been key to the team ranking in the top 10 of NFL total defense twice- #6 in 2008 and #8 in 2006.

The 2008 Vikings LBs overcame adversity to solidify a defensive unit that finished the season ranked #6 in the NFL in total defense and #1 in rushing defense for the 3rd straight season, becoming the 1st team since the 1970 AFL-NFL merger to lead the League in rush defense 3 straight seasons. The unit had to overcome the loss of emerging star and defensive captain MLB E.J. Henderson to a season-ending injury in the 4th game. Veteran SLB Ben Leber took over defensive playcalling and the team didn't miss a beat. Leber tied for the NFL lead with 4 fumble recoveries while WLB Chad Greenway led the team in tackles with 150 and emerged as a blitz threat, notching 5.5 sacks, the 4th-most by a Vikings LB in team history.

When Henderson was lost for the season Pagac had to prepare undrafted 2nd-year man David Herron to step into the void as the team searched for a replacement, which was former Vikings starter Napoleon Harris. When Harris picked up a fumble and went 27 yards for a TD it marked the 4th score a Vikings LB has produced in the 3 seasons Pagac has coached the position.

In 2007 Henderson led the team with a career-high 155 tackles in his 1st season playing MLB since 2004. He added a career-best 4.5 sacks and led the team with a career-high 14 tackles for loss while earning Pro Bowl alternate honors. The LB corps entered 2007 with only Leber playing his same position from the previous year. Leber tied for the team lead with 5.0 sacks, matching his career-best mark set as a rookie with San Diego in 2002, and posted a career-high 88 tackles. Greenway, who missed his 2006 rookie season with a knee injury, came back in 2007 to rank 2nd on the team with 130 tackles, lead the NFL with 4 fumble recoveries and have a pair of interceptions, including scoring his 1st career TD.

The 2006 Vikings finished #8 in NFL total defense and #1 against the run for only the 3rd time in team history. The team had not cracked the top 10 in total defense since 1994 but the Vikings defense became a calling card as the team set a franchise record and posted the 2nd-lowest rushing yards allowed by an NFL team since the 1970 merger at 985 yards, an average of 61.6 per game. The Vikings LBs played a key role in the defensive dynamic by accounting for 9.5 sacks, 6 INTs and 2 TDs. Henderson led the team in tackles with 142 and posted with 3.0 sacks and 2 INTs under Pagac's watch, including a 45-yard TD on his 1st career INT. Leber made his impact on the team felt in his 1st season with the team with 3.0 sacks, an INT and scored a TD on a fumble recovery.

The Vikings have scored 15 defensive TDs in the past 3 seasons (2006-08), tied for the NFL lead over that span. The Vikings LBs have contributed 4 of those TDs, all by different players- 2 by fumble recovery and 2 by interception return.

VIKINGS	TDs SCORED BY LBs 2006-08	
PLAYER,	GAME	

PLAY Ben Leber, vs. Detroit (10/8/06) FR in end zone E.J. Henderson, vs. Detroit (10/8/06) 45 INT return Chad Greenway, at NY Giants (11/25/07)37 INT return Napoleon Harris, at Jacksonville (11/23/08) 27 FR

Pagac coached LBs for the Kansas City Chiefs for 2 seasons (2004-05) and with the Oakland Raiders for 3 seasons (2001-03) before coming to the Vikings. Prior to entering the professional ranks. Pagac spent 23 years on the coaching staff at Ohio State. where he aided in the development of several top players.

Under Pagac's direction in 2005, Chiefs 3rd-year LB Kawika Mitchell led the team with a career-high 135 tackles and 14 passes defensed as he started all 16 games at MLB for the 1st time in his career. Pagac also tutored rookie LB Derrick Johnson, who finished 3rd on the team with 110 tackles and added 2.0 sacks and 9 passes defensed on his way to being named the club's Mack Lee Hill Award winner, which is given to KC's top rookie. Johnson became the 1st rookie LB in Chiefs history to start all 16 games since LB Dino Hackett accomplished the feat in 1986. The Chiefs defense finished 7th in the NFL against the run in '05, and 6th in the NFL with 31 takeaways.

In 2004, 3rd-year LB Scott Fujita led the Chiefs for the 2nd consecutive season in tackles with 112. Kawika Mitchell bounced back from an early-season ankle injury to start 12 games and finished 2nd on the team with 85 tackles. The Chiefs defense finished 12th in the NFL against the run.

In 2002, Pagac helped the Raiders defense to a #11 overall NFL ranking and a #3 ranking against the run as Oakland won the AFC and faced Tampa Bay in Super Bowl XXXVII. Pagac tutored Napoleon Harris as he was named to Pro Football Weekly's All-Rookie team and finished 3rd on the team in tackles. In 2001, MLB and former Viking Greg Biekert led the Raiders with 108 tackles and tied a career high with 3.0 sacks.

From 1978-2000, Pagac coached at his alma mater, Ohio State, and worked with 10 Buckeyes defensive performers who earned All-America honors, including Vikings CB Antoine Winfield. Winfield was a 2-time All-America pick and won the Jim Thorpe Award as the nation's top defensive back in 1998. Pagac also tutored future Pro Bowl LBs Chris Spielman, Pepper Johnson and Mike Vrabel, as well as CB Shawn Springs, LB Na'ill Diggs, S Mike Doss, and CB Nate Clements. Andy Katzenmoyer won All-America accolades in 1997 and won the Butkus Award as the nation's top LB. During Pagac's 23 years on the Ohio State coaching staff, the Buckeyes played in 20 bowl games. As a player and coach, Pagac was part of 6 Rose Bowls with the Buckeves.

Pagac was assistant head coach to John Cooper in 2000 in his final season at OSU. From 1996-99, Pagac served as defensive coordinator. In 1998, the Buckeyes led the nation in rushing defense, ranked 2nd in pass defense, and were 4th overall. Pagac was among 5 finalists for the Frank Brovles Award as the NCAA's top assistant in '98.

In '97. Ohio State allowed 170 points to rank 2nd in the nation in scoring defense. That season the Buckeyes also ranked 2nd in the nation in pass defense. In 1996, Ohio State was 1st in the country in pass defense and ranked 2nd in scoring defense, allowing just 131 points, which was the fewest surrendered by Ohio State since 1979.

Prior to being named defensive coordinator in 1996, Pagac tutored Ohio State's LBs for 14 seasons (1982-95). He began his coaching career as a graduate assistant under the legendary Woody Hayes in 1978 before joining the staff on a full-time basis under Earle Bruce in 1982. Pagac coached on the Buckeyes staff with Vikings QB coach Kevin Rogers from 1977-78.

Pagac entered the NFL as a TE with Chicago in 1974 as a rookie free agent, where he was honored with the club's prestigious Brian Piccolo Award. Pagac also played 13 games for Tampa Bay in their 1976 inaugural season.

Pagac was a 3-year starter at TE for Ohio State from 1971-

COACHES

73. He was part of Buckeyes teams that compiled an impressive 25-6-2 record over his playing career, including a 19-3 mark in the Big Ten. During his senior season in '73, the Buckeyes posted a 10-0-1 record and finished 2nd in the final AP poll.

Pagac (4/26/52) was born in Richeyville, PÅ. He and his wife, Bernie, have a daughter, Jennifer, and a son, Fred, Jr., who played LB at Ohio State, with the Frankfurt Galaxy and currently works as a graduate assistant at Ohio State.

Pagac's Background	
Player:	
1970-73	Ohio State University (TE)
	Chicago Bears (TE)
1976	Tampa Bay Buccaneers (TE)
Coach:	
1978-2000	Ohio State University
2001-03	Oakland Raiders
2004-05	Kansas City Chiefs
2006	Minnesota Vikings



Kevin Rogers returns for his 4th season with the Vikings in 2009 and will work with a pair of seasoned signal callers in Tarvaris Jackson and Sage Rosenfels along with developing 2ndyear pro John David Booty.

The 2008 Vikings had Jackson and veteran Gus Frerotte both under center as the team went 10-6 and won the NFC North- the 1st Division title for the Vikings since 2000. When Jackson took over for an injured Frerotte in the 13th game of the season at Detroit (12/7/08) he led the team on a 4th-quarter comeback win and posted wins in 2 of the final 3 wins of the regular season. In Jackson's 1st start after an 11-game layoff when Frerotte took over the reins, he earned his 1st career NFC Offensive Player of the Week honors after a career-best 4 TD day at Arizona (12/14/08) in an upset win over the eventual NFC Champions. In the final 4 regular season games, Jackson had an 8 TD to 1 INT ratio and a passer rating of 115.4.

The 2008 Vikings passing game made big plays down the field, connecting on 2 of the 3 longest passing plays in team history during the season. Bernard Berrian was on the receiving end of an NFL-record tieing 99-yard TD vs. Chicago (11/30) and an 86-yard score vs. Detroit (10/12).

In 2007, Rogers watched Jackson, the former 2006 2ndround draft choice, finish the season with an 8-4 mark as a starter, including 7-3 in his final 10 starts with wins over the 2006 NFC Champion Chicago Bears (twice) as well as the Super Bowl XLII champion NY Giants and 2007 playoff-bound San Diego Chargers.

Rogers prepared Jackson in 2006 as the rookie took over the starting duties for the final 2 games of the season. Jackson's athleticism produced a 5.1 yards-per-carry average and a rushing TD along with 3 passes of 30+ yards in his 47 completions, including a 50-yarder.

For Rogers, the 2009 season will mark his 35th year in the coaching profession, 28 of which have been at the collegiate level. He has coached an impressive list of players such as Donovan McNabb, Marvin Harrison and Napolean McCallum, and has been fortunate to coach alongside some of the legends of the game, sharing the sideline with the likes of Woody Hayes, Paul Pasqualoni and Frank Beamer.

Before joining Minnesota, Rogers spent the 2002-05 seasons at Virginia Tech, where he guided back-to-back Hokies OBs to impressive performances. Rogers helped OB Bryan Randall etch his name throughout the school record book as he became the all-time leader in passing yards, touchdowns and total offense. Randall ended his career in 2004 with Atlantic Coast Conference Player of the Year and Offensive Player of the Year honors. In 2005, Rogers guided OB Marcus Vick in his debut as a starter on to 1st-Team All-ACC honors. Vick led the ACC in pass efficiency, while the Hokies led the conference in scoring offense at 33.8 points per game, including a league-high 51 TDs. During Rogers' tenure, the Hokies amassed a 39-14 record, won the ACC title in 2004 and played in the 1st ACC Championship Game in 2005 after winning the ACC Coastal Division. The team also advanced to bowl games in each of his 4 seasons.

Prior to his successful stint at Virginia Tech, Rogers spent the 1999-2001 seasons at Notre Dame as the offensive coordinator/ OBs coach on Bob Davie's staff. He played a part in the 2000 Irish squad that finished 9-3 and was invited to the Fiesta Bowl in the school's debut in a Bowl Championship Series game. Rogers worked with QB Jarious Jackson in his final season and helped the senior signal-caller leave with the single-season passing yardage record in 1999 and set school marks for attempts and completions. Jackson ended his career as the 4th-ranked quarterback in school history and was selected in the 7th round of the 2000 NFL Draft, the first Irish QB drafted since Rick Mirer in 1993.

Rogers' longest tenure came with Syracuse University, where he coached from 1991-1998 and helped the Orange to a combined 68-26-1 record and 6 bowl appearances. He joined the team as guarterbacks coach on Pasgualoni's staff, was named assistant head coach in 1995, serving as the recruiting coordinator from 1995-97 before being promoted to offensive coordinator in 1997. During Rogers' time with Syracuse, the team tied for the 1996 Big East title and won the crown outright in 1997 and '98, becoming the 1st team in conference history to win 3 straight championships. It was also during that time that Rogers became acquainted with Vikings' Head Coach Brad Childress, as the Philadelphia Eagles began evaluating Rogers' star pupil, Donovan McNabb, before the 1999 NFL Draft. McNabb excelled under Rogers' tutelage, leaving Syracuse with the majority of the school's passing records and earning 3 straight Big East Offensive Player of the Year awards from 1996-98 before being drafted #2 overall by the Eagles. Individually, McNabb was one of the most decorated players in team history, but other Orange players benefited from Rogers' teaching as well. From 1992-98, Syracuse QBs were prominent in league play as McNabb was a 1st-Team All-Big East choice in each of his 4 seasons (1995-98), Kevin Mason earned 1st-Team acclaim in 1994 and Marvin Graves was a 2nd-Team choice in 1992 when he ranked 2nd in the nation in passing. Graves held the school records that McNabb would soon break as both still stand among the top QBs in school history. Rogers also helped groom future NFL stars Marvin Harrison, Qadry Ismail and Rob Konrad

Rogers' spent 1983-90 on the staff at Navy, where he spent 7 seasons working with the offense and future NFL standout Napolean McCallum. From 1980-82, he coached RBs at his alma mater, William & Mary. Rogers got his start in coaching at Virginia Beach's Bayside High (1974-76) before serving as a graduate assistant at Ohio State under the legendary Woody Hayes in 1977-78, where he also coached with Vikings LB coach Fred Pagac.

A 1974 graduate from the College of William & Mary, where he also played LB, Rogers went on to receive his master's degree from Ohio State in 1978. Rogers and his wife, Betty, have 3 children – Kevin, Megan and Ryan. Kevin is a former Villanova QB and works as a pro scout for the Super Bowl XLI Champion Indianapolis Colts. Ryan earned his degree from Notre Dame and is in grad school at Syracuse's Newhouse School of Communications. Megan is the Manager of Football Administration for the Cleveland Browns.

Rogers' Background	
Player:	
1969-70	Massanutten Academy (LB)
1971-73	College of William & Mary (LB)
Coach:	
1974-76	Bayside (VA) High School
1977-78	Ohio State University
1979	Mainland (FL) High School
1980-82	College of William & Mary
1983-90	U.S. Naval Academy
	Syracuse University
1999-2001	University of Notre Dame
2002-05	Virginia Tech University
2006	Minnesota Vikings

GEORGE STEWART WIDE RECEIVERS

COACHING EXPERIENCE: 27TH SEASON NFL EXPERIENCE: 22ND SEASON (21 COACHING/1 PLAYING) Vikings Experience: 3rd Season

Vikings WRs coach George Stewart enters his 3rd season on the Vikings staff and his 21st year on an NFL sideline. Having previously coached in Pittsburgh, Tampa Bay, San Francisco and Atlanta, Stewart has a proven track record of getting players to perform at the top of their games.

Over the years, Stewart has been a part of several successful programs, highlighted by 7 playoff appearances in the past 13 seasons and a pair of NFC Championship games with San Francisco in 1997 and Atlanta in 2004. Recently, Stewart helped win 3 NFC Division titles in the past 7 seasons – 2002 with San Francisco, 2004 with Atlanta and 2008 with the Vikings.

In 2008, the Vikings WRs contributed to much of the success of an improved passing attack. Led by priority free agent signing Bernard Berrian, the Vikings led the NFL with 13 TDs through the air of 20+ yards. Berrian had a career year, setting highs in yards with 964 and TDs with 7. Berrian's 20.1 yards per catch ranked #1 in the NFL among players with 35+ catches, while on the receiving end of 2 of the 3 longest receptions in Vikings' history with an 86-yard TD reception vs. Detroit (10/12/08) and a 99-yard TD catch vs. Chicago (11/30/08). The 99-yard strike tied an NFL mark for the longest play from scrimmage. For the 2nd straight year, Bobby Wade hauled in a team-high 53 passes and caught the longest TD of his career, snaring a 59-yarder at Arizona (12/14/08).

In his 2007 Vikings debut, Stewart had the challenge of coaching a unit that included rookie Sidney Rice and Wade, a free agent pickup. Nonetheless, each of the new players found success under Stewart's tutelage. Wade set career-highs with 54 receptions and 647 receiving yards and Rice led the team with 4 receiving TDs. Rice, who ranked 3rd on the team with 31 catches for 396 yards, was 2nd among NFL rookies with 4 TDs.

Throughout Stewart's coaching career, he has been fortunate to learn from some of the game's all-time greats, beginning both his playing and early coaching careers under college legend Lou Holtz. Stewart went on to work in the NFL side-by-side with Chuck Noll, Sam Wyche, George Seifert and Dan Reeves, all men who led teams to the NFL pinnacle and a berth in the Super Bowl.

During Stewart's tenure in Atlanta, the team won the NFC South title in 2004 and advanced to the NFC Championship game against Philadelphia. Stewart's WRs with the Falcons included Jenkins, Ashley Lelie and Roddy White.

Prior to joining Atlanta, Stewart was an integral part of the San Francisco 49ers' success from 1996-2002, as the team advanced to the playoffs 5 times in those 7 seasons. In 1997, the 49ers won the NFC West with a 13-3 mark and eventually lost to Green Bay in the NFC championship game. During that time, Stewart tutored the 49ers wide receiving corps and helped elevate each of Terrell Owens, J.J. Stokes and Tai Streets performances, with Owens making Pro Bowl appearances in 3 straight seasons from 2000-02 as well as earning consensus All-Pro honors in each of those years. In the 3 seasons Stewart worked with Owens, the WR had 17 games over the 100-yard receiving mark and 5 games with 150+ yards. Before working with Stewart, Owens' career-highs for season receptions was 67, a mark he shattered with 97, 93 and 100 respectively in 2000, '01 and '02. Owens set his career-high for creeiving yards with 1,451 in 2000 and TDs with 16 in 2001. He broke a 50-year-old NFL record when he caught 20 passes for 283 yards against the Bears in 2000 en route to his career-best day. The 49ers wide receivers also helped the development of QB Jeff Garcia during that time span as well, as he also earned 3 Pro Bowl berths.

Stewart's 1st taste of NFL coaching came with the Pittsburgh Steelers from 1989-91, as he served as the special teams coach on Chuck Noll's staft. In his debut season in 1989, Stewart helped Rod Woodson earn a Pro Bowl berth as a kickoff return man. Following his 3 seasons with Pittsburgh, Stewart went on to spend 4 years working with the special teams unit in Tampa Bay, where he helped K Mike Husted earn All-Rookie honors in 1933.

Before making the move to the NFL, Stewart spent several years in the college ranks, making his final stop as the Notre Dame LBs coach from 1986-88. Under Holtz's tutelage, the Irish steadily improved from the coach's opening season in '86 to become national champions in 1988, a year in which the team finished 12-0 and defeated West Virginia in the Fiesta Bowl. The stingy

BERRIAN ESSENTIALS

The Vikings passing game got a boost in 2008 when Bernard Berrian left NFC North rival Chicago to join the Vikings as a free agent. Berrian posted the NFL's 2nd-best receiving average and tied for the team lead with 7 TDs in his debut with the team.

2008 NFL RECEIVING AVERAGE LEADERS

PLAYER, TEAM	RECEIVING AVG. (REC/YDS)
Devery Henderson, New Orlea	ns24.8 (32/793)
Bernard Berrian, Minnesota .	
Justin Gage. Tennessee	

MOST 100-YD RECEIVING GAMES BY VIKING	GS IN 1ST SEASON
PLAYER, SEASON	100-YD GAMES
John Gilliam, 1972 (free agent)	5
Anthony Carter, 1985 (free agent)	
Bernard Berrian, 2008 (free agent)	
Randy Moss, 1998 (rookie)	4

Irish defense allowed opponents to score over 20 points only twice during the season. Stewart's unit, which included Arnold Ale and Andre Jones highlighted by consensus All-America choice Frank Stams played a prominent role in the defensive success.

Stewart and Holtz began working together in 1983, when Stewart got his start in coaching as an Arkansas graduate assistant, working with the Razorbacks' TEs. When Holtz moved from Arkansas to Minnesota as the Golden Gophers head coach in 1984, Stewart accompanied him as the offensive line coach, his 1st exposure to the state where he would return in 2007. In 2 short seasons, Holtz and his staff quickly turned the Gophers program around, finishing 7-5 in 1985 and winning the Independence Bowl over Clemson, the 1st bowl victory for the Gophers since the 1962 Rose Bowl.

Stewart was a standout player as an offensive guard for the Razorbacks from 1977-80 and helped the squad share the 1979 Southwest Conference title. The team played in four straight bowl games during Stewart's playing tenure as Arkansas returned to national prominence under Holtz. Stewart was an All-SWC honoree as a junior in 1979, served as a team captain in 1980 and earned a spot on the Arkansas Team of the Decade for the 1970s. He signed with the Kansas City Chiefs in 1981 but spent

the season on injured reserve.

Stewart has a bachelor's degree in education from Arkansas and is a native of Little Rock, AR, where he graduated from Parkview High School in 1977.

Stewart's Background Player: 1977-80 University of Arkansas (G) 1981 Kansas City Chiefs (G) Coach: 1983 1984-85 University of Arkansas 1984-85 University of Minnesota 1988-91 Pittsburgh Steelers 1982-95 Tampa Bay Buccaneers 1992-95 San Francisco 49ers 2003-06 Atlanta Falcons 2007 Minnesota Vikings



CHRIS WHITE ASSISTANT SPECIAL TEAMS COACHING EXPERIENCE: 20TH SEASON NFL EXPERIENCE: 1ST SEASON VIKINGS EXPERIENCE: 1ST SEASON

Chris White enters his 1st season with the Vikings and 1st on an NFL sideline in 2009 after a 9-year stint at Syracuse University where, at different times throughout his tenure, he coached WRs, TEs, was the special teams coordinator and a recruiting coordinator. White brings with him a proven track record as a special teams coach and will draw on his 19 years of coaching experience in the high school and collegiate ranks as he assists special teams coordinator Brian Murphy.

White's 9 seasons at Syracuse were highlighted by a 2001 Insight Bowl victory, a share of the Big East championship in 2004, and a combined 7 units that ranked in the nation's top 20 while working as the school's special teams coordinator from 2000-2003.

White most recently served as the Orange's WRs coach as well as their recruiting coordinator, a post he moved to prior to the 2005 season. White worked to bring in young talent and rebuild Syracuse's program. His efforts showed as 5 different underclassmen WRs caught TD passes for the Orange in 2008, with sophomore wideout Donte Davis leading the team in catches, yards, and tied for the lead in TD receptions. White also mentored WR Mike Williams, who in 2007 had the nation's longest streak for games with a TD catch with 9, and finished 5th in school history with at least 1 catch in 20 consecutive games, as well as current Indinapolis Colts WR, Taj Smith, whose season included 4 games of 100+ yards. His tutelage also contributed to kick returmer Max Suter's success in 2007, as *The Sporting News* Freshman All-American set an NCAA, Big East, and school record for kick return yards.

Prior to moving on to the WRs coach/recruiting coordinator position, White spent the 2004 season coaching the team's TEs to go along with his duties as recruiting coordinator. While he guided former New York Jets TE Joe Kowalewski, the 2004 Orange went on to capture a share of the Big East crown and a victory in Champs Sports Bowl.

White spent his opening 3 years at Syracuse working with the TEs and as the special teams coordinator. From the start of the 2000 season until he left his post as special teams coordinator in 2003, Only 7 teams in the country blocked more kicks than the Orange (22), 5 coming from current NY Giants WR David Tyree. Syracuse also scored 8 TDs on special teams during the same time frame. In 2000 the team ranked 13th and 14th in kickoff return yardage and kickoff return yardage allowed respectively. The following season the Orange had their best overall finish since 1992, complete with a victory in the Insight Bowl, aided by the 18th ranked punt return unit in the nation. In 2002 White led the nation's top punt coverage unit, while his punter ranked 7th in yardage and his punt returners ranked 20th in return yards. The 2003 campaign ended with both his kicker and punter being named to the All-Big East 2nd team.

In 1999 White served a dual-role as Cal Poly-San Luis Obispo's defensive and special teams coordinators, where he helped a number of his players into the school's record books. DB Vaugh Jarrett, a freshman at the time, went on to record the 5th most INTs in Mustang history, while DE Steve Prejean, then a junior, finished the season ranked 12th all time in school annuls with 8.0 sacks that season and LB Brett Baker posted the 11th best single-season mark with 98 tackles. White's kicker that season, Sal Rivas, finished the season with the school's 2nd-best field goal percentage.

White spent the 3 season prior to his arrival with the Mustangs with UNLV as the LB coach and special teams coordinator. Under his tutelage, P Joe Kristosik and KR Duane James tallied the 3rd best punting average and kick return yardage marks in school history in 1998. On the defensive side of the ball, LB Scott Patton recorded the most single-season tackles in UNLV history in 1998, while James Sunia sent the same mark for a freshman the season prior.

The lone head coaching job of White's career came as a 3-year stint with Bishop Manogue High School from 1994-1996, where he was named the Northern Nevada Coach of the Year in 1996.

White's 1st full-time role in coaching came as the assistant QBs coach for the College of the Holy Cross (Mass.) from 1993-1994. In his 2 years at that post both of the Crusaders starters ended their respective seasons with QB efficiency ratings over 100.0, and in 1993 Dave Harrington wrote himself into the school's record book with the 10th best single-season completion percentage.

White paid his dues in the caaching world working for 5 seasons as a graduate assistant, for 3 years at Syracuse (1990-92) and then with Arkansas State (1992-1993). In his 2 season with Arkansas State, he saw former Vikings punter, Kyle Richardson, secure 2nd place in school history with 3,285 punting yards in the 1993 season. In the same season the Red Wolves also had the 4th best mark in school history with 14 FGs made.

In his 1st stint at Syracuse, White worked with current Vikings QB coach, Kevin Rogers, and under current Miami Dolphins defensive coordinator, Paul Pasqualoni. The team posted a 27-8 record in the three years and won the 1990 Aloha Bowl and 1991 Hall of Fame Bowl.

As a collegian, White was a 4-year starter at QB for Colby College and was named a captain his senior year. The Mules won consecutive CBB championships in his final 3 seasons.

White grew up in Haverhill, MA and graduated from Philips Exeter Academy in 1986. He majored in government while at Colby College. His brother, Brian, is TEs coach for the University of Florida. He and his wife, Angel, reside in the Minneapolis area with their daughters, Payton and Riley.

White's Background	
Player:	
1986-89	Colby College (QB)
Coach:	
1990-92	Syracuse Univeristy
1993	Arkansas State Univeristy
1994	College of the Holy Cross
1994-96	Bishop Manogue (NV) High School
1997-98	University of Nevada-Las Vegas
1999	Cal Poly-SLO
2000-08	Syracuse University
2009	Minnesota Vikings



In 3 seasons working with the Vikings DBs, a pair of Joe Woods' players have been recognized with Pro Bowl berths and the backfield has played a key part in the Vikings being tied for the most defensive TDs in the NFL from 2006-08.

The veteran leader of the Vikings DBs, Antoine Winfield, was honored in 2008 with a Pro Bowl berth in his 10th season, joining Darren Sharper in the back end as recent Vikings to be named to the NFC all-star team. Winfield's career year in 2008 highlighted a group that produced INTs by 7 different players and were tough in run support for the NFC North Division champions.

The 2008 DBs had to battle injuries and overcome adversity in helping the Vikings rank #6 in the NFL in total defense, the highest finish since 1994. Free agent pickup Madieu Williams missed the opening 9 games of the season with a preseason injury and was replaced by rookie 2nd-round pick Tyrell Johnson. Nickel back Charles Gordon missed the 2nd half of the season and had to be replaced by 1st-year Viking Benny Sapp. Despite the personnel moves, the Vikings DBs helped the overall defensive ranking jump from #20 in 2007 to #6 in 2008. Each of the 6 top Vikings

TURNOVERS TO TDs

The Vikings DBs have proven to know how to find the end zone in the 3 seasons that Joe Woods has tutored the unit, scoring 7 TDS over that span and helping the Vikings rank tied for 1st in the NFL since 2006 with 15 defensive TDs.

VIKINGS DEFENSIVE TDs SCORED BY DBs 2006-08 PLAYER, GAME

Antoine Winfield, vs. Chicago (9/24/06)7 INT return
Fred Smoot, at Green Bay (12/21/06) 47 INT return
Antoine Winfield, vs. Atlanta (9//9/07) 14 INT return
Cedric Griffin, at Dallas (10/21/07)28 fumble return
Darren Sharper, at NY Giants (11/25/07) 20 INT return
Dwight Smith, at NY Giants (11/25/07)
Antoine Winfield, vs. Carolina (9/21/08) 19 fumble return

DBs intercepted passes in 2008 and showed their value in run support. Winfield tied for 2nd on the team with 9 tackles for loss and CB Cedric Griffin ranked 2nd on the team with a career-best 100 tackles.

In 2007, all 4 regular starters in the Vikings secondary scored TDs, 3 by INT return and 1 on a fumble recovery. Woods led a defensive backfield that featured Sharper earning his 4th career Pro Bowl trip. The Vikings adjusted due to injury and pressed rookie Marcus McCauley into duty as a nickel back and 9-game starter. The rock of the unit, Winfeld, built on his reputation as the best tackling CB in the NFL and scored on an INT-return in the season opener vs. Atlanta. Against the NY Giants, the Vikings set a team record as they returned 3 INTs for TDs, including a 93-yard return by Dwight Smith that ranks as the 4th-longest INT return in Vikings' history. The Vikings defense finished the year with 15 INTs and now has 36 picks since the 2006 season opener, a total that ranks tied for 6th in the NFL during that span.

The Vikings ended the 2006 season ranked #8 in the NFL in total defense and finished #1 against the run for the 3rd time in team history. The Vikings DBs had 3 players tie for the team lead with 4 interceptions each- Dwight Smith, Sharper and Winfield. The trio also ranked 2nd, 4th and 5th on the team in tackles respectively.

The 2006 Vikings DBs scored on a pair of interception returns and didn't skip a beat when roster moves shuffled the lineup. Woods helped develop a trio of rookies- CB Cedric Griffin, S Greg Blue and Gordon- who started a combined 10 games. Griffin earned NFC Defensive Player of the Week for his performance at Detroit (12/10/06), becoming the 5th Vikings CB to earn the award and only the 2nd since 1992.

In Tampa, Woods coached with 2006 Vikings defensive coordinator and current Pittsburgh Steelers head coach Mike Tomlin, fielding top 5 defenses in each of Woods' 2 seasons.

In 2005, Tampa Bay led the NFL in total defense, allowing 277.8 yards per game while CB Ronde Barber and LB Derrick

PLAY

Brooks earned Pro Bowl berths for the 2nd consecutive season. Barber set a Tampa Bay single-season record for most tackles by a CB with 120 and he led the team with 7 interceptions, which was tied for 7th in the NFC.

In 2004, Woods was part of a defensive staff that helped the Buccaneers finish 5th in the NFL in total defense (284.5 ypg) and 1st in pass defense (123.3 ypg). Barber and Brooks each earned Pro Bowl berths.

Prior to joining the Buccaneers, Woods was the defensive backs coach at Western Michigan for 3 seasons (2001-03). Before coaching at Western Michigan, Woods spent 3 seasons on the staff at Hofstra University. During his time with the Pride, the team made a pair of trips to the NCAA Division 1-AA playoffs and advanced to the quarterfinals in consecutive seasons (1999-2000).

Woods spent a season at Kent State University (1997) as defensive backs coach prior to joining the staff at Hofstra. He also coached the secondary at Grand Valley State (1994-97), ILBs at Northwestern State University in the spring of 1994, and was a graduate assistant at Eastern Michigan (1993-94). Woods entered coaching in 1992 as the secondary coach at Muskingum College.

Woods was a 4-year letterman at safety and a cap-

tain during his senior year at Illinois State University. He earned 1st-team All-Gateway Conference honors in 1991. Woods earned a degree in criminal justice from ISU in 1992

Woods (6/25/70) was born in North Vandergrift, PA. He and his wife, Ellen, have daughters, Brianna and Danari and son, Geno.

Woods' Background	
Player:	
1988-91	Illinois State University (DB)
Coach:	
1992	Muskingum College
	Eastern Michigan University
1994	Northwestern State University
1994-96	Grand Valley State University
	Kent State University
1998-2000	Hofstra University
2001-03	Western Michigan University
2004-05	Tampa Bay Buccaneers
2006	Minnesota Vikings



Diron Reynolds enters his 1st season with the Minnesota Vikings and his 7th year on an NFL sideline in 2009. Reynolds will be responsible for assisting defensive line coach Karl Dunbar working with Pro Bowlers Pat Williams, Kevin Williams, Jared Allen and a talented group of young players.

In his most recent role Reynolds was the defensive line coach for the Miami Dolphins during the 2007 season. While with Miami, Reynolds' line created a pass rush that helped the Dolphins rank 4th in the league in passing yards allowed. Dolphin's DL Jason Taylor recorded his 6th double-digit sack season (11.0) and 6th trip to the Pro Bowl. Reynolds took part in the 1st regular season NFL game played away from North America when the Dolphins took on the Giants in London on 10/28/07.

Prior to joining the Dolphins, Reynolds spent 5 seasons (2002-2006) working as a defensive quality control coach for the Indianapolis Colts under current Vikings defensive coordinator, Leslie Frazier (2005-2006) and former Vikings assistant Tony Dungy. During his time in Indy the team compiled a 60-20 record (.750), posting double-digit wins in every season, captured the AFC South crown 4 out of his 5 seasons, and tallied the most wins in franchise history with 14 in 2005. The Colts also went 7-4 in the post-season during that span, capturing the Lombardi Trophy by defeating the Chicago Bears in Super Bowl XLI for the team's 1st title since 1970. The Colts defense twice ranked 2nd in the NFL in passing yards allowed (2002 and 2006) and recorded the 4th best sack total in the NFL in 2004.

Before moving to the NFL, Reynolds spent 5 seasons working in the collegiate ranks. He spent the 2001 season tutoring DTs for the Indiana University Hoosiers, following a 4-year stint with his alma mater Wake Forest (1997-2000).

In 2001 the Hoosiers saw significant improvement on the defensive side of the ball. The 2001 team improved by 2 wins and cut the number of games allowing 30+ points by more than half, from 9 in 2000 to just 4 in 2001.

Reynolds got his 1st taste of coaching on a major stage when he joined his alma mater as a graduate assistant for the 1997 and 1998 seasons. In 1997 the Demon Deacons set a school record for rushing yards allowed per game with just 96.1 while also held opponents to only 23.0 point per game. After being hired on full-time as the OLB coach for the Deacons in 1999, Reynolds helped Wake Forest produce one of the top defenses in the nation and best in school history since the 1976 season. The Deacons defense finished the year ranked in the top 35 nationally in every statistical category and earned their 1st bowl berth since 1992 where they defeated Arizona State in the Aloha Bowl.

Before returning to Wake Forest, Reynolds spent 2 years coaching football, basketball, and track at Brooklyn-Cayce High School in South Carolina.

As a collegian, Reynolds played LB and was a key contributor on special teams for Wake Forest from 1990-1993. Reynolds was a member of the Deacons' 1992 campaign as they advanced, and won, their 1st bowl game (Independence Bowl) since the 1979 season and finished the season ranked in both the AP and Coaches Top 25 polls for the 1st time since 1979.

Reynolds, (2/23/71), grew up in Aiken, SC and earned his bachelor's degree in communications from Wake Forest along with a Master's in liberal studies. His brother Jama Jlayed DE for the Green Bay Packers, where he was a 1st-round draft pick, and brother Rashad played LB at Rice University. His father, William, was a DE at the South Carolina State. He resides with his family in Eden Prairie.

Reynolds' Background	
Player:	
1989-93	Wake Forest University
Coach:	
1994-95	. Brooklyn-Cace (SC) High School
1997-00	Wake Forest University
	Indiana University
2002-06	Indianapolis Colts
2007	Miami Dolphins
2009	Minnesota Vikings



Jeff Imamura returns to the Vikings in 2009 for his 4th season on the coaching staff. His primary duties include working directly with Defensive Coordinator Leslie Frazier on day-to-day defensive operations and activities, assisting Fred Pagac in coaching the LBs and generating comprehensive scouting reports on opponents.

The 2008 Vikings made dramatic strides from 2007 despite having to overcome the loss of key starters to injury and challenging the coaching staff to prepare backups to take on bigger roles. The Vikings defense ranked #6 in the NFL for total defense, the highest finish since 1994 for the team and a 14-position jump from the previous year.

A key part of the 2008 Vikings defense taking a step forward was the emergence of Chad Greenway as a total defender. In his 2nd year as a starter, Greenway led the team with 150 tackles and notched 5.5 sacks. E.J. Henderson had a promising season cut short in the 4th game of the season by injury but the team still managed to ranked #1 in the NFL against the run for the 3rd straight season.

The 2007 Vikings LBs thrived in the NFL's #1 rushing defense as Henderson led the team with 155 total tackles and 4.5 sacks, while Greenway and Ben Leber finished directly behind Henderson in total tackles with 130 and 88, respectively. Overall, the Vikings linebackers finished with 373 tackles, 9.5 sacks, 3 INTs, 6 FFs and 7 FRs.

In the previous season, the 2006 Vikings finished #8 in total defense and #1 against the run for only the 3rd time in team history. The team had not cracked the top 10 in total defense since 1994 but the Vikings defenders became a calling card as the team set a franchise record and posted the 2nd-lowest rushing yards allowed by an NFL team since the 1970 merger at 985 yards, an average of 61.6 per game. The Vikings linebackers played a key role in the defensive dynamic by accounting for 9.5 sacks and 6 INTs. E.J. Henderson led the team in tackles for the second time in 3 years and posted career-highs with 3.0 sacks and 2 INTs, including a 45-yard TD on his 1st career INT. Free agent Ben Leber made his impact felt in his 1st season with the team as he notched

3.0 sacks, an INT and scored on a fumble recovery.

Before joining the Vikings, Imamura coached OLBs at Saginaw Valley (MI) State University in 2003. He helped build the Cardinals' defense into a national leader as the unit ranked 7th in the country in scoring, 12th in turnover margin and 22nd in the country in passing. The Cardinals' OLBs accounted for over 60 percent of the team's sacks on the season. SVSU won the Great Lakes Conference regular season title with an 11-0 record, finished the regular season ranked #1 in the nation and advanced to the NCAA Division II quarterfinals for only the 2nd time in the school's history.

Imamura spent the previous 3 seasons (2000-02) at Northern Arizona University as the defensive line coach. In 2002, the Lumberjacks ranked 15th in the nation in rushing defense and 2nd in the conference with 39.0 sacks. NAU advanced to the Division I-AA playoffs in 2001 for only the 2nd time in school history.

A 1997 graduate of Texas Christian University, Imamura got his start in the coaching profession at TCU as a defensive assistant from 1997-99, where he assisted the Horned Frogs' DBs coach and defensive coordinator. TCU beat USC in the 1998 Sun Bowl to earn the school's 1st bowl victory since the 1957 Cotton Bowl, and in 1999 earned a share of the WAC title and another bowl bid.

Imamura earned his degree in finance at TCU. He is single and resides in Eden Prairie.

Imamura's Background

Coach:	
1997-99	Texas Christian University
	Northern Arizona University
2003	Saginaw Valley State University
2006	Minnesota Vikings

PART OF THE FABRIC OF MINNESOTA SINCE 1961

The following excerpt explains the early stages of the Vikings franchise as chronicled in the Minnesota Vikings 1961 Press, Radio. TV Guide.

Club History

Twin Cities football enthusiasts began their quest for professional football some 12 years ago, and it was on January 28, 1960, that their efforts were culminated with the announcement – from Miami, Florida, where the National Football League owners were in sessionthat Minnesota was being granted a franchise for 1961.

At the same meeting, Dallas was accepted to start play in 1960.

The franchise was granted just ten days after É. William Boyer, president of the Minneapolis Chamber of Commerce, had made an official presentation to the league on behalf of statewide Minnesota interests.

Besides Boyer in the founding group were: Max Winter, promoter and restauranteur, H.P. Skoglund, president of North American Life and Casualty Company; Ole Haugsrud, Duluth businessman, and the Northwest Publications, Inc., publishers of the St. Paul Dispatch and Pioneer Press, through its president, Bernard H. Ridder, Jr.

They decided to start with an original outlay of one million dollars, of which the Minneapolis sources would put up \$600,000; St. Paul \$300,000 and Duluth, representing the rest of the state, \$100,000.

Upon acquiring a franchise, the group hired Joe Thomas, former scout with the Los Angeles Rams, to scout the country in preparation for the 1961 draft meeting, and went on a nationwide search to find a general manager. This ended with the selection of Bert E. Rose, who was at the time the public relations director for the Rams.





Ryan Ficken returns to the Vikings in 2009 assisting the offensive staff and working closely with George Stewart and the Vikings WRs. Ficken spent the 20007 and 2008 seasons assisting with the Vikings RBs.

In the past 2 seasons, the Vikings group of RBs was able to showcase their skills and combine the talents of Adrian Peterson and Chester Taylor. Both were utilized for their strengths in 2008 as Peterson led the NFL with 1,760 yards rushing and Taylor led all NFL RBs with 25 catches on 3rd down. Peterson became the 1st Vikings RB to lead the NFL in rushing and set the team rushing markalong with a team-record 10 games over the 100-yard mark. Taylor's 45 catches for the season were a career high.

The 2007 Vikings offense ranked #1 in the NFL in rushing offense.Petersonhadalegendaryrookieyear, includingbreaking the NFL's single game rushing record after going for 296 yards against San Diego on 11/4/07.Peterson finished with 1341 yards rushing and 12 TDs and was named to the Pro Bowl, where he received MVP honors after rushing for 129 yards and 2 TDS.

Ficken served as an offensive graduate assistant with UCLA in 2006. He worked extensively with Jim Colletto and the offensive line, developing an NFL mentality for the running game and line play. Ficken broke down opponents' game film, gave weekly opponentreportstotheoffensivestaffandservedasthedefensive scout team coach.

Prior to his work with the offense, Ficken was a graduate

assistant in the football operations department where he acted as the NFL scout liaison and tracked opponents' personnel during games. He was as an assistant to the recruiting coordinator, playing a big part in the 2006 recruiting class that ranked in the top 10 nationally. From 2004-2005, Ficken was a volunteer coach at UCLA, focusing primarily on the defense and the secondary.

Ficken earned his bachelor's in business administration from ASU. He was a member of the Sun Devils football team for 2 seasons and received the Scholar-Athlete Award and was a member of Gamma Beta Phi, the National Scholastic Honor Society.

Ficken is currently finishing graduate school to obtain a masters in comparative education at UCLA. Ficken and wife, Andrea, reside in Eden Prairie.

Ficken's Background	Fie
Player:	Pl
1998-99Arizona State University (WR)	19
Coach/Administration:	Co
2004-07 UCLA	20
2007 Minnesota Vikings	20



The 2009 season marks Kevin Stefanski's 4th with the Vikings and his 1st working in the role of Quality Control-Offense, assisting the coaching staffin daily preparation on offense and learning under QBs coach Kevin Rogers. His new responsibilities will allow Stefanski to pursue his passion for coaching and work with one of the most experienced coaches on the Vikings staff.

Stefanski spent 2006-08 working directly with Head Coach Brad Childress on administrative duties and special projects. Stefanskibecame acquainted with Childress during Philadelphia Eagles training camp in 2005 while working with the team's operations department.

Stefanski spent the 2005 season at his alma mater, the University of Pennsylvania, as Assistant Director of Football Operations.HecoordinatedallaspectsoftheQuakers'day-to-day operations of the football team.

Before stepping off the field and into the administration of the team, Stefanski was a standout defensive back at Penn. A team captain as a senior in 2004, Stefanski was part of one of the most successful stretches in the history of the Quaker football program. The team won lvy League titles in 2000, 2002 and 2003 and the squad went undefeated in league play during 2002 and 2003.

Twice honored as an Honorable Mention All-Ivychoice in 2002 and 2004, Stefanski ranked 3rd on the team in tackles as a senior. He was named Penn's Defensive Rookie of the Year as a freshman in 2000 when he had a career-high 4 interceptions. During Stefanski's tenure, the squad posted a 42-7 overall record and a 32-3 mark in lvy play. As a senior, the team went 10-0 to become the 1st undefeated Penn team in a decade.

Stefanski (5/8/82) holds a bachelor's degree in communications from Pennsylvania and attended St. Joseph's Prep in Philadelphia. The Stefanski family has made aname in athletics as Kevin's father, Ed, was a standout in basketball at Penn and is the General Manager of the NBA's Philadelphia 76ers.

Stefanski and wife, Michelle, reside in Minneapolis.

Stefanski's Background Player:
2000-04 University of Pennsylvania (DB) Coaching/Administration:
2005University of Pennsylvania 2006Minnesota Vikings



RYAN SILVERFIELD DEFENSIVE ASSISTANT/DL COACHING EXPERIENCE: 11TH SEASON NFL EXPERIENCE: 2ND SEASON VIKINGS EXPERIENCE: 2ND SEASON

Ryan Silverfield returns to the Vikings in 2009 for his 2nd season with the coaching staff, working closely with the Vikings defensive line and position coach Karl Dunbar.

Prior to joining the Vikings, Silverfield spent 2 seasons at the University of Central Florida where he worked under former Vikings defensive coordinator George O'Leary. In Silverfield's 2nd season at UCF in 2007, the Knights closed the regular season with a 7-game winning streak en route to winning the Conference USA crown, the 1st conference championship in school history. The year prior Silverfield worked with the Knights offense.

In 2005, Silverfield served as the quarterbacks coach at Jacksonville University. Before working on the Dolphins staff and at the age of 23, he was the head coach at Memorial Day High School in Savannah, GA. That opportunity followed his 4 seasons as an assistant coach at his alma mater - Hampden-Sydney College in Virginia – where he began as an offensive assistant in 2000. At the age of 20, he became the defensive line coach, making him one of the younger position coaches in all of college football. He held that position for 2 seasons before moving to TEs and H-backs in 2003, a season in which the Tigers went 9-1 and had the #1-ranked scoring offense in the country, averaging over 47.0 points per game.

Silverfield's coaching career began as an assistant at The Bolles School in Jacksonville in 1999, following a four-year playing career with the Bulldogs. During his playing days, Silverfield helped Bolles win 2 state championships and earn the title of the #1-ranked high school team in the country by USA Today. As a senior, Silverfield was a 1st-Team All-First Coast selection after leading his team to the Florida Class 3A state title.

Silverfield graduated Cum Laude with a bachelor's degree in economics from Hampden-Sydney.

Silverfield's Background Coaching:	
1999	Bolles HS
2000-03	Hampden-Sydney
2004	Memorial Day HS
2005	Jacksonville University
2006-97	Central Florida
2008	Minnesota Vikings



Dennis Polian brings a wealth of experience and a strong football background to the Vikings in his 1st season with the club in 2009. His duties with the Vikings will be daily support of the coaching staff and Brad Childress along with working on special projects and research for the staff.

Polian's background includes working in professional and collegiate football in a variety of roles. Most recently, Polian was with the Hamilton Tiger-Cats of the Canadian Football League, advancing from Quality Control and coaching the RBs to the role of Assistant General Manaaer and Coordinator of Plaver Personnel.

Prior to his position in the CFL, Polian worked in collegiate athletics at Tulane, Columbia and Boston College, gaining experience in football operations and event management. From 2005-07, Polian worked as Director of Football Operations and was promoted to Assistant Director of Athletics at Tulane. During his tenure with the Green Wave he worked with recovery efforts from Hurricane Katrina and the devastation is wreaked on the area.

In 2 different stints, Polian worked on the business end of sports with the Arena Football League, initially as a Sales and Client Services Manager and from 2007-08 as Director of Team Services for the AFL. In February 2007 Polian used his expertise in management as the Super Bowl XLI Team Coordinator for the Colts, handling logistics for the club as they traveled to South Florida for the 1st Super Bowl for the franchise since the 1970

season.

Polian hails from an accomplished football family. His father, Bill, is President and General Manager of the Indianapolis Colts and brother, Chris, is the Colts' Vice President of Player Personnel. Another brother, Brian, is on the coaching staff at Notre Dame.

Polian holds a bachelor's degree in political science from Villanova in 1999 and earned his master's in administrative studies in 2001 from Boston College.

Polian's Background

Autoniouation/ obacinity.	
1999-2001	Boston College
2003-04	Arena Football League
2004	Columbia University
2005-06	Tulane University
2007	Arena Football League
2008	Hamilton Tiger-Cats
2009	Minnesota Vikings



With a decade and a half of NFL experience, Vikings Strength and Conditioning Coach Tom Kanavy enters his 4th season with the Vikings in 2009. His track record of success in the NFL is proven with 5 Division titles since 2000 between the Vikings and Eagles and 6 playoff appearances from 2000-08.

Among Brad Childress' first priorities as Head Coach was to allow Kanavy to transform the Vikings strength and conditioning facilities. The willingness of ownership to provide the tools to succeed allowed for the addition of the best in strength and conditioning equipment and a staff with valuable NFL experience.

The off-season strength and conditioning program was once again well-attended by players as they embraced a program that utilizes a combination of free weights and machines, and emphasizes speed, agility, flexibility and thorough overall physical conditioning.

Kanavy oversees the planning and implementation of all aspects of the Vikings' program, which is tailored to each player. He has also enlisted the services of Carrie Peterson, a registered dietician on the University of Minnesota faculty, in order to optimize team nutrition.

Kanavy came to Minnesota from the Philadelphia Eagles where he helped in the dramatic turnaround of the franchise and performance on the field. Kanavy served as assistant strength and conditioning coach in Philadelphia where he worked under Mike Wolf, who had served as an assistant with the Vikinos from 1992-94.

Kanavy received a bachelor's degree in exercise and sport science from Penn State University in 1993 and earned his master's in sport management from Temple University in 1996.

Kanavy began his professional career working as a strength and conditioning intern at the University of Miami with the football program. He returned to his alma mater, Penn State, from 199395 working as a strength and conditioning assistant with the Nittany Lions football program. In 1994, in only their 2nd season as members of the Big Ten Conference, the squad notched a 12-0 season to win the Big Ten title and brought a Rose Bowl championship to Happy Valley after a 38-20 win over Oregon.

From Penn State, Kanavy was tabbed by Wolf to assist him with the Eagles in head coach Ray Rhodes' debut in 1995. The new staff notched a 10-6 regular season, qualified for the playoffs in the first season and went 1-1 in post-season play. In 1999 the Eagles hired Andy Reid as head coach and the fortunes of the team improved quickly. From 2000-05 the team won 4 NFC East titles, qualified for the playoffs in 5 of 6 seasons and represented the NFC in Super Bowl XXXIX. Kanavy worked with Childress in Philadelphia from 1999-2005.

A native of Archibald, PA, Kanavy and wife, Kim, reside in suburban Minneapolis with their daughters, Caroline and Kristen.

Kanavy's Background

Coach:	
1993	University of Miami
1993-95	Penn State University
1995-2005	Philadelphia Eagles
	Minnesota Vikings



Juney Barnett enters his 4th season with the Vikings in 2009 and assists Tom Kanavy with the implementation of the Vikings strength and conditioning program.

Barnett joined the Vikings in 2006 after spending the 2005 season as an assistant strength and conditioning coach at Army. In the spring of '05, he served as the head strength and conditioning coach for the Rhein Fire of NFL Europe, a position he held for two seasons (2004-05).

Prior to his stint in NFL Europe, Barnett worked for the Baltimore Ravens from 2003-05 as a part-time assistant. Barnett got his first taste of coaching at his alma mater, Bloomsburg University (PA), as a volunteer DBs coach in 2001. The Huskies went 6-0 in the Pennsylvania State Athletic Conference on their way to a league title.

As a collegiate athlete, Barnett played 4 years as a DB at Bloomsburg (1997-00) and was part of a PSAC Championship team and Division II national runner-up in 2000. He graduated from Bloomsburg with a degree in exercise science and went on to receive his master's in exercise physiology from the university. Barnett, who was born in Philadelphia, PA, attended Balboa High School in Panama. His father is a senior master sergeant in the U.S. Air Force.

Barnett's Background Coach: 1997-2000......Bloomsburg University (DB) Coach: 2001......Bloomsburg University

2001 Bioomsburg Universi	ty
2003-04Baltimore Raver	1S
2004-05Rhein Fi	re
2005U.S. Military Academ	۱y
2006Minnesota Viking	



MARTIN STREIGHT ASST. STRENGTH AND CONDITIONING

COACHING EXPERIENCE: 16TH SEASON NFL EXPERIENCE: 12TH SEASON VIKINGS EXPERIENCE: 4TH SEASON

The 2009 season marks Martin Streight's 4th with the Vikings and 12th in the NFL as he continues to assist in the development of the Vikings strength and conditioning program. Streight joined Vikings strength and conditioning coach Tom Kanavy in 2006 when the new staff revamped the Vikings facilities and program.

Prior to joining the Vikings, Streight was the head strength and conditioning coach for the Berlin Thunder in NFL Europe from 2004-05. During that time, the Thunder accumulated a 16-4 combined regular season record and made consecutive World Bowl appearances. In 2005, Berlin posted a 7-3 record and played in World Bowl XII. The previous year, the Thunder finished 9-1 and were World Bowl XII champions. In 2003, Streight held the same position with the Scottish Claymores of NFL Europe.

From 1997-2002, Streight served as an assistant strength and conditioning coach for the Arizona Cardinals. The 1998 season saw the Cardinals make their 1st postseason appearance since the strike-shortened season in 1982, playing at the Metrodome against the Vikings in an NFC Divisional Playoff game.

Streight's NFL coaching career began in 1995-96, when he was a part-time strength and conditioning coach with Kanavy and the Philadelphia Eagles. During that time, Streight was also an assistant strength and conditioning coach and health fitness instructor at Princeton University.

Streight and Kanavy first worked together at Penn State in 1994, when Streight served as a strength and conditioning intern for the Nittany Lions. That year, Penn State finished as Big Ten champions in only the team's 2nd year of league play and became the 1st team in Big Ten history to post a 12-0 record.

As an undergrad, Streight attended Indiana University (PA), earning his bachelor's degree in physical education and sport science. He also competed in track and field at Indiana, throwing the discus and shot put.

Streight was born in Trenton, NJ and attended McCorristin Catholic High School in Trenton.

Penn State University
Princeton University
Philadelphia Eagles
Arizona Cardinals
Scottish Claymores
Berlin Thunder
Minnesota Vikings

HOW THE VIKINGS GOT THEIR NAME

From the 1961 Minnesota Vikings Radio, TV and Press Guide-

When Bert Rose was selected as General Manager, one of the first steps he took was to recommend to the Board of Directors that the club be nicknamed the "Vikings."

A nickname should serve a dual purpose, he said. First, it should represent an aggressive person or animal imbued with the will to win. Secondly, if possible, it is desirable to have it connote the region that the particular team represents.

The "Vikings" scores well on both points. Certainly, the Nordic Vikings were a fearless race. Following many years of victories in the British Isles and France, under Erik the Red, they sailed in open boats across the North Atlantic seeking new peoples to conquer. Their entire history is punctuated with the aggressive desire and will to win.

While Minnesota is populated by the descendants of settlers from many nations, the area has a rich Nordic lore, perhaps due to the mythology of Paul Bunyan and his Blue Ox, perhaps due to the preponderance of the "sons" and "sens" in the phone book. The Vikings, too, were Nordics; hence the name represents in a large part the solid stock of people who call Minnesota their home.





Eric Sugarman enters his 13th NFL season in 2009 and his 4th with the Vikings. In 2008, Sugarman was part of his 5th Division championship team since 2000 and 6th playoff-bound team. The Vikings' NFC North title was the 1st for the club since 2000.

With the Vikings, Sugarman supervises the evaluation and care of all injuries sustained. He and his staff implement and maintain proactive treatment and rehabilitation programs.

The Vikings athletic training staff, including assistants Tom Hunkele and Rob Roche, have broad-based experience in athletic training and have trained under some of the most respected professionals in their field. The staff prides themselves on being proactive while using the most current concepts, modalities and principles. The entire athletic training staff are Performance Enhancement Specialists through the National Academy of Sports Medicine. Sugarman has worked closely the past several years with the Nike SST (Sensory Sport Training) team and has brought many of their vision concepts into the Vikings athletic training room.

Sugarman enters his 13th full-time season in the NFL in 2009 after spending the 1997-99 seasons with the Chicago Bears and the 2000-05 campaigns with Philadelphia. Sugarman got his first taste of the NFL as a summer intern for the Bears' athletic training staff from 1993-95.

Sugarman earned his bachelor's degree in health and physical education with an emphasis in athletic training from West Chester University and went on to earn his master's degree in sports management at the University of Richmond. During his tenure at Richmond, Sugarman served as the graduate assistant athletic trainer for the Spiders football team and head athletic trainer for the Spiders' baseball squad. In 1994-95 Sugarman served as assistant athletic trainer at West Chester and worked as an instructor at the school. During the summers of 1993-95 he worked as a training camp athletic training intern for the Chicago Bears. In 1996 Sugarman served as an athletic trainer in the Chicago Cubs organization focusing on the rehabilitation of minor league and major league players.

Sugarman joined the Bears as an assistant trainer from 1997-99 before moving to the Eagles in a similar role in 2000 where he worked on Rick Burkholder's staff. The Eagles were noted for progressive rehab programs. That athletic training staff played an integral part in helping Terrell Owens' return from ankle surgery during the regular season in time for Super Bowl XXXIX.

An active member of the Professional Football Athletic Trainers Society, Sugarman is also an American Heart Association Basic Life Support, AED and First Aid certified instructor. In 2003 he received the PFATS' "Big Heart" award for saving the life of a fellow Eadles employee by performing CPR.

Sugarman and wife, Heather, reside in Victoria, MN, with their sons Jacob and Benjamin.

TOM HUNKELE ASSISTANT ATHLETIC TRAINER

Tom Hunkele enters his 4th season as an assistant on the Vikings' athletic training staff in 2009. Hunkele and Vikings Head Athletic Trainer Eric Sugarman previously worked together for 6 seasons with the Philadelphia Eagles. Hunkele assists in the evaluation and care of all injuries sustained and help implement proactive treatment and rehabilitation programs for the athletes.

During Hunkele's tenure with the Eagles from 2000-05 he worked with NovaCare Rehabilitation as a Staff Physical Therapist during the off-season and as an assistant with the team starting in the pre-season through the remainder of the schedule. While working with the Eagles, Hunkele was part of Rick Burkholder's highly-regarded staff and was exposed to some of the most progressive rehab programs and techniques at work in the NFL today.

Hunkele started in the athletic training field as a student at Duquesne where he assisted with the athletic training staff for football during his undergraduate days. During the 1997 season he was exposed to the NFL for the first time when he served as a season-long intern for the Pittsburgh Steelers as the team advanced to the AFC Championship to face eventual Super Bowl champs Denver.

Following his graduation in 1998 with a bachelor's degree in athletic training from Duquesne, Hunkele remained at the school to earn his master's in physical therapy. During graduate school he served as a graduate assistant from 1998-2000 where he worked as head trainer for the men's soccer, ice hockey and men's and women's tennis teams along, with supervising student assistants. Hunkele is certified as a Performance Enhancement Specialist by the National Academy of Sports Medicine.

Hunkele, a native of Reading, PA, and graduate of Holy Name High School, is a member of the National Athletic Trainers' Association along with being a licensed physical therapist in Minnesota. Hunkele is married to Rachel and the couple resides in Plymouth, MN.



Rob Roche brings a diverse athletic training background in pro football and college athletics to the Vikings as an assistant on Eric Sugarman's staff.

Roche enters his 4th season with the Vikings in 2009 and assists with the evaluation and care of all injuries sustained and helps implement proactive treatment and rehabilitation programs for the athletes. Roche was a season-long intern with the Philadelphia Eagles in 2000 and during 2003-05 training camps where he worked with Sugarman and Vikings assistant Tom Hunkele.

Before joining the Vikings, Roche spent 2001-06 working as an assistant athletic trainer at Swarthmore College where he provided medical coverage for the NCAA Division III program. Along with athletic training responsibilities, Roche was an Approved Clinical Instructor for athletic training students.

Roche earned his bachelor's degree in health and physical education with an emphasis in athletic training from West Chester University in 1998. During his undergraduate tenure he served an internship in athletic training at the school working with the football team. Following his graduation, Roche moved to the University of Illinois to earn his master's degree in kinesiology department and was a graduate assistant in Ufs Rehabilitation Education Services. He earned his MS degree in 2000.

During Roche's stint at Illinois he was first exposed to the NFL when he was a training camp intern for the Chicago Bears in 1998 and 1999. His experience in pro football continued in 2000 when he was an assistant with the Frankfurt Galaxy in NFL Europe and in 2001 with the World Bowl IX champion Berlin Thunder. Continuing his education through experience, Roche volunteered for two weeks in summer 2003 with the U.S. Olympic Committee in Chula Vista, CA.

Roche is a member of the National Athletic Trainers' Association and the USOC Sports Medicine Society, has served on the Executive Board of the Pennsylvania Athletic Trainers' Society and is certified as a Performance Enhancement Specialist by the National Academy of Sports Medicine.

Roche, a native of Tamaqua, PA and graduate of Marian Catholic High, is married to Melissa. The couple resides in Chaska, MN with their son, Patrick.



Joel Boyd's experience in athletics and medicine have helped take him around the world. In 2009, he returns for a 3rd full season with the Vikings.

Boyd serves as a Physician at TRIA Orthopedic Center in Bloomington and joined the Vikings for the 2007 season along with working in a similar role with the NHL's Minnesota Wild.

His experience with the United State Olympic Team took Boyd to the Nagano Games in 1998 while working with the men's and women's hockey teams. In past seasons Boyd has worked as a National Team Physician with USA Hockey in world championships in Switzerland, Sweden and Germany.

Boyd holds and undergraduate degree from Bucknell and graduated from Temple University Medical School. He completed his orthopedic training at the Cleveland Clinic Foundation and fellowship training at the University of Western Ontario, Canada. Dr. Boyd and his wife, Cheryl, have 3 children, Kendall, Kyle and Kasey, and reside in Eden Prairie.



SHELDON BURNS, M.D. TEAM PHYSICIAN

Sheldon Burns returns in 2009 for his 25th season as a Vikings Team Physician. A doctor at Edina Family Physicians, Burns is a Board Certified Specialist in Family Practice, Emergency and Sports Medicine.

Burns is also the Medical Director for Minnesota Timberwolves of the National Basketball the Association, Medical Director for the Minnesota Lynx of the WNBA and the Minnesota Wild of the National Hockey League. He has served as team physician for seven United States Olympic or World Championship teams, most recently for USA Basketball's cold medal winning entry at the Goodwill Games in Brisbane. Australia, in September 2001. Burns also worked as a USA Olympics team physician in the Athens games and served as tournament physician for the Minnesota State High School League.

Burns is a Clinical Professor at the University of Minnesota

Medical School and is active in teaching sports medicine at the Minneapolis Sports Medicine Center and The Orthopedic Center. He was a deputy medical commissioner of the International Olympic Committee and has worked in six Olympic Games.

A native of Grand Meadow, MN, and raised in Nisswa, MN, Burns received his undergraduate degree from Hamline University in St. Paul and earned his medical degree in 1974 from the University of Minnesota Medical School. Burns and his wife, Linda, who reside in Minneapolis, have two children, Alicen and Evan.



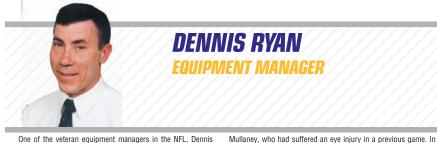
Board-certified orthopaedic surgeon Christopher Larson earned his medical degree from the University of Minnesota Medical School. He completed his orthopaedic residency at the University of North Carolina and a sports medicine orthopaedic fellowship at the Minneapolis Sports Medicine Center in Minneapolis. In those capacities, he provided medical coverage for the University of North Carolina Tarheels football and soccer programs and the Minnesota Vikings and Minnesota Timberwolves, respectively. He was the orthopaedist for the National U.S. 17 Soccer Team in Blaine, MN in 2003, 2004 and 2005.

Dr. Larson sees patients at Orthopaedic Consultants in Minneapolis and at Minnesota Sports Medicine in Eden Prairie. He is co-chief of Orthopedic Clinic Services at Fairview-University Medical Center and serves as Director of Education for the Minnesota Sports Medicine and the Orthopaedic Sports Medicine Fellowship program.



David Olson is in his 7th season as a Vikings Team Physician in 2009. A doctor at Broadway Family Physicians in Minneapolis, Olson is a Board Certified Specialist in Family Medicine and Sports Medicine.

Olson also works as a Team Physician with the University of Minnesota athletics where he works primarily with the men's basketball program. He volunteers his time covering Minneapolis Community and Technical College basketball, Roseville and Patrick Henry High Schools and Minnesota State High School League events. Olson is an Assistant Professor at the Univeristy of Minnesota's Family Medicine and Community Health Department where he is active teaching medical students, Residents and Sports Medicine Fellows. A native of Sioux Falls, SD and raised in North St. Paul, Olson received his undergrad degree from Gustavus Adolphus College and medical degree at Minnesota. Olson and wife Renee reside in Roseville with children, Tyler, Autumn and Kobe.



Ryan enters his 34th season of service with the Vikings. A lifetime resident of St. Paul, Ryan joined the Vikings in 1976 as an assistant to Jim "Stubby" Eason, who spent 20 years as the Vikings Equipment Manager. Ryan was elevated to equipment manager in June 1981. At 21-years-old, Ryan became the youngest equipment manager in the NFL. He is only the second person in Vikings history to hold the title of equipment manager.

In 1984 Ryan designed the first eye shield to be worn by a player in an NFL game, creating a shield to protect DT Mark

Mullaney, who had suffered an eye injury in a previous game. In March 1995 Ryan received the Whitey Zimmerman Award, recognizing the NFL's Equipment Manager of the Year.

Ryan attended the University of Minnesota (1978-79) and University of St. Thomas (1980-81). He and wife Laura, have three children, Ben, Maureen and Annie, and reside in St. Paul.



Aaron Neumann has been around Vikings football since 1989 when he began with the club as a ball boy during training camp.

Neumann has worked with 34-year Vikings Equipment Manager Dennis Ryan since 1998 and was hired as the Vikings Assistant Equipment Manager in 2000.

The Vikings' equipment staff has the difficult and often overlooked job of outfitting and maintaining all the equipment, uniforms and apparel for the Vikings players and football staff on a daily basis.

The Neumann name is familiar in Vikings circles as Aaron's uncle, Larry Neumann, was an athletic trainer for the team in the 1980s and 1990s before he passed away.

A native of Winsted, MN, Neumann attended Mankato State University before transferring to Concordia University-St. Paul, where he was a 3-year football letterwinner.

Neumann is a graduate of Winsted Holy Trinity High School and is married to Tammy. The couple resides in Shakopee with their son, Frank.



In his 9th season with the Vikings in 2009, Bob Marcus is in his 8th as Director of Video after serving as Director of Digital Video in 2001.

Marcus is responsible for overseeing all aspects of videotaping Vikings practices and games as well as distributing video to coaches and players.

The Vikings utilize an XOS Technologies digital video network that features viewing stations in each meeting room and coach's office. Every NFL game and all practice footage is put online to be instantly accessed by players, coaches and scouts.

Prior to joining the Vikings in 2001, Marcus worked with the University of Minnesota Golden Gopher football program as video coordinator for 17 years. A native of Minneapolis, he attended Edison High School. Marcus is a 1982 graduate of the University of Minnesota with a degree in photojournalism. As an undergraduate, Marcus was a student assistant for the Gophers and got his start filming practices and games for the football team. Marcus was hired by the University full-time in 1984. During his tenure with Minnesota, he worked with Gophers head coaches Joe Salem, Lou Holtz, John Gutekunst, Jim Wacker and Glen Mason. The 1985 Gophers won the Independence Bowl, the '86 team played in the Liberty Bowl, the '99 team was in the Sun Bowl and the 2000 Gophers played in the Micron PC Bowl.

Marcus and wife, Tami, have two children, Rob and Amy, and reside in Champlin.



Steven Hicks enters his 8th season with the Vikings in the video department in 2009 and has a solid background in the field.

Hicks joined the Vikings in 2002 on Bob Marcus' staff and helped implement several technology upgrades that have made the Vikings' video services more efficient and effective.

Prior to his tenure with the Vikings, Hicks spent eight years at Ohio State University working with the video operations for the Buckeye football program. He started in 1994 as an intern and by 1998 had climbed the ranks to Director of Football Video, a position he held until moving to the Vikings. Hicks majored in psychology at Ohio State and is a native of Marion, OH. He and his wife, Kathy, have a daughter Abigail Elizabeth and are avid participants in outdoor activities. Hicks competes as a pro on the FLW Walleye Tour. The family resides in Eden Prairie.

SUPER BOWL RESULTS

SUPER BOWL . DATE	RESULT	SITE	
I1/15/67	Green Bay 35, Kansas City 10	Los Angeles	QB Bart Starr, Green Bay
II1/14/68	Green Bay 33, Oakland 14	Miami	QB Bart Starr, Green Bay
III1/12/69	NY Jets 16, Baltimore 7	Miami	QB Joe Namath, NY Jets
IV1/11/70	Kansas City 23, Minnesota 7	New Orleans	QB Len Dawson, Kansas City
V1/17/71	Baltimore 16, Dallas 13	Miami	LB Chuck Howley, Dallas
VI1/16/72	Dallas 24, Miami 3	New Orleans	QB Roger Staubach, Dallas
VII1/14/73	Miami 14, Washington 7	Los Angeles	S Jake Scott, Miami
VIII1/13/74	Miami 24, Minnesota 7	Houston	RB Larry Csonka, Miami
IX1/12/75	Pittsburgh 16, Minnesota 6	New Orleans	
X1/18/76	Pittsburgh 21, Dallas 17	Miami	WR Lynn Swann, Pittsburgh
XI1/9/77	Oakland 32, Minnesota 14	Pasadena	WR Fred Biletnikoff, Oakland
XII1/15/78	Dallas 27, Denver 10	New Orleans	DT Randy White/DE Harvey Martin, Dallas
XIII1/21/79	Pittsburgh 35, Dallas 31	Miami	QB Terry Bradshaw, Pittsburgh
XIV1/20/80	Pittsburgh 31, Los Angeles 19	Pasadena	QB Terry Bradshaw, Pittsburgh
XV1/25/81	Oakland 27, Philadelphia 10	New Orleans	QB Jim Plunkett, Oakland
XVI1/24/82	San Francisco 26, Cincinnati 21	Pontiac	QB Joe Montana, San Francisco
XVII1/30/83	Washington 27, Miami 17	Pasadena	
XVIII1/22/84	LA Raiders 38, Washington 9	Tampa	
XIX1/20/85	San Francisco 38, Miami 16	Stanford	QB Joe Montana, San Francisco
XX1/26/86	Chicago 46, New England 10	New Orleans	DE Richard Dent, Chicago
XXI1/25/87	NY Giants 39, Denver 20	Pasadena	QB Phil Simms, NY Giants
XXII1/31/88	Washington 42, Denver 10	San Diego	QB Doug Williams, Washington
XXIII1/22/89	San Francisco 20, Cincinnati 16	Miami	WR Jerry Rice, San Francisco
XXIV1/28/90	San Francisco 55, Denver 10	New Orleans	QB Joe Montana, San Francisco
XXV1/27/91	NY Giants 20, Buffalo 19	Tampa	
XXVI1/26/92	Washington 37, Buffalo 24	Minneapolis	QB Mark Rypien, Washington
XXVII1/31/93	Dallas 52, Buffalo 17	Pasadena	QB Troy Aikman, Dallas
XXVIII1/30/94	Dallas 30, Buffalo 13	Atlanta	
XXIX1/29/95	San Francisco 49, San Diego 26	Miami	QB Steve Young, San Francisco
XXX1/28/96	Dallas 27, Pittsburgh 17	Tempe	CB Larry Brown, Dallas
XXXI1/26/97	Green Bay 35, New England 21	New Orleans	KR/PR Desmond Howard, Green Bay
XXXII1/25/98	Denver 31, Green Bay 24	San Diego	RB Terrell Davis, Denver
XXXIII1/31/99	Denver 34, Atlanta 19	Miami	QB John Elway, Denver
XXXIV1/30/00	St. Louis 23, Tennessee 16	Atlanta	QB Kurt Warner, St. Louis
XXXV1/28/01	Baltimore 34, NY Giants 7	Tampa	LB Ray Lewis, Baltimore
XXXVI2/3/02	New England 20, St. Louis 17	New Orleans	QB Tom Brady, New England
XXXVII1/26/03	Tampa Bay 48, Oakland 21	San Diego	S Dexter Jackson, Tampa Bay
XXXVIII2/1/04	New England 32, Carolina 29	Houston	QB Tom Brady, New England
XXXIX2/6/05	New England 24, Philadelphia 21	Jacksonville	WR Deion Branch, New England
XL2/4/06	Pittsburgh 21, Seattle 10	Detroit	WR Hines Ward, Pittsburgh
XLI2/4/07	Indianapolis 29, Chicago 17	South Florida	QB Peyton Manning, Indianapolis
XLII2/4/08	NY Giants 17, New England 14	Scottsdale	QB Eli Manning, NY Giants



2009 VIKINGS 58 TEAM GUIDE





VIKINGS PERSONNEL/SCOUTING STAFF



GEORGE PATON DIRECTOR OF PLAYER PERSONNEL

With over a decade of NFL experience under his belt, George Paton enters his 3rd season with the Vikings as Director of Player Personnel in 2009.

The Vikings have used free agency and trades in recent years to add key pieces to the framework of the team that have factored heavily in the club winning the 2008 NFC North title and hosting an NFC Wild Card playoff game, both feats the team had not accomplished since 2000.

The 2008 Vikings added DE Jared Allen via trade with Kansas City and watched as he posted a team-high 14.5 sacks en route to 1st-Team Associated Press All-Pro honors and a Pro Bowl berth. Priority free agent signee WR Bernard Berrian showcased his bigplay ability by setting a team record with 3 TDs of 80+ yards on the season, including tieing an NFL mark with a 99-yard TD catch against his old Bears teammates.

Paton's primary focus is coordinate scouting and personnel functions within the Vikings Pro Scouting Department and lend his expertise to the College Scouting Department as they prepare for the anual NFL Draft. Paton will work closely with his former Miami and Chicago protege, Vikings Vice President of Player Personnel Rick Spielman.

Paton spent 6 seasons (2001-06) with the Miami Dolphins

as Director of Pro Personnel. Paton began his NFL career in the college and pro scouting departments of the Chicago Bears, rising to the position of Assistant Director of Pro Personnel in 2000.

A 4-year letter winner as a DB at UCLA from 1988-91, Paton was a part of a pair of Bruin bowl teams. He earned a bachelor's degree in history and went on to play in professional football leagues in Italy and Austria.

Paton (pronounced Payton) and wife, Barbara, have a daughter, Bella and son, Beau.

BUILDING THROUGH THE DRAFT

PRO BOWLERS D	RAFTED BY	THE VIKINGS		Henry Thomas	1987/3	Louisiana State	1991-92
Player	Year/Rd.	School	Pro Bowl	Randall McDaniel	1988/1	Arizona State	1989-99
Tommy Mason	1961/1	Tulane	1962-64	#Terry Allen	1990/9	Clemson	1996
Rip Hawkins	1961/2	North Carolina	1963	Todd Scott	1991/6	Southwest Louisian	a 1992
#Fran Tarkenton	1961/3	Georgia	1964-65, '67-70,	Ed McDaniel	1992/5	Clemson	1998
			'75-77	#Brad Johnson	1992/9	Florida State	1999, 2002
#Bobby Bell	1962/2	Minnesota	1971-73	Robert Smith	1993/1	Ohio State	1998, '00
Carl Eller	1964/1	Minnesota	1968-71,'73-74	Todd Steussie	1994/1	California	1997-98
Milt Sunde	1964/20	Minnesota	1966	Korey Stringer	1995/1	Ohio State	2000
Dave Osborn	1965/13	North Dakota	1970	Randy Moss	1998/1	Marshall	1998-00, '02-03
Gene Washington	1967/1	Michigan State	1969-70	Matt Birk	1998/6	Harvard 2000-0	1, '03-04, '06-07
Alan Page	1967/1	Notre Dame	1968-76	Daunte Culpepper	1999/1	Central Florida	2000, '03-04
Bob Grim	1967/2	Oregon State	1971	Michael Bennett	2001/1	Wisconsin	2002
Bobby Bryant	1967/7	South Carolina	1975	Kevin Williams	2003/1	Oklahoma State	2004, '06-08
Ron Yary	1968/1	USC	1971-77	Adrian Peterson	2007/1	Oklahoma	2007-08
#Ed White	1969/2	California	1975-78, '80				
Jeff Siemon	1972/1	Stanford	1973, '75-77	# Fran Tarkenton	played in Pr	o Bowl with the NY	Giants 1967-70;
Chuck Foreman	1973/1	Miami	1973-77			h the Vikings and a	
Matt Blair	1974/2	Iowa State	1977-82	appearances were	e with the Ka	insas City Chiefs; Ed	White played in
Sammy White	1976/2	Grambling	1976-77	the 1978 and 198	0 Pro Bowls	with the San Diego	Chargers; Chris
Tommy Kramer	1977/1	Rice	1986	Doleman played	in the 1995	Pro Bowl with the	Atlanta Falcons
Scott Studwell	1977/9	Illinois	1987-88	and the 1997 Pro	Bowl with t	the San Francisco 49	Pers, Terry Allen
Joe Senser	1979/6	West Chester State				vl with Washington	
Wade Wilson	1981/8	East Texas State	1988			with the Washingto	n Redskins and
Steve Jordan	1982/7	Brown	1986-91	2002 with the Tar	npa Bay Buo	ccaneers.	
Joey Browner	1983/1	USC	1985-90				
Carl Lee	1983/7	Marshall	1988-90				
Keith Millard	1984/1	Washington State	1988-89				
#Chris Doleman	1985/1	Pittsburgh	1987-90,'92-93,				
			' 95, ' 97				



A key part of the Vikings for 33 seasons in different capacities, Scott Studwell enters the 2009 season as Director of College Scouting for the 8th season. Studwell is in his 4th decade with the team and is one of the most enduring figures in Vikings history.

Studwell enters his 18th year in the team's Player Personnel department. He retired from his 14-year playing career after the 1990 season (1977-1990) and spent a year as the Vikings Assistant to the President/Player Relations in 1991 before being named the Player Personnel Coordinator from 1992-2001. Studwell was named to his current post as Director of College Scouting in April 2002. His responsibilities include overseeing all college scouting efforts and preparation for the annual NFL Draft.

Studwell has been a part of successful drafts that have included Pro Bowlers or Pro Bowl alternates Robert Smith (1st round, '93), Todd Steussie (1st, '94), Randy Moss (1st, '98), Matt Birk (6th, '98), Daunte Culpepper (1st, '99), Michael Bennett (1st, '01), Bryant McKinnie (1st, '02), Kevin Williams (1st, '03) and Adrian Peterson (1st, '07). The Vikings 2007 draft class was highlighted by RB Adrian Peterson, the NFL Offensive Rookie of the Year along with a starters spot in the Pro Bowl and MVP honors in the game.

A member of the Vikings' 25th and 40th Anniversary All-Time Teams, Studwell holds team records for tackles in a career (1,981), season (230 in '81) and game (24 vs. Detroit in '85), as well as solo tackles in a career (1,308). No other player in Vikings history has over 1,500 career tackles. According to team media guides Studwell has more tackles with one organization than any other player in NFL history. In addition, Studwell is one of only five Minnesota players to participate in over 200 games during his career. He also played in 12 playoffs contests, including NFC Championship Games following the '77 and '87 seasons. In '87 and '88 Studwell was voted to the Pro Bowl. In '89 he was named 2nd-team All-NFC by United Press International. He also was Minnesota's recipient of the Ed Block Memorial Courage Award in '87. After earning the starting MLB job in '80, Studwell led the

Company man

Since joining the Vikings as a 9th-round draft choice out of lilinois, Scott Studwell has called the franchise home. Following his record-setting 14-year playing career with the team he moved to a management role in 1991 and into scouting in 1992. A member of the Vikings 40th Anniversary All-Time Team, Studwell was one of the most popular and productive players in team history.

VIKINGS ALL-TIME GAMES PLAYED

Jim Marshall	270
Mick Tingelhoff	240
Fred Cox	210
Carl Eller	209
Scott Studwell	202
VIKINGS CAREER TACKLES	
Scott Studwell	1,981
Matt Blair	1,452

Vikings in tackles the next 6 seasons. He also was the team's leading tackler in '88 and '89. Studwell, who tied for the team lead in fumbles recovered three times ('82, '86, '88), finished his NFL career with 15 FRs and 11 INTs.

Drafted by Minnesota in the 9th round from Illinois in '77, Studwell finished his collegiate career as the school's second all-time tackler (342) behind Dick Butkus (374). In '76 Studwell recorded 177 tackles to surpass Illinois' season record, formerly held by Butkus. As a senior Studwell recorded 23 tackles against Purdue to tie the school's single-game record.

In '90 Studwell was named to Illinois' All-Century Team, joining Butkus and Ray Nitschke as the linebackers on that squad. Studwell earned 2nd-team All-America and 1st-team All-Big Ten honors in '76, and 2nd-team All-Conference mention in '75. Studwell also was the team's co-captain and co-MVP in '76, when he played in the Hula Bowl, East-West Shrine Game and Japan Bowl.

A native of Evansville, IN (8/27/54), John Scott Studwell starred at Evansville High School. In 2001 Studwell was elected into the Indiana Football Hall of Fame. He majored in commerce at Illinois. During his playing career, he sat on the Board of Directors of the Boys and Girls Clubs of Minneapolis. Scott and wife Jenny have two daughters, Jessie and Samantha, and a son Jack.





A veteran evaluator with a track record of success, Frank Acevedo enters his 8th season with the Vikings in 2009 and his 15th season in the NFL. Acevedo joined the Vikings after seven seasons with the Kansas City Chiefs' personnel department and serves the Vikings as an Area Scout with coverage of the Midwest and East.

Acevedo spent five seasons as Kansas City's area scout covering the Big 12 region. Prior to being an area scout with the Chiefs he was an assistant in the club's personnel department.

Before joining the Chiefs personnel department, Acevedo was

RBs coach at Missouri Western in 1994 and '95. Acevedo was an assistant coach at San Francisco State, from 1985-89.

Acevedo played DB for two seasons at San Francisco State after transferring from Palomar Junior College. He was a team captain at SFSU as a senior and also earned All-Northern California Athletic Conference honors.

Born in Escondido, CA (3/5/64), Acevedo attended San Pasqual High School and went on to earn his bachelor's degree in physical education from SFSU. He and his wife, Phoebe, have a daughter Estella and a son, Antonio.



Conrad Cardano is in his 2nd decade with the Vikings college scouting department in 2008, joining the team in 1987 after a successful stint in collegiate coaching and working in scouting for Blesto. Cardano is a Regional Scout for the Vikings evaluating prospects on Eastern seaboard and the Southeast.

Since joining the Vikings, Cardano has helped build a team that has made the playoffs 13 times, including NFC Central/North titles in '89, '92, '94, '98, '00 and '08. The team has played in 3 NFC Championship Games during his tenure.

Prior to joining the Vikings, Cardano worked for 3 years (1984-86) for the Blesto Scouting Combine. From 1981-83 he coached at Eastern Kentucky, which won the Ohio Valley Conference title each of his 3 seasons. The Colonels captured the NCAA Division I-AA championship in '82, when they went 13-0. Cardano joined Eastern Kentucky after 2 seasons (1979-80) overseeing WRs at Marshall. His first collegiate coaching job came as offensive coordinator at Catholic University from 1975-78. Cardano coached 2 years at Tuscola High in Waynesville,NC and Dover-Sherborn High in Dover, MA.

Cardano played quarterback for the Hagarstown Bears of the Seaboard Pro League from 1972-73. Cardano played QB at Western Carolina from 1967-70.

Born in Washington, DC, Cardano attended Bladensburg (MD) High School. He earned his bachelor's degree in health and physical education at Western Carolina. In 1982 Cardano received his master's in education administration and supervision from Bowie State College in Maryland. His wife's name is Gloria. Cardano has two sons — Christopher and Anthony.



Curtis Crossley enters his 2nd season with the Vikings in 2009, serving the team as its Blesto Scout and scouting college players in the central region of the country.

Crossley began with the Vikings in summer 2007 as an intern in the scouting department and was hired by the club in 2008. Crossley came to the Vikings after coaching for a season at St. Joseph's (IN) College where he tutored the Division II Puma's defensive linemen. The squad posted an 8-3 mark and won the Great Lakes Football Conference title while a pair of Crossley's linemen earned All-Conference honors. Crossley left the coaching ranks in 2007 for an opportunity in scouting for the Vikings. As a collegiate player at Northern Illinois, Crossley was a DE on the Huskies squad from 2000-04 that tied for Mid-America Conference West Division titles in 2001, '02 and '04. The 2003 Huskies went 10-2 and the squad was 9-2 during Crossley's senior year, facing Troy in the Silicon Valley Classic Bowl. A native of Kankakee, IL, Crossley was a standout in football at Bishop McNamara High, helping the team Class 5A state title game as a senior and to the Class 4A state semis as a junior.

Crossley earned his bachelor's degree in communications from Northern Illinois in 2004. He is single and resides in Eden Prairie.



TERRANCE GRAY AREA SCOUT

Terrance Gray returns to the Vikings in 2009 for his 4th season as a Regional Scout for the team. In his role Gray will scout the central region of the country for the Vikings.

Gray comes to the Vikings from the Kansas City Chiefs where he served as the club's area scout of National Football Scouting (NFS) during the 2005 season and in preparation for the 2006 Draft. Prior to moving into scouting, Gray was the Chiefs Player Development Coordinator and worked in personnel from June 2003 to June 2005. As a scout with Kansas City, Gray covered the Southwest.

Gray got his start in the NFL as an intern in 2002-03 in the League office working with Player and Employee Development and focused on the NFL's Continuing Education Program. Before his opportunity with the NFL, Gray worked as a student assistant in the Oregon State University's athletic department in academic affairs as he finished his bachelor's degree in 2002.

Gray was a CB at Oregon State in 1999 and 2000 after transferring from Palomar (CA) Junior College where he was an All-America honoree and team captain. At Oregon State Gray was part of one of the Beavers' best seasons in school history as a senior, going 11-1 and ending the season ranked #4 in the nation after a 41-9 win over Notre Dame in the Fiesta Bowl. Gray played under former NFL head coach Dennis Erickson while at OSU.

A standout QB at Bayside High in Queens, NY, was the team MVP and a 1st-Team All-Queens choice by the New York Daily News. Gray and his wife, Kimberly, reside in Kansas City.



Kevin McCabe enters his 8th season in 2009 with the Minnesota Vikings as an Area Scout, working in the Western region of the country.

McCabe came to the Vikings after working with the St. Louis Rams as an area scout for 7 years (1995-2001) and volunteering with the Rams personnel department in 1994. During his tenure with the Rams, the team became known as one of the most potent offensive attacks in the NFL. In 1999 the Rams went 13-3 in the regular season and won Super Bowl XXXIV over Tennessee following a 4-12 campaign in 1998. In 2001, St. Louis posted a 14-2 regular season mark and lost Super Bowl XXXVI to New England in one of the most exciting Super Bowls in League history. In his final three seasons with St. Louis, the Rams amassed a 37-11 regular-season record, won the NFC West title twice (1999, 2001) and finished as the Division runner-up in 2000. McCabe began his career in 1985 as an assistant coach at his alma mater, John Muir High School in Pasadena, CA. McCabe coached on the prep level in the Los Angeles area until becoming strength and conditioning coordinator and assistant football coach at Pomona-Pitzer College in Claremont, CA. He stayed at the school from 1991-94. In 1993 McCabe coached overseas for the East City Giants in Helsinki, Finland.

McCabe (3/23/63) is a native of Pasadena and earned a bachelor's degree in political science in 1985 from Princeton University, where he was a three-year letterman for the Tiger football team. Kevin and his wife, Anne, have sons, Torin and Keenan, and a daughter, Katherine. The family resides in Woodland, CA.



A veteran scout with 18 years under his belt in the NFL, Paul Roell enters his 4th season with the Vikings in 2009 and serves as a Regional Scout. He joined the team in June 2006 and scouts the Western region for the Vikings. Part of successful programs recently, Roell has won Division titles in 4 of the past 6 seasons-NFC North in 2008 and AFC South in 2003, 2004 and 2005.

Roell spent the previous 15 seasons as a member of the Indianapolis Colts staff as an area scout. He got his first taste of scouting from 1987-89 when he scouted high school football in western Pennsylvania for Metro Index Scouting. In 1989 and '90 Roell worked as an intern for Pittsburgh Total Scouting, a division of the Pittsburgh Steelers headed by Art Rooney, Jr. He moved into the pro scouting division of BLESTO in 1990 before joining the Indianapolis Colts in 1991.

Roell gets his first experience scouting for an NFC team after spending his entire NFL career in the AFC prior to joining the Vikings this season. During his career with Indianapolis, Roell helped build a team that has become one of the NFL's elite. The team went 1-15 in Roell's first season with the club in 1991. The Colts went on to advance to the playoffs under three head coaches- Ted Marchibroda, Jim Mora and Tony Dungy. Recently, under Mora and Dungy, the Colts have advanced to the playoffs in six of the past seven seasons. From 2002-05 the team has amassed a 48-16 mark in regular season play and won the AFC South title from 2003-05.

As a collegian, attended Ohio State University for three years before transferring to Ohio Northern and later to Robert Morris where he earned a bachelor's degree in sport management at Robert Morris in 1990.

Roell, 44, is married to Stacey and the couple has daughters Victoria and Katelin. The Roell family resides in Kansas City.



MIKE SHOLITON Area scout

Mike Sholiton returns for his 6th season with the Vikings in 2009. He comes to the team with a wealth of football experience and is no stranger to the NFL. Sholiton will serve as a Vikings Area Scout in the southern states to find college talent for the team.

Sholiton is in his second stint in the NFL after working as an intern with the scouting, video and community relations departments of the St. Louis Rams from 1997-2000. He was a member of the 1999 Rams staff when the team won Super Bowl XXXIV over Tennessee. While working with the Rams scouting department, Sholiton maintained draft boards and collected scouting reports while evaluating and profiling draft eligible seniors for the 1999 Draft. While in St. Louis, Sholiton was on the same Rams staff as Vikings Vice President of Operations and Legal Counsel Kevin Warren and current Area Scout Kevin McCabe.

Sholiton comes to the Vikings after four seasons with Fresno State where he served as Football Operations Coordinator for the Bulldogs. During his tenure with Fresno State the team climbed the national charts and posted one of the most successful stints in school history. The Bulldogs went 36-18 in his four seasons with the program and played in four straight bowl games, including wins over Georgia Tech and UCLA in the 2002 and 2003 Silicon Valley Football Classics respectively. While at Fresno State, Sholiton worked with current Vikings Bernard Berrian and Marcus McCauley.

A native of Cleveland, Sholiton was a four-year letterwinner as a receiver and punt returner at Washington University in St. Louis. He earned his bachelor's degree in marketing in 2000 and went on to earn a master's in kinesiology from Fresno State in 2001. Sholiton and wife, Ashley, reside in Phoenix.

JAMAAL STEPHENSON ASSISTANT DIRECTOR OF COLLEGE SCOUTING

Jamaal Stephenson enters his 8th season with the Vikings in and was promoted during the 2009 offseason to Assistant Director of College Scouting for the team. He takes on additional administrative duties in his new role along with his responsibility for scouting the East Coast of the United States.

Stephenson joined the Vikings in 2002 after spending two years in the Houston Texans' scouting department. In May of 2000, he was hired as College Administrator for the Texans. During his time in Houston, he was in charge of scouting areas of Texas, Oklahoma and Louisiana, compiling statistics and biographical data on college players and maintaining several scouting databases for the team.

Prior to joining the Texans, Stephenson spent one year as a scouting assistant for the Washington Redskins. His duties included making recommendations on college prospects for the NFL Draft, compiling information for weekly opponent scouting reports and helping to maintain contractual and other miscellaneous information on NFL players. In the spring of 1998, Stephenson coached defensive backs as a graduate assistant at UMass.

Jamaal Akim Stephenson (1/29/76) is a native of Goldsboro, NC. He was a four-year letterwinner at DB for Brown. Twice he earned All-Ivy League honors, and was also awarded the team's "Unsung Hero" Award. He earned his bachelor's degree in organizational behavior management from Brown in 1997, and his master's degree in sport management from Massachusetts in 1999. In 2003, Stephenson was selected to Brown's All-Decade Football Team for the 1990's. He was honored as part the 125year anniversary celebration of football at Brown University.

Stephenson and his wife, Emily, have a son, Noah, and a daughter, Gabrielle.

South Carolina

FIRST-ROUND FOCUS

The Vikings have selected the most 1st-round draft picks in team history from the University of Southern California- starting with the #1 overall pick in the 1968 Draft by taking OT Ron Yary. His selection made his the 1st offensive lineman taken with the top pick in the Draft in NFL history. The USC pipeline continued in 1974 when OT Steve Riley was taken #25 overall, 1983 with S Joey Browner at #19 overall and DE Kenechi Udeze with the #20 overall pick in 2005.

In 2009 the Vikings selected Florida WR Percy Harvin with the #22 pick in the Draft, the 1st time in franchise history that the Vikings have taken a Gator in the 1st round. Harvin will try to repeat the success of recent 1st-round Vikings draft picks that include Adrian Peterson (2007), Chad Greenway (2006) and Kevin Williams (2003).

Auburn

Rice

VIKINGS 1ST ROUND DRAFT PICK	S BY COLLEGE
(48 TOTAL 1ST ROUND SELECTIO	NS)
COLLEGE	VIKINGS 1ST ROUNDERS
Southern California	
Ohio State	3
Michigan State	3
Oklahoma State	3
California	
Miami (Fla.)	2
North Carolina State	
Notre Dame	
Pittsburgh	2
Stanford	2
Washington	2
Wisconsin	2
Alabama	1
Arizona State	1



Kevin Williams, Oklahoma State



Percy Harvin, Florida



Scott Kuhn returns for his 3rd season with the Vikings in 2009 as a Pro Scout after spending 7 seasons on the staff of the Miami Dolphins. Kuhn will assist the Vikings with NFL-wide scouting of players, advance scouting of opponents, database operations, reports and evaluations for free agency.

Kuhn has a strong background in technology as it relates to scouting and worked with Miami as College Scouting Coordinator for his final 5 seasons. He joined the Dolphins in 2000 as a Player Personnel intern and rose within the organization during his tenure. While in Miami, Kuhn worked closely with Vikings Vice President of Player Personnel Rick Spielman and Director of Player Personnel George Paton.

A 1997 graduate of Kansas State University, Kuhn holds a degree in anthropology. He is a native of Topeka, KS and attended Hayden High. Kuhn is married to Heidi with daughters Kylia and Jamie. The family resides in Eden Prairie.



Ryan Monnens begins his 8th season in the Vikings scouting department in 2009. He is responsible for scouting players in the NFL, advance scouting of Vikings opponents, assisting with the pro scouting database and scouting players in other professional leagues.

Monnens is in his 5th season as a pro scout after spending 3 seasons as a pro personnel assistant. He joined the Vikings as an intern in 1998, spending 3 seasons in public relations before joining the scouting department in 2002.

Monnens played WR at St. John's University in Collegeville, MN (1995-97) under legendary coach John Gagliardi, the all-time winningest coach in college football history. During his tenure at St. John's, the Johnnies won the Minnesota Intercollegiate Athletic Conference title in '95 and '96, advanced to the NCAA playoffs, and posted a (25-6-1) record.

A Minnesota native, Monnens (12/4/75) grew up in Richmond and attended Rocori High School. Monnens earned his bachelor's degree in psychology from St. John's in 1998. He and his wife, Krissy, reside in Excelsior.



In 2009, Jeff Robinson enters his 20th season with the Minnesota Vikings and serves as a Pro Scout. Robinson assists the personnel department with league-wide player evaluation and preparing scouting reports on upcoming opponents.

After joining the Vikings as a public relations intern in 1990, Robinson worked two seasons (1991-92) as a public relations assistant and three years (1993-95) as operations assistant. He moved into the scouting department in June 1996.

In 1989-90 Robinson was an assistant coach at North High

School in Minneapolis.

A three-year starter at cornerback at Northwestern, Robinson served as a team captain and was selected honorable-mention All-Big Ten as a senior in 1988. In the Wildcats' 28-10 win over Illinois (11/21) in '87, he returned an interception 73 yards for a touchdown, which at the time was the 7th longest interception return in school history and the longest interception return by a Northwestern player since '63. As a starter in all 11 games at right cornerback as a sophomore, Robinson helped the Wildcats post their best record (4-7) since 1973. Northwestern also tied a school record for takeaways with 31 in '86. He was recruited by and played as a freshman for former Vikings Head Coach Dennis Green.

A native of Minneapolis, Robinson (4/16/67) was an honorable-mention All-America and a two-time All-Minneapolis Conference selection at North High School. He also was a 2-time All-State pick in track and an All-City choice in basketball. A member of the National Honor Society in high school, Robinson was recognized by the Minneapolis Public School Athletic Department in '88. Named one of the Outstanding College Students of America, Robinson earned a degree in organizational studies/business management at Northwestern. Since '91 he has served on the board of directors of the North Community YMCA. In 1995 and 1996 he hosted a college prep basketball camp for the top 30 varsity players in the Twin Cities. For the last seven years Robinson has hosted the "Jeff Robinson Football Camp". He and his wife Cassandra have two daughters, Jassandra, Jaila and a son, Jeffrey II "Deuce" and live in Shakopee.



PAUL WIGGIN PERSONNEL CONSULTANT

In almost five decades as a player, coach and administrator in the National Football League, Paul Wiggin has been closely linked with the success of several teams.

In his role as a Vikings Personnel Consultant, Wiggin works with the department that is responsible for the evaluation all NFL players and advance scouting of the Vikings' upcoming opponents.

Wiggin first joined the Vikings in 1985 as defensive line coach in Bud Grant's final season as head coach. Wiggin oversaw a line that featured DE Chris Doleman and DT Keith Millard, who posted 21.0 and 18.0 sacks respectively in 1989, earning Millard NFL Defensive Player of the Year.

Wiggin's career included head coaching jobs at his alma mater, Stanford, from 1980-83 on a team that included John Elway and Darrin Nelson. From 1975-77 Wiggin was head coach of the Kansas City Chiefs. His coaching career started in 1968 with the San Francisco 49ers defensive line.

As a standout DE for the Cleveland Browns from 1957-67, Wiggin never missed a game, playing in 146 straight. He armed Pro Bowl starts in 1965 and '67 and was named to the Browns all-time team. In 2008 he was inducted as a Clevleand Browns Legend, honoring the top players in franchise history. A 2-time All-America at Stanford, Wiggin was inducted to the College Football Hall of Fame in 2005. He has bachelor's and master's degrees from Stanford.

A native of Modesto (CA), Wiggin attened Manteca Union High. He and his wife, Carolynn, have three children and eight grandchildren.



Jerry Reichow has been closely affiliated with the Vikings in different roles since the beginning of the storied franchise in the early 1960s.

A standout player on the debut Vikings team in 1961, Reichow has worked over four decades with the team in a variety of personnel roles.

Reichow's eye for talent has played a key role in the success of the franchise and he has worked with all seven head coaches in Vikings history.

Reichow began in the Vikings front office in 1966 as Director of Player Personnel. He moved on to be Director of Football Operations in 1975 and Assistant General Manager, National Scouting in 1992. Reichow was a key contributor to the Vikings draft process throughout his career and the team developed a reputation for finding talent hidden in late rounds of the draft.

Originally joining the team in 1961 in a trade from Washington, Reichow played 1961-64 for the Vikings. He led the team in receiving in 1961 and '62, joined Hugh McElhenny in '61 as the first 2 Pro Bowlers in team history and his 11 TD catches '61 stood as the team record until Cris Carter broke it in 1995.

Reichow entered the NFL as a 4th-round pick in 1956 by Detroit, helping the Lions to the 1957 NFL title. Reichow was the 1955 Iowa Hawkeyes MVP. He left school as the school record holder in total offense and played in the Shrine Bowl and Senior Bowl as a senior. On the hardwood, Reichow helped the team to the Final Four in 1955.

A native of Decorah, IA, Reichow and his wife, Carolyn, have three children.

VIKINGS STAFF



BUD GRANT

Bud Grant holds a notable place in the history of the Vikings franchise but also in the state of Minnesota. An icon of the sport and the team, Grant and the Vikings were synonymous for his 18 seasons as head coach of the club.

Grant retired as the winningest head coach in team history following the 1985 season, capping a career that would would be honored with induction into the Pro Football Hall of Fame less than a decade later. Grant's place among the giants of the game is marked by a career regular season record of 158-96-5, winning 11 division titles in his 18 seasons and leading the Vikings to the Super Bowl 4 times.

Grant's coaching career began in the Canadian Football League in 1957 with the Winnipeg Blue Bombers. Grant moved to the sideline for 10 seasons (1957-66) immediately after retring as a player for the Blue Bombers from 1953-56 where he played both ways as a WR/DB and was a Western Conference All-Star 3 times. During a playoff game against Saskatchewan, Grant snared 5 INTs to set a pro football record for a game. He entered pro football as a player with the Philadelphia Eagles for 2 seasons in 1951-52, ranking 2nd in the NFL in receiving in 1952. Grant had a 203-yard receiving day against the Dallas Texans in 1952 that still ranks as the 4th-best day in Eagles history. As a coach in Canada, Grant led Winnipeg to the Grey Cup 6 times, winning the title 4 times. 1958, '59, '61, '62. Grant is the 1st person to be elected to the Pro Football Hall of Fame and the Canadian Football Hall of Fame.

Despite his many connections to Minnesota, Grant is a native of Superior, WI and graduate of Superior High. Upon graduation in 1945 he enlisted in the Navy and spent his basic training at Great Lakes Naval Station in Chicago where he played on a base football team coached by fellow Hall of Famer Paul Brown. Grant enrolled at the University of Minnesota where he would be a 3-sport standout in football, basketball and baseball. He twice earned All Big Ten honors in football. He was sought after as a pro athlete, being drafted by the Philadelphia Eagles and the Lakers in 1950 and '51 before turning to football where he played in 1951 and '52 for the Eagles. He was the 2nd-leading receiver in the NFL in 1952 before a contract dispute led him to Winnipeg to finish his plaving career.

The Grant family is prominent in Minnesota in many areas. The matriarch of the Grant family, Bud's wife of 59 years, Pat, passed in the spring of 2009. Grant has 6 children, 19 grandchildren and 2 great-grandchildren.



Fred Zamberletti enters 2009 with a long and storied history with the franchise and a remarkable streak intact—Zamberletti has not missed a game in the 49-year history of the Vikings, working 889 consecutive contests. The streak includes all preseason, regular season and postseason games in club history.

Zamberletti has earned the respect and trust of countless players and staff during his tenure with the Vikings. In his time with the team Zamberletti has been a friend, brother, father figure and mentor to countless players, coaches and co-workers. When the team held Fred Zamberletti Day on December 20, 1998 before kickoff of the Vikings-Jacksonville Jaguars game, over 100 Vikings alumni turned out to celebrate with him. To the media he's known as "Trainer for Life." Former head coach Bud Grant acknowledged him as the "Cornerstone of the Vikings" and former General Manager Mike Lynn referred to Fred as "Mr. Viking." The players with respect and admiration refer to him as "The Man." To his friends and compatriots he is known as "The Voice of Reason." Zamberletti was the Head Trainer from 1961-98, Coordinator of Medical Services from 1999-2001 and currently Senior Consultant.

A successful entrepreneur and a man of deep religious beliefs, the 77-year-old Zamberletti was a 1st Lieutenant in the U.S. Infantry. Following his graduation from the University of Iowa he served as chief physical therapist at Hibbing General Hospital in 1959 and head athletic trainer at the University of Toledo in 1960 before joining the Vikings at the team's inception in 1961.

Zamberletti is a native of Melcher, IA, and in addition to numerous professional awards he was inducted into the Minnesota Athletic Trainers Hall of Fame and was chosen Professional Athletic Trainer of the Year in 1986 by the Drackett Company of Cincinnati. He and the Vikings staff earned the 1996 NFL Athletic Training Staff of the Year. In 1999 he earned the Cain Fain Award at the NFL Physicians Sports Sciences Symposium and is an Honorary Fellow of the Minneapolis Sports Medicine Center.

Recognized by the governor as an Honorary Ambassador of the State of Minnesota, Zamberletti has also received Minneapolis' Honorary Citizen Award.



KIMBERLY FIELDS DIRECTOR OF CIVIC AND BUSINESS AFFAIRS

Kimberly Fields' strong background from the NFL's headquarters has helped her develop new ties as the Vikings as Director of Civic and Business Affairs. Fields works on civic, business and ownership initiatives for all departments within the Vikings' organization and heads up several special projects throughout the year that enhance the Vikings standing and vision within local business and community circles.

Fields came to Minnesota in 2007 after spending six years at the NFL, most recently as the Manager of Events Business Development. Fields was responsible for enhancing opportunities for local women and minority-owned businesses to participate in the production of Super Bowl and Pro Bowl. Fields oversaw the sanctioned event process and assisted with the management of the Super Bowl bid process and the special events' strategic nlan Prior to working in the Events department, Fields was the Manager of Career Transition Programs within the Player and Employee Development Department. In that role, she was responsible for providing assistance to NFL players in all aspects of continuing education, degree completion, graduate school preparation, life skills program and personal development through career counseling. Prior to joining the NFL offices, Fields served as Community Relations/Fan Development Coordinator for the WNBA. Her first exposure to the sports field came as an intern

at the Women's Sports Foundation in Long Island, NY and followed that with an internship with the NFL Player and Employee Development Department. Fields earned bachelor's and master's degrees in systems engineering at the University of Virginia where she competed in track and field for the Cavaliers. Fields began her professional career as a technical marketing representative at IBM before returning to UVA to earn her graduate degree and gained exposure to academic counseling as an intern with the Department of Athletics and the Dean of Students office.

A native of Richmond, VA, Fields attended Lee-Davis High School.

BOB HAGAN Director of public relations

Entering his 19th season in 2009 with the Vikings and his 12th as Director of Public Relations, Bob Hagan is responsible for coordinating print and electronic media coverage of the Vikings as well as overseeing the publication of the official team guide, vearbook and game programs and publicity of the team.

Hagan began with the Vikings as an intern in public relations for the 1991 season and was named Director of Public Relations in 1998. A 1990 graduate of Iowa State University with a bachelor's degree in mass communications, Hagan was an intern in 1989-90 for KARE-TV in the Twin Cities.

In 1991 Hagan served as an intern in the Vikings public relations office under Director Merrill Swanson. In 1992 he was hired full time and served as an assistant under Swanson and then Dave Pelletier until his promotion to Director of Public Relations prior to the 1998 season. Following the 1998 and 2000 seasons, Hagan accompanied the Vikings staff and helped the NFL with PR efforts at the Pro Bowl. Recently, Hagan has worked with the NFL public relations staff at the past 7 Super Bowls. A native of the Twin Cities, Hagan is a 1986 graduate of Wayzata High School. Hagan and wife Val reside in Plymouth, with children Matt, Carley and Brad.



in 2009, his 4th season in that role and his 16th overall season with the Vikings. Hippe is responsible for all aspects of team travel and transportation while serving as the point person for offseason travel including bringing in players during the free agency visit process.

Hippe is one of the Vikings' longest-tenured employees and got his first exposure to the team as a training camp intern in 1993. He returned to the team as a season-long intern in 1994 and was hired to the staff in the spring of 1995 as an assistant in the team operations and personnel departments. After a season in a shared capacity, Hippe turned his focus to operations. Hippe spend his graduate school days at Mankato State University working as a grad assistant for the Mavericks basketball team and as a grad assistant in the athletic department before earning his master's in sports management in 1994. While on the MSU campus Hippe developed a working relationship with the Vikings that evolved into a career.

During his undergraduate school at Sioux Falls College in his hometown of Sioux Falls, SD, Hippe was a four-year letterwinner in basketball. He earned his bachelor's in mass communications from the school in 1987. Hippe is a graduate of Sioux Falls Washington High.

Hippe has been active with the Big Brothers/Big Sisters program in the Twin Cities and other charitable endeavors in his hometown. Hippe and wife, Emily, reside in Chanhassen.



Phil Huebner enters his 12th season with the Vikings as the Director of Ticketing and Hospitality in 2009.

Since October 1998, Huebner has overseen and revamped the successful Vikings Ticket Sales and Operations Departments, which are responsible for customer service and the sale of season, group and individual tickets along with hospitality packages. In 1999 season ticket sales were capped at 60,000, an increase of 17,000 from the 1998 season. Entering the 2009 season the Minnesota Vikings have sold out 115 consecutive pre-season, regular season and playoff games. The three largest home crowds in team history have been during Huebner's tenure, including the team-record 64,482 fans who watched the Vikings battle Green Bay on 11/2/03. The Vikings have topped the 500,000 mark for home attendance in each of the past 11 seasons, setting the franchise record at 513,437 in 2003.

Huebner joined the Vikings after 12 years with the Minnesota Twins where he was in various sales positions and spent the final two years as the Director of Sales.

A 1986 graduate of Wisconsin-Stevens Point, he has a bachelor's in political science. Huebner and wife, Debbie, have two children, Rebecca and Bret, and reside in Andover.



The 2009 season will be Dannon Hulskotter's 9th with the Vikings. Hulskotter and the Marketing Department are responsible for managing the team's branding, marketing, promotions, game entertainment/production, internet initiatives along with corporate hospitality and all partner and fan special event.

Hulskotter acts as the main liaison with the team's flagship radio station, network radio affiliates, and local ancillary TV and pre-season TV partner programming. Prior to joining the Minnesota Vikings, he worked with Pacers Sports & Entertainment in Indianapolis from 1999-2001 and CAVS/Gund Arena Company in Cleveland from 1994-99.

A graduate of the University of Iowa with a degree in sports management, Hulskotter and wife, Amy, have two sons, Jack and Alex, and reside in Prior Lake.



Entering his 4th season as the Vikings' Director of Security in 2009, Kim Klawiter has worked with the team in game day and special events security since 2001.

Klawiter has a broad background in law enforcement and in the military, experience that benefits the organization as he has responsibility for the security of the Vikings owners, players and staff and the team headquarters at Winter Park. Klawiter coordinates with the Minneapolis Police Department for security at the Metrodome during Vikings home games.

A 24-year veteran of the Minnesota State Patrol, Klawiter retired as a lieutenant. He spent 15 years coordinating VIP visits to the state and was responsible for the State Patrol's highly-trained Special Response Team. Klawiter escorted Mikhail Gorbachev on his visit to the state and has provided security to the past three U.S. Presidents and other prominent public figures. Klawiter was drafted into the U.S. Army in 1968 and served as a platoon sergeant in Vietnam where he earned the Bronze Star for heroism among other honors. He spent 14 total years in the military between active duty, National Guard and Army Reserve. After his tour of duty, Klawiter returned to school at the University of Minnesota, majoring in sociology.

Klawiter serves on the board and is a past President of the Law Enforcement Memorial Association, an organization that supports the families of officers who have died in the line of duty.

Klawiter resides in Arden Hills with wife, Kathy. The couple has two children, Kelly and Kyle, and three grandchildren, Hunter, Tanner and Alyssa Marie.



The 2009 season will mark Chad Lundeen's 4th in his current role as Director of Operations-Stadium and Team Logistics. Lundeen will serve as the Vikings' point person for training camp, home games at the Metrodome and for the logistics of off-season mini-camps.

Lundeen has been associated with the team since 1998 when he did an internship with the club and was hired full time in 2000 with duties in Operations and Community Relations. In recent years Lundeen has handled the Vikings' training camp efforts at Minnesota State University, Mankato.

Already familiar with the Mankato scene, Lundeen was a natural fit. He earned a bachelor's degree in business administration from MSU and exemplified the model of the student-athlete. A four-year competitor on the Maverick hockey team, Lundeen was a summa cum laude graduate and a recipient of MSU's prestigious Preska Scholarship, presented annually to a top student who is involved actively in campus life. Lundeen earned the Team Leadership Award for his efforts in hockey as a junior. Lundeen continued his education at MSU as a graduate assistant in the athletics department and earned his master's degree in sports management.

A 1993 graduate of Little Falls (MN) High, Lundeen and wife, Lindsay, reside in Chaska with their daughter, Evelyn.



Brad Madson first joined the Vikings staff in 1992 and enters his 14th season in 2009 heading up team community relations and expanding the club's youth football initiatives.

In his tenure, Madson has developed the Vikings community relations into one of the NFL's strongest. In 1999 Cris Carter became the first player in Vikings history to win the prestigious Walter Payton Award as the NFL's Man of the Year. In 2008. Matt Birk was named one of three finalists for the award. The Vikings have implemented Community Tuesday as a concept that has been adopted League-wide. Community Tuesdays have Vikings players active in community events at local schools, hospitals, recreation centers and other nonprofit organizations on their only day off of the week during the season. Locally, Madson supports United Way and the Page Education Foundation. Madson serves on the Board of Directors for Minnesota DARE, African American Adoption Agency, Kids Voting Minnesota, and V3 Youth Triathlon Team. Madson also serves on the University of Minnesota School of Journalism Alumni Board, Minneapolis Park Board Youth Sports Work Team, and Salvation Army Harbor Light Center Advisory Council. Through NFL Charities and LISC (Local Initiatives Support Corporation), Madson has helped lead the \$\$50,000 returbishing of North Commons Park, Parade Stadium and Les Barnard Field in Minneapolis, Griffin Stadium and Jimmy Lee Center in St. Paul and Heritage Sports Center in Duluth. In 2009, Madson received the "Distinguished Service Award" from the Minnesota Football Coaches Association.

Madson worked with the Vikings suite and ticket sales efforts from 1992-96 before moving into community relations. A graduate of the University of Minnesota in journalism, Madson worked in television sports as an anchor and reporter prior to joining the Vikings. Madson was a member of the Golden Gophers' Big 10 champion tennis team during his college career. Madson is single and resides in Minneapolis.



J.P. PAUL DIRECTOR OF PRIVATE SUITE SALES AND SERVICE

The 2009 season will be J.P. Paul's 7th season with the Vikings organization and his 4th season as the team's Director of Private Suites Sales and Service.

As part of his responsibilities, Paul oversees all sales and operational aspects of the Metrodome's Private Suites not only for Vikings games, but for Minnesota Twins games as well. Paul also acts as the Vikings Suite liaison with Aramark and Main Gate, which provide catering services and merchandise fulfillment, respectively, for the Private Suites. Under Paul's leadership, the Vikings also introduced the Samsung Legends Club and TicketExchange Touchdown Club. These exclusive Premium Seating areas were the first of their kind in the Metrodome's history. Along with his day-to-day responsibilities with the Vikings, Paul also serves as a Board Member for Junior Achievement's Project Leadl which focuses on teaching financial literacy to young people across the Upper Midwest. A member of the Association of Luxury Suite Directors, he also served as the NFL's 2007 Premium Seating Committee Chairman and is a member of the Downtown Minneapolis Rotary. A lifelong sports fan and participant, he played Division I collegiate baseball at Miami University in Oxford, Ohio, where he graduated with a bachelor's degree in marketing.

J.P. and his wife, Megan, reside in Chaska with their three sons, Ryan, Matthew and Nicholas.



Entering his 5th season with the Vikings and his 12th associated with the National Football League, Les Pico serves the Vikings as Executive Director of Player Development/Legal.

Pico is responsible for heading the Vikings efforts in continuing education, family assistance and career internships. Pico joins players at the annual Rookie Symposium, serving as a team liaison between the NCAA and the team and legal issues that arise concerning players, coaches and staff. Pico helped implement a Vikings "mini-symposium" to assist rookies in their transition to life in the NFL and he lends his expertise to the team during the NFL Combine and during the free agency period. In 2008, the Vikings were honored by the NFL with the Player Development Continuing Education Award when an NFL-high 9 players were enrolled in school. Pico joined the Vikings after 4 seasons with the Kansas City Chiefs where he worked as Player Development Coordinator/ Legal. Pico worked with NFL Security from 1998-2000 and with the NCAA from 1991-98 as an enforcement representative.

A native of Mesa, AZ, he attended Scottsdale Community College where he was a decorated QB and feam MVP. After SCC, Pico went on a 2-year LDS mission was involved in private business. He returned to Arizona State to complete his bachelor's where he was a Cum Laude graduate in criminal justice in 1987 and went on to law school at Washburn (KS) University, earning his Juris Doctorate in 1991.

Pico and his wife, Rita, have four children.



corporate partnership elements.

DIRECTOR OF CORPORATE SALES

MIKE SLATES

Prior to joining the Vikings, Slates was a Corporate Sales Consultant for the NBA's Cleveland Cavaliers. From 1998-2000, he was Director of Corporate Sales for the Columbus Crew of Major League Soccer. During that time the Crew opened the nation's first professional soccer-specific stadium.

Slates, who earned his bachelor's degree in sports management at Bowling Green State University, has a daughter, Rachel, and a son, Noah. Slates resides in Prior Lake.

Nick Tigue has overseen the facilities at the Vikings' Winter Park headquarters since 2007 and is responsible for the maintenance and supervision of the physical plant and overall upkeep and enhancement of the facilities. Tigue is active in the NFL's and Vikings green initiatives to enhance recycling and energy conservation.

Tigue came to the Vikings after working for Pipestone County, MN as Buildings and Grounds Supervisor. He has a degree in

supervisory management from Anoka Technical College and a bachelor's from Concordia-St. Paul.

A native of St. Michael, MN, Tigue and his wife, Kristy, have daughters Annabell and Olivia.

NICK TIGUE

FACILITIES DIRECTOR



Jeff Anderson Assistant Director of Public Affairs



Amy Anthony Events & Hospitality Manager



Kent Bergsrud Ticket Account Executive



Luke Burson Computer Programmer



Ryan Cardinal Interactive Marketing Coordinator



Eric Charlson Facilities Assistant



Bobbe Daggett Finance Assistant



Grant Davisson Turf Manager



Anne Doepner Manager of Football Administration



Adam Groene Assistant Equipment Manager



Todd Hauck Network Operations Assistant



Peter Duggan Corporate Sales Manager



Matt Guba Marketing Partnerships Coordinator



Jane Hirt Vikings.com Reporter



Scott Erdahl Events & Hospitality Coordinator



Travis Hamre Ticket Account Executive-Group Sales



Trish Huizinga Executive Assistant to Owners



Nathan Fix Marketing Partnerships Manager



Bryan Harper Senior Marketing Manager-Broadcasting & Entertainment



Lois Hyde Office Assistant



Debra Jones Marketing Manager-Special Events



Kimi Kispert Accounting Clerk



Evan Koch Public Relations Assistant



Natalie Kolander Corporate Sales Manager



Ryan Logan Video Assistant



Tami Krause MVC Head Coach & Coordinator



Lisa Larson Human Resources Manager



Pat Leopold Vikings Children's Fund Coordinator



Sharon Lohmar Ticket Sales Representative



Tracy McDonald Executive Assistant



Marc Morgan Senior Corporate Sales Manager



Jess Lowenberg Graphic Design Specialist



Geji McKinney Director of Food Service Operations



Nikki Myers Entertainment Marketing Coordinator



Mike Manahan Manager of Private Suite Operations



Joe Mee Manager of Ticket Operations



Jay Nelson Multimedia Specialist



Paul Martin Operations Assistant



Carl Miklas Controller



Paul Nelson Manager-Football Information Systems

STAFF



Todd Nielson Coaching Assistant



John Neppl Ticket Sales Manager



Mary Nevers Receptionist



Cheryl Nygaard Information Technology Manager



Chuck Pamperin Ticket Sales Representative



Chris Poitras Corporate Sales Manager



Mary Redmond Executive Assistant to Head Coach



Steve Reed Ticket Account Executive



C.J. Rugh Sales & Marketing Coordinator



Ren Rutkus Sales & Partnerships Assistant



Nicole Santelman Private Suite Sales Manager



Alan Savage Purchasing Agent



Ann Schumacher Senior Accountant



Carla Smith Payroll Supervisor/Accountant



Jordan Struck Videographer/Editor



Courtney Walter Marketing Partnerships Coordinator



Erin Swartz Marketing Manager-Branding & Promotions



Tom West Assistant Director of Public Relations



Brett Taber Marketing Coordinator



Viktor The Viking

2009 VIKINGS 76 TEAM GUIDE





Kelly Wilske Executive Assistant-Player Personnel

Mike Wobschall Vikings.com Writer/Editor

2009 VIKINGS CHEERLEADERS

To book an appearance by the Minnesota Vikings Cheerleaders or to get information on their many programs, including the Junior Cheerleaders and Senior Cheerleaders, visit vikings.com or contact the Cheer Coordinator at 952-828-6530. The ladies make appearances at corporate, charity, community and sponsor events throughout the year and travel in support of our troops serving overseas. Cheerleader merchandise can be found online at vikings.com and at local stores.







VIKINGS MEDIA POLICY

INTERVIEW REQUESTS: All interview requests for Minnesota Vikings players, coaches, executives or staff members should be directed to the Public Relations Department. Phone interviews must be arranged at least two days in advance and will be subject to availability. Head Coach Brad Childress will hold a press conference the day following games and Wednesday of a regular game week at Winter Park and will make a weekly conference call to speak with the opposing team's assembled media.

OPEN LOCKER ROOM PERIOD: The Vikings' locker room is open to accredited media during the week at scheduled times. Head Coach Brad Childress will address assembled media on Wednesday of a regular game week at Winter Park during this period. Television standups and live shots are prohibited during press conferences. Vikings players will also be available to the media with the assistance of Public Relations staffers of the Vikings. Players and coaches are not available for interviews on Tuesdays, the day before a game or on game day until after the game.

PRACTICE REGULATIONS: The Vikings practices at Winter Park on Wednesday, Thursday and Friday are open through individual drills to accredited media. Practices are open for filming through individual drills.

GAME CREDENTIALS: Credential requests are honored for accredited media on specific assignments and must be made through the Vikings' Public Relations Department. Credentials will not be issued to writers or photographers working on a free-lance basis unless the request is made by a recognized publication or news organization. Season-long credentials are issued in July; game-by-game credentials must be requested at least one week prior to each home game. Game day credentials may be picked up at Media Will Call at Gate D at the Metrodome starting three hours before kickoff. All credential requests must be submitted via email to Evan Koch (koche@vikings.nfl.net) or by fax, (952) 828-6540.

PRESS RELEASES: The Vikings' weekly press release may



be obtained from the team or on the Internet at www.vikings.com and nflmedia.com. The team's weekly injury report, which is first released on Wednesday, can also be acquired the same way.

STILL PHOTOGRAPHY: Still photography is not allowed in the locker room at Winter Park or Metrodome at any time.

MEDIA CONTACTS: Media requests can be submitted to the Vikings Public Relations staff: Bob Hagan, Director of Public Relations (haganb@vikings.nfl.net); Tom West, Assistant Director of Public Relations (westt@vikings.nfl.net), Jeff Anderson, Assistant Director of Public Affairs (andersonj@vikings.nfl.net) or Evan Koch, Public Relations Assistant (koche@vikings.nfl.net). The general office phone is 952-828-6500.









HUSAIN ABDULLAH S / #39

HEIGHT 6-0 WEIGHT 204

DOB 7-27-85

COLLEGE WASHINGTON ST.

ACQUIRED ROOKIE FA FOR 2008 NFL 2nd YEAR Vikings 2nd YEAR

GAMES/STARTS (regular season, playoffs) 2008 (16/0, 1/0). Total- 16/0, 1/0.

Brother, Hamza, plays DB for the Cleveland Browns and the brothers were teammates at Washington State.

Raised in a family with 11 siblings.

OFF THE FIELD Majored in sociology at WSU...Has 7 brothers and 4 sisters...Brother, Hamza, plays safety for the Cleveland Browns...Married to wife, Zhavon, with a son, Jalaal and a daughter, Kameela...Enjoys reading, golf and video games.

PRO Led the Vikings in special teams tackles as a rookie with 24, the most by a rookie and 1st rookie to lead the team since 2003...Only the 7th rookie in Vikings history to lead the team in the category...Only rookie free agent to play in all 16 games in 2008...Joins former Washington State teammates S Eric Frampton and CB Karl Paymah on the Vikings roster.

2008 Led the Vikings as a rookie with 24 special teams tackles, the most by a rookie since E.J. Henderson's 27 in 2003...He is only the 7th rookie in Vikings history to lead the team in the category and 1st since Henderson ...Was the only rookie free agent to play in all 16 games for the Vikings...Recorded 1 special teams stop in the Wild Card playoff vs. Philadelphia (1/4/09)... Tallied a season high 3 special teams tackles at Chicago (10/19).

COLLEGE Named Honorable Mention All-Pac 10 as a senior after recording team-highs with 93 tackles and 4 INTs...Named

ROOKIE REAPS REWARDS

In his rookie season, Vikings DB Husain Abdullah led the team in special teams tackles. His 24 stops finished just ahead of former college teammate Eric Frampton's 21. Abdullah is the 1st Vikings rookie since EJ. Henderson in 2003 to lead the team in special teams tackles. The 2009 units will benefit from special teams leader Heath Farwell returning to the lineup after missing 2008 with a knee injury and from the experience that Abdullah, Frampton and others gained while filling in for Farwell.

2008 VIKINGS SPECIAL TEAMS TACKLES	
PLAYER	TACKLES
Husain Abdullah	24
Eric Frampton	21

team Defensive MVP after his final campaign...Finished career with 10 INTs, placing him 11th in school history...Started 33 consecutive games to finish his career...Recorded 239 tackles, 12 PD, and 10 INTs returned for 172 total yards during his career...Picked off Vikings teammate John David Booty against USC in 2007.

PREP Standout in football, basketball and golf at Pomona, CA High School...Named to 2nd team All-CIF as a senior...CIF Div. 9 Defensive Player of the Year...Named to the All-CIF All-Division 2nd team...First team All-Valle Vista League as both a DB and WR as a senior...Lettered 3 years in golf and 2 years in basketball.



Husain Abdullah and his family joined other teammates in the 2009 Race for the Cure on Mother's Day in the Twin Cities. Abdullah joined Chad Greenway, Eric Frampton and other Vikings supporting the cause.

ABDULLAH'S NFL TOTALS

			Tackles								Special
Year	GP/GS	Solo	Asst.	Total	Sacks	INTs	PBU	TFL	QBH	FF/FR	Teams
2008	16/0	0	0	0	0.0	0	0	0.0	0	0/0	24
Playoffs	1/0	0	0	0	0.0	0	0	0.0	0	0/0	1
Totals	16/0	0	0	0	0.0	0	0	0.0	0	0/0	24
Playoffs	1/0	0	0	0	0.0	0	0	0.0	0	0/0	1

SINGLE-GAME CAREER HIGHS





GAMES/STARTS (regular season, playoffs) 2004 (15/10-KC), 2005 (16/15-KC), 2006 (16/16, 1/1-KC) 2007 (14/14-KC), 2008 (16/16, 1/1). **Total**- 77/71, 2/2 (61/55, 1/1-KC; 16/16, 1/1-Minn.).

• Led Vikings with 14.5 sacks in his 1st season with the club in 2008, returning to the **Pro Bowl** and earned **AP 1st-Team All-Pro**.

• Was 2007 NFL sack king with 15.5 en route to his 1st Pro Bowl and 1st-Team All-Pro honors.

 Joined other NFL players on a USO tour to visit troops in Kuwait and Iraq during 2009 offseason.

OFF THE FIELD Took part in USO tour to Iraq in March 2009...Extensively toured Africa following his USO stint...Majored in mass communications at ISU...Spent parts of his 2009 offseason hunting throughout North America, pursuing wolves, bison and elk to name a few...Took a bison while archery hunting on Relentless Pursuit TV show...Has a brother in the Marine Corps... Owns a clothing company, Jared Allen 69, featuring his trademark caps and t-shirts, available at JaredAllen69inc.com...Active with Juvenile Diabetes Foundation...Father, Ron, was a football standout at Jamestown (ND) College who went to training camp with the Vikings and played in the USFL...Older brother played football at Jamestown and his a younger brother played at Idaho State before joining the Marine Corps...Incorporated mixed martial arts into his offseason conditioning...Visited Moorhead, MN area as part of the 2008 Vikings You Made The Team Community Tour.

PRO Leads the NFL in sacks since 2004 with 57.5...Has earned consecutive 1st-Team Associated Press All-Pro honors and Pro Bowl berths in 2007 and 2008...Led Vikings and ranked 5th in the NFL with 14.5 sacks in 2008, the most sacks by a Viking since 1997...Has 19 career multi-sack games, including playoffs... Acquired by the Vikings via trade with Kansas City on 4/23/08. sending the Vikings 1st-round pick (#17) and both 3rd-round picks (#73, #82) along with swapping 6th-round picks (#182 for #187) with the Chiefs ... His 15.5 sacks in 2007 are the 2ndbest single-season performance in Kansas City history behind Derrick Thomas' 20.0 in 1990... Banks 6th in Chiefs history with 43.0 career sacks...Set Chiefs record and led NFL with 6 fumble recoveries in 2006...Scored a pair of TDs on goal-line receptions in 2007, hauling in a 2-yard pass vs. San Diego (12/2/07) and a 1-yarder at Detroit (12/23/07)...Entered the NFL as a 4th-round pick (#126) by Chiefs in 2004...Was the 12th DE drafted in 2004.

69 SACK ATTACK

Jared Allen leads the NFL in sacks since entering the league as a 4th-round pick and the 12th DE drafted in 2004. He led the NFL with 15.5 in 2007 and led the Vikings with 14.5 in 2008, his 1st season with the team.

2004-08 NFL SACKS	
PLAYER	SACKS
Jared Allen	57.5
DeMarcus Ware	53.5
Julius Peppers	51.5



HONORS 2007, 2008 1st-Team Associated Press All-Pro...2007, 2008 Pro Bowl...NFC Defensive Player of the Week vs. Chicago (11/30/08)...AFC Defensive Player of the Month in October 2007...AFC Defensive Player of the Week vs. Washington (10/16/05)...2006 USA Today All-Joe Team...2004 Pro Football Weekly All-Rookie Team.

2008 Impact player for the Vikings after his acquisition in blockbuster trade days before the 2008 Draft...Earned 1st-Team All-Pro honors from Associated Press and named to Pro Bowl for 2nd straight year...Joined fellow linemen Kevin Williams and Pat Williams earning Pro Bowl berths, the 1st trio of Vikings linemen in the game since 1969...Led Vikings and ranked 5th in the NFL with 14.5 sacks...His 14.5 sacks were the most by a Viking since John Randle's 15.5 in 1997 and are the most in a player's 1st season with the Vikings...Tied Vikings playoff record with 2.0 sacks on QB Donovan McNabb vs. Philadelphia (1/4/09) ... Tied Vikings and NFL record with 2 safeties on the season...Helped Vikings defense rank #1 in the NFL against the run and #6 overall, the highest overall ranking since 1994 and the 1st NFL team since the 1970 AFL-NFL merger to rank #1 in rushing defense 3 straight seasons...Had season-high 2.5 sacks vs. Chicago (11/30) on Sunday Night Football, earning NFC Defensive Player of the Week...Battled shoulder and knee injuries but did not miss a game ... Had streak of 3 games with multiple sacks- 2.5 vs. Chicago (11/30), 2.0 at Detroit (12/7) and 2.0 at Arizona (12/14).

2007 Had 15.5 sacks in 14 games to lead the NFL...Tabbed as an Associated Press 1st-Team **All-Pro** and named an AFC starter in the **Pro Bowl**...Became 1st Chiefs DE in the Pro Bowl since Neil Smith in 1995...Was the 1st Chief to lead the NFL since Derrick Thomas in 1990 with 20.0...Won the Derrick Thomas Award as Chiefs MVP, the 1st defender to earn the honor since Marvcus Patton in 1999...Caught 2 TD passes in goal-line situations in the final month of the season and blocked a 49-yard FG attempt by Colts K Adam Vinatieri at Indianapolis (11/18)...Began the season on the NFL's Reserve/Suspended List for 2 games...In 1st game back on the field was vs. Minnesota (9/23) where he had 2.0 sacks of QB Kelly Holcomb and forced a fumble on RB Adrian Peterson, along with 9 tackles...Named AFC Defensive Player of the Month for October...Had 7 multi-sack games during the season.

2006 Started all 16 games and the AFC Wild Card playoff game at Indianapolis (1/6/07)...Led NFL with 6 fumble recoveries and had 24 yards on returns...Named to USA Today **All-Joe Team**... Notched 1st career INT off Seneca Wallace vs. Seattle (10/29)... Ranked 5th on team with 75 tackles and led team with 8.0 TFLs... Had 7.5 sacks.

IMMEDIATE IMPACT

Jared Allen led the Vikings with 14.5 sacks in his 1st season with the Vikings in 2008, matching the 7th-best single-season mark in team history. He also tied an NFL record with a pair of safeties on the season.

VIKINGS SINGLE-SEASON SACKS	
PLAYER, SEASON	SACKS
Chris Doleman, 1989	21.0
Keith Millard, 1989	
Alan Page, 1976	18.0
John Randle, 1997	15.5
Carl Eller, 1977	15.0
Carl Eller, 1969	15.0
Jared Allen, 2008	14.5
Chris Doleman, 1992	14.5


VIKINGS SINGLE-SEASON SAFETIES	
PLAYER, SEASON	SAFETIES
Jared Allen, 2008	2
Alan Page 1971	2

VIKINGS CAREER SAFETIES

PLAYER	SAFETIES
Jared Allen	2
Chris Doleman	2
Alan Page	
Carl Eller	

2005 Led team with 11.0 sacks and led Chiefs linemen with 76 tackles...Had team-high 54 QB hurries...Led team with 7 forced fumbles, the 2nd-best single-season total in Chiefs his-tory...Posted career-best 3.0 sacks and recovered 2 fumbles vs. Washington (10/16), en route to AFC Defensive Player of the Week honors...Had career-best 10 tackles at Denver (9/26)...Took over long-snapping chores in the 2nd half in place of injured TE Kendall Gammon at Houston (11/20).

2004 Made an immediate impact as a 4th-round choice for the Chiefs, starting 10 games at RDE and earning All-Rookie honors from Pro Football Weekly...Earned KC's Mack Lee Hill Award as the top rookie on the team...Led NFL rookies with 9.0 sacks and led the team...His 9.0 sacks is the 2nd-highest rookie total in Chiefs history behind 10.0 by Thomas in 1989...Played in 1st career game as a backup and on special teams at Denver (9/12)...Posted 1st career sack vs. Houston (9/26) when he caught David Carr.



COLLEGE Named Buck Buchanon Award winner as a senior at Idaho State, recognizing the top defensive player in Division I-AA football...Was an All-America selection as a senior and named Big Sky Conference Defensive Player of the Year and team MVP...Named 2nd-Team All-America as a junior and earned All-Big Sky honors...Tabbed as All-Big Sky as a sophomore.

PREP Transferred to Los Gatos High for his senior year after spending 3 years at Live Oak High in Morgan Hill, CA...Played in California/Texas All-Star Game.



Jared Allen joined other NFL players on a USO tour of the Middle East to visit troops during March 2009.

ALLEN'S NFL TOTALS

			Tackles							
Year	GP/GS	Solo	Asst.	Total	Sacks	INTs	PBU	TFL	QBH	FF/FR
2004 (KC).	15/10	26	13	39	9.0	0	0		27	0/0
2005 (KC).		49	27	76	11.0	0	7		54	7/2
2006 (KC).		64	11	75	7.5	1 (3)	8		16	3/6
Playoffs	1/1	6	2	8	0.0	0	0		1	0/0
2007 (KC).		62	5	67	15.5	0	11		18	3/0
2008		59	16	75	14.5	0	3	9.0	52	3/0
Playoffs	1/1	6	1	7	2.0	0	1	2.0	1	1/0
Totals		260	72	332	57.5	1 (3)	29		167	16/8
Playoffs .		12	3	15	2.0	0	1		2	1/0

SINGLE-GAME CAREER HIGHS

Tackles	10@ Denver, 9/26/05
Sacks	3.0vs. Washington, 10/16/05
INTs	1vs. Seattle, 10/29/06
Forced Fumbles	2vs. Washington, 10/16/05
Fumble Recoveries	2vs. Washington, 10/16/05; @ Oakland, 12/23/06
Blocked FG	1@ Indianapolis, 11/18/07
QB Hurries	8vs. Oakland, 11/16/05
Safety	1vs. Detroit, 10/12/08; vs. Green Bay, 11/9/08
Tackle For Loss	1.0@ Jacksonville, 11/23/08; @ Arizona, 12/14/08

*****

ALLEN'S INTERCEPTION

GAME	QB	IN	ITs
vs. Seattle, 10/29/06	.Seneca Wallace	1	(3)
Total			(3)

ALLEN'S SACKS

GAME OB SACKS vs. Houston, 9/26/04 David Carr. 1.0 @ Jacksonville, 10/17/04 Byron Leftwich 1.0 ws. Atlanta, 10/24/04 Michael Vick. 2.0 vs. New England, 11/22/04 Tom Brady 1.0 ws. Oakland, 12/5/04 Kerry Collins 2.0 @ Tennessee, 12/13/04 Billy Volek 1.0 vs. Oakland, 12/25/04 Kerry Collins 1.0 vs. NY Jets, 9/11/05 Chad Pennington 1.0 vs. Ny His, 9/11/05 Chad Pennington 1.0 vs. Washington, 10/16/05 Mark Brunell 3.0 @ Buffalo, 11/13/05 Kelly Holcomb 1.0 ws. San Diego, 12/24/05 Drew Bress 1.0 ws. San Diego, 10/22/06 Phillip Rivers 1.0 @ Arizona, 10/8/06 Matt Leinart 1.0 @ San Diego, 10/22/06 Phillip Rivers 1.0 ws. Denver, 11/23/06 Andrew Walter 1.0 ws. Jacksonville, 10/7/07 David Garard 1.5 ws. Green Bay, 11/4/07 Carson Palmer <t< th=""><th>ALLEN O ONORO</th><th></th><th></th></t<>	ALLEN O ONORO		
@ Jacksonville, 10/17/04 Byron Leftwich. 1.0 vs. Atlanta, 10/24/04. Michael Vick. 2.0 vs. New England, 11/22/04. Tom Brady 1.0 vs. New England, 11/22/04. Tom Brady 1.0 vs. New England, 11/25/04. Kerry Collins 2.0 @ Tennessee, 12/13/04. Billy Volek 1.0 vs. Ny Jets, 9/11/05. Chad Pennington 1.0 vs. Ny Jets, 9/11/05. Chad Pennington 1.0 vs. Washington, 10/16/05. Mark Brunell 3.0 @ Buffalo, 11/13/05. Kelly Holcomb. 1.0 vs. New England, 11/27/05. Drew Bledsoe 2.0 vs. San Diego, 12/24/05. Drew Brees 1.0 ws. San Diego, 10/22/06. Phillip Rivers 1.0 @ Arizona, 10/8/06. Matt Leinart 1.0 @ San Diego, 10/22/06. Phillip Rivers 1.0 @ Miami, 11/12/06. Joey Harrington 1.0 vs. Denver, 11/23/06. Aake Plummer 0.5 vs. Gackandy, 12/27/07. David Garrard 1.5 vs. Cincinnati, 1			
vs. Atlanta, 10/24/04 Michael Vick. 2.0 vs. New England, 11/22/04 Tom Brady 1.0 vs. Oakland, 12/5/04 Kerry Collins 2.0 @ Tennessee, 12/13/04 Billy Volek 1.0 vs. Oakland, 12/5/04 Kerry Collins 1.0 vs. Oakland, 12/5/04 Kerry Collins 1.0 vs. Nv Jets, 9/11/05 Chad Pennington 1.0 vs. Nv Jets, 9/11/05 Chad Pennington 1.0 vs. Washington, 10/16/05 Mark Brunell 3.0 @ Ballas, 12/11/05 Kelly Holcomb 1.0 vs. New England, 11/27/05 Tom Brady 1.0 ws. San Diego, 12/24/05 Drew Bress 1.0 ws. San Diego, 10/22/06 Phillip Rivers 1.0 @ Arizona, 10/8/06 Mart Leinart 1.0 @ San Diego, 10/22/06 Andrew Walter 1.0 ws. Denver, 11/23/06 Ake Plummer 0.5 @ Oakland, 12/23/06 Andrew Walter 1.0 ws. Jacksonville, 10/7/07 David Garard 1.5 vs. Cincinnati, 10/14/07 Carson Pa	vs. Houston, 9/26/04	David Carr	1.0
vs. New England, 11/22/04			
vs. Oakland, 12/5/04 Kerry Collins 2.0 @ Tennessee, 12/13/04 Billy Volek 1.0 vs. Oakland, 12/25/04 Kerry Collins 1.0 vs. Oakland, 12/25/04 Kerry Collins 1.0 vs. Ny Jets, 9/11/05 Chad Pennington 1.0 vs. Ny Jets, 9/11/05 Donovan McNabb 1.0 vs. Washington, 10/16/05 Mark Brunell 3.0 @ Buffalo, 11/13/05 Kelly Holcomb 1.0 vs. New England, 11/27/05 Torm Brady 1.0 ws. Data, 12/11/05 Drew Bledsoe 2.0 vs. San Diego, 12/24/05 Drew Brees 1.0 vs. San Diego, 10/22/06 Phillip Rivers 1.0 @ Arizona, 10/8/06 Matt Leinart 1.0 @ Arizona, 10/8/06 Matt Leinart 1.0 ws. Denver, 11/23/06 Jake Plummer 0.5 @ Oakland, 12/23/06 Andrew Walter 1.0 ws. Denver, 11/23/06 Aake Plummer 0.5 ws. Jacksonville, 10/7/07 David Garrard 1.5 ws. Gakiand, 12/23/07 Dantid Garrard <td></td> <td></td> <td></td>			
@ Tennessee, 12/13/04 Billy Volek 1.0 vs. Oakland, 12/25/04 Kerry Collins 1.0 vs. NY Jets, 9/11/05 Chad Pennington 1.0 vs. NY Jets, 9/11/05 Chad Pennington 1.0 vs. Ny Jets, 9/11/05 Donovan McNabb 1.0 vs. Philadelphia, 10/2/05 Donovan McNabb 1.0 vs. Washington, 10/16/05 Mark Brunell 3.0 @ Buffalo, 11/13/05 Kelly Holcomb 1.0 ws. New England, 11/27/05 Tom Brady 1.0 @ Dallas, 12/11/05 Drew Bress 1.0 ws. San Diego, 12/24/05 Drew Brees 1.0 @ Arizona, 10/8/06 Matt Leinart 1.0 @ San Diego, 10/22/06 Phillip Rivers 1.0 @ San Diego, 10/22/06 Marington 1.0 ws. Denver, 11/2/06 Jake Plummer 0.5 @ Oakland, 12/23/06 Andrew Walter 1.0 ws. Jacksonville, 10/7/07 David Garrard 1.5 ws. Cincinnati, 10/14/07 Carson Palmer 2.5 @ Oakland, 12/23/06 Andrew Walter			
vs. Oakland, 12/25/04			
vs. NY Jets, 9/11/05 Chad Pennington 1.0 vs. Philadelphia, 10/2/05 Donovan McNabb 1.0 vs. Washington, 10/16/05 Mark Brunell 3.0 @ Buffalo, 11/13/05 Kelly Holcomb 1.0 vs. Washington, 10/16/05 Mark Brunell 3.0 @ Buffalo, 11/13/05 Kelly Holcomb 1.0 ws. New England, 11/27/05 Drew Bledsoe 2.0 @ Dallas, 12/11/05 Drew Bledsoe 2.0 ws. San Diego, 12/24/05 Drew Brees 1.0 @ Arizona, 10/8/06 Matt Leinart 1.0 @ Arizona, 10/8/06 Matt Leinart 1.0 @ San Diego, 10/22/06 Phillip Rivers 1.0 @ Arizona, 10/8/06 Matt Leinart 1.0 @ San Diego, 10/22/06 Phillip Rivers 1.0 W Samo, 11/2/06 Jake Plummer 0.5 @ Oakland, 12/23/06 Andrew Walter 1.0 vs. Jacksonville, 10/7/07 David Garrard 1.5 ws. Green Bay, 11/4/07 Brett Favre 2.0 vs. Green Bay, 11/4/07 Brett Favre <td>@ Tennessee, 12/13/04</td> <td>Billy Volek</td> <td> 1.0</td>	@ Tennessee, 12/13/04	Billy Volek	1.0
vs. Philadelphia, 10/2/05 Donovan McÑabb 1.0 vs. Washington, 10/16/05 Mark Brunell 3.0 @ Buffalo, 11/13/05 J. Kelly Holcomb 1.0 ys. New England, 11/27/05 Tom Brady 1.0 @ Dallas, 12/11/05 Drew Bredse 2.0 vs. San Diego, 12/24/05 Drew Brees 1.0 @ Arizona, 10/8/06 Mart Leinart 1.0 @ San Diego, 10/22/06 Phillip Rivers 1.0 @ Karona, 10/8/06 Mart Bulger 2.0 @ Miami, 11/12/06 Joey Harrington 1.0 vs. Denver, 11/23/06 Ake Plummer 0.5 @ Oakland, 12/23/06 Andrew Walter 1.0 vs. Cincinnati, 9/10/07 David Garrard 1.5 vs. Cincinnati, 10/14/07 David Garrard 1.5 vs. Green Bay, 11/4/07 Brett Favre 0.5 vs. Green Bay, 11/4/07 Joey Garrard 1.5 vs. Denver, 11/1/07 Joey Garrard 1.5 vs. Green Bay, 11/4/07 Sertt Favre 0.5 vs. Denver, 11/1/07 Joey Carson Palmer 2.0 ws. Green Bay, 11/4/07 Brett Favre 0.5 vs. Denver, 11/1/07 Joey Carson Palmer 2.0 ws. Green Bay, 11/4/07 Kellen Clemens 2.0 @ NY Jets, 12/30/07 Kellen Clemens 2.0 vs. Indianapolis, 9/14/08 Detrommen 1.0 vs. Dertori, 10/21/08 Dan Oriovsky 1.0 @ Chicago, 10/19/08 Kyle Orton 2.0 vs. Houston, 11/2/08 Shabel Delhomme 1.0 vs. Brets 12/30/07 Kellen Clemens 2.0 Ws. Detroit, 10/22/08 Dan Oriovsky 1.0 @ Chicago, 10/19/08 Kyle Orton 2.0 vs. Houston, 11/2/08 Shabel Delhomme 1.0 vs. Detroit, 11/2/08 Dan Oriovsky 1.0 @ Chicago, 10/19/08 Kyle Orton 2.0 vs. Houston, 11/2/08 Shabel Delhomme 1.0 vs. Data 0.1 (12/28 Dan Oriovsky 1.0 Ws. Betroit, 11/2/08 Shabel Delhomme 1.0 vs. Detroit, 11/2/08 Shabel Delhomme 1.0 Ws. Detroi			
vs. Washington, 10/16/05			
@ Buffalo, 11/13/05	vs. Philadelphia, 10/2/05	Donovan McNabb	1.0
J.P. Losman	vs. Washington, 10/16/05	Mark Brunell	3.0
vs. New England, 11/27/05 Tom Brady 1.0 @ Dallas, 12/11/05 Drew Bledsoe. 2.0 vs. San Diego, 12/24/05 Drew Brees 1.0 ws. Cincinnati, 9/10/06 Carson Palmer 1.0 @ Arizona, 10/8/06 Matt Leinart 1.0 @ Arizona, 10/8/06 Matt Leinart 1.0 @ St. Louis, 11/5/06 Marc Bulger 2.0 @ Miami, 11/12/06 Joey Harrington 1.0 ws. Suncinsota, 11/23/06 Jake Plummer. 0.5 @ Oakland, 12/23/06 Andrew Walter 1.0 vs. Minnesota, 9/23/07 Kelly Holcomb. 2.0 vs. Green Bay, 11/4/07 David Garrard. 1.5 vs. Green Bay, 11/4/07 Darute Culpepper 2.0 vs. Green Bay, 11/4/07 Brett Favre 0.5 vs. Denver, 11/11/07 Jay Cutler. 1.0 vs. San Diego, 12/2/07 Jon Kitna. 2.0 ws. San Diego, 12/2/07 Jon Kitna. 2.0 ws. Green Bay, 11/4/08 Peyton Manning. 1.0 vs. Carolina, 9/21/08 Jake Delhomme </td <td>@ Buffalo, 11/13/05</td> <td>Kelly Holcomb</td> <td> 1.0</td>	@ Buffalo, 11/13/05	Kelly Holcomb	1.0
@ Dallas, 12/11/05 Drew Bledsoe. 2.0 vs. San Diego, 12/24/05 Drew Brees 1.0 vs. Cincinnati, 9/10/06 Carson Palmer 1.0 @ Arizona, 10/8/06 Matt Leinart 1.0 @ Arizona, 10/8/06 Matt Leinart 1.0 @ San Diego, 10/22/06 Phillip Rivers 1.0 @ St. Louis, 11/5/06 Marc Bulger 2.0 @ Miami, 11/2/06 Jake Plummer 1.0 vs. Denver, 11/23/06 Jake Plummer 0.5 @ Oakland, 12/23/06 Andrew Walter 1.0 vs. Minnesota, 9/23/07 Kelly Holcomb 2.0 ws. Minnesota, 9/23/07 Kelly Holcomb 2.0 vs. Green Bay, 11/4/07 Davit Culpepper 2.0 ws. Green Bay, 11/4/07 Brett Favre 0.5 vs. Derver, 11/1/07 Jay Cutler 1.0 vs. Green Bay, 11/4/07 Brett Favre 0.5 vs. Derver, 12/2707 Jon Kitna 2.0 @ Datroit, 12/23/07 Jon Kitna 2.0 ws. Carolina, 9/21/08 Jake Delhomme 1.0		J.P. Losman	1.0
vs. San Diego, 12/24/05 Drew Brees 1.0 vs. Cincinnati, 9/10/06 Carson Palmer 1.0 @ Arizona, 10/8/06 Matt Leinart 1.0 @ San Diego, 10/22/06 Phillip Rivers 1.0 @ San Diego, 10/22/06 Phillip Rivers 1.0 @ St. Louis, 11/5/06 Marc Bulger 2.0 @ Miami, 11/12/06 Joey Harrington 1.0 vs. Denver, 11/23/06 Aake Plummer 0.5 @ Oakland, 12/23/06 Andrew Walter 1.0 vs. Minnesota, 9/23/07 Kelly Holcomb 2.0 ws. JackSonville, 10/7/07 David Garrard 1.5 vs. Cincinnati, 10/14/07 Brett Favre 0.5 vs. Green Bay, 11/4/07 Brett Favre 0.5 vs. Green Bay, 11/2/07 Jon Kitna 2.0 @ Detroit, 12/23/07 Jon Kitna 2.0 ws. Carolina, 9/21/08 Jake Delhomme 1.0 vs. Carolina, 9/21/08 Jake Delhomme 1.0 vs. Detroit, 10/12/08 Dan Oriovsky 1.0 ws. Detroit, 10/12/08 Dan Oriovsky	vs. New England, 11/27/05	Tom Brady	1.0
vs. Cincinnati, 9/10/06Carson Palmer 1.0 @ Arizona, 10/8/06Matt Leinart 1.0 @ San Diego, 10/22/06Phillip Rivers1.0 0 @ St. Louis, 11/5/06Marc Bulger 2.0 @ Miami, 11/12/06Joey Harrington 1.0 witami, 11/12/06Joey Harrington 1.0 work Joey Alaxe Plummer 0.5 @ Oakland, 12/2/06Adver Walter 1.0 vs. Kincinnati, 10/14/07Carson Palmer 2.0 work Green Bay, 11/4/07Daunte Culpepper 2.0 vs. San Diego, 12/2/07Dank Ethaver 1.0 ws. San Diego, 12/2/07Joury Jon Kitna2.0 @ Detroit, 12/23/07Joury Jon Kitna2.0 @ NY Jets, 12/30/07Kellen Clemens 2.0 vs. Carolina, 9/	@ Dallas, 12/11/05	Drew Bledsoe	2.0
@ Arizona, 10/8/06 Matt Leinart 1.0 @ San Diego, 10/22/06 Phillip Rivers 1.0 @ St. Louis, 11/5/06 Marc Bulger 2.0 @ Miami, 11/12/06 Joevey Harrington 1.0 w Miami, 11/12/06 Jake Plummer 0.5 @ Oakland, 12/23/06 Andrew Walter 1.0 vs. Minnesota, 9/23/07 Kelly Holcomb 2.0 vs. Minnesota, 9/23/07 Kelly Holcomb 2.0 vs. Green Bay, 11/4/07 David Garrard. 1.5 vs. Green Bay, 11/4/07 Daunte Culpepper 2.0 vs. San Diego, 12/2/07 Jon Kitna 2.0 @ Datvidit, 12/23/07 Jon Kitna 2.0 ws. San Diego, 12/2/07 Jon Kitna 2.0 @ Detroit, 12/23/07 Jon Kitna 2.0 ws. Carolina, 9/21/08 Jake Delhomme 1.0 vs. Carolina, 9/21/08 Jake Delhomme 1.0 vs. Detroit, 10/12/08 Dan Orlovsky 1.0 ws. Carolina, 9/21/07 Sage Rosenfels 1.0	vs. San Diego, 12/24/05	Drew Brees	1.0
@ San Diego, 10/22/06	vs. Cincinnati, 9/10/06	Carson Palmer	1.0
@ St. Louis, 11/5/06 Marc Bulger 2.0 @ Miami, 11/12/06 Joey Harrington 1.0 vs. Denver, 11/23/06 Jake Plummer. 0.5 @ Cakland, 12/23/06 Andrew Walter 1.0 vs. Minnesota, 9/23/07 Kelly Holcomb. 2.0 vs. Minnesota, 9/23/07 Kelly Holcomb. 2.0 vs. Cincinnati, 10/14/07 David Garrard. 1.5 vs. Cincinnati, 10/14/07 Daunte Culpepper 2.0 vs. Green Bay, 11/4/07 Brett Favre 0.5 vs. San Diego, 12/2/07 Palilip Rivers 2.0 @ Detroit, 12/23/07 don Kitna. 2.0 ws. Carolina, 9/21/08 Peyton Maning. 1.0 vs. Carolina, 9/21/08 Dake Delhomme 1.0 ws. Carolina, 9/21/08 Make Delhomme 1.0 vs. Carolina, 9/21/08 Make Delhomme 1.0 vs. Carolina, 9/21/08 Make Delhomme 1.0 ws. Carolina, 9/21/08 Kyle Orton 2.0 vs. Houston, 11/2/08 Matt Schaub 1.0	@ Arizona, 10/8/06	Matt Leinart	1.0
@ Miami, 11/12/06 Joey Harrington 1.0 vs. Denver, 11/23/06 Jake Plummer 0.5 @ Oakland, 12/23/06 Andrew Walter 1.0 vs. Minnesota, 9/23/07 Kelly Holcomb 2.0 vs. Jacksonville, 10/7/07 David Garrard. 1.5 vs. Cincinnati, 10/14/07 Carson Palmer 2.0 @ Oakland, 10/21/07 Daunte Culpepper 2.0 vs. Green Bay, 11/4/07 Brett Favre 0.5 vs. San Diego, 12/2/07 Hillip Rivers 2.0 @ Detroit, 12/23/07 Jon Kitna 2.0 @ NY Jets, 12/30/07 Kellen Clemens 2.0 vs. Carolina, 9/21/08 Jake Delhomme 1.0 vs. Carolina, 9/21/08 Jake Delhomme 1.0 vs. Indianapolis, 9/14/08 Peyton Manning 1.0 vs. Indianapolis, 9/14/08 Jake Delhomme 1.0 vs. Detroit, 10/12/08 Jake Delhomme 1.0 vs. Houston, 11/2/08 Kyle Orton 2.0			
vs. Denver, 11/23/06 Jake Plummer. 0.5 @ Oakland, 12/23/06 Andrew Walter 1.0 vs. Minnesota, 9/23/07 Kelly Holcomb. 2.0 vs. Jacksonville, 10/7/07 David Garrard. 1.5 vs. Griccinnati, 10/14/07 Carson Palmer 2.5 @ Oakland, 10/21/07 Daunte Culpepper 2.0 vs. Green Bay, 11/4/07 Brett Favre 0.5 vs. Denver, 11/11/07 Jay Cutler 1.0 vs. Green Bay, 11/4/07 Brett Favre 0.5 vs. Denver, 11/1/07 Jay Cutler 1.0 vs. Green Bay, 11/4/07 Brett Favre 0.5 ws. Drenot, 12/23/07 Jon Kitna 2.0 @ NY Jets, 12/30/07 Kellen Clemens 2.0 vs. Indianapolis, 9/14/08 Peyton Manning. 1.0 vs. Detroit, 10/12/08 Dan Orlovsky 1.0 @ Chicago, 10/19/08 Kyle Orton 2.0 vs. Houston, 11/2/08 Matt Schaub. 1.0 Sage Rosenfels 1.0			
@ Oakland, 12/23/06 Andrew Walter 1.0 vs. Minnesota, 9/23/07 Kelly Holcomb. 2.0 vs. Jacksonville, 10/7/07 David Garrard. 1.5 vs. Cincinnati, 10/14/07 Carson Palmer 2.5 @ Oakland, 10/21/07 David Garrard. 1.5 ws. Cincinnati, 10/14/07 Daunte Culpepper 2.0 vs. Green Bay, 11/4/07 Brett Favre 0.5 vs. Denver, 11/11/07 Jay Cutler 1.0 vs. Denver, 11/11/07 Jay Cutler 1.0 vs. Denver, 11/20/07 Phillip Rivers 2.0 @ Detroit, 12/23/07 Jon Kitna 2.0 W NY Jets, 12/30/07 Kellen Clemens 2.0 vs. Indianapolis, 9/14/08 Peyton Manning 1.0 vs. Detroit, 10/12/08 Dan Oriovsky 1.0 @ Chicago, 10/19/08 Kyle Orton 2.0 ws. Butoxi, 10/12/08 Matt Schaub 1.0 Saqe Rosenfels 1.0			
vs. Minnesota, 9/23/07 Kelly Holcomb. 2.0 vs. Jacksonville, 10/7/07 David Garrard. 1.5 vs. Cincinnati, 10/14/07 Carson Palmer 2.5 @ Cakland, 10/21/07 Daunte Culpepper 2.0 vs. Green Bay, 11/4/07 Brett Favre 0.5 vs. San Diego, 12/2/07 Phillip Rivers. 2.0 @ Detroit, 12/23/07 Jon Kitna. 2.0 @ NY Jets, 12/30/07 Kellen Clemens 2.0 ws. Carolina, 9/21/08 Peyton Manning. 1.0 vs. Carolina, 9/21/08 Jak Delhomme 1.0 vs. Detroit, 10/12/08 Dan Orlovsky 1.0 ws. Detroit, 10/12/08 Kyle Orton 2.0 @ Chicago, 10/19/08 Kyle Orton 2.0 ws. Houston, 11/2/08 Sage Rosenfels 1.0			
vs. Jacksonville, 10/7/07 David Garrard. 1.5 vs. Cincinnati, 10/14/07 Carson Palmer 2.5 @ Oakland, 10/21/07 Daunte Culpepper 2.0 vs. Green Bay, 11/4/07 Brett Favre 0.5 vs. Denver, 11/11/07 Jay Cutler 1.0 vs. San Diego, 12/2/07 Jon Kitna 2.0 @ Detroit, 12/23/07 Jon Kitna 2.0 @ NY Jets, 12/30/07 Kellen Clemens 2.0 ws. Carolina, 9/21/08 Jeke Delhomme 1.0 vs. Detroit, 10/12/08 Dan Orlovsky 1.0 @ Chicago, 10/19/08 Kyle Orton 2.0 ws. Houston, 11/2/08 Matt Schaub 1.0			
vs. Cincinnati, 10/14/07Carson Palmer2.5 @ Oakkand, 10/21/07Daunte Culpepper2.0 vs. Green Bay, 11/4/07Jay Cutler1.0 vs. San Diego, 12/2/07Jon Kitna2.0 @ Detroit, 12/23/07Jon Kitna2.0 @ NY Jets, 12/30/07Kellen Clemens2.0 vs. Indianapolis, 9/14/08Peyton Manning1.0 vs. Carolina, 9/21/08Jake Delhomme1.0 vs. Detroit, 10/12/08Dan Oriovsky1.0 @ Chicago, 10/19/08Kyle Orton2.0 vs. Houston, 11/2/08Matt Schaub1.0			
@ Oakland, 10/21/07 Daunte Culpepper 2.0 vs. Green Bay, 11/4/07 Brett Favre 0.5 vs. Denver, 11/11/07 Jay Cutler 1.0 vs. San Diego, 12/2/07 Phillip Rivers 2.0 @ Detroit, 12/23/07 Jon Kitna. 2.0 @ NY Jets, 12/30/07 Kellen Clemens 2.0 ws. Indianapolis, 9/14/08 Peyton Manning. 1.0 vs. Carolina, 9/21/08 Jake Delhomme 1.0 vs. Detroit, 10/12/08 Dan Orlovsky 1.0 ws. Houston, 11/2/08 Matt Schaub. 1.0 Sage Rosenfels 1.0 1.0			
vs. Green Bay, 11/4/07 Brett Favre 0.5 vs. Denver, 11/11/07 Jay Cutler 1.0 vs. San Diego, 12/2/07 Phillip Rivers 2.0 @ Detroit, 12/23/07 Jon Kitna 2.0 @ NY Jets, 12/30/07 Kellen Clemens 2.0 ws. Indianapolis, 9/14/08 Peyton Manning 1.0 vs. Carolina, 9/21/08 Jake Delhomme 1.0 vs. Detroit, 10/12/08 Dan Orlovsky 1.0 ws. Houston, 11/2/08 Kyle Orton 2.0 Sage Rosenfels 1.0			
vs. Denver, 11/11/07			
vs. San Diego, 12/2/07			
@ Detroit, 12/23/07 Jon Kitna			
@ NY Jets, 12/30/07 Kellen Clemens 2.0 vs. Indianapolis, 9/14/08 Peyton Manning 1.0 vs. Carolina, 9/21/08 Jake Delhomme 1.0 vs. Detroit, 10/12/08 Dan Orlovsky 1.0 @ Chicago, 10/19/08 Kyle Orton 2.0 vs. Houston, 11/2/08 Matt Schaub 1.0			
vs. Indianapolis, 9/14/08Peyton Manning			
vs. Carolina, 9/21/08			
vs. Detroit, 10/12/08			
@ Chicago, 10/19/08			
vs. Houston, 11/2/08Matt Schaub			
Sage Rosenfels 1.0			
Sage Rosenfels			
vs. Green Bay, 11/9/08Aaron Rodgers		Sage Rosenfels	1.0
	vs. Green Bay, 11/9/08	Aaron Rodgers	1.0

vs. Chicago, 11/30/08	Kyle Orton
@ Detroit, 12/7/08	Daunte Culpepper
@ Arizona, 12/14/08	Kurt Warner
vs. Philadelphia, 1/4/09*	Donovan McNabb 2.0
Total	59.5
*playoffs	

ALLEN'S TOUCHDOWNS G

GAME	PLAY
vs. San Diego, 12/2/07	2 pass from D. Huard
@ Detroit, 12/23/07	1 pass from D. Huard
Total	2

ALLEN'S SAFETIES

GAME	PLAY
vs. Detroit, 10/12/08	. sacked Orlovsky in end zone
vs. Green Bay, 11/9/08	sacked Rogers in end zone
Total	2





AUNDRAE ALLISON WR / #84

HEIGHT 6-0 WEIGHT 198

DOB 6-25-84

COLLEGE EAST CAROLINA

ACQUIRED D5 (#146) FOR 2007 NFL 3rd YEAR VIKINGS 3rd YEAR

GAMES/STARTS (regular season, playoffs) 2007 (11/0), 2008 (15/0, 1/0). **Total-** 26/0, 1/0.

 Set Vikings record with the longest play in team history, a 104yard kickoff return TD vs. Detroit (12/2/07).

OFF THE FIELD Majored in communications at ECU... Earned associate's degree from Georgia Military...Aspires to a career as a writer with an interest in movie scripts...The youngest of 5 kids in his family.

PRO Physical WR with big-play capability on offense and special teams...Made splash as a rookie by setting Vikings record with 104-yard kickoff return TD...Became the 1st WR drafted from ECU since 1998 and the 3rd-highest drafted WR in school history...Drafted in 5th round (#146) in 2007...Teammates at Georgia Military with Vikings 2009 draft pick LB Jasper Brinkley.

HONORS NFC Special Teams Player of the Week vs. Detroit, 12/2/07.

2008 Contributed on special teams and on offense...Notched career-high 3 catches at Chicago (10/19)...Hauled in seasonlong 21-yard catch vs. Indianapolis (9/14) and had career-long 27-yard punt return in same game...Saw time in 15 regular season games and NFC Wild Card playoff game vs. Philadelphia (1/4/09)...Returned 3 punts in season opener at Green Bay (9/8).

ALLISON'S NFL TOTALS

Year	RECEIVING								
	GP/GS	No.	Yds.	Avg.	Lg	TD			
2007	11/0	8	122	15.3	35	0			
2008	15/0	10	109	10.9	21	0			
Total	26/0	18	231	12.8	35	0			

		KICKOFF RETURNS						
Year	No.	Yds	Avg.	Lg	TD			
2007	20	574	28.7	104t	1			
2008	6	100	16.7	22	0			
Total	26	674	25.9	104t	1			

SINGLE-GAME CAREER HIGHS

Receptions	3@ Chicago, 10/19/08
Receiving Yards	52vs. Detroit, 12/2/07
Long Catch	35vs. Detroit, 12/2/07
Rushing Attempts	1last vs. Indianapolis, 9/14/08
Rushing Yards	3vs. Washington, 12/23/07
Kickoff Returns	5vs. Washington, 12/23/07
Kickoff Return Yards	144vs. Detroit, 12/2/07
Long Kickoff Return	104tvs. Detroit, 12/2/07
Kickoff Return TD	1vs. Detroit, 12/2/07
Punt Returns	3@ Green Bay, 9/8/08
Punt Return Yards	27vs. Indianapolis, 9/14/08
Long Punt Return	27vs. Indianapolis, 9/14/08

2007 Made an impact on special teams, setting Vikings records for season kickoff return average and the longest play in team history...Rattled off a 104-yard kickoff return TD vs. Detroit (12/2) to score his 1st NFL TD and set a Vikings record for the longest play...Led the NFC and ranked 2nd in the NFL in 2007 with a teamrecord 28.7 average on kickoff returns...Was named NFC Special Teams Player of the Week for his performance vs. Detroit (12/2), the 1st Viking return man since Moe Williams in 1999...Set Vikings kickoff return record with a 47.7 mark vs. Detroit (12/2)... Set Vikings record with 3 kickoff returns of 60+ yards- 104t vs. Detroit (12/2), 62 vs. San Diego (11/4) and 60 at Detroit (9/16)... Caught season-long pass, 35-yarder, vs. Detroit (12/2).


COLLEGE Burst onto the scene in 2005 at ECU after 2 seasons at Georgia Military College...Was a 1st-Team All-Conference USA honoree in 2005 and a 2nd-Team selection in 2006...Ended ECU career ranked 2nd in receptions with 145 and 3rd in career yards with 1,732 in only 2 seasons with the Pirates...Left school anked 2nd and 3rd in ECU single-season receptions with 83 in 2005 and 62 in 2006...Set ECU single-season yardage record with 1,024...Completed a pair of passes for 75 yards in his career, including a 34-yard TD in 2006.

PREP All-State honoree at A.L. Brown High School in Kannapolis, NC...Played in Shrine Bowl of the Carolinas...Did not play football until his junior year...Lettered 4 years in basketball.

RUSHING								
No	Yds	Avg	LG	TD				
2	3	1.5	3	0				
1	1	1.0	1	0				
3	4	1.3	3	0				

Year	No.	FC	Yds	Avg.	Lg	TD
2008	9	4	58	6.4	27	0

ALLISON'S TOUCHDOWN	
Game	Play
vs. Detroit, 12/2/07	. 104t kickoff return



BERNARD BERRIAN WR / #87

NFL 6th YEAR

HEIGHT 6-1 WEIGHT 185

DOB 12-27-80

COLLEGE FRESNO STATE VIKINGS 2nd YEAR

GAMES/STARTS (regular season, playoffs) 2004 (16/1-Chi.), 2005 (11/2, 1/0-Chi.), 2006 (15/14, 3/3-Chi.), 2007 (16/15-Chi.), 2008 (16/14, 1/1). Total- 74/46, 5/4 (16/14, 1/1-Minn.; 58/32, 4/3-Chi.).

• Big-play WR set Vikings record and tied NFL mark with 99-yard TD against old teammates vs. Chicago (11/30/08).

• Impacted Vikings in 1st year with the club in 2008, setting a team record with 3 TDs of 80+ yards in a season.

· Both parents are retired from the US Air Force.

OFF THE FIELD Majored in communications at Fresno State...Parents, Sallie and Joseph, are retired from the US Air Force where they were jet mechanics...Has a python named Roscoe...Plays drums and is learning piano...Brother, Chris, competed for a berth on US Olympic team as a sprinter...Brother, Tony, was an All-America track athlete at Arizona State, excelling in the 400m...Has a daughter, Jayden.

PRO Notched career-high 7 receiving TDs and added a punt return TD in his debut with the Vikings in 2008...Caught TD passes of 99 and 86 yards and had an 82-yard punt return TD, setting a team record for most 80+ yard TDs in a season ... Recorded career-best 4 games with 100+ receiving yards in 2008...One of the highest-regarded free agents in the NFL's 2008 class, signed by Vikings on 3/2/08 and targeted as a priority entering the free agency period...Started 1st career game and caught 1st NFL pass against the Vikings at the Metrodome (9/26/04)...Is 1 of only 5 players in Bears history with a 100-yard receiving game in the playoffs when he had 105 vs. Seattle (1/14/07) in Divisional Playoff game en route to Super Bowl...Caught 1st career TD on a 49-yard pass vs. San Francisco (10/31/04)...Teammates in Chicago with fellow Vikings WR Bobby Wade...Teammates at Fresno State with Vikings CB Marcus McCauley, hosting McCauley on his recruiting visit to campus...Originally entered the NFL as a 3rd-round pick by Chicago, #78 overall in 2004.

HONORS NFC Special Teams Player of the Week vs. Atlanta (12/18/05).

2008 Delivered on expectations of giving the Vikings a big-play threat at WR in his 1st season as a free agent signee with his new club... Tied an NFL record and set Vikings mark with a 99-yard TD catch against his old Bears teammates vs. Chicago (11/30), the play coming on 1st down following a rousing goal-line stand by the Vikings defense...Established new Vikings record for most TDs of 80+ yards with 3- catches of 99 and 86 yards and an 82-yard punt returm...In his 1st season with the team, holds the longest and 3rd-longest catches in team history and the 3rd-longest punt returm...Broke the 100-yard mark 4 times during the season with the team going 4-0 in those games...Led the NFL with an average of 20.1 yards per catch...Set career-highs with 7 TD catches and 964 yards...Broke the 100-yard mark in 3 games that Adrian Peterson also ran for 100 yards- vs. Detroit (10/12), vs. Houston (11/2) and vs. Chicago (11/30).

2007 Posted then-career-best 71 receptions and career-high 951 yards...Played in all 16 games and started career-high 15... Caught 9 passes, his career-high, at Seattle (11/18/07)...Led Bears in catches 10 times during the season and in receiving yards 8 times on the year...Ranked 13th in Bears single-season history with 951 yards...His 71 catches were the most by a Bear

BURNED BY BERNARD

ACQUIRED FA (CHI) FOR 2008

Bernard Berrian lived up to the billing as a big-play WR as a free agent pickup by the Vikings in 2008. Berrian now owns the Vikings longest and 3rd-longest receptions in team history.

BERRIAN'S LONGEST RECEPTIONS

GAME	YARDS
vs. Chicago, 11/30/08	99t
vs. Detroit, 10/12/08	86t
vs. Seattle, 1/14/07*	68t
vs. Buffalo, 10/8/06	62
@ Oakland, 11/11/07	59t
vs. Houston, 11/2/08	55
vs. NY Giants, 12/28/08	54t
@ Green Bay, 12/25/05	54
*playoffs	

since 2002...Had 3rd career regular-season 100-yard game with 108 yards at Seattle (11/18/07)...Caught a pass in all 16 games...Had 75+ yards in 6 games on the season...Tied for team-high with 6 catches of 25+ yards.

2006 Notched career-high 6 TD catches in regular season and added 2 more in playoffs...Started for Bears in Super Bowl XLI against Indianapolis, the 1st trip to the title game for the club since the 1985 team won Super Bowl XX with Vikings defensive coordinator Leslie Frazier starting at CB...Averaged career-high 15.2 yards per catch in regular season and upped that average to



SUPER MEN

The Vikings have several players and coaches who have been to the NFL's pinnacle game in recent years. Bernard Berrian played a big role in getting Chicago to the top of the NFC, catching 10 passes for 190 yards and 2 TDs during the NFC Divisional playoff win vs. Seattle and the NFC Championship game victory over New Orleans. Berrian caught a 68-yard score against the Seahawks and hauled in a 33-yard TD vs. New Orleans.

VIKINGS WITH SUPER BOWL EXPERIENCE

PARTICIPANT, TEAMSUPER BOWL
Leslie Frazier, Chicago (player)XX vs. New England
Jimmie Johnson, Washington (player, IR)XXVI vs. Buffalo
Eric Bieniemy, San Diego (player)XXIX vs. San Francisco
Ryan Longwell, Green Bay (player)XXXII vs. Denver
Fred Pagac, Oakland (coach)XXXVII vs. Tampa Bay
Artis Hicks, Philadelphia (player) XXXIX vs. New England
Brad Childress, Philadelphia (coach) XXXIX vs. New England
Steve Hutchinson, Seattle (player) XL vs. Pittsburgh
Leslie Frazier, Indianapolis (coach)XLI vs. Chicago
Diron Reynolds, Indianapolis (coach)XLI vs. Chicago
Bernard Berrian, Chicago (player) XLI vs. Indianapolis

16.3 during the playoffs...Notched regular-season career-high on a 62-yard catch vs. Buffalo (10/8/06) and posted a 68-yard TD in playoffs vs. Seattle (1/14/07) in Divisional Round game...Became only the 5th Bears player to have a 100-yard receiving game in the playoffs with 105 vs. Seattle (1/14/07)...Tied for team lead with 6 TD receptions during regular season.

2005 Led Bears with an 18.9 average on 13 catches...Led NFL in receiving average among players with 10+ catches...Ranked 3rd on team with 246 receiving yards...Saw 1st career playoff action vs. Carolina (1/15/06) in Divisional Round...Named NFC Special Teams Player of the Week for performance vs. Atlanta (12/18) for his punt-return prowess, including a 24-yard return... Had a career-best 37-yard rush.

2004 Saw time in all 16 games and started 1st career game at Minnesota (12/5/04), catching 1st career pass against the Vikings in the Metrodome...Caught 1st career TD, hauling in a 49-yard strike from fellow rookie QB Craig Krenzel vs. San Francisco (10/31/04)...Caught 2nd career TD on a 35-yard pass from Krenzel the following week at NY Giants (11/7)...Caught a pass in 12 of the 16 games he played in...Saw 1st game action of career in season opener vs. Detroit (9/12)...Returned 17 kickoffs with a long of 41 to rank 2nd on the team...Was a 3rd-round pick by 1st-year head coach Lovie Smith.

DEEP IMPACT

In his 1st season with the Vikings, WR Bernard Berrian etched his name througout the team record book based on his big-play ability. Berrian teamed with RB Adrian Peterson to make the Vikings difficult to defend on the ground and through the air.

VIKINGS LONGEST RECEPTIONS	
PLAYER, GAME	YARDS
Bernard Berrian, vs. Chicago, 11/30/08	99t
Charley Ferguson, vs. Chicago, 11/11/62	89t
Bernard Berrian, vs. Detroit, 10/12/08	
VIKINGS LONGEST PUNT RETURNS	
PLAYER	YARDS
Charlie West, vs. Washington, 11/3/68	98t
Nate Burleson, @ Indianapolis, 11/8/04	
Bernard Berrian, @ Arizona, 12/14/08	
,	
MOST VIKINGS 100-YD RUSHER/100-YD	RECEIVER GAMES
PLAYERS, SEASON	100/100 GAMES
Robert Smith & Randy Moss, 2000	
Bernard Berrian & Adrian Peterson, 2008	
Robert Smith & Cris Carter, 2000	
nobert omitin & ons Galler, 2000	
CAREER VIKINGS 100-YD RUSHER/100-YD	
PLAYERS, SEASON	
Robert Smith & Randy Moss, 1998-2000	7
Debast Castable 0. Onia Castan, 1000,0000	7

Robert Smith & Randy Moss, 1998-2000	7
Robert Smith & Cris Carter, 1993-2000	7
Michael Bennett & Randy Moss, 2001-04	4
Bernard Berrian & Adrian Peterson, 2008	3

COLLEGE Left Fresno State as one of the most dynamic players in school history...Named 1st-Team All-Western Athletic Conference as a redshirt senior and as a junior, while earning 2nd-team honors as a sophomore...Sidelined for original senior year after suffering season-ending knee injury against Wisconsin in season opener...Named All-American by AFCA as a junior when he caught 13 TD passes and set WAC record with 2,776 all-purpose yards...Set school record with 25 TD catches and was 2nd in FSU record book with 199 receptions...Set school record for punt returns (99), PR return yards (1,144) and PR TDs (3)... Established new school mark for all-purpose yards at 5,828...Set FSU mark for career kickoff returns (68), was 3rd in KR yards (1,571) and scored 1 TD.

PREP Standout at Atwater High in California...Helped team post a 13-1 mark as a senior and named Modesto Bee Player of the Year.



Vikings WRs Bernard Berrian and Bobby Wade joined Zygi Wilf on a Vikings You Made The Team Tour stop in Duluth, MN in December 2008, taking part in a donation to the Boys and Girls Club and dedication of a new turf athletic field for the community.

BERRIAN'S NFL TOTALS

RECEIVING								RU	SHING		
Year	GP/GS	No.	Yds.	Avg.	Lg	TD	No	Yds	Avg	Lg	TD
2004 (Chi)	16/1	15	225	15.0	49t	2	8	28	3.5	25	0
2005 (Chi)	11/2	13	246	18.9	54	0	2	31	15.5	37	0
Playoffs	1/0	5	68	13.6	17	0	0	0	0.0	0	0
2006 (Chi)	15/14	51	775	15.2	62	6	2	5	2.5	5	0
Playoffs	3/3	14	228	16.3	68t	2	0	0	0.0	0	0
2007 (Chi)	16/15	71	951	13.4	59t	5	0	0	0.0	0	0
2008 (Minn)	16/14	48	964	20.1	99t	7	4	26	6.5	14	0
Playoffs	1/1	2	36	18.0	27	0	0	0	0.0	0	0
Total	.74/46	198	3,161	15.9	99t	20	16	90	5.6	37	0
Playoffs	5/4	21	332	15.8	68t	2	0	0	0.0	0	0
	K	ICKOFF R	ETURNS			PUN	IT RETURI	VS			
Year No.	Yds	Avg.	Lg	TD		PR	FC	Yds	Avg	Lg	TD
200417	385	22.6	41	0		2	2	10	5.0	12	0
20050	0	0.0	0	0		8	3	69	8.6	24	0
20060	0	0.0	0	0		2	0	7	3.5	7	0
20080	0	0.0	0	0		7	5	114	16.3	82t	1

SINGLE-GAME CAREER HIGHS

385

22.6

41

0

Total 17

Receptions
Receiving Yards131vs. Detroit, 10/12/08
Long Catch 99tvs. Chicago, 11/30/08
TD Catch1
Rushing Attempts
Rushing Yards31vs. Atlanta, 12/18/05
Long Rush
Kickoff Returns
Kickoff Return Yards120@ Minnesota, 9/26/04
Long Kickoff Return
Punt Returns
Long Punt Return

Play

19

10

200

10.5

82t 1

BERRIAN'S TOUCHDOWNS

C	2	m	0
u	a		C

Game	Play
vs. San Francisco, 10/31/04	49 pass from C. Krenzel
@ NY Giants, 11/7/04	35 pass from C. Krenzel
@ Green Bay, 9/10/06	49 pass from R. Grossman
vs. Detroit, 9/17/06	41 pass from R. Grossman
vs. Seattle, 10/1/06	40 pass from R. Grossman
vs. Buffalo, 10/8/06	8 pass from R. Grossman
@ St. Louis, 12/11/06	34 pass from R. Grossman
@ Detroit, 12/24/06	13 pass from R. Grossman
vs. Seattle, 1/4/07*	68 pass from R. Grossman
vs. New Orleans, 1/21/07*	33 pass from R. Grossman
vs. Minnesota, 10/14/07	
@ Oakland, 11/11/07	59 pass from R. Grossman
vs. Denver, 11/25/07	3 pass from R. Grossman
@ Washington, 12/6/07	17 pass from B. Griese
vs. New Orleans, 12/30/07	
@ New Orleans, 10/6/08	
vs. Detroit, 10/12/08	
@ Chicago, 10/19/08	5 pass from G. Frerotte
vs. Houston, 11/2/08	
vs. Chicago, 11/30/08	
@ Arizona, 12/14/08	
	41 pass from T. Jackson
vs. NY Giants, 12/28/08	54 pass from T. Jackson
*playoffs	

BERRIAN'S TOUCHDOWN PA	SSERS (including	playoffs)	
OB			TDs

10
5
2
2
2
1

BERRIAN'S 100-YARD GAMES

Game

Game	Yards
vs. Seattle, 10/1/06	108
@ New England, 11/26/06	104
vs. Seattle, 1/14/07*	105
@ Seattle, 11/18/07	102
@ New Orleans, 10/6/08	110
vs. Detroit, 10/12/08	131
vs. Houston, 11/2/08	104
vs. Chicago, 11/30/08	122
*playoffs	

BERRIAN'S CAREER GAME-BY-GAME *

RECEIVING

I	RECEIV	ING			
2004 Opponent	No	Yds	Avg.	Lg	TD
9/12Detroit	0	0	0.0	0	0
9/19@ Green Bay	0	0	0.0	0	0
9/26@ Minnesota	2	12	6.0	8	0
10/3Philadelphia	0	0	0.0	0	0
10/17Washington	1	6	6.0	6	0
10/24@ Tampa Bay	1	14	14.0	14	0
10/31San Francisco	1	49	49.0	49t	1
11/7@ NY Giants	1	35	35.0	35t	1
11/14@ Tennessee	1	8	8.0	8	0
11/21Indianapolis	1	17	17.0	17	0
11/25@ Dallas	1	3	3.0	3	0
12/5Minnesota*	0	0	0.0	0	0
12/12@ Jacksonville	2	46	23.0	38	0
12/19Houston	1	9	9.0	9	0
12/26@ Detroit	1	3	3.0	3	0
1/2/05Green Bay	2	23	11.5	17	0
Total	15	225	15.0	49 t	2
2005 Opponent	No	Yds	Avg.	Lg	TD
9/11Washington	1	9	9.0	-9	0
9/18Detroit	0	0	0.0	0	0
9/25Cincinnati	0	0	0.0	0	0
10/9@ Cleveland	0	0	0.0	0	0
10/16Minnesota	0	0	0.0	0	0
10/23Baltimore	2	15	7.5	8	0
10/30@ Detroit		active		-	-
11/6@ New Orleans		active			
11/13San Francisco		active			
11/20Carolina		active			
11/27@ Tampa Bay	0	0	0.0	0	0
12/4Green Bay*	3	59	19.7	34	0
12/11@ Pittsburgh	1	43	43.0	43	0
12/18Atlanta	2	20	10.0	12	0
12/25@ Green Bay	3	93	31.0	54	0
1/1/06@ Minnesota*	1	7	7.0	7	0
Total	13	246	18.9	54	0
PLAYOFFS					
1/15/06Carolina	5	68	13.6	17	0
2006 Opponent	No	Yds	Avg.	Lg	TD
9/10@ Green Bay*	1	49	49.0	49t	1
9/17Detroit*	5	89	17.8	41t	1
9/24@ Minnesota*	6	70	11.7	21	0
10/1Seattle	3	108	36.0	46	1
10/1Buffalo*	4	97	24.3	40 62	1
10/16@ Arizona*	4	31	24.5 15.5	16	0
10/29San Francisco*	5	41	8.2	15	0
	5 1				
11/5Miami* 11/12@ NY Giants		10 active	10.0	10	0
11/12@ NY Giants 11/19@ NY Jets*		active 0	0.0	0	0
	0		0.0		
11/26@ New England' 12/3Minnesota*		104 21	20.8 5.3	47 10	0

12/11@ St. Louis*	3	62	20.7	34t	1
12/17Tampa Bay*	6	33	5.5	11	0
12/24@ Detroit*	5	43	8.6	13t	1
12/31Green Bay*	1	17	17.0	17	0
Total	51	775	15.2	62	6
PLAYOFFS					
1/14/07Seattle*	5	105	21	68t	1
1/21/07New Orleans*	5	85	17	33t	1
2/4/07Indianapolis*	4	38	9.5	14	0
Total	14	288	16.3	68t	2
2007 Opponent	No	Yds	Avg.	Lg	TD
9/9@ San Diego*	5	83	16.6	21	0
9/16Kansas City*	5	65	13.0	21	0
9/23Dallas*	6	73	12.2	17	0
9/30@ Detroit*	8	99	12.4	26	0
10/7@ Green Bay*	1	10	10.0	10	0
10/14Minnesota*	5	78	15.6	39t	1
10/21@ Philadelphia*	4	65	16.3	25	0
10/28Detroit*	4	45	11.3	16	0
11/11@ Oakland*	4	89	22.3	59t	1
11/18@ Seattle	9	102	11.3	23	0
11/25Denver*	3	24	8.0	12	1
12/2NY Giants*	3	59	19.7	50	0
12/6@ Washington*	7	91	13.0	35	1
12/17@ Minnesota*	2	23	11.5	15	0
12/23Green Bay*	2	17	8.5	14	0
12/30New Orleans*	3	28	9.3	18	1
Total	71	951	13.4	59t	5
2008					
9/8@ Green Bay*	3	38	12.7	24	0
9/14Indianapolis*	0	0	0.0	0	0
9/21Carolina*	3	79	26.3	48	0
9/28@ Tennessee*	5	78	15.6	28	0
10/6@ New Orleans	6	110	18.3	36	1
10/12Detroit*	5	131	26.2	86t	1
10/19@ Chicago*	6	81	13.5	34	1
11/2Houston*	2	104	52.0	55	1
11/9Green Bay*	0	0	0.0	0	0
11/16@ Tampa Bay	3	46	15.3	19	0
11/23@ Jacksonville*	1	6	6.0	6	0
11/30Chicago*	4	122	30.5	99t	1
12/7@ Detroit*	3	29	9.7	16	0
12/14@ Arizona*	1	41	41.0	41t	1
12/21Atlanta*	2	18	9.0	10	0
12/28NY Giants*	4	81	20.3	54t	1
Total	48	964	20.1	99t	7
PLAYOFFS					
1/4/09Philadelphia	2	36	18.0	27	0





JOHN DAVID BOOTY OB / #4 HEIGHT 6-3 WEIGHT 213 ACQUIRED D5 (#137) FOR 2008

DOB 1-3-85 College USC ACQUIRED D5 (#137) FOR 20 NFL 2nd YEAR VIKINGS 2nd YEAR

GAMES/STARTS (regular season, playoffs) 2008 (0/0).

• Spent 15 games of rookie season of 2008 inactive as the Vikings' 3rd QB and was active for 1 game but did not play.

Played under former Vikings assistant Pete Carroll at USC.

· Brother, Josh, played QB for Cleveland Browns.

OFF THE FIELD Graduated with a degree in sociology from USC...Father, Johnny, played OB at Arkansas, Louisiana Tech and Mississippi State and coached him at Evangel Christian...Has 4 brothers...Brother, Josh, was a OB for the Cleveland Browns after 2 seasons at LSU (1999-2000)...Prior to attending LSU, Josh spent 5 years (1994-98) as an infielder in the Florida Marlins organization, including 13 games in the majors... Brother, Abram, was a WR at LSU (1997-99) and Valdosta State (2001)...Younger brother, Jack, was an All-State OB in 2007... Engaged to Jill – the couple will marry in July of 2009.

PRO Won the 3rd QB job out of training camp in 2008... Is 1 of 3 Trojans on the current Vikings roster, along with DE Kenechi Udeze and OT Drew Radovich...Originally drafted by the Vikings in the 5th round (137) of the 2008 NFL Draft...Played at USC under Pete Carroll, a former Vikings assistant coach from 1985-1989...Was at USC for 2 years (2003, 2004) with current University of Minnesota assistant coach Tim Davis...Was the 6th QB drafted in 2008...Part of a 10-player USC draft class in 2008.

2008 Spent most of the year inactive as the Vikings 3rd QB... Was active and served as the backup to Tarvaris Jackson in place of an injured Gus Frerotte at Arizona (12/14)...Saw action in the preseason with the Vikings second and 3rd units, including a start in the Vikings preseason finale at Dallas (8/28)...Was 22-of-41 passing for 203 yards in the preseason...Won the 3rd QB job coming out of training camp.

COLLEGE Started 23 total games at USC and finished his career ranked 4th all-time with 55 career TD passes, 5th with 518 completions and 5th with 6,125 passing yards...Finished 6th all-time with 5,945 yards of total offense...Threw at least 1 TD pass in 22 of his 23 starts, at least 2 TDs in 16 games, at least 3 TDs in 11 games and at least 4 TDs in 3 games...Had 200+ yard passing games 18 times in his career...Threw for 300+ yards 4 times...Vent 20-3 as a starter and 9-0 against AP-ranked opponents...Played in 2 Rose Bowls and holds the Rose Bowl record for career TD passes (7)...Was only the 8th player at USC to be named a team captain twice...Earned Rose Bowl Offensive MVP honors in 2007 when he completed 25-of-37 passes for 255 yards and 3 TDs against Illinois...Was 2007 All-Pac-10 honorable

BOOTY'S COLLEGE TOTALS PASSING Year Att. Yds. Pct. TD INT Comp. 0 2003.....14 7 90 50.0 0 2004..... medical redshirt 2 3 2005......42 27 327 64.3 2006......436 269 3347 61.7 29 9 215 2361 63.2 23 10 Totals832 518 6125 62.3 55 21

mention and Senior Bowl invitee...Made the 2006 All-Pac-10 1st team and was one of 11 finalists for the Manning Award (nation's top QB)...Tied for 4th on USC's season passing list with 269 completions in 2006 and ranked 5th on the season list with 3,347 passing yards as he joined Carson Palmer, Rob Johnson and Matt Leinart as the only Trojans to eclipse 3,000 passing yards in a season...Ranked 4th all-time with 29 TD passes in a single season in 2006 (tied for 9th in Pac-10 ranks)...In his debut as a starter, completed 68.6% of his passes (24-of-35) for 261 yards and 3 second half TDs at Arkansas...Threw for a career-high 406 yards (5th all-time at USC) and 3 TDs on 24-of-39 passing at Oregon State in 2006; only Carson Palmer (3 times) and Mike Van Raaphorst (1) threw for more yards in a single game...Tied a Rose Bowl record with 4 passing TDs in 2006 vs. Michigan.

PREP Led Evangel Christian Academy (Shreveport, LA) to back-to-back state titles as a sophomore and a junior...Earned Student Sports Underclass All-American and Class 5A All-State honors as a sophomore and a junior as he threw for 4,330 yards and 50 TDs and 4,144 yards and 38 TDs in those respective seasons...Finished his high school career with 8,474 passing yards on 555-of-864 passing (64.2%) with 88 TDs...Began playing varsity football as a 7th-grader.



GAMES/STARTS (regular season, playoffs) 2005 (4/0-Wash.), 2006 (2/0-Wash.), 2007 (IR-Wash.), 2008 (PS-Wash.) Total- 6/0 (6/0-Wash.).

· Former 7th-round draft pick by Washington in 2005.

OFF THE FIELD Nickname is Nemo...Majored in sports managament.

PRO Has played in 6 career games for Washington...Battled back from season-ending knee injury in 2007 to earn a spot on the Redskins practice squad in 2008...Will compete for spot in Vikings deep backfield in 2009...Is the last player drafted out of The Citadel, a military academy, and is 1 of 7 players drafted from the school since 1969...Joins former NFL RBs Stump Mitchell and Travis Jervey as alums of The Citadel.

2008 Spent season on Redskins practice squad.

2007 Went on injured reserve with knee injury on 5/15/07.

2006 Played in final 2 games of regular season...Earned place on Washington's 53-man roster following preseason, but was inactive for Monday Night opener vs. Minnesota (9/11)...Released and signed to Washington practice squad on 9/14...Moved to regular roster on 12/23 and played in final 2 games, at St. Louis (12/24) and at NY Giants (12/30).

2005 Saw action in 4 games...Played in 1st career game at Kansas City (11/16) where he logged 5 yards on a kickoff return... Notched only career carry at St. Louis (12/4), rambling for 3 yards...Earned roster spot after joining the team as a 7th-round draft pick, the 222nd selection of the draft.

COLLEGE Earned 1st-Team All-Southern Conference honors at The Citadel...Started 27 of his 40 career games...Rushed for over 2,600 yards and 25 TDs.

PREP Named All-State as a senior at North Charleston High in Charleston, SC with 23 TDs and 1,670 rushing yards.

Image: Notes of the state of the s

GAMES/STARTS (regular season, playoffs) 2008 (PS). Total- 0/0.

· Spent 16 weeks on Vikings practice squad as a rookie in 2008.

OFF THE FIELD Married, wife's name is Misty...Has 3 brothers...Earned degree in criminology in December 2007 from Utah...Learned to enjoy snowmobiling during collegiate career... Aspires to a career as a youth counselor...Name is pronounced mar-TELL.

PRO Will compete for a roster spot on a deep Vikings line in 2009...Went through training camp and preseason as a rookie free agent with the Vikings...Released following preseason on 8/29/08 and moved to practice squad...Released from practice squad on 9/4/08 and brought back to unit on 9/10/08 where he remained for the rest of the regular season and playoffs.

2008 Gained experience with the Vikings as a member of the practice squad, learning from a defensive line that featured 3 Pro Bowlers- Jared Allen, Kevin Williams and Pat Williams...Released following preseason on 8/29/08 and moved to practice squad... Released from practice squad on 9/4/08 and brought back to unit

on 9/10/08 where he remained for the rest of the regular season and playoffs...Saw action in the Vikings preseason games.

COLLEGE Originally recruited to Utah as a safety...Moved to DE after redshirt season and added over 50 pounds to his frame...Started 32 games to finish collegiate career...Ranks in the top 10 in Utes history with 17.0 sacks and 33.5 tackles for loss during his career...Named All-Mountain West Conference as a senior...Led team with 7.0 sacks as a senior...Scored lone career TD on a 55-yard INT return against TCU as a senior...Earned Honorable Mention All-MWC as a junior with 5.5.

PREP All-Conference and All-Area honoree at David Starr Jordan High in Los Angeles...Served as a team captain...Became the 1st student from his high school to qualify for the state track and field meet in 18 years...Student vice president for athletics.





CHRIS CLARK T/#75

HEIGHT 6-5 WEIGHT 315

DOB 10-1-85

COLLEGE SOUTHERN MISS

ACQUIRED ROOKIE FA FOR 2008 NFL 1st year Vikings 1st year

GAMES/STARTS (regular season, playoffs) 2008 (PS). **Total-** 0/0.

Spent final 16 weeks on Vikings practice squad in 2008.

OFF THE FIELD Majored in human resources management at Southern Miss...Married to Stacy.

PRO Spent rookie season on Vikings practice squad...Will compete for spot on Vikings roster in 2009...Began NFL career as a rookie free agent with Tampa Bay for 2008 training camp.

2008 Spent final 16 weeks of regular season and playoff week on Vikings practice squad.

COLLEGE Started final 39 consecutive games for Southern Miss...A 1st-Team All-Conference USA choice by league coaches as a senior and 2nd-Team choice by media...Helped team post a 2,000-yard rushing season as a junior and senior...Honored as a 3rd-Team All-Conference USA choice as a junior....Named to Conference USA All-Freshman Team.

PREP Standout in football and track at McDonogh 35 High in New Orleans...Earned All-District honors as a senior in football... Won district and regional titles in shot put and discus as a prep senior...Played in 2002 New Orleans All-Star Game in football... Honor student.



GAMES/STARTS (regular season, playoffs) 2006 (6/3), 2007 (16/16), 2008 (16/14, 1/1). **Total-** 38/33, 1/1.

• Helped pave the way for Adrian Peterson to set team record and lead NFL with 1,760 rushing yards in 2008.

OFF THE FIELD Younger brother, Erik, is an offensive lineman at University of New Mexico...Majored in business management...Took part in Shop With a Viking during holiday season.

PRO Made the transition from C in college to RT in the NFL... Helped the 2007 Vikings rank #1 in the NFL in rushing and set a team record with 2,634 yards, only the 2nd time in team history leading the NFL in rushing...Was the 2nd C drafted in 2006 after Nick Mangold (#29 by N.Y. Jets) when he was selected in the 2nd round (#51 overall)...The last C drafted as high by the Vikings was Dave Huffman, the #43 choice from Notre Dame in 1979.

2008 Regular starter at RT opened 14 regular season games and 1st career playoff game in Wild Card contest vs. Philadelphia (1/4/09)...Paved the way for Adrian Peterson to become the 1st Vikings RB to lead the NFL in rushing and set a team record with 1,760 yards...Helped Peterson set Vikings record by breaking the 100-yard mark 10 times...Helped Vikings win NFC North title and ranked 5th in the NFL in rushing offense.

2007 Started all 16 games for the #1-ranked rushing offense in the NFL...Helped Vikings establish team record with 2,634 rushing yards as a team and rank #1 in the NFL for only the 2nd time in team history...Cleared the way for Peterson and Chester Taylor to set team record for rushing yards by a tandem with 2,185 yards...Helped Peterson rank 2nd in the NFL with 1,341 rushing yards and set a Vikings rookie record...Blocked for Peterson's NFL-record 296 rushing yards vs. San Diego (11/4) and his 224yard day at Chicago (10/14), the only rookie in NFL history with 2 games of 200+ rushing yards in a season...Paved the way for Peterson (6) and Taylor (2) to run for 100+ yards in 8 games... Vikings set a team record with 378 rushing yards vs. San Diego (11/4)...Helped the Vikings offense jump 10 spots from #23 in 2006 to #13 in 2007...Joined Matt Birk, Steve Hutchinson and Bryant McKinnie as linemen who started all 16 games.

2006 Played in 6 games and started the final 3 games at RT... Played in his 1st NFL game when he rotated at RT with Mike Rosenthal vs. Arizona (11/26) as the Vikings snapped a 4-game losing streak...Shared time at RT with Rosenthal at Chicago (12/3) and at Detroit (12/10)...Started his 1st career game when he opened at RT vs. NY Jets (12/17)...Started at RT at Green Bay (12/21) and in season finale vs. St. Louis (12/31)...Inactive for 10 games.

COLLEGE Former walk-on went on to be a 1st-team All-Mountain West choice as a sophomore, junior, and senior, the only New Mexico C to earn 3 honors...Played in 49 career games and started the final 44 straight...Played in the Senior Bowl with fellow Lobo WR Hank Baskett, the only time in school history that 2 Lobos played in the all-star game.

PREP A 2nd-team All-State selection and 1st-team All-City choice as a senior and 2nd-team All-City selection as a junior at Cibola High (Albuquerque, NM)...Played in New Mexico North/ South All-Star Game as a senior.



GAMES/STARTS (regular season, playoffs) 2007 (0/0), 2008 (PS).

 Finalist for Draddy Award as a senior at CU, considered the academic Heisman and earned National Football Foundation post-graduate scholarship.

 Spent 14 weeks on Vikings practice squad and moved to 53-man roster for 2 weeks in 2007 and entire 2008 season on practice squad.

OFF THE FIELD Worked as an intern at Merrill Lynch in the Twin Cities during the 2008 offseason through an NFL Player Programs project to get players job exposure in their chosen fields....Najored in business at CU...Standout student was a 12-time Big 12 Conference Commissioner's Honor Roll member...Named 1 of 17 nationwide post-graduate scholarship winners as a senior...Finalist for Vincent dePaul Draddy Award, a prestigious academic honor for collegiate football players.

PRO Has spent past 2 seasons honing his trade on Vikings practice squad...Will compete for roster spot on one of the NFL's best offensive lines...Capable of playing multiple line positions.

2008 Spent entire regular season and playoffs on Vikings practice squad.

2007 Spent 14 weeks on Vikings practice squad...Signed to Vikings 53-man roster for 2 games but was inactive for both- at Chicago (10/14) and at Dallas (10/21)...Went to training camp and through preseason with the Vikings but was released in final roster cuts...Originally joined the Vikings as a rookie free agent.

COLLEGE Left Colorado with 45 starts and 47 games under his belt...Played in East-West Shrine Game after his senior year... Named 2nd-Team All-Big 12 as a senior by Associated Press... Served as a team captain as a senior and was voted by teammates as the winner of the Eddie Crower Award for leadership... Only time missed during Buffs career was as a junior when he was sidelined for 2 games with rib and kidney injuries...Started 13 games as a sophomore...Named Freshman All-Big 12 in 2003 after starting 9 of 11 games...Started CU's Male Freshman Athlete of the Year for all sports.

PREP Earned All-America honors from Parade, PrepStar and Super Prep at Mullen High in Evergreen, CO...Ranked as the top player in Colorado by Rivals.com...Highly-ranked wrestler and powerlifter.



JEFF DUGAN TE / #83

HEIGHT 6-4 WEIGHT 258

ACQUIRED D7 (#220) FOR 2004 NFL 6th YEAR

COLLEGE MARYLAND

DOB 4-8-81

VIKINGS 6th YEAR

GAMES/STARTS (regular season, playoffs) 2004 (14/2, 2/0), 2005 (1/0), 2006 (7/7), 2007 (16/3), 2008 (9/2, 1/1). **Total-** 47/14, 3/1.

Versatile player who can serve as a strong blocker out of the backfield as a FB or at TE.

 Joins college teammate MLB E.J. Henderson as the only Maryland Terrapins ever drafted by the Vikings.

OFF THE FIELD Double-majored, earning bachelor's degrees in business and finance at Maryland...Spent time during 2009 offseason working on his MBA from Northwestern's Kellogg School of Management...Volunteered with school and hospital visits during college...Took part in NFLPA-sponsored education classes in business and finance at the University of Pennsylvania's Wharton School during 2006 offseason... Interested in a career in corporate finance...Married during 2006 offseason.

PRO Diligent worker who excels at the thankless blocking jobs as a TE and FB...Had career-long catch on a fake FG play when he caught a shovel pass from holder Chris Kluwe and advanced the ball 27 yards in 2007...Tabbed as the Vikings' starter at FB for the final 7 games of 2006 after season-ending injury to Tony Richardson...Signed contract extension in December 2006... Only the 2nd player from the University of Maryland drafted by the Vikings, joining LB E.J. Henderson...Selected in 7th Round (220th overall) in the 2004 NFL Draft.

2008 Factored into surge in the 2nd half of the season that launched the Vikings into the NFC North title and the Wild Card Playoffs...Was inactive for 6 of opening 7 games of the season but played in 9 of the final 10 with 3 starts...Converted a 1st down in 3rd-and-1 situations on all 4 of his rushing attempts... Caught season-long 9-yard pass vs. NY Giants (12/28) in game that sealed NFC North crown... Started 1st career playoff game vs. Philadelphia (1/4/09) in Wild Card game along with regular season starts at Jacksonville (11/23) and vs. NY Giants (12/28).

2007 Played in all 16 games and started 3...Tied career high with 7 receptions...Carried the ball vs. Green Bay (9/30) and vs. Detroit (12/2), his 1st career carries...Converted a 1st down on both rushing attempts and 3 of his 7 receptions on the season ... Caught a career-long 27-yard pass from Vikings P Chris Kluwe to convert a fake FG vs. Detroit (12/2)...Helped Vikings set team record with 2,634 rushing yards and ranked #1 in the NFL in rushing ... Versatile player who can line up at FB and TE ... Paved the way for Rookie of the Year Adrian Peterson to lead the NFC in rushing, rank 2nd in the NFL and set a Vikings rookie record with 1,341 yards ... Peterson's 1,341 yards on the ground were the 2nd-most in Vikings history ... Helped Peterson and Chester Taylor set a new Vikings record with 2,185 rushing yards as a duo...Helped the Vikings offense jump 10 spots from #23 in the NFL in 2006 to #13 in 2007...Cleared the way for Peterson (6) and Taylor (2) to tie the Vikings record for most 100-yard games in a season with 8...Helped Peterson set an NFL record with 296 rushing yards vs. San Diego (11/4) and set a Vikings team rushing record with 378 yards.

2006 Stepped into starting FB spot after Tony Richardson was lost for the season with arm injury...Started all 7 games he played on the season...Recorded 1st career stats in 2006... Caught 1st career TD on a 3-yard pass from Brad Johnson vs. Arizona (11/26)...Cleared the way for Chester Taylor to post the 4th-highest single-season rushing mark in team history and his career-high with 1,214 yards...Helped a pair of runners break the 100-yard mark during the season, paving the way for Taylor to run for 136 yards vs. Arizona (11/26)...Pinner amassed his 1st career 100-yard effort against his former Lions teammates...Helped Taylor over the 1,000-yard mark for the season at Chicago (12/3)...Started and played in 1st game at Miami (11/19)...Start at Miami (11/19) was his 1st since 10/31/04 as a rookie...Dressed but did not play vs. Green Bay (11/12)...Inactive for opening 8 games.

DUGAN'S NFL TOTALS

		RUS	HING			
Year	GPGS	No.	Yds.	Avg.	Lg	
2004 (Minn.)	14/2	0	0	0.0	0	
Playoffs		0	0	0.0	0	
2005 (Minn.)	1/0	0	0	0.0	0	
2006 (Minn.)	7/7	0	0	0.0	0	
2007 (Minn.)	16/3	2	7	3.5	4	
2008 (Minn.)		4	7	1.8	2	
Playoffs	1/1	0	0	0.0	0	
Total	47/14	6	14	2.3	4	
Playoffs		0	0	0.0	0	

SINGLE-GAME CAREER HIGHS

Receptions	3	@ Miami, 11/19/06	Gam
Receiving Yards	29	vs. Detroit, 12/2/07	Gam vs. A
Long Catch	27		
Receiving TD	1	vs. Arizona, 11/26/06	
Rushing Attempts	2	@ Arizona, 12/14/08	
Rushing Yards	4	vs. Detroit, 12/2/07; @ Arizona, 12/	14/08
Long Rush	4	vs. Detroit, 12/2/07	

2005 Played in lone game of the season at Atlanta (10/2)... Inactive for 15 regular season games.

2004 Played in 14 games, the 3rd-most among Vikings rookies, along with 2 starts...Had a career-high 3 special teams tackles at Green Bay (11/14)...Notched a tackle on special teams vs. Detroit (11/21)...Made 1st career start on Monday Night Football at Philadelphia (9/20)...Also started vs. NY Giants (10/31)...Played in 1st career playoff in Wild Card game at Green Bay (1/9/05)... Played in Divisional Playoff at Philadelphia (1/16/05).

COLLEGE Started 46 of 49 games after moving into the starting lineup during his freshman season...Finished his career with 55 catches for 649 yards and 3 TDs...Stepped aside in final game of 2001 regular season to allow senior Matt Murphy to start the game.

PREP Rated as top TE prospect in state at Central Catholic High in Pittsburgh...Earned All-League honors at DE and TE...Team captain as senior...Competed in shot put on track and field team.

	RECEIVING				
TD	No	Yds	Avg	LG	TD
0	0	0	0.0	0	0
0	0	0	0.0	0	0
0	0	0	0.0	0	0
0	7	34	4.9	10	1
0	7	57	8.1	27	0
0	2	12	6.0	9	0
0	0	0	0.0	0	0
0	16	103	6.4	27	1
0	0	0	0.0	0	0

DUGAN'S TOUCHDOWN

Game	Play
vs. Arizona, 11/26/06	3 pass from B. Johnson



GAMES/STARTS (regular season, playoffs) 2006 (15/2), 2007 (12/11), 2008 (15/15). **Total-** 42/28.

 Helped Vikings defense rank #1 against the run for 3rd straight season in 2008, the 1st team to accomplish the feat since the 1970 AFL-NFL merger.

. Tied for Vikings lead in sacks during 2007.

• Scored 1st career TD on a 9-yard FR at Detroit (9/16/07).

OFF THE FIELD Married during 2008 regular season... Mentors local students at Summit Academy, working with them on classwork and social interaction...Active with kids literacy programs...Majored in physical education, spending time in 2009 offseason working on degree...Owns a t-shirt company.

PRO Regular starter in 2007 and 2008, moving to LDE in 2008 after the acquisition of Jared Allen at RDE...Led 2008 Vikings with 10 tackles for loss...Showed playmaking abilities in 2007 when he tied for team lead with 4 FFs and scored 1st career TD on a 9-yard FR at Detroit (9/16/07)...His score was 1 of 8 defensive TDs for the Vikings in 2007 to lead the NFL...Has posted 5.0 of his career sacks and a TD against the Detroit Lions in 6 career meetings... Made his presence felt as a rookie in 2006 and started 2 of the final 4 games...Played in more games (15) than any other rookie on the roster in 2006...Selected in the 4th round with the 127th pick (acquired from Indianapolis through Philadelphia).

2008 Transitioned to LDE after Vikings acquired RDE Jared Allen in offseason trade...Started career-high 15 games and led team with 10 tackles for loss...Sidelined for Wild Card playoff game vs. Philadelphia (1/4/09) with knee injury suffered in regular-season finale vs. NY Giants (12/28)...Matched career-high with 5.0 sacks...Notched 1st career multi-sack game with 2.0 against Rookie of the Year Matt Ryan vs. Atlanta (12/21)...Helped Vikings rank #6 in total defense, a 14-place improvement from 2007 and the highest ranking since 1994...Part of Vikings unit that led NFL in rushing defense for the 3rd straight season, the 1st squad to accomplish the feat since the 1970 AFL-NFL merger.

2007 Tied for team high in sacks (5.0) and forced fumbles (4) in his 1st season as a full-time starter...Scored 1st career TD on 1st career fumble recovery at Detroit (9/16), taking a fumble by Lions QB J.T. O'Sullivan caused by DT Kevin Williams back 9 yards for a score...His TD was 1 of 8 by the Vikings defense in 2007 and 1 of 2 on fumble recoveries...Had season-best 1.5 sacks at Detroit (9/16).

2006 Tied for 3rd on the team with 3.0 sacks...Started 2 of the final 4 games...Posted the 1st sack of his career when he brought down J.P. Losman at Buffalo (10/1)...Followed that up the next week with another sack when he caught Jon Kitna vs. Detroit (10/8)...Inactive for game vs. Green Bay (11/12)...Shared a sack of Matt Leinart vs. Arizona (11/26) with fellow rookie DE Jayme Mitchell and posted a career-high 4 OB hurries in the game... Started his 1st career game at Detroit (12/10)...Posted a career-high 3 tackles and shared a sack of Chad Pennington vs. NY Jets (12/17) with Mitchell...Started at Green Bay (12/21) and became the 1st Viking to block a FG since Eric Kelly (vs. NY. Giants, 11/10/02) when he blocked Dave Rayner's attempt.

COLLEGE Finished his career tied for 7th on Purdue's career sacks list with 16.0 and 15th with 24.5 tackles for loss... Played in 36 games with 18 starts during his 3 years with the Boilermakers...Named to Bronko Nagurski and Ted Hendricks Defensive End of the Year watch lists as a junior in 2005... Ranked 2nd on the team as a junior with 11.0 tackles for loss and 5.5 sacks...Honorable Mention All-Big Ten choice by coaches and the media in 2004...Tied for team lead and tied for 2nd in the Big Ten with 8.0 sacks.

PREP Was a 1st-team All-State selection and was named conference's Player of the Year at Woodward High in Cincinnati.

EDWARDS' NFL TOTALS

		Tacki	es								Special
Year	GP/GS	Solo	Asst.	Total	Sacks	INTs	PBU	TFL	QBH	FF/FR	Teams
2006 (Minn.)	15/2	11	3	14	3.0	0	2	1.0	13	0/0	3
2007 (Minn.)	12/11	29	12	41	5.0	0	2	5.0	22	4/1	1
2008 (Minn.)	15/15	51	12	63	5.0	0	5	10.0	42	1/0	0
Total	42/28	91	27	118	13.0	0	9	16.0	77	5/1	4

SINGLE-GAME CAREER HIGHS

Tackles12vs. Houston, 11/2/08	
Solo Tackles9vs. Houston, 11/2/08	
Sack2.0vs. Atlanta, 12/21/08	
Passes Defensed19 times, last vs. NY Giants, 11/28/08	3
Tackle for Loss	t, 12/7/08; vs. Atlanta, 12/21/08
QB Hurries	12/14/08
Blocked FG1	
Forced Fumble1	
Fumble Recovery1@ Detroit, 9/16/07 (9-yard TD)	

EDWARDS'	SACKS
GAME	

GAME	QB	SACKS
@ Buffalo, 10/1/06	J.P. Losman	1.0
vs. Detroit, 10/8/06	Jon Kitna	1.0
vs. Arizona, 11/26/06	Matt Leinart	0.5
vs. NY Jets, 12/17/06		
@ Detroit, 9/16/07	J.T. O'Sullivan	1.5
@ Dallas, 10/21/07	Tony Romo	0.5
vs. San Diego, 11/4/07	Phillip Rivers	1.0
vs. Oakland, 11/18/07	Daunte Culpepper	1.0
vs. Detroit, 12/2/07	Jon Kitna	1.0

	Dan Orlovsky	
vs. Houston, 11/2/08	Matt Schaub	1.0
@ Jacksonville, 11/23/08	David Garrard	0.5
@ Detroit, 12/7/08	Daunte Culpepper	1.0
vs. Atlanta, 12/21/08	Matt Ryan	2.0
Total		13.0

EDWARDS' TOUCHDOWN

GAME	PLAY
@ Detroit, 9/16/079-yard fun	nble return

FRED EVANS HEIGHT 6-4. WEIGHT 305 DOB 11-6-83	DT / #90 Acquired fa for 2007 NFL 4th YEAR
COLLEGE TEXAS STATE	VIKINGS 3rd YEAR

GAMES/STARTS (regular season, playoffs) 2006 (1/0-Mia.), 2007 (11/0), 2008 (16/2, 1/1). **Total-** 28/2, 1/1 (27/2, 1/1-Minn., 1/0-Mia.).

 Notched 1st career sack when he caught Giants QB Eli Manning at NY Giants (11/25/07).

• Stepped into starting lineup for the Vikings in the final 2 regular season games and playoff game for injured Pat Williams.

OFF THE FIELD Majored in exercise and sports science with a minor in business administration at Texas State... Active with Vikings Victory Visits to local hospitals and with EJ Henderson's Urban Youth Outreach activities...Teammate of Kansas City Chiefs LB Corey Mays at Morgan Park High in Chicago...Cousin is Major League outfielder Gary Matthews... Sister, Aja Evans, won 2008 and 2009 Big Ten titles, earned All-America and set school record in shot put for Illinois.

PRO Replaced injured DT Pat Williams for the final 2 regular season games and Wild Card playoff game...Played in all 16 games in 2008 as a regular in DT rotation...Notched 1st career sack at NY Giants (11/25/07) when he caught eventual Super Bowl XLII MVP Eli Manning...Helped 2007 and 2008 Vikings rank #1 in the NFL against the run...Made NFL debut in 2006 finale for Dolphins at Indianapolis.

2008 Started final 2 regular season games and Wild Card Playoff game vs. Philadelpha (1/4/09) in place of injured Pro Bowler Pat Williams...Recovered a fumble in Wild Card game when he pounced on a fumble by Eagles OB Donovan McNabb

EVANS' NFL TOTALS

forced by DE Jared Allen...Played in all 16 games for 1st time in career...Helped Vikings rank #1 in rushing defense for 3rd straight season, the 1st team since the 1970 AFL-NFL merger to accomplish the feat...Part of Vikings defense that did not allow a 100-yard rusher all season.

2007 Played in 11 games as part of the Vikings defensive line rotation...Sacked eventual Super Bowl XLII MVP Eli Manning in game at NY Giants (11/25) during the Vikings upset win...Had career-best 2 tackles vs. Philadelphia (10/28)...Played in opener vs. Atlanta (9/9), his 1st action as a Viking.

2006 Played in 1 game during his rookie season, suiting up for the season finale at Indianapolis (12/31)...Had 2 tackles in his lone appearance of the season...Inactive for the opening 15 games of the season...Entered the NFL as a 7th-round pick by the Dolphins, #207 overall.

COLLEGE Finished his career with 2 seasons at Texas State where he was a full-time starter...Named Southland Conference Defensive Player of the Year as a senior...Tabbed as a 1st-Team All-Southland player as a junior and senior...Competed in Hula Bowl all-star game following his senior year...Helped Bobcats advance to NCAA Division I-AA playoffs as a senior, moving to the semifinals...Named Southland Conference Newcomer of the Year in 2004 in his 1st season at Texas State...Transferred to TSU from College of DuPage, a junior college in Glen Ellyn, IL.

PREP Was a 2-way starter on the line at Morgan Park High in Chicago.

Tackles Year GP/GS Solo Total Sacks INTs PRII TFL ORH FF/FR Asst. 2006 (Mia.) 1/0 2 ٥ 2 0.0 0 n 0.0 n Ω/Ω 2007 (Minn.)..... 11/0 4 1 5 10 0 0 0.0 2 0/02008 (Minn.)..... 16/2 8 q 17 0.0 0 n 1.0 16 Ω/Ω Playoffs.....1/1 1 3 4 nn 0 0 0.0 1 $\Omega/1$ 14 10 0 0 24 1.0 1.0 18 0/0

SINGLE-GAME CAREER HIGHS

Tacklesvs. Atlanta, 12/21/08						
Solo Tackles						
Sack	EVANS' SACK					
Tackle For Loss1.0@ Green Bay, 9/8/08	GAME	QB	SACKS			
QB Hurries5vs. Houston, 11/2/08	@ NY Giants, 11/25/07	Eli Manning	1.0			



GAMES/STARTS (regular season, playoffs) 2005 (7/0), 2006 (16/0), 2007 (16/0), 2008 (IR). Total- 39/0.

 Selected by teammates as the Special Teams Player of the Year for the Vikings in 2006 and 2007.

 Set Vikings record with 7 special teams tackles at NY Giants (11/25/07) and has 57 special teams tackles between 2006 and 2007.

• Suffered season-ending knee injury in 2008 preseason opener vs. Seattle and spent year on injured reserve.

OFF THE FIELD One of the most conscientious players during his 4 Vikings seasons about community involvement, including visits to the University of Minnesota Children's Hospital and the annual Vikings Arctic Blast snowmobile ride to benefit the Vikings Children's Fund...Active with RT Autism Foundation... Commits time to Vikings Victory Visits to local hospitals and the Salvation Army...Has embraced the Minnesota outdoors since joining the Vikings, becoming an active hunter and fisherman ... Participated in 2009 Minnesota Governor's Fishing Opener events to promote outdoor activities to young people...Criminal justice major who earned his bachelor's degree in spring 2005...Aspires to career as a SWAT officer after football...Former Vikings' Pro Bowl offensive lineman Ed White served on the coaching staff at SDSU when Farwell played there...Has struck up a friendship with Vikings Hall of Famer Ron Yary, a fellow southern California native...Married in 2008 offseason.

PRO Twice honored by teammates as Special Teams MVP in 2006 and 2007...Is the only Viking to recover 2 onside kicks in a season (2007) and tied a Vikings career record with 2 held by Terry LeCount...Has been on special teams units that have returned 2 kickoffs for TDs and 1 punt return TD in his 3 Vikings seasons...Originally signed as a rookie free agent and has grown into one of the NFL's top special teamser...Has played in 39 games during his 4-year career, notching 70 special teams tackles, 2 onside kick recoveries and a fumble recovery...Led the Vikings in defensive tackles in the 2006 preseason...Finished behind only Dovonte Edwards in 2005 to rank 2nd on the team with 13 special teams tackles in only 7 games...Signed immediately following the 2005 NFL Draft and moved from the Vikings practice squad to the active roster on 10/22/05.

HONORS Voted Vikings **Special Teams MVP** by teammates in 2006 and 2007.

2007 Named the Vikings Special Teams MVP for the 2nd straight season by teammates...Set Vikings records with 7 special teams tackles in a game at NY Giants (11/25) and by recovering 2 onside kicks in a season...Broke Vikings record for special teams tackles in a game with 7, snapping the mark of 6 by Wymon Henderson in 1988...Recovered onside kicks vs. Philadelphia (10/28) and vs. Washington (12/23)...Onside recovery vs. Philadelphia (10/28) was the 1st in team history in the 1st quarter of a game...His onside recoveries were the 13th and 14th in Vikings history.



Heath Farwell took part in a Minnesota tradition in 2009, giving a fish filleting display with First Lady Mary Pawelenty and Twins legend Jack Morris at the annual Governor's Fishing Opener held in White Bear Lake. The yearly event signals the start of fishing season.

SPECIAL DELIVERY

Heath Farwell has grown into one of the NFL's best special teams players and set a pair of records in 2007. He has 70 career special teams tackles in 39 career games, an average of 1.8 stops per game.

VIKINGS SPECIAL TEAMS TACKLES IN A GAME	
PLAYER	TACKLES
Heath Farwell @ NY Giants (11/25/07)	7
Wymon Henderson vs. Detroit (11/6/88)	6
VIKINGS SPECIAL TEAMS TACKLES IN A SEASON	
	TACKIES

	TAUKLES
Joey Browner, 1989	
Nate Allen, 1977	
Heath Farwell, 2007	
Harold Morrow, 1997	
VIKINGS CAREER ONSIDE KICK RECOVER	IES
PLAYER	BECOVERIES

PLAYER	RECOVERIES
Heath Farwell	2
Terry LeCount	2

2006 Named the Vikings' Special Teams MVP as voted on by teammates...Led team with 25 special teams tackles...Played in all 16 games after playing in 7 the previous season...Recorded his 1st career fumble recovery off a special teams fumble vs. Arizona (11/26)...Helped spring Mewelde Moore for a 71-yard punt return TD vs. New England (10/30/06) on Monday Night Football...Notched a season-high 3 special teams stops vs. Green Bay (11/2)...Led team in preseason tackles.

FARWELL'S NFL TOTALS

		Tackl	es								Special
Year	GP/GS	Solo	Asst.	Total	Sacks	INTs	PBU	TFL	QBH	FF/FR	Teams
2005 (Minn)		0	0	0	0.0	0	0	0.0	0	0/0	13
2006 (Minn)	16/0	0	0	0	0.0	0	0	0.0	0	0/1	25
2007 (Minn)	16/0	2	0	2	0.0	0	0	0.0	0	0/0	32
2008 (Minn)	inju	red reserv	e								
Total		2	0	2	0.0	0	0	0.0	0	0/1	70

SINGLE-GAME CAREER HIGHS

Tackles	.2vs. Atlanta, 9/9/07
Solo Tackles	.2vs. Atlanta, 9/9/07
Special Teams Tackles	.7@ NY Giants, 11/25/07
Fumble Recovery	.1vs. Arizona, 11/26/06
Onside Kick Recovery	.1vs. Philadelphia, 10/28/07; vs. Washington, 12/23/07



2005 Made most of playing time when he got on the field as a special teams standout...Began season on practice squad for the opening 5 weeks...Promoted to active roster and made NFL debut vs. Green Bay (10/23)...Played in 7 straight games before being sidelined with knee injury suffered at Detroit (12/4)...Averaged nearly 2 special teams tackles in each game he played...Posted Viking's season-high with 4 stops at NY Giants (11/13) on special teams...Provided blocking for both Mewelde Moore's punt return TD and Koren Robinson's kickoff return TD at NY Giants (11/13), only the 2nd time in team history returning a punt and kickoff for TD in the same game...His blocking helped earn Robinson a Pro Bowl berth as a kick returner and lead the NFC in average while Moore ranked 2nd in the NFC in punt returns.

COLLEGE Was Freshman of the Year at San Jose State in 2000...Transferred to San Diego State following the 2000 season...Led the Mountain West in forced fumbles in 2002...Earned SDSU Defensive MVP in 2004, Special Teams Player of the Year in 2004 and Honorable Mention All-Mountain West Conference in 2004...Sat out 2001 under NCAA transfer rules...Played in all 12 games for San Jose State as a true freshman en route to earning SJSU Freshman of the Year honors.

PREP A 3-year letterwinner and defensive MVP at Corona (CA) High...Recorded 129 tackles and 10 sacks as a senior, earning 1st-Team All-Mountain View League...Had 96 tackles and 12 sacks as a junior en route to all-league honors...Lettered in baseball and track & field.



GAMES/STARTS (regular season, playoffs) 2007 (14/0- 9/0-Minn., 5/0-Det.), 2008 (16/0, 1/0). Total- 30/0, 1/0 (25/0-Minn., 5/0-Det.).

 Has recorded the most special teams tackles for the Vikings over the past 2 seasons with 35 in only 25 games with the club.

• Originally a 5th-round draft pick by Oakland in 2007.

OFF THE FIELD Majored in business administration/entrepreneurship at Washington State...Married to Eimy Escano during 2009 offseason...Participated in 2009 Minnesota Governor's Fishing Opener events, helping teach kids about fishing and outdoor activities...His father was a track and field athlete at Tuskegee University and brother ran track at Florida A&M...Family owns electronic component company, Tri Bay Systems, in San Jose that Frampton and his 2 siblings plan to take over from their father...Aspires to earn a masters degree following football and to work with the United Nations.

PRO A key special teams contributor, leads the Vikings in special teams stops since 2007 with 35 in just 25 games...Ranked 2nd on team in special teams tackles in 2008 behind only former college teammate and close friend Husain Abdullah...Teammates at Washington State with Abdullah and 2009 Vikings free agent signee Karl Paymah...Claimed by Vikings off waivers from Detroit on 10/22/07...Played in the opening 5 games of the 2007 season with Detroit...Claimed by Lions on 9/2/07 after being released by Oakland following training camp...Selected in the 5th round in the 2007 Draft by Oakland, the 165th player selected...Played at Oakland under 1st-year head coach Lane Kiffin, a former Vikings training camp ball boy and son of former Vikings assistant coach Monte Kiffin...Faced both of his former teams in a whirlwind rookie campaign in 2007, playing against Oakland with Detroit and facing the Lions as a Viking.

2008 Relied upon heavily as a special teams leader after the preseason loss of special teams captain Heath Farwell...Played in all 16 games for the Vikings and ranked 2nd on the team in special teams tackles with 21...Only former college teammate Husain Abdullah had more special teams tackles (24)...Recorded 1 stop on special teams in the Vikings' Wild Card playoff vs. Philadelphia (1/4/09)...Had season highs in tackles with 3 @ Chicago (10/19) and vs. Atlanta (12/21).

2007 Ranked 4th on the Vikings with 14 special teams tackles despite only playing in 9 games with the team...Served as a

Vikings game captain for game vs. San Diego (11/4), only his 2nd week with the team...Had season-high 3 special teams tackles in a pair of games- vs. Philadelphia (10/28) and vs. Chicago (12/17)... Notched 6 special teams tackles in 5 games he played with the Lions...Had season-best 3 special teams tackles at Philadelphia (9/23) with Detroit...Played in 1St NFL game in 2007 opener at Oakland (9/9), facing the team he had been released by the week before...Played on defense and special teams in opener at Oakland (9/9) for the Lions.

COLLEGE Started 23 of 46 games at Washington State... Named 1st-Team All-Pac 10 as a senior...In his lone bowl game of his college career, helped Cougars top Texas in the Holiday Bowl as a freshman...Scored a pair of TDs on his 6 career INTs... Started all 11 games as a senior and 11 games as a junior...Led Cougars in tackles as a junior and senior.

PREP Standout at Oak Grove High in San Jose, CA...Missed time as a senior with a broken collarbone...Scored 17 rushing TDs as a junior.



Eric Frampton showed off his softball skills during the E.J. Henderson Urban Youth Outreach fundraising softball game that featured Vikings offensive vs. defensive players.

EDVWD	2'MOT	ME	TOTALS	

		Tackl	es								Special
Year	GP/GS	Solo	Asst.	Total	Sacks	INTs	PBU	TFL	QBH	FF/FR	Teams
2007 (Minn.)	9/0	0	0	0	0.0	0	0	0	0	0/0	14
(Det.)	5/0	0	0	0	0.0	0	0	0	0	0/0	6
2008 (Minn.)	16/0	0	0	0	0.0	0	0	0	0	0/0	21
Playoffs	1/0	0	0	0	0.0	0	0	0	0	0/0	1
Total	30/0	0	0	0	0.0	0	0	0	0	0/0	41
Playoffs	1/0	0	0	0	0.0	0	0	0	0	0/0	1

SINGLE-GAME CAREER HIGHS

Special Teams Tackles3....vs. Philadelphia, 10/22/07; vs. Chicago, 12/17/07; @ Chicago, 10/19/08; vs. Atlanta, 12/21/08





CHARLES GORDON CB / #41 **ACQUIRED ROOKIE FA FOR 2006** HEIGHT 5-11 WEIGHT 180

NFL 4th YEAR

VIKINGS 4th YEAR

DOB 7-18-84

COLLEGE KANSAS

2007 Opened 3 games as the Vikings nickel back during the season- starting vs. Philadelphia (10/28), at Green Bay (11/11) and vs. Detroit (12/2)...Grabbed 1st career INT vs. San Diego (11/4) when he picked off Chargers QB Philip Rivers...Had career-best 7 tackles at San Francisco (12/9)...Returned 1st career kickoff vs. Oakland (11/18), taking it back 27 yards.

2006 Part of the Vikings successful rookie class that saw 4 players on defense start a game ... Started 1st career game vs. St. Louis (12/31) and notched 8 tackles with 7 solos, tied for 2nd on the team...Forced a fumble on punt coverage vs. Arizona (11/26) that was recovered by Vikings LB Heath Farwell...Signed off practice squad where he spent the opening 8 games of the season and saw 1st career game action vs. Green Bay (11/12).

COLLEGE Left school after his junior season...Multi-position standout at Kansas, finished as the school's all-time career punt return leader...Tied for 7th in school history with 9 INT and is 7th with 106 receptions...All-Big 12 selection in junior year as a KR/ PR (1st-team), DB (2nd-team) and WR (Honorable Mention)...A 3rd-team All-America CB by the AP as a sophomore...Led the Big 12 and tied for best in the nation with 7 INTs...Named 1st-team All-Big 12 by coaches and media as a CB and honorable mention at WR from the coaches as a senior.

PREP Named Ocean League Player of the Year at Santa Monica (CA) High as well as team MVP...Lettered in basketball and baseball and was MVP of baseball team as a junior.

GAMES/STARTS (regular season, playoffs) 2006 (8/1), 2007 (16/3), 2008 (9/2). Total- 33/6.

· Battling back in 2009 from ankle injury suffered vs. Green Bay (11/9/08) that landed him on injured reserve.

· Picked off Pevton Manning vs. Indianapolis (9/14/08) for his 2nd career INT.

. The lone Vikings undrafted rookie on defense to start a game in 2006 and 1 of 4 rookie defensive players to start.

OFF THE FIELD Spent spring of 2008 at KU working on finishing his business degree and went through graduation ceremony...Selected to All-Big 12 Academic Team in 2003...Has been active with Salvation Army events during his Vikings career.

PRO Has snared an INT in each of the past 2 seasons...Opened 2 games in 2008 at nickel back before suffering season-ending injury vs. Green Bay (11/9)...Started 3 games as an extra DB for the Vikings in 2007...Versatile player who contributes on special teams and defense...The only defensive Vikings rookie free agent to start a game in 2006, joined 3 other fellow Vikings rookie defenders to start a game on the season...Signed from practice squad and worked his way into a start in the regular-season finale vs. St. Louis (12/31/06)...Left Kansas following his junior season to pursue his career in the NFL.

2008 Emerging nickel back and special teams contributor was enjoying a solid season before injury ... Started 2 games and played in all 9 before season-ending ankle injury sidelined him vs. Green Bay (11/9)...Started season opener at Green Bay (9/8) on Monday Night Football and vs. Green Bay (11/9)...Grabbed 2nd career INT when he snared a Peyton Manning pass vs. Indianapolis (9/14), 1 of only 12 picks Manning threw in 2008...Had a 20-yard punt return vs. Green Bay (11/9) and a 42-yard kickoff return vs. Detroit (10/12).

GORDON'S NFL TOTALS

Tackles											
Year	GP/GS	Solo	Asst.	Total	Sacks	INTs	PBU	TFL	QBH	FF/FR	Teams
2006 (Minn.)	8/1	8	2	10	0.0	0 (0)	0	1.0	0	1/0	6
2007 (Minn.)	16/3	21	15	36	0.0	1 (0)	5	1.0	1	0/0	15
2008 (Minn.)	9/2	14	2	16	0.0	1 (0)	3	2.0	1	1/0	6
Total	33/6	43	19	62	0.0	2 (0)	8	4.0	2	2/0	27

		KICKOFF RETURNS					
Year	No.	Yds.	Avg.	Lg	TD		
2007 (Minn.)	2	48	24.0	27	0		
2008 (Minn.)	2	61	30.5	42	0		
Totals	4	109	27.2	42	0		

	PUNT RETURNS								
Year	No.	FC	Yds.	Avg.	Lg	TD			
2006 (Minn.)	1	0	1	1.0	1	0			
2008 (Minn.)	15	11	66	4.4	20	0			
Totals	16	11	67	4.2	20	0			

GORDON'S INTERCEPTION	IS	
GAME	QB	INTs
vs. San Diego, 11/4/07		
vs. Indianapolis, 9/14/08	Peyton Manning	
Total		2 (0)

SINGLE-GAME CAREER HIGHS

Tackles	8vs. St. Louis, 12/31/06
Interception	1vs. San Diego, 11/4/07; vs. Indianapolis, 9/14/08
Tackle For Loss	2.0@ New Orleans, 10/6/08
Forced Fumble	1vs. Arizona, 11/26/06; vs. Green Bay, 11/9/08
QB Hurry	1vs. Chicago, 12/17/07; vs. Detroit, 10/12/08
Kickoff Return	1vs. Oakland, 11/18/07; vs. Detroit, 10/12/08; vs. Green Bay, 11/9/08
Long Kickoff Return	42vs. Detroit, 10/12/08
Punt Returns	3vs. Indianapolis, 9/14/08; @ Tennessee, 9/28/08; vs.Detroit, 10/12/08
Long Punt Return	20vs. Green Bay, 11/9/08



GAMES/STARTS (regular season, playoffs) 2006 (IR), 2007 (16/16), 2008 (16/15, 1/1). **Total-** 32/31, 1/1.

Led Vikings in 2008 with career-high 150 tackles and ranked 3rd on team with career-high 5.5 sacks.

 Scored 1st career TD on a 37-yard INT return at NY Giants (11/25/07) on a day the Vikings scored a team record 3 TDs off picks against the eventual Super Bowl champions.

OFF THE FIELD Active member of the Twin Cities community and a year-round resident...Works through his Lead The Way Foundation to enhance education and health opportunities for children...Made generous donation of \$100,000 to Sanford Hospital in Sioux Falls, SD in spring 2008 to help children's cancer patients and families...Hosts annual NFL Draft party in South Dakota as a fundraiser for his foundation...Recognized by teammates as the 2007 winner of the Ed Block Courage Award for his dedication and effort coming back from season-ending knee injury as a rookie ... Graduated with a degree in communication studies from Iowa...Married in July 2006 to Jennifer Capista, a former track and field athlete at Iowa...Couple had a daughter, Maddyn, in summer 2007...Joined his wife and members of the Vikings Women's Organization in hosting the annual Greenway Gridiron Gallop 5K fun run on Father's Day ... Grew up on a hog and crop farm in Mount Vernon, SD, which has a population under 400...

STACKS OF SACKS


Chad Greenway's 5.5 sacks in 2008 ranked as the 4th-most in a season by a Vikings LB and ranked 3rd among the Vikings in 2008.

SACKS IN A SEASON BY VIKINGS LBs	
PLAYER, SEASON	SACKS
Ed McDaniel, 1998	7.0
Broderick Thomas, 1995	6.0
Matt Blair, 1981	6.0
Chad Greenway, 2008	5.5
2008 NFC SACKS BY LBs	
PLAYER, TEAM	SACKS
DeMarcus Ware, Dallas	20.0
Greg Ellis, Dallas	8.0
Parys Haralson, San Francisco	8.0
Bradie James, Dallas	8.0
Chad Greenway, Minnesota	5.5

Played 9-man football in high school...Joins fellow LB Ben Leber and K Taylor Mehlhaff as products of South Dakota...Greenway and Leber are the only South Dakotans starting in the NFL, joining kickers Mehlhaff and Adam Vinatieri...Had his high school jersey, #8, retired in a winter 2009 event at the school.

PRO Built on solid reputation as a player with a nose for the ball by leading team in tackles in 2008 with 150 and ranking 3rd in sacks with 5.5...Emerged as a defensive play-maker in 2007, leading the Vikings with 6 takeaways (4 FRS, 2 INTS), a TD and ranking 2nd on the team with 130 tackles...Tied for NEL lead with 4 FRs in 2007...Scored 1st career TD on a 37-yard INT return at NY Giants (11/25/07), part of a record-setting day against Giants as the Vikings returned 3 INTs for TDs...Helped Vikings tie team record with 6 INT-return TDs in 2007, matching the mark of the 1992 team...Helped Vikings rank *#*1 in the NFL against the run in 2007 and 2008...Is the only lowa LB ever selected in the 1st round of the NFL Draft and only the 6th LB taken by the Vikings in the 1st round in team history...Selected with the 17th overall pick in the 2006 NFL Draft and was the 3rd LB taken, behind only A.J. Hawk and Ernie Sims.

2008 Had breakout season in his 2nd year on the field, leading the team in tackles with 150, and posting the 4th-best total by a Vikings LB in team history with 5.5 sacks...Key part of the Vikings



ranking #1 in the NFL against the run for the 3rd straight season, a feat not accomplished by an NFL team since the 1970 AFL-NFL merger...Helped Vikings rank #6 in the NFL in total defense, the highest rank since 1994...Notched career-high 17 tackles at Tampa Bay (11/16)...Had sacks in 3 straight games...Had 10+ tackles in 6 games...Led team with 10 tackles in Wild Card playoff game vs. Philadelphia (1/4/09).

2007 Bounced back from knee injury that cost him his rookie year to lead the team in takeaways with 6...Led the team with 4 FFs and finished 2nd in tackles with 130...Part of record-setting defensive effort that matched the Vikings record with 6 INT-return TDs and posted team-best 3 INT-return TDs in a game at NY Giants (11/25), joining Darren Sharper and Dwight Smith in scoring on returns during the game...The 3 INT-return TDs tied for the 2nd-most in an NFL game...Scored 1st career TD on a 37-yard INT return at NY Giants (11/25) off Eli Manning, his 2nd straight week with an INT after picking former Vikings QB Daunte Culpepper the week before vs. Oakland (11/18)...Had an INT and FR vs. Oakland (11/18), picking up a Culpepper fumble...Vikings Ied NFL in rushing defense.

2006 Suffered torn ACL in left knee on kickoff coverage in the preseason opener vs. Oakland (8/14)...Placed on injured reserve on 8/17, ending his rookie season.

COLLEGE A 2-time All-Big Ten selection who finished his career ranked 5th in Iowa history with 416 tackles...Started 38 of the 45 games he played in and recorded 10+ tackles in a game 25 times...Iowa's Co-MVP as a senior...His 156 tackles as a senior in '05 rank 3rd in school history...Earned 2nd-team All-Big Ten honors as a sophormore...Redshirted as a true freshman in 2001.

PREP A 1st-team All-State selection as a junior and senior and 3rd-team as a sophomore at Mount Vernon (SD) High...Played 9-man football in high school...Led team to back-to-back state titles as a QB and FS...Named Gatorade Player of the Year for the state...Team captain in football for 3 straight years...Also lettered in basketball, baseball, and track...Won 4 events at the 2000 state track meet, including the triple jump.



Chad and Jenni Greenway participate yearly in Race For The Cure and host the Gridiron Gallop 5K. The couple have been leaders in community outreach events during his career.

GREENWAY'S NFL TOTALS

		Tackl	es								Special
Year	GP/GS	Solo	Asst.	Total	Sacks	INTs	PBU	TFL	QBH	FF/FR	Teams
2006 (Minn.)	inju	red reserv	е								
2007 (Minn.)	16/16	83	47	130	0.0	2 (37)	5	3.0	7	4/4	8
2008 (Minn.)	16/15	103	47	150	5.5	0	8	8.0	11	3/0	2
Playoffs	1/1	9	1	10	0.0	0	1	1.0	1	0/0	1
Total	32/31	186	94	280	5.5	2 (37)	13	11.0	18	7/4	10
Playoffs	1/1	9	1	10	0.0	0	1	1.0	1	0/0	1

SINGLE-GAME CAREER HIGHS

Tackles17@ Tampa Bay, 11/16/08
Solo Tackles15@ Tampa Bay, 11/16/08
Sack1.05 times, last @ Arizona, 12/14/08
QB Hurries
Passes Defensed
Interception1vs. Oakland, 11/18/07; @ NY Giants, 11/25/07
Long INT Return
Forced Fumbles2vs. Green Bay, 9/30/07
Fumble Recovery
Tackles For Loss2.0@ Tampa Bay, 11/16/08

GREENWAY'S INTERCEPTI	ONS		vs. Green Bay, 11/9/08Aaron Rodgers	s1.0
GAME	QB	INTs	@ Tampa Bay, 11/16/08Jeff Garcia	1.0
vs. Oakland, 11/18/07	Daunte Culpepper		@ Arizona, 12/14/08Kurt Warner	1.0
@ NY Giants, 11/25/07	Eli Manning	1 (37t)	vs. NY Giants, 12/28/08David Carr	0.5
Total		2 (37)	Total	5.5
GREENWAY'S SACKS			GREENWAY'S TOUCHDOWN	
GAME	QB	SACKS	GAME	Play
vs. Carolina, 9/21/08	Jake Delhomme	1.0	@ NY Giants, 11/25/07	37 INT return
vs. Houston, 11/2/08	Matt Schaub	10		



CEDRIC GRIFFIN CB / #23

HEIGHT 6-0 WEIGHT 203 DOB 11-11-82 College Texas ACQUIRED D2 (#48) FOR 2006 NFL 4th YEAR VIKINGS 4th YEAR

GAMES/STARTS (regular season, playoffs) 2006 (14/7), 2007 (16/16), 2008 (16/15, 1/1). **Total-** 46/38, 1/1.

• Snared an INT in 1st career playoff game vs. Philadelphia (1/4/09) in Wild Card game.

 Scored 1st career NFL TD in his return to Texas when he took a lateral on a fumble from LB Ben Leber and returned it 28 yards for a score at Dallas (10/21/07).

The only rookie to earn NFC Defensive Player of the Week
honors in 2006.

OFF THE FIELD Married with 2 children...Majored in youth and community studies at UT...Returned to Austin, TX to work on his degree during 2009 offseason...College tearmates with Vikings LS Cullen Loeffler and DE Brian Robison...Visited Minneapolis Salvation Army as a rookie with fellow DBs to donate game tickets...Lived in Louisiana, California and Texas as a child...Makes off-season home in Minnesota.

HONORS NFC Defensive Player of the Week at Detroit (12/10/06).

PRO Signed long-term contract extension during 2009 offseason...Ranked 2nd on Vikings and led DBs with career-high 100 tackles in 2008...Joined S Darren Sharper as the only DBs to start all 16 games in 2007 for the Vikings...Scored 1 of 8 defensive TDs for the Vikings in 2007 ... Started 7 games as a rookie at CB, the most out of the Vikings 2006 draft class...Is 1 of the 6 draftees in 2006 for the Vikings, who have all gone on to start a game for the team...Became only the 4th Vikings CB to be tabbed as NFC Defensive Player of the Week for his performance at Detroit (12/10/06), joining Rufus Bess (1985), Carl Lee (1988) and Brian Williams (2003)...Was the 6th CB drafted in 2006 and had the 2nd-most INTs in the group with 2 behind only St. Louis Ram Tye Hill, the 1st CB selected (#15 overall) with 3...Drafted in the 2nd round of the 2006 NFL Draft (48th overall pick)...Highest CB drafted by the Vikings since Dewayne Washington was selected in the 1st round in 1994 (19th overall).

2008 Led Vikings DBs in tackles for the 2nd consecutive year with 100 stops, 19 over his previous career-high...Ranked 2nd on team with 13 passes defensed...Started 15 games and Wild Card playoff game at RCB...Added 1 INT, 4 FF (1 on special teams), and 3 TFL to his 100 tackles...Snared the Vikings only INT in the Wild Card Playoff vs. Philadelphia (1/4/09) off Donovan McNabb and added 4 tackles...Recorded 8+ tackles in 6 games and career-high 10 at Tampa Bay (11/16)...Tied for 4th among NFL DBs with 4 FFs...Grabbed his lone regular season INT off Kurt Warner at Arizona (12/14) and had a career-best 4 passes defensed...Part of a defensive backfield that held the NFL's top 4 receivers in yardage to a combined average of 4 catches for 52 yards per game...Helped Vikings defense rank #6 in the NFL, the highest finish since 1994.

2007 Led the Vikings DBs with 81 tackles...Joined Darren Sharper as the only Vikings DBs to start all 16 games...Scored 1st career TD when he took a lateral of a fumble recovery by LB Ben Leber and returned it a total of 50 yards for the score, returning the ball 22 yards, fumbling and then recovering his own fumble and continuing the final 28 yards for the TD at Dallas (10/21)... Recovered a Donald Lee fumble vs. Green Bay (9/30)...Notched career-high 9 tackles vs. Atlanta (9/9)...Had career-best 3 passes

defensed vs. San Diego (11/4) and at San Francisco (12/9)... Forced fumbles at Detroit (9/16) and at San Francisco (12/9).

2006 Led the Vikings rookie class with 7 starts...Earned NFC Defensive Player of the Week honors for performance at Detroit (12/10) when he had an INT, forced a fumble on the opening kickoff and had a FR...Was the only Viking to earn Defensive Player of the Week honors for the season and was the 1st DB to earn the award since Brian Williams in 2003...Finished season on injured reserve with neck injury, missing the final regular-season game vs. St. Louis (12/31)...Started 1st career game at RCB vs. Chicago (9/24)...Recorded 1st career INT when he picked off Seneca Wallace at Seattle (10/22) and notched his 2nd when he grabbed a Jon Kitna pass at Detroit (12/10).

COLLEGE Started 38 consecutive games at CB over his final 3 seasons...Played in 51 career games, including 44 starts, during his college career...Key member of a Longhorns' pass defense that ranked in the top 10 in the nation 3 times during his 4 seasons...Named 1st-team All-Big 12 by the league's coaches and the Associated Press as a senior...Helped the Longhorns to a 41-38 victory over USC for the National Championship in final college game...Played in the Rose Bowl twice vs. USC and Michigan and the Holiday Bowl vs. Washington State...Tabbed Honorable Mention All-Big 12 by the coaches in 2004...Shared the UT Most Improved Defensive Player award as a redshirt freshman in 2002...Returned a blocked FG 56 yards for TD at Tulane, the 1st blocked FG returned for a TD in UT history...Had career-high 15 tackles against Oklahoma in 2002...Retwinted in 2001.

PREP All-state DB at Holmes High in San Antonio...Lettered 3 times as a sprinter/hurdler in track, winning the District 26-5A title in the 300-meter hurdles as a junior.

CEDRIC'S STICKS

Cedric Griffin has earned a reputation as a hitter in his 3 seasons with the Vikings. He already ranks among the Vikings all-time leaders in forced fumbles from the defensive backfield and teams with fellow corner Antoine Winfield to give the defense a strong force in run support from the secondary, a big reason the Vikings defense has led the NFL in runshing defense in 3 straight seasons from 2006-08.

CAREER FORCED FUMBLES BY VIKINGS DBs

PLAYER, SEASUNS	FFS
Joey Browner, 1983-91	18
Orlando Thomas, 1995-2001	8
Cedric Griffin, 2006-08	8
Antoine Winfield, 2004-08	8

TACKLES BY VIKINGS CBs PLAYER, SEASON TACKLES Willie Teal, 1983 107 Rufus Bess, 1984 104 Carl Lee, 1984 104 Antoine Winfield, 2005 100 Cedric Griffin, 2008 100

GRIFFIN'S NFL TOTALS

		Tackl	es								Special
Year	GP/GS	Solo	Asst.	Total	Sacks	INTs	PBU	TFL	QBH	FF/FR	Teams
2006 (Minn.).	14/7	30	12	42	0.0	2 (4)	10	0.0	0	2/1	4
2007 (Minn.).	16/16	63	18	81	0.0	0	14	3.0	1	2/1	5
2008 (Minn.).	16/15	77	23	100	0.0	1 (-2)	13	3.0	0	4/0	7
Playoffs	1/1	4	0	4	0.0	1 (0)	2	0.0	0	0/0	0
Total	46/38	170	53	223	0.0	3 (2)	37	6.0	1	8/2	16
Playoffs	1/1	4	0	4	0.0	1 (0)	2	0.0	0	0/0	0

SINGLE-GAME CAREER HIGHS

Tackles	10@ Tampa Bay, 11/16/08
Solo Tackles	84 times, @ Tampa Bay, 11/16/08
Passes Defensed	4@ Arizona, 12/14/08
Fumble Recovery	1@ Detroit, 12/10/06; vs. Green Bay, 9/30/07
Long Fumble Rec	28t@ Dallas, 10/21/07
Touchdown	1@ Dallas, 10/21/07
Interception	1@ Seattle, 10/22/06; @ Detroit, 12/10/06; @ Arizona, 12/14/08
Forced Fumbles	18 times, last @ Jacksonville, 11/23/08

GRIFFIN'S INTERCEPTIONS		
GAME	QB	INTs
@ Seattle, 10/22/06	Seneca Wallace	1 (0)
@ Detroit, 12/10/06	Jon Kitna	1 (4)
@ Arizona, 12/14/08	Kurt Warner	.1 (-2)
vs. Philadelphia, 1/4/09*	Donovan McNabb	1 (0)
Total		4 (2)
* playoffs		
GRIFFIN'S TOUCHDOWN		
GAME		Play
@ Dallas, 10/21/07		covery

SUNDAY AND MONDAY NIGHT LIGHTS

The Vikings are slated to play 3 prime time games in 2009, a pair of Monday Night affairs- vs. Green Bay (10/5) and at Chicago (12/28) and travel to Carolina for a Sunday Night game (12/20) the week before the trip to Chicago. The matchup with Green Bay will mark the 50th all-time Monday Night Football game for the Vikings and will be the 7th meeting between the Packers and Vikings on Monday Night with the teams splitting 3-3 in the previous games. The last Vikings-Packers game on Monday Night at the Metrodome was on 12/20/99, a 24-20 Vikings win. The Vikings enter 2009 with a 25-24 all-time record on Monday Night Football and have had several notable games on the prime time showcase. The Vikings will face Chicago for the 11th time on Monday Night A chicago will play a prime-time game for the 3rd straight season, meeting on Monday Night Football on 12/17/07 and playing on Sunday Night on 11/30/08, both Vikings wins at the Metrodome. The game at Carolina will be the 1st prime-time meeting between the teams and the 28th all-time Sunday Night game for the Vikings.

VIKINGS VS. PACKERS ON MONDAY NIGHT FOOTBALL

12/1/97 vs. Green Bay	L 11-27
10/5/98 at Green Bay	W 37-24
12/20/99 vs. Green Bay	W 24-20
11/6/00 at Green Bay	
11/21/05 at Green Bay	
9/8/08 at Green Bay	L 19-24

VIKINGS VS. BEARS ON MONDAY NIGHT FOOTBALL

10/23/72 at Chicago	L 10-13
10/27/75 at Chicago	W 13-9
9/25/78 at Chicago	W 24-20
12/19/88 vs. Chicago	W 28-27
11/11/91 vs. Chicago	L 17-34
11/2/92 at Chicago	W 38-10
10/25/93 at Chicago	W 19-12
10/30/95 vs. Chicago	L 6-14
10/28/96 vs. Chicago	L 13-15
12/17/07 vs. Chicago	W 20-13

VIKINGS PRIME TIME MILESTONES

- The Vikings opened the season on Monday Night Football in 2006 winning at Washington in Brad Childress' 1st game.
- Bernard Berrian set the team record and tied an NFL record for the longest play from scrimmage with a 99-yard TD catch against his old Bears teammates on Sunday Night Football on 11/30/08. The Metrodome has been the sight of a pair of 99-yard plays on prime time. Berrian's catch matched Cowboys RB Tony Dorsett's 99-yard TD run on 1/3/83.

• The Vikings played the 1st ever MNF game after the franchise moved from ABC to ESPN, the 2006 preseason opener vs. Oakland.

 The Vikings and Bears have played a combined 17 games on prime time- 10 on Monday Night Football and 7 on Sunday Night Football.



OTIS GRIGSBY DE / #99

HEIGHT 6-3 WEIGHT 260

DOB 11-19-80

COLLEGE KENTUCKY

ACQUIRED PS (CAR.) FOR 2007

NFL 3rd YEAR

VIKINGS 3rd YEAR

GAMES/STARTS (regular season, playoffs) 2007 (8/0- 4/0-Minn., 4/0-Car.), 2008 (8/1, 1/0). **Total-** 16/1, 1/0.

• Started 1st career game at Tennessee (9/28/08).

• Notched 1st career sack when he caught former Vikings QB Shaun Hill at San Francisco (12/9/07).

OFF THE FIELD Majored in interior design at Kentucky, going back to campus to earn his degree during 2008 offseason... Aspires to attend law school...Mother, Loretta, works with blind students in the Judson School District where he attended school in Converse, TX.

PRO Changed jersey to #99 for 2009 season after wearing #73 during 2007 and 2008 with the Vikings...Posted a sack and a forced fumble in his 1st game as a Viking at San Francisco (12/9/07)...Signed by the Vikings off the Carolina practice squad on 12/5/07...Spent time on Panthers practice squad in 2006 and 2007.

2008 Started 1st career game at Tennessee (9/28) and played in 8 games...Saw 1st career playoff action in Wild Card playoff vs. Philadelphia (1/4/09)...Had 2 QB hurries and a tackle at Tennessee, a game he started in place of injured Ray Edwards at LDE.

2007 Played in 8 regular season games- 4 with Carolina and the final 4 games of the season with Minnesota...Made his presence felt immediately with the Vikings, notching a 4th-quarter sack of former Vikings OB Shaun Hill at San Francisco (12/9), his 1st career sack, and forced a fumble on the play that was recovered by fellow lineman Spencer Johnson...Fielded a short kickoff vs. Washington (12/23) on Sunday Night Football and returned the ball 2 yards...Joined Vikings active roster on 12/5/07 in week leading to game at San Francisco...Signed off Carolina practice squad by the Vikings...Played in 4 games with the Panthers, the opener at St. Louis (9/9), vs. Houston (9/16), at Atlanta (9/23) and at Tennessee (11/4)...Amassed 3 DB hurries in the 4 games he played with Carolina...Played in 1st NFL game of his career in the opener at St. Louis (9/9) as a Panther.

GRIGSBY'S NFL TOTALS

	Tackles							Special			
Year	GP/GS	Solo	Asst.	Total	Sacks	INTs	PBU	TFL	QBH	FF/FR	Teams
2007 (Car/Minn)	8/0	1	0	1	1.0	0	0	0.0	1	1/0	0
2008 (Minn.)	8/1	1	1	2	0.0	0	0	0.0	2	0/0	0
Playoffs	1/0	0	0	0	0.0	0	0	0.0	0	0/0	0
Total	16/1	2	1	3	1.0	0	0	0.0	3	1/0	0

SINGLE-GAME CAREER HIGHS

Tackles	1	@ San Francisco, 12/9/07
Sack	1.0	@ San Francisco, 12/9/07
Forced Fumble	1	@ San Francisco, 12/9/07
QB Hurry	2	@ Tennessee, 9/28/08

GRIGSBY'S SACK		
GAME	QB	SACKS
@ San Francisco, 12/9/07	Shaun Hill	1.0

2006 Spent final 2 weeks of regular season on Panthers practice squad...Went to training camp with Carolina but was waived on 8/29/06

2005 Went to training camp with Atlanta but was waived on 8/26/05.

2004 Spent training camp with Miami but was released in final roster cuts on 9/5/04.

2003 Entered NFL as a rookie free agent with the Dolphins... Was inactive for all 16 games with Miami on a team that went 10-6 but did not make the playoffs under head coach Dave Wannstedt...Was 1 of only 2 undrafted rookies to appear on the Miami 53-man roster.

COLLEGE Played in 45 games and started 18 at Kentucky... Notched 10.0 sacks during collegiate career.

PREP Standout at Judson High in Converse, TX...Was an All-State choice at LB and an All-City basketball player.





LETROY GUION DT / #98 HEIGHT 6-4. WEIGHT 303 ACQUIRED D5b (#152) FOR 2008

DOB 6-21-87

COLLEGE FLORIDA STATE

NFL 2nd YEAR VIKINGS 2nd YEAR

GAMES/STARTS (regular season, playoffs) 2008 (2/0). Total- 2/0.

 \bullet Saw time in 2 games as a rookie behind Pro Bowl DTs Kevin Williams and Pat Williams.

 \bullet Saw time in 2 games as a rookie behind Pro Bowl DTs Kevin Williams and Pat Williams.

OFF THE FIELD Engaged to Krystal, couple has a daughter Zharianna...Name is pronounced GUY-on...Florida native played at FSU despite growing up in Starke, in the shadow of arch-rival University of Florida..Nickname is Baloo, the character from the Jungle Book...An avid fisherman, aspires to a career as a game warden following his playing days...Is the oldest of 5 children in his family, owes his success to the lessons learned from his mother, Connie and stepfather Robert...Participated in 2009 Minnesota Governor's Fishing Opener events in May, teaching kids to fish and encouraging them to get involved in the outdoors.

PRO Young player who is learning behind a pair of Pro Bowlers, Kevin Williams and Pat Williams...Part of the Vikings smallest draft class in team history with 5 selections...The 1st FSU player drafted by the Vikings since 1995 when CB Corey Fuller was a 2nd-round pick...Entered the NFL after his junior season...Was the 2nd of 3 FSU players drafted in 2008, joining fellow DT Andrew Fluellen (3rd round) and LB Geno Hayes (6th round).

2008 Provided depth for the NFL's #1-ranked NFL rushing defense behind Pro Bowl DTs Kevin Williams and Pat Williams... Inactive for 15 of the Vikings 17 games during the 2008 season, including the Wild Card Playoff vs. Philadelphia...Made his NFL debut at Tennessee (9/28)...Saw action at Detroit (12/7).

COLLEGE Started 14 of the 32 career games he played at FSU, recording 66 total tackles in his career and 1.5 sacks...

Opened career-high 8 games as a junior, his final campaign with the Seminoles...Earned FSU's Big Otis Award as the player most dedicated to physical development in his final season with the 'Noles...Started in Emerald Bowl against UCLA as a sophomore...Was the only FSU true freshman defensive player to earn a start in the 2005 season.

PREP Helped Bradford High advance to Florida Class 2A state semifinals as a sophomore, junior and senior...Honored as *Gainesville Sun* Player of the Year as a senior...Named All-State 1st-Team as a junior and senior...Played in Cali-Florida Bowl all-star game.



LeTroy Guion led youth to the water during the 2009 Governor's Fishing Opener on White Bear Lake. Guion and teammate Eric Frampton took local kids fishing as part of the Minnesota Department of Natural Resources program to get youngsters involved in outdoor activities.

THE SYMBOL OF THE EVOLVING NFL

The NFL shield, one of the most recognizable symbols in the sports world, underwent a stylistic upgrade during the 2008 offseason. The new font and design changes pay homage to the history of the League and the logo while turning an eye forward on the future. As the NFL enters its 89th season in 2008 the new shield symbolizes the progress of the league over those decades and the excellence that has laid the foundation for the modern NFL.

Adjustments to the logo include 8 stars representing the 8 Divisions in the NFL and the design of the football reflects the design of the football atop the Vince Lombardi Trophy. The blue color is darker and bolder than past shields and the shape has been refined over past versions.





GAMES/STARTS (regular season, playoffs) 2003 (16/0), 2004 (14/14, 2/2), 2005 (15/14), 2006 (16/16), 2007 (16/16), 2008 (4/3). **Total-** 81/63, 2/2.

 Selected as 2008 Vikings defensive captain and voted 2007 Defensive MVP by teammates after setting career highs with 155 tackles and 4.5 sacks.

• Coming back in 2009 after suffering season-ending injury in 4th game of 2008.

• Teammates with younger brother and fellow LB, Erin, for the 1st time in their lives during the 2008 season.

OFF THE FIELD Married with a child...Older brother of Vikings LB Erin Henderson, the 2008 season was the 1st time the Henderson brothers have been teammates...Active in the Twin Cities community through the Minneapolis Park and Recreation Board...Joined teammates in recognizing Minnesota Vikings Junior Community Quarterback award winners, honoring students who have made their impact felt in bettering a local nonprofit...Earned a degree in criminology and criminal justice in spring 2002...Avid movie fan and enjoys playing basketball in his free time...Attended same high school as Baltimore Oriole legend Cal Ripken, Jr...Hosted the E.J. Henderson 5-on-5 Tournament at Aberdeen High for kids ages 8-18 for the past 2 summers ... Works with students in the Twin Cities through the Urban Youth Outreach program and his E.J. Henderson Youth Foundation...His Game Speed Football Academy provides sport-specific training for young student-athletes...Hosted celebrity bass fishing tournament in 2008 and a celebrity softball game in 2009 as fundraisers for his Youth Foundation.

HONORS 2007 Vikings Defensive MVP as voted by team.

PRO Rebounding in 2009 after suffering season-ending injury in the 4th game of 2008...Had career-best 17 tackles vs. Carolina (9/21/08)...Enjoyed best season of his career in 2007 and was voted Vikings Defensive MVP by his teammates...Garnered votes in Associated Press All-Pro balloting and recognized as a Pro Bowl alternate in 2007...Had career-best 4.5 sacks in 2007... Led the Vikings in tackles in 2004, 2006 and 2007 while finishing

e.j. leads the way

E.J. Henderson continues to pressure QBs and rack up sacks, now ranking 5th in Vikings history for sacks by a LB with 10.5. The veteran playmaker was selected as the Vikings Defensive MVP by teammates in 2007 and was off to an impressive start to 2008 before suffering a season-ending injury in the 4th game of the season.

CAREER SACKS BY VIKINGS LBs

PLAYER	SACKS
Matt Blair	23.0
Ed McDaniel	20.5
Fred McNeill	16.5
Roy Winston	11.0
E.J. Henderson	10.5
Mike Merriweather	10.0
Dwayne Rudd	10.0

2nd in 2005...Rewarded by Vikings with contract extension in week leading into game vs. NY Jets in December 2006...Enjoyed breakout season in 2006 with career-high 142 tackles and was a key element in the Vikings' climb to #8 in the NFL in total defense and ranking #1 in run defense...Selected 40th in the 2003 NFL Draft...Was the 3rd LB taken in the draft after Oregon State's Nick Barnett (29th-Green Bay) and Georgia's Boss Bailey (34th-Detroit)...First Viking drafted from Maryland...Winner of the 2002 Butkus Award, presented to the top collegiate LB.

2008 Had promising season derailed by season-ending injury in 4th game of the year at Tennessee (9/28) and placed on injured reserve on 10/6/08...Led team with 39 tackles when he went on IR...Posted career-best 17 tackles with 15 solos vs. Carolina (9/21)...Notched sack against Peyton Manning vs. Indianapolis (9/14).

2007 Led the Vikings in tackles for 2nd straight season and 3rd time in 4 seasons...Recognized with votes in the Associated Press All-Pro balloting and as a Pro Bowl alternate...Voted by teammates as the **Vikings Defensive MVP** for the season...Had career-best 4.5 sacks and teamed with fellow LB Ben Leber's 5.0 sacks for a total of 9.5, the 2nd-best total by a Vikings LB tandem since Broderick Thomas (6.0) and Ed McDaniel (4.5) amassed 10.5 in 1995...Led or tied for team lead in tackles 12 times...Nat D+ tackles in 8 games...Notched career-best 155 tackles to lead team.

2006 Led team with career-high 142 tackles...Snared the 1st INTs of his career and scored a critical TD on a 45-yard INT return vs. Detroit (10/8) when he took back a Jon Kitna pass with 1:31 left in the game to seal a 26-17 win...Had his 2 INTs in consecutive games vs. Detroit (10/8) and at Seattle (10/22)... Had 10+ tackles in 7 games including career-high 15 vs. NY Jets (12/17)...Led team or tied for team high in tackles 7 times on the season...Started all 16 games.



2005 Started 14 of the 15 games he played, including the final 13 straight...Emerged as a top defender in the 2nd half of the season when he notched 58 tackles in the final 8 games...Led or tied for team lead in tackles in 3 of the final 7 games, at Green Bay (11/21) with 9, at Detroit (12/4) with 8 and vs. Chicago (11/106) with a season-high 12.

2004 Started all 14 games he played at MLB and both playoff games...Led team with 125 tackles and 7.0 tackles for loss... Started in Monday Night Football debut at Philadelphia (9/20) and posted his 1st career sack on Eagles QB Donovan McNabb... Started 1st career game in season opener vs. Dallas (9/12)... Inactive for games at Houston (10/10) and at New Orleans (10/17) with knee injury...Returned to starting lineup vs. Tennessee (10/24) and had a pair of tackles and his 1st career forced fumble....Made 1st career playoff start at Green Bay (19/05) in Wild Card game and posted 10 tackles...Started in Divisional Playoff at Philadelphia (1/16/05).

2003 Led the team with 27 special teams tackles...Posted 4 tackles each in final 3 games of the season and had 14 of his 23 tackles and a fumble recovery during month of December... Notched season-high 4 solo tackles in games at Chicago (12/14) and vs. Kansas City (12/20)...Made impact in his 1st NFL game, posting 3 special teams tackles in 2003 opener at Green Bay (9/7) in the opening game at the new Lambeau Field...Saw 1st time at LB vs. San Francisco (9/28), posting 3 tackles and a tackle for loss in relief of MLB Greg BiekerT.

COLLEGE Consensus All-America as a junior and senior... Winner of the Butkus Award and Bednarik Trophy as a senior... Consensus All-America and unanimous All-ACC 1st-team selection as a senior...Named ACC Defensive Player of the Year and Terps MVP...As a junior, became Maryland's 1st consensus All-America choice since 1985...All-ACC 1st-team choice and became only the 4th Terp to win ACC Player of the Year honors.

PREP A 4-year starter at Aberdeen (MD) High School who played on 4 league championship teams...PrepStar All-America selection and honorable mention All-America by USA Today...



E.J. Henderson joined teammates in the 2009 Playground Build at Crestview Elementary. Henderson is active with Twin Cities youth through his own E.J. Henderson Urban Youth Outreach program, geared toward teaching goal-setting and motivation for students.

Started at MLB/RB his final 3 seasons...Nominated to play in the Chesapeake Classic all-star game and Mason-Dixon Shrine Classic...All-County selection in basketball.

		Tackl	es								Special
Year	GP/GS	Solo	Asst.	Total	Sacks	INTs	PBU	TFL	QBH	FF/FR	Teams
2003 (Minn)	16/0	17	6	23	0.0	0 (0)	1	1.0	2	0/1	27
2004 (Minn)	14/14	82	43	125	1.0	0 (0)	7	7.0	4	1/0	0
Playoffs	2/2	10	6	16	0.0	0 (0)	0	1.0	0	0/0	0
2005 (Minn)	15/14	73	29	102	1.0	0 (0)	1	1.0	2	1/1	4
2006 (Minn)	16/16	95	47	142	3.0	2 (48)	4	8.0	19	1/2	3
2007 (Minn)	16/16	117	38	155	4.5	0 (0)	6	14.0	19	1/2	0
2008 (Minn)	4/3	31	8	39	1.0	0 (0)	2	3.0	2	1/1	0
Total	81/63	415	171	586	10.5	2 (48)	21	34.0	48	5/7	34
Playoffs	2/2	10	6	16	0.0	0 (0)	0	1.0	0	0/0	0

HENDERSON'S NFL TOTALS

SINGLE-GAME CAREER HIGHS

Tackles	17vs. Carolina, 9/21/08
Solo Tackles	15vs. Carolina, 9/21/08
Sacks1	.09 times, last vs. Indianapolis, 9/14/08
Interception	1vs. Detroit, 10/8/06; @ Seatte, 10/22/06
Long INT Return 4	5tvs. Detroit, 10/8/06
Tackles For Loss	vs. Detroit, 11/21/04; @ Chicago, 10/14/07
Passes Defensed	2vs. Dallas, 9/12/04
QB Hurries	34 times, last @ NY Giants, 11/25/07
Forced Fumbles	15 times, last @ Green Bay, 9/8/08
Fumble Recoveries	2@ San Francisco, 12/9/07

HENDERSON'S SACKS		
GAME	QB	SACKS
@ Philadelphia, 9/20/04	.Donovan McNabb	1.0
vs. Chicago, 1/1/06	.Kyle Orton	1.0
@ Buffalo, 10/1/06	.J.P. Losman	0.5
@ Seattle, 10/22/06	.Seneca Wallace	0.5
vs. New England, 10/30/06		1.0
@ Detroit, 12/10/06	.Jon Kitna	1.0
vs. Atlanta, 9/9/07	.Joey Harrington	1.0
@ Detroit, 9/16/07	.J.T. O'Sullivan	0.5
vs. Oakland, 11/18/07		1.0
vs. Detroit, 12/2/07	.Jon Kitna	1.0
vs. Washington, 12/23/07	.Todd Collins	1.0
vs. Indianapolis, 9/14/08	.Peyton Manning	1.0
Total		10.5
	Philadelphia, 9/20/04 vs. Chicago, 1/1/06 @ Butfalo, 10/1/06 @ Seattle, 10/22/06 vs. New England, 10/30/06 @ Detroit, 12/10/06 ws. Atlanta, 9/9/07 @ Detroit, 9/16/07 vs. Oakland, 11/18/07 vs. Washington, 12/23/07 vs. Indianapolis, 9/14/08	GAME OB @ Philadelphia, 9/20/04. Donovan McNabb vs. Chicago, 1/1/06. Kyle Orton @ Buffalo, 10/1/06. J.P. Losman @ Seattle, 10/22/06 Seneca Wallace ws. Wew England, 10/30/06. Tom Brady @ Detroit, 12/10/06 Jon Kitna ws. Atlanta, 9/9/07. Joey Harrington ws. Atlanta, 9/9/07. Joey Harrington ws. Atlanta, 9/16/07 J.T. O'Sullivan ws. Oakland, 11/18/07 Daunte Culpepper ws. Washington, 12/23/07 Todd Collins ws. Washington, 12/23/07 Todd Collins ws. Indianapolis, 9/14/08 Peyton Manning

HENDERSON'S INTERCEPTIONS GAME vs. Detroit, 10/8/06 @ Seattle, 10/22/06 Total	QB IN Jon Kitna1 (4	(3)́
HENDERSON'S TOUCHDOWN GAME vs. Detroit, 10/8/06	PL 45 INT retu	



GAMES/STARTS (regular season, playoffs) 2008 (10/0, 1/0). Total-10/0, 1/0.

 Ranked 4th on team in special teams tackles as a rookie despite only playing in 10 games.

Joined older brother, E.J., in the Vikings LB corps in 2008, marking the 1st time they had been teammates.

OFF THE FIELD Earned degree in communications prior to the start of his rookie season, completing his coursework in less than 4 years...Aspires to a career in broadcasting...Works closely with brother E.J.'s Urban Youth Outreach program and E.J. Henderson Youth Foundation.

PRO Steady contributor on special teams during rookie year, ranked 4th on team with 11 stops...Joined S Husain Abdullah and T Drew Radovich as the only rookie free agents to make the 53-man roster following preseason...Teammates with brother, L.J., for the 1st time...Entered NFL Draft following junior season.

2008 Carved out a role on special teams and ranked 4th on team with 11 stops on the coverage units despite playing in only 10 games...Posted season-best 4 special teams tackles at Jacksonville (11/23)...Saw most action on defense of the season at Arizona (12/14) where he had 3 tackles...Had a pair of special teams tackles and forced a fumble at Tennessee (9/28)...Inactive for the opening 2 games of the season and saw 1st career game action vs. Carolina (9/21)...Played in Wild Card playoff matchup vs. Philadelphia (1/4/09).

COLLEGE Declared early for NFL Draft...Played 2 full seasons, 2006 and 2007, missing 2005 season with knee injury

during fall camp and redshirted in 2004...Helped team to Emerald Bowl in 2007 and Champs Sports Bowl in 2006...Led Atlantic Coast Conference in tackles in 2007 and ranked 9th in the nation...Earned Honorable Mention All-America from Pro Football Weekly, Rivals.com, SI.com and College Football News in 2007... Entered junior season as a Playboy Preseason All-America... Posted career-best 133 tackles as a junior and started all 12 games...Had career-best 134 tackles v. Virginia in 2007...Earned 2nd-Team All-ACC as a sophomore...Led team and ranked 2nd in ACC with 114 tackles in 2006...Started 12 games and played in 13 as sophomore...Storted Tb on a 45-yard INT return at Virginia for the game-winning points...Started 1st career game vs. William & Mary in 2006 season opener...Injured knee in 2005 fall camp and was sidelined for the season...Redshirted in 2004, coming to campus as a QB before moving to LB midway through the fall.

PREP Standout QB and LB led Aberdeen High to 1st state championship with 12-1 record as a senior...Named *Baltimore Sun* Player of the Year as a senior...Named to Associated Press All-State team as a junior and senior...Competed in basketball and track, winning county till in hoops.

HENDERSON'S NFL TOTALS

Year	GP/GS	Solo	Asst.	Total	Sacks	INTs	PBU	TFL	QBH	FF/FR	Teams
2008 (Minn)	10/0	3	0	3	0.0	0	0	0.0	0	1/0	11
Playoffs	1/0	0	0	0	0.0	0	0	0.0	0	0/0	0

SINGLE-GAME CAREER HIGHS

Tackles	3	@ Arizona, 12/14/08
Solo Tackles	3	@ Arizona, 12/14/08
Forced Fumble	1	@ Tennessee, 9/28/08
Special Teams Tackles	4	@ Jacksonville, 11/23/08





ANTHONY HERRERA G/ #64 **ACQUIRED ROOKIE FA FOR 2004**

NFL 6th YEAR **VIKINGS 6th YEAR**

HEIGHT 6-2 WEIGHT 315

DOB 6-14-80

COLLEGE TENNESSEE

2006 Saw time in a pair of regular-season games...Played on special teams in season opener at Washington (9/11) and vs. Arizona (11/26)...Inactive for 13 games during the season... Dressed but did not play at Chicago (12/3).

2005 Fought his way into the starting lineup for the final 6 games of season at LG...Vikings went 4-2 in his 6 starts...Vikings gave up only 1.5 sacks per game after Herrera stepped into starting lineup and had a pair of games where the line held opponents sackless, vs. St. Louis (12/11) and vs. Chicago (1/1/06)...QB Brad Johnson had a passer rating over 100 points in 4 of the 6 games Herrera started...Began playing center for the 1st time in his career during training camp and saw time in preseason...Suffered leg injury that became infected during training camp and cost him time at beginning of the regular season.

2004 Was on the 53-man roster for final 8 games of regular season and both playoff contests...Dressed but did not play vs. Detroit (11/21)...Inactive for final 7 regular season games... Inactive for both playoff games...Spent opening 9 weeks of season on practice squad before being moved up to active roster on 11/9.

COLLEGE Started 36 of 48 games at Tennessee and helped lead the Volunteers to 4 straight bowl game appearances and a 37-14 record during his career...Gained a 4th year of eligibility by graduating in 4 academic years after arriving at UT in the fall of 1999 as a non-qualifier...Team finished tied for 1st in the SEC in 2003...Played in 11 games with 9 starts as a junior...Played in every game and started 8 as a freshman...Did not play in 1999 under Proposition 48 rules.

PREP All-State Class 6A selection in his senior year at Barron Collier High (Naples, FL)...National Recruiting Service All-America choice ... Fort Myers News-Press Offensive Player of the Year...District Offensive MVP...Named team MVP and captain... Competed in the shot put.



GAMES/STARTS (regular season, playoffs) 2004 (0/0, 0/0), 2005 (10/6), 2006 (2/0), 2007 (16/12), 2008 (16/16, 1/1). Total-44/34, 1/1.

· Earned a place on 2008 USA Today All-Joe Team that honors the hard-working and overlooked in the NFL.

· Since stepping into the starting lineup in 2007, has helped the Vikings rushing game and Adrian Peterson set numerous NFL and team records.

· Born in Trinidad before emigrating to the United States and became a US citizen in spring 2008.

OFF THE FIELD Married with a son and daughter ... Family has a Rottweiler. Diamond...Became a United States citizen in 2008 in a ceremony in the Twin Cities...Earned his bachelor's degree in sociology...Active in community outreach programs throughout his Vikings career, including serving as team spokesman for the 2008 Tackle Influenza campaign...Wears #64 in tribute to his football hero growing up- Vikings Hall of Famer Randall McDaniel...Born in Trinidad and Tobago.

HONORS 2008 USA Today All-Joe Team.

PRO Recognized for his gritty work on the offensive line by being named to USA Today's All-Joe Team for 2008 ... Helped Vikings RB Adrian Peterson set a team record for rushing yards in a season (1,760) and 100-yard games in a season (10) while becoming the 1st Vikings RB to lead the NFL in rushing ... Dedication to his craft paid off in 2007 as he moved into starting RG spot for the final 12 games and was rewarded with a contract extension during the season...Key part of the Vikings offensive line developing throughout the season and paving the way for the top rushing game in the NFL...Spent opening 9 weeks of his rookie season on the Vikings practice squad before moving to active roster...Originally signed with the team on 4/27/04 as an undrafted free agent.

2008 Helped pave the way for All-Pro RB Peterson to become the 1st Vikings RB to lead the NFL in rushing in team history and set a new team record with 1,760 rushing yards on the season... Joined LG Steve Hutchinson and C Matt Birk as the only offensive linemen for the club to start every game ... Named to USA Today All-Joe Team...Started 1st career playoff game in Wild Card matchup with Philadelphia...Protected QB Gus Frerotte as he hit WR Bernard Berrian on the longest scrimmage play in Vikings history- a 99-vard passing TD that tied for the longest scrimmage play in NFL history vs. Chicago (11/30) on Sunday Night Football.

2007 Stepped into starting lineup at RG for game at Chicago (10/14) and held the job for the final 12 games...In his 1st start of the season at Chicago (10/14) he helped Adrian Peterson run for 224 yards ... Paved the way for the Vikings running game to rank #1 in the NFL and the offense to rank #13 overall, a 10-spot jump from 2006...Kev element of the Vikings running game that set a team record with 2,634 yards on the ground and tied a team record with 8 games featuring a 100-yard rusher...Helped set a team record for rushing average at 5.33 yards per carry...Paved the way for Adrian Peterson to set an NFL record with 296 rushing vards in a game vs. San Diego (11/4) and ran for 224 vards at Chicago (10/14), a team record before he broke his own mark with his performance against San Diego...Peterson became the 1st NFL rookie to break the 200-yard rushing mark twice in their debut season.



GAMES/STARTS (regular season, playoffs) 2007 (2/0), 2008 (14/3, 1/0). **Total**-16/3, 1/0.

• Started 3 straight games at MLB in 2008, making his debut as a starter in place of E.J. Henderson.

• Played in 1st career game on Sunday Night Football vs. Washington (12/23/07).

OFF THE FIELD Majored in family and community services...Active with several Vikings community events during his Vikings career...Brother, Dan, is a standout RB at Ohio State...Has a son, David III...Father is a minister in Warren, OH and works with youth through the Warren community outreach complex.

PRO Diligent worker who joined team as a rookie free agent in 2007 and stepped into starting lineup for 3 games in 2008... Played in final 2 games of rookie season in 2007...Saw the most game action and joined DT Conrad Bolston as the only Vikings rookie free agents in 2007 to play in a game.

2008 Played in 14 regular season games with 3 starts and saw time in NFC Wild Card playoffs vs. Philadelphia (1/4/09)...Made 1st career start at Tennessee (9/28) and notched 3 tackles... Started in place of injured MLB E.J. Henderson at New Orleans (10/6) on Monday Night Football and vs. Detroit (10/12)...Had season-high 4 tackles and a OB hurry at New Orleans...Regular on special teams throughout the season had season-high 2 tackles on coverage vs. Chicago (11/30) on Sunday Night Pootball.

2007 Had a special teams tackle in each of the final 2 regular season games...Played in 1st career game vs. Washington (12/23) on NBC Sunday Night Football...Spent 11 of the opening 12 weeks of the season on Vikings practice squad...Inactive for games at San Francisco (12/9) and vs. Chicago (12/17)...Signed to Vikings practice squad for Week 2 after his release by New England and spent next 11 weeks on practice squad...Spent 10 event View 1 of the season with New England and was inactive for Patriots opener at NY Jets (9/9)...Claimed by Patriots off waivers following his release by the Vikings in final roster cuts...Originally signed by Vikings as a rookie free agent on 5/4/07.

COLLEGE Played in 50 games with 34 starts during his career, including the last 23 games in a row...Finished career with 247 tackles, 19 tackles for loss, and 7.0 sacks...Posted double-figure tackle games 7 times during his career...Played in the 2007 North-South All-Star Classic in Houston, TX...Ranked 2nd on team in tackles as a junior and senior...Started collegiate career at FB but moved to defense as a redshirt freshman.

PREP Ranked among the nation's top prep 25 FBs by Rivals100.com at Warren G. Harding High in Warren, OH...Was utilized primarily as a blocking back for USA Today Offensive Player of the Year Maurice Clarett, who rushed for 2,194 yards and 38 TDs in 2001...Rated the top FB prospect in the state by Ohio Future Stars...Lettered in basketball.

HERRON'S NFL TOTALS

	Tackles									Special	
Year GP/GS	Solo	Asst.	Total	Sacks	INTs	PBU	TFL	QBH	FF/FR	Teams	
2007 (Minn.) 2/0	0	0	0	0.0	0 (0)	0	0	0	0/0	2	
2008 (Minn.) 14/3	5	3	8	0.0	0 (0)	0	0	1	0/0	7	
Playoffs 1/0	0	0	0	0.0	0 (0)	0	0	0	0/0	0	
Total16/3	5	3	8	0.0	0 (0)	0	0	1	0/0	9	

SINGLE-GAME CAREER HIGHS

Tackles	4@ New Orleans, 10/6/08
QB Hurry	1@ New Orleans, 10/6/08
Special Teams Tackles	2vs. Chicago, 11/30/08

BIG TEN BROTHERS

Vikings LB David Herron has progressed each season since joining the club as a rookie free agent in 2007. He moved from the practice squad to the active roster and earned 3 starts at MLB in 2008. While proud of his own accomplishments on the gridiron, David is more proud of his younger brother, Dan, and his budding football career. The younger Herron is making a name for himself at Ohio State where he enters 2009 slated to help the Buckeyes carry the load in the backfield. The brothers have a friendly Big Ten rivalry between David's. "I'm a Boom Herron fan," David said. "Nobody's a bigger fan of his than me, even if they're playing Michigan State. I haven't been to one of his games since he was in 8th grade, but we're as close as any brothers can be. We're able to talk a lot of football and help each other out during our seasons and in the offseason."





ARTIS HICKS G/#79 HEIGHT 6-4 WEIGHT 335 DOB 11-28-78 COLLEGE MEMPHIS VIKINGS 4th YEAR

GAMES/STARTS (regular season, playoffs) 2002 (0/0, 0/0-Phil.), 2003 (10/4, 2/0-Phil.), 2004 (14/13, 3/3-Phil.), 2005 (14/14-Phil.), 2006 (14/14), 2007 (14/4), 2008 (13/6). Total-79/55, 5/3 (41/24-Minn.).

 Versatile backup along the line that has extensive starting experience at guard and tackle.

 Started Super Bowl XXXIX against New England at LG, a crowning achievement for a player who entered the NFL as an undrafted rookie.

OFF THE FIELD Majored in business...Married to Jaivonna with daughters Rheagan and Rhian...The only boy in a family with 6 sisters...Grew up in a family of mechanics and has carried on his passion for classic muscle cars...Artis' 2nd cousin, Sylvester Hicks, played DE for the Kansas City Chiefs from 1978-81...Avidly watches boxing and is a fan of Jermain Taylor...Made an appearance in the Campbell's Chunky Soup commercial featuring Eagles QB Donovan McNabb in 2004...Works closely with a Memphis charity, "Angel", that supports single mothers, a subject close to his heart because his mother was left alone with his siblings after his father passed away when he was young...Finds strength from his family in many ways, including his nephew Dalin, who was diagnosed with leukemia in June 2004, but has made a full recovery at St. Jude's Hospital in Memphis.

PRO Came to the Vikings in a 2006 draft day trade with Philadelphia in an exchange of draft picks after spending 4 seasons (2002-05) with the Eagles...Started 14 games in his 1st season with the Vikings in 2006...Started 41 of the 42 regular season games he has played in from 2004-06 and all 3 playoff contests, including Super Bowl XXXIX against New England... Helped Eagles win NFC East titles in 2002, 2003 and 2004, advancing to the NFC Championship in each of those seasons and winning the title in 2004...Responded on short notice at the demanding LT spot on Monday Night Football at Miami (12/15/03) when Tra Thomas was sidelined by back spasms during the pregame and had to face All-Pro DE Jason Taylor.

2008 Started 6 games at LT and RT during the season... Started opening 4 games at LT in place of suspended regular starter Bryant McKinnie...Opened games at RT at Jacksonville (11/23) and at Detroit (12/7)...Helped Adrian Peterson rush for 100+ yards in 3 of the 6 games Hicks started and averaged 100.8 yards per game for the 6 contests...Paved the way for Peterson to set Vikings Single-season rushing record and become the 1st Vikings RB to lead the NFL in rushing with 1,760 yards...Played on 4th division championship team of his career.

2007 Started the opening 4 games of the season at RG... Helped Adrian Peterson rush for 103 yards vs. Atlanta (9/9) in the opener, the 1st Vikings rookie to crack the century mark in their 1st game...Helped Vikings rank #1 in the NFL in rushing offense and helped Peterson earn NFL Rookie of the Year honors...Played in 14 games.

2006 Started all 14 games he played, matching his career high...Helped RB Chester Taylor rush for 1,216 yards, the 4th-highest total in franchise history at the time...Started 1st game as a Viking in season opener at Washington (9/11)...Started vs. Carolina (9/17) and helped pave the way for Taylor to rush for 113 yards, his 1st 100-yard day as a Viking...Started vs. Detroit (10/8) and helped Taylor run for 123 yards on the day...Started

at Seattle (10/22) and helped write Vikings history as Taylor ran for a team-record 95-yard TD and tied the 6th-best rushing day in team history with 169 yards on the ground...Started at Miami (11/19) but left game in 2nd half with an ankle injury and was replaced by Jason Whittle...Inactive for games vs. Arizona (11/26) and at Chicago (12/3) with ankle injury...Returned to the starting lineup at Detroit (12/10) and helped block for RB Artose Pinner as he rushed for 125 yards, the first 100-yard game of his career in his 1st start as a Viking.

2005 Started 14 games on the season, 12 at LG and the final 2 at LT...Started opening 10 games of season before knee injury kept him out of games vs. Green Bay (11/27) and vs. Seattle (12/5)...Stepped into LT spot during game at St. Louis (12/18) when starter Todd Herremans left game with injury...Started final 2 games at LT.

2004 Became a full-time starter for the 1st time in his career... Team set a franchise record with 13 wins and won NFC title for 1st time since 1980...Started 12 games at LG and started at LT at St. Louis (12/27)...Replaced Jermane Mayberry at LG after Mayberry moved to RG to take place of injured Shawn Andrews... Helped set a team record with 4,208 yards passing and score the 3rd-most points in team history with 386.

2003 Stepped into starting lineup for 1st time in his career, opening 4 games on the season...Made 1st career start vs. NY Giants (11/16) at L.G..:Started next 2 games, vs. New Orleans (11/23) and at Carolina (11/30) at L.G...Tapped to start at LT on Monday Night Football at Miami (12/15) when Thomas could not play due to back injury and helped hold All-Pro Jason Taylor to a lone sack....Saw time in both playoff games.

2002 Made roster after training camp as a rookie free agent... Inactive for regular season and playoffs.

COLLEGE Earned All-Conference USA honors twice and was a freshman All-America...Started 44 consecutive games during his career...Moved from G as a freshman to T for his sophomore and junior seasons and moved back to G for his senior campaian.

PREP Attended Central Merry High in Jackson, TN...Played offensive and defensive line as a prep...Threw shot put and discus on track team.



ACQUIRED FA (CIN.) FOR 2009 NFL 4th YEAR VIKINGS 1st YEAR

GAMES/STARTS (regular season, playoffs) 2006 (11/0-Cin.), 2007 (16/0-Cin.), 2008 (15/2-Cin.). Total- 42/2 (42/2-Cin.).

· Had a 100-yard kickoff return TD in 2007, the 2nd-longest in Bengals history behind a 102-yarder in 1997 by Vikings RBs coach Eric Bieniemy.

. Came to the Bengals mini camp in 2006 as a tryout player who was then signed as a rookie free agent.

OFF THE FIELD Majored in sociology at UK...Active with Ronald McDonald House charities during his NFL career...Cousin, Reggie Holt, was a DB at Wisconsin and teammate of Vikings offensive coordinator Darrell Bevell, playing for the Badgers when Brad Childress was on the UW staff...Cousin Alan Holt played QB at the University of Minnesota...Father, Glenn, Sr., was a WR at LSU and Western Kentucky.

PRO Earned what he has achieved in the NFL, starting his career as a tryout player at the 2006 Bengals mini camp before earning a rookie free agent contract...Has a 100-yard KO return TD to his credit...Has 2 career starts at WR, both in 2008... Caught a TD pass in 1st career start at Pittsburgh (11/20/08)... Has 8 career kickoff returns of 40+ yards in his career and 3 of those were for 60+ yards ... Ranks 2nd in Bengals history for single-season kickoff returns (59) and yards (1,432) in 2007... Led Bengals in kickoff returns in each of his 3 years...Caught a pass in 5 straight games from 10/14/07-11/11/07.

2008 Led Bengals in kickoff returns...Started 1st career games at WR, opening games at Pittsburgh (11/20) and vs. Kansas City (12/28) in the season finale...Caught 2nd career TD against

HOLT'S NFL TOTALS

Year	RECEIVING								
	GP/GS	No.	Yds.	Avg.	Lg	T			
2006 (Cin)	11/0	1	3	3.0	3				
2007 (Cin)	16/0	16	143	8.9	22				
2008 (Cin)	15/2	3	26	8.7	10t				
Total	42/2	20	172	8.6	22				

	KICKOFF RETURNS								
Year	No.	Yds	Avg.	Lg	TD				
2006	17	419	24.6	38	0				
2007	59	1432	24.3	100t	1				
2008	46	1110	24.1	60	0				
Total	122	2961	24.3	100t	1				

SINGLE-GAME CAREER HIGHS

Receptions	5	@ Cleveland, 9/16/07
Receiving Yards	52	@ Cleveland, 9/16/07
Receiving TDs	1	@ Cleveland, 9/16/07; @ Pittsburgh, 11/20/08
Long Catch	22	@ Cleveland, 9/16/07
Kickoff Returns	6	@ Cleveland, 9/16/07; @ Dallas, 10/5/08
Kickoff Return Yards	177	@ Cleveland, 9/16/07; @ Dallas, 10/5/08
Long Kickoff Return 1	00t	@ Buffalo, 11/4/07

Steelers, marking 1 of only 12 TD passes in 2008 allowed by the #1-ranked Pittsburgh defense...Played in a rare tie game, 13-13 after the OT period, vs. Philadelphia (11/16).

2007 Had career-best season, ranking 2nd in Bengals history for KO returns (59) and KO return yards (1,432) and scored on a 100-yard KO return ... His 100-yard return TD at Buffalo (11/4) was the 2nd-longest in Bengals history...Took over as primary KO return man after posting 17 returns as a rookie...Caught 1st career TD pass on a 7-yarder at Cleveland (9/16) from Carson Palmer.

2006 Fought his way onto the Bengals roster. 1st as a tryout player during mini camp to earning a rookie free agent contract to moving from practice squad to the regular roster for the final 11 games...Spent training camp with Bengals but was released on 9/2, signed to practice squad on 9/4...Moved to 53-man roster on 10/20...Pinned opponents at their 1-yard line on punt coverage by downing the ball in each of the final 2 games of the season ... Played in 1st career game vs. Carolina (10/22)...Caught 1st career pass at Cleveland (11/26).


COLLEGE Saw time in 46 career games for the Wildcats with 24 starts...Named UK Outstanding Offensive Player as a senior... Caught 49 passes as a senior.

PREP Attended North Miami High where he was a standout WR/DB...Excelled in track and field.

		RU	SHING			
D	No	Yds	Avg	LG	TD	
0	0	0	0.0	0	0	
1	2	2	1.0	1	0	
1	0	0	0.0	0	0	
2	2	2	1.0	1	0	

HOLT'S TOUCHDOWNS

Game	Play
@ Cleveland, 9/16/07	7 pass from C. Palmer
@ Buffalo, 11/4/07	100t kickoff return
@ Pittsburgh, 11/20/08	10 pass from R. Fitzpatrick
Total	3



STEVE HUTCHINSON 6/#76

HEIGHT 6-5 WEIGHT 313

COLLEGE MICHIGAN

DOB 11-1-77

ACQUIRED RFA (SEA) FOR 2006 NFL 9th YEAR Vikings 4thyear

GAMES/STARTS (regular season, playoffs) 2001 (16/16-Sea.), 2002 (4/4-Sea.), 2003 (16/16, 1/1-Sea.), 2004 (16/16, 1/1-Sea.), 2005 (16/16, 3/3-Sea.), 2006 (16/16), 2007 (16/16), 2008 (16/16, 1/1). Total-116/116, 6/6 (48/48, 1/1-Minn.)

Has paved the way for a 1,000-yard rusher in each of his opening 8 NFL seasons.

 A 6-time All-Pro and 6-time Pro Bowler from 2003-08 and is widely considered the top LG in the NFL.

 Has blocked for 3 games with a 200-yard rusher in his career, including Adrian Peterson's NFL-record 296, and has blocked for 54 career 100-yard rushing performances including 23 times in 48 games with the Vikings.

OFF THE FIELD Holds bachelor's degree in liberal arts... Married to Landyn, the couple has a daughter, Lily, and a son, Luke... Keeps a vacation home in Key Largo, FL...An avid hunter and fisherman...The Hutchinson family became close with Vikings legend John Randle's family in Seattle and remain good friends...Works closely with University of Minnesota Children's Hospital by hosting holiday meals and parties for patients and their families...Helped host golf tournament in 2009 to benefit UofM Children's Hospital...Annually hosts a charity golf outing in Michigan with former Wolverines teammate Brian Griese that benefits Mott's Children's Hospital...Took part in 2008 Minnesota Governor's Fishing Opener, helping get youth involved in outdoor activities.

HONORS Named Associated Press All-Pro in 2003 (1st Team), 2004 (2nd Team), 2005 (1st Team), 2006 (2nd Team), 2007 (1st Team) and 2008 (1st Team)...Named NFL Alumni Offensive Lineman of the Year in 2006...Selected to Pro Bowl

MILLENIUM MEN

Steve Hutchinson has blocked for a 1,000-yard rusher in each of his 8 NFL seasons. He opened holes for 2007 NFL Rookie of the Year and 2008 NFL rushing king Adrian Peterson and paved the way for Vikings RB Chester Taylor to break the 1,000-yard mark for the 1st time in his career in 2006. He blocked for 2005 NFL MVP Shaun Alexander in his opening 5 NFL seasons and helped Alexander set a career-high with 1,880 yards in '05.

1,000 YARD RUSHERS BEHIND HUTCH	HINSON
---------------------------------	--------

YARDS
1,760
1,341
1,216
1,880
1,696
1,435
1,175
1,318

100 YARD RUSHERS/0	AMES BEHIND HUTCHINSON
PLAYER	GAMES (INCLUDING PLAYOFFS)
Shaun Alexander	
Adrian Peterson	
Chester Taylor	
Artose Pinner	



in 2003, 2004, 2005, 2006, 2007 and 2008...Named to Football News All-Rookie Team in 2001.

PRO One of the most decorated offensive linemen in the NFL since he came into the League in 2001, earning 6 straight trips to the **Pro Bowl** from 2003-08 and has been a 6-time **All-Pro**



Steve and Landyn Hutchinson hosted an early Thanksgiving meal for local children facing life challenges. In 2008, the Hutchinsons returned weeks later for a pre-Christmas party at the University of Minnesota Children's Hospital. The couple has become active in several Twin Cities charities since moving to Minnesota in 2006. honoree by Associated Press, a 1st-Team selection in 2003, 2005, 2007, 2008 and claimed 2nd-Team notice in 2004 and 2006...His 6 Pro Bowl berths are the most among active Vikings...Earned Pro Bowl honors in 2006 in his 1st season with the Vikings, the 1st G for the team to earn a trip to Hawaii since Randall McDaniel in 1999...Helped a RB break the 1,000-yard mark in each of his 8 NFL seasons, including Chester Taylor in 2006 and Adrian Peterson in 2007 and 2008 for the Vikings and Shaun Alexander in Seattle from 2001-05...Has paved the way for RBs to break the 100-vard mark 54 times in his career, including 23 with the Vikings...Has blocked for 3 career 200-yard rushing days by his RBs, twice by Peterson and once by Alexander...Paved the way for Peterson to set the Vikings single-season rushing record with 1,760 yards in 2008...The Seattle offense excelled with Hutchinson, ranking #2 in 2005, #8 in 2004 and #6 in 2003 in the NFL...Helped Alexander earn League MVP honors, set an NFL record with 28 TDs (27 rushing) and run for 1,880 yards in 2005... Helped Alexander run for 31 career 100-yard games, including playoffs...Started in Super Bowl XL in Detroit, just minutes from his collegiate home in Ann Arbor, MI...Joined LT linemate Walter Jones as the only Seattle linemen selected to the Pro Bowl in team history...Acquired by Vikings on 3/31/06 after Seattle declined to match an offer sheet extended to him as a transition-tag player ... Only season he did not earn post-season honors was in 2002 when his season was cut short after a broken leg.

2008 Made 6th **Pro Bowl** appearance and 4th appearance on the AP **1st-Team All-Pro** team...Helped Peterson become the 1st Vikings RB in team history to lead the NFL in rushing and set Vikings single-season rushing record with 1,760 yards and establish a new Vikings mark with 10 games over the 100-yard mark...Served as Vikings offensive captain for the season... Paved the way for Peterson to earn FedEx Ground Player of the Year honors...Protected QB Gus Frerotte as he connected on the Vikings longest scrimmage play in team history and tied the longest in NFL history when he hooked up with WR Bernard Berrian on a 99-yard pass vs. Chicago (11/30) on Sunday Night Football.

2007 Earned Pro Bowl starting assignment and 1st-Team All-Pro honors from Associated Press...Joined 6 other Vikings making the trip to Hawaii for the Pro Bowl, including linemate Matt Birk, FB Tony Richardson and RB Adrian Peterson...Paved the way for the Vikings running game to rank #1 in the NFL and the offense ranked #13 overall, a 10-spot jump from 2006... Key element of the Vikings running game that set a team record with 2,634 yards on the ground and tied a team record with 8 games featuring a 100-yard rusher...Helped set a team record for rushing average at 5.33 yards per carry ... Helped Peterson to set an NFL record with 296 rushing yards in a game vs. San Diego (11/4) and run for 224 yards at Chicago (10/14), a team record before he broke his own mark with his performance against San Diego...Peterson became the 1st NFL rookie to break the 200vard rushing mark twice in their debut season...Helped Peterson and Chester Taylor set a Vikings record for combined rushing yards by a tandem.

2006 Earned Pro Bowl honors in his debut with the Vikings... Recognized as an Associated Press 2nd-Team All-Pro...Was named the NFL Alumni's Offensive Lineman of the Year... Started all 16 games for the 5th time in his 6 NFL seasons... Made immediate impact on the Vikings in his 1st season, paving the way for Chester Taylor to run for 1,216 yards...Helped Vikings RBs rush for 100+ yards in 5 games on the season with Taylor breaking the century mark 4 times and Artose Pinner once... Cleared the way for Taylor to break the longest rush in Vikings history with a 95-yard TD run at Seattle (10/22) and the 6th-best rushing day in team history with 169 yards on the ground in the upset win against Hutchinson's former team that snapped a 12-game Seahawks home winning streak...Helped spring Taylor over the 1,000-yard mark at Chicago (12/3) as the team rushed for 192 yards against the eventual NFC champions...Paved the



Paul Spinelli/Spin Photos

way for Pinner to tie a Vikings record with 3 rushing TDs and run for his 1st career 100-yard game with a career-high 125 yards at Detroit (12/10).

2005 Earned 1st-Team AlI-Pro honors from Associated Press and 3rd straight trip to Pro Bowl...Helped drive Seattle to the 1st Super Bowl appearance in franchise history...Started all 16 regular season games and 3 playoff games, including **Super Bowl XL**...Paved the way for R8 Shaun Alexander to have one of the best seasons in NFL history, setting a League record with 28 TDs (27 rushing), earn AP MVP honors and run for the 9th-highest single-season total in NFL history with 1,880 yards...Helped Alexander rush for 100+ yards in 12 games on the season, including playoffs...Protected QB Matt Hasselbeck as he earned a Pro Bowl berth and set a team record with a 98.2 passer rating...Team set a franchise record by winning 11 consecutive games before dropping the season finale at Green Bay... Line did not allow a sack in 4 games on the season...Team ranked #2 in the NFL in total offense and #3 in rushing offense, averaging 369.7 yards per game.

2004 Earned 2nd-Team All-Pro recognition from AP and 2ndstraight trip to Pro Bowl...Helped Seattle win 1st-ever NFC West title with a 9-7 mark and only 3rd divisional title in team history...Cleared the way for the Seahawks to rank #8 in the NFL in total offense... Paved the way for Shaun Alexander to run for then-career-high 1,696 yards and 20 total TDs (16 rushing)...Alexander's 1,696 yards on the ground fell 1 yard shy of the NFL rushing title claimed by Curtis Martin...Team ranked #8 in total offense and rushing offense, averaging 352.1 yards per game.

2003 Made 1st appearance on AP's 1st-Team All-Pro and debut in Pro Bowl after recovering from broken leg in 2002 that sidelined him after 4 games...Became only the 2nd Seahawks offensive lineman to earn a Pro Bowl berth in team history, joining LT Walter Jones... Joined elite Seattle company as the 9th player to be named 1st-Team AP All-Pro...Started all 16 games and the Wild Card playoff game, his 1st playoff action...Shaun Alexander ranked 4th in the NFC with 1,435 rushing yards and 2nd in the NFC with 14 rushing TDs...Team

ALOHA VIKINGS

Steve Hutchinson came to the Vikings in 2006 with a reputation as one of the top linemen in the NFL and didn't miss a beat with his new team. Hutchinson's 6 Pro Bowl berths lead the team among the current roster.

PRO BOWL BERTHS AMONG CU	JRRENT VIKINGS
PLAYER	SEASON
Steve Hutchinson, G	2003, '04, '05, '06, '07, '08
Kevin Williams, DT	
Pat Williams, DT	
Adrian Peterson, RB	
Jared Allen, DE	
Antoine Winfield, CB	2008

ranked #6 in the NFL in total offense and averaged 351.7 yards per game...Helped Matt Hasselbeck set the franchise record with 3,841 passing yards.

2002 Suffered season-ending broken leg in the 4th game of the season, an ESPN Sunday Night affair vs. Minnesota (9/29)...Before leaving game vs. Minnesota he helped Alexander set an NFL record with 5 TDs in the 1st half, 4 rushing and a receiving score...Placed on IR on 11/12/02.

2001 Made a huge impact earning **AII-Rookie** honors from *Football News...*Helped the offense rank 8th in the NFL in rushing with an average of 121.0 yards per game...Cleared a path for Alexander to run for 1,318 yards after going for 313 yards in 2000... Helped Alexander set a team record with 266 rushing yards vs. Oakland (11/11) and run for 176 yards and 142 yards in consecutive games vs. Jacksonville (10/7) and Denver (10/14)...Alexander's 14

TOP OF THE HEAP

Steve Hutchinson is the only lineman to start for the NFC in each of the past 4 Pro Bowls and has played in 6 the all-star game 6 straight times. In Vikings history, Hall of Famer Randall McDaniel set the standard with 11 straight Pro Bowl starts from 1989-99. McDaniel earned his 12th career Pro Bowl as a member of the Tampa Bay Buccaneers in 2000.

NFC PRO BOWL STARTING OFFENSIVE LINES	
PLAYER	SEASON
Adams, Hutchinson, Gurode, Snee, Gross	2008
Adams, Hutchinson, Gurode, Davis, Samuel	2007
Jones, Hutchinson, Birk, Allen, Adams	2006
Jones, Hutchinson, Bentley, Allen, Pace	2005

rushing TDs led the NFL.

COLLEGE Only the 2nd player in UM history to earn All-Big Ten honors 4 times, joining DT Mark Messner (1985-88)...A 1st-Team All-America as a junior and senior and garnered freshman All-America honors in 1997...Finalist for Lombardi Award and Outland Trophy as a senior and Lombardi semi-finalist as a junior...Moved from DT to OG during his redshirt season in 1996.

PREP Standout OT/DE at Coral Springs (FL) High...A 2nd-Team All-USA choice by USA Today, Atlanta Journal-Constitution Top 100 honoree and selected to play in Florida North-South All-Star game as a senior...Captain of the basketball team.

PACIFIC PARADISE

PRO BOWL RESULTS SINCE THE 1	970 AEL-NEL MERGER	
DATE SCORE	SITE	PLAYER OF THE GAME
		Jan Stenerud, KC (off.), Fred Carr, GB (line)
		Jan Stenerud, KC (off.), Willie Lanier, KC (def.)
		Garo Yepremian, Miami
		James Harris, Los Angeles
1/26/76 NEC 23 AEC 20	Lousiana Superdome	Billy Johnson, Houston
1/17/77 AFC 24 NFC 14	Kingdome	
1/23/78 NFC 14 AFC 13	Tampa Stadium	Walter Payton, Chicago
1/20/70 NFC 13 AFC 7	LA Memorial Coliseum	Ahmad Rashad, Minnesota
		Chuck Muncie. New Orleans
		Eddie Murray, Detroit
		Kellen Winslow, San Diego
		Dan Fouts, San Diego
		Joe Theismann, Washington
		Mark Gastineau. NY Jets
		Phil Simms, NY Giants
		Bruce Smith, Buffalo
		Jerry Gray, LA Rams
1/3/91 AFC 23, NFC 21	Aloha Stadium	Jim Kelly, Buffalo
		Michael Irvin. Dallas
		Steve Tasker, Buffalo
		Andre Rison, Atlanta
2/5/95AFC 41. NFC 13	Aloha Stadium	
2/4/96NFC 20, AFC 13	Aloha Stadium	Jerry Rice, San Francisco
2/1/98AFC 29, NFC 24	Aloha Stadium	Warren Moon, Seattle
2/6/00NFC 51, AFC 31	Aloha Stadium	
2/4/01AFC 38, NFC 17	Aloha Stadium	Rich Gannon, Oakland
2/9/02AFC 38, NFC 30	Aloha Stadium	Rich Gannon, Oakland
2/13/05AFC 38, NFC 27	Aloha Stadium	Peyton Manning, Indianapolis
		Derrick Brooks, Tampa Bay
		Carson Palmer, Cincinnati
		Adrian Peterson, Minnesota
2/8/09NFC 30, AFC 21	Aloha Stadium	Larry Fitzgerald, Arizona



TARVARIS JACKSON **QB / #7**

HEIGHT 6-2 WEIGHT 225

DOB 4-21-83

COLLEGE ALABAMA STATE

ACQUIRED D2c (#64) FOR 2006 NFL 4th YEAR Vikings 4thyear

GAMES/STARTS (regular season, playoffs) 2006 (4/2), 2007 (12/12), 2008 (9/5, 1/1). Total-25/19, 1/1.

 Earned 1st career NFC Offensive Player of the Week award for 4-TD performance at Arizona (12/14/08) against the eventual NFC champions.

• Starting QB in upset road wins over Super Bowl XLII champion NY Giants in 2007 and NFC champions Arizona in 2008.

• Has taken part in the NFL's Take a Player to School Day in the past 2 seasons with local elementary school students.

OFF THE FIELD Majored in psychology at Alabama State...Participated in 2008 NFL's Take a Player to School day when he joined a Rosemount, MN youth on a day at school... Has career aspirations to coach or work with children to honor the coaches who helped mentor him throughout his youth... An avid cook, hosts barbecues during offseason workouts to promote team building...Name is pronounced TAH-vah-ris... Attended same high school, Sidney Lanier High in Montgomery, AL, as Packers legend Bart Starr...Son, Tarvaris, was born in September 2007.

HONORS NFC Offensive Player of the Week, FedEx Air Player of the Week at Arizona (12/14/08).

PRO Helped Vikings play well late in the 2008 season and seal the NFC North Division title, the 1st Division title since 2000 ... Went 2-1 as a starter in the final 3 regular-season games of 2008...Named NFC Offensive Player of the Week and FedEx Air Player of the Week for performance at Arizona (12/14/08), throwing 4 TDs against the eventual NFC Champions...A dual threat with his legs and arm, accounting for 24 career TDs, 20 through the air and 4 on the ground ... Posted wins against Super Bowl XLII champion NY Giants and AFC Championship participants San Diego during the 2007 season ... Ranked 2nd in completion percentage among his rookie classmates at 58.0%, trailing only Jay Cutler's 59.1%....Joined Vince Young and Matt Leinart as the only 3 rookie QBs to throw and rush for TDs on the season...Ran for a TD and threw for a pair of TDs in 2006... Started 1st career game at Green Bay (12/21) on an NFL Network Thursday Night Football game ... Was the 5th QB selected in the 2006 NFL Draft...Only the 2nd player ever drafted from Alabama State by the Vikings.

ACTION JACKSON

Vikings QB Tarvaris Jackson led the Vikings to 2 wins late in the 2008 regular season to seal the NFC North title and showed his talents through the air and on the ground. Against Atlanta (12/21/08), he ran for 76 yards, the 3rd-best rushing day by a Vikings QB in team history. The week before in a win over eventual NFC Champion Arizona, Jackson earned NFC Offensive Player of the Week with a 4-TD passing day. In his career, Jackson has rushed for 4 TDs.

RUSHING	YARDS	IN A	GAME	BY	VIKINGS	QBs
PLAYER						

1 ENTEN	
Fran Tarkenton vs. LA Rams (11/5/61)	99
Daunte Culpepper vs. Detroit (10/14/01)	83
Tarvaris Jackson vs. Atlanta (12/21/08)	76
Wade Wilson vs. Washington (12/26/87)	75

2008 Helped Vikings late-season surge that sealed the NFC North title for the club...Posted 2-1 record as a starter in the final 3 games of the regular season and started NFC Wild Card Playoff game vs. Philadelphia (1/4/09), his 1st career playoff game... Named the NFC Offensive Player of the Week and FedEx Air Player of the Week for the 1st time in his career for performance at Arizona (12/14) when he threw 4 TDs and posted a career-best 135.5 passer rating...Connected with WR Bobby Wade for a 59-yard TD pass, his longest of the season, at Arizona (12/14)... Threw 2 TD passes to TE Visanthe Shiancoe and tied for the team-high with 76 rushing yards vs. Atlanta (12/21), notching the 3rd-most rushing yards in a game by a Vikings QB in team history...Led a Vikings 4th-quarter comeback to win game at Detroit (12/7), entering the game late in the 2nd guarter after starter Gus Frerotte was injured...Entered the 4th guarter trailing 10-13 and hit Shiancoe for the go-ahead TD with 11:22 remaining in the game...Started opening 2 games of the season at Green Bay (9/8) and vs. Indianapolis (9/14).

2007 Guided the Vikings offense to the #13 ranking in the NFL, a jump from #23 in 2006...Took over starting job and notched an 8-4 record in his 12 starts, with 2 of the losses coming in overtime games...Had a 7-3 record in his final 10 starts of the season...Key element to the Vikings 5-game win streak in November and December that raised the record to 8-6, converting 70.5% of his passes in that 5-game stretch...Battled through injuries that forced him to miss 4 games during the season... Led NFC QBs with 3 rushing TDs on the season...Threw 3 TD passes of 60+ vards during the season to 3 different players and won all 3 games...Connected with RB Adrian Peterson for a 60-yard TD on Peterson's 1st career catch in the season opening win vs. Atlanta (9/9)...Hit WR Troy Williamson for a 60-yard TD at Chicago (10/14) and connected with WR Sidney Rice for a 60-yard TD at NY Giants (11/25), the big score coming on the 2nd play of the game...Set a Vikings record and matched an NFL record by converting a pair of 2-point conversions in the season finale at Denver (12/30), running in a pair of 2-pointers to cap a furious 4th-quarter comeback that forced the game to overtime... Connected on a season-long 71-yard pass to Robert Ferguson vs. Chicago (12/17) on Monday Night Football...Engineered a comeback win over Chicago (12/17) in his 1st Monday Night Football start, fighting back from a 10-point 1st-half deficit... Posted 1st career game with no sacks or INTs in win at San Francisco (12/9)...Had season-best 139.2 passer rating at NY Giants (11/25) in an upset win over the eventual Super Bowl XLII Champions.


2006 Started final 2 games of the regular season, becoming only the 3rd Vikings rookie QB to start a game in franchise history, joining Fran Tarkenton and Tommy Kramer...Became the 1st rookie QB to start for the Vikings in 30 years when he opened Thursday Night Football game on NFL Network at Green Bay (12/21)...Threw 2 TDs- hitting Mewelde Moore on a 35-yard screen pass vs. NY Jets (12/17) and connecting with Travis Taylor vs. St. Louis (12/31)...Tied for the longest pass completion of the Vikings season with a 50-yard pass to Moore vs. St. Louis (12/31) ...Hit Clatrick Fason for his 1st career completion at Chicago (12/3) on a 4-yard pass.

COLLEGE Left school ranked 7th in Southwestern Athletic Conference history with 68 TD passes, despite playing only 3 seasons in the league and ranked 9th in SWAC history with 7,839

VADDS

yards...Ended ASU career ranked 2nd in TD passes and passing yards...Accounted for 79 career TDs (68 pass, 11 rush)...Threw a TD pass in final 16 straight games and in 19 of his final 20 games...Posted 6 career 300-yard passing games...Competed with Matt Jones for time at QB when both played for Arkansas before transferring to ASU...Earned 2nd-Team All-SWAC honors as a senior...Was tabbed as the SWAC Preseason Offensive Player of the Year...ASU's captain and offensive MVP during senior year... Threw for 2,941 yards, the 3rd-most in ASU history...Gained 3,226 yards of offense (2,941 passing/285 rushing), the 3rd-most in school history ... Threw 3+ TD passes in 7 of 11 games on the season and threw a TD in all 11 games...During junior season he guided the Hornets to SWAC title and a 10-2 mark, becoming only the 2nd QB in school history to lead a team to 10 wins... Named MVP of SWAC Championship VI and the Detroit Football Classic as a junior in 2004...In his ASU debut in 2003, led team to an 8-5 record, the SWAC Eastern Division title and a berth in SWAC Championship V...In 2002 he saw time in 8 games for the Razorbacks in his final season with the team...Started 1st career collegiate game at Auburn...Threw 1st career TD pass vs. South Florida...As a freshman in 2001, he played in 3 games for the Razorbacks before shoulder injury sidelined him...Granted medical redshirt for season...Made college football debut against UNLV in 2001 season opener.

PREP Played QB and DB at Sidney Lanier High in Montgomery, AL...Honorable-Mention All-State choice as a junior and senior... Helped team to 9-2 mark as a senior and served as team captain.



JACKSON'S NFL TOTALS

PASSING

Year	GP/GS	Att.	Comp.	Pct.	Yards	Yds/Att	TD	INT	LG	Sk/Yds	Rating
2006 (Minr	ı) 4/2	81	47	58.0	475	5.8	2	4	50	8/37	62.5
2007 (Minr	ı) 12/12	294	171	58.2	1,911	6.5	9	12	71	19/70	70.8
2008 (Minr	ı) 9/5	149	88	59.1	1,056	7.1	9	2	59t	14/97	95.4
Playoffs.	1/1	35	15	42.9	164	4.7	0	1	27	1/11	45.4
Totals	25/19	524	306	58.3	3,442	6.6	20	18	71	41/204	76.5

Record as Starter (regular/playoffs): 10-9/0-1; 0-2 in 2006, 8-4 in 2007; 2-3/0-1 in 2008.

RUSHING

Year	Att.	Yards	Avg.	LG	TD
2006	15	77	5.1	13	1
2007	54	260	4.8	32	3
2008	26	145	5.6	29	0
Playoffs	2	17	8.5	17	0
Totals	95	482	5.1	32	4

SINGLE-GAME CAREER HIGHS

Attempts41vs. Washington, 12/23/07
Completions25vs. Washington, 12/23/07
Passing Yards249vs. Chicago, 12/17/07
TD Passes4@ Arizona, 12/14/08
Long Pass71vs. Chicago, 12/17/07 (to Robert Ferguson)
Long TD Pass 60tvs. Atlanta, 9/9/07 (A. Peterson); @ Chicago, 10/14/07 (T. Williamson); @ NY Giants, 11/25/07 (S. Rice)
Highest QB Rating139.2@ NY Giants, 11/25/07
Rushing Attempts
Rushing Yards76vs. Atlanta, 12/21/08
Long Rush
Rushing TDs2vs. Washington, 12/23/07
2-Point Conversions@ Denver, 12/30/07 (2 rushing)

JACKSON	JACKSON'S CAREER GAME-BY-GAME (* starts)										
	NNESOTA	Att.	Comp.	Yards	Pct.	TD	INT	Lg	Sk/Yds	Rating	
12/3	at Chicago	4	3	35	75.0	0	0	24	1/0	101.0	
12/17	NY Jets	23	14	177	60.9	1	1	35t	0/0	81.2	
12/21	at Green Bay*	20	10	50	50.0	0	1	12	3/23	35.4	
12/31	St. Louis*	34	20	213	58.8	1	2	50	4/14	62.5	
Totals		81	47	475	58.0	2	4	50	8/37	62.5	
	NNESOTA	Att.	Comp.	Yards	Pct.	TD	INT	Lg	Sk/Yds	Rating	
9/9	Atlanta*	23	13	163	56.5	1	1	60t	0/0	75.1	
9/16	@ Detroit*	33	17	166	51.5	0	4	24	1/0	26.4	
9/23	@ Kansas City		NACTIVE								
9/30	Green Bay		NACTIVE								
10/14	@ Chicago*	23	9	136	39.1	1	0	60t	1/3	73.8	
10/21	@ Dallas*	19	6	72	31.6	0	0	21	3/7	44.1	
10/28	Philadelphia		NACTIVE								
11/4	San Diego*	12	6	63	50.0	0	0	19	0/0	65.6	
11/11	@ Green Bay		D NOT PLA								
11/18	Oakland*	22	17	171	77.3	0	1	16	3/15	79.9	
11/25	@ NY Giants*	12	10	129	83.3	1	0	60t	4/5	139.2	
12/2	Detroit*	24	18	204	75.0	2	1	35	1/4	110.4	
12/9	@ San Francisco*	25	16	163	64.0	1	0	23	0/0	95.9	
12/17	Chicago*	29	18	249	62.1	0	3	71	2/13	50.0	
12/23	Washington*	41	25	220	60.9	1	2	19	1/8	63.1	
12/30	@ Denver*	31	16	175	51.6	2	0	30	3/15	63.1	
Totals		294	171	1,911	58.2	9	12	71	19/70	70.8	
2008 MI	NNESOTA	Att.	Comp.	Yards	Pct.	TD	INT	Lg	Sk/Yds	Rating	
9/8	@ Green Bay*	35	16	178	45.7	1	1	24	1/10	59.0	
9/14	Indianapolis*	24	14	130	58.3	0	0	23	2/10	73.3	
9/28	@ Tennessee	1	0	0	0.0	0	0	0	0/0	0.0	
10/6	@ New Orleans	0	0	0	0.0	0	0	0	0/0	0.0	
11/13	@ Jacksonville	0	0	0	0.0	0	0	0	0/0	0.0	
12/7	@ Detroit	10	8	105	80.0	1	0	16	1/0	143.8	
12/14	@ Arizona*	17	11	100	C 4 7		0	501			
12/21				163	64.7	4	0	59t	3/6	135.5	
	Atlanta*	36	22	233	64.7 61.1	4	0	59t 31	3/6 3/38	135.5 98.5	
12/28	Atlanta* NY Giants*	36 26									
12/28 Totals			22	233	61.1	2	0	31	3/38	98.5	
	NY Giants*	26	22 16	233 239	61.1 61.5	2 1	0 1	31 54t	3/38 2/21	98.5 88.5	
Totals	NY Giants*	26	22 16	233 239	61.1 61.5	2 1	0 1	31 54t	3/38 2/21	98.5 88.5	
Totals PLAYOFF 1/4/09	NY Giants*	26 149	22 16 88	233 239 1,056	61.1 61.5 59.1	2 1 9	0 1 2	31 54t 59t	3/38 2/21 14/97	98.5 88.5 95.4	
Totals PLAYOFF 1/4/09	NY Giants* S Philadelphia*	26 149	22 16 88	233 239 1,056	61.1 61.5 59.1	2 1 9	0 1 2	31 54t 59t	3/38 2/21 14/97	98.5 88.5 95.4	PLAY
Totals PLAYOFF 1/4/09 JACKSON GAME vs. NY Je	NY Giants* S Philadelphia* I'S TOUCHDOWNS ets, 12/17/06	26 149 35	22 16 88 15	233 239 1,056 164	61.1 61.5 59.1 42.9	2 1 9 0	0 1 2 1	31 54t 59t 27	3/38 2/21 14/97 1/11	98.5 88.5 95.4 45.4	A. Moore
Totals PLAYOFF 1/4/09 JACKSON GAME vs. NY Je vs. St. Lo	NY Giants* S Philadelphia* I'S TOUCHDOWNS ats, 12/17/06	26 149 35	22 16 88 15	233 239 1,056 164	61.1 61.5 59.1 42.9	2 1 9 0	0 1 2 1	31 54t 59t 27	3/38 2/21 14/97 1/11	98.5 88.5 95.4 45.4 35 pass to M un, 3 pass to	VI. Moore T. Taylor
Totals PLAYOFF 1/4/09 JACKSON GAME vs. NY Je vs. St. Lo vs. Atlant	NY Giants* Philadelphia* VS TOUCHDOWNS sts, 12/17/06 usis, 12/31/06	26 149 35	22 16 88 15	233 239 1,056 164	61.1 61.5 59.1 42.9	2 1 9 0	0 1 2 1	31 54t 59t 27	3/38 2/21 14/97 1/11	98.5 88.5 95.4 45.4 35 pass to M un, 3 pass to 60 pass to A.	M. Moore T. Taylor Peterson
Totals PLAYOFF 1/4/09 JACKSON GAME vs. NY Je vs. St. Lo vs. Atlant @ Detroit	NY Giants* S Philadelphia* I'S TOUCHDOWNS ets, 12/17/06 ta, 9/9/07 ta, 9/9/07	26 149 35	22 16 88 15	233 239 1,056 164	61.1 61.5 59.1 42.9	2 1 9 0	0 1 2 1	31 54t 59t 27	3/38 2/21 14/97 1/11	98.5 88.5 95.4 45.4 35 pass to M un, 3 pass to 60 pass to A.	M. Moore T. Taylor Peterson 1 run
Totals PLAYOFF 1/4/09 JACKSON GAME vs. NY Je vs. St. Lo vs. Atlant @ Detroit @ Chicag	NY Giants* Philadelphia* VS TOUCHDOWNS sts, 12/17/06 usis, 12/31/06	26 149 35	22 16 88 15	233 239 1,056 164	61.1 61.5 59.1 42.9	2 1 9 0	0 1 2 1	31 54t 59t 27	3/38 2/21 14/97 1/11	98.5 88.5 95.4 45.4 35 pass to M un, 3 pass to 60 pass to A.	M. Moore T. Taylor Peterson 1 run illiamson
Totals PLAYOFF 1/4/09 JACKSON GAME vs. NY Je vs. St. Lo vs. Atlant @ Chicag @ NY Gia vs. Detroi	NY Giants* S Philadelphia* I'S TOUCHDOWNS ets, 12/17/06	26 149 35	22 16 88 15	233 239 1,056 164	61.1 61.5 59.1 42.9	2 1 9 0	0 1 2 1	31 54t 59t 27	3/38 2/21 14/97 1/11 1 r 	98.5 88.5 95.4 45.4 35 pass to A un, 3 pass to 60 pass to A. pass to T. W 	M. Moore T. Taylor Peterson 1 run illiamson o S. Rice o S. Rice
Totals PLAYOFF 1/4/09 JACKSON GAME vs. NY Je vs. St. LC vs. Atlant @ Detroit @ Chicag @ NY Gia vs. Detro @ San Fr	NY Giants* S Philadelphia* I'S TOUCHDOWNS ets, 12/17/06 a, 9/9/07 b, 9/16/07 10, 10/14/07 ntls, 11/25/07 ancisco, 12/9/07 ancisco, 12/9/07	26 149 35	22 16 88 15	233 239 1,056 164	61.1 61.5 59.1 42.9	2 1 9 0	0 1 2 1	31 54t 59t 27	3/38 2/21 14/97 1/11 1/11	98.5 88.5 95.4 45.4 35 pass to N un, 3 pass to 60 pass to A. 0 pass to T. W vade, 2 pass to R. I 9 pass to R. I	M. Moore T. Taylor Peterson 1 run illiamson o S. Rice o S. Rice Ferguson
Totals PLAYOFF 1/4/09 JACKSON GAME vs. NY Je vs. NY Je vs. Atlant @ Detroil @ Chicag @ NY Gie vs. Detro @ San Fr vs. Wash	NY Giants* S Philadelphia* FS TOUCHDOWNS ets, 12/17/06 t, 9/16/07 o, 10/14/07 nts, 11/25/07 ancisco, 12/9/07 ington, 12/20/7 ington, 12/20/7	26 149 35	22 16 88 15	233 239 1,056 164	61.1 61.5 59.1 42.9	2 1 9 0	0 1 2 1	31 54t 59t 27	3/38 2/21 14/97 1/11 1/11 6 pass to B. V 2 pass to J. Kl	98.5 88.5 95.4 45.4 35 pass to N un, 3 pass to A 	M. Moore T. Taylor Peterson 1 run illiamson o S. Rice o S. Rice Ferguson un, 1 run
Totals PLAYOFF 1/4/09 JACKSON GAME vs. NY Je Vs. St. LC vs. Atlant @ Detroi @ Chicag @ NY Gia vs. Detro @ San Fr vs. Wash @ Denve	NY Giants* S Philadelphia* I'S TOUCHDOWNS ets, 12/17/06 a, 9/9/07 b, 9/16/07 10, 10/14/07 ntls, 11/25/07 ancisco, 12/9/07 ancisco, 12/9/07	26 149 35	22 16 88 15	233 239 1,056 164	61.1 61.5 59.1 42.9	2 1 9 0	0 1 2 1	31 54t 59t 27	3/38 2/21 14/97 1/11 	98.5 88.5 95.4 45.4 35 pass to A 	M. Moore T. Taylor Peterson 1 run illiamson o S. Rice o S. Rice Ferguson un, 1 run B. Wade
Totals PLAYOFF 1/4/09 JACKSON GAME vs. NY Je vs. St. Lc vs. Atlant @ Detroil @ Chicag @ NY Gie vs. Detro @ San Fr vs. Wash @ Denve @ Green @ Detroil	NY Giants* S Philadelphia* VS TOUCHDOWNS ets, 12/17/06 philadelphia* IVS TOUCHDOWNS ets, 12/17/06 philo, 12/23/07 philo, 10/14/07 philo, 10/14/07 philo, 12/23/07	26 149 35	22 16 88 15	233 239 1,056 164	61.1 61.5 59.1 42.9	2 1 9 0	0 1 2 1	31 54t 59t 27 	3/38 2/21 14/97 1/11 1/11 6 pass to B. Va 2 pass to J. Kl vass to B. Wat	98.5 88.5 95.4 45.4 35 pass to N un, 3 pass to 60 pass to A. 9 pass to T. W 0 pass to R. I einsasser, 6 m le, 22 pass to R. I einsasser, 6 m le, 22 pass to V. i	M. Moore T. Taylor Peterson 1 run illiamson o S. Rice o S. Rice Ferguson un, 1 run B. Wade o S. Rice Shiancoe
Totals PLAYOFF 1/4/09 JACKSON GAME vs. NY Je vs. St. LC vs. Atlant @ Detroit @ Chicag @ NY Gia vs. Detro @ San Fr vs. Wash @ Derve @ Green @ Detroit @ Arizon	NY Giants* S Philadelphia* I'S TOUCHDOWNS ats, 12/17/06 at, 9/9/07 b, 9/9/07 b, 9/9/07 b, 10/14/07 b, 10/14/07 b, 10/14/07 b, 10/14/07 b, 10/14/07 b, 12/23/07 b, 12/2	26 149 35	22 16 88 15	233 239 1,056 164	61.1 61.5 59.1 42.9	2 1 9 0	0 1 2 1 9 9 9 8 5 5 5 5 5 5 5 5 5 5 5 5 5 5 5 5	31 54t 59t 27 27 22 22 22 22 22 22 22 22 22 22 22	3/38 2/21 14/97 1/11 1/11 6 pass to B. V 2 pass to J. Kl vass to B. War ass to C. Tayl	98.5 88.5 95.4 45.4 35 pass to M 45.4 	M. Moore T. Taylor Peterson 1 run illiamson o S. Rice Ferguson un, 1 run B. Wade o S. Rice Shiancoe B. Wade

vs. NY Giants, 12/28/08.....



GAMES/STARTS (regular season, playoffs) 2008 (PS). Total- 0/0.

 The 1st Jackson State player the Vikings have drafted since DE Fernando Smith in the 2nd round of 1994 Draft.

 Married before his junior year of college to high school sweetheart, Kassy.

OFF THE FIELD Majored in health education at JSU... Brother, James, played football at Arkansas-Pine Bluff...Married before his junior year at JSU to high school sweetheart, Kassy... Couple is expecting their 1st child in summer 2009...Enjoys playing saxophone, an instrument he picked up in junior high... Is the youngest of 8 children...Aspires to go into the physical therapy or medical field after football...Has worked as a youth mentor through Urban Suns Community Development in his hometown of Gary, IN.

PRO Had impressive 2009 offseason in the weight room and on the field...Spent entire 2008 season on the Vikings practice squad...Hard work in the Vikings strength and conditioning program added muscle to his frame during his rookie season...The 1st Jackson State player drafted since 2000 when WR Sylvester Morris was a 1st-round choice by Kansas City.

2008 Spent entire regular season and Wild Card Playoff week on Vikings practice squad...Signed to Vikings practice squad following final roster cuts to 53 players after preseason action... Saw time during preseason at WR and as a return man...Acquired with 2nd pick by team in the 6th round (#193 overall) in 2008 and was part of 5-member draft class, tied for the smallest in Vikings history with the 2009 class.

COLLEGE Helped lead Tigers to Southwest Athletic Conference title as a senior, completing dramatic turnaround by a JSU program that went 2-9 in 2005 and improved to 8-4 in 2007...Started every game he played over his final 3 seasons at JSU...Was the 1st player from a Mississippi college drafted in 2008...Had career-high 199 receiving yards against Southern as a junior on 7 catches...Played 1st college game against Alabama State and future Vikings QB Tarvaris Jackson on 10/9/04.

PREP Named All-State as a senior at William A. Wirt High in Gary, IN...Caught 20 TDs in 8 games as a senior.



GAMES/STARTS (regular season, playoffs) 2008 (16/7, 1/0). Total- 16/7, 1/0.

· Started opening 7 games of his rookie season in 2008.

Notched 1st career INT and FR on Monday Night Football at New Orleans (10/6/08).

• Was the 2nd safety drafted in 2008, the highest-drafted safety by the Vikings since Orlando Thomas in 1995.

OFF THE FIELD Earned bachelor's degree in management information systems (MIS) and is working on MBA at Arkansas State...Mother, Patricia, was a track and field All-America at Arkansas...Given name is Marcellous Tyrell Johnson...Name is pronounced Ty-rell...Grew up in same area of rural Cleveland County, Arkansas as Vikings DT Kevin Williams...Active with Fellowship of Christian Athletes and frequently speaks to youth and student groups...The 1st NFL player from tiny Rison High in Rison, AR, a town of 1,300...Active in youth mentoring in his hometown through school visits.

PRO Was the only Vikings rookie to start a game in 2008, opening the opening 7 contests of the season opposite Darren Sharper in the defensive backfield in place of injured S Madieu

Williams...The Vikings 1st draft pick in 2008 after trading the 1st-round pick (#17) as part of the Jared Allen deal with Kansas City...The 2nd 5 drafted in 2008...The highest-drafted S in Vikings history since Orlando Thomas in 1995 (#43) overall...The 2nd player drafted by the Vikings out of Arkansas State, joining DB Joe Hollimon in 1975, an 8th-round choice (#207 overall) who did not make the roster.

2008 Played in all 16 games as a rookie earning starts in the opening 7 contests...Tallied 5 tackles (4 solo) in his 1st career playoff game vs. Philadelphia (1/4/09) in NFC Wild Card game... Recorded both of his takeaways on Monday Night Football at New Orleans (10/6), picking off NFL Offensive Player of the Year Drew Brees and recovering a Reggie Bush fumble for 7 yards...Led all Viking DBs with a season-high 8 tackles vs. Carolina (921) in just his 3rd career game...Chipped in with 6 special teams tackles on the year...Started and played in 1st career game on Monday Night Football in season opener at Green Bay (9/8) and recorded 2 tackles.

COLLEGE Selected to play in Hula Bowl all-star game after his senior season...Named Sun Belt Conference Defensive Player of the Year in 2007...Earned All-SBC 1st-Team honors in 2005, 2006 and 2007 while being tabbed as a 2nd-Team honoree as a freshman in 2004...Made Freshman All-America team in 2004... Started all 46 games he played at ASU...Notched 13 career INTs... Helped team to 2005 SBC title and a berth in New Orleans Bowl.

PREP Helped Rison High to undefeated state championship in football as a senior...Tabbed as an All-State honoree as a

JOHNSON'S NFL TOTALS

 seniorStarted on basketball team that won state title in 2000
 Participated in track and field.

		Tackl	es								Special
Year	GP/GS	Solo	Asst.	Total	Sacks	INTs	PBU	TFL	QBH	FF/FR	Teams
2008 (Minn)	16/7	19	10	29	0.0	1 (0)	4	0.0	1	0/1	6
Playoffs	1/0	4	1	5	0.0	0	0	0.0	0	0/0	0
Total	16/7	19	10	29	0.0	1 (0)	4	0.0	1	0/1	6
Playoffs	1/0	4	1	5	0.0	0	0	0.0	0	0/0	0

SINGLE-GAME CAREER HIGHS

Tackles	8	vs. Carolina, 9/21/08
Solo Tackles	5	vs. Carolina, 9/21/08
QB Hurry	1	@ New Orleans, 10/6/08
Fumble Recovery	1	@ New Orleans, 10/6/08
Interception	1	@ New Orleans, 10/6/08
Pass Defensed	1	4 times, last @ Chicago, 10/19/08

JOHNSON'S INTERCEPTIO	N	
GAME	QB	INT (YDS)
@ New Orleans, 10/6/08	Drew Brees	1 (0)
JOHNSON'S FUMBLE RECO)VERY	
GAME		
UAIVIE		FR (YDS)



GAMES/STARTS (regular season, playoffs) 2003 (13/0-StL), 2004 (9/5, 2/2-StL), 2005 (15/9-StL), 2006 (16/16-StL) 2007 (3/0-Chi), 2008 (2/0, 1/0-Minn.; 6/0-Jax). **Total**-64/30, 3/2 (53/30, 2/2-StL, 3/0-Chi, 6/0-Jax, 2/0, 1/0-Minn.).

• Former 1st-round draft pick (#12) by St. Louis in 2003.

• Standout Penn State star was named Defensive Lineman of the Year in the Big Ten as a senior.

OFF THE FIELD Holds degree in rehabilitation services education...Known by his nickname, Griz...Teammates in Chicago with Vikings WR Bernard Berrian...Active during his NFL career with adoption charities....Has donated to Beyond the Burroughs, a scholarship program for New York City students... Works with Youth Lifeline Football camp in St. Louis, where he makes his offseason home...Owns real estate company that creates affordable home-ownership opportunities through redevelopment and new home construction in St. Louis.

PRO Former 1st-round pick gives Vikings depth behind Pro Bowlers Pat Williams and Kevin Williams...Originally the #12 overall pick in the 2003 Draft by St. Louis...Re-signed by Vikings as a free agent during 2009 offseason after seeing time in the 2008 Vikings final 2 regular season games and the Wild Card Playoff game...Spent opening 4 seasons of his NFL career with St. Louis before going to Denver in trade on 6/8/07...Released by Broncos on 9/1/07 following 2007 training camp and signed with Chicago for the final 3 games of season, joining team on 12/11/07...Joined Jacksonville as a free agent on 3/5/08...Released by Jaguars in the week following the Vikings-Jags game on 11/23...Signed by Vikings on 12/3/08 in week leading to game at Detroit.

2008 Played in final 2 regular season games and the Wild Card playoff game for the Vikings, factoring into the defensive line rota-

tion heavily after Pat Williams injury sidelined him for the final 3 weeks of the season...Signed by Vikings on 12/3 after his release by Jacksonville...Played in 6 games for the Jaguars before his release...Notched 1.0 sack, 8 tackles and 7 QB hurries during his 6 contests...Played in Jacksonville under former Vikings Pro Bowl LB and Jags head coach Jack Del Rio.

2007 Played in 3 games for Chicago at the end of the season after signing as a free agent on 12/11/07...Acquired by Denver in trade with St. Louis on 6/8/07 but released following training camp.

2006 Started all 16 games at NT for the Rams...Notched Ione sack of the season in the regular-season finale at Minnesota (12/31) when he caught Tarvaris Jackson...Posted career-best 55 tackles on the season.

2005 Started 9 of 15 games he played for the Rams and posted career-best 3.0 sacks on the season...Started opening 9 games of the season...Had career-high 2.0 sacks at Arizona (9/18) against kurt Warner...Had a sack and 6 tackles vs. New Orleans (10/23).

2004 Rebounded from foot injury to come on as a full-time starter late in the season...Inactive for opening 7 games of season...Helped Rams advance to Divisional Round of NFC Playoffs, starting the Wild Card game and Divisional game...Started 1st career game vs. San Francisco (12/5) and had 6 tackles.

2003 Selected with 12th overall pick in the Draft by Rams... Played in 13 games as a rookie...Saw action in 1st game at Seattle (9/21) where he played special teams...Blocked a Todd Peterson PAT try at San Francisco (11/2)...Had season-high 5 tackles vs. Baltimore (11/9). **COLLEGE** Tabbed as an All-America by Walter Camp Foundation, *The Sporting News* and was named the Big Ten Defensive Lineman of the Year...All-Big Ten 1st-Team honoree as a senior and Honorable Mention as a junior. **PREP** Attended Roosevelt High in Yonkers, NY...Earned High School Heisman presented by the Downtown Athletic Club...Was part of 12-0 state championship team as a junior.

KENNEDY'S NFL TOTALS

	Tackl	es							
Year GP/GS	Solo	Asst.	Total	Sacks	INTs	PBU	TFL	QBH	FF/FR
2003 (StL) 13/0	8	2	10	0.0	0	0			0/0
2004 (StL) 9/5	16	15	31	0.0	0	1			0/0
Playoffs 2/2	6	3	9	1.0	0	0			0/0
2005 (StL) 15/9	26	27	53	3.0	0	0			1/0
2006 (StL) 16/16	32	23	55	1.0	0	0			1/2
2007 (Chi) 3/0	2	1	3	0.0	0	0			0/0
2008 (Jax) 6/0	4	4	8	1.0	0	0		7	0/0
(Minn) 2/0	2	2	4	0.0	0	0	0.0	0	0/0
Playoffs 1/0	0	0	0	0.0	0	0	0.0	0	0/0
Total 64/30	90	74	164	5.0	0	1	0.0	7	2/2
Playoffs 3/2	6	3	9	1.0	0	0	0.0	0	0/0

SINGLE-GAME CAREER HIGHS

Tackles	6n	nany times	s, last @ Carolina, 11/19/06
Sacks2	.0@	Arizona,	9/18/05
Forced Fumble	.1@	Arizona,	9/18/05
Fumble Recovery	.1	s. Seattle,	10/15/06; @ Carolina, 11/19/06
Blocked PAT	.1@	San Fran	icisco, 11/2/03

KENNEDY'S SACKS		
GAME		
@ Seattle, 1/8/05*	. Matt Hasselbeck	1.0
@ Arizona, 9/18/05	. Kurt Warner	2.0
vs. New Orleans, 10/23/05	. Aaron Brooks	1.0
@ Minnesota, 12/31/06	. Tarvaris Jackson	1.0
@ Detroit, 11/9/08	Drew Stanton	1.0
TOTALS		6.0
*playoffs		

BROTHERS IN ARMS

A number of Vikings players and coaches have brothers who also have been involved, or are currently involved in football at a high level. Some of the most notable are:

The Abdullahs

Vikings S Husain Abdullah's older brother Hamza is currently a DB with the Cleveland Browns. Hamza joined the Browns after 4 seasons as a teammate of Vikings CB Karl Paymah in Denver.

The Bootys

2nd-year QB John David Booty has a pair of older brothers that earned success on the gridiron. Josh, also a QB, was drafted by the Seattle Seahawks in 2001 and then spent time with the Browns and Oakland Raiders. A second Booty brother, Abram, played WR receiver at LSU and Valdosta State as a collegian. **The Brinkleys**

Vikings 5th-round draft pick Jasper Brinkley (pictured right) has a twin brother, Casper (pictured left), whom he was team-



mates with at South Carolina and is a defensive lineman with the Carolina Panthers were he spent 2008 on the practice squad. The Hendersons

LBs E.J. and Erin Henderson are the Vikings most obvious set of brothers. The Hendersons were actually never teammates before the 2008 season, as E.J. is 6-years Erin's senior. Erin however followed in E.J.'s footsteps by attending the University of Maryland. The Herrons

Vikings LB David Herron, also has a younger playing top-level ball. Daniel Herron is entering his junior season and is projected to be the starting RB at Ohio State, after serving as the backup to All-American Chris Wells. **The Monres**

Vikings WR Nick Moore followed his big brother Lance to Toldeo University. Lance, 3-years Nick's senior, plays for the New Orleans Saints since 2005 and had a breakout season in 2008 with 5 TDs.

The Onatolus

2009 free agent acquisition Kenny Onatolu played LB alongside his twin brother Taiwo at the University of Nebraska-Omaha. Kenny spent 2007 and 2008 in the CFL with Edmonton is battling for a spot on the Vikings roster. Taiwo is coaching with his alma mater.



JIM KLEINSASSER TE / #40

HEIGHT 6-3 WEIGHT 272

DOB 1-31-77

COLLEGE NORTH DAKOTA

ACQUIRED D2 (#44) FOR 1999 NFL 11th YEAR Vikings 11th YEAR

GAMES/STARTS (regular season, playoffs) 1999 (13/7, 2/1), 2000 (14/8, 2/0), 2001 (11/11), 2002 (14/12), 2003 (16/16), 2004 (1/1), 2005 (16/16), 2006 (16/12), 2007 (16/10), 2008 (16/11, 1/1). **Total**- 133/104, 5/2.

• Named to USA Today's All-Joe Team in 2007 and 2008, honoring hard-working and under-recognized players.

• Ranks 2nd in team history for starts by a TE with 104 and 5th in Vikings history for catches by a TE with 164.

• Has paved the way for 5 of the 6 top single-season rushing marks in Vikings history, including Adrian Peterson's team-record and NFL-leading 1,760 yards in 2008.

• His 10 catches at St. Louis in 2003 are tied for the 2nd-most by a Vikings TE.

OFF THE FIELD Has worked extensively with the Make-A-Wish Foundation, serving with his wife at the annual banquet... Participates annually in the Epilepsy Foundation Clothing Drive... Participates at the North Dakota Special Olympics Games...Took part in the 2008 Minnesota Governor's Fishing Opener, spreading the message to young people about getting involved in the outdoors...Financial management major at UND...He and wife, Christa, have a son, Carter...Couple has a beagle, Vince...Avid icefisherman...Inducted to North Dakota High School Sports Hall of Fame in 2008...Grew up on a beef and crop farm his family still runs...Sister, Sheri, was a 2-time All-America basketball player at North Dakota.

HONORS 2007, 2008 USA Today All-Joe Team.

PRO Is the longest-tenured Vikings player, playing his 11th season with the club in 2009...Has earned a spot on the *USA Today* All-Joe Team in 2007 and 2008, honoring the NFL's overlooked and under-appreciated...Dominant blocker that was key to the Vikings ranking #1 in the NFL in rushing in 2007...Has been part of the NFL's #1-ranked rush offense 2 times during his



career- 2002 and 2007...Helped Adrian Peterson earn NFL Rookie of the Year honors in 2007 and set the NFL single-game rushing record with 296 yards vs. San Diego (11/4/07)...Only Steve Jordan (149) has started more games at TE than Kleinsasser's 104 for the Vikings...Key element in the Vikings ranking #1 in the NFL in offense for the 1st time in franchise history in 2003 and leading the NFL in rushing for the 1st time in 2002...Set career-highs in 2003 with 46 catches, 401 yards and 4 TDs... Ranked 3rd on team in catches in 2002 and 2003...Key element in leading Robert Smith to 1.000-vard seasons in 1999 and 2000. Michael Bennett in 2002, Chester Taylor in 2006 and Peterson in 2007 and 2008... Has blocked for a 1.000-vard runner in 6 of his NFL seasons...Has paved the way for 5 of the top 6 single-season rushing performances in Vikings history, Peterson's 1,760 yards in 2008, Smith's 1,521 yards in 2000, Peterson's 1,341 in 2007, Bennett's 1,296 in 2002 and Taylor's 1,216 in 2006...Helped the 2002 Vikings lead the NFL in rushing for the 1st time in team history...Made his 1st start in the NFL vs. Oakland (9/19/99) at FB... Drafted in the 2nd round (44th overall) of the 1999 NFL draft... Vikings traded picks 59, 73, and 163 to the Steelers to acquire Kleinsasser with the 44th pick.

2008 Helped Peterson become the 1st Vikings RB to lead the NFL in rushing with a team-record 1,760 yards and 10 games over the 100-yard mark...Led team to 1st NFC North title, the 1st time since 2000 winning a Divisional crown...Played in all 16 games for the 4th straight season...Caught 2 passes, 17 yards each, vs. Philadelphia (1/4/09) in Wild Card playoffs...Had season-long 34-yard catch vs. Detroit (10/12)...Earned spot on the USA Today All-Joe Team for the 2nd straight season.

2007 Powered the Vikings rushing attack that ranked #1 in the NFL and cleared the way for Rookie of the Year Adrian Peterson to lead the NFC in rushing and post the 2nd-best rushing season in team history with 1,341 yards...Named to **USA Today's All-Joe Team** for the 1st time in his career...Caught 26-yard pass vs. Chicago (12/17) on Monday Night Football, the 2nd-longest

TIGHT END TOUGHNESS

Jim Kleinsasser has made an impact in the Vikings record book despite being best known for his powerful blocking in the running game.

CAREER STARTS BY VIKIN	GS TEs
------------------------	--------

PLAYER, YEARS	STARTS
Steve Jordan	
Jim Kleinsasser	104
CAREER CATCHES BY VIKINGS TES	
PLAYER, YEARS	CATCHES
Steve Jordan, 1982-94	498
Jermaine Wiggins, 2004-06	
Stu Voigt, 1970-80	
Joe Senser, 1979-84	
Jim Kleinsasser, 1999-08	
CATCHES IN A GAME BY VIKINGS TES	
PLAYER, GAME	CATCHES
Joe Senser, vs. Green Bay (11/29/81)	11
Joe Senser, vs. NY Jets (12/26/82)	
Jim Kleinsasser. @ St. Louis Rams (11/30/03)	

BLAZING THE TRAIL

Jim Kleinsasser's blocking has been a key element to some of the best rushing days and seasons in Vikings history. The team has ranked #1 in the NFL in rushing twice in his career. Kleinsaser has led the way for 8 different Vikings backs to break the 100-yard mark 48 times including playoff action.

TOP VIKINGS RBs RUSHING SEASONS

	50110
PLAYER/SEASON/YDS	KLEINSASSER'S GAMES
Adrian Peterson, 2008; 1,760 yds	s16
Robert Smith, 2000; 1,521 yds	14
Adrian Peterson, 2007; 1,341 yds	s16
Michael Bennett, 2002; 1,296 yd	s14
Robert Smith, 1997; 1,266 yds	NA
Chester Taylor, 2006; 1,216 yds	

100-YARD RUSHERS BEHIND KLEINSASSER

PLAYER	
Adrian Peterson	
Robert Smith	
Michael Bennett	
Chester Taylor	
Mewelde Moore	
Onterrio Smith	
Moe Williams	
Artose Pinner	
*includes 1 playoff game	

pass of his career...Helped Peterson set new NFL record with 296 rushing yards vs. San Diego (11/4) and the 2nd-highest total in team history with 224 yards at Chicago (10/14)...Opened path for Viking rushing game to set team record with 2,634 yards, an average of 164.6 yards per game...Paved the way for Peterson to break the 100-yard rushing mark 6 times on the season and Taylor to achieve the feat 2 times, tying the Vikings record of 8 games with a 100-yard rusher during the season...Peterson (1,341) and Taylor (844) combined to set a new team record for rushing yards by a tandem with 2,165...Caught TD pass from Tarvaris Jackson vs. Washington (12/23) on NBC Sunday Night Football.

2006 Played in all 16 games and started 12...Opened holes for Chester Taylor to rush for 1,214 yards, the 4th-best single-season performance in team history...Helped Vikings RBs hit the century mark 5 times on the season with Taylor breaking the 100-yard mark in 4 games and backup Artose Pinner running for 100+ yards once during the season...Blocked as Pinner tied a Vikings record with 3 rushing TDs in his lone start of the season at Detroit (12/10) and ran for 125 yards for his 1st career 100-yard game... Caught season-best 2 passes vs. Detroit (10/8).

2005 Battled back from knee surgery in 2004 to start all 16 games in 2005...Helped pave the way for Michael Bennett (1) and Mewelde Moore (2) to each break the 100-yard rushing mark on the season...Blocked lone career punt and 1st punt by a Viking since 2003 in regular-season finale vs. Chicago (1/1/06)...Notched season-high 42 yards receiving vs. Tampa Bay (9/11)...Had season-long 15-yard catch vs. Chicago (1/1/06)...Caught season-high 4 passes vs. Tampa Bay (9/11) and at Detroit (12/4)...Started all 16 games.

2004 Suffered season-ending knee injury in opener vs. Dallas (9/12)...Started game vs. Dallas (9/12), his 55th career start and caught a pair of passes for 24 yards with a long of 18...Placed on injured reserve on 9/22/04.

2003 Had career-best 46 catches, 401 yards and 4 TDs on the season...Key part in the Vikings ranking #1 in the NFL in total offense for the 1st time in team history...Started all 16 games for 1st time in his career...Helped pave the way for 3 different Vikings RBs to break the 100-yard mark in a game, Michael Bennett, Onterrio Smith and Moe Williams...Helped pave the way for 4 different Vikings to rush for 400+ yards on the season for the 1st time in team history, Williams (745), Smith (579), Bennett (447) and Daunte Culpepper (422)...Notched career-high 10 catches at St. Louis (11/30), the 2nd-highest total by a Vikings TE trailing

Joe Senser's 11 vs. Green Bay (11/29/81)...Had career-best 79 receiving yards at St. Louis (11/30) and had a season-long 19-yard catch at San Diego (11/9)...Tied for 2nd in the NFC among TEs with 4 TDs and tied for 4th in the NFL...Ranked 3rd on team in catches, yards and tied for 3rd in TD catches... Caught career-high 2 TDs vs. Chicago (9/14) on ESPN's Sunday Night Football, catching 3-yard and 11-yard scoring tosses from Culpepper...His 2-TD day vs. Chicago tied a Vikings record for TDs by a TE and is the 1st since Andrew Glover in 1998...Caught a 4-yard TD pass vs. Green Bay (11/2) and a 4-yarder vs. Kansas City (12/20), both from Culpepper.

2002 Was 3rd on the team with 393 receiving yards and tied for 3rd with 37 catches...Caught 1st career TD vs. Detroit (10/13) on a 1-yard pass from Daunte Culpepper in leading Vikings to 1st win of the season...Ran 6 times for 17 yards on the season...Helped Vikings lead the NFL in rushing for the 1st time in the 42-year history of the team...Team averaged 5.3 yards per carry, a Vikings record...Team ran for a team-record 26 TDs...Team set record with 2,507 rushing yards and broke old team record with 350 first downs...Had season-high 6 catches vs. Buffalo (9/15) and career-high 64 yards with career- long 39-yarder at Tampa Bay (11/3)...Caught a pass in every game he played...Set career high with 12 starts and tied career high with 14 games played.

2001 Scored 1st career TD on a 2-yard run vs. Green Bay (10/21)...Started all 11 games he played...Battled ankle injury that kept him out of 5 of the final 7 games of the season...Posted career-high 5 rushes for 20 yards vs. Green Bay (10/21), including a career-long 11-yard run...Hauled in 8 catches for 51 yards vs. Tampa Bay (9/30)...Came back from 4-game absence with ankle injury to start vs. Jacksonville (12/23)...Started at Green Bay (12/30) where he had a pair of carries for 10 yards before leaving the game with aggravated ankle injury.

2000 Helped open holes for Robert Smith to set the then-team record for single season rushing at 1,521 yards and run for a career-high 7 TDs...Played in 14 and started 8 games...Posted 1st NFL carry in season-opener vs. Chicago (9/3), finishing the day with 5 yards on 2 carries and 32 yards on 2 receptions with a 21-yarder...hactive for games at Dallas (11/23) and vs. Carolina (11/19) with hamstring injury...Notched 1st career special teams tackle vs. Tampa Bay (10/9) on Monday Night Football.

1999 Played in his 1st NFL game in season opener vs. Atlanta (9/12), lining up at TE, H-back and FB...Started his 1st game lined up at FB vs. Oakland (9/19) and caught his 1st pass, a 6-yard strike from Randall Cunningham...Started at FB vs. Dallas (11/8) after missing 3 games due to injury...After returning from injury, he helped Robert Smith average 102 yards-per-game and 4.9 yards-per-carry over the next 8 games...Made the position change from TE to FB during bye week practices leading up to the San Diego game (11/28) as well as changing jersey numbers from #85 to #40...Started at FB vs. Kansas City (12/12) and vs. Green Bay (12/20)...Caught a pass for 7 yards from Jelf George vs. Dallas (1/9/00) and blocked for Smith's team-playoff-record 140 yards rushing in the Vikings Wild Card Playoff win.

COLLEGE Ranks 9th on UND's career-record list with 1,314 yards receiving and 10th with 10 TDs...Is 1 of 3 players drafted by the Vikings from UND, joining Dave Osborn, 13th round, in 1965 and Ron Green, 9th round, in 1966...Senior year honors include being named consensus All-American and unanimous All-NCC 1st-team pick, Daktronics 1st-team All-America, Football Gazette 1st-team All-America, Gannett News Service 1st-team All-America (the only Division II player to be named)...Starter in the 1999 Senior Bowl...Team captain as a senior...Became the 1st Fighting Sloux player to start as a true freshman in the 1990s.

PREP A 2-time All-Region, All-State and Gatorade Circle of Champions North Dakota Player of the Year at rural Carrington High School...Participated in North Dakota Shrine and Montana-North Dakota All-Star games...All-Region and 2-time All-District in basketball...Won the state shot put title as a junior and senior and the AAU national shot put title...Won the state discus championship as a sophomore and senior.

KLEINSASSER'S NFL TOTALS

	RECEIVING					RUSHING					
Year GP/GS	No.	Yds.	Avg.	Lg	TD	No.	Yds.	Avg.	LG	TD	
1999 (Minn) 13/7	6	13	2.2	11	0	0	0	0.0	0	0	
Playoffs 2/1	1	7	7.0	7	0	0	0	0.0	0	0	
2000 (Minn) 14/8	10	98	9.8	21	0	12	43	3.6	7	0	
Playoffs 2/0	2	18	9.0	11	0	0	0	0.0	0	0	
2001 (Minn) 11/11	24	184	7.7	18	0	23	72	3.1	11	1	
2002 (Minn) 14/12	37	393	10.6	39	1	6	17	2.8	4	0	
2003 (Minn) 16/16	46	401	8.7	19	4	2	15	7.5	12	0	
2004 (Minn) 1/1	2	24	12.0	18	0	0	0	0.0	0	0	
2005 (Minn) 16/16	22	171	7.8	15	0	0	0	0.0	0	0	
2006 (Minn) 16/12	7	47	6.7	14	0	0	0	0.0	0	0	
2007 (Minn) 16/10	4	43	10.8	26	1	0	0	0.0	0	0	
2008 (Minn) 16/11	6	92	15.3	34	0	0	0	0.0	0	0	
Playoffs 1/1	2	34	17.0	17	0	0	0	0.0	0	0	
Total 133/104	164	1,466	8.9	39	6	43	147	3.4	12	1	
Playoffs5/2	5	59	11.8	17	0	0	0	0.0	0	0	

SINGLE-GAME CAREER HIGHS

Receptions	10@ St. Louis, 11/30/03
Receiving Yards	79@ St. Louis, 11/30/03
Long Reception	39at Tampa Bay, 11/3/02
Receiving TDs	2vs. Chicago, 9/14/03
Rushes	5vs. Green Bay, 10/21/01
Rushing Yards	20vs. Green Bay, 10/21/01
Long Rush	12vs. San Francisco, 9/28/03
Rushing TD	1vs. Green Bay, 10/21/01

KLEINSASSER'S TOUCHDOWNS

GAINE	PLAT
vs. Green Bay, 10/21/01	2 run
vs. Detroit, 10/13/02	1 pass from D. Culpepper
vs. Chicago, 9/14/03	
	11 pass from D. Culpepper
vs. Green Bay, 11/2/03	4 pass from D. Culpepper
vs. Kansas City, 12/20/03	4 pass from D. Culpepper
vs. Washington, 12/23/07	2 pass from T. Jackson

HELLO CLEVELAND

The Vikings visit Cleveland for the 1st regular season game on the shores of Lake Erie in the new Browns stadium and since the franchise returned to one of the founding cities of the League in 1999. The Vikings hold the distinction of playing the 1st game in the newly-minted Browns stadium in the 1999 preseason, facing off on 8/21/99. That game in 1999 featured only 1 current Viking- rookle TE Jim Kleinsasser, who had joined the Vikings as a 2nd-round draft pick out of the University of North Dakota.

The Vikings will make their first regular season visit to Cleveland Brown Stadium to open the 2009 season. However, the Vikings and Browns played the inaugural game inside the new stadium when they met in Week 3 of the 1999 preseason (8/21/99).

The Vikings have played 5 alltime regular-season games in Cleveland, going 3-2 in those matchups. The Vikings won the 1st-ever meeting in Cleveland, a 27-17 victory in 1965. The last visit to Cleveland was in 1989, an OT loss by the Vikings in the final road game of the season.

The Vikings made an impression on the NFL scene in 1969, winning the NFL title over the Browns



with a 27-7 victory in the NFL Championship game and advancing to Super Bowl IV. The game was the last NFL title tilt as the AFL-NFL merger occurred in 1970. Earlier in the 1969 season the Vikings took a 51-3 victory over the Browns, a mark that still stands as the largest margin of victory in Vikings history.

The 2009 season opener at Cleveland will be the 49th opener in Vikings history and only the 2nd time opening at Cleveland in team history. The 1983 Vikings won 27-21 on 9/4/83 to open the season. The teams have long-standing connections dating back to the start of the franchise. Vikings Personnel Consultant and former assistant coach Paul Wiggin was a star DE for the Browns from 1957-67, twice earning Pro Bowl honors and was inducted as a Cleveland Browns Legend in 2008. Vikings legend Jim Marshall began his NFL career in 1960 with the Browns, starting his infamous career-long 282-game streak, including 270 straight with the Vikings.





CHRIS KLUWE P/#5

HEIGHT 6-4 WEIGHT 215 Dob 12-24-81 College UCLA ACQUIRED W (SEA.) FOR 2005 NFL 5th YEAR VIKINGS 5thYEAR

GAMES/STARTS (regular season, playoffs) 2005 (15/0), 2006 (16/0), 2007 (16/0), 2008 (16/0, 1/0). **Total**- 63/0, 1/0.

• Set Vikings records with a 47.6-yard gross punting average and 33 punts of 50+ yards in 2008.

 Earned NFC Special Teams Player of the Month in September 2005, the only rookie in Vikings history to win a Player of the Month award.

OFF THE FIELD Known for his Guitar Hero skills, the game inspired him to learn to play guitar and he now plays bass guitar in a band...Married to Isabel, the couple has a daughter, Olivia...Political science and history major...Played at UCLA when RB coach Eric Bieniemy was on staff...Has taken his Guitar Hero talents and uses them for a good cause, hosting charity tournaments playing the video game...Avid paintball player.

HONORS 2008 USA Today All-Joe Team...NFC Special Teams Player of the Month in September 2005.

PRO In 4 seasons, has already etched his name into the Vikings record book in several areas, including top single-season gross average (47.6 in 2008), 50-yard punts in a season (35 in 2008), 50-yard punts in a game (6 at Tennessee and vs. Detroit in 2008) and gross punting average in a game (57.5 at Detroit in 2007)...Owns Vikings career record with 100 punts of 50+ yards...Agreed to long-term contract extension with Vikings in October 2007...Converted fake FG for a 1st-down vs. Detroit (12/2/07), hitting Jeff Dugan with a shoved pass for a 27-yard gain...Came to the Vikings as a virtual unknown in 2005 when he



was claimed off waivers after being released by Seattle...Holder for FGs and PATs.

2008 Recognized by USA Today with a spot on the All-Joe Team, honoring players whose work goes largely unnoticed... Set team records for gross average in a season at 47.6, breaking a team mark that stood since 1964, and set mark for 50-yard punts in a season with 35...Boomed 6 punts of 50+ yards to set single-game Vikings record at Tennessee (9/28) and vs. Detroit (10/12)...Served as the holder for K Ryan Longwell's team-record-setting 6 FGs of 50+ yards during the season.

2007 Set team records for punts inside the 20 with 34 and booted then-team-record 29 punts of 50+ yards...Had career-best season with a gross average of 44.7 and net average of 37.0, both ranking in the top 5 in Vikings history for a season...Ranked 3rd in the NFL for punts inside the 20 with 34...Tied a team record and set a career-high by landing all 5 punts inside the 20 is season opener vs. Atlanta (9/9)...Set a Vikings record for single-game gross punting average at 57.5 yards (4-230 yds) at Detroit (9/16)...Boomed longest punt of career, a T0-yarder, at Kansas City (9/23)...Held on Ryan Longwell's 55-yard game-winning FG at Chicago (10/14) as time expired, the longest FG of his career and the 2nd-longest overall FG in Vikings history...Completed 1st career pass attempt on a fake FG vs. Detroit (12/2), hitting Jeff Dugan for a 27-yard gain and a 1st down.

2006 Punted 93 times on the season, a team record...Booted 3 punts of 50+ yards and landed 3 punts inside the 20 vs. Carolina (9/17)...Also flipped the ball on a fake field goal to K Ryan Longwell, who then connected with Richard Owens on a 16-yard TD pass...Punted 4 times and landed all of them inside the 20 at Buffalo (10/1)...Hit 3 punts of 50+ yards on Monday Night Football vs. New England (10/30), including a 61-yarder...

Lotsa Leg

Chris Kluwe's booming punts have left their mark in the Vikings record book and he ranks among the NFL's all-time best in punting average for his career.

NFL CAREER GROSS PUNTING AVERAGE	
PLAYER, SEASONS	GROSS AVG.
Shane Lechler, 2000-08	46.8
Donnie Jones, 2004-08	
Sammy Baugh, 1937-52	45.1
Mat McBriar, 2004-08	
Tommy Davis, 1959-69	
Chris Kluwe, 2005-08	44.5
VIKINGS PUNTS OF 50+ YARDS IN A CAREE	R
PLAYER	50+ PUNTS
Chris Kluwe	
Greg Coleman	
VIKINGS PUNTS OF 50+ YARDS IN A SEASO	N
PLAYER	50+ PUNTS
Chris Kluwe, 2008	33
Chris Kluwe, 2007	
Chris Kluwe, 2006	22
Mitch Berger, 2000	22

Followed that up the next week with 4 punts of 50+ yards vs. Green Bay (11/12) and had a season-best 41.9 net average... Booted 3 punts of 50+ yards at Detroit (12/10)...Posted a careerlong 68-yard punt vs. NY Jets (12/17).

2005 Led all NFL rookie punters...Ended rookie season ranked #2 in the NFC and #6 in the NFL with a gross average of 44.1 yards per punt...Boomed 15 punts of 50+ yards on the season with a season-high 3 in the opener vs. Tampa Bay (9/11)...Came on strong in his 1st NFL game vs. Tampa Bay (9/11)...Came on strong in his 1st NFL game vs. Tampa Bay (9/11) in the regular-season opener, booming a season-long 62-yarder and hit 4 punts for a 54.3 gross average and a 42.5 net average, the 2nd-best single-game average in team history (minimum 4 punts) and the best in Vikings history by a rookie...Named the NFC Special Teams Player of the Month for September, the 1st Vikings rookie to ever earn Player of the Month honors...Season-high 8 punts in win at NY Giants (11/16)...Season-high punting yardage came at Chicago (10/16) with 256 yards.

COLLEGE One of the top punters in college football as a senior...Selected as a 2004 finalist for the Ray Guy Award, presented to the top college punter...As a senior, had career-high 25 punts inside the opponent's 20 and averaged 43.4 yards per punt to rank 2nd in the PAC 10 and 14th in the nation...Set UCLA marks as a junior with 91 punts for 3,908 yards.

PREP Named to USA Today All-America team as a senior punter...A 1st-Team All-CIF honoree as a junior and senior... Connected on an Orange County and CIF-record 60-yard F6 as a senior vs. Loyola...Chosen to play in California-Texas Shrine Game and CaliFlorida Bowl.

KLUWED IN

Chris Kluwe broke a Vikings record that was set in 1964 for gross punting average in a season with a mark of 47.6 yards per punt, shattering the old record by over a full yard.

VIKINGS CAREER GROSS PUNTING AVERAGE PLAYER AV Chris Kluwe Harry Newsome. Mitch Berger	43.8
VIKINGS SEASON GROSS PUNTING AVERAGE PLAYER AV Chris Kluwe, 2008	
VIKINGS SINGLE-GAME GROSS PUNTING AVERAGE PLAYER AV Chris Kluwe at Detroit (9/16/07)	/ERAGE 57.5 55.8 54.3 54.0
VIKINGS CAREER NET PUNTING AVERAGE	/ERAGE

PLAYER	AVERAGE
Bobby Walden	38.2
Chris Kluwe	36.0

PUNTS INSIDE THE 20 BY VIKINGS

PLAYER, SEASON	INSIDE 20
Chris Kluwe, 2007	34
Greg Coleman, 1983	
Mike Saxon, 1994	
Chris Kluwe, 2006	

CAREER PUNTS INSIDE THE 20 BY VIKINGS

PLAYER	INSIDE 20
Greg Coleman	154
Mitch Berger	109
Chris Kluwe	102

KLUWE'S NFL TOTALS

n		M	T	11		n
Р	υ	IN			v	u

Year G	No	Yds	Avg	Opp. Ret	Yds	Net	ТВ	IN20	LG	Blk
200515	71	3,130	44.1	41	470	35.8	6	17	62	0
200616	93	3,934	42.3	50	485	35.6	7	28	68	0
200716	81	3,621	44.7	43	440	37.0	9	34	70	0
200816	73	3,473	47.6	42	624	35.0	13	23	62	1
Playoffs1	8	362	45.3	5	109	31.6	0	2	60	0
Total63	318	14,158	44.5	176	2,019	38.2	35	102	70	1
Playoffs 1	8	362	45.3	5	109	31.6	0	2	60	0

PASSING

Year	GP/GS	Att.	Comp.	Pct.	Yards	Yds/Att	TD	INT	LG	Sk/Yds	Rating
2007 (Minn)	16/0	1	1	100.0	27	27.0	0	0	27	0/0	118.8

SINGLE-GAME CAREER HIGHS

Punts	9	vs. Chicago, 11/30/08
Punting Yards	427	vs. Chicago, 11/30/08
Long Punt	70	@ Kansas City, 9/23/07
Gross Average	55.7	@ Detroit, 9/16/07
Net Average	44.2	vs. Houston, 11/2/08
Inside the 20	5	vs. Atlanta, 9/9/07
Pass Attempt	1	vs. Detroit, 12/2/07



 BENILEBER
 LB / #51

 HEIGHT 6-3
 WEIGHT 244

 DB 12-7-78
 ACQUIRED UFA (SD) FOR 2006

 COLLEGE KANSAS STATE
 VIKINGS 4thYEAR

GAMES/STARTS (regular season, playoffs) 2002 (16/14-SD), 2003 (16/16-SD), 2004 (16/16, 1/1-SD), 2005 (9/6-SD), 2006 (15/11), 2007 (16/10), 2008 (16/15, 1/1). Total-104/88, 2/2 (47/36, 1/1-Minn., 57/52, 1/1-SD).

• Starter on the NFL's #1-ranked rush defenses the past 4 seasons with San Diego in 2005 and Minnesota in 2006, 2007 and 2008.

· Tied for NFL lead with 4 fumble recoveries in 2008.

Native of South Dakota, joins fellow Vikings LB Chad Greenway as the NFL's only starters from the state.

OFF THE FIELD Vikings leader in the Tackle Influenza campaign with the University of Minnesota Children's Hospital and makes regular visits to the hospital as part of the Vikings Community Tuesday events...Was active in several community outreach programs during his Chargers tenure, helping raise funds for the San Diego Fire Department to purchase helicopters. a cause close to him as he was nearly evacuated from his home during the October 2003 wild fires that ravaged the area ... He and wife, Abby, had a daughter, Ames, in May 2008 ... Couple has a pair of Great Danes, Moose and Belle ... Parents, Al and Han, met while Al was stationed in Korea with the U.S. Army ... Father was Ben's high school principal at Vermillion High ... Brother, Jason, was an All-America RB at University of South Dakota in their hometown of Vermillion...Brother, Aaron, played baseball at Tennessee Tech...Joined a pair of other Chargers players who flew out to visit troops on the aircraft carrier USS Carl Vinson in January 2005...Holds bachelor's degree in business-general management from Kansas State.

HONORS 2002 All-Rookie team from *Pro Football Weekly* and *Football Digest*.

PRO Part of the NFL's #1-ranked rushing defense for 4 straight seasons in 2005-08, helping the Vikings become the 1st NFL team to lead the league in rushing defense 3 straight years for the 1st time since the 1970 AFL-NFL merger...Tied for Vikings sack lead in 2007 and matched career-high with 5.0...Is ranked tied for 7th in career sacks by a Vikings LB with 9.5 and ranks tied for 4th in Vikings history for sacks by a LB in a season with 5.0...St a Vikings record with the longest sack in team history by throwing Eli Manning for a 26-yard loss at NY Giants (11/25/07)...Has notched 21.5 career sacks...Part of Vikings defense in 2007 that

BEN'S THERE

Ben Leber's knack for being around the ball was proven again in 2008 as he set a career-high with 2 INTs and tied a Vikings record for the most passes defensed by a LB with 12, matching the total held by former Pro Bowler Matt Blair.

PASSES DEFENSED BY VIKINGS LBs IN A SEASON PLAYER, SEASON Ben Leber, 2008 Matt Blair, 1981 Jack Del Rio, 1994	12
2008 NFL FUMBLE RECOVERIES PLAYER, TEAM Ben Leber, Minnesota Calvin Pace, NY Jets Lamar Woodley, Pittsburgh	4

tied team record with 6 INT-return TDs and 8 overall defensive TDs...Joined the Vikings during 2006 offseason and helped the team's overall defense climb from #21 in the NFL in 2005 to #8 in 2006, the 1st time the team has been in the top 10 in total defense since 1994...Played a large role in the Vikings defense breaking several team records, including fewest rushing yards allowed in a season (985), fewest rushing yards allowed in a game (-3 at Detroit, 12/10/06), fewest rushing attempts in a game (6 vs. Arizona, 11/26/06) and fewest rushing 1st downs for a season (53)...The Vikings 985 rushing yards allowed ranks as the 2nd-lowest total in the NFL since the 1970 merger...Helped Chargers rank #1 in the NFL against the run in 2005, allowing 84.3 yards per game ... Stepped into starting lineup as a rookie and made an immediate impact, earning All-Rookie honors for the Chargers...Drafted in 3rd Round (#71) in 2002 by San Diego ... Had career-high 3.0 sacks of Texans QB David Carr on 9/15/02... His 3.0 sacks tied for the AFC single-game high in 2002, were the most by a rookie and tied Steelers' Joey Porter for most by a LB.

2008 Tied for NFL lead with career-best 4 fumble recoveries... Tied Vikings record for passes defensed by a LB with 12, matching the mark set by Matt Blair in 1981...Snared career-best 2 INTs on the season to tie for Vikings lead, grabbing a Kyle Orton pass vs. Chicago (11/30) in a Sunday Night Football contest and a Drew Brees attempt at New Orleans (10/6) on Monday Night Football... Ranked 4th on team and tied career-best with 88 tackles... Notched season-high 10 tackles vs. NY Giants (12/28) and sacked QB Eli Manning for the 2nd straight season.

2007 Tied for Vikings lead with 5.0 sacks to match his career best, a total that ranks as the 5th-best in Vikings history by a LB...Posted career-high 88 tackles and ranked 3rd among Vikings defenders...Had 1st career game with an INT and sack at Chicago (10/14) when he got both against Bears QB Brian Griese...Joined with fellow LB E.J. Henderson for 9.5 sacks, the 2nd-most sacks in team history by a LB duo, trailing Broderick Thomas (6.0) and Ed McDaniel (4.5) who combined for 10.5 in 1995...Set a Vikings record with the longest sack in team history by throwing Eli Manning for a 26-yard loss at NY Giants (11/25)...Recovered a fumble by Cowboys WR Patrick Crayton and returned it 10 yards before lateraling the ball to teammate Cedric Griffin who returned it 50 yards for a TD at Dallas (10/21)...Forced a fumble on Bears All-Pro return man Devin Hester vs. Chicago (12/17) on Monday Night Football in a Vikings win...Had career-high 10 tackles at Kansas City (9/23) and notched 3.0 tackles for loss.

2006 Bounced back from an ankle injury in 2005 to play in 15 games and start 10...Played a key role in the Vikings ranking #8 in the NFL in total defense, the 1st time since 1994 the team ranked in the NFL's top 10 in defense...Helped the team to a #1 ranking in rushing defense, holding opponents to 985 rushing vards on the season, a team record and the 2nd-lowest total in the NFL since the 1970 merger...Notched his 1st career INT and 1st career TD during the season...Sacked Brett Favre at Green Bay (12/21), his 1st sack against the future Hall of Famer...Snared his 1st career INT when he grabbed a Rex Grossman pass at Chicago (12/3)...Helped limit the Cardinals rushing attack vs. Arizona (11/26), allowing 6 rushing attempts, which tied an NFL record, and setting a career-high with 2 forced fumbles in the game... Notched a season-high 10 tackles vs. Green Bay (11/12)...Had a sack of Seahawks' QB Seneca Wallace at Seattle (10/22) that was recovered for a TD by DT Kevin Williams...Started vs. Detroit (10/8) and was part of a defense that allowed the Lions to rush for

16 yards, with only 8 coming from RBs, and recovered a QB Jon Kitna fumble in the end zone, scoring the Vikings' 2nd defensive TD of the season.

2005 Started 6 of the 9 games he played...Had 22 tackles, a pair of sacks and was 2nd among LBs with 4 tackles for loss...Had season cut short by foct injury that landed him on injured reserve...Was part of one of the biggest wins of the 2005 season when Chargers went into Gillette Stadium (10/2) and upended the Patriots 41-17 to snap the defending Super Bowl champions' 21-game home winning streak and notched a sack of Tom Brady in the game...Sacked Drew Bledsoe in season opener vs. Dallas (9/11) along with fumble recovery...Inactive for pair of games before going on injured reserve with foot injury on 11/30.

2004 Started all 16 games and the Wild Card playoff vs. NY Jets...Helped Chargers win the AFC West for the 1st time since 1994 and earn a playoff berth with a 12-4 regular season mark after going 4-12 in 2003...Posted career-high 9 tackles vs. Kansas City (1/2/05) in regular season finale...Made 7 tackles in playoff game vs. NY Jets (1/8/05)...Had sack of Brian Griese against Tampa Bay (12/12).

2003 Ranked 4th on team with career-best 75 tackles, including 64 solos...Had season-best 8 tackles at Cleveland (10/19) and matched that total at Detroit (12/7)...Posted 3.0 sacks on the season to rank 4th on team...Sacked Kyle Boller vs. Baltimore (9/21), caught Jake Plummer at Denver (11/16) and Rick Mirer vs. Dakland (12/28).

2002 Burst onto the scene as a rookie, starting 14 of the 16 games he played...Earned All-Rookie notice from *Pro Forbhall Weekly* and *Football Digest*...Led Chargers with 3 forced fumbles and ranked 3rd on team with 5.0 sacks...Earned 1st start in season opener at Cincinnati (9/8) and had a sack in the 34-6 win...Forced a pair of fumbles that were recovered for TDs by the Chargers...Jarred the ball loose from Rams WR Isaac Bruce that was returned 82 yards for a TD by fellow LB Donnie Edwards at St. Louis (11/10), the longest fumble return in Chargers histor....Forced a fumble on sack of David Carr, 1 of his career-best 3 on the day, vs. Houston (9/15) in the end zone that was recovered by DE Raylee Johnson for a Chargers TD...Notched last sack of the season vs. Denver (12/1) when he caught Steve Beuerlein.

LEBER A LEADER

Ben Leber's 5.0 sacks in 2007 tied for the team lead and ranked among the Vikings all-time best performances by a LB. The Vikings current LBs- Leber, Chad Greenway and E.J. Henderson have consistently put pressure on opposing QBs and play the pass as well as the run.

SACKS BY VIKINGS LBs IN A SEASON	
PLAYER, SEASON	SACKS
Ed McDaniel, 1998	7.0
Broderick Thomas, 1995	6.0
Matt Blair, 1981	6.0
Chad Greenway, 2008	5.5
Ben Leber, 2007	5.0
Dwayne Rudd, 1997	5.0
Matt Blair, 1983	5.0
Matt Blair, 1978	5.0

SACKS BY VIKINGS LBs IN A CAREER PLAYER

PLATEN	SAUNS
Matt Blair	
Ed McDaniel	20.5
Fred McNeill	
Roy Winston	11.0
E.J. Henderson	
Mike Merriweather	10.0
Dwayne Rudd	10.0
Ben Leber	9.5

CAOVO

COLLEGE Named All-Big 12 twice and served as team captain as a senior...Earned 3rd-Team All-America honors as a senior by Associated Press...Ranked 5th in career tackles for loss when he left KSU...Ended career with 216 tackles, 13.5 sacks and 46 tackles for loss.

PREP Chosen to play in North Dakota-South Dakota All-Star game as a senior...Earned All-USA honors from *USA Today* and was a *Parade Magazine* All-America at Vermillion (SD) High...All-State honore as a junior and senior...Academic All-State choice and honor roll student throughout high school...Ran sprints on track team.



Ben and Abby Leber have been leaders in Vikings community outreach in recent years, working closely with the University of Minnesota Children's Hospital and with the Vikings Tackle Influenza initiative to provide flu shots.

LEBER'S NFL TOTALS

	Tack	es								Special
Year GP/GS	Solo	Asst.	Total	Sacks	INTs	PBU	TFL	QBH	FF/FR	Teams
2002 (SD) 16/14	40	9	49	5.0	0 (0)	1			3/0	3
2003 (SD) 16/16	64	11	75	3.0	0 (0)	1			1/0	0
2004 (SD) 16/16	47	11	58	2.0	0 (0)	1	3.0		0/1	2
Playoffs1/i	5	2	7	0.0	0 (0)	0	0.0		0/0	0
2005 (SD) 9/6	18	4	22	2.0	0 (0)	1	4.0		0/1	0
2006 (Minn) 15/11	38	20	58	3.0	1 (0)	4	3.0	3	3/2	2
2007 (Minn) 16/10	56	32	88	5.0	1 (0)	4	6.0	15	2/1	0
2008 (Minn) 16/15	60	28	88	1.5	2 (29)	12	1.0	11	1/4	2
Playoffs1/i	5	1	6	0.0	0 (0)	0	1.0	1	0/0	0
Total104/88	323	115	438	21.5	4 (29)	24	17.0	29	10/9	9
Playoffs 2/2	° 10	3	13	0.0	0 (0)	0	1.0	1	0/0	0

SINGLE-GAME CAREER HIGHS

Tackles10@ Kansas City, 9/23/07; vs. NY Giants, 12/28/08
Sacks
Passes Defensed
Forced Fumblesvs. Arizona, 11/26/06
Fumble Recovery19 times, last @ Tampa Bay, 11/16/08
Interception1
Long INT Return28vs. Chicago, 11/30/08
Touchdown1

LEBER'S SACKS		
GAME	QB	SACKS
@ Cincinnati, 9/8/02	Gus Frerotte	1.0
vs. Houston, 9/15/02	David Carr	3.0
vs. Denver, 12/1/02	Steve Beuerlein	1.0
vs. Baltimore, 9/21/03		
@ Denver, 11/16/03	Jake Plummer	1.0
vs. Oakland, 12/28/03		
vs. Oakland, 11/21/04	Kerry Collins	1.0
vs. Tampa Bay, 12/12/04	Brian Griese	1.0
vs. Dallas, 9/11/05		
@ New England, 10/2/05	. Tom Brady	1.0
vs. Detroit, 10/8/06	. Jon Kitna	1.0
@ Seattle, 10/22/06		
@ Green Bay, 12/21/06		
@ Chicago, 10/14/07	Brian Griese	1.0
vs. Philadelphia, 10/28/07	Donovan McNabb	1.0
@ NY Giants, 11/25/07		
vs. Washington, 12/23/07		
@ Denver, 12/30/07	Jay Cutler	1.0
vs. Detroit, 10/12/08	Dan Orlovsky	0.5
vs. NY Giants, 12/28/08	Eli Manning	1.0
Total		21.5

LEBER'S INTERCEPTIONS		
GAME	QB	INT (YDS)
@ Chicago, 12/3/06	. Rex Grossman	
@ Chicago, 10/14/07	. Brian Griese	
@ New Orleans, 10/6/08	. Drew Brees	1 (1)
vs. Chicago, 11/30/08	. Kyle Orton	1 (28)
Total		4 (29)
LEBER'S FUMBLE RECOVERIES	3	
GAME		FR (YDS)
vs. Oakland, 11/21/04		1 (25)

on the	
vs. Oakland, 11/21/04	1 (25)
vs. Dallas, 9/11/05	1 (0)
vs. Detroit, 10/8/06	1 (Ot)
@ Chicago, 12/3/06	1 (0)
@ Dallas, 10/21/07	1 (10)
vs. Carolina, 9/21/08	1 (0)
vs. Detroit, 10/12/08	1 (10)
vs. Houston, 11/2/08	1 (0)
@ Tampa Bay, 11/16/08	1 (0)
Total	9 (45)
LEBER'S TOUCHDOWN	
GAME	PLAY
vs. Detroit, 10/8/06	.0-yard FR



GAMES/STARTS (regular season, playoffs) 2004 (16/0, 2/0), 2005 (16/0), 2006 (16/0), 2007 (16/0), 2008 (16/0, 1/0). **Total**-80/0, 3/0.

• Won the Vikings' long snapping job as a rookie free agent in 2004 and has handled every special teams snap since.

. Snapped on 4 of the 5 longest FGs in Vikings history.

OFF THE FIELD One of the most active Vikings players in the Twin Cities community...Is an avid hunter and fisherman...Spends offseason in Austin, TX...Member of the Big 12 Academic Honor Roll 4 times during his time at Texas...Played for Golden Gophers coach Tim Brewster at Texas...Married during 2006 offseason to Jardin, the couple had a daughter, Landyn, in December 2007.

PRO Delivered the ball in pressure-packed situations and has been critical to several game-winning FGs and record-setting performances by Vikings specialists...Has handled all long-snapping duties from 2004-08, playing in all 80 regular season and 3 playoff games...Has 22 special teams tackles in his 5 seasons...Won the long-snapping position in 2004 training camp...Originally signed by the Vikings on 5/3/04.

2008 Handled long-snapping duties in all 16 games and the Wild Card Playoff vs. Philadelphia (1/4/09)... Delivered the ball to K Ryan Longwell and P Chris Kluwe who both set team records for single-season and single-game performances...Snapped for Longwell's team-record 6 FGs of 50+ yards and his 3 game-winning kicks...Helped Kluwe break team records for single-season gross punting average, punts of 50+ yards in a game and punts of 50+ yards in a season...Contributed to the coverage units with career-high 5 special teams tackles.

2007 Helped P Chris Kluwe set team records for most punts inside the 20 in a season with 34 and most punts of 50+ yards in a season with 29...Snapped on Ryan Longwell's game-winning 55-yard FG at Chicago (10/14), tied for the 2nd-longest FG in team history...Notched 3 tackles on special teams.

2006 Played in every game and handled all of the longsnapping duties...Snapped on Ryan Longwell's game-winning 31-yard FG with 1:00 left to play in the season opener at Washington (9/11)...Followed that up the next week by being the snapper for Longwell's 19-yard FG in OT win over Carolina (9/17) and also on the fake FG that Longwell threw a 16-yard TD pass to Richard Owens

2005 Played in every regular season game, handling all longsnapping duties...Helped Paul Edinger tie a Vikings' record with 3 FGs of 50+ yards (56, 54, 54)...Snapped on Edinger's teamrecord and career-long 56-yard game-winning FG vs. Green Bay (10/23)...Was a part of all 3 game-winning kicks by Edinger... Snapped for rookie punter Chris Kluwe, who led all NFL rookie punters and ended his 1st season ranked 2nd in the NFC and 6th in the NFL with a 44.1-yard average...Helped Kluwe become the only Vikings' rookie to ever earn a Player of the Month honor when he was named NFC Special Teams Player of the Month for September...Led the team with 2 special teams stops at Cincinnati (9/18).

2004 Played in all 16 regular season games and both playoff games as a rookie for the Vikings...Handled longsnapping duties

in every game...Recorded a special teams tackle vs. Tennessee (10/24) and at Detroit (12/19) and a stop in the playoffs.

COLLEGE A 3-year letterman for the Longhorns...Handled the majority of snapping duties for his final 3 seasons...Shared UT's Frank Denius Most Valuable Special Teams Player Award and was also awarded the Longhorn Club Sportsmanship Award and 1 of the Longhorns' Dr. Nasser Al-Rashid Strength and Conditioning Awards as a senior in 2003...Played in 11 games and served as the team's snapper on punts as a junior in 2002 and handled FG/PAT snapping duties for 7 games...Named UT's Frank Denuis Special Teams Player of the Week after posting a pair of tackles against North Carolina...Played in all 13 games as a sophomore in 2001 handing punt snaps...Saw limited action at TE but did serve on the Longhorns' kickoff return unit in 2000...

PREP Earned All-District honors at Tom Moore High in Ingram, TX at 4 different positions...Played DE and TE during his opening 3 seasons...Played DE, QB and punted as a senior...Earned All-District honors at DE as a senior...Honorable Mention All-District QB and All-District at punter...All-District TE as a sophomore and junior...A 4-time letterman in football, basketball and participated in state tennis tournament 4 consecutive years.

SNAPPING TO IT

Since coming to the Vikings as a rookie free agent in 2004, Cullen Loeffler has been a valuable component of the special teams and has delivered the ball on some of the biggest plays in team history. In 2007, he snapped for Ryan Longwell's longest FG of his career, a 55-yard game winner at Chicago (10/14/07) as time expired. He has snapped on 4 of the 6 longest game-winning FGs in Vikings history.

VIKINGS LONGEST GAME-WINNING FGs

KICKER, GAME	FG, TIME
Paul Edinger vs. Green Bay (10/23/06)	56, 0:00
Ryan Longwell @ Chicago (10/14/07)	55, 0:00
Jan Stenerud vs. Tampa Bay (11/4/84)	53, 0:02
Gary Anderson vs. Miami (12/21/02)	53, 0:17
Ryan Longwell vs. NY Giants (12/28/08)	50, 0:00
Paul Edinger @ NY Giants (11/13/05)	48, 0:10





GAMES/STARTS (regular season, playoffs) 1997 (16/0, 3/0-GB), 1998 (16/0, 1/0-GB), 1999 (16/0-GB), 2000 (16/0-GB), 2001 (16/0, 2/0-GB), 2002 (16/0, 1/0-GB), 2003 (16/0, 2/0-GB), 2004 (16/0, 1/0-GB), 2005 (16/0-GB), 2006 (16/0), 2007 (16/0), 2008 (16/0, 1/0). Total- 192/0, 11/0 (48/0, 1/0-Minn., 144/0, 10/0-GB).

· Ranks 22nd in NFL history with 1,370 career points.

• Connected on career-long 55-yard FG as time expired at Chicago (10/14/07) to win the game 34-31.

· Made career-best 6 FGs of 50+ yards in 2008.

 Kicked in Super Bowl XXXII as a rookie free agent in 1997 for the Packers.

OFF THE FIELD Married to Sarah, the couple has two children: a son, Reece, and a daughter, Shaye...Spends offseason in Orlando...Sarah was formerly a producer at WGBA-TV, an NBC television affiliate in Green Bay...An avid golfer with a current USGA handicap at +1.1...Placed 9th and 10th in the Tahoe Celebrity golf tournament in 2006 and 2007 respectively...Went with family in May 2008 to witness Space Shuttle Discovery launch at Kennedy Space Center...Received the 'Professional Achievement Award' at the 1st annual Lee Remmel Sports Award Banquet, an honor presented to him in recognition of his outstanding 1997 rookie season...Enjoys speaking to school groups and other organizations, in particular church and youth groups, about the benefits of having a positive outlook and attitude... Was the honorary chairman - and participated in - the attempt by Special Olympics Wisconsin to break the world record for the largest group hug, conducted inside Lambeau Field in May of 2001; the effort fell 28 persons shy of the existing mark... Scored his 1st hole-in-one in 2004 at a course in Orlando, Fla.... Played in 3 Canadian Tour golf events (2 in Austin, TX, and 1 in Stockton, CA) in 2005 through a Golf Channel exemption; network produced a feature story on him, having him wear a microphone during his rounds...Participated in the 2005 U.S. Bank Championship pro-am and charity shootout at Milwaukee's Brown Deer Park golf course, the site of the annual PGA tour stop...Shot a 79 from the championship tees at Whistling Straits golf course in Haven, Wis., site of the 2004 PGA Championship, during a media day event in May 2003 to help kick off ticket sales for the event, 1 of pro golf's 4 majors...Cousin, Michael Orr, was a member of the 1992 and 1996 U.S. Olympic cycling team.

HONORS Vikings 2008 Special Teams MVP as voted by teammates...Named to Football Digest 2nd-Team All-Pro in 2003 and 2004...Named to USA Today All-Joe Team in 2004...NFC Special Teams Player of the Month December 2004, October 2004, September 2002...NFC Special Teams Player of the Week vs. NY Giants 12/28/08; vs. Carolina 9/17/06; at Houston 11/21/04; vs. Chicago 12/7/03; at Minnesota 12/17/00; vs. Philadelphia 9/17/00; at Detroit 12/7/88.

PRO Ranks 22nd in NFL history with 1,370 career points and ranks 21st in NFL history with 296 career F6s made...Since entering the NFL in 1997, his 1,370 points are the 4th-most and 296 F6s are the 4th-most in that span...Set Vikings records in 2008 with 3 game-winning F6s and 6 F6s of 50+ yards...Selected as Vikings special teams captain for 2008...Connected on careerlong 55-yard F6 at Chicago (10/14/07) as time expired for a 34-31 win...Has hit 3 of the 6 longest F6s in Vikings history in only 3 seasons with the team...Threw 1st career TD on a fake F6

vs. Carolina (9/17/06) on a 16-yard pass to TE Richard Owens, the 1st TD pass by a Vikings K in team history. In the OT period of the same game vs. Carolina, he kicked the game-winning FG and earned NFC Special Teams Player of the Week honors for his performance...Became the 1st player since George Blanda in 1970 to throw a TD and kick the game-winning FG in a game ... Made 4 game-winning FGs in the final minute of games in 2004, a pair of which beat the Vikings, to establish an NFL mark since the 1970 merger for single-season game winners...Set a Green Bay record by connecting on a pair of FGs of 50+ vards in a game at Atlanta (11/13/05)...Has been named NFC Special Teams Player of the Week 7 times in his career, including 2 times since joining the Vikings in 2006...Entered the NFL in 1997 as a rookie free agent with San Francisco, released during training camp and signed with Green Bay ... Got his revenge on the 49ers when he scored 8 points in the NFC Championship game later that season to advance to Super Bowl XXXII.

2008 Named Vikings Special Teams MVP in a vote by teammates...Vikings special teams captain for season...Had one of the top seasons by a kicker in Vikings history, setting team records for game-winning FGs (3) and making FGs of 50+ yards (6)... Moved to 22nd in NFL history in career scoring (1,370 points) and moved 21st place with 296 career FGs made...Named NFC Special Teams Player of the Week vs. NY Giants (1228)...His 127 points are the most by a Viking since Gary Anderson's 164 in 1998 and the 127 ranks 4th in team history...Tied for 7th in the NFL in scoring...Sealed NFC North title for the Vikings with a 50-yard game-winning FG vs. NY Giants (12/28) in the regular-

<u>LONG DISTANCE LONGWELL</u>

Since coming to the Vikings in 2006, Ryan Longwell has made an immediate impact on the team on the field and in the record books.

LONGEST FGs IN VIKINGS HISTORY	
PLAYER, GAME	FG
Paul Edinger; vs. Green Bay, 10/23/05	
Ryan Longwell; at Chicago, 10/14/07	
Ryan Longwell; at Jacksonville, 11/23/08	
Ryan Longwell; vs. Green Bay, 11/9/08	
Jan Stenerud; vs. Atlanta, 9/16/84	
Paul Edinger; vs. Chicago, 1/1/06	
MOST 50+ YARD FGs IN A SEASON BY VIKINGS	
PLAYER, SEASON	50+ FGs
Ryan Longwell, 2008	6
Paul Edinger, 2005	3
Faud Reveiz, 1992	
Jan Stenerus, 1984	
MOST 50+ YARD FGs IN A CAREER BY VIKINGS	
PLAYER, SEASONS	50+ FGs
Faud Reveiz, 1990-95	
Ryan Longwell, 2006-08	7
NFL CAREER 50+ YARD FG PERCENTAGE	
PLAYER, SEASONS	50+ FG %
Jeff Wilkins, 1994-2007	
Jason Elam, 1993-2008 60.39	% (38-63)
Rvan Longwell, 1997-2008	% (20-34)

season finale as time expired...Played in 11th career playoff game in Wild Card matchup vs. Philadelphia (1/4/09).

2007 Hit 20-of-24 FGs for the season, his only misses were from 52, 53 and 57 yards and had a 48-yarder blocked... Connected on career-long 55-yard game-winning FG at Chicago (10/14) in a 34-31 win...His 99 points were his highest total in 3 seasons...Had a pair of successful onside kicks during the season, including the 1st in Vikings history in the 1st quarter of a game vs. Philadelphia (10/28), and vs. Washington (12/23) on NBC Sunday Night Football...Broke the 1,200-point career scoring mark vs. Oakland (11/18)...Had season-high 3 FGs in game vs. Green Bay (9/30) and vs. Philadelphia (10/28)...Made 10-of-11 FGs from 40-49 yards on the season, the 2nd-most 40-49 yarders of his career behind the 13 he booted in 2000...Registerd 9 touchbacks on kickoffs.

2006 Made his debut with the Vikings and led the team in scoring with 90 points...Threw 1st career TD pass vs. Carolina (9/17) when he completed a 16-yard TD pass to TE Richard Owens on a fake FG, the 1st TD pass by a K in Vikings history. The TD pass tied the game 13-13 with 7:48 left to play in the game before going to OT when he kicked the game-winner...Kicked a pair of consecutive game-winning FGs in his opening 2 games with the Vikings, hitting a 31-yarder with 1:00 to play in the season opener at Washington (9/11) on Monday Night Football and connecting on a 19-yarder in OT vs. Carolina (9/17)...Earned NFC Special Teams Player of the Week honors for his performance vs. Carolina (9/17)...Became only the 2nd player in NFL history, joining George Blanda, to throw a TD pass and kick a game-winning FG in the same contest...Connected on 21 of his 25 FG attempts, his only misses coming from 46 yards and longer...Only missed a FG of 49 yards and had a 51-yarder blocked in the Metrodome, his 1st season kicking indoors.

2005 Etched his name in the Green Bay record book by connecting on a pair of 50-yard FGs at Atlanta (11/13)...Ranked 2nd in team history by connecting on a career-high 4 FGs of 50+ yards, trailing only Chris Jacke's 6 in 1993...Hit a FG for the 15th consecutive game vs. Tampa Bay (9/25), breaking his own team record of 14 straight games in 1997-98, but the streak ended at 15 as he didn't have a FG attempt the following week...Had a streak of 156 consecutive PATs snapped in game vs. Tampa Bay (9/25), setting a new Packers mark and what was the 4th-longest active streak in the NFL...Led Green Bay in scoring for 9th straight year... Scored in all 16 games for the 9th straight year, keeping his scoring ing streak alive at 144 games, every game in his career.

2004 Ranked 2nd in NFC with 120 points and led Green Bay for a team-record 8th consecutive season (breaking tie with Hutson, 1939-45)...Made all 48 PATs, extending his streak of successful PATs to a team-record 153, dating back to 12/23/01; broke Chris Jacke's club mark of 134 (set from 1990-94) in Monday Night victory over St. Louis (11/29)...Named NFC Special Teams Player of the Month in October and December, and NFC Special Teams Player of the Week once...A 2nd-team All-Pro honoree by Football Digest, he also landed on the USA Today All-Joe Team as a player who is "overlooked and underappreciated"... Was the NFC Special Teams Player of the Month for October. when he was 7-of-7 on FGs, including a pair from beyond 50 yards, as well as 16-of-16 on PATs...Earned NFC Special Teams Player of the Month in December, when he converted 8-of-9 FGs, including a pair of game-winning kicks to help Green Bay capture a 3rd straight NFC North title ... Hit 4 game-winning FGs as time expired on the season, the most by a player in a season since the 1970 AFL-NFL merger...Made 2 of his 4 game-winners against the Vikings...Converted a late 39-yarder to tie the Texans 13-13 and made 3-of-4 FGs on the day...Nailed a 53-yarder at the end of the 1st half of Monday Night game vs. Tennessee (10/11), the 2nd-longest of his career...Played Minnesota in NFC Wild Card playoff (1/9/05) and converted a 43-yard FG for Green Bay's opening points...Tied the longest postseason scoring streak in team history at 10 games, a mark previously held by Jacke, vs. Minnesota in Wild Card game and hit his 15th career playoff FG. to tie Jacke for tops in team history.

LONGWELL LIGHTS IT UP

One of the most accurate kickers in the NFL since entering the League as an unheralded rookie free agent in 1997, Ryan Longwell has left a lasting impression on the record book.

NFL FIELD GOALS SINCE 1997

PLAYER	FGs
Matt Stover	335
Jason Elam	316
Adam Vinatieri	304
Ryan Longwell	296
Jason Hanson	293

NFL SCORING SINCE 1997

PLAYER	POINTS
Jason Elam	1,436
Matt Stover	1,373
Adam Vinatieri	1,372
Ryan Longwell	1,370

NFL CAREER FG PERCENTAGE	LEADERS (300+ ATTEMPTS)
PLAYER	% (FGM/FGA)
Matt Stover	
John Carney	
Ryan Longwell	

23-of-26, including 100% inside 40 yards (16/16)...Ranked 4th in the NFL at 88.5%, but led kickers with outdoor homes...Perfect on a career-high 51 PAT attempts...His 120 points gave him 844 for his career, topping the 823 of the legendary Don Hutson...Did not have either a field goal or extra point attempt blocked for the 1st time in his career...Voted a team captain by teammates for the playoffs...During the postseason, made 3-of-4 on FGs and 5-of-5 on PATs...A 2nd-Team All-Pro selection by Football Digest...Was named NFC Special Teams Player of the Week for his huge role in the Packers' come-from-behind victory over Chicago (12/7) as he enjoyed season highs in both points (14) and FGs (4), he scored 13 of the Packers' opening 19 points to help overcome the hole as the team then pulled away in an eventual 34-21 win... With a host of family and friends on hand at San Diego (12/14), he tied Hutson's all-time scoring mark (823) with a 2nd-quarter PAT, then broke the record with a 4th-quarter PAT...In 30-27 Sunday Night triumph at Minnesota (11/2), connected on 3-of-3 FGs, including a 27-yarder with 2:37 left that provided the eventual winning points...Hit on 2-of-3 FGs from 38 and 37 yards vs. San Francisco (11/23) as the 37-yarder gave him the team record for career FGs, topping Jacke's mark of 173...Against Detroit (9/14), punted twice in quick-kick situations, a 28-yarder to the Lions' 5 and a 30-yarder at Tampa Bay (11/16).

2002 Atternate to the NFC Pro Bowl squad, he compiled 128 points...Made a personal-best 14 FGs in a row (3 shy of the team record) before missing on his 2nd attempt at rainy San Francisco (12/15)...Earned NFC Special Teams Player of the Month for September, hitting 9-of-10 FG attempts and scoring 39 points over the opening 4 games; opening-month success included a pair of 13-point efforts, a game-winner against Atlanta and a crucial, late field goal at Detroit (9/22)...Hit the 5th game-winning kick of his NFL career, a 34-yarder in OT of 37-34 win vs. Atlanta (9/8) in season opener...In win at Detroit (9/22), mildel FGs from 46, 34 and 47...Scored 16 points (1 shy of his career best) with 4 FGs and 4 PATs in 40-14 win over Detroit (Nov. 10)...Made FGs for 33 and 19 yards in 26-22, come-from-behind victory over Minnesota (12/8).

2001 Became only the 6th player in Packers history to reach 500 points, in Monday Night victory vs. Washington (9/24), connecting on all 3 FG attempts plus 4 PATs...Tied team record with a 54-yard FG just before halftime at Tennessee (12/16)... Made 2 vital FGs in NFC Wild Card playoff win over San Francisco (1/13/02), a 26-yarder midway through the 3rd quarter, that gave Green Bay a 9-7 lead, and a 45 yarder with 7:00 remaining, put the Packers on top 18-15 in a 25-15 win.

2003 Connected on a career-best 88.5% of his FGs, going

2000 Made 33 FGs to tie the Packer single-season record, set

by Chester Marcol in 1972...His 86.84% success rate ranked 3rd in club annals, just under his own benchmark of 87.88%, achieved in 1998...Earned All-NFC recognition from Football News...Made all 32 PATs...His 131 points led NFC kickers and ranked 2nd in the NFL behind Matt Stover (135)...Became the 1st Packer to lead the NFC since Marcol in 1974...Set a team single-season mark for most points, no TDs, surpassing the 128 jointly held by Marcol (1972), Jacke (1993) and himself (1998)...Punted once for 30 vards in a quick-kick situation out of FG formation...In win at Arizona (9/24), scored a career-high 17 points; tied a team record with 5 FGs on 5-of-5 day...Registered 1st career game-winning FG to beat Philadelphia (9/17), a 38-yarder with :03 remaining, scoring all the points in a 6-3 win en route to NFC Special Teams Player of the Week honors...Hit a 35-varder with :54 left to notch a 31-28 win over San Francisco (10/15)...His 3rd game-winner came in season finale vs. Tampa Bay (12/24), a 22-yarder in overtime for a 17-14 triumph...Had his 6th 4-FG game in 33-28, upset victory at Minnesota (12/17), garnering NFC Special Teams Player of the Week.

1999 Finished with 113 points to lead the team in scoring and become the 1st player in club history to record 3 straight 100-point seasons...Earned NFC Special Teams Player of the Week for the 1st time after making a season-high 4 FGs (42, 49, 38, 43) in a 26-23 win over Tampa Bay (10/10); 3-of-4 either tied the game or gave his club the lead; scored a season-high 14 points in the win...Connected on all 4 FG attempts in gusty winds vs. Detroit (11/21), contributing to a 26-17 victory...Nailed a 50-yarder at Denver (10/17)...Converted a career-best 7 PATs in season finale vs. Arizona (12/200), 1 shy of Don Chandler's team mark...Punted vs. Detroit (11/21), when Aguiar was not able to finish contest; his 19-yard effort landed inside the 20.

1998 Was the NFL's 4th-leading scorer among kickers with 128 points, 2nd in the NFC to Minnesota's Gary Anderson...Enjoyed 87.88% (29-of-33) on FG tries – the 2nd-best single-season percentage in team annals, behind only Jan Stenerud's 91.67% (22-of-24) in 1981...Became only 3rd Packer with back-to-back 100-point seasons, joining Hutson (1942-43) and Paul Hornung (1960-61)...Began season a perfect 12-of-12 on FGs, the best

start in team history until he missed a 51-yarder at Pittsburgh (11/9)...Booted at least 1 FG in a team-record 14 consecutive games (8 in 1997, 6 in 1998), breaking the previous mark of 12; snapped the string without an attempt vs. Baltimore (10/25).

1997 Led team and ranked 3rd in NFC scoring with 120 points, the 2nd-highest rookie total in team annals...Of his 6 misses, 2 were blocked and 2 hit the uprights...Had 29-of-89 regular-season kickoffs reach the end zone, including 11 touchbacks (12.4 percent), as the Packers finished 3rd in NFL kickoff coverage...Turned in a stellar performance in the playoffs, hitting 6-of-7 FG attempts (85.7 percent) and 6-of-6 PAT tries, to lead the NFL's kickers in postseason scoring with 24 points...Was 3-of-3 on PATs and converted a 27-vard FG attempt in Super Bowl XXXII vs. Denver (1/25/98)...Connected on 3-of-4 FG tries in NFC Championship victory at San Francisco (1/11)...Earned a roster spot after Brett Conway suffered a quadriceps injury in pregame warmups at Oakland (8/8) in preseason action, making it necessary for the Packers to keep a 2nd kicker into the regular season...Originally signed by San Francisco as an undrafted free agent on 4/28/97, he was waived by the Niners 7/9/97 and claimed the next day by Green Bay.

COLLEGE A 4-year letterwinner (1993-96) at California, acting as both the punter and placekicker during his final 3 seasons...Was successful on 32-of-56 FG attempts and 81-of-55 PAT tries (including Aloha Bowl)...Had a 41.9-yard career punting average at Cal (including bowl games), good for 3rd place (tie) in Golden Bears' annals...As a senior, earned 1st-Team All-Pac 10 Conference honors as a punter and was voted 2nd-Team All-Pac-10 as a placekicker...Ranked 9th in the NCAA in 1996 with a 45.2-yard average on punts, the 2nd-best mark in Cal history... Booted a season-long, 72-yard punt against Navy in the Aloha Bowl...Was a Golden Bears tri-captain during the '96 campaign.

PREP Highly-rated kicking prospect coming out of Bend (OR) High...A 3-year letterman in football where he was All-Conference as a junior and senior...Served as backup QB as a senior...Was a standout 3rd-baseman where he garnered all-conference honors as a junior and senior.



LONGWELL	'S GAME WINNERS			
DATE		FG	TIME	FINAL
12/27/98	@ Detroit	50	9:49	16-13
9/17/00	vs. Philadelphia	38	0:03	6-3
10/15/00	vs. San Francisco	35	0:54	31-28
12/24/00	vs. Tampa Bay	22	6:31 OT	17-14
11/14/04	vs. Minnesota	33	0:00	34-31
11/21/04	@ Houston	46	0:00	16-13
12/12/04	vs. Detroit	23	0:02	16-13
12/24/04	@ Minnesota	29	0:00	34-31
12/11/05	vs. Detroit	28	5:17 OT	16-13
9/11/06	@ Washington	31	1:00	19-16
9/17/06	vs. Carolina	19	7:25 OT	16-13
10/14/07	@ Chicago	55	0:00	34-31
10/6/08	@ New Orleans	30	0:13	30-27
10/12/08	vs. Detroit	38	0:09	12-10
12/28/08	vs. NY Giants	50	0:00	20-19

NFC SPECI	NFC SPECIAL TEAMS PLAYER OF THE WEEK HONORS								
		PAT	FG	PTS	FGs (missed)				
10/10/99	vs. Tampa Bay	2-2	4-5	14	42,49,38,43(45)				
9/17/00	vs. Philadelphia	0-0	2-3	6	(40), 37, 38				
12/17/00	@Minnesota	3-3	4-4	15	34, 35, 43, 36				
12/7/03	vs. Chicago	2-2	4-4	14	24, 38, 35, 45				
11/21/04	@Houston	1-1	3-4	10	(49), 23,39, 46				
9/17/06	vs. Carolina	1-1	3-4	10	26, 22, (51B), 19				
12/28/08	vs. NY Giants	2-2	2-2	8	48, 50				

AMONG LEAGUE LEADERS

Ryan Longwell enters his 13th NFL season in 2009 and continues to climb the rankings among the NFL's all-time best kickers.

NFL CAREER FGs MADE

PLAYER	FGs
1. Morten Andersen	. 565
2. Gary Anderson	. 538
3. Matt Stover	. 462
4. John Carney	. 460
5. Jason Elam	. 424
6. Jason Hanson	. 406
7. John Kasay	. 386
8. Nick Lowery	. 383
9. Jan Stenerud	. 373
10. Norm Johnson	. 366
11. Eddie Murray	. 352
12. Al Del Greco	. 347
13. Steve Christie	
14. George Blanda	. 335
15. Adam Vinatieri	. 331
16. Jeff Wilkins	. 307
17t. Pat Leahy	. 304
17t. Jim Turner	. 304
19t. Matt Bahr	. 300
19t. Mark Moseley	. 300
21. Ryan Longwell	. 296

LONGWELL'	S 50 YARDERS (20)		
DATE		FG	FINAL
9/2/97	@ Detroit	50	W 20-10
10/17/99	@ Denver	50	L 10-31
10/8/00	@ Detroit	51	L 24-31
10/29/00	@ Miami	51	L 20-28
11/12/00	@ Tampa Bay	52	L 15-20
12/16/01	@ Tennessee	54	L 20-26
10/5/03	vs. Kansas City	50	L 34-40
10/11/04	@ Tennessee	53	L 27-48
10/17/04	@ Detroit	50	W 38-10
9/11/05	@ Detroit	50	L 3-17
10/23/05	@ Minnesota	53	L 20-23
11/13/05	@ Atlanta	53, 51	W 33-25
10/14/07	@ Chicago	55	W 34-31
9/14/08	vs. Indianapolis	53	L 15-18
10/6/08	@ New Orleans	53	W 30-27
11/9/08	vs. Green Bay	54	W 28-27
11/12/08	@ Jacksonville	54	W 30-12
12/7/08	@ Detroit	50	W 20-16
12/28/08	vs. NY Giants	50	W 20-19

NFC SPECIAL TEAMS PLAYER OF THE MONTH HONORS

September 2002 October 2004 December 2004

POINTS OF INTEREST

Ryan Longwell's 1,370 points rank 22nd in NFL history as he enters the 2009 season.

NFL CAREER POINTS

PLAYER	POINTS
1. Morten Andersen	2,544
2. Gary Anderson	2,434
3. George Blanda	2,002
4. John Carney	1,955
5. Matt Stover	
6. Jason Elam	1,915
7. Jason Hanson	1,747
8. Norm Johnson	1,736
9. Nick Lowery	1,711
10. Jan Stenerud	
11. Jon Kasay	
12. Eddie Murray	
13. Al Del Greco	
14. Adam Vinatieri	
15. Steve Christie	
16. Pat Leahy	
17. Jim Turner	
18. Matt Bahr	1.422
19. Jeff Wilkins	
20. Mark Moseley	
21. Jim Bakken	
22. Ryan Longwell	

LONGWELL'S NFL TOTALS

LONGWELL O MIL TOTAL	,	SCORING										
Year GP	FG	FGA	Pct		Lg	BI	x XP		ХРА	Pct	Blk	Pts
1997 (GB) 16	24	30	80.0		50	2			48	1.00	0	120
Playoffs3	6	7	85.7		43) 6		6	1.00	0	24
1998 (GB) 16	29	33	87.9		45	() 41		43	95.3	1	128
Playoffs1	2	3	66.7		37	6	7 3		3	1.00	0	9
1999 (GB) 16	25	30	83.3		50	3	38		38	1.00	0	113
2000 (GB) 16	33	38	86.8		52	1	32		32	1.00	0	131
2001 (GB) 16	20	31	64.5		54	1	44		45	97.8	1	104
Playoffs2	3	3	100.0	7	45	l) 3		4	75.0	0	12
2002 (GB) 16	28	34	82.4		49	1			44	1.00	0	128
Playoffs1	0	2	0.00) 1		1	1.00	0	1
2003 (GB) 16	23	26	88.5		50	(51	1.00	0	120
Playoffs2	3	4	.750		31		95		5	1.00	0	14
2004 (GB) 16	24	28	85.7		53	(48	1.00	0	120
Playoffs 1	1	2	50.0		43) 2		2	1.00	0	5
2005 (GB) 16	20	27	74.1		53	1			31	96.7	0	90
2006 (Minn)16 2007 (Minn)16	21 20	25 24	84.0 83.3		49 55	1			28 40	96.4 97.5	0 0	90 99
2007 (Minn)	20	24 34	85.2		55 54	2			40	1.00	0	127
Playoffs 1	23	0	0.0				. 40 1 2		2	1.00	0	2
Totals 192	296	360	82.2		55	11			488	98.7	2	1,370
Playoffs	15	21	71.4		45		1 22		23	95.6	0	67
		ELD GOALS										
Year 1-19	Pct	20-29	Pct		0-39	Pct	40-49		Pct	50+	Pct	
1997 (GB)4/4	100.0	7/8	87.5	1	0/13	76.9	2/4		50.0	1/1	100.0	
Playoffs 1/1	100.0	3/3	100.0		1/1	100.0	1/2		50.0	0/0	0.0	
1998 (GB) 1/1	100.0	6/6	100.0	1	3/15	86.7	9/10		90.0	0/1	0.0	
Playoffs	0.0	1/1	100.0		1/1	100.0	0/0		0.0	0/1	0.0	
1999 (GB)0/0	0.0	8/9	88.9		8/9	88.9	8/10		80.0	1/2	50.0	
2000 (GB)0/0	0.0 0.0	7/8 3/4	87.5 75.0		0/10 9/10	100.0 90.0	13/15 7/14		86.7 50.0	3/5 1/3	60.0 33.3	
2001 (GB)0/0 Playoffs0/0	0.0	3/4 2/2	100.0		9/10 <i>0/0</i>	90.0 <i>0.0</i>	1/14		100.0	0/0	0.0	
2002 (GB)1/1	100.0	8/9	88.9	1	2/13	92.3	7/10		70.0	0/1	0.0	
Playoffs	0.0	0/0	100.0		0/0	0.0	0/2		0.0	0/0	0.0	
2003 (GB)0/0	0.0	5/5	100.0	1	1/11	100.0	6/9		66.7	1/1	100.0	
Playoffs0/0	0.0	2/2	100.0		1/1	100.0	0/1		0.0	0/0	0.0	
2004 (GB)0/0	0.0	8/8	100.0		8/9	88.9	6/8		75.0	2/3	66.7	
Playoffs0/0	0.0	0/1	0.0		0/0	0.0	1/1	1	100.0	0/0	0.0	
2005 (GB) 0/0	100.0	7/7	100.0		6/10	60.0	3/5		60.0	4/5	80.0	
2006 (Minn)2/2	100.0	7/7	100.0		8/8	100.0	4/6		66.7	0/2	0.0	
2007 (Minn)0/0	0.0	3/3	100.0		6/6	100.0	10/11		90.9	1/4	25.0	
2008 (Minn)0/0	0.0	10/10	100.0		7/9	77.7	6/9		66.6	6/6	100.0	
Playoffs0/0	0.0	0/0	0.0		0/0	0.0	0/0		0.0	0/0	0.0	
Totals 8/8	100.0	79/84	94.0	108	/123	87.8	81/111		72.9	20/34	58.8	
Playoffs 1/1	100.0	8/9	88.8		3/3	100.0	3/1	·	42.8	0/1	0.0	
PUNTING												
Year No	Yds	Avg Re	et.	Yds	Net	ТВ	IN20	LG	Blk			
19991	19	19.0	0	0	19.0	0	1	19	0			
20001	30	30.0	0	0	10.0	1	0	30	0			
20032	58	29.0	0	0	19.0	1	1	30	0			
20061	27	27.0	0	0	27.0	0	1	27	0			
Totals 5	134	27.0 26.8	0	0	27.0 26.8	2	3	30	0			
10(0)3	104	20.0	U	U	20.0	2	3	30	U			
SINGLE-GAME CAREER HI	GHS											
FG Attempts	6vs. I	ndianapolis,	9/14/08									
FG Made	5vs. A	Arizona, 9/24	/00; vs. li	ndiana	polis, 9	9/14/08						
Long FG	@ C	hicago, 10/1	4/07									

FG Made 5vs. Arizona, 9/24/00; vs. Indianapolis	s, 9/14/08
Long FG55@ Chicago, 10/14/07	
PAT Attempts7vs. Arizona, 1/2/00; vs. New Orleans,	10/9/05
PAT Made7vs. Arizona, 1/2/00; vs. New Orleans,	10/9/05
Kickoff Touchbacks25 times, last @ Carolina, 10/3/05	
Points17vs. Arizona, 9/24/00	Pass Attempts1vs. Carolina, 9/17/06
Punts	Completions1vs. Carolina, 9/17/06
Punting Yards	Passing Yards16vs. Carolina, 9/17/06
Long Punt	Passing TDs1vs. Carolina, 9/17/06
Punts inside the 202	(16 yards to R. Owens)

	VELL'S CAREER G	AME-B	Y-GAME		
1997	GREEN BAY	PAT	FG	PTS	FGs (missed)
9/1	Chicago	3-3	3-3	12	38, 36, 29
9/7	@Philadelphia	0-0	3-4	9	22, 18, 27,(28)
9/14	Miami	2-2	3-3	11	26, 24, 39
9/21	Minnesota	5-5	1-1	8	34
9/28	@Detroit	0-0	3-3	9	36, 19, 50
10/5 10/12	Tampa Bay @Chicago	3-3 3-3	0-1 1-1	3 6	(47B) 37
10/12	@New England	3-3 4-4	0-0	4	57
11/2	Detroit	2-2	2-2	8	23, 44
11/9	St. Louis	2-2	1-1	5	44
11/16	@Indianapolis	5-5	1-1	8	18
11/23	Dallas	6-6	1-2	9	(34),32
12/1	@Minnesota	3-3	2-3	9	30, (35), 19
12/7	@Tampa Bay	2-2	1-2	5	(31B), 27
	@Carolina	4-4	1-1	7	31
	Buffalo	4-4	1-2	7	(45), 35
TOTAL PLAYO		48/48	24/30	120	50lg
1/4/98	Tampa Bay	1-1	0-0	1	21, 32
	@San Francisco	3-3	3-4	12	19, (47), 43, 25
1/25/98	Denver (SB XXXI) 3-3	1-1	6	27
1998 9/6	GREEN BAY Detroit	PAT 5-5	FG 1-1	PTS 8	FGs (missed) 32
9/13	Tampa Bay	2-2	3-3	11	38, 27, 20
9/20	@Cinnicinati	1-1	2-2	7	30, 35
9/27	@Carolina	4-5	1-1	7	41
10/5	Minnesota	3-3	1-1	6	40
10/15	@Detroit	2-2	2-2	8	28, 40
10/25	Baltimore	4-4	0-0	4	
11/1	San Francisco	4-4	2-2	10	26, 45
	@Pittsburgh	0-0	2-3	6	(51), 42, 37
	@NY Giants	4-4	3-5	13	(39), 39, 24, 31, (48)
	@Minnesota	2-2	0-0	2	00
	Philadelphia	3-3 1-1	1-1 3-3	6 10	33 33, 36, 35
	@Tampa Bay Chicago	2-2	3=3 4-4	14	35, 43, 40, 24
	Tennessee	3-3	3-3	12	38, 40, 40
	@Chicago	1-2	1-2	4	(39), 18
TOTAL	-	41/43	29/33	128	45lg
PLAYO					
1/3/99	@San Francisco	3-3	2-3	9	23, (50),37
1999	GREEN BAY	PAT	FG	PTS	FGs (missed)
9/12	Oakland	4-4	0-0	4	(
9/19	@Detroit	1-1	2-2	7	45, 24
9/26	Minnesota	2-2	3-3	11	28, 35, 34
10/10	Tampa Bay	2-2	4-5	14	42, 49, 38, 43, (45)
10/17		1-1	1-1	4	50
10/24	@San Diego	4-4	1-1	7	46
11/1	Seattle	1-1	0-1	1	(50B)
11/7	Chicago	1-1	2-3	7	37. 36, (28B)
11/14	@Dallas Detroit	1-1 0-0	2-3 4-4	7 12	38, (44B), 31
	@San Francisco	2-2	2-3	8	23, 33, 45, 31 (30), 23, 22
12/2	@Chicago	5-5	0-0	5	(00), 20, 22
	Carolina	4-4	1-1	7	40
	@Minnesota	2-2	2-2	8	26, 22
12/26	@Tampa Bay	1-1	1-1	4	46
1/2/00	Arizona	7-7	0-0	7	
TOTAL	S	38/38	25/30	113	50lg
2000	GREEN BAY	PAT	FG	PTS	FGs (missed)
9/3	NY Jets	1-1	3-3	10	45, 42, 42
9/10	@Buffalo	1-1	1-1	4	24
9/17	Philadelphia	0-0	2-3	6	(40), 37, 38
9/24	@Arizona	2-2	5-5	17	38, 47, 48, 37, 22
10/1	Chicago	3-3	1-1	6	42

10/8	@Detroit	1-1	3-3	10	44, 51, 31
10/15	San Francisco	4-4	1-1	7	35
10/29	@Miami	2-2	2-3	8	51, (53), 48
11/6	Minnesota	2-2	2-2	8	24, 31
11/12	@Tampa Bay	0-0	3-4	9	52, (53),42,45
11/19	Indianapolis	3-3	1-2	6	42, (28B)
11/27	@Carolina	2-2	0-0	2	
12/03	@Chicago	4-4	0-0	4	
12/10	Detroit	2-2	3-4	11	22, 27, (45), 45
12/17	@Minnesota	3-3	4-4	15	34, 35, 43, 36
12/24	Tampa Bay	2-2	1-1	5	22
TOTAL	S	32/32	33/38	131	52lg
2001	GREEN BAY	PAT	FG	PTS	FGs (missed)
9/9	@ Detroit	4-4	0-1	4	(48)
9/24	Washington	4-4	3-3	13	28, 32, 30
9/30	Carolina	2-2	2-3	8	42, 46, (37)
10/7	@ Tampa Bay	1-1	1-1	4	35
10/14	Baltimore	4-4	1-2	7	33, 47
10/21	@ Minnesota	1-1	0-2	1	(51), (42)
11/4	Tampa Bay	3-3	0-2	3	(41)
11/11	@ Chicago	2-2	2-2	8	40, 31
11/18	Atlanta	2-2	2-2	8	39, 45
11/22	@ Detroit	3-3	2-2	9	46, 39
12/3	@ Jacksonville	3-3 4-4	0-2	9 4	40, 39 (52), (29B)
12/9	Chicago	2-2	1-2	5	(41), 27
	@Tennessee	2-2	2-2	8	33, 54
12/10	Cleveland	3-4	1-2	6	39, (45)
12/23	Minnesota	3-4	1-2	6	24 (45)
	@NY Giants	4-4	2-3	10	(45), 44, 43
TOTAL		4-4	2-3 20-31	104	(45), 44, 45 54lg
PLAYO		44-43	20-01	104	J 41y
	San Francisco	2-3	2-2	8	26, 4
	@St. Louis	2-2	1-1	5	28
1/20/02	SOL LOUIS	22		5	20
2002	GREEN BAY	PAT	FG	PTS	FGs (missed)
9/08	Atlanta	4-4	3-4	13	28, (42), 42, 34
9/15	@New Orleans	2-2	2-2	8	27, 36
9/22	@ Detroit	4-4	3-3	13	46, 34, 47
9/29	Carolina	2-2	1-1	5	30
10/7					
	@ Chicago	4-4	2-5	10	49, (28), (36), 35, (50)
10/13	@ Chicago @New England	4-4	2-5 0-1	10 4	49, (28), (36), 35, (50) (42)
	@New England				
10/13	@New England	4-4	0-1	4	(42)
10/13 10/20	@New England Washington	4-4 3-3	0-1 3-3	4 12	(42) 36, 41, 28
10/13 10/20 11/04	@New England Washington Miami	4-4 3-3 3-3	0-1 3-3 1-1	4 12 6 16 3	(42) 36, 41, 28 27
10/13 10/20 11/04 11/10	@New EnglandWashingtonMiamiDetroit@ Minnesota	4-4 3-3 3-3 4-4	0-1 3-3 1-1 4-4	4 12 6 16	(42) 36, 41, 28 27
10/13 10/20 11/04 11/10 11/17	@New EnglandWashingtonMiamiDetroit@ Minnesota	4-4 3-3 3-3 4-4 3-3	0-1 3-3 1-1 4-4 0-0	4 12 6 16 3	(42) 36, 41, 28 27
10/13 10/20 11/04 11/10 11/17 11/24	 @New England Washington Miami Detroit @ Minnesota @Tampa Bay 	4-4 3-3 3-3 4-4 3-3 1-1	0-1 3-3 1-1 4-4 0-0 0-0	4 12 6 16 3 1	(42) 36, 41, 28 27 30, 40, 36, 33
10/13 10/20 11/04 11/10 11/17 11/24 12/01	 @New England Washington Miami Detroit @ Minnesota @Tampa Bay Chicago Minnesota 	4-4 3-3 3-3 4-4 3-3 1-1 3-3	0-1 3-3 1-1 4-4 0-0 0-0 3-3	4 12 6 16 3 1 12	(42) 36, 41, 28 27 30, 40, 36, 33 21, 31, 27
10/13 10/20 11/04 11/10 11/17 11/24 12/01 12/08	 @New England Washington Miami Detroit @ Minnesota @Tampa Bay Chicago Minnesota 	4-4 3-3 3-3 4-4 3-3 1-1 3-3 2-2	0-1 3-3 1-1 4-4 0-0 0-0 3-3 2-2	4 12 6 16 3 1 12 8	(42) 36, 41, 28 27 30, 40, 36, 33 21, 31, 27 33, 19
10/13 10/20 11/04 11/10 11/17 11/24 12/01 12/08 12/15 12/22	 @New England Washington Miami Detroit @ Minnesota @ Tampa Bay Chicago Minnesota @ San Francisco 	4-4 3-3 4-4 3-3 1-1 3-3 2-2 2-2	0-1 3-3 1-1 4-4 0-0 0-0 3-3 2-2 2-3	4 12 6 16 3 1 12 8 8	(42) 36, 41, 28 27 30, 40, 36, 33 21, 31, 27 33, 19 48, (42), 33
10/13 10/20 11/04 11/10 11/17 11/24 12/01 12/08 12/15 12/22 12/29 TOTAL	@New England Washington Miami Detroit @ Minnesota @ Tampa Bay Chicago Minnesota @ San Francisco Buffalo @NY Jets S	4-4 3-3 4-4 3-3 1-1 3-3 2-2 2-2 1-1	0-1 3-3 1-1 4-4 0-0 0-0 3-3 2-2 2-3 1-1	4 12 6 16 3 1 12 8 8 4	(42) 36, 41, 28 27 30, 40, 36, 33 21, 31, 27 33, 19 48, (42), 33 33
10/13 10/20 11/04 11/10 11/17 11/24 12/01 12/08 12/15 12/22 12/29 TOTAL PLAYO	@New England Washington Miami Detroit @ Minnesota @Tampa Bay Chicago Minnesota @ San Francisco Buffalo @NY Jets \$ FFS	4-4 3-3 3-3 4-4 3-3 1-1 3-3 2-2 2-2 1-1 2-2 44-44	0-1 3-3 1-1 4-4 0-0 0-0 3-3 2-2 2-3 1-1 1-1 28-34	4 12 6 16 3 1 12 8 8 4 5 128	(42) 36, 41, 28 27 30, 40, 36, 33 21, 31, 27 33, 19 48, (42), 33 33 23
10/13 10/20 11/04 11/10 11/17 11/24 12/01 12/08 12/15 12/22 12/29 TOTAL PLAYO	@New England Washington Miami Detroit @ Minnesota @ Tampa Bay Chicago Minnesota @ San Francisco Buffalo @NY Jets S	4-4 3-3 3-3 4-4 3-3 1-1 3-3 2-2 2-2 1-1 2-2	0-1 3-3 1-1 4-4 0-0 0-0 3-3 2-2 2-3 1-1 1-1	4 12 6 16 3 1 12 8 8 4 5	(42) 36, 41, 28 27 30, 40, 36, 33 21, 31, 27 33, 19 48, (42), 33 33 23



2003 GREEN BAY	PAT	FG	PTS	FGs (missed)	11/5 @ San Francisco	0-0	1-1	3	21
9/07 Minnesota	2-2	1-1	5	27	11/12 Green Bay	2-2	1-1	5	34
9/14 Detroit	4-4	1-1	7	46	11/19 @ Miami	2-2	2-2	8	35, 19
9/21 @Arizona	1-1	2-2	7	40, 40	11/26 Arizona	3-3	1-1	6	40
9/29 @Chicago	5-5	1-1	8	34	12/3 @ Chicago	1-1	2-2	7	23, 30
10/5 Seattle	5-5	0-0	5	F0 41	12/10 @ Detroit	3-3	1-1	6	30
10/12 Kansas City 10/19 @St. Louis	4-4	2-2	10	50, 41	12/17 NY Jets	1-1	0-1	1	(49)
	3-3	1-1	6	33	12/21 @ Green Bay	1-1	0-0	1	
11/02 @Minnesota	3-3	3-3	12	21, 43, 27	12/31 St. Louis	3-3	0-0	3 90	401
11/10 Philadelphia	2-2 2-2	0-1 2-2	2 8	(45)	Totals	21/20	21/25	90	49lg
11/16 @Tampa Bay 11/23 San Francisco	2-2	2-2	8	31, 33 38, (49), 37	2007 MINNESOTA	PAT	FG	PTS	FGs (missed)
11/27 @Detroit	2-2	0-0	2	30, (43), 37	9/9 Atlanta	3-3	1-1	6	49
12/7 Chicago	2-2	4-4	14	24, 38, 35, 45	9/16 @ Detroit	2-2	1-2	5	32, (52)
12/14 @San Diego	5-5	1-1	8	32	9/23 @ Kansas City	1-1	1-1	4	22
12/22 @Oakland	5-5	2-2	11	31, 27	9/30 Green Bay	1-1	3-3	10	44, 35, 48
12/28 Denver	4-4	1-2	7	33, (40)	10/14 @ Chicago	4-4	2-2	10	48. 55
TOTALS	51/51		120	50lg	10/21 @ Dallas	2-2	0-1	2	(48b)
PLAYOFFS	01,01	20/20		oolg	10/28 Philadelphia	1-1	3-3	10	39, 32, 48
1/4/03 Seattle	3-3	2-2	9	31, 27, 47	11/4 San Diego	5-5	0-1	5	(57)
1/11/03 Philadelphia	3-3	1-1	6	21	11/11 @ Green Bay	0-0	0-0	0	· /
			-		11/18 Oakland	3-3	2-2	9	30, 38
2004 GREEN BAY	PAT	FG	PTS	FGs (missed)	11/25 @ NY Giants	5-5	2-2	11	46, 26
9/13 Carolina	3-3	1-1	6	41	12/2 Detroit	6-6	0-0	6	
9/19 Chicago	1-1	1-2	4	25, (45)	12/9 @ San Francisco	3-3	2-2	9	48, 46
9/26 @Indianapolis	4-4	1-2	7	38, (52)	12/17 Chicago	0-1	2-2	6	42, 48
10/3 NY Giants	1-1	0-0	1		12/23 Washington	0-1	3-3	9	(53)
10/11 Tennessee	3-3	2-2	9	39, 53	12/30 @ Denver	0-0	1-1	3	22
10/17 @Detroit	5-5	1-1	8	50	Totals	39-40	20-24	99	55lg
10/24 Dallas	5-5	2-2	11	26, 40					
10/31 @Washington	2-2	2-2	8	37, 39	2008 MINNESOTA	PAT	FG	PTS	FGs (missed)
11/14 Minnesota	4-4	2-2	10	43, 33	9/8 @ Green Bay	1-1	2-2	7	37, 27
11/21 @Houston	1-1	3-4	10	(49), 23, 39, 46	9/14 Indianapolis	0-0	5-6	15	45,27,53,46,28,(48)
11/29 St. Louis	6-6	1-1	9	27	9/21 Carolina	2-2	2-2	8	28, 32
12/5 @Philadelphia	2-2	1-1	5	40	9/28 @ Tennessee	2-2	1-2	5	42, (48)
12/12 Detroit	1-1	3-3	10	36, 28, 23	10/6 @ New Orleans	3-3	3-3	12	53, 33, 30
12/19 Jacksonville	2-2	1-2	5	35, (31)	10/12 Detroit	1-1	1-2	4	(38b), 26
12/24 @Minnesota	4-4	2-2	10	42, 29	10/19 @ Chicago	5-5	2-2	11	42, 23
1/2/05 @Chicago	4-4	1-1	7	20	11/2 Houston	4-4	0-0	4	
TOTALS	48/48	24/28	120	53lg	11/9 Green Bay	3-3	1-2	9	54, (47)
PLAYOFFS					11/16 @ Tampa Bay	1-1	2-2	7	43, 37
1/9/05 Minnesota	2-2	1-2	5	43, (28)	11/23 @ Jacksonville	3-3	3-3	12	54, 32, 22
					11/30 Chicago	4-4	2-2	10	23, 27
2005 GREEN BAY	PAT	FG	PTS	FGs (missed)	12/7 @ Detroit	2-2	2-2	8	35, 50
9/11 @Detroit	0-0	1-1	3	50	12/14 @ Arizona	5-5	0-1	5	(34b)
9/18 Cleveland	3-3	1-1	6	34	12/21 Atlanta	2-2	1-1	5	29
9/25 Tampa Bay	1-2	1-2	4	(42), 32	12/28 NY Giants	2-2	2-2	8	48, 50
10/3 @Carolina	1-1 7-7	0-0 1-1	1	26	Totals PLAVOEES	29-34	40-40	127	54lg
10/9 New Orleans 10/23 @Minnesota	2-2	2-4	10 8	26 (53),53,(42),39	PLAYOFFS 1/4/09 Philadelphia	2-2	0-0	2	
10/23 @Minnesota 10/30 @Cincinnati	2-2	2-4 0-0	° 2	(00),00,(42),00	1/4/03 i miaueipina	2=2	0*0	2	
11/6 Pittsburgh	1-1	1-2	4	40, (31)					
11/13 @Atlanta	3-3	4-4	4 15	46, 23, 53, 51					
11/21 Minnesota	2-2	1-1	5	46, 23, 33, 31					
11/27 @Philadelphia	2-2	0-0	2						
12/4 @Chicago	1-1	0-0	1						
12/11 Detroit	1-1	3-4	10	36, (38b), 39, 28					
12/19 @Baltimore	0-0	1-1	3	27					
12/25 Chicago	2-2	1-3	5	(38), (39), 26					
1/1/06 Seattle	2-2	3-3	11	26, 32, 28					
Totals	30/31		90	53lg					
2006 MINNESOTA	PAT	FG	PTS	FGs (missed)					
9/11 @Washington	1-1	2-3	7	46, (54), 31					
9/18 Carolina	1-1	3-4	10	26, 22, (51b), 19					
9/24 Chicago	1-1	3-3	10	31, 26, 41					
10/1 @ Buffalo	0-0	2-2	6	37, 49					
10/8 Detroit 10/22 @ Seattle	2-3 4-4	2-2 1-2	8 7	26, 20 33, (46)					
	4-4			00, (40)					
10/30 New England	1-1	0-0	1						



GAMES/STARTS (regular season, playoffs) 2007 (16/9), 2008 (10/1, 1/0). **Total-**26/10, 1/0.

Tied with RB Adrian Peterson with 9 starts for most by a Vikings rookie in 2007.

Competing in 2009 for time as a nickel back and on special teams.

OFF THE FIELD Became the 1st member of his family to earn a college degree when he completed his bachelor's in sociology in fall 2006...Went through graduation ceremonies in spring 2007...Owes his success to the lessons his father, Marcus Sr., taught him growing up...Is the eldest of 5 step brothers and sisters...Teammates at Fresno State with Vikings WR Bernard Berrian with 2009 Vikings rookie free agent OT Bobby Lepori.

PRO Veteran with 10 career starts under his belt...Switched jersey to #21 for the 2008 season after wearing #31 as a rookie in 2007...Stepped into Vikings starting CB job in place of injured Antoine Winfield for 4 of the final 6 games of 2007 season...Joined DE Brian Robison as the only Vikings rookies to play in all 16 games...Part of 2007 Vikings draft class that had 4 starters in the top 4 picks- Adrian Peterson (1st round), Sidney Rice (2nd round), McCauley (3rd round) and Brian Robison (4th round)...Was the 8th CB drafted in 2007 and the 1st of 4 Fresno State players selected.

2008 Saw action on defense and special teams in 10 regular season games and 1st career playoff action in Wild Card game... Started lone game of season at Jacksonville (11/23) getting the call at RCB...Tallied 4 tackles on defense and 2 more on special teams...All 4 tackles came at Arizona (12/14)...Active for final 7 games of season...Recorded a special teams stop in the NFC Wild Card Playoff vs. Philadelphia (1/4/09).

2007 Started 9 games of his rookie campaign at nickel back and as the starter at LCB when Antoine Winfield was sidelined by injury for 4 of the final 6 games...Joined fellow rookie DE Brian Robison as the only rookies to play in all 16 games...Matched RB Adrian Peterson with 9 starts, the most by Vikings rookies on the season...Posted season-high 8 tackles at Detroit (9/16) and at Green Bay (11/11)...Played in 1st NFL game in season opener vs. Atlanta (9/9)...Started 1st career game at Detroit (9/16) as nickel back...Opened games vs. Green Bay (9/30) and at Chicago (10/14) as nickel back and started 6 games at LCB- vs. San Diego (11/4), at Green Bay (11/11), at NY Giants (11/25), vs. Detroit (12/2), vs. Washington (12/23) and at Denver (12/30).

COLLEGE Key part of the Fresno football turnaround in recent years, helping the Bulldogs to 3 straight bowl games in his opening 3 seasons...Fresno played in 2003 Silicon Valley Bowl against UCLA, 2004 MPC Computers Bowl against Virginia and 2005 AutoZone Liberty Bowl against Tulsa...Played in 51 career games and started 32...Started 29 straight games at a point in his career...Named 2nd-Team All-Western Athletic Conference as a junior when he started a career-high 13 games.

PREP Multi-position standout at Rancho Cordova (CA) High School...Helped lead team to Division II semifinals and earned All-City honors as a senior...Starred in basketball.



Marcus McCauley and teammates painted a United States map as part of the annual Playground Build at Crestview Elementary in Brooklyn Park in June 2009.

McCAULEY'S	NFL TOTALS
------------	------------

Tacki			KIES							Special
GP/GS	Solo	Asst.	Total	Sacks	INTs	PBU	TFL	QBH	FF/FR	Teams
16/9	53	9	62	0.0	0	10	1.0	1	0/0	3
10/1	3	1	4	0.0	0	0	1.0	0	0/0	2
1/0	0	0	0	0.0	0	0	0.0	0	0/0	1
26/10	56	10	66	0.0	0	10	2.0	1	0/0	5
1/0	0	0	0	0.0	0	0	0.0	0	0/0	1
	16/9 10/1 <i>1/0</i> 26/10	GP/GS Solo	16/9 53 9	GP/GS Solo Asst. Total	GP/GS Solo Asst. Total Sacks	GP/GS Solo Asst. Total Sacks INTs 16/9 53 9 62 0.0 0 10/1 3 1 4 0.0 0 10/1 0 0 0 0.0 0	GP/GS Solo Asst. Total Sacks INTs PBU	GP/GS Solo Asst. Total Sacks INTs PBU TFL 16/9 53 9 62 0.0 0 10 1.0 10/1 3 1 4 0.0 0 0 1.0 10/1 3 0 0 0.0 0 0.0 0.0 0.0 0.0 0.0 0.0 0.0 0.0 0.0 0.0 0.0 0.0 0.0 0.0 0.0 0.0 0.0 0.0 0.0 0.0 0.0 0.0 0.0 0.0 0.0 0.0 0.0 0.0 0.0 0.0 0.0 0.0 0.0 0.0 0.0 0.0 0.0 0.0 0.0 0.0 0.0 0.0 0.0 0.0 0.0 0.0 0.0 0.0 0.0 0.0 0.0 0.0 0.0 0.0 0.0 0.0 0.0 0.0 0.0 0.0 0.0 0.0 0.0 0.0 </td <td>GP/GS Solo Asst. Total Sacks INTs PBU TFL QBH 16/9 53 9 62 0.0 0 10 1.0 1 10/1 3 1 4 0.0 0 0 1.0 0 10/1 3 0 0 0.0 0 0 0.0 0 0 0 0 0 0 0 0 0 0 0 0 0 0 0 0 0 0 0 0 0 0 0 0 0 0 0 0 0 0 0 0 0 0 0 0 0 0 0 0 0 0 0 0 0 0 0 0 0 0 0 0 0 0 0 0 0 0 0 0 0 0 0 0 0</td> <td>GP/GS Solo Asst. Total Sacks INTs PBU TFL QBH FF/FR 16/9 53 9 62 0.0 0 10 1.0 1 0/0 10/1 3 1 4 0.0 0 0 1.0 0 0/0 10/1 3 0 0 0.0 0 0 0.0 0/0 0/0 0/0 </td>	GP/GS Solo Asst. Total Sacks INTs PBU TFL QBH 16/9 53 9 62 0.0 0 10 1.0 1 10/1 3 1 4 0.0 0 0 1.0 0 10/1 3 0 0 0.0 0 0 0.0 0 0 0 0 0 0 0 0 0 0 0 0 0 0 0 0 0 0 0 0 0 0 0 0 0 0 0 0 0 0 0 0 0 0 0 0 0 0 0 0 0 0 0 0 0 0 0 0 0 0 0 0 0 0 0 0 0 0 0 0 0 0 0 0 0	GP/GS Solo Asst. Total Sacks INTs PBU TFL QBH FF/FR 16/9 53 9 62 0.0 0 10 1.0 1 0/0 10/1 3 1 4 0.0 0 0 1.0 0 0/0 10/1 3 0 0 0.0 0 0 0.0 0/0 0/0 0/0

SINGLE-GAME CAREER HIGHS

Tackles	8@ Detroit, 9/16/07; @ Green Bay, 11/11/07	
Solos	7@ Green Bay, 11/11/07	
Pass Defensed	2@ Detroit, 9/16/07; vs. San Diego, 11/4/07; @ NY Giants, 11/25	/07
QB Hurries	1@ Denver, 12/30/07	
Tackle For Loss	0@ Denver, 12/30/07	



BRYANT MCKINNIE T/#74 HEIGHT 6-8 WEIGHT 335 ACQUIRED D1 (#7) FOR 2002

NFL 8th YEAR

DOB 9-23-79 College Miami

VIKINGS 8thYEAR

GAMES/STARTS (regular season, playoffs) 2002 (8/7), 2003 (16/16), 2004 (16/16, 2/2), 2005 (16/16), 2006 (16/16), 2007 (16/16), 2008 (12/12, 1/1). **Total**-100/99, 3/3.

Has started 99 straight regular season games (102 including playoffs), the most of any current Vikings player.

 Has blocked for 4 of the top 6 single-season rushers in team history (Adrian Peterson's 1,760 in 2008 and 1,341 in 2007, Michael Bennett's 1,296 in 2002, Chester Taylor's 1,216 in 2006).

 The #7 overall choice in the 2002 NFL Draft, he is the 2ndhighest drafted offensive lineman in team history behind Hall of Famer Ron Yary, #1 in 1968.

OFF THE FIELD Hosted celebrity basketball game in New Jersey during June 2009 that featured Vikings teammates and celebrity athletes and musicians to benefit his alma mater-Woodbury (NJ) High School and breast cancer research...Helped launch Swagga Entertainment in 2009 that represents recording artists, including R&B star Pleasure P...Joined his mother and grandmother to participate in the 2008 Susan G. Komen Race for the Cure at Mall of America...Hosted Laureus Sport for Good Foundation celebrity fundraiser in Miami during 2008 offseason, an organization started by Dr. Nelson Mandela that helps needy children worldwide through the positive power of sport... Donated a coach bus to his home church, St. Mathews Baptist in Williamstown, NJ, for events and trips...Donated complete weight room to Lackawanna Junior College in Pennsylvania, where he played for 2 seasons prior to transferring to Miami...Majored in sociology...Interested in the music industry and working with recording artists...Participated in the NFL Moms fashion shows in recent offseasons...Has donated equipment to and coached musician Luther Campbell's Pop Warner football team ... Worked with Twin Cities Habitat For Humanity in summer 2008.

PRO Helped Adrian Peterson become the 1st Viking to lead the NFL in rushing yards and set team record with 1,760 yards... Has started 99 straight games and 3 playoff games over the past 7 seasons at LT...Has started every game but one in his career (100/99), playing in but not starting his 1st career game vs. NY Giants (11/10/02)...Started the following week vs. Green Bay (11/17/02) and kicked off his current streak of starts...Agreed to long-term contract extension heading into 2006 season opener at Washington...Since entering the league and taking over starting LT job, the Vikings' offense has posted 3 top-5 offensive rankings (#1-2003, #2-2002, #4-2004) and ranked #1 in the NFL in rushing in 2004 and 2007....Teams with perennial Pro Bowl G Steve Hutchinson to form one of the best left sides in the NFL... Drafted #7 overall in the 2002 NFL Draft...Was the team's highest draft choice since Chris Doleman was selected #4 in 1985...The 2nd highest OL choice in team history behind Ron Yary, the #1 pick in 1968...Joins Yary as the 2nd Outland Trophy winner the Vikings have drafted.

2008 Helped Peterson become the 1st Vikings RB to lead the NFL in rushing and set a Vikings single-season rushing record with 1,760 yards and establish team record with 10 games over the 100-yard mark...Started all 12 regular season games he played and the NFC Wild Card game vs. Philadelphia (1/4/09)...

Protected QB Gus Frerotte as he connected with WR Bernard Berrian on the longest scrimmage play in Vikings history and tied for the longest in NFL history with a 99-yard passing TD vs. Chicago (11/30).

2007 Continued to raise his level of play and was recognized as a Pro Bowl alternate...Received votes in Associated Press All-Pro balloting...Paved the way for the Vikings running game to rank #1 in the NFL and the offense ranked #13 overall, a 10-spot jump from 2006...Key element of the Vikings running game that set a team record with 2,634 yards on the ground and tied a team record with 8 games featuring a 100-yard rusher...Helped set a team record for rushing average at 5.33 yards per carry...Paved the way for Peterson to set an NFL record with 296 rushing yards in a game vs. San Diego (11/4) and ran for 224 yards at Chicago (10/14), a team record before he broke his own mark with his performance against San Diego...Peterson became the 1st NFL rookie to break the 200-yard rushing mark twice in his debut season...Helped Peterson and Chester Taylor set a Vikings record for combined rushing yards by a tandem.

2006 Started all 16 games for the 4th consecutive season... Helped Chester Taylor rush for 1,216 yards, the 4th-best performance in team history...Paved the way for Taylor to rush for 100+ yards 4 times during the season...Helped write Vikings history as Taylor ran for a team-record 95-yard TD run at Seattle (10/22) and tied the 6th-best rushing day in team history with 169 yards on the ground...Paved the way for Artose Pinner as he posted his 1st career 100-yard rushing day with 125 yards at Detroit (12/10) in his 1st start as a Viking.

2005 The only Vikings offensive player to start all 16 games... Protected Vikings QBs as they set a team record for the most



Bryant McKinnie and teammates built students a new playground at Crestview Elementary School in Brooklyn Park, an annual event for the Vikings organization dating back to 2006.

games without an INT on the season with 9...Helped Brad Johnson lead the NFL with an INT percentage of 1.4%, as he threw only 4 picks in 294 attempts...The Vikings went 3-0 in games with a 100-yard rusher...Paved the way for Michael Bennett to rush for 100 yards for the 9th time in his career vs. Detroit (11/6)...Helped Mewelde Moore break the 100-yard mark vs. New Orleans (9/25) and at Green Bay (11/21) on Monday Night Football.

2004 Opened all 16 regular season games and both playoff games...Helped protect QB Daunte Culpepper's blind side as he posted the best season by a Vikings QB in franchise history and earned a berth in the Pro Bowl...Helped pave the way for the #4-ranked offense in the NFL that averaged a team-record 396.2 yards per game...Opened holes for rookie RB Mewelde Moore to rush for consecutive 100-yard games at New Orleans (10/17) and vs. Tennessee (10/24), including posting the 3rd-best rushing total by a Vikings rookie with 138 yards vs. Tennessee (10/24)... Forced out of game at Detroit (12/19) with back spasms and was replaced by rookie Nat Dorsey, but bounced back to start the following game vs. Green Bay (12/24)...Returned to play a Monday Night game and a playoff game in Philadelphia, the 1st time returning to his home area as an NFL player.

2003 Started all 16 games at LT...Was part of a line that opened all 16 games as a unit, 1 of only 5 teams in the NFL in 2003 to accomplish that feat...Helped pave the way for the Vikings' offense to rank #1 in the NFL for the 1st time in team history...Blocked for Moe Williams (745), Onterrio Smith (579), Michael Bennett (447), and Daunte Culpepper (422), who each rushed for 400+ yards, the 1st time in franchise history the Vikings had 4 players rush for 400+ yards...Part of a line that opened the way for Williams, Bennett, and Smith to each break the 100-yard mark in games, only the 2nd time in team history that the team had 3 players rush for 100-yard games.

2002 Stepped into starting lineup a week after signing with the

team and opened the final 7 games of the season...Started 1st career game vs. Green Bay (11/17), becoming the 1st Vikings rookie to start at LT since Todd Steussie in 1994...Saw 1st NFL action at LT vs. NY Giants (11/10), splitting time with Everett Lindsay...Helped pave the way for Michael Bennett to earn a Pro Bowl berth and run for 1,296 yards... Was 1 of 5 Miami players drafted in the 1st round of the draft, tying an NFL Draft record set by USC in 1968...Was the 1st of 11 Hurricanes players drafted in 2002, 3 from the 'Canes O-line.

COLLEGE Consensus All-America and Outland Trophy winner as a senior for the 2001 National Champs...Played 2 seasons at Miami after transferring from Lackawanna JC...Named National Player of the Year by CNN/Sports Illustrated as a senior...Finished 8th in 2001 Heisman voting, receiving 26 1st-place votes...In 2000, earned All-America honors by The Sports Xchange and Football News...Unanimous All-Big East selection... Redshirted at Miami in 1999 after transferring from Lackawanna...Did not allow a sack during his high school or college career.

PREP Played 2 seasons at Woodbury (NJ) High School... Notched 13 sacks as a senior...Helped team to an 8-2 mark and a berth in the state playoffs in 1996...Served as team captain... Lettered twice in track and field.

SOUND THE GJALLARHORN!

According to Norse mythology, the Gjallarhorn was the musical instrument that would announce the arrival of the Gods. Heimdall, the watchman of the Gods, was responsible for sounding the horn when the Gods and Viking warriors would go to battle. Down from the halls of mythical Asgard, the deities would come to wage war against their enemies. When the horn sounded for the final time, it would mark an event called Ragnarok, which was Norse mythology's version of Armageddon. The reverberating note from the horn would summon Gods and warriors from all across the heavens and earth to take part in one final, epic battle.

In 2007, the Gjallarhorn found a new home at the Hubert H. Humphrey Metrodome. Now, when the horn is sounded, it marks a battle of a different kind. It signals the arrival of the Minnesota Vikings and the start of a struggle against their opponents. Instead of clashing on some ancient, mythical plain, our Vikings grind it out on the Metrodome's turf.

2007 MINNESOTA VIKINGS GJALLARHORN SOUNDERS

SOUNDER	GAME
Hub Meeds	
T.J. Johnson	
Rick Craft	
Chuck Foreman	
Bud Grant	
Jerry Burns	
Carl Eller	
Sgt. John Kriesel	
Mark Parrish	
Joe Mauer	12/23/07 vs. Washington Redskins

2008 MINNESOTA VIKINGS GJALLARHORN SOUNDERS

SOUNDER	GAME
Dennis Koslowski	
Ron Stolski	8/23/08 vs. Pittsburgh Steelers
Heath Farwell	9/14/08 vs. Indianapolis Colts
Robert Griffith	9/21/08 vs. Carolina Panthers
Eric Hilgenberg	
Mardy Fish	11/2/08 vs. Houston Texans
Shawn Johnson	11/9/08 vs. Green Bay Packers
John Randle	11/30/08 vs. Chicago Bears
Paul Krause	12/21/08 vs. Atlanta Falcons
Syd Davy	
	1/4/09 vs. Philadelphia Eagles

NOTABLE

Sounded horn from Vikings sidelines in 1970s and 80s Re-created the classic horn from scratch 35W bridge collapse hero saved lives during tragedy Legendary Vikings RB inducted into Ring of Honor same day Hall of Fame Head Coach played for Eagles in 1950s Spent 24 seasons coaching with Vikings, including 6 as Head Coach Hall of Fame DE and Vikings career sack leader Minnesota National Guard Iraq veteran wounded in combat Bloomington native and Minnesota Wild star St. Paul native and All-Star catcher for the Minnesota Twins

NOTABLE

Noncellabelia and the second state with the second state with the second state with the second state with the second with the second state state with the second state with the second state with the second state st





GAMES/STARTS (regular season, playoffs) 2008 (3/0-NO). Total-3/0 (3/0-NO).

 Joins fellow South Dakota products Ben Leber and Chad Greenway on the Vikings roster, hailing from Aberdeen, SD.

• Played in the 2nd-ever regular season game in London vs. San Diego (10/26/08) as a member of the Saints.

OFF THE FIELD Holds bachelor's degree in agricultural business management from the University of Wisconsin...Enjoys pheasant hunting in his native South Dakota...Father competed in track and golf at Northern State (SD) University...Joins Ben Leber and Chad Greenway as the 3rd native of South Dakota on the Vikings roster, hailing from Aberdeen, SD.

PRO A kickoff specialist, known for his ability to pin opposing offenses deep in their own territory...Signed by the Vikings on 12/30/08...Spent 3 weeks as the Saints' place kicker after K Martin Gramatica was placed on injured reserve, converting 9-of-10 point after attempts and 3-of-4 FGs...First career FG was from 44 yards.

2008 Handled the place kicking and kickoff duties for the Saints in their games vs. Oakland (10/12), at Carolina (10/19), and vs. San Diego in London (10/26)...Converted 3/4 FG attempts on the year with a long of 44 yards...Converted all 4 PATs in his 1st career game vs. Oakland (10/12) and connected for F6s of 44 and 33 yards...Was good on his only FG try in the Saints' London game vs. San Diego...Placed 2 of his 17 kickoffs into the end zone, recording 1 touchback...Signed by the Saints as free agent on 10/8 after an injury to K Martin Gramatica... Originally selected with the 178th overall pick in the 6th round of the 2008 Draft by the Saints and spent training camp with the team before being released on 9/30.

COLLEGE Was a 3-year starter as the Badgers place kicker after just handling kickoff duties as a true freshman...Named

the UW Special Teams Player of the Year his junior and season seasons...Honored as a 1st-team All-America and selected as 1st-team All-Big Ten his senior season...Led the Badgers in scoring his senior season, racking up 105 points en route to being named a semi-finalist for the Lou Groza Award as the nation's top place kicker...Earned Player of the Game honors 4 times as a senior...Was a semi-finalist for the Groza Award as a junior and named 2nd-team All-Big Ten.

PREP Attended Aberdeen (SD) Central High School where he lettered 4 times in football, hockey, baseball and track...Rated as the top prep kicker in the nation...Named All-State as a kicker and All-Conference as a QB his senior season...Punted and played DB...Earned All-State Academic team recognition.



Taylor Mehlhaff gave his expertise during the Special Olympics Minnesota Punt, Pass and Kick day at Winter Park in May 2009.

MEHLHAFF'S NFL TOTALS

			SCORING								
Year	GP	FG	FGA	Pct	Lg	Blk	ХР	XPA	Pct	Blk	Pts
2008 (NO)	3	3	4	75.0	44	0	9	10	90.0	0	18
Totals	3	3	4	75.0	44	0	9	10	90.0	0	18
		FIE	LD GOALS								
Year	1-19	Pct	20-29	Pct	30-39	Pct	40-49	Pct	50+	Pct	
2008 (NO)	0/0	0.0	1/1	100.0	1/2	50.0	1/1	100.0	0/0	0.0	

SINGLE-GAME CAREER HIGHS

FG Attempts	3vs. Oakland, 10/12/08
FG Made	2vs. Oakland, 10/12/08
Long FG	44vs. Oakland, 10/12/08
PAT Attempts	5vs. San Diego, 10/26/08
PAT Made	4vs. Oakland, 10/12/08; vs. San Diego, 10/26/08
Kickoff Touchbacks	1vs. Oakland, 10/12/08
Points	10vs. Oakland, 10/12/08

2009 VIKINGS 141 TEAM GUIDE



GAMES/STARTS (regular season, playoffs) 2006 (IR-NE), 2007 (1/0-Minn), 2008 (8/0). Total-9/0.

• A 2nd-generation Tulsa player, his father, Mike, was a Golden Hurricane lineman.

· Played in career-high 8 games in 2008.

OFF THE FIELD Earned degree in management with a minor in accounting at Tulsa...Earned Academic All-America honors as a senior...Both parents are Tulsa grads...Father and uncle both played football for Golden Hurricane...Participated in Vikings Victory Visits to local children's hospitals during his tenure in Minnesota...Married in 2009 offseason.

PRO Played in career-best 8 games in 2008...Posted careehighs in season opener at Green Bay (9/8/08) on Monday Night Football...Saw 1st career game action in 2007 finale at Denver (12/30/07) and caught 1st career passes...Signed by Vikings after his release in final roster cuts by New England in 2007...Inactive for opening 9 games of rookie campaign before going on injured reserve on 11/14/06.

2008 Saw action in the opening 7 contests of the season... Tallied 5 catches (or 65 yards on the year...Recorded career highs in catches (3), receiving yards (49), and long reception (23) in his 2nd career game on Monday Night Football in the Vikings season opener at Green Bay (9/8)...Saw 3 of his 5 receptions go for 1st downs...Was inactive for 9 of the last 10 games on the year including the Wild Card Playoff game vs. Philadelphia (1/4/09) while battling injuries.

2007 Grabbed a pair of passes in 1st career game, hauling in 2 passes for 26 yards with a long of 18 from Tarvaris Jackson... Was inactive for opening 15 games of season before dressing in the regular season finale...Joined Vikings on 9/2/07, claimed off waivers from New England after final roster cuts to 53-man roster...Spent training camp with Patriots.

2006 Inactive for opening 9 games of season for Patriots before being placed on injured reserve on 11/14/06...Originally joined Patriots as a 4th-round draft pick, #106 overall.

COLLEGE Prolific pass catcher for Tulsa, ending career with 201 receptions to rank 2nd all-time among Division I-A TEs and ranked 2nd with 2,389 yards...Set an NCAA Division I record for TEs with 1,235 yards receiving as a senior...His 87 catches as a senior in 2005 ranked 2nd on the all-time single-season list by TEs...Left Tulsa ranked 4th in school history with 23 career TDs... Tulsa was the only school to recruit him as a TE.

PREP Helped traditional powerhouse Jenks High win 3 Oklahoma state titles...Team went 40-1 during his tenure...Was a 3-time letterman in basketball.

MILLS' NFL TOTALS

		RECEIVING					RUSHING					
Year	GP/GS	No.	Yds.	Avg.	Lg	TD	No	Yds	Avg	LG	TD	
2007 (N	/linn) 1/0	2	26	13.0	18	0	0	0	0.0	0	0	
2008 (N	/linn) 8/0	5	65	13.0	23	0	0	0	0.0	0	0	
Totals .	9/0	7	91	13.0	23	0	0	0	0.0	0	0	

SINGLE-GAME CAREER HIGHS

Receptions	3@	Green	Bay, 9/8/08
Receiving Yards	49@	Green	Bay, 9/8/08
Long Catch	23@	Green	Bay, 9/8/08

MILLS' CAREER GAME-BY-GAME (* starts)

		RECEIVING					
2007	Opponent	No.	Yards	Avg.	Long	TD	
12/30	@ Denver	2	26	13.0	18	0	

		RECEIVING							
2008	Opponent N	0.	Yards	Avg.	Long	TD			
9/8	@ Green Bay	3	49	16.3	23	0			
9/21	Carolina1	1	10	10.0	10	0			
11/16	@ Tampa Bay1	1	6	6.0	6	0			
TOTAL	5	5	65	13.0	23	0			





GAMES/STARTS (regular season, playoffs) 2006 (13/0), 2007 (10/0), 2008 (IR). **Total**-23/0.

 Notched 1st career sack in dramatic fashion, catching QB Tom Brady twice on Monday Night Football vs. New England (10/30/06).

Became the only undrafted rookie to post 2.0+ sacks in a game in team history.

OFF THE FIELD Started partnership in uniform and laundry service business during 2009 offseason...Has volunteered his time with the Minneapolis Park and Recreation Department... Majored in liberal arts...Hobbies include playing video games.

PRO Rebounding in 2009 from season-ending knee injury in 2008 preseason...Has shown flashes of pass-rush ability in his 2 seasons with the Vikings, notching 4.0 sacks in limited action... Originally signed as an undrafted rookie free agent following the 2006 NFL Draft...ls the only Vikings' undrafted rookie with 2.0+ sacks in a game in franchise history.

2008 Spent the entire 2008 season on the injured reserve list after injuring his knee in the 1st game of the preseason vs. Seattle (8/8).

2007 Posted a sack and 9 QB hurries while playing in 10 games...Ended season strong with 4 tackles each vs. Chicago (12/17) on Monday Night Football and the following week vs. Washington (12/23) on Sunday Night Football, making a splash in the prime-time games...Sacked Lions QB Jon Kitna vs. Detroit (12/2)...Played in the final 5 games after being inactive for the preceding 4 games...Made the most of his playing time at the end of the season, notching 13 tackles, 6 QB hurries and sack in that 5-game span.

2006 Played in 13 games after signing as an undrafted rookie free agent...Joined fellow undrafted rookie free agent CB Charles Gordon as contributors on the 8th-ranked Vikings' defense...

LEBER'S NFL TOTALS

		Tack	es								Special
Year	GP/GS	Solo	Asst.	Total	Sacks	INTs	PBU	TFL	QBH	FF/FR	Teams
2006 (Minr	ו) 13/0	5	5	10	3.0	0	1	0.0	5	1/0	0
2007 (Minr	ו) 10/0	8	7	15	1.0	0	0	1.0	9	0/0	0
2008 (Minr	ו)INJ	URED RES	SERVE								
Total		13	12	25	4.0	0	1	1.0	14	1/0	0

SINGLE-GAME CAREER HIGHS

Tackles	4vs. Chicago, 12/17/07; vs. Washin	gton, 12/23/07
	2.0vs. New England, 10/30/06	
QB Hurries	2	MITCHELL'S S
Tackles For Loss	1.0vs. Washington, 12/23/07	GAME
Forced Fumble	1vs. New England, 10/30/06	GAME vs. New Englar vs. Arizona, 11 vs. NY Jets, 12
Pass Defensed	1vs. Green Bay, 11/12/06	vs. NY Jets, 12

MITCHELL'S SACKS		
GAME	QB	SACKS
vs. New England, 10/30/06	Tom Brady	2.0
vs. Arizona, 11/26/06	Matt Leinart	0.5
vs. NY Jets, 12/17/06	Chad Pennington	0.5
vs. Detroit, 12/2/07	Jon Kitna	1.0
Total		4.0

Helped the Vikings rank #1 in the NFL in rushing defense... Tied for 3rd-most sacks in a game by a rookie with 2.0 vs. New England (10/30) and ranks as the only Vikings' undrafted rookie with 2.0+ sacks in a game...Matched season-high with 2 QB hurries at Green Bay (12/21)...Shared a sack vs. NY Jets (12/17), catching QB Chad Pennington...Posted half a sack of QB Matt Leinart and had 2 QB hurries vs. Arizona (11/26)...Finished with a season-high 3 tackles vs. Green Bay (11/12)...Posted 1st sacks of his career when he caught Patriots QB Tom Brady on Monday Night Football, ending the game with 2 tackles and his 1st career forced fumble...Saw 1st career regular-season action vs. Chicago (9/24)...Called to the active roster off the Vikings practice squad to help fill the void left by DE Erasmus James going on injured reserve...Spent the opening 2 weeks of the regular season on the practice squad and was inactive at Seattle (10/22).

COLLEGE Started 20 of the 45 games he played during his career at Mississippi...Finished with 105 tackles, including 67 solo stops and 19 tackles for a loss...Notched 5.0 career sacks for 49 yards in losses, forced 2 fumbles and recovered another... As a senior, started all 11 games at LDE.

PREP Attended Forest Hill High School in Jackson, MS... All-State 1st-team selection by the Mississippi Association of Coaches (5A) as well as The Clarion-Ledger...Named All-District and Defensive Most Valuable Player in region...Selected to participate in 2002 Alabama/Mississippi All-Star game.



 Spent 2007 and 2008 seasons with the CFL's Edmonton Eskimos, the team where Hall of Fame QB Warren Moon started his pro football career before moving to the NFL.

 Joins Vikings TE Jim Kleinsasser (North Dakota) as former Division II players from the North Central Conference on the Vikings roster.

OFF THE FIELD Earned bachelor's degree in communications at the University of Nebraska-Omaha...Has an identical twin brother Taiwo, who was his teammate at Nebraska-Omaha and now is a graduate assistant on the Mavericks' staff...His full name is Olayiwola Kendae Onatolu...name is pronounced Aw-liewah-la On-nuh-toe-loo...Was born in Chicago, but spent 3 years as a child in his parents home country of Nigeria...Aspires to a career in broadcasting...Father is a business professor.

PRO Will compete for a roster spot in a solid Vikings LB unit and contribute on special teams...Signed by the Vikings as a free agent on 12/29/08...Spent 2 seasons with the Edmonton Eskimos of the CFL, showing great improvement from his rookie season to becoming a starter in 2008...Was 3rd on the Eskimos in tackles (60), tied for 4th in sacks (3.0), and tied for 1st in tackles for a loss (4) in 2008 after playing mostly on special team in 2007.

2008 Set career highs in all major statistical categories... Tallied 60 tackles in 14 games, good for 3rd on the team, with another 8 coming on special teams...Tied for 1st on the team with 4 TFLs, tied for 2nd with 2 FRs and tied for 4th with 3 sacks...Tied for the lead in tackles with 5 in the Eskimos East Semi-Final game vs. Winnipeg (11/8)...Led or tied for the team lead in tackles in 7 out of the 14 games he played in...Saw action in 14 of 18 regular season games with 12 starts, including the final 11 contests...Started both postseason matchups.

2007 Saw action in 10 games mainly on special teams... Recorded 8 defensive tackles and 4 special teams stops, adding 1 sack and 1 FF...Notched his 1st career sack vs. Calgary (9/7)... Tallied a season-high 3 tackles vs. Winnipeg (7/13).

COLLEGE Earned Division II All-America honors as a junior and senior by Collegesportsreport.com...Recorded 324 career total tackles in his collegiate career, 5th in school history...Was named All-North Central Conference after each of his 4 seasons (2nd-team his sophomore year)...Captured team's Outstanding LB award in 2005 and Defensive MVP award in 2006.

PREP Attended Papillion North (NE) High School where he excelled in football and track...Set the school's all-time record for rushing yards in a game with 326...Rushed for 1,500 yards and scored 16 TDs his senior year en route to 2nd team All-State honors...Played in Nebraska Shrine Bowl following his senior campaign.

OH CANADA

Vikings LB Kenny Onatolu took a different route to competing for a roster spot with the Vikings in 2009, spending the past 2 seasons with Edmonton of the Canadian Football League. His experience north of the border continues a connection the Vikings have had to the CFL dating to the start of the franchise in 1961. Most notably, legendary Head Coach Bud Grant came to the Vikings in 1967 after establishing himself as a top-notch coach with the Winnipeg Blue Bombers for a decade (1957-66). Grant won 4 Grey Cup titles as coach of the team he played with from 1953-56, setting a record with 5 INTs in a 1953 game against Saskatchewan. During Grant's days with Winnipeg he coached future Vikings WR Leo Lewis' father, Leo, a star RB who earned a spot in the CFL Hall of Fame. Before the younger Lewis found a home with the Vikings, he also played in the CFL. During Grant's playing days with Winnipeg, the head coach of the club was Allie Sherman, who went to to be head coach of the NY Giants.

The Vikings passing game got a boost during the 1994-96 seasons from a former CFL star when OB Warren Moon came to the team in a trade with the Houston Oilers. Moon went to the Pro Bowl in 1994 and '95. Vikings ironman Jim Marshall began his pro career in the CFL in 1950. The Vikings went to Super Bowl IV behind the gritty leadership of QB Joe Kapp, a former British Columbia Lions QB that would go down in football history as the only QB to lead his teams to a Super Bowl, Grey Cup and Rose Bowl. Moon and Grant have earned induction into both the Pro Football Hall of Fame and the Canadian Football Hall of Fame. Currently, Marc Trestman, an assistant on Grant's Vikings staff, is the head coach for Montreal in the CFL. Vikings assistant Dennis Polian came to the squad in 2009 after coaching with the CFL's Hamilton Tiger-Cats in 2008.





Vikings legend Bud Grant coached CFL Hall of Famer Leo Lewis, Sr. (pictured right) in Winnipeg and his son, Leo, with the Vikings. Vikings LB Kenny Onatolu is the latest Vikings connection to the CFL, having played in Edmonton in 2007 and 2008.





GAMES/STARTS (regular season, playoffs) 2005 (13/0, 2/0-Den.), 2006 (16/0-Den.), 2007 (15/3-Den.), 2008 (16/2-Den.), Totals- 60/5, 2/0.

 Standout special teams player with Denver during his 4 seasons as a Bronco who has 5 career starts.

• Teammates at Washington State with fellow Vikings DBs Eric Frampton and Husain Abdullah.

OFF THE FIELD Earned degree in business/advertising... Worked with the Darrent Williams Foundation during his Broncos career...Has spent time working with Big Brothers program... Aspires to own an advertising company following his football career...Joins fellow Washington State DBs Eric Frampton and Husain Abdullah on the Vikings roster in 2009, the 3 were teammates with the Cougars.

PRO Signed by Vikings as a free agent, the 1st free agent signee from outside the organization in 2009...Has started 5 career games, including as a nickel back in 2007 regular season finale vs. Minnesota (12/30/07)...Leader of Denver special teams units during his 4 seasons with the club, led team in special teams tackles in 2008 and was 2nd on squad in 2005 and 2006... Snared career-high 2 INTs in 2007...Position coach at Denver was former Vikings DB Ronnie Bradford...Originally a 3rd-round draft pick by Denver (#76 overall) in 2005.

2008 Stepped into starting lineup for 2 games at LCB in place of injured Champ Bailey...Started games at LCB vs. Miami (11/2) and at Cleveland (11/6) and had a takeaway in each game...His 29 tackles nearly matched his previous 3 seasons total of 32 tackles...Snared an INT off Chad Pennington vs. Miami (11/2) and returned it 13 yards, the 1st return yards of his career, and had career-best 12 tackles...Recovered Browns fumble at Cleveland (11/6) on NFL Network Thursday night game.

2007 Started career-best 3 games and grabbed career-high 2 INTs...Ranked 4th on team in special teams tackles...Started 1st career game and had 1st INT at Kansas City (11/11) off Damon Huard...Picked off 2nd pass at Chicago (12/5)...Started games at Houston (12/13) and vs. Minnesota (12/30), helping Broncos to

PAYMAH'S NFL TOTALS

		Tackl	es								Special
Year	GP/GS	Solo	Asst.	Total	Sacks	INTs	PBU	TFL	QBH	FF/FR	Teams
2005 (Den)	13/0	2	1	3	0.0	0 (0)	0			0/0	11
Playoffs		0	0	0	0.0	0 (0)	0			0/0	1
2006 (Den)	16/0	14	0	14	0.0	0 (0)	2			0/1	12
2007 (Den)	15/3	14	1	15	0.0	2 (0)	6			0/0	8
2008 (Den)	16/2	26	3	29	0.0	1 (13)	4			0/1	11
Totals	60/5	56	5	61	0.0	3 (13)	12			0/2	42
Playoffs	<i>2/0</i>	0	0	0	0.0	0	0			0/0	1

SINGLE-GAME CAREER HIGHS

Tackles	12vs. Miami, 11/2/08
Opp. Fumble Recovery	1@ Cleveland, 11/6/08
Special Teams Tackles	4vs. Seattle, 12/3/06

OT win over Vikings...Part of squad that played in 4 OT games during the season.

2006 Ranked 2nd among Broncos in special teams tackles... Saw time on defense as a backup DB during the season, notching 14 tackles...Recovered Broncos fumble on punt return at Pittsburgh (11/5)...Had 6 tackles at Arizona (12/17)...Set careerhigh with 4 tackles on special teams vs. Seattle (12/3).

2005 Played in final 13 regular season games and both playoff contests as a rookie for the 13-3 AFC West champions that advanced to the AFC Championship game vs. Pittsburgh... Ranked 2nd on team in special teams tackles with 11...Played in 1st career game at Jacksonville (10/2) after being inactive for the opening 3 games of the season.

COLLEGE Was a full-time starter as a junior and senior, earning Honorable Mention All-Pac 10 as a senior...Chosen to play in East-West Shrine Game following senior year...As a sophomore, helped the Cougars share the Pac 10 crown and faced Oklahoma in the Rose Bowl.

PREP Earned All-State honors as a senior at Culver City High in Culver City, CA where he excelled as a WR and DB...Named team offensive MVP as a senior...Standout sprinter and relay team member in track.

GAME

Total

PAYMAH'S INTERCEPTIONS

OR

INT

3 (13)



ADRIAN PETERSON RB / #28

HEIGHT 6-1 WEIGHT 217

DOB 3-21-85

COLLEGE OKLAHOMA

NFL 3rd YEAR

ACQUIRED D1 (#7) FOR 2007

VIKINGS 3rd YEAR

GAMES/STARTS (regular season, playoffs) 2007 (14/9), 2008 (16/15, 1/1). **Totals-** 30/24, 1/1.

• Became the 1st Vikings RB to lead the NFL in rushing in 2008, setting the team record with 1,760 yards.

• Set NFL single-game rushing record with 296 yards vs. San Diego in 2007, the 8th game of his career.

• Followed up 2007 breakout season with 2008 **Bert Bell Award** from the Maxwell Club as Pro Football Player of the Year and runner-up in AP Offensive Player of the Year voting.

OFF THE FIELD Works with youth through his All Day Foundation, with the motto "Giving Back Every Day, All Day"... Hosted Special Olympics of Minnesota Punt, Pass and Kick event at Winter Park in 2008 and 2009...Earned \$10,000 for the University of Minnesota Children's Hospital for twice earning FedEx Ground Player of the Week award...Comes from an athletic family as mother, Bonita Jackson, was a track and field star and father, Nelson Peterson, was a collegiate basketball player at Idaho State...His uncle, Ivory Lee Brown, was an NFL player and suited up for the Vikings in 1993...Endured the tragic loss of his brother as a youth and his steptrother the night before the NFL Scouting Combine...Majored in sociology...Hosted football camp in Norman, OK the past 2 summers...Has a daughter, Adeja.

HONORS 2008 Associated Press All-Pro 1st Team...2008 Bert Bell Player of the Year Award by Maxwell Club...2008 FedEx Ground Player of the Year...2007, 2008 Pro Bowl starter...Pro Bowl MVP as rookie...2007 Associated Press Offensive Rookie of the Year...2007 Diet Pepsi NFL Rookie of the Year...2007 Associated Press All-Pro 2nd Team...2007 and 2008 Vikings Offensive MVP as voted by teammates...2007 Pro Football Weekly All-Rookie Team...NFL Rookie of the Month in September 2007 and October 2007...NFC Offensive Player of the Week at Chicago (10/14/07), vs. San Diego (11/14/07)... FedEx Ground Player of the Week at Chicago (10/14/07).

RUN ON RECORDS

Adrian Peterson's impact on the Vikings and NFL record book in his opening 2 seasons has been impressive. Entering his 3rd season, Peterson already holds the NFL single-game rushing record, the Vikings single-season record and set the team mark for most 100-yard games in a season with 10 in 2008.

NFL SINGLE-GAME RUSHING	
RB, GAME	YARDS
Adrian Peterson (Minn.) vs. San Diego, 11/4/07	296
Jamal Lewis (Balt.) vs. Cleveland, 9/14/03	295
Corey Dillon (Cinn.) vs. Denver, 10/22/00	278

VIKINGS TOP RUSHING GAMES	
RB, GAME	YARDS
Adrian Peterson vs. San Diego, 11/4/07	
Adrian Peterson @ Chicago, 10/14/07	224
Chuck Foreman @ Philadelphia, 10/24/78	200

VIKINGS TOP RUSHING SEASONS	
RB, SEASON	YARDS
Adrian Peterson, 2008	1,760
Robert Smith, 2000	1,521
Adrian Peterson, 2007	1,341





San Diego (11/4/07).

PRO Set Vikings single-season rushing record with 1,760 yards in 2008, now holding the 1st and 3rd-best single-season totals in team history in only 2 seasons... Became the 1st Viking to lead the NFL in rushing in 2008...Tabbed by the Maxwell Club as the Bert Bell Award winner as the Player of the Year...Ranks 4th in NFL history for most rushing yards in a players opening 2 seasons with 3,101 yards...Re-wrote the Vikings rockie record book with one of the biggest debut seasons in NFL history en route to the NFL Offensive Rookie of the Year and Diet Pepsi Rookie of the Year awards...Set new NFL single-game rushing mark with 296 yards vs. San Diego (11/4/07)...Came to the Vikings as the 10th RB selected by the team in the 1st round...The only Vikings RBs selected as high or higher were Tommy Mason (#1, 1961), Clinton Jones (#2, 1967) and Darrin Nelson (#7, 1982)...The Ione OU Sooner drafted by the Vikings in the 1st round.

2008 Led NFL in rushing and set Vikings single-season record with 1,760 yards, becoming the 1st Vikings RB to lead the League in rushing yards...Recognized by Maxwell Club with the Bert Bell Player of the Year award, 1st-Team Associated Press All-Pro honoree, Pro Bowi starter and voted by teammates as Vikings Offensive MVP...Tied for 2nd in Associated Press voting for Offensive Player of the Year and finished 4th in AP polling for NFL MVP...Set Vikings record with 10 games over the 100-yard mark...Set team record for rushing attempts with 363, breaking the old record held by Chester Taylor in 2006 by 60 carries...



BIG PLAY POTENTIAI

Adrian Peterson has showcased his ability to change games by running the ball, catching passes and fielding returns. Peterson set a team record as a rookie with 4 runs of 50+ yards in 2007 and followed that with 3 more during the 2008 season.

PETERSON'S LONGEST PLAYS	
OPPONENT	PLAY
at Chicago, 10/14/07	73t rush
vs. NY Giants, 12/28/08	67t rush
at Chicago,10/14/07	67t rush
vs. San Diego, 11/4/07	64t rush
vs. Atlanta, 9/9/07	
vs. Chicago, 11/30/08	
vs. Green Bay, 9/30/07	55 rush
at Chicago, 10/19/08	
at Chicago, 10/14/07	
vs. Green Bay, 9/30/07	

MOST CAREER 50+ RUNS IN	VIKINGS HISTORY
PLAYER, SEASONS	50+ YARD RUNS
Robert Smith, 1993-2000	
Adrian Peterson, 2007-08	7
Michael Bennett, 2001-05	4
Tommy Mason, 1961-66	

Set Vikings record for yards rushing per game at 110.0...Ran for 192 yards vs. Green Bay (11/9), the 4th-best single-game rushing total in team history, giving him the 1st, 2nd and 4th-most rushing yards in a game in Vikings history...Named the NFC Offensive Player of the Week for his performance vs. Green Bay (11/9) along with FedEx Ground Player of the Week...Earned FedEx Ground Player of the Week honors for games vs. Houston (11/2) and at Arizona (12/14).

2007 Burst onto the NFL scene with a record-breaking rookie season...Earned Offensive Rookie of the Year honors from Associated Press and Diet Pepsi Rookie of the Year...Named a starter in the Pro Bowl and earned MVP of the game ... Led the NFC with 1,341 rushing yards, ranked 2nd in the NFL and had the 2nd-best single season in Vikings history...Set an NFL single-game record with 296 rushing yards vs. San Diego (11/4), breaking the old record of 295 by Jamal Lewis...Set the #1 and #2 single-game rushing totals in Vikings history with the 296 vs. San Diego and 224 at Chicago (10/14)...Ranked 1 behind the Vikings single-season record with 12 rushing TDs...Teamed with Chester Taylor to set a Vikings record for combined rushing yards with 2,185...Set new Vikings team rushing record with 2,634 yards and helped team rank #1 in the NFL in rushing offense...Led the NFL in rushing yards per game with 95.8...Set Vikings record with an average of 5.6 vards per carry...Set Vikings record with 4

ALL DAY, ALL THE WAY

Adrian Peterson has flashed his dynamic playmaking ability and scorched defenses for big plays throughout his opening 2 NFL seasons.

MOST 50+ RUNS BY VIKINGS IN A SEASON RB, SEASON Adrian Peterson, 2007	50+ RUNS
Adrian Peterson, 2008	
Robert Smith, 1997, '98, '00	
Michael Bennett, 2002	
100-YARD GAMES IN A CAREER BY VIKINGS	
RB	GAMES
Robert Smith	29
Chuck Foreman	17
Adrian Peterson	16
100-YARD GAMES IN A SEASON BY VIKINGS	
RB, SEASON	GAMES
Adrian Peterson. 2008	10
Robert Smith, 2000	8
Adrian Peterson, 2007	6
Robert Smith, 1997	6
VIKINGS RUSHING TDS IN A SEASON	
RB, SEASON	TDs
Terry Allen, 1992	13
Chuck Foreman, 1976	
Chuck Foreman, 1975	13
Adrian Peterson. 2007	12

rushes of 50+ yards during the season and tied a Vikings record with 7 plays of 50+ yards (4 runs, 1 reception, 2 kickoff returns).

COLLEGE A 3-time All-Big 12 1st-Team honoree...2004 Heisman Trophy runner-up...2004 AP 1st-Team All-America, the 1st OU true freshman to earn the honor and the 1st true freshman on the team since 1996 (Dre Bly)...Played 31 games over 3 seasons...Set the school record with 1,925 yards as a freshman in 2004, breaking Billy Sims' record of 1,896 in 1978...Broke Ron Dayne's NCAA freshman rushing record...Ranks 3rd in OU history with 4,045 yards and 4th with 41 rushing TDS...The only OU RBs with more career yards are Billy Sims and Joe Washington...Broke the 100-yard mark in 22 times in 31 games.

PREP Was the consensus national player of the year as a senior at Palestine (TX) High...Broke the 2,000-yard mark as a junior and senior...Competed in basketball and track.



Adrian Peterson hosted participants from Special Olympics Minnesota for a Punt, Pass and Kick competition for the 2nd straight year at Winter Park as part of his All Day Foundation.

PETERSON'S NFL TOTALS

	RUSHING					RECEIVING					
Year G	P/GS	No.	Yds.	Avg.	Lg	TD	No.	Yds.	Avg.	Lg	TD
2007 (Minn)	14/9	238	1,341	5.6	73t	12	19	268	14.1	60t	1
2008 (Minn) 1	6/15	363	1,760	4.8	67t	10	21	125	6.0	16	0
Playoffs	1/1	20	83	4.2	40t	2	0	0	0.0	0	0
Total3	80/24	601	3,101	5.2	73t	22	40	393	9.8	60t	1
Playoffs	1/1	20	83	4.2	40t	2	0	0	0.0	0	0

		K	ICKOFF F	RETURNS		
Year	GP/GS	No.	Yds.	Avg.	Lg	TD
2007 (Minn).	14/9	16	412	25.8	53	0
2008 (Minn).	16/15	1	16	16.0	16	0
Playoffs	1/1	1	20	20.0	20	0
Total	30/24	17	428	25.2	53	0
Playoffs	1/1	1	20	20.0	20	0

SINGLE-GAME CAREER HIGHS

Rushing Attempts
Rushing Yards296vs. San Diego, 11/4/07
Long Rush
Rushing TDs3@ Chicago, 10/14/07; vs. San Diego, 11/4/07
Receptions
Receiving Yards
Long Reception 60tvs. Atlanta, 9/9/07
Kickoff Returns
Kickoff Return Yards128@ Chicago, 10/14/07
Long Kickoff Return

PETERSON VS. THE NATIONAL FOOTBALL LEAGUE (REGULAR SEASON AND PLAYOFFS) VS. THE AMERICAN FOOTBALL CONFERENCE

		RU	SHING				REC	CEIVING		
TEAM G/S	Att.	Yards	Avg.	Long	TD	No.	Yards	Avg.	Long	TD
Denver1/0	11	36	3.3	8	0	0	0	0.0	0	0
Houston1/1	25	139	5.6	40	1	0	0	0.0	0	0
Indianapolis1/1	29	160	5.5	29	0	4	20	5.0	13	0
Jacksonville1/0	17	80	4.7	21	0	0	0	0.0	0	0
Kansas City1/1	25	102	4.1	16	1	3	48	16.0	35	0
San Diego1/1	30	296	9.9	64t	3	1	19	19.0	19	0
Tennessee1/1	18	80	4.4	28t	2	4	21	5.3	8	0
VS. THE NATIONAL FOOTBA										
TEAM G/S	Att.	Yards	Avg.	Long	TD	No.	Yards	Avg.	Long	TD
Arizona1/1	28	165	5.9	32	0	0	0	0.0	0	0
Atlanta2/1	41	179	4.4	17	0	3	76	25.3	60t	1
Carolina1/1	17	77	4.5	14	0	0	0	0.0	0	0
Chicago4/4	90	554	6.2	73t	8	5	29	5.8	17	0
Dallas1/0	12	63	5.3	20t	1	1	12	12.0	12	0
Detroit4/4	82	398	4.8	28	2	7	72	10.3	24	0
Green Bay4/3	72	452	6.3	55	2	8	64	8.0	16	0
NY Giants1/1	21	103	4.9	67t	1	0	0	0.0	0	0
New Orleans1/1	21	32	1.5	7	0	1	9	9.0	9	0
Philadelphia2/2	40	153	3.8	40t	2	0	0	0.0	0	0
San Francisco1/0	14	3	0.2	4	0	0	0	0.0	0	0
Tampa Bay1/1	19	85	4.5	22	0	1	-3	-3.0	-3	0
Washington1/1	9	27	3.0	18	0	2	21	10.5	14	0

PETERSON'S TOUCHDOWNS	
Game	Play
vs. Atlanta, 9/9/07	60 pass from T. Jackson
@ Kansas City, 9/23/07	11 run
@ Chicago, 10/14/07	67 run, 73 run, 35 run
@ Dallas, 10/21/07	20 run
vs. San Diego, 11/4/07	1 run, 64 run, 46 run
vs. Detroit, 12/2/07	16 run, 13 run
vs. Chicago, 12/17/07	1 run, 8 run
@ Green Bay, 9/8/08	3 run
@ Tennessee, 9/28/08	
@ Chicago, 10/19/08	1 run, 54 run
vs. Houston, 11/2/08	1 run
vs. Green Bay, 11/9/08	
@ Jacksonville, 11/23/08	16 run
vs. Chicago, 11/30/08	1 run
vs. NY Giants, 12/30/08	67 run
vs. Philadelphia, 1/4/09*	40 run, 3 run
Total	25
*playoffs	

PETERSON'S 100-YARD RUSHING DAYS	
GAME (*-starts)	YARDS-ATT-TD
vs. Atlanta, 9/9/07	103-19-0
@ Kansas City, 9/23/07*	102-25-1
vs. Green Bay, 9/30/07	112-12-0
@ Chicago, 10/14/07*	
vs. San Diego, 11/4/07*	
vs. Detroit, 12/2/07*	116-15-2
@ Green Bay, 9/8/08*	103-19-1
vs. Indianapolis, 9/14/08*	
vs. Detroit, 10/12/08*	111-25-0
@ Chicago, 10/19/08*	121-22-2
vs. Houston, 11/2/08*	139-25-1
vs. Green Bay, 11/9/08*	192-30-1
vs. Chicago, 11/30/08*	131-28-1
@ Detroit, 12/7/08*	105-22-0
@ Arizona, 12/14/08*	
vs. NY Giants, 12/28/08*	103-21-1

PETERSON'S CAREER GAME-BY-GAME (* Starts)

1 ETERIO	on o onneen anne or a		,							
		R	USHING					RECEI	/ING	
2007	MINNESOTA Att	. Yards	Avg.	Long	TD	No.	Yards	Avg.	Long	TD
9/9	Atlanta19	9 103	5.4	15	0	1	60	60.0	60t	1
9/16	@ Detroit*20	D 66	3.3	11	0	4	52	13.0	24	0
9/23	@ Kansas City*2	5 102	4.1	16	1	3	48	16.0	35	0
9/30	Green Bay1	2 112	9.3	55	0	1	6	6.0	6	0
10/14	@ Chicago*2	D 224	11.2	73t	3	1	9	9.0	9	0
10/21	@ Dallas1	2 63	5.3	20t	1	1	12	12.0	12	0
10/28	Philadelphia*20	0 70	3.5	17	0	0	0	0.0	0	0
11/4	San Diego*3	D 296	9.9	64t	3	1	19	19.0	19	0
11/11	@ Green Bay*1	1 45	4.1	12	0	3	14	4.7	11	0
11/18	Oakland	. INACTIVE								
11/25	@ NY Giants	. INACTIVE								
12/2	Detroit*1	5 116	7.7	28	2	1	10	10.0	10	0
12/9	@ San Francisco 14	4 3	0.2	4	0	0	0	0.0	0	0
12/17	Chicago*2	0 78	3.9	28	2	1	17	17.0	17	0
12/23	Washington*	9 27	3.0	18	0	2	21	10.5	14	0
12/30	@ Denver 1	1 36	3.3	8	0	0	0	0.0	0	0
Totals	GP/GS: 14/9 23	B 1,341	5.6	73t	12	19	268	14.1	60t	1

			RL	ISHING					RECEIV	ING	
2008	MINNESOTA	Att.	Yards	Avg.	Long	TD	No.	Yards	Avg.	Long	TD
9/8	@ Green Bay*	19	103	5.4	34	1	1	11	11.0	11	0
9/14	Indianapolis*	23	160	5.5	29	0	4	20	5.0	13	0
9/21	Carolina*	17	77	4.5	14	0	0	0	0.0	0	0
9/28	@ Tennessee*	18	80	4.4	28t	2	4	21	5.3	8	0
10/6	@ New Orleans*	21	32	1.5	7	0	1	9	9.0	9	0
10/12	Detroit*	25	111	4.4	13	0	1	-5	-5.0	-5	0
10/19	@ Chicago*	22	121	5.5	54t	2	1	9	9.0	9	0
11/2	Houston*	25	139	5.6	40	1	0	0	0.0	0	0
11/9	Green Bay*	30	192	6.4	29t	1	3	33	11.0	16	0
11/16	@ Tampa Bay*	19	85	4.5	22	0	1	3	3.0	3	0
11/23	@ Jacksonville	17	80	4.7	21	1	0	0	0.0	0	0
11/30	Chicago*	28	131	4.7	59	1	2	-1	-0.5	1	0
12/7	@ Detroit*	22	105	4.8	25	0	1	15	15.0	15	0
12/14	@ Arizona*	28	165	5.9	32	0	0	0	0.0	0	0
12/21	Atlanta*	22	76	3.5	17	0	2	16	8.0	11	0
12/30	NY Giants*	12	103	4.9	67t	1	0	0	0.0	0	0
Totals	GP/GS: 16/15	363	1,760	4.8	67t	10	21	125	6.0	16	0
PLAYOFF	S										
1/4/09	Philadelphia	20	83	4.2	40t	2	0	0	0.0	0	0



DREW RADOVICH T/#60

HEIGHT 6-5 WEIGHT 305

DOB 6-20-85

COLLEGE USC

ACQUIRED ROOKIE FA FOR 2008 NFL 1st YEAR

VIKINGS 1st YEAR

GAMES/STARTS (regular season, playoffs) 2008 (IR).

• Protected Vikings QB J.D. Booty during their USC careers.

OFF THE FIELD Holds degree in sociology...Father, Mark, was a LB at Arizona State from 1974-76...Aspires to a career in law enforcement...Enjoys surfing and snowboarding.

PRO Returns from shoulder injury in 2009 that placed him on injured reserve for most of 2008 season...Made the opening-day 53-man roster in 2008 as a rookie free agent.

2008 Placed on injured reserve on 10/13...Inactive for opening 6 games of season...Earned place on 53-man roster after preseason.

COLLEGE Started 25 games at T and G...Honorable Mention All-PAC 10 as a senior RT...Started on Rose Bowl title teams as a junior and senior...Invited to Senior Bowl.

PREP Led Mission Viejo (CA) High to undefeated CIF Division II titles in 2001 and 2002...Played in US Army All-America game... Consensus All-America choice as a senior.



GAMES/STARTS (regular season, playoffs) 2008 (3/0).

· Made splash as a rookie return man in 2008.

 Climbed his way from a rookie free agent to a spot on the Vikings practice squad and eventually played in 3 games during the 2008 season.

OFF THE FIELD Majored in athletic coaching at WVU... Married to Dominique, the couple has a daughter, Darion.

PRO Will compete for expanded role on special teams with Vikings in 2009...Started 2008 season on Vikings practice squad for 10 weeks before moving to active roster...Joined Vikings as a rookie free agent in 2008...Declared for NFL Draft following his junior season at WVU.

2008 Played in 3 games and served as a kickoff return man... Sidelined for final 3 regular season games and Wild Card Playoff vs. Philadelphia (1/4/09) with foot injury...Started season on practice squad for opening 10 weeks...Played in 1st career game vs. Jacksonville (11/23)...Rambled for longest kickoff return by a Viking for the season with 49-yarder vs. Chicago (11/30) on Sunday Night Football...Nothed 4 special teams tackles.

COLLEGE Left his mark on WVU record book in only 3 seasons...Tied school record with 12 TD catches in 2007 and tied for 4th with 64 catches...Became only the 10th WVU player with over 3,000 all-purpose yards - 1,550 receiving, 1,126 on returns and 410 rushing...Left WVU ranked 3rd with 19 career TD catches... Ranks 2nd with a 26.8 kickoff return average...Named All-Big East 2nd-Team honoree as a sophomore and junior...Scored vs. Maryland in 2006 on a 96-yard kickoff return.

PREP Led Hahnville (LA) High to Louisiana Class 5A state title as a senior with a 15-0 mark...Named MVP of state title game... Named All-State in football as a senior and won state title in the long jump.

REYNAUD'S NFL TOTALS

KICKUFF F	RETURNS					5	pecial leams	
Year	GP/GS	No.	Yds	Avg.	Long	TD	Tackles	
2008 (Min	n) 3/0	8	201	25.1	49	0	4	

SINGLE-GAME CAREER HIGHS

Kickoff Returns4@ Detroit, 12/7/08
Kickoff Return Yards103@ Detroit, 12/7/08
Long Kickoff Return49vs. Chicago, 11/30/08
Special Teams Tacklesvs. Chicago, 11/30/08





SIDNEY RICE UNR / #18 HEIGHT 6-4 WEIGHT 202 ACQUIRED D2 (#44) FOR 2007

DOB 9-1-86

COLLEGE SOUTH CAROLINA

ACQUIRED D2 (#44) FU NFL 3rd YEAR VIKINGS 3rd YEAR

GAMES/STARTS (regular season, playoffs) 2007 (13/4), 2008 (13/3, 1/0). **Total-** 26/7, 1/0.

· Matched career-high with 4 TD catches in 2008.

• Threw the longest pass by a Viking in 2007, a 79-yarder to TE Visanthe Shiancoe vs. Oakland (11/18/07).

OFF THE FIELD Helped lead Vikings Victory Visits to children's hospitals during 2009 offseason...Majored in African-American studies at USC...Turned 21 during the week of the regular-season opener his rookie year...Recruited to USC by legendary coach Lou Holtz...Played his final 2 collegiate seasons for Steve Spurrier, a former NFL QB and Redskins coach...High school teammates with Redskins LB Rocky McIntosh...Aspires to a career in coaching or youth mentoring.

PRO Vikings are 6-2 in games Rice catches a TD pass... Catches a TD every 5.7 receptions during his career...Has caught a TD from all 4 Vikings QBs who have started during his 2-year career...Has caught a TD in each of the 3 career games he has played against the Vikings border-rival Packers...Ranks 3rd among the 34 WRs drafted in 2007 with 8 TDs, trailing only Calvin Johnson (16) and Dwayne Bowe (12) ... Had impressive debut season as a rookie in 2007, ranking tied for 1st in the NFC among rookies and 2nd in the NFL with 4 TD catches...Threw the Vikings longest pass of the 2007 season and tied for the longest TD catch of the season...His 4 TD catches in 2007 ranked as the 4th-most by a Vikings rookie...Teamed with RB Adrian Peterson to catch 2 of the 4 longest passes by NFL rookies in 2007 ... Helped Vikings notch 5 pass plays of 60+ yards in 2007, taking part in 2 of the plays- 1 as the passer and 1 as the receiver...Selected with the 44th overall choice, obtained after trading from #41 to #44 with Atlanta and acquiring an extra 4th-round pick in 2007...Joined fellow Vikings draftee Adrian Peterson as rookies who entered the NFL draft early...Was the 7th WR drafted and the 1st WR taken in the 2nd round...Joined the impressive total of 41 players from the SEC who were drafted in 2007, the most of any conference in college football...Teammates at South Carolina with Vikings 2008 draft pick Jasper Brinkley.

2008 Snared 4 TD catches in his 15 receptions during the season...Had 12 of his 15 catches on the season go for 1st downs on 3rd or 4th down...Had season-high 3 catches at Jacksonville (11/23)...Started 3 games and played in 13 during regular season...Played in 1st career playoff action in Wild Card game vs. Philadelphia (11/409)...Caught 2 TDs each from starting OBs Gus Freotte and Tarvaris Jackson...Missed 3 games vihile battling knee injury in early season...Hauled in season-long pass, a 23-yard TD, at Green Bay (9/8) in season opener on Monday Night Football...Opened the scoring in a 28-27 win vs. Green Bay (11/9) on 3-yard pass from Freotte.

2007 Had impressive rookie season, ranking tied for 1st in the NFC and 2nd in the NFL among rookies with 4 TD catches...Led Vikings with 4 TD receptions and ranked 2nd on team in yards... Threw the longest pass of the Vikings season, a 79-yarder to TE Visanthe Shiancoe on a reverse pass, setting a team record as the longest pass by a non-OB in franchise history...Completed 2 passes in the Oakland game for 94 yards, hitting Troy Williamson later in the game for 15 yards...Tied for the longest TD catch by a Viking on the season with a 60-yarder at NY Giants (11/25) on the 2nd play of the game en route to a 41-17 upset win over the eventual Super Bowl XLII champs...Caught 2 of the 4 longest TD passes by the Vikings for the season...Started the season opener vs. Atlanta (9/9), only the 5th rookie VMR to start the opener in team history...Had season-high 6 catches vs. Green Bay (9/30) and scored 1st career TD on a 15-yard pass from Kelly Holcomb... Caught 4th TD of the season on a 2-yard pass from Tarvaris Jackson vs. Detroit (12/2), a game where rookie draftees Adrian Peterson, Aundrae Allison and Rice all scored TDs.

COLLEGE Was a 1st-Team All-SEC honoree as a sophomore...Recognized as a 3rd-Team All-America as a freshman and sophomore...Broke school record with 23 career TD catches, breaking the mark of 19 held by Robert Brooks and Jermale Kell/...Set a USC record as the only player to break the 1,000yard receiving mark in 2 seasons...Left with 2 of the 3 highest single-season reception marks at the school with 72 and 70, trailing Sterling Sharpe's 74...Started 23 of his 24 career games... Broke the 100-yard receiving mark 11 times...Caught a pass in all 24 career games...Named 2006 Liberty Bowl Offensive MVP in his final college game against Houston...Played in 2005 Independence Bowl against Missouri and caught career-high 12 passes...Granted medical redshirt in 2004.

PREP Standout at Gaffney (SC) High was tabbed as South Carolina Offensive Player of the Year as a senior by High School Sports Report...Top WR prospect in the state caught 25 prep TDs...Helped lead Gaffney to Class 4A state title on the hardwood with a 28-0 record and was named the Player of the Year in Class 4A hoops.



Sidney Rice took a leadership role in 2009 offseason community visits, bringing teammates to Gillette Children's Speciality Healthcare as part of the Children's Miracle Network.

RICE'S NFL TOTALS

			RECE	IVING				RU	SHING			
Year	GP/GS	No.	Yds.	Avg.	Lg	TD	No.	Yds.	Avg.	Lg	TD	
2007 (Minn)) 13/4	31	396	12.8	60t	4	0	0	0.0	0	0	
2008 (Minn)) 13/3	15	141	9.4	23t	4	0	0	0.0	0	0	
Playoffs	1/0	2	27	13.5	14	0	0	0	0.0	0	0	
Totals	26/7	46	537	11.7	60t	8	0	0	0.0	0	0	
Playoffs .	1/0	2	27	13.5	14	0	0	0	0.0	0	0	
PASSING												
Year	GP/GS	Att.	Com	p.	Pct.	Yards	Yds/At	t TD	INT	LG	Sk/Yds	Rating
2007 (Minn)) 13/4	2		2	100.0	94	47.0	0 0	0	79	0/0	118.8
2008 (Minn)) 13/3	1		0	0.0	0	0.0	0 0	0	0	0/0	39.6
Totals	26/7	3		2	66.6	94	31.3	0	0	79	0/0	109.7

SINGLE-GAME CAREER HIGHS

Receptions	6	vs. Green Bay, 9/30/07
Receiving Yards	82	@ NY Giants, 11/25/07
Long Reception	60t	@ NY Giants, 11/25/07
TD Reception	1	8 times, last @ Arizona, 12/14/08
Passing Attempts	2	vs. Oakland, 11/18/07
Passing Completions	2	vs. Oakland, 11/18/07
Long Pass	79	vs. Oakland, 11/18/07
Passing Yards	94	vs. Oakland, 11/18/07

RICE'S CAREER GAME-BY-GAME (*-starts)

2007	No.	Yards	Avg.	Lg	TD
9/9	Atlanta2	10	5.0	6	0
9/16	@ Detroit0	0	0.0	0	0
9/23	@ Kansas City*2	21	10.5	11	Ō
9/30	Green Bay6	75	12.5	15t	1
10/14	@ Chicago1	13	13.0	13	0
10/21	@ Dallas0	0	0.0	0	0
10/28	Philadelphia3	27	9.0	13	0
11/4	San Diego*4	66	16.5	40	1
11/11	Green BayIN	ACTIVE			
11/18	Oakland*	18	9.0	11	0
11/25	@ NY Giants*3	82	27.3	60t	1
12/2	Detroit5	53	10.6	22	1
12/9	@ San Francisco2	21	10.5	12	0
12/17	Chicago1	10	10.0	10	0
12/23	WashingtonIN	IACTIVE			
12/30	@ DenverIN				
Totals	GP/GS: 13/431	396	12.8	60t	4
2008	Opponent No.	Yards	Avg.	Long	TD
9/8	@ Green Bay*2	31	15.5	23t	1
9/14	Indianapolis*0	0	0.0	0	0
9/21	CarolinaIN	IACTIVE			
9/28	@ T 1				
10/6	@ Tennessee1	6	6.0	6	0
	@ New OrleansIN	6 IACTIVE	6.0	6	0
10/12	@ New OrleansIN DetroitIN	6 IACTIVE IACTIVE		6	0
10/12 10/19	@ New OrleansIN DetroitIN @ Chicago0	6 IACTIVE IACTIVE 0	0.0	0	0
10/12 10/19 11/2	@ New OrleansIN DetroitIN @ Chicago0 Houston1	6 IACTIVE IACTIVE 0 8	0.0 8.0	0 8t	0
10/12 10/19 11/2 11/9	@ New OrleansIN DetroitIN @ Chicago0 Houston1 Green Bay1	6 IACTIVE IACTIVE 0 8 3	0.0 8.0 3.0	0 8t 3t	0 1 1
10/12 10/19 11/2	Rew OrleansIN DetroitIN @ Chicago0 Houston1 Green Bay1 @ Tampa Bay2	6 IACTIVE IACTIVE 0 8 3 22	0.0 8.0 3.0 11.0	0 8t 3t 17	0 1 1 0
10/12 10/19 11/2 11/9	@ New OrleansIN DetroitIN @ Chicago0 Houston1 Green Bay1	6 IACTIVE IACTIVE 0 8 3	0.0 8.0 3.0	0 8t 3t	0 1 1
10/12 10/19 11/2 11/9 11/16	Rew OrleansIN DetroitIN @ Chicago0 Houston1 Green Bay1 @ Tampa Bay2	6 IACTIVE IACTIVE 0 8 3 22	0.0 8.0 3.0 11.0	0 8t 3t 17	0 1 1 0
10/12 10/19 11/2 11/9 11/16 11/23	Orleans O	6 IACTIVE IACTIVE 0 8 3 22 27	0.0 8.0 3.0 11.0 9.0	0 8t 3t 17 14	0 1 1 0 0
10/12 10/19 11/2 11/9 11/16 11/23 11/30	@ New Orleans IM Detroit IM @ Chicago 0 Houston 1 Green Bay 1 @ Tampa Bay 2 @ Jacksonville 3 Chicago 1	6 IACTIVE IACTIVE 0 8 3 22 27 8	0.0 8.0 3.0 11.0 9.0 8.0	0 8t 3t 17 14 8	0 1 1 0 0
10/12 10/19 11/2 11/9 11/16 11/23 11/30 12/7	One of the constraint of	6 IACTIVE IACTIVE 0 8 3 22 27 8 21	0.0 8.0 3.0 11.0 9.0 8.0 10.5	0 8t 3t 17 14 8 15	0 1 1 0 0 0 0
10/12 10/19 11/2 11/9 11/16 11/23 11/30 12/7 12/14	@ New Orleans IN Detroit IN @ Chicago 0 Houston 1 Green Bay 1 @ Tampa Bay 2 @ Jacksonville 3 Chicago 1 @ Detroit* 2 @ Arizona 1	6 IACTIVE IACTIVE 0 8 3 22 27 8 21 6	0.0 8.0 3.0 11.0 9.0 8.0 10.5 6.0	0 8t 3t 17 14 8 15 6	0 1 1 0 0 0 0 0
10/12 10/19 11/2 11/9 11/16 11/23 11/30 12/7 12/14 12/21 12/28 Totals	@ New Orleans IN Detroit IN @ Chicago 0 Houston 1 Green Bay 1 @ Tampa Bay 2 @ Jacksonville .3 Chicago .1 @ Detroit* .2 @ Arizona .1 Atlanta .0 NY Giants .1 GP/GS: 13/3	6 IACTIVE IACTIVE 0 8 3 22 27 8 21 6 0	0.0 8.0 3.0 11.0 9.0 8.0 10.5 6.0 0.0	0 8t 3t 17 14 8 15 6 0	0 1 1 0 0 0 0 0 0
10/12 10/19 11/2 11/9 11/16 11/23 11/30 12/7 12/14 12/21 12/28	@ New Orleans IN Detroit IN @ Chicago 0 Houston 1 Green Bay 1 @ Tampa Bay 2 @ Jacksonville .3 Chicago .1 @ Detroit* .2 @ Arizona .1 Atlanta .0 NY Giants .1 GP/GS: 13/3	6 IACTIVE IACTIVE 0 8 3 22 27 8 21 6 0 9	0.0 8.0 3.0 11.0 9.0 8.0 10.5 6.0 0.0 9.0	0 8t 3t 17 14 8 15 6 0 9	0 1 1 0 0 0 0 0 0 0

RICE'S TOUCHDOWNS	
Game	Play
vs. Green Bay, 9/30/07	15 pass from K. Holcomb
vs. San Diego, 11/4/07	40 pass from B. Bollinger
@ NY Giants, 11/25/07	
vs. Detroit, 12/2/07	2 pass from T. Jackson
@ Green Bay, 9/8/08	
vs. Houston, 11/2/08	
vs. Green Bay, 11/9/08	
@ Arizona, 12/14/08	
Total	

RICE PAYOFF

Sidney Rice set a team record as the only non-QB to complete 2 passes in a game against Oakland (11/18/07), including the longest non-QB pass in Vikings history and longest pass of the season with a 79-yarder to TE Visanthe Shiancoe.

VIKINGS LONGEST NON-QB PASS	
PLAYER (POS)	YARDS
Sidney Rice (WR) vs. Oakland, 11/18/07	79
Alfred Anderson (RB) vs. Atlanta, 9/14/84	43t
VIKINGS MOST NON-QB COMPLETIONS IN CAREE	R
PLAYER (POS)	YARDS
Randy Moss (WR)	4

	4
Alfred Anderson (RB)	4
Sidney Rice (WR)	2



GAMES/STARTS (regular season, playoffs) 2007 (0/0-Hou.- PS), 2008 (0/0-Hou./Minn-PS). Total- 0/0.

Joined Vikings practice squad for the final 5 weeks of the 2008 season.

Helped in the rebirth of Rutgers football during his collegiate career, helping the Scarlets return to national prominence.

OFF THE FIELD Earned degree during 2008 offseason, graduating in spring ceremonies with bachelor's in criminal justice with a minor in sociology...Aspires to return to school in the future to pursue a master's degree...Is the youngest of 8 children in his family...Interested in career as a fire fighter and first responder...Spoke to young people about goal-setting and overcoming obstacles as part of the Urban Youth Outreach program with other teammates to benefit the E.J. Henderson Youth Foundation...Has an extensive sports card collection, a hobby he began as a child.

PRO Looks to contribute as a DB and on special teams entering the 2009 season...Has spent time on practice squad with Vikings and Texans in his NFL career...Joined Houston as a rookie free agent following the 2007 NFL Draft.

2008 Joined Vikings practice squad on 11/25/08 and spent the final 5 weeks of the season there...Member of Vikings practice squad for NFC Wild Card Playoffs vs. Philadelphia...Began season on Texans practice squad...Went to training camp and played through preseason with Houston.

2007 Spent the final 7 weeks of the season on Texans practice squad, signing with the team on 11/14/07...Spent training camp and preseason with Houston, released on 8/28/07...Signed as a rookie free agent by Houston on 5/8/07.

COLLEGE Played in 40 games with 19 starts for Rutgers... Played in 9 games, starting 8, as a senior, missing 4 games with an injury...Returned an INT for a TD vs. Illinois ...Started the final 10 games of the season as a junior and recorded 33 tackles, a FF and a FR...Played in all 11 games as a sophomore, starting each of the final 8 at CB...Played in 10 of 12 games as 1 of 10 true freshmen to see action in 2003.

PREP Was a 2-sport star at Northeast (FL Lauderdale, FL) High School...Allowed only 1 reception in his senior season earning him a staring CB position in the Nike All-Star game and the Broward County All-Star Game...Played RB and rushed for 386 yards on 97 carries with 4 TDs as a senior.

FACING THE CHAMPS

The Vikings will take on both teams from the epic Super Bowl XLIII played in February- Pittsburgh and Arizona. The last time the Vikings faced both teams from the previous Super Bowl came in 2001, tangling with Baltimore and the NY Giants from Super Bowl XXXV. In team history, the Vikings have played both defending AFC and NFC champions a total of 7 times- 1978, 1981, 1984, 1990, 1997, 1999 and 2001.

CHASING THE CHAMPIONS- THE VIKINGS FACING THE PREVIOUS SUPER BOWL TEAMS

2009- Super Bowl XLIII Champions Pittsburgh (at Pittsburgh, 10/25/09), NFC Champion Arizona (at Arizona, 12/6/09) 2001- Super Bowl XXXV Champions Baltimore (L 3-19, at Baltimore), NFC Champion NY Giants (W 28-19 at Metrodome) 1999- Super Bowl XXXIII Champions Denver (W 23-20, at Denver), NFC Champion Atlanta (W 17-14 at Atlanta) 1997- Super Bowl XXXII Champions Green Bay (L 32-38, at Green Bay, L 11-27 at Metrodome), AFC Champion New England (W 23-18 at Metrodome) 1990- Super Bowl XXIV Champions San Francisco (L 17-20, at Metrodome), AFC Champion Denver (W 27-22 at Metrodome) 1984- Super Bowl XXII Champions LA Raiders (L 20-23, at Los Angeles), NFC Champion Washington (L 17-31 at Met Stadium) 1981- Super Bowl XV Champions Dakland (L 10-36 at Met Stadium), AFC Champion Denver (W 12-9 OT at Met Stadium) 1978- Super Bowl XII Champions Dallas (W 21-10 at Texas Stadium), AFC Champion Denver (W 12-9 OT at Met Stadium)



BRIAN ROBISON DE / #96 HEIGHT 6-3 WEIGHT 259 ACQUIRED D4 (#102) FOR 2007

DOB 4-27-83 College Texas NFL 3rd YEAR VIKINGS 3rd YEAR

GAMES/STARTS (regular season, playoffs) 2007 (16/5), 2008 (15/0, 1/1). **Total-** 31/5, 1/1.

All-Rookie honoree in 2007, ranked 3rd among NFL rookies with 4.5 sacks.

• Exceptional UT athlete was a full-time starter his final 3 seasons in football and was NCAA runner-up in the shot put as a junior.

OFF THE FIELD Majored in liberal arts at Texas...Father played collegiate football on the Ranger (TX) Junior College team that won a national title...Wife, Jayme Miller, is an accomplished rodeo barrel racer...Competed in shot put during 2009 offseason, re-kindling his track and field skills as an unattached thrower.

HONORS 2007 Pro Football Weekly All-Rookie Team.

PRO Became the 5th DE the Vikings have selected in the top 4 rounds of the draft in the past 4 seasons...Was the only Viking to sack Packers QB Brett Favre during his farewell season in 2007.

2008 Saw action in 15 of the 16 regular season games as AII-Pro DE Jared Allen's primary backup...Had a team-best 7 QB hurries in the Wild Card Playoffs vs. Philadelphia (1/4/09), also registering 2 solo tackles, and a tackle for a loss...Started Wild Card game in place of injured Ray Edwards, his lone start of the season...Notched his 2nd sack and 1st forced fumble of the year when he knocked the ball free from Kurt Warner at Arizona (12/14)...Recorded his 1st sack of season when he pulled down Aaron Rodgers vs. Green Bay (11/9)...Saw extensive action vs. NY Giants (12/28) after Edwards was injured and posted careerhigh 7 tackles...Had a tackle for loss in each for the final 3 regular season games and Wild Card game of his NFL career he has missed.

2007 Earned spot on *Pro Football Weekly's* All-Rookie Team and started 5 games...Opened the final 4 straight games at RDE and started 1st career game at Detroit (9/16) at LDE...Ranked 3rd in the NFL for sacks among rookies with 4.5...Burst onto the scene with 2.0 sacks in the regular season opener vs. Atlanta (9/9)...Sacked Packers QB Brett Favre (9/30) on the day he broke the NFL TD passes record.

COLLEGE Etched his name throughout the Texas football and track record books...His 6 career blocked kicks set a UT record and his 4 blocks in 2003 tied a single-season record...2006 NCAA runner-up in shot put as a junior and won Big 12 shot put title in 2005 and 2006...Won Big 12 shot and discus titles in 2006...Holds the school record in the shot put at 68-4.25 and ranks 3rd in UT history with a discus mark of 195-10...Helped Longhorns win 2005 national championship with Rose Bowl win over USC...Earned consensus 2nd-Team All-Big 12 honors as a junior in 2005.

PREP All-State in football and track at Splendora (TX) High... Won Class 3A discus title as a junior and senior and shot title as a senior...Had best throws in all Texas classes as a senior at 215-2 in the discus and 66-2 in the shot...Had #40 jersey retired at Splendora High in 2004.

ROBISON'S NFL TOTALS

		Tackl	es								Special
Year	GP/GS	Solo	Asst.	Total	Sacks	INTs	PBU	TFL	QBH	FF/FR	Teams
2007 (Minn)	16/5	15	10	25	4.5	0	0	6.0	14	1/0	2
2008 (Minn)	15/0	12	8	20	2.5	0	1	3.0	19	1/0	0
Playoffs	1/1	2	0	2	0.0	0	0	1.0	7	0/0	0
Totals	31/5	27	18	45	7.0	0	1	9.0	33	2/0	2
Playoffs	1/1	2	0	2	0.0	0	0	1.0	7	0/0	0

SINGLE-GAME CAREER HIGHS

Tackles	7vs.	NY Giants, 12/28/08
Sacks	2.0vs.	Atlanta, 9/9/07
Forced Fumble	1vs.	Oakland, 11/18/07; @ Arizona, 12/14/08
QB Hurries	5@	Arizona, 12/14/08
Tackle For Loss	1.09,	ast vs. NY Giants, 12/28/08
Pass Defensed	1vs.	Houston, 11/2/08

ROBISON'S SACKS				
GAME	QB	SACKS		
vs. Atlanta, 9/9/07	Joey Harrington	2.0	vs. Green Bay, 11/9/081	.0
vs. Green Bay, 9/30/07	Brett Favre	1.0	vs. Chicago, 11/30/08 Kyle Orton0	.5
@ Dallas, 10/21/07	Tony Romo	0.5	@ Arizona, 12/14/08 Kurt Warner	.0
vs. Oakland, 11/18/07	Daunte Culpepper	1.0	Total 7	.0





GAMES/STARTS (regular season, playoffs) 2001 (0/0-Wash.) 2002 (4/0-Mia.), 2003 (2/0-Mia.), 2004 (3/1-Mia.), 2005 (4/1-Mia.), 2006 (4/0-Hou.), 2007 (9/5-Hou.), 2008 (6/5-Hou.), Total- 32/12 (13/2-Mia.19/10-Hou).

· Started 10 games in the past 2 seasons for Houston.

 Native of Maquoketa, IA and starred at Iowa State, leading the Cyclones to their 1st bowl game in 22 years as a senior, topping Pitt in the Insight.com Bowl.

OFF THE FIELD Majored in marketing at Iowa State... Married to Maria with a daughter, Ava, and a son, Peyton... Member of National Honor Society at Maquoketa High...Got involved in the community early in his Vikings career, helping stuff Easter baskets for victims of the Red River flooding in the spring of 2009.

PRO Acquired by the Vikings in a trade with Houston on 2/27/09...Has a 6-4 record in his past 10 starts...Has thrown a TD pass in 14 of the past 15 games he has played in...Has only been sacked 19 times in 562 career attempts... Has started games for Miami and Houston during his career...Originally entered the NFL as a 4th-round draft pick (#109) by Washington in 2001... Traded from Washington to Miami during 2002 preseason... Spent 2002-05 seasons with Miami and 2006-08 with Houston... Signed as a free agent with Houston on 3/12/06...Went on injured reserve with broken throwing wrist on 11/28/06, suffering injury when he filled in as the holder on FG at NY Jets (11/26/06) and covered a missed FG, making the tackle on the play...Threw career-best 4 TDs vs. Tennessee (10/21/07) after coming into the game for injured starter Matt Schaub and threw for 249 yards in the 4th quarter, the 2nd-most 4th-quarter passing yards in NFL history...Had career-best 294 passing vs. Baltimore (11/9/08) against stingy Ravens defense... Has posted an 80+ passer rating in 5 of the past 6 games he has played...Notched career-best 4-1 record in 5 starts for the Texans in 2007...Played under Dave Wannstedt and interim coach Jim Bates for opening 3 seasons in Miami and under Nick Saban for the 2005 season with Dolphins...Spent rookie season of 2001 in Washington with head coach Marty Schottenheimer and traded by head coach Steve Spurrier to Miami during 2002 preseason...Vikings Offensive Coordinator Darrell Bevell was a graduate assistant in 1997 at Iowa State when Rosenfels was a redshirt freshman QB

2008 Started 5 games in place of regular starter Schaub during the season...Helped Texans rank #3 in the NFL in total offense and #4 in passing offense...Threw for career-high 294 yards vs. Baltimore (11/9/08) in his 2nd start of the season, including a 60-yard TD pass to WR Kevin Walter...Had season-best 103.2 passer rating vs. the Vikings when he replaced Schaub at the Metrodome (11/2), completing 21-of-29 passes in the game... Won final 2 starts of the season at Cleveland (11/23) and vs. Jacksonville (12/1).

2007 Had best statistical season of his career, throwing for 1,684 yards and 15 TDs...Went 4-1 in 5 starts on the season, including wins over playoff-bound Tampa Bay and Jacksonville... Guided team to 1st career win in a start at Oakland (11/4)... Ranked behind only Patriots QB Tom Brady for 4th-quarter passing rating of 112.9...Threw 11 of his 15 TDs in the 4th quarter to lead the NFL...Ranks tied for 2nd in Texans history with 15 TD passes in a season...Notched 1st career using TD with a 5-yarder vs. Denver (12/13)...Had impressive outing vs.

Tennessee (10/21) when he replaced Schaub in the 2nd quarter and went on to throw for 290 yards and 4 TDs, with 249 of the yards and all 4 TDs coming in the 4th quarter, as he rallied the team from a 32-7 deficit in the 4th quarter to take a 36-35 lead before a late Titans FG gave them the win...Had a pair of seasonlong 53-yard passes- a TD to WR Andre Davis vs. Tennessee (10/21) and a 53-yard gain to RB Ahman Green at Oakland (11/4)...Had a TD pass in each of the 9 games he played in during the season and multiple-TD days in 3 of the games.

2006 Saw action in 4 games...Threw all 3 TDs on the season at Tennessee (10/29) when he entered the game in the 2nd half, notching his 1st career passer rating of 100+ points, finishing with a 116.0 mark...Connected with Andre Johnson for a 10-yard pass, his 1st as a Texan, and added a pair of 4th-quarter scores to TE Owen Daniels.

2005 Played in 4 games and started 1...Threw TDs in 3 of his 4 appearances...Sparked the biggest comeback win in Dolphins history vs. Buffalo (124) when he rallied the team from a 23-3 4th-quarter deficit to take a 24-23 win, throwing for 272 yards and a pair of TDs, hitting RB Ronnie Brown on a 23-yard score with 7:35 remaining to cut the Bills lead and throwing the 4-yard game-winner to WR Chris Chambers with :06 remaining in the game...Entered game vs. NY Jets (12/18) in the 2nd half and engineered another 4th-quarter comeback win, trailing 10-17 entering the final quarter and guiding the Dolphins to 2 TDs, including a 50-yard TD pass to WR Marty Booker...Made his 1 pass attempt in 4th-quarter duty vs. Kanasa City (10/21) memo-rable with a career-long 77-yard TD to Chambers.

2004 Played in 3 games and started 1st career contest in season finale at Baltimore (1/2/05)...Got off to a fast start vs. Ravens by throwing a 76-yard TD to Chambers on the 1st play from scrimmage and ended day with 264 yards...Only other action of the season came in games vs. Cleveland (12/26) and at San Francisco (11/28) when he didn't attempt a pass.



2003 Saw time in 2 games...Threw 1st career TD in 1st action of the season, hitting Donald Lee for a 21-yard score at Tennessee (11/9) with :20 left in the game...Connected on 1st career NFL pass with a 5-yard completion to RB Travis Minor in Tennessee game, ending day qoing 4-of-6 for 50 vards.

2002 Played in 4 games on the season but attempted all 3 passes in his 1st career game at Green Bay (11/4) on Monday Night Football, going 0-for-3...Spent training camp and bulk of preseason with Washington...Acquired by Dolphins from Redskins on 8/22/02 for a draft choice in the 2003 Draft.

2001 Spent rookie season primarily as Redskins 3rd QB after being drafted in the 4th round (#109)...Spent 2 weeks as the backup QB but did not play...Played under head coach Marty Schottenheimer on the 8-8 Redskins club in the veteran coach's lone season with the team.

COLLEGE Was full-time starter as a junior and senior at Iowa State...Guided Cyclones to Insight.com Bowl against Pittsburgh as a senior in 2000, the 1st bowl game for the school in 22 years...Team went 9-3 in 2000, including bowl win over Pitt... Ran for 14 TDs during his collegiate career, 10 of those coming as a senior...Served as co-captain as a senior...Redshirted as a freshman in 1996.

ROSENFELS' NFL TOTALS

PASSING

Year (GP/GS	Att.	Comp.	Pct.	Yards	Yds/Att	TD	INT	LG	Sk/Yds	Rating
2001 (Wash.)	0/0	0	0	0.0	0	0.0	0	0	0	0/0	0.0
2002 (Mia.)	4/0	3	0	0.0	0	0.0	0	0	0	0/0	39.6
2003 (Mia.)	2/0	6	4	66.7	50	8.3	1	0	21t	0/0	131.9
2004 (Mia.)	3/1	39	16	41.0	264	6.8	1	3	76t	3/16	41.0
2005 (Mia.)	4/1	61	34	55.7	462	7.6	4	3	77t	0/0	81.5
2006 (Hou.)	4/0	39	27	69.2	265	6.8	3	1	28	1/5	103.0
2007 (Hou.)	9/5	240	154	64.2	1,684	7.0	15	12	53t	6/48	84.8
2008 (Hou.)	6/5	174	116	66.7	1,431	8.2	6	10	61	9/58	79.5
Totals	32/12	562	351	62.5	4,156	7.4	30	29	77t	19/127	81.2

Record as Starter (regular/playoffs): 6-6; 0-1 in 2004, 0-1 in 2005; 4-1 in 2007; 2-3 in 2008.

RUSHING					ROSENFELS' TD TARGETS PLAYER TDs
Year Att.	Yards	Avg.	LG	TD	Andre Johnson
20022	-9	-4.5	-2	0	Kevin Walter5
20031	-1	-1.0	-1	0	Owen Daniels
20056	15	2.5	12	0	David Anderson2
20064	5	1.3	7	0	Ronnie Brown
200721	51	2.4	19	1	Andre Davis1
200811	37	3.4	15	0	Joel Dreesen
Totals45	98	2.2	19	1	Donald Lee
	шене				Jeb Putzier

SINGLE-GAME CAREER HIGHS

Attemptsvs .	Baltimore, 11/9/08; @ Baltimore, 1/2/05
Completions27vs.	Tampa Bay, 12/9/07
Passing Yards294vs.	Baltimore, 11/9/08
TD Passesvs.	Tennessee, 10/21/07
Long Passvs.	Kansas City, 10/21/05
Highest QB Rating116.6vs.	Tampa Bay, 12/9/07
Rushing Attempts7@ C	Jakland, 11/4/07
Rushing Yards25@ T	ennessee, 12/2/07
Long Rush@ T	ennessee, 12/2/07
Rushing TDs1	Denver, 12/13/07

PREP Multi-sport athlete at Maquoketa High in Iowa...Earned All-State honors at DB...Lettered in football, basketball, baseball, tennis and track...Earned All-State honors in football, basketball and baseball and ran in the state track meet...Played #1 singles for the Cardinals tennis team.

PLAY

ROSENFELS' TOUCHDOWNS

GAME

GAINE	PLAT
@ Tennessee, 11/9/03 (1)	
@ Baltimore, 1/2/05 (1)	
vs. Kansas City, 10/21/05 (1)	
vs. Buffalo, 12/4/05 (2)	
vs. NY Jets, 12/18/05 (1)	
@ Tennessee, 10/29/06 (3)	
	7 pass to D. Anderson, 6 pass to K. Walter, 7 pass to J. Putzier, 53 pass to A. Johnson
@ San Diego, 10/28/07 (1)	
@ Oakland, 11/4/07 (1)	
@ Tennessee, 12/2/07 (1)	
vs Tampa Bay 12/9/07 (3)	4 pass to A Johnson 8 pass to K Walter 4 pass to 0 Daniels
vs. Denver, 12/13/07 (2)	
@ Indianapolis, 12/23/07 (2)	
vs. Jacksonville, 12/30/07 (1)	
vs. Indianapolis, 10/5/08 (1)	
vs. Baltimore, 11/9/08 (1)	
@ Cleveland, 11/23/08 (1)	
vs. Jacksonville, 12/1/08 (1)	
TOTAL	

TAKING CENTER SAGE

In his past 10 NFL starts, all with Houston, Sage Rosenfels has gone 6-4 and has efficiently run the Texans offense. The team averaged 337.4 yards per game of offense and 23.2 offensive points per game. In 2008 his highest passer-rating game of the season came against the Vikings when he replaced an injured Matt Schaub under center for the Texans. Rosenfels posted a passer rating of 103.2 and led Houston to a pair of 2nd-half TDs in the game, moving the ball well against the Vikings #6-ranked defense and the tough Metrodome crowd. In his 5 starts in 2008, Rosenfels led the Texans to an average of 362.2 yards per game of offense.

In his past 10 NFL starts, Rosenfels has completed 64.7% of his passes and has a career completion rate of 62.5%. During his NFL career, Rosenfels has been able to avoid sacks, allowing only 19 sacks in 562 career attempts- 1 sack in every 29.5 passing attempt. In 14 of his past 15 appearances, Rosenfels has thrown a TD pass.

ROSENFELS RISES

Sage Rosenfels was the 6th QB drafted in 2001, part of a draft class that included the older brother of Vikings QB John David Booty. Rosenfels was selected 3 choices after St. Paul native and Heisman Trophy winner Chris Weinke.

QBs IN THE 2001 NFL DRAFT	
PLAYER, TEAM	DRAFT POSITION
Michael Vick, Atlanta	1st Roud, #1 overall
Drew Brees, San Diego	2nd Round, #32 overall
Quincy Carter, Dallas	2nd Round, #53 overall
Marques Tuiasosopo, Oakland	2nd Round, #59 overall
Chris Weinke, Carolina	4th Round, #106 overall
Sage Rosenfels, Washington.	4th Round, #109 overall
Jesse Palmer, NY Giants	4th Round, #125 overall
Mike McMahon, Detroit	5th Round, #149 overall
A.J. Feeley, Philadelphia	5th Round, #155 overall
Josh Booty, Seattle	6th Round, #172 overall
Josh Heupel, Miami	6th Round, #177 overall



Sage Rosenfels and teammates packed Easter baskets for families affected by spring 2009 flooding along the Red River in conjunction with relief efforts under the direction of the Salvation Army.

ROSENFELS' CAREER GAME-BY-GAME (* starts)										
2002 MIA		Comp.	Yards	Pct.	TD	INT	Lg	Sk/Yds	Rating	
11/4	@ Green Bay3	0	0	0.0	0	0	0	0/0	39.6	
11/24	San Diego0	0	0	0.0	0	0	0	0/0	0.0	
12/1	@ Buffalo0	0	0	0.0	0	0	0	0/0	0.0	
12/9	Chicago0	0	0	0.0	0	0	0	0/0	0.0	
Totals	3	0	0	0.0	0	0	0	0/0	39.6	
2003 MIA	AMI Att.	Comp.	Yards	Pct.	TD	INT	Lg	Sk/Yds	Rating	
11/9	@ Tennessee6	4	50	66.7	1	0	21t	0/0	131.9	
11/27	@ Dallas0	0	0	0.0	0	0	0	0/0	0.0	
Totals	6	4	50	66.7	1	0	21t	0/0	131.9	
2004 MIA	AMI Att.	Comp.	Yards	Pct.	TD	INT	Lg	Sk/Yds	Rating	
11/28	@ San Francisco0	0	0	0.0	0	0	0	0/0	0.0	
12/26	Cleveland1	0	0	0.0	0	0	0	0/0	39.6	
1/2/05	@ Baltimore*38	16	264	42.1	1	3	76t	3/16	42.0	
Totals	39	16	264	41.0	1	3	76t	3/16	41.0	
2005 MIA		Comp.	Yards	Pct.	TD	INT	Lg	Sk/Yds	Rating	
10/21	Kansas City1	1	77	100.0	1	0	77t	0/0	158.3	
11/20	@ Cleveland*10	5	14	50.0	0	2	7	0/0	16.7	
12/4	Buffalo37	22	272	59.4	2	1	57	0/0	89.0	
12/18	NY Jets13	6	99	46.1	1	0	50t	0/0	97.9	
Totals	61	34	462	55.7	4	3	77t	0/0	81.5	
2006 1101	USTON Att.	Comp	Varda	Det	то	INT	1.0	Sk/Vda	Doting	
2006 HO	@ Dallas11	Comp. 8	Yards	Pct.	TD 0	INT 0	Lg	Sk/Yds	Rating	
10/15 10/29	@ Tennessee25	18	70 186	72.7 72.0	3	1	21 28	0/0 0/0	89.2 116.0	
11/12	@ Jacksonville	10	9	33.3	0	0	20	1/5	42.4	
11/26	@ NY Jets0	0	0	0.0	0	0	0	0/0	0.0	
Totals	39	27	265	69.2	3	1	28	1/5	103.0	
Totalo	00		200	00.2	Ŭ		20	1/0	100.0	
2007 HO	USTON Att.	Comp.	Yards	Pct.	TD	INT	Lg	Sk/Yds	Rating	
10/14	@ Jacksonville12	11	82	91.7	1	0	14	0/0	122.9	
10/21	Tennessee35	22	290	62.9	4	3	53t	0/0	91.4	
10/28	@ San Diego27	17	176	63.0	1	2	28t	1/1	63.2	
11/4	@ Oakland*19	11	181	57.9	1	1	53	0/0	85.6	
12/2	@ Tennessee30	17	185	56.7	1	1	28t	1/16	72.2	
12/9	Tampa Bay*36	27	209	75.0	3	0	17	3/23	116.6	
12/13	Denver*27	16	200	59.3	1	1	29	0/0	79.2	
12/23	@ Indianapolis*36	22	233	61.1	2	3	28	0/0	63.8	
12/30	Jacksonville*18	11	128	61.1	1	1	20	1/8	78.0	
Totals	240	154	1,684	64.2	15	12	53t	6/48	84.8	
2008 HO	USTON Att.	Comp.	Yards	Pct.	TD	INT	Lg	Sk/Yds	Rating	
10/5	Indianapolis*33	21	246	63.6	1	1	39	2/11	83.6	
11/2	@ Minnesota29	21	224	72.4	2	1	23	2/16	103.2	
11/9	Baltimore*38	23	294	60.5	1	4	60t	2/14	53.9	
11/16	@ Indianapolis*18	13	192	72.2	0	1	61	2/13	83.6	
11/23	@ Cleveland*32	24	275	75.0	1	2	22	1/4	84.8	
12/1	Jacksonville*24	14	200	58.3	1	1	46	0/0	81.9	
Totals	174	116	1,431	66.7	6	10	61	9/58	79.5	

2009 VIKINGS 158 TEAM GUIDE





BENNY SAPP CB / #22

HEIGHT 5-9 WEIGHT 190

COLLEGE NORTHERN IOWA

DOB 1-20-81

ACQUIRED UFA (KC) FOR 2008 NFL 6th YEAR VIKINGS 2nd YEAR

GAMES/STARTS (regular season, playoffs) 2004 (15/1-KC), 2005 (16/3-KC), 2006 (11/0-KC), 2007 (14/2-KC), 2008 (14/4, 1/1). **Total-** 70/10, 1/1 (14/4, 1/1-Minn., 56/6-KC).

 Grabbed INTs in consecutive games at Jacksonville (11/23/08) and vs. Chicago (11/30/08), doubling his career total from 2 to 4 in his 1st season as a Viking.

Started career-high 4 games in 2008, taking over nickel back role by mid-season.

OFF THE FIELD Majored in sociology...Has a son, Benny III, and a daughter, Brianna...Teammates at Iowa with Vikings LB Chad Greenway...High school teammates with Eagles CB Asante Samuel at Boyd Anderson High in Ft. Lauderdale.

PRO Veteran DB has 10 career starts to his credit, including 1st career playoff game and start vs. Philadelphia (1/4/09) in NFC Wild Card game...Teammates with DE Jared Allen in Kansas City...Started a career-best 4 games in 2008, his 1st season with the Vikings...Set career-high with 2 INTs in 2008...Joined the Vikings as a free agent on 3/25/08...Started 6 career games in his 4-year career with Chiefs, including career-best 3 in 2005... Had career-best 2.5 sacks in 2005 and career-high 30 tackles... Served as a backup in 2006 and 2007 to veteran CB Ty Law... Played under Dick Vermeil in his final season as an NFL head coach in 2005...Originally entered the NFL as a rookie free agent with Kansas City in 2004.

2008 Was active for all but 2 games including 11 straight to end the season...Got starts in 3 consecutive weeks as the nickel back vs. Chicago (11/30), at Detroit (127), and at Arizona (12/14)...Ranked 2nd among Vikings with 13 INT-return yards for the season and tied for team-high with 2 picks... Led the Vikings in special teams tackles in Wild Card Playoff vs. Philadelphia (114/09), adding 3 on the defensive side of the ball...Posted a season-high 7 tackles against Arizona (12/14)... Grabbed 1st INT as a Viking at Jacksonville (11/23)...Snared his 2nd INT is consecutive weeks, grabbing a Kyle Orton pass vs. Chicago (11/30).

2007 Had 2 starts in his 14 games...Snared 2nd career INT vs. Green Bay (11/4), taking a pass off Brett Favre back 15 yards to set up a Chiefs TD...Moved into kickoff return role, posting 15 returns...Joined LB Donnie Edwards to force a fumble vs. Oakland (11/25) and recovered on the same play. **2006** Notched 10 special teams tackles while playing in 11 games...Had career-best 3 special teams stops vs. Denver (11/23/06)...Inactive for AFC Wild Card Playoff game at Indianapolis (1/6/07)...Missed 5 games with knee injury suffered vs. San Francisco (10/1)...Took a kickoff return back 21 yards at Oakland (12/23).

2005 Saw action in all 16 games and started career-best 3 contests...Had 2.5 sacks, his career total for sacks...Had 1st career sack and forced a fumble on the play with a strip of Raiders QB Kerry Collins at Oakland (9/18)...Started 1st career game vs. Philadelphia (10/2), opening the game at CB and followed it with starts at Houston (11/20) and at Dallas (12/11)...Shared a sack of Gus Frerotte at Miami (10/21) and had a full sack of Jon Kitna vs. Cincinnati (11/106) in regular season finale...Posted career-high 10 tackles at Houston (11/20).

2004 Saw action in 15 games and started 1...Started 1st career game when Chiefs opened in dime defense at Jacksonville (10/17)...Snared 1st career INT off Kerry Collins vs. Oakland (12/25/04)...Played 1st career game vs. Carolina (9/19)...Forced a fumble on Chargers RB Michael Turner at San Diego (1/2/05).

COLLEGE Started 15 games in his 24 contests at Northern lowa for his final 2 collegiate seasons...Earned 1st-Team All-Gateway Conference recognition as a senior with 48 tackles, 2 INTs and 18 passes defensed while also seeing time on offense with 7 catches for 147 yards and 2 TDs...In his 1st season at UNI, was named to the Gateway's All-Newcomer Team in 2002... Notched 4 INTs as a junior in 2002...Started 20 of the 24 games he played at lowa as a freshman and sophomore...Started all 12 games in 2001 as a sophomore and 8 times in 2000.

PREP Honorable Mention All-State honoree at Boyd Anderson High in Ft. Lauderdale, FL...Named 1st-Team All-Broward County...Lettered in football, wrestling, volleyball and track.

		Tackl	es								Special
Year	GP/GS	Solo	Asst.	Total	Sacks	INTs	PBU	TFL	QBH	FF/FR	Teams
2004 (KC)	15/1	9	6	15	0.0	1 (0)	3	-	1	1/0	13
2005 (KC)	16/3	30	15	45	2.5	0	6	-	3	1/0	6
2006 (KC)	11/0	10	1	11	0.0	0	0	-	0	0/0	10
2007 (KC)	14/2	27	3	30	0.0	1 (15)	2	-	0	1/1	1
2008	14/4	12	10	22	0.0	2 (13)	4	0.0	0	0/0	8
Playoffs	1/1	3	0	3	0.0	0	0	0.0	0	0/0	2
Totals	70/10	88	35	123	2.5	4 (28)	15	-	4	3/1	38
Playoffs	1/1	3	0	3	0.0	0	0	00.0	0	0/0	2

SAPP'S NFL TOTALS

SINGLE-GAME CAREER HIGHS

Tackles	10@ Houston, 11/2005
Interception	1vs. Oakland, 12/25/04; vs. Green Bay, 11/4/07; @ Jacksonville, 11/23/08; vs. Chicago, 11/30/08
Long INT Return	15vs. Green Bay, 11/4/07
Sack	1.0@ Oakland, 9/18/05; vs. Cincinnati, 1/1/06
Passes Defensed	2vs. Denver, 12/19/04; @ Jacksonville, 11/23/08
Forced Fumble	13, last vs. San Diego, 11/25/07
Fumble Recovery	1vs. Oakland, 11/25/07
Special Teams Tackles	3vs. Denver, 11/23/06

SAPP'S INTERCEPTIONS		
GAME	QB	INT
vs. Oakland, 12/25/04	Kerry Collins	
vs. Green Bay, 11/4/07	Brett Favre	1 (15)
@ Jacksonville, 11/23/08.	David Garrard	1 (-1)
vs. Chicago, 11/30/08	Kyle Orton	1 (14)
Total		4 (28)
SAPP'S SACKS		
GAME	QB	SACK
@ Oakland 9/18/05	Kerry Collins	10

@ Oakland, 9/18/05	Kerry Collins	1.0
@ Oakland, 9/18/05 @ Miami, 10/21/05	Gus Frerotte	0.5
vs. Cincinnati, 1/1/06	Jon Kitna	1.0
vs. Cincinnati, 1/1/06 Total		2.5



GAMES/STARTS (regular season, playoffs) 2003 (16/7-NYG), 2004 (16/7-NYG), 2005 (16/5, 1/0-NYG), 2006 (16/4, 1/0-NYG), 2007 (16/15), 2008 (16/15, 1/1). **Total**- 96/53, 3/1.

 \bullet Led NFC TEs with 7 TDs in 2008 and ranked 3rd among TEs in the NFL.

Part of teams that have advanced to the NFC Playoffs in 3 of the past 4 seasons.

OFF THE FIELD Majored in information technology at Morgan State...Assisted the coaching staff at Morgan State during the 2009 offseason...Served as a professor at the Giants' Football 101 and Football 201 events for women...Will face his old Giants teammates in New York when the Vikings visit on 11/25.

PRO Burst onto Vikings scene in 2008 with career-best season, catching 7 TDs in the final 14 regular season games...Led NFC TEs and ranked 3rd among NFL TEs with 7 TDs, matching WR Bernard Berrian for the Vikings lead...Has blocked for a 1,200+ yard rusher in each of his 6 NFL seasons...Durable vet who has not missed a game in his 6 NFL seasons...Durable vet who has not missed a game in his 6 NFL seasons...Durable vet who has not missed a game in his 6 NFL seasons...Durable vet who has not missed a game in his 6 NFL seasons and the Vikings 2008 NFC North title and Giants 2005 NFC East championship team... Giants advanced to the playoffs in 2005 and 2006...Helped RB Tiki Barber rush for over 1,200 yards in each of his 4 seasons in New York...Helped Barber rush for the top 3 single-season totals in team history and for 5 of the top 6 single-game rushing totals in the Giants record book...A 3rd-round pick (#91) by the Giants in 2002.

2008 Developed into a consistent playmaker and threat in his 2nd Vikings season...Had career-best season in all statistical categories...Led NFC and ranked 3rd among NFL TEs with 7 TD catches...Tied with WR Bernard Berrian for Vikings TD reception lead...Fell 1 TD shy of matching Vikings record for TD receptions in a season of 8 held by Joe Senser in 1981...Posted the 2nd-best receiving yards in a game by a Vikings TE with 136 vs. Atlanta (12/21), trailing only Steve Jordan's 179 at Washington (11/2/86), and tied Vikings record for TDs by a TE in a game at 2...Hauled in 4-yard TD pass from RB Chester Taylor on Monday Night Football at New Orleans (10/6)...Entered 2008 with 576 career receiving yards, a total he passed in the 15th game of the season, ending with 596 yards...Helped RB Adrian Peterson set Vikings single-season rushing record with 1,760 yards and become the 1st Vikings RB to lead the NFL...Caught a pass in all 16 regular season games and the Wild Card playoff game.

2007 Helped Vikings lead NFL in rushing and set team rushing record...Enjoyed best season of his career catching the ball with 27 receptions and his 323 yards ranked 4th on the team...Hauled in the longest catch by a Viking on the season with 79-yarder

TDs BY TEs

Vikings TE Visanthe Shiancoe had a career year in 2008, leading NFC TEs with 7 TD catches, tieing for the Vikings lead in scoring rceptions and falling 1 TD shy of the Vikings record for TD catches in a season by a TE.

TD CATCHES BY VIKINGS TES	
PLAYER, SEASON	TDs/TOTAL CATCHES
Joe Senser, 1981	
Visanthe Shiancoe, 2008	
Joe Senser, 1980	

2008 TD CATCHES BY NFL TES	
PLAYER, TEAM	TDs/TOTAL CATCHES
Tony Gonzalez, Kansas City	
Antonio Gates, San Diego	
Visanthe Shiancoe, Minnesota	





Visanthe Shiancoe joined teammates at the annual Playground Build in 2009, giving students at Crestview Elementary School in Brooklyn Park a new facility.

against Oakland (11/18) on a reverse pass from WR Sidney Rice... Set Vikings record with the longest catch by a TE on 79-yard reception against Raiders...Had the longest catch by a TE in the NFL in 2007 and ranked tied for 7th-longest in the NFL for the season...Caught 1st TD as a Viking on a 9-yard pass from Kelly Holcomb vs. Philadelphia (10/28).

2006 Played in all 16 games and started 4 in the regular season...Hauled in season-long 16-yard pass vs. Washington (10/8)...Helped Barber rush for 1,662 yards, the 2nd-best total in his career and Giants history...Paved the way for Barber to set the Giants single-game record with 234 rushing yards in the regular-season finale at Washington (12/31)...Helped Giants advance to the NFC Wild Card Playoff game at Philadelphia

2005 Played in all 16 and started 5 games for the NFC East champions...Had season-high 3 catches for 40 yards at Washington (12/24)...Caught a pair of passes vs. Dallas (12/4) for 15 yards...Started games vs. Arizon (9/11), at San Francisco (11/6), vs. Philadelphia (11/20), at Philadelphia (12/11) and at Oakland (12/31)...Caught a pass vs. Carolina (1/8/06) in NFC Wild Card Playoff game, his 1st career post-season action... Started game at Oakland (12/31) when Shockey was inactive and had a 16-yard catch.

SHIANCOE'S NFL TOTALS

Year	GP/GS	No.	Yds.	Avg.	Lg	TD
2003 (NYG	G) 16/7	10	56	5.6	10	2
2004 (NYG	G) 16/7	5	25	5.0	9	1
2005 (NYG	G) 16/5	8	91	11.4	17	0
Playoffs	1/0	1	4	4.0	4	0
2006 (NYG	G) 16/4	12	81	6.8	16	0
Playoffs	1/0	1	4	4.0	4	0
2007 (Min	n) 16/15	27	323	12.0	79	1
2008 (Min	n) 16/15	42	596	14.2	40	7
Playoffs	1/1	1	7	7.0	7	0
Totals	96/53	104	1,172	11.3	79	11
Playoffs	·	3	15	5.0	7	0

SINGLE-GAME CAREER HIGHS

Receptions	7vs. Atlanta, 12/21/08
Receiving Yards	136vs. Atlanta, 12/21/08
Long Reception	79vs. Oakland, 11/18/07
TD Receptions	2vs. Atlanta, 12/21/08

<u>BIG DAYS BY BIG BOYS</u>

Visanthe Shiancoe posted the 2nd-best receiving day by a Vikings TE in team history against Atlanta in 2008. Shiancoe's 7 TDs in his 2nd season with the Vikings in 2008 puts him on pace with some of the top TEs in team history

RECEIVING YARDS IN A GAME BY VIKINGS TES	
PLAYER, GAME Y/	ARDS
Steve Jordan, vs. Washington (11/2/86)	179
Visanthe Shiancoe, vs. Atlanta (12/21/08)	. 136
Gordon Smith, vs. San Francisco (11/26/61)	123
Joe Senser, vs. NY Jets (12/26/82)	115
CAREER RECEIVING TDS BY VIKINGS TES	
PLAYER, SEASONS	TDs
Steve Jordan, 1982-94	28
Stu Voigt, 1970-80	17
Joe Senser, 1979-84	16
Gordon Smith, 1961-65	
John Beasley, 1967-73	12
Andrew Glover, 1997-99	
Visanthe Shiancoe, 2007-08	8
Hal Bedsole, 1964-66	8

2004 Started 7 games and played in all 16...Regular contributor on special teams and a regular in 2-TE formations...Caught 3rd TD of his career when he hauled in a 2-yard score from Eli Manning vs. Dallas (1/2/05)...Had a pair of catches for 14 yards vs. Detroit (10/24) and caught 2 passes in the regular-season finale vs. Dallas (1/2/05)...Caught a pass at Minnesota (10/31).

2003 Stepped into lineup as a rookie to start 7 games and play in all 16...Hauled in a pair of TDs on the season...Caught 1st career TD at New Orleans (12/14) and ended day with 3 receptions for 19 yards...Pulled down 2nd TD of his career on a 1-yard score from Jesse Palmer...Caught 3 passes for 20 yards at Dallas (12/21)...Caught 1st career pass on a 3-yard reception at New England (10/12)...Started 1st career game in the season opener vs. St. Louis (9/7)...Joined team as a 3rd-round draft choice, the 91st overall selection.

COLLEGE Was a standout TE with 52 catches for 1,001 yards and 11 TDs during his career at Morgan State...Ranked 2nd on team with 25 catches as a senior with a 20.4-yard average and 5 TDs.

PREP Multi-position talent at Blair High in Laurel, MD who played WR, QB and TE...Named to All-County team.

SHIANCOE'S TOUCHDOWNS	
Game	Play
@ New Orleans, 12/14/03	4 pass from J. Palmer
vs. Carolina, 12/28/03	1 pass from J. Palmer
vs. Dallas, 1/2/05	
vs. Philadelphia, 10/28/07	
vs. Carolina, 9/21/08	34 pass from G. Frerotte
@ New Orleans, 10/6/08	4 pass from C. Taylor
@ Chicago, 10/19/08	
vs. Houston, 11/2/08	25 pass from G. Frerotte
@ Detroit, 12/7/08	11 pass from T. Jackson
vs. Atlanta, 12/21/082	1 pass, 17 pass from T. Jackson
Total	11

	SHIANCOE'S CAREER GAME-BY-GAME (*-starts)										
2003	No.	Yards	Avg.	Lg	TD	2007	Opponent No.	Yards	Avg.	Long	TD
10/12	@ New England 1	3	3.0	3	0	9/9	Atlanta*2	18	9.0	10	0
11/9	Atlanta1	7	7.0	7	0	9/23	@ Kansas City*3	51	17.0	25	0
12/14	@ New Orleans*3	19	6.3	10	1	9/30	Green Bay*4	38	9.5	15	0
12/21	@ Dallas*3	20	6.7	8	0	10/28	Philadelphia*5	50	10.0	12	1
12/28	Carolina*2	7	3.5	6	1	11/4	San Diego*2	14	7.0	8	0
Totals	GP/GS: 16/710	56	5.6	10	2	11/11	@ Green Bay1	7	7.0	7	0
						11/18	Oakland*2	94	47.0	79	0
2004	Opponent No.	Yards	Avg.	Long	TD	11/25	@ NY Giants*1	13	13.0	13	0
10/24	Detroit*2	14	7.0	9	0	12/2	Detroit*1	7	7.0	7	0
10/31	@ Minnesota1	5	5.0	5	0	12/9	@ San Francisco*2	11	5.5	9	0
1/2/06	Dallas2	6	3.0	4	1	12/23	Washington*4	20	5.0	6	0
Totals	GP/GS: 16/7 5	25	5.0	9	1	Totals	GP/GS: 16/1527	323	12.0	79	1
2005	Opponent No.	Yards	Avg.	Long	TD	2008	Opponent No.	Yards	Avg.	Long	TD
9/25	@ San Diego1	5	5.0	5	0	9/8	@ Green Bay*3	21	7.0	9	0
11/20	Philadelphia*1	15	15.0	15	0	9/14	Indianapolis*1	23	23.0	23	0
12/11	@ Philadelphia*2	15	7.5	15	0	9/21	Carolina*2	38	19.0	34t	1
12/24	@ Washington3	40	13.3	17	0	9/28	@ Tennessee*4	47	11.8	22	0
12/31	@ Oakland*1	16	16.0	16	0	10/6	@ New Orleans*2	16	8.0	12	1
Totals	GP/GS: 16/5 8	91	11.4	17	0	10/12	Detroit*1	10	10.0	10	0
PLAYOF	FS					10/19	@ Chicago*4	68	17.0	24t	1
1/8/06	Carolina1	4	4.0	4	0	11/2	Houston1	25	25.0	25t	1
						11/9	Green Bay*3	4	1.3	4	0
2006	Opponent No.	Yards	Avg.	Long	TD	11/16	@ Tampa Bay*2	41	20.5	23	0
9/17	@ Philadelphia1	9	9.0	9	0	11/23	@ Jacksonville*3	60	20.0	40	0
9/24	@ Seattle1	5	5.0	5	0	11/30	Chicago*1	20	20.0	20	0
10/8	Washington2	18	9.0	16	0	12/7	@ Detroit*5	65	13.0	25	1
10/29	Tampa Bay1	13	13.0	13	0	12/14	@ Arizona*1	8	8.0	8	0
11/12	Chicago2	4	2.0	2	0	12/21	Atlanta*7	136	19.4	31	2
12/3	Dallas1	7	7.0	7	0	12/28	NY Giants*2	14	7.0	8	0
12/10	@ Carolina1	9	9.0	9	0	Totals	GP/GS: 16/1542	596	14.2	40	7
12/17	Philadelphia2	8	4.0	4	0	PLAYOF	FS				
12/30	@ Washington*1	8	8.0	8	0	1/4/09	Philadelphia*1	7	7.0	7	0
Totals	GP/GS: 16/412	81	6.8	16	0						
PLAYOF	FFS										
1/7/07	@ Philadelphia1	4	4.0	4	0						

VIKINGS OF TOMORROW PLAY ON THE BIG STAGE

Not only does football offer youngsters skills to play the game - but more importantly, football provides them with skills and opportunities to succeed in life. The entire Minnesota Vikings organization supports youth of all ages participating in the game we all love, both on and off the field. We recognize that these youngsters are the future of the NFL, making youth football a top priority of the organization.

The mission of the Vikings of Tomorrow youth football program is to give back to the community by introducing amateur leagues to the fundamentals of football at the professional level. By work-

ing hand-in-hand with various youth football programs and partners throughout the region, the Vikings of Tomorrow program is designed to support, promote and expand the sport of amateur football and the broad appreciation of the game.

Since its inception in 2007, the Vikings of Tomorrow youth football program has provided thousands of amateur football players (ages 8-14) with the unforgettable opportunity to play on the Vikings turf in either pregame, haltime or postgame scrimmages, including the annual Vikings of Tomorrow vs. Mascot Challenge. Aside from showcasing their talent on the field, the youth players also had the chance to cheer on the Purple from the stands, appear on the video board and received a commemorative photograph to capture the lasting memories of their experience.



The Vikings of Tomorrow program allows youth to play on the same field the Vikings do on Sunday mornings.





GAMES/STARTS (regular season, playoffs) 2008 (16/0, 1/0). Total-16/0, 1/0.

· Played in all 16 games and Wild Card playoffs on special teams as a rookie in 2008.

· Attended the same high school as former 49ers great Steve Young- Greenwich (CT) High.

OFF THE FIELD Brother, Rick, played rugby at Indiana University ... Graduated with degree in marketing in spring semester 2007 and played his senior season of football at Notre Dame while enrolled in graduate studies...Attended same high school as former 49ers great Steve Young ... Excelled in wrestling as a prep, winning heavyweight state titles as a sophomore, junior and senior and placed 7th in national meet.

PRO Will compete for starting job in 2009 after departure of free agent Matt Birk in the offseason...Was the 4th C drafted in 2008 and became the 1st Notre Dame C drafted since 2003 when Jeff Faine was taken by Cleveland in the 1st round...The last Notre Dame C the Vikings drafted was Dave Huffman, #43 in 1979...The last Irish player selected by the Vikings was current Vikings Radio Network color analyst Pete Bercich, #211 in 1994...Recruited to Notre Dame and played his freshman and sophomore seasons under former Vikings assistant coach Tyrone Willingham.

2008 Played in all 16 regular season games and the Wild Card Playoff contest vs. Philadelphia (1/4/09)...Saw time on special teams as part of kickoff return unit.


COLLEGE Starter in BCS Bowl games as a sophomore and junior, opening the Sugar Bowl vs. LSU as a junior and Fiesta Bowl vs. Ohio State as a sophomore...Guided Irish to 10-3 mark in 2006 and 9-3 record in 2005 ... Played final 3 seasons in South

Bend under former New England Patriots offensive coordinator Charlie Weis...Played in 47 and started 43 games for the Irish... Paved the way for a 1,000-vard rusher as a sophomore and junior and protected Brady Quinn as a sophomore and junior as he threw for 3,000 yards...Served as 1 of 5 Irish captains as a senior...Preseason All-America choice by Street & Smith as a senior...Started all 12 games as a sophomore.

PREP Named Gatorade's Connecticut Player of the Year as a senior at Greenwich High...Named All-America by SuperPrep and Parade while earning 2nd-team notice by USA Today and ESPN.com...Selected to U.S. Army All-America Bowl game in San Antonio...Helped team to 12-1-1 mark as a senior and a berth in the state title game ... Posted 138-6 record as a heavyweight wrestler, winning 3 state championships.



John Sullivan encourages younger players to take life lessons from the game of football at the Rochester Giants youth camp in June 2009.



NAUFAHU TAHI FB / #38

HEIGHT 6-0 WEIGHT 254

DOB 10-30-81

COLLEGE BRIGHAM YOUNG

NFL 4th YEAR

VIKINGS 4th YEAR

GAMES/STARTS (regular season, playoffs) 2006 (0/0), 2007 (10/0), 2008 (16/5, 1/0). Total- 26/5, 1/0.

· Hard-nosed blocker who worked from practice squad in 2006 to the field in 2007 and became starter in 2008.

· Helped Adrian Peterson become 1st Vikings RB to lead NFL in rushing and set team rushing record in 2008.

· Spent 2000-03 out of football on a Mormon mission, returning to BYU for the 2003 season.

OFF THE FIELD Family is native of Tonga, but he was born in California before moving to Utah as a child ... Married to Alisa with children Maile and Lincoln...Was out of football from

2000-03 while serving a Mormon mission in Jacksonville, FL ... Spent most of 2009 offseason at BYU working on his degree.

ACQUIRED PS (CIN.) FOR 2006

PRO Won starting job in 2008 and paved the way for Adrian Peterson to lead the NFL and set Vikings single-season rushing record...Signed by the Vikings off Cincinnati's practice squad on the same day veteran FB Tony Richardson was placed on injured reserve with a forearm fracture...Entered the NFL as an undrafted free agent with the Bengals and spent the opening 10 weeks of the 2006 season on their practice squad.

2008 Stepped into starting role for 1st time in his career... Helped pave the way for 2008 NFL rushing king Adrian Peterson. who set Vikings records for single-season rushing yards (1,760) and games of 100+ yards (10) en route to becoming the 1st Viking to lead the NFL in rushing...Allowed Peterson and fellow RB Chester Taylor to combine for 2,159 yards on the ground... Became the Vikings primary FB in the 3rd week of the season, replacing Thomas Tapeh...Caught career-high 16 passes out of the backfield...Saw action on offense and special teams... Returned 2 kickoffs for 31-yards with a long of 20...Contributed with 5 tackles and a fumble recovery on special teams.

2007 Earned his way onto the field as a rugged contributor on special teams and as a FB...Played in 1st career game in season opener vs. Atlanta (9/9) and posted 1st stats with 2 carries in the game...Missed game at Dallas (10/21) with knee injury suffered at Chicago (10/14)...Set career-high with 4 carries and 10 yards vs. Oakland (11/18).

2006 Signed by the Vikings off Cincinnati's practice squad on 11/22/06 but did not suit up for any games...Inactive for 6 games with Vikings to end the season...Originally entered the NFL as a college free agent with the Bengals, signing on 5/5/06...Spent the opening 10 weeks of the 2006 season on the Bengals' practice squad...Went to training camp with Cincinnati and was released in final roster cuts on 9/2/06, then signed to the Bengals' practice squad on 9/4/06.

COLLEGE Helped pave the way for BYU backs throughout his

TAHI'S NFL TOTALS

collegiate career...Equally adept at rushing the ball and catching it out of the backfield...Had career-best 872 yards from scrimmage as a senior and scored 8 TDs, 6 rushing and 2 receiving...Best single game of his career came against Notre Dame as a senior when he had 136 yards from scrimmage with 63 on the ground and 73 through the air...Led team in rushing as a freshman with 445 yards on the ground...Went to BYU as a freshman in 1999 before leaving on a Mormon mission in Jacksonville, FL for 3 years...Returned to school from 2003-05 to complete his college football career.

PREP Attended Granger High in West Valley City, Utah... Named the *USA Today* Player of the Year for the state of Utah as a senior...Set a state record for rushing TDs...Ran for over 5,700 yards as a prep player.

IATI S NEL I	UTALS											
RUSHING								RECEIVING				
Year	GP/GS	No.	Yds.	Avg.	Lg	TD	No.	Yds.	Avg.	Lg	TD	Tackles
2006 (Minn).	0/0	0	0	0.0	0	0	0	0	0.0	0	0	0
2007 (Minn).	10/0	6	15	2.5	6	0	1	7	7.0	7	0	2
2008 (Minn).	16/5	0	0	0.0	0	0	16	37	2.3	7	0	5
Playoffs	1/0	0	0	0.0	0	0	0	0	0.0	0	0	0
Total	26/5	0	0	0.0	0	0	17	44	2.6	7	0	7
Playoffs	1/0	0	0	0.0	0	0	0	0	0.0	0	0	0

SINGLE-GAME CAREER HIGHS

Rushing Attempts	4vs. Oakland, 11/18/07
Rushing Yards	10vs. Oakland, 11/18/07
Long Rush	6vs. Oakland, 11/17/07
Receptions	26 times, last vs. NY Giants, 12/28/08
Receiving Yards	9@ Tennessee, 9/28/08
Kickoff Returns	1vs. Green Bay, 11/9/08; vs. Atlanta, 12/21/08
Long Kickoff Return	20vs. Green Bay, 11/9/08

TAHI'S CAREER GAME-BY-GAME (* Starts)

			RL	ISHING					RECEIV	ING	
2007	MINNESOTA	Att.	Yards	Avg.	Long	TD	No.	Yards	Avg.	Long	TD
9/9	Atlanta	2	5	2.5	3	0	0	0	0.0	0	0
9/16	@ Detroit	0	0	0.0	0	0	1	7	7.0	7	0
11/18	Oakland	4	10	2.5	6	0	0	0	0.0	0	0
Totals	GP/GS: 10/0	6	15	2.5	6	0	1	7	7.0	7	0
2008	MINNESOTA	Att.	Yards	Avg.	Long	TD	No.	Yards	Avg.	Long	TD
9/14	Indianapolis	0	0	0.0	0	0	2	2	1.0	3	0
9/21	Carolina	0	0	0.0	0	0	2	6	3.0	4	0
9/28	@ Tennessee*	0	0	0.0	0	0	2	9	4.5	7	0
11/2	Houston*	0	0	0.0	0	0	1	4	4.0	4	0
11/9	Green Bay	0	0	0.0	0	0	1	3	3.0	3	0
11/23	@ Jacksonville	0	0	0.0	0	0	2	6	3.0	6	0
11/30	Chicago	0	0	0.0	0	0	1	4	4.0	4	0
12/14	@ Arizona	0	0	0.0	0	0	2	4	2.0	4	0
12/21	Atlanta*	0	0	0.0	0	0	1	-1	-1.0	-1	0
12/30	NY Giants	0	0	0.0	0	0	2	4	2.0	4	0
Totals	GP/GS: 16/5	0	0	0.0	0	0	16	37	2.3	7	0





GAMES/STARTS (regular season, playoffs) 2002 (15/2-Balt.), 2003 (16/1, 1/0-Balt.), 2004 (16/4-Balt.), 2005 (15/1-Balt.), 2006 (15/15), 2007 (14/8), 2008 (16/1, 1/0). **Total**-107/32, 2/0, (45/24, 1/0-Minn., 62/8, 1/0-Balt.).

 Ran for the 6th-highest single-season total in Vikings history with 1,214 yards in 2006 and ranks 2nd in a Vikings season with 303 rushing attempts in 2006.

 Posted the 2nd-longest play from scrimmage, and the longest rushing play, in Vikings history with a 95-yard TD run at Seattle (10/22/06).

• Threw 1st career TD pass when he hit TE Visanthe Shiancoe on 4-yard score at New Orleans (10/6/08).

OFF THE FIELD Holds bachelor's degree in sports management from Toledo. graduating with his class in 2001...Visited the St. Paul Public Library and joined in the Youth Volunteer Service Awards...Earned \$5,000 donations to the University of Minnesota Children's Hospital after he was recognized as the **FedEx Ground Player of the Week** with 169 yards rushing and a team-record 95-yard run at Seattle (10/22/06) and vs. Oakland (11/18/07).

HONORS 2006 Vikings Offensive MVP as voted by teammates...FedEx Ground Player of the Week at Seattle (10/22/06) and vs. Oakland (11/18/07)...2006 USA Today All-Joe Team.

PRO Led all NFL RBs with 25 receptions on 3rd down and ranked 6th overall in the NFL for 3rd-down catches...Tossed 1st career TD pass on a 4-yard score to TE Visanthe Shiancoe at New Orleans (10/6/08)...Since joining the Vikings in 2006 he has broken the 100-yard mark 6 times and the Vikings are 6-0 in those games...Twice named FedEx Ground Player of the Week... Voted 2006 Vikings Offensive MVP by teammates...Has the 2nd-longest play from scrimmage in Vikings history and the longest Vikings longest and 3rd-longest runs in Vikings history with an 84-yard TD turst at San Francisco (12/9/07)...Teamed

TAYLOR-MADE

Chester Taylor has burst away for some of the longest plays in Vikings history, including the longest and 3rd-long runs in the team record book and has the 6th-best single-season mark in club history.

VIKINGS ALL-TIME LONGEST RUNS

PLATER, GAME	TARDS
Chester Taylor at Seattle, 10/22/06	95t
Michael Bennett at Tampa Bay, 11/3/02	85t
Chester Taylor at San Francisco, 12/9/07	84t


VIKINGS SINGLE-SEASON RUSHING

PLAYER, SEASON	YARDS
Arian Peterson, 2008	1,760
Robert Smith, 2000	1,521
Adrian Peterson, 2007	1,341
Michael Bennett, 2002	1,296
Robert Smith, 1997	1,266
Chester Taylor, 2006	1,216

with Adrian Peterson in 2007 to rush for a Vikings-record 2,185 yards as a tandem...Joined Peterson to mark the 1st time in Vikings history that 2 different RBs rushed for 1,000 yards in consecutive seasons...Burst onto the scene with the Vikings in 2006 as a full-time starter for the 1st time in his career...Ran for 1,216 yards in 2006 to rank as the 6th-best single-season effort in team history...Set a Vikings record with 303 rushing attempts in 2006, a mark that now ranks 2nd in team history... Broke the 100-yard mark 4 times in 2006, marked by career-high 169 at Seattle (10/22/06)...Started 8 games for Baltimore from 2002-05, including 4 in 2004...Ranked 2nd on Ravens in rushing in 2004 and 2005.

2008 Set his career-best with 45 catches, topping his previous high of 42 set during his 1st season with the Vikings in 2006...Broke his previous career-high with 399 receiving yards, topping the old mark of 292 set in 2005...Led all NFL RBs with 25 catches on 3rd down, ranking 6th overall in the League...Led team in Wild Card Playoff game vs. Philadelphia (1/4/09) with 5 catches...Threw the 1st TD pass of his career on a 4-yard toss to TE Visanthe Shiancoe at New Orleans (10/6) on Monday Night Football...Tied career-high with 2 receiving TDs on the season...Scored TDs in 4 straight games- at Jacksonville (11/23), vs. Chicago (11/30), at Detroit (12/7) and at Arizona (12/14)...

2007 Teamed with RB Adrian Peterson to set the Vikings record for rushing yards by a duo with 2,185 yards (1,341 by Peterson, 844 by Taylor)...Helped Vikings lead the NFL in rushing with 2,634 team rushing yards, setting a new Vikings record... Combined with Peterson to break the 100-yard rushing mark 8



<u>Backs on track</u>

Chester Taylor has joined elite company in only 3 seasons with the Vikings, closing in on the top 10 in team history for career rushing yards and is only the 7th Vikings RB to throw a TD pass.

ADDO

TOP CAREER RUSHERS IN VIKINGS HISTORY PLAYER. SEASONS

PLATER, SEASUNS	TANDS
1. Robert Smith, 1993-2000	6,818
2. Chuck Foreman, 1973-79	5,879
3. Bill Brown, 1962-74	5,757
4. Ted Brown, 1979-86	4,546
5. Dave Osborn, 1965-75	4,320
6. Darrin Nelson, 1982-89, 91-92	4,231
7. Tommy Mason, 1961-66	3,252
8. Michael Bennett, 2001-05	3,174
9. Adrian Peterson, 2007-08	3,101
10. Terry Allen, 1990-94	2,795
11. Fran Tarkenton, 1961-66, 72-78	2,548
12. Daunte Culpepper, 1999-2005	2,476
13. Chester Taylor, 2006-08	2,459

TD THROWS BY NON-QBs IN VIKINGS HISTORY PLAYERS, GAME

TEATERO, GAME	1 641
Tommy Mason to T. Hall vs. LA Rams, 11/29/64.	30t
Paul Krause to S. Voigt vs. Chicago, 10/16/77	11t*
Alfred Anderson to T. Kramer at Phil., 9/9/84	20t
Alfred Anderson to D. Collins vs. Atlanta, 9/16/84	43t
D.J. Dozier to A. Carter vs. Atlanta, 12/10/89	19t
Darrin Nelson to A. Carter vs. Detroit, 11/24/91	25t
Keith Henderson to T. Allen at LA Rams, 11/29/92.	36t
Randy Moss to C. Carter at NY Giants, 12/26/99	27t
Randy Moss to D. Bates vs. Miami, 12/21/02	13t
Ryan Longwell to R. Owens vs. Carolina, 9/17/06	16t
Mewelde Moore to J. Wiggins at Seattle, 10/22/06	15t
Chester Taylor to V. Shiancoe at N.O., 10/6/08	4t

*in OT on fake FG play

times during the season, tieing a Vikings team record...Ran for a 5.4-yard average...Helped Vikings lead the NFL with 22 rushing Tbs...Had career-high 7 rushing TDs...Had season-high and 2nd-best day of his career with 164 rushing yards vs. Oakland (11/18), earning **FedEx Ground Player of the Week** honors for the performance...Matched a Vikings team record with 3 rushing TDs vs. Oakland (11/18)...Ran for 101 yards at San Francisco (12/9), including an 84-yard TD...Hauled in a career-long 50-yard pass at Green Bay (11/1).

2006 Had most prolific season of his career and the 6th-best single-season rushing mark in Vikings history with 1,214 yards on the ground...Set then-Vikings record with 303 rushing attempts... Earned spot on USA Today All-Joe Team for season...Became the 1st Vikings free agent RB to rush for 1,000+ yards in team history and joined only Arizona's Edgerrin James as RBs in 2006 to rush for 1,000 yards with a new team...Set Vikings record with 9 games on the season with 20+ carries...Set Vikings record with a 95-yard TD run at Seattle (10/22), the longest run and the 2nd-longest play from scrimmage in team history and matched the 9th-longest run in NFL history...Named FedEx Ground Player of the Week for performance at Seattle (10/22) and ran for careerhigh 169 rushing yards to tie for the 6th-highest total in team history...Broke the 100-yard mark 4 times during the season and the Vikings won all 4 games...Had 1st 100-yard day as a Viking in his 1st career game in front of the Metrodome home crowd vs. Carolina (9/17) with 113 yards on 24 carries...Ran for back-toback 100-yard days vs. Detroit (10/8) with 123 yards on 26 carries and 169 yards on 26 carries at Seattle (10/22)...Had final 100yard game of the season vs. Arizona (11/25) with 136 yards on 27 carries...Scored career-high 2 rushing TDs at Miami (11/19)... Set career-high with 42 receptions on the season...Caught careerhigh 8 passes at San Francisco (11/5)...Missed lone game of the season at Detroit (12/10) with a rib injury...Signed by the Vikings on the opening weekend of the 2006 free agency period, joining LB Ben Leber (San Diego) and K Ryan Longwell (Green Bay) and

CATCHING ON NICELY

Chester Taylor's ability to catch the ball out of the backfield has added a dynamic to the Vikings offense and utilized his skills as an open-field runner. Taylor is in elite company in recent season among his NFL peers at RB.

RECI	EDTIN	NC RV	MEI BRo	: 2005-08

PLAYER	CATCHES
Brian Westbrook	
LaDainian Tomlinson	219
Reggie Bush	213
Steven Jackson	
Kevin Faulk	177
Frank Gore	172
Chester Taylor	157
2008 NFL RECEPTIONS ON 3RD DOWN BY RBs	

PLAYER, TEAM	3RD DOWN CATCHES
Chester Taylor, Minnesota	25
Leon Washington, NY Jets	
Jerious Norwood, Atlanta	
Mewelde Moore Pittsburgh	18

extending an offer sheet to G Steve Hutchinson (Seattle).

2005 Had 41 receptions, the 4th-most among AFC RBs... Ranked 6th on team with 13 special teams tackles...Had most productive game of the season vs. Pittsburgh (11/20) in 16-13 OT win over eventual Super Bowl XL champions, amassing 186 all-purpose yards and was recognized by team with the offensive game ball...Rattled off 52-yard run vs. Cleveland (10/16) on a day he added 92 rushing yards off the bench...Played his final home game as a Raven vs. Minnesota (12/25), facing his future team on ESPN's Sunday Night Football on Christmas Night...Tied career-high with 5 catches at Pittsburgh (10/31) on Monday Night Football and scored Ione TD of the season on a 13-yard pass from Anthony Wright.

2004 Started career-high 4 games and had 714 rushing yards, averaging 4.5 yards per carry...Notched back-to-back 100-yard rushing games, the 1st of his career, vs. Cincinnati (12/5) and vs. NY Giants (12/12)...Rumbled for 139 yards vs. Cincinnati (12/5) and posted 104 vs. NY Giants (12/12)...Scored a pair of rushing TDs on the season, scoring on 1-yard runs vs. Dallas (11/21) and vs. Cincinnati (12/5)...Started vs. Buffalo (10/24), at Philadelphia (10/31), at New England (11/28) and vs.

2003 Started once, at FB, and played in all 16 regular season games along with seeing 1st playoff action of his career, playing vs. Tennessee (1/3/04) in AFC Wild Card action...Scored 1st rushing TD at Cincinnati (10/19) on a 2-yard run and followed it with a 29-yard rush vs. Jacksonville (11/2)...Started at Oakland (12/14) at FB.

2002 The 16th RB taken in the draft...Started 1st career game vs. Tennessee (11/24) and opened the game at Houston (12/15)... Scored a pair of TDs on passes from Jeff Blake, notching his 1st at Houston (12/15) on an 11-yard pass and the other at Pittsburgh (12/29) on a 20-yard strike...Played in 1st career NFL game in season opener at Carolina (9/8)...Selected in the 6th round (#207).

COLLEGE Finished career as the runner-up for Mid-America Conference Player of the Year as a senior, finishing behind future NEL QB Byron Leftwich...Ran for over 1,000 yards in each of his final 3 seasons, including career-best 1,492 yards as a senior... The MVP of the North team in the Hula Bowl...Earned 1st-Team All-MAC honors as a junior and senior.

PREP Named to *Detroit News* and *Detroit Free Press* Dream Teams as a senior at River Rouge (MI) High...Had standout junior season when he ran for 1,180 yards.

TAYLOR'S NFL TOTALS

RUSHING							RECEIVING					
Year GP/GS	No.	Yds.	Avg.	Lg	TD	No.	Yds.	Avg.	Lg	TD		
2002 (Balt) 15/2	33	122	3.7	17	0	14	129	9.2	20t	2		
2003 (Balt) 16/1	63	276	4.4	32	2	20	132	6.6	23	0		
2004 (Balt) 16/4	160	714	4.5	47	2	30	184	6.1	23	0		
Playoffs 1/0	2	19	9.5	16	0	0	0	0.0	0	0		
2005 (Balt) 15/1	117	487	4.2	52	0	41	292	7.1	20	1		
2006 (Minn) 15/15	303	1,216	4.0	95t	6	42	288	6.9	24	0		
2007 (Minn) 14/8	157	844	5.4	84t	7	29	281	9.7	50	0		
2008 (Minn) 16/1	101	399	4.0	21t	4	45	399	8.9	47t	2		
Playoffs 1/0	12	48	4.0	11	0	5	36	7.2	10	0		
Totals 107/32	934	4,058	4.4	95t	21	221	1,705	7.7	50	5		
Playoffs2/0	14	67	4.8	16	0	5	36	7.2	10	0		

			KICKOFF RETURNS				
Year	No.	Yds.	Avg.	Lg	TD		
2002	10	236	23.6	54	0		
2003	23	448	19.5	29	0		
2005	12	253	21.1	45	0		
2008	10	234	24.4	37	0		
Totals	55	1,171	21.3	54	0		

PASSING

Year	GP/GS	Att.	Comp.	Pct.	Yards	Yds/Att	TD	INT	LG	Sk/Yds	Rating
2007 (Minn).	14/8	1	0	0.0	0	0.0	0	0	0	0/0	39.6
2008 (Minn).	16/1	1	1	100.0	4	4.0	1	0	4t	0/0	122.9
Totals	107/32	2	1	50.0	4	2.0	1	0	4t	0/0	95.8

SINGLE-GAME CAREER HIGHS

Rushing Yards	169	@ Seattle, 10/22/06
Rushing Attempts	31	@ Washington, 9/11/06
Long Rush	95t	@ Seattle, 10/22/06
Receptions	8	@ San Francisco, 11/5/06
Receiving Yards	84	vs. Green Bay, 11/9/08
Long Reception	50	@ Green Bay, 11/11/07
Pass Attempt	1	vs. Detroit, 12/2/07; @ New Orleans, 10/6/08
Pass Completion	1	@ New Orleans, 10/6/08
Passing TD	1	@ New Orleans, 10/6/08 (4 yards to Visanthe Shiancoe)
Kickoff Returns	5	last vs. Minnesota, 12/25/05
Kickoff Return Yards	128	vs. New Orleans, 12/8/02
Long Kickoff Return	54	@ Pittsburgh, 12/29/02

TAYLOR'S TOUCHDOWNS

Game	Play
@ Houston, 12/15/02	11 pass from J. Blake
@ Pittsburgh, 12/29/02	
@ Cincinnati, 10/19/03	2 run
vs. Jacksonville, 11/2/03	
vs. Dallas, 11/21/04	1 run
vs. Cincinnati, 12/5/04	1 run
@ Pittsburgh, 10/31/05	13 pass from A. Wright
@ Washington, 9/11/06	4 run
@ Seattle, 10/22/06	95 run
@ Miami, 11/19/06 (2)	1 run, 1 run
vs. Arizona, 11/26/06	1 run

vs. St. Louis, 12/31/06	1 run
vs. San Diego, 11/4/07	2 run
vs. Oakland, 11/18/07	10 run, 38 run, 6 run
@ NY Giants, 11/25/07	8 run
vs. Detroit, 12/2/07	2 run
@ San Francisco, 12/9/07	
@ Chicago, 10/19/08	1 run
vs. Green Bay, 11/9/08	
@ Jacksonville, 11/23/08	
vs. Chicago, 11/30/08	
@ Detroit, 12/7/08	
@ Arizona, 12/14/08	
Total	

TAYLOR'S CAREER GAME-BY-GAME (*-starts)

		RUSHING					RECEIVII	NG			
2002	Opponent A	tt. Yards	Avg.	Long	TD	No.	Yards	Avg.	Long	TD	
9/8	@ Carolina	.0 0	0.0	0	0	0	0	0.0	0	0	
9/15	Tampa Bay	.2 2	1.0	1	0	0	0	0.0	0	0	
10/6	@ Cleveland	.3 7	2.3	4	0	1	5	5.0	5	0	
10/13	@ Indianapolis	.2 1	0.5	1	0	0	0	0.0	0	0	
10/20	Jacksonville	.1 1	1.0	1	0	0	0	0.0	0	0	

10/27	Pittsburgh2	8	4.0	6	0	1	5	5.0	5	0
	-									
11/3	@ Atlanta1	17	17.0	17	0	0	0	0.0	0	0
11/10	Cincinnati5	25	5.0	14	0	0	0	0.0	0	0
11/17	@ Miami1	3	3.0	3	0	3	5	1.7	4	0
11/24	Tennessee*4	10	2.5	7	0	2	19	9.5	10	0
12/1	@ Cincinnati2	9	4.5	6	0	1	16	16.0	16	0
12/8	New Orleans2	8	4.0	5	0	1	19	19.0	19	0
12/15	@ Houston*2	4	2.0	3	0	3	40	13.3	15	1
12/22	Cleveland1	10	10.0	10	0	1	0	0.0	0	0
12/29	@ Pittsburgh5	17	3.4	5	0	1	20	20.0	20t	1
	•									
Totals	GP/GS: 15/2 33	122	3.7	17	0	14	129	9.2	20t	2
2003	Opponent Att.	Yards	Avg.	Long	TD	No.	Yards	Avg.	Long	TD
9/7	@ Pittsburgh1	-1	-1.0	-1	0	3	10	3.3	7	0
	-									
9/14	Cleveland5	8	1.6	5	0	1	3	3.0	3	0
9/21	@ San Diego3	12	4.0	7	0	0	0	0.0	0	0
9/28	Kansas City5	47	9.4	32	0	1	8	8.0	8	0
10/12	@ Arizona10	45	4.5	14	0	3	25	8.3	10	0
10/19	@ Cincinnati5	10	2.0	6	1	0	0	0.0	0	0
10/26	Denver2	6	3.0	4	0	2	10	5.0	8	0
11/2	Jacksonville2	33	16.5	29t	1	0	0	0.0	0	0
11/9	@ St. Louis4	18	4.5	6	0	3	10	3.3	7	0
11/16	@ Miami4	19	4.8	6	0	3	24	8.0	13	0
11/23	Seattle3	-1	-0.3	3	0	0	0	0.0	0	0
11/30	San Francisco1	-1	-1.0	-1	0	1	13	13.0	13	0
12/7	Cincinnati6			11	0	0	0		0	0
		26	4.3					0.0		
12/14	@ Oakland*3	24	8.0	15	0	0	0	0.0	0	0
12/21	@ Cleveland7	22	3.1	14	0	1	23	23.0	23	0
12/28	Pittsburgh2	9	4.5	9	0	2	6	3.0	4	0
	0									
Totals	GP/GS: 16/1 63	276	4.4	32	2	20	132	6.6	23	0
PLAYOFF	S									
1/3/04	Tennessee (WC)0	0	0.0	0	0	2	19	9.5	16	0
1/3/04	Termessee (WO)0	0	0.0	0	0	2	15	3.5	10	0
2004	Opponent Att.	Yards	Avg.	Long	TD	No.	Yards	Avg.	Long	TD
									-	
9/12	@ Cleveland3	14	4.7	6	0	0	0	0.0	0	0
									-	
9/12	@ Cleveland3	14	4.7	6	0	0	0	0.0	0	0
9/12 9/19 9/26	@ Cleveland	14 76 27	4.7 8.4 3.4	6 35 11	0 0 0	0 0 1	0 0 -7	0.0 0.0 -7.0	0 0 -7	0 0 0
9/12 9/19 9/26 10/4	 Cleveland	14 76 27 4	4.7 8.4 3.4 4.0	6 35 11 4	0 0 0 0	0 0 1 2	0 0 -7 9	0.0 0.0 -7.0 4.5	0 0 -7 8	0 0 0 0
9/12 9/19 9/26 10/4 10/10	@ Cleveland	14 76 27 4 43	4.7 8.4 3.4 4.0 6.1	6 35 11	0 0 0 0	0 0 1 2 0	0 0 -7	0.0 0.0 -7.0	0 0 -7 8 0	0 0 0
9/12 9/19 9/26 10/4	 Cleveland	14 76 27 4	4.7 8.4 3.4 4.0	6 35 11 4	0 0 0 0	0 0 1 2	0 0 -7 9	0.0 0.0 -7.0 4.5	0 0 -7 8	0 0 0 0
9/12 9/19 9/26 10/4 10/10 10/24	@ Cleveland	14 76 27 4 43 89	4.7 8.4 3.4 4.0 6.1 4.2	6 35 11 4 16 15	0 0 0 0 0	0 0 1 2 0 2	0 0 -7 9 0 11	0.0 0.0 -7.0 4.5 0.0 5.5	0 0 -7 8 0 7	0 0 0 0 0
9/12 9/19 9/26 10/4 10/10 10/24 10/31	@ Cleveland	14 76 27 4 43 89 78	4.7 8.4 3.4 4.0 6.1 4.2 4.3	6 35 11 4 16 15 13	0 0 0 0 0 0	0 0 1 2 0 2 4	0 0 -7 9 0 11 18	0.0 0.0 -7.0 4.5 0.0 5.5 4.5	0 0 -7 8 0 7 10	0 0 0 0 0 0
9/12 9/19 9/26 10/4 10/10 10/24 10/31 11/7	@ Cleveland 3 Pittsburgh 9 @ Cincinnati 8 Kansas City 1 @ Washington 7 Buffalo* 21 @ Philadelphia* 18 Cleveland 2	14 76 27 4 43 89 78 6	4.7 8.4 3.4 4.0 6.1 4.2 4.3 3.0	6 35 11 4 16 15 13 3	0 0 0 0 0 0 0	0 0 1 2 0 2 4 0	0 0 -7 9 0 11 18 0	0.0 0.0 -7.0 4.5 0.0 5.5 4.5 0.0	0 0 -7 8 0 7 10 0	0 0 0 0 0 0
9/12 9/19 9/26 10/4 10/10 10/24 10/31	@ Cleveland	14 76 27 4 43 89 78	4.7 8.4 3.4 4.0 6.1 4.2 4.3	6 35 11 4 16 15 13	0 0 0 0 0 0	0 0 1 2 0 2 4	0 0 -7 9 0 11 18	0.0 0.0 -7.0 4.5 0.0 5.5 4.5	0 0 -7 8 0 7 10	0 0 0 0 0 0
9/12 9/19 9/26 10/4 10/10 10/24 10/31 11/7 11/14	@ Cleveland 3 Pittsburgh 9 @ Cincinnati 8 Kansas City 1 @ Washington 7 Buffalo* 21 @ Philadelphia* 18 Cleveland 2 @ NY Jets 0	14 76 27 4 43 89 78 6 0	4.7 8.4 3.4 4.0 6.1 4.2 4.3 3.0 0.0	6 35 11 4 16 15 13 3 0	0 0 0 0 0 0 0 0 0	0 0 1 2 0 2 4 0 1	0 0 -7 9 0 11 18 0 23	0.0 0.0 -7.0 4.5 0.0 5.5 4.5 0.0 23.0	0 0 -7 8 0 7 10 0 23	0 0 0 0 0 0 0 0 0
9/12 9/19 9/26 10/4 10/10 10/24 10/31 11/7 11/14 11/21	@ Cleveland	14 76 27 4 43 89 78 6 0 33	4.7 8.4 3.4 4.0 6.1 4.2 4.3 3.0 0.0 2.2	6 35 11 4 16 15 13 3 0 9	0 0 0 0 0 0 0 1	0 0 1 2 0 2 4 0 1 4	0 0 -7 9 0 11 18 0 23 18	0.0 0.0 -7.0 4.5 0.0 5.5 4.5 0.0 23.0 4.5	0 0 -7 8 0 7 10 0 23 10	0 0 0 0 0 0 0 0 0 0 0
9/12 9/19 9/26 10/4 10/10 10/24 10/31 11/7 11/14 11/21 11/28	@ Cleveland .3 Pittsburgh .9 @ Cincinnati .8 Kansas City .1 @ Washington .7 Buffalo* .21 @ Philadelphia* .18 Cleveland .2 @ NY Jets .0 Dallas .15 @ New England* .16	14 76 27 4 43 89 78 6 0 33 61	4.7 8.4 3.4 4.0 6.1 4.2 4.3 3.0 0.0 2.2 3.8	6 35 11 4 16 15 13 3 0 9 8	0 0 0 0 0 0 0 0 1 0	0 0 1 2 4 0 1 4 5	0 -7 9 0 11 18 0 23 18 24	$\begin{array}{c} 0.0\\ 0.0\\ -7.0\\ 4.5\\ 0.0\\ 5.5\\ 4.5\\ 0.0\\ 23.0\\ 4.5\\ 4.8\end{array}$	0 0 -7 8 0 7 10 0 23 10 12	0 0 0 0 0 0 0 0 0 0 0 0 0
9/12 9/19 9/26 10/4 10/10 10/24 10/31 11/7 11/14 11/21	@ Cleveland	14 76 27 4 43 89 78 6 0 33	4.7 8.4 3.4 4.0 6.1 4.2 4.3 3.0 0.0 2.2	6 35 11 4 16 15 13 3 0 9	0 0 0 0 0 0 0 1	0 0 1 2 0 2 4 0 1 4	0 0 -7 9 0 11 18 0 23 18	0.0 0.0 -7.0 4.5 0.0 5.5 4.5 0.0 23.0 4.5	0 0 -7 8 0 7 10 0 23 10	0 0 0 0 0 0 0 0 0 0 0
9/12 9/19 9/26 10/4 10/10 10/24 10/31 11/7 11/14 11/21 11/28 12/5	@ Cleveland 3 Pittsburgh 9 @ Cincinnati 8 Kansas City 1 @ Washington 7 Buffalo* 21 @ Philadelphia* 18 Cleveland 2 @ NY Jets 0 Dallas 15 @ New England* 16 Cincinnati* 23	14 76 27 4 43 89 78 6 0 33 61 139	4.7 8.4 3.4 4.0 6.1 4.2 4.3 3.0 0.0 2.2 3.8 6.0	6 35 11 4 16 15 13 3 0 9 8 47	0 0 0 0 0 0 0 1 0 1	0 0 2 0 2 4 0 1 4 5 3	0 -7 9 0 11 18 0 23 18 24 25	0.0 0.0 -7.0 4.5 0.0 5.5 4.5 0.0 23.0 4.5 4.8 8.3	0 0 -7 8 0 7 10 0 23 10 12 13	0 0 0 0 0 0 0 0 0 0 0 0 0 0 0
9/12 9/19 9/26 10/4 10/10 10/24 10/31 11/7 11/14 11/21 11/28 12/5 12/12	@ Cleveland 3 Pittsburgh 9 @ Cincinnati 8 Kansas City 1 @ Washington 7 Buffalo* 21 @ Philadelphia* 18 Cleveland 2 @ NY Jets 0 Dallas 15 @ New England* 16 Cincinnati* 23 NY Giants 25	14 76 27 4 389 78 6 0 33 61 139 104	4.7 8.4 3.4 4.0 6.1 4.2 4.3 3.0 0.0 2.2 3.8 6.0 4.2	6 35 11 4 16 15 13 3 0 9 8 47 19	0 0 0 0 0 0 0 0 1 0 1 0 1	0 0 1 2 4 0 1 4 5 3 4	0 0 -7 9 0 11 18 0 23 18 24 25 27	0.0 0.0 -7.0 4.5 0.0 5.5 4.5 0.0 23.0 4.5 4.8 8.3 6.8	0 0 -7 8 0 7 10 0 23 10 12 13 11	0 0 0 0 0 0 0 0 0 0 0 0 0 0 0 0
9/12 9/19 9/26 10/4 10/10 10/24 10/31 11/7 11/14 11/21 11/28 12/5 12/12 12/19	@ Cleveland 3 Pittsburgh 9 @ Cincinnati 8 Kansas City 1 @ Washington 7 Buffalo* 21 @ Philadelphia* 18 Cleveland 2 @ NY Jets 0 Dallas 15 @ New England* 15 @ New England* 23 NY Giants 25 @ Indianapolis 7	14 76 27 4 389 78 6 0 33 61 139 104 22	4.7 8.4 3.4 4.0 6.1 4.2 4.3 3.0 0.0 2.2 3.8 6.0 4.2 3.1	6 35 11 4 16 15 13 3 0 9 8 47 19 9	0 0 0 0 0 0 0 0 1 0 1 0 1 0	0 0 1 2 4 0 1 4 5 3 4 2	0 0 -7 9 0 11 18 0 23 18 24 25 27 20	0.0 0.0 -7.0 4.5 0.0 5.5 4.5 0.0 23.0 4.5 4.8 8.3 6.8 10.0	0 0 -7 8 0 7 10 0 23 10 12 13 11 11	0 0 0 0 0 0 0 0 0 0 0 0 0 0 0 0 0 0 0
9/12 9/19 9/26 10/4 10/10 10/24 10/31 11/7 11/14 11/21 11/28 12/5 12/12	@ Cleveland 3 Pittsburgh 9 @ Cincinnati 8 Kansas City 1 @ Washington 7 Buffalo* 21 @ Philadelphia* 18 Cleveland 2 @ NY Jets 0 Dallas 15 @ New England* 16 Cincinnati* 23 NY Giants 25	14 76 27 4 389 78 6 0 33 61 139 104	4.7 8.4 3.4 4.0 6.1 4.2 4.3 3.0 0.0 2.2 3.8 6.0 4.2	6 35 11 4 16 15 13 3 0 9 8 47 19	0 0 0 0 0 0 0 0 1 0 1 0 1	0 0 1 2 4 0 1 4 5 3 4	0 0 -7 9 0 11 18 0 23 18 24 25 27	0.0 0.0 -7.0 4.5 0.0 5.5 4.5 0.0 23.0 4.5 4.8 8.3 6.8	0 0 -7 8 0 7 10 0 23 10 12 13 11	0 0 0 0 0 0 0 0 0 0 0 0 0 0 0 0
9/12 9/19 9/26 10/4 10/10 10/24 10/31 11/7 11/14 11/21 11/28 12/5 12/12 12/19 12/26	@ Cleveland 3 Pittsburgh 9 @ Cincinnati 8 Kansas City 1 @ Washington 7 Buffalo* 21 @ Philadelphia* 18 Cleveland 2 @ NY Jets 0 Dallas 15 @ New England* 16 Cincinnati* 23 WY Giants 25 @ Indianapolis 7 @ Pittsburgh 3	14 76 27 4 389 78 6 0 33 61 139 104 22 17	4.7 8.4 3.4 4.0 6.1 4.2 4.3 3.0 0.0 2.2 3.8 6.0 4.2 3.1 5.7	6 35 11 4 16 15 13 3 0 9 8 47 19 9 12	0 0 0 0 0 0 0 0 0 1 0 1 0 0 0 0	0 0 1 2 4 0 1 4 5 3 4 2 2	0 0 -7 9 0 11 18 0 23 18 24 25 27 20 16	0.0 0.0 -7.0 4.5 0.0 5.5 4.5 0.0 23.0 4.5 4.8 8.3 6.8 10.0 8.0	0 0 -7 8 0 7 10 0 23 10 12 13 11 11 11	0 0 0 0 0 0 0 0 0 0 0 0 0 0 0 0 0 0 0
9/12 9/19 9/26 10/4 10/10 10/24 10/31 11/7 11/14 11/21 11/28 12/12 12/19 12/26 1/2/05	@ Cleveland 3 Pittsburgh 9 @ Cincinnati 8 Kansas City 1 @ Washington 7 Buffalo* 21 @ Philadelphia* 18 Cleveland 2 @ NY Jets 0 Dallas 15 @ New England* 16 Cincinnati* 23 NY Giants 25 @ Indianapolis 7 @ Pittsburgh 3 Miami 2	14 76 27 4 43 89 78 6 0 33 61 139 104 22 17 1	4.7 8.4 3.4 4.0 6.1 4.2 4.3 3.0 0.0 2.2 3.8 6.0 4.2 3.1 5.7 0.5	6 35 11 4 16 15 13 3 0 9 8 47 19 9 12 1	0 0 0 0 0 0 0 0 1 0 1 0 0 0 0 0	0 0 1 2 4 0 1 4 5 3 4 2 2 0	0 0 -7 9 0 11 18 0 23 18 24 25 27 20 16 0	0.0 0.0 -7.0 4.5 0.0 5.5 4.5 0.0 23.0 23.0 4.5 4.8 8.3 6.8 10.0 8.0 0.0	0 0 -7 8 0 7 10 0 23 10 0 23 10 12 13 11 11 11 11 0	0 0 0 0 0 0 0 0 0 0 0 0 0 0 0 0 0 0 0
9/12 9/19 9/26 10/4 10/10 10/24 10/31 11/7 11/14 11/21 11/28 12/5 12/12 12/19 12/26	@ Cleveland 3 Pittsburgh 9 @ Cincinnati 8 Kansas City 1 @ Washington 7 Buffalo* 21 @ Philadelphia* 18 Cleveland 2 @ NY Jets 0 Dallas 15 @ New England* 16 Cincinnati* 23 WY Giants 25 @ Indianapolis 7 @ Pittsburgh 3	14 76 27 4 389 78 6 0 33 61 139 104 22 17	4.7 8.4 3.4 4.0 6.1 4.2 4.3 3.0 0.0 2.2 3.8 6.0 4.2 3.1 5.7	6 35 11 4 16 15 13 3 0 9 8 47 19 9 12	0 0 0 0 0 0 0 0 0 1 0 1 0 0 0 0	0 0 1 2 4 0 1 4 5 3 4 2 2	0 0 -7 9 0 11 18 0 23 18 24 25 27 20 16	0.0 0.0 -7.0 4.5 0.0 5.5 4.5 0.0 23.0 4.5 4.8 8.3 6.8 10.0 8.0	0 0 -7 8 0 7 10 0 23 10 12 13 11 11 11	0 0 0 0 0 0 0 0 0 0 0 0 0 0 0 0 0 0 0
9/12 9/19 9/26 10/4 10/10 10/24 10/31 11/7 11/14 11/21 11/28 12/5 12/12 12/19 12/26 1/2/05 Totals	@ Cleveland 3 Pittsburgh 9 @ Cincinnati 8 Kansas City 1 @ Washington 7 Buffalo* 21 @ Philadelphia* 18 Cleveland 2 @ Ny Jets 0 Dallas 15 @ New England* 16 Cincinnati* 23 NY Giants 25 @ Indianapolis 7 @ Pittsburgh 3 Miami 2 GP/GS: 16/4 160	14 76 27 4 389 78 6 0 33 61 139 104 22 17 1 7 14	4.7 8.4 3.4 4.0 6.1 4.2 4.3 3.0 0.0 2.2 3.8 6.0 4.2 3.1 5.7 0.5 4.5	6 35 11 4 16 15 13 3 0 9 8 47 9 9 12 1 1 47	0 0 0 0 0 0 0 0 0 1 0 0 0 0 0 0 2	0 0 1 2 4 0 1 4 5 3 4 2 2 0 30	0 0 -7 9 0 11 18 0 23 18 24 25 27 20 16 0 184	0.0 0.0 -7.0 4.5 0.0 5.5 4.5 0.0 23.0 23.0 4.5 4.8 8.3 6.8 10.0 8.0 0.0 6.1	0 0 -7 8 0 7 10 0 23 10 12 13 11 11 11 11 0 23	0 0 0 0 0 0 0 0 0 0 0 0 0 0 0 0 0 0 0
9/12 9/19 9/26 10/4 10/10 10/24 10/31 11/7 11/14 11/21 11/28 12/12 12/19 12/26 1/2/05	@ Cleveland 3 Pittsburgh 9 @ Cincinnati 8 Kansas City 1 @ Washington 7 Buffalo* 21 @ Philadelphia* 18 Cleveland 2 @ NY Jets 0 Dallas 15 @ New England* 16 Cincinnati* 23 NY Giants 25 @ Indianapolis 7 @ Pittsburgh 3 Miami 2	14 76 27 4 43 89 78 6 0 33 61 139 104 22 17 1	4.7 8.4 3.4 4.0 6.1 4.2 4.3 3.0 0.0 2.2 3.8 6.0 4.2 3.1 5.7 0.5	6 35 11 4 16 15 13 3 0 9 8 47 19 9 12 1	0 0 0 0 0 0 0 0 1 0 1 0 0 0 0 0	0 0 1 2 4 0 1 4 5 3 4 2 2 0	0 0 -7 9 0 11 18 0 23 18 24 25 27 20 16 0	0.0 0.0 -7.0 4.5 0.0 5.5 4.5 0.0 23.0 23.0 4.5 4.8 8.3 6.8 10.0 8.0 0.0	0 0 -7 8 0 7 10 0 23 10 0 23 10 12 13 11 11 11 11 0	0 0 0 0 0 0 0 0 0 0 0 0 0 0 0 0 0 0 0
9/12 9/19 9/26 10/4 10/10 10/24 10/31 11/7 11/14 11/21 11/28 12/5 12/12 12/19 12/26 1/2/05 Totals 2005	@ Cleveland 3 Pittsburgh 9 @ Cincinnati 8 Kansas City 1 @ Washington 7 Buffalo* 21 @ Philadelphia* 18 Cleveland 2 @ NY Jets 0 Dallas 15 @ New England* 16 Cincinnati* 23 NY Giants 25 @ Indianapolis 7 @ Pittsburgh 3 Miami 2 GP/GS: 16/4 160 Opponent Att.	14 76 27 4 38 9 78 6 0 33 61 139 104 22 17 1 714 714 Yards	4.7 8.4 3.4 4.0 6.1 4.2 4.3 3.0 0.0 2.2 3.8 6.0 4.2 3.1 5.7 0.5 4.5 4.5 Avg.	6 35 11 4 16 15 13 3 0 9 8 47 19 9 12 1 47 Long	0 0 0 0 0 0 0 0 1 0 0 0 0 0 2 TD	0 0 1 2 4 0 1 4 5 3 4 2 2 0 30 80	0 0 -7 9 0 11 18 0 23 18 24 25 27 20 16 0 184 Yards	0.0 0.0 -7.0 4.5 0.0 5.5 4.5 0.0 23.0 4.5 4.8 8.3 6.8 10.0 8.0 0.0 6.1 Avg.	0 0 -7 8 0 7 10 0 23 10 12 13 11 11 11 11 11 0 23 23 Long	0 0 0 0 0 0 0 0 0 0 0 0 0 0 0 0 0 0 0
9/12 9/19 9/26 10/4 10/10 10/24 10/31 11/7 11/14 11/21 11/28 12/12 12/19 12/26 1/2/05 Totals 9/11	@ Cleveland 3 Pittsburgh 9 @ Cincinnati 8 Kansas City 1 @ Washington 7 @ Washington 7 @ Washington 7 @ Philadelphia* 18 Cleveland 2 @ NY Jets 0 Dallas 15 @ New England* 16 Cincinnati* 23 NY Giants 25 @ Indianapolis 7 @ Pittsburgh 3 Miami 2 GP/GS: 16/4 160 Opponent Att. Indianapolis 4	14 76 27 4 38 9 78 6 0 33 6 1 139 104 22 17 1 7 14 714 Yards 27	4.7 8.4 3.4 4.0 6.1 4.2 4.3 3.0 0.0 2.2 3.8 6.0 4.2 3.1 5.7 0.5 4.5 4.5 Avg. 6.8	6 35 11 4 16 15 13 3 0 9 8 47 19 9 12 1 47 Long 23	0 0 0 0 0 0 0 0 1 0 1 0 0 0 0 2 2	0 0 1 2 4 0 1 4 5 3 4 2 2 0 30 30 8 0 30 8 0 2	0 0 -7 9 0 11 18 0 23 18 24 25 27 20 16 0 184 4 Yards 22	0.0 0.0 -7.0 4.5 0.0 5.5 4.5 0.0 23.0 4.5 4.8 8.3 6.8 10.0 8.0 0.0 6.1 Avg. 11.0	0 0 -7 8 0 7 10 0 23 10 23 10 12 13 11 11 11 11 0 23 23 Long 11	0 0 0 0 0 0 0 0 0 0 0 0 0 0 0 0 0 0 0
9/12 9/19 9/26 10/4 10/10 10/24 10/31 11/7 11/14 11/21 11/28 12/5 12/12 12/19 12/26 1/2/05 Totals 9/11 9/18	@ Cleveland 3 Pittsburgh 9 @ Cincinnati 8 Kansas City 1 @ Washington 7 Buffalo* 21 @ Philadelphia* 18 Cleveland 2 @ NY Jets 0 Dallas 15 @ New England* 16 Cincinnati* 23 MY Giants 25 @ Indianapolis 7 @ Pittsburgh 3 Miami 2 GP/GS: 16/4 160 Opponent Att. Indianapolis 4 @ Tennessee 3	14 76 27 4 43 89 78 6 0 33 61 139 104 22 17 1 714 Yards 27 5	4.7 8.4 3.4 4.0 6.1 4.2 4.3 3.0 0.0 2.2 3.8 6.0 4.2 3.1 5.7 0.5 4.5 Avg. 6.8 1.7	6 35 11 4 16 15 13 3 0 9 8 47 19 9 12 1 47 Long 23 7	0 0 0 0 0 0 0 0 0 1 0 0 0 0 0 0 2 2 TD 0 0	0 0 1 2 4 0 1 4 5 3 4 2 2 0 30 No. 2 3	0 0 -7 9 0 11 18 23 18 24 25 27 20 16 0 184 Yards 22 21	0.0 0.0 -7.0 4.5 0.0 5.5 4.5 0.0 23.0 4.5 4.8 8.3 6.8 10.0 8.0 0.0 6.1 Avg. 11.0 7.0	0 0 -7 8 0 7 10 0 23 10 12 13 11 11 11 11 0 23 Long 11 10	0 0 0 0 0 0 0 0 0 0 0 0 0 0 0 0 0 0 0
9/12 9/19 9/26 10/4 10/10 10/24 10/31 11/7 11/14 11/21 11/28 12/12 12/19 12/26 1/2/05 Totals 9/11	Cleveland 3 Pittsburgh 9 @ Cincinnati 8 Kansas City 1 @ Washington 7 Buffalo* 21 @ Philadelphia* 18 Cleveland 2 @ NY Jets 0 Dallas 15 @ New England* 16 Cincinnati* 23 NY Giants 25 @ Indianapolis 7 @ Pittsburgh 3 Miami 2 GP/GS: 16/4 160 Opponent Att. Indianapolis 4 @ Tennessee 3 NY Jets 11	14 76 27 4 38 9 78 6 0 33 6 1 139 104 22 17 1 7 14 714 Yards 27	4.7 8.4 3.4 4.0 6.1 4.2 4.3 3.0 0.0 2.2 3.8 6.0 4.2 3.1 5.7 0.5 4.5 4.5 Avg. 6.8	6 35 11 4 16 15 13 3 0 9 8 47 19 9 12 1 47 Long 23	0 0 0 0 0 0 0 0 1 0 1 0 0 0 0 2 2	0 0 1 2 4 0 1 4 5 3 4 2 2 0 30 No. 2 3 2	0 0 -7 9 0 11 18 0 23 18 24 25 27 20 16 0 184 4 Yards 22	0.0 0.0 -7.0 4.5 0.0 5.5 4.5 0.0 23.0 4.5 4.8 8.3 6.8 10.0 8.0 0.0 6.1 Avg. 11.0	0 0 -7 8 0 7 10 0 23 10 23 10 12 13 11 11 11 11 0 23 23 Long 11	0 0 0 0 0 0 0 0 0 0 0 0 0 0 0 0 0 0 0
9/12 9/19 9/26 10/4 10/10 10/24 10/31 11/7 11/14 11/21 11/28 12/5 12/12 12/19 12/26 1/2/05 Totals 9/11 9/18	@ Cleveland 3 Pittsburgh 9 @ Cincinnati 8 Kansas City 1 @ Washington 7 Buffalo* 21 @ Philadelphia* 18 Cleveland 2 @ NY Jets 0 Dallas 15 @ New England* 16 Cincinnati* 23 MY Giants 25 @ Indianapolis 7 @ Pittsburgh 3 Miami 2 GP/GS: 16/4 160 Opponent Att. Indianapolis 4 @ Tennessee 3	14 76 27 4 43 89 78 6 0 33 61 139 104 22 17 1 714 Yards 27 5	4.7 8.4 3.4 4.0 6.1 4.2 4.3 3.0 0.0 2.2 3.8 6.0 4.2 3.1 5.7 0.5 4.5 Avg. 6.8 1.7	6 35 11 4 16 15 13 3 0 9 8 47 19 9 12 1 47 Long 23 7	0 0 0 0 0 0 0 0 0 1 0 0 0 0 0 0 2 2 TD 0 0	0 0 1 2 4 0 1 4 5 3 4 2 2 0 30 No. 2 3	0 0 -7 9 0 11 18 23 18 24 25 27 20 16 0 184 Yards 22 21	0.0 0.0 -7.0 4.5 0.0 5.5 4.5 0.0 23.0 4.5 4.8 8.3 6.8 10.0 8.0 0.0 6.1 Avg. 11.0 7.0	0 0 -7 8 0 7 10 0 23 10 12 13 11 11 11 11 0 23 Long 11 10	0 0 0 0 0 0 0 0 0 0 0 0 0 0 0 0 0 0 0
9/12 9/19 9/26 10/4 10/10 10/24 10/31 11/7 11/14 11/21 11/28 12/5 12/12 12/19 12/26 1/2/05 Totals 2005 9/11 9/18 10/2 10/9	@ Cleveland 3 Pittsburgh 9 @ Cincinnati 8 Kansas City 1 @ Washington 7 Buffalo* 21 @ Philadelphia* 18 Cleveland 2 @ NY Jets 0 Dallas 15 @ New England* 16 Cincinnati* 23 NY Giants 25 @ Indianapolis 7 @ Pitsburgh 3 Miami 22 GP/GS: 16/4 160 Opponent Att. Indianapolis 4 @ Tennessee 3 NY Jets 11 @ Detroit 9	14 76 27 4 3 89 78 6 0 33 61 139 104 22 17 7 1 714 Yards 27 5 32 46	4.7 8.4 3.4 4.0 6.1 4.2 4.3 3.0 0.0 2.2 3.8 6.0 4.2 3.1 5.7 0.5 4.5 Avg. 6.8 1.7 2.9 5.1	6 35 11 4 16 15 13 3 0 9 8 47 19 9 2 2 1 47 Long 23 7 9 14	0 0 0 0 0 0 0 0 0 0 0 1 0 0 0 0 0 2 2 7 D 0 0 0 0 0 0 0 0 0 0 0 0 0 0 0 0 0 0	0 0 1 2 4 0 1 4 5 3 4 2 2 0 30 No. 2 3 2 4	0 0 -7 9 0 11 18 0 23 8 23 27 20 16 0 184 Yards 22 21 24 24	0.0 0.0 -7.0 4.5 0.0 5.5 4.5 0.0 23.0 4.5 4.8 8.3 6.8 10.0 8.0 0.0 6.1 Avg. 11.0 7.0 7.0 6.0	0 0 -7 8 0 7 10 0 23 10 12 13 11 11 11 0 23 23 Long 11 10 20 18	0 0 0 0 0 0 0 0 0 0 0 0 0 0 0 0 0 0 0
9/12 9/19 9/26 10/4 10/10 10/24 10/31 11/7 11/14 11/21 11/28 12/5 12/12 12/19 12/26 1/2/05 Totals 9/11 9/18 10/2 10/9 10/16	@ Cleveland 3 Pittsburgh 9 @ Cincinnati 8 Kansas City 1 @ Washington 7 Washington 7 Washington 7 @ Philadelphia* 18 Cleveland 2 @ NY Jets 0 Dallas 15 @ New England* 16 Cincinnati* 23 NY Giants 25 @ Indianapolis 7 @ Pittsburgh 3 Miami 2 GP/GS: 16/4 160 Opponent Att. Indianapolis 4 @ Tennessee 3 NY Jets 11 @ Detroit 9 Cleveland 8	14 76 27 4 389 78 6 0 33 61 139 104 22 17 1 1714 Yards 27 5 2 46 92	4.7 8.4 3.4 4.0 6.1 4.2 4.3 3.0 0.0 2.2 3.8 6.0 4.2 3.1 5.7 0.5 4.5 Avg. 6.8 1.7 2.9 5.1 11.5	6 35 11 4 16 15 13 3 0 9 8 47 19 9 12 1 47 Long 23 7 9 14 52	0 0 0 0 0 0 0 0 0 0 0 0 0 0 0 2 2 7 D 0 0 0 0 0 0 0 0 0 0 0 0 0 0 0 0 0 0	0 0 1 2 4 0 1 4 5 3 4 2 2 0 30 No. 2 3 3 2 4 4	0 0 -7 9 0 11 18 0 23 18 24 25 27 20 16 0 184 7 84 7 84 8	0.0 0.0 -7.0 4.5 0.0 5.5 4.5 0.0 23.0 23.0 4.5 4.8 8.3 6.8 10.0 8.0 0.0 6.1 Avg. 11.0 7.0 12.0 6.0 2.0	0 0 -7 8 0 7 10 0 23 10 12 13 11 11 11 11 11 23 Long 11 10 23 8 3	0 0 0 0 0 0 0 0 0 0 0 0 0 0 0 0 0 0 0
9/12 9/19 9/26 10/4 10/10 10/24 10/31 11/7 11/14 11/21 11/28 12/5 12/12 12/19 12/26 1/2/05 Totals 9/11 9/18 10/2 10/9 10/16 10/23	@ Cleveland 3 Pittsburgh 9 @ Cincinnati 8 Kansas City 1 @ Washington 7 Washington 7 Washington 7 @ Washington 7 @ Washington 7 @ Philadelphia* 18 Cleveland 2 @ NY Jets 0 Dallas 15 @ New England* 16 Cincinnati* 23 NY Giants 25 @ Indianapolis 7 @ Pittsburgh 3 Miami 2 GP/GS: 16/4 160 Opponent Att. Indianapolis 4 @ Tennessee 3 NY Jets 11 @ Detroit. 9 Cleveland 8 @ Chicago 2	14 76 27 4 38 9 78 6 0 33 61 139 104 22 17 1 714 Yards 27 5 32 27 5 32 6 92 21	4.7 8.4 3.4 4.0 6.1 4.2 4.3 3.0 0.0 2.2 3.8 6.0 4.2 3.1 5.7 0.5 4.5 4.5 4.5 4.5 4.5 4.5 5.1 11.5 10.5	6 35 11 4 16 15 13 3 0 9 8 47 19 9 12 1 47 19 9 12 1 47 2 3 7 9 14 52 14	0 0 0 0 0 0 0 0 0 0 0 0 0 0 0 0 0 0 0	0 0 1 2 4 0 1 4 5 3 4 2 2 0 30 80 80 80 80 80 80 80 8	0 0 -7 9 0 11 18 0 23 18 24 25 27 20 16 0 184 Yards 22 21 24 24 8 1	0.0 0.0 -7.0 4.5 0.0 5.5 4.5 0.0 23.0 4.5 4.8 8.3 6.8 10.0 8.0 0.0 6.1 Avg. 11.0 7.0 12.0 6.0 2.0 1.0	0 0 -7 8 0 7 10 0 23 10 12 13 11 11 11 0 23 23 Long 11 10 20 18	0 0 0 0 0 0 0 0 0 0 0 0 0 0 0 0 0 0 0
9/12 9/19 9/26 10/4 10/10 10/24 10/31 11/7 11/14 11/21 11/28 12/5 12/12 12/19 12/26 1/2/05 Totals 9/11 9/18 10/2 10/9 10/16	@ Cleveland 3 Pittsburgh 9 @ Cincinnati 8 Kansas City 1 @ Washington 7 Washington 7 Washington 7 @ Philadelphia* 18 Cleveland 2 @ NY Jets 0 Dallas 15 @ New England* 16 Cincinnati* 23 NY Giants 25 @ Indianapolis 7 @ Pittsburgh 3 Miami 2 GP/GS: 16/4 160 Opponent Att. Indianapolis 4 @ Tennessee 3 NY Jets 11 @ Detroit 9 Cleveland 8	14 76 27 4 389 78 6 0 33 61 139 104 22 17 1 1714 Yards 27 5 2 46 92	4.7 8.4 3.4 4.0 6.1 4.2 4.3 3.0 0.0 2.2 3.8 6.0 4.2 3.1 5.7 0.5 4.5 Avg. 6.8 1.7 2.9 5.1 11.5	6 35 11 4 16 15 13 3 0 9 8 47 19 9 12 1 47 Long 23 7 9 14 52	0 0 0 0 0 0 0 0 0 0 0 0 0 0 0 2 2 7 D 0 0 0 0 0 0 0 0 0 0 0 0 0 0 0 0 0 0	0 0 1 2 4 0 1 4 5 3 4 2 2 0 30 No. 2 3 3 2 4 4	0 0 -7 9 0 11 18 0 23 18 24 25 27 20 16 0 184 7 84 7 84 8	0.0 0.0 -7.0 4.5 0.0 5.5 4.5 0.0 23.0 23.0 4.5 4.8 8.3 6.8 10.0 8.0 0.0 6.1 Avg. 11.0 7.0 12.0 6.0 2.0	0 0 -7 8 0 7 10 0 23 10 12 13 11 11 11 11 11 23 Long 11 10 23 8 3	0 0 0 0 0 0 0 0 0 0 0 0 0 0 0 0 0 0 0
9/12 9/19 9/26 10/4 10/10 10/24 10/31 11/7 11/14 11/28 12/5 12/12 12/19 12/26 1/2/05 Totals 9/11 9/18 10/9 10/16 10/23 10/31	@ Cleveland 3 Pittsburgh 9 @ Cincinnati 8 Kansas City 1 @ Washington 7 @ Philadelphia* 18 Cleveland 2 @ NY Jets 0 Dallas 15 @ New England* 16 Cincinnati* 23 NY Giants 25 @ Indianapolis 7 @ Pittsburgh 3 Miami 2 GP/GS: 16/4 160 Opponent Att. Indianapolis 4 @ Tennessee 3 NY Jets 11 @ Detroit 9 Cleveland 8 @ Chicago 2 @ Pittsburgh 8	14 76 27 4 33 89 78 6 0 33 31 139 104 22 17 1 714 Yards 27 5 32 46 9 21 9	4.7 8.4 3.4 4.0 6.1 4.2 4.3 3.0 0.0 2.2 3.8 6.0 4.2 3.1 5.7 0.5 4.5 4.5 4.5 6.8 1.7 2.9 5.1 11.5 10.5 1.1	6 35 11 4 16 15 13 3 0 9 8 47 19 9 12 1 47 Long 23 7 9 14 4 52 14 52 14 7	0 0 0 0 0 0 0 0 0 0 0 0 0 0 0 0 0 0 0	0 0 1 2 4 0 1 4 5 3 4 2 2 0 30 30 No. 2 3 2 4 4 4 1 5 5	0 0 -7 9 0 11 18 0 23 18 24 25 27 20 16 0 184 Yards 22 21 24 24 24 8 1 55	0.0 0.0 -7.0 4.5 0.0 5.5 4.5 0.0 23.0 4.5 4.8 8.3 6.8 10.0 8.0 0.0 6.1 Avg. 11.0 7.0 12.0 6.0 2.0 1.0 11.0	0 0 -7 8 0 7 10 0 23 10 23 11 11 11 11 11 0 23 Long 11 10 20 18 3 1 16	0 0 0 0 0 0 0 0 0 0 0 0 0 0 0 0 0 0 0
9/12 9/19 9/26 10/4 10/10 10/24 10/31 11/7 11/14 11/21 11/28 12/5 12/12 12/19 12/26 1/2/05 Totals 9/11 9/18 10/2 10/9 10/16 10/23 10/31 11/6	Cleveland 3 Pittsburgh 9 @ Cincinnati 8 Kansas City 1 @ Washington 7 Buffalo* 21 @ Philadelphia* 18 Cleveland 2 @ NY Jets 0 Dallas 15 @ New England* 16 Cincinnati* 23 MY Giants 25 @ Indianapolis 7 @ Pittsburgh 3 Miami 2 GP/GS: 16/4 160 Opponent Att. Indianapolis 4 @ Tennessee 3 NY Jets 11 @ Detroit 9 Cleveland 8 @ Chicago 2 @ Pittsburgh 8 Cincinnati 3	14 76 27 4 4 39 78 6 0 33 6 1 139 104 22 17 1 714 Yards 27 5 32 46 9 21 9 9 9	4.7 8.4 3.4 4.0 6.1 4.2 4.3 3.0 0.0 2.2 3.8 6.0 4.2 3.1 5.7 0.5 4.5 Avg. 6.8 1.7 2.9 5.1 11.5 10.5 1.1 3.0	6 35 11 4 16 15 13 3 0 9 8 47 19 9 12 1 47 Long 23 7 9 14 4 52 14 52 14 7 4	0 0 0 0 0 0 0 0 0 0 0 0 0 0 0 0 0 0 0	0 0 1 2 4 0 1 4 5 3 4 2 2 0 30 30 No. 2 3 2 4 4 4 1 5 5 5	0 0 -7 9 0 11 18 23 18 24 25 27 20 16 0 184 Yards 22 21 24 24 24 24 24 8 1 55 526	0.0 0.0 -7.0 4.5 0.0 5.5 4.5 0.0 23.0 4.5 4.8 8.3 6.8 10.0 8.0 0.0 6.1 Avg. 11.0 7.0 12.0 6.0 2.0 1.0 11.0 5.2	0 0 -7 8 0 7 10 0 23 10 12 13 11 11 11 11 0 23 11 11 11 0 20 18 3 1 10 20 18 3 1 16 15	0 0 0 0 0 0 0 0 0 0 0 0 0 0 0 0 0 0 0
9/12 9/19 9/26 10/4 10/24 10/31 11/7 11/14 11/21 11/28 12/5 12/12 12/19 12/26 1/2/05 Totals 2005 9/11 9/18 10/2 10/9 10/2 10/9 10/16 10/23 10/31 11/6 11/13	@ Cleveland 3 Pittsburgh 9 @ Cincinnati 8 Kansas City 1 @ Washington 7 Buffalo* 21 @ Philadelphia* 18 Cleveland 2 @ NY Jets 0 Dallas 15 @ New England* 16 Cincinnati* 23 NY Giants 25 @ Indianapolis 7 @ Pittsburgh 3 Miami 22 GP/GS: 16/4 160 Opponent Att. Indianapolis 4 @ Tennessee 3 NY Jets 11 @ Detroit 9 Cleveland 8 @ Chicago 2 @ Pittsburgh 3 @ Jacksonville 0	14 76 27 4 3 89 78 6 0 33 61 139 104 22 17 714 Yards 27 5 32 46 92 21 9 9 9 0	4.7 8.4 3.4 4.0 6.1 4.2 4.3 3.0 0.0 2.2 3.8 6.0 4.2 3.1 5.7 0.5 4.5 Avg. 6.8 1.7 2.9 5.1 11.5 10.5 1.1 3.0 0.0	6 35 11 4 16 15 13 3 0 9 8 47 19 9 12 1 47 23 7 9 14 52 14 52 14 52 14 52	0 0 0 0 0 0 0 0 0 0 0 0 0 0 0 0 0 0 0	0 0 2 4 0 1 4 5 3 4 2 2 0 30 No. 2 3 2 4 4 4 1 5 5 0	0 0 -7 9 0 11 1 8 23 23 24 25 27 20 16 0 184 Yards 22 21 24 24 8 1 55 26 0	0.0 0.0 -7.0 4.5 0.0 5.5 4.5 0.0 23.0 4.5 4.8 8.3 6.8 10.0 8.0 0.0 6.1 Avg. 11.0 7.0 12.0 6.0 2.0 1.0 11.0	0 0 -7 8 0 7 10 0 23 10 12 13 11 11 11 0 23 23 Long 11 10 20 18 3 1 16 15 0	0 0 0 0 0 0 0 0 0 0 0 0 0 0 0 0 0 0 0
9/12 9/19 9/26 10/4 10/10 10/24 10/31 11/7 11/14 11/21 11/28 12/5 12/12 12/19 12/26 1/2/05 Totals 9/11 9/18 10/2 10/9 10/16 10/23 10/31 11/6	Cleveland 3 Pittsburgh 9 @ Cincinnati 8 Kansas City 1 @ Washington 7 Buffalo* 21 @ Philadelphia* 18 Cleveland 2 @ NY Jets 0 Dallas 15 @ New England* 16 Cincinnati* 23 MY Giants 25 @ Indianapolis 7 @ Pittsburgh 3 Miami 2 GP/GS: 16/4 160 Opponent Att. Indianapolis 4 @ Tennessee 3 NY Jets 11 @ Detroit 9 Cleveland 8 @ Chicago 2 @ Pittsburgh 8 Cincinnati 3	14 76 27 4 4 39 78 6 0 33 6 1 139 104 22 17 1 714 Yards 27 5 32 46 9 21 9 9 9	4.7 8.4 3.4 4.0 6.1 4.2 4.3 3.0 0.0 2.2 3.8 6.0 4.2 3.1 5.7 0.5 4.5 Avg. 6.8 1.7 2.9 5.1 11.5 10.5 1.1 3.0	6 35 11 4 16 15 13 3 0 9 8 47 19 9 12 1 47 Long 23 7 9 14 4 52 14 52 14 7 4	0 0 0 0 0 0 0 0 0 0 0 0 0 0 0 0 0 0 0	0 0 1 2 4 0 1 4 5 3 4 2 2 0 30 30 No. 2 3 2 4 4 4 1 5 5 5	0 0 -7 9 0 11 18 23 18 24 25 27 20 16 0 184 Yards 22 21 24 24 24 24 24 8 1 55 526	0.0 0.0 -7.0 4.5 0.0 5.5 4.5 0.0 23.0 4.5 4.8 8.3 6.8 10.0 8.0 0.0 6.1 Avg. 11.0 7.0 12.0 6.0 2.0 1.0 11.0 5.2	0 0 -7 8 0 7 10 0 23 10 12 13 11 11 11 11 0 23 11 11 11 0 20 18 3 1 10 20 18 3 1 16 15	0 0 0 0 0 0 0 0 0 0 0 0 0 0 0 0 0 0 0
9/12 9/19 9/26 10/4 10/10 10/24 10/31 11/7 11/14 11/21 11/28 12/5 12/19 12/26 12/19 12/26 1/2/05 Totals 2005 9/11 9/18 10/2 10/9 10/16 10/23 10/31 11/6 11/13 11/20	@ Cleveland 3 Pittsburgh 9 @ Cincinnati 8 Kansas City 1 @ Washington 7 Washington 7 Washington 7 @ Philadelphia* 18 Cleveland 2 @ Ny Jets 0 Dallas 15 @ New England* 16 Cincinnati* 23 NY Giants 25 @ Indianapolis 7 @ Pittsburgh 3 Miami 22 GP/GS: 16/4 160 Opponent Att. Indianapolis 4 @ Tennessee 3 NY Jets 11 @ Detroit 9 Cleveland 8 @ Chicago 2 @ Pittsburgh 8 Cincinnati 3 @ Jacksonville 0 Pittsburgh 19	14 76 27 4 389 78 6 0 33 61 139 104 22 17 1 714 Yards 27 5 32 46 92 21 9 9 9 0 0 59	4.7 8.4 3.4 4.0 6.1 4.2 4.3 3.0 0.0 2.2 3.8 6.0 4.2 3.1 5.7 0.5 4.5 Avg. 6.8 1.7 2.9 5.1 11.5 10.5 1.1 3.0 0.0 3.1	6 35 11 4 16 15 13 3 0 9 8 47 19 9 12 1 47 23 7 9 12 1 47 23 7 9 14 52 14 7 4 0 14	0 0 0 0 0 0 0 0 0 0 0 0 0 0 0 0 0 0 0	0 0 1 2 4 0 1 4 5 3 4 2 2 0 30 No. 2 3 30 No. 2 3 2 4 4 4 1 5 5 5 0 4 4 4 4 1 5 5 0 0 2 4 0 2 4 0 2 4 0 2 4 0 2 4 0 2 4 0 2 4 0 2 4 0 2 4 0 2 4 0 2 4 0 2 4 0 2 4 0 1 1 4 0 2 4 0 2 4 0 1 1 4 0 2 4 0 1 1 4 0 2 2 4 0 1 1 4 0 1 1 4 0 1 1 1 1 1 1 1 1 1 1	0 0 -7 9 0 11 1 8 23 23 24 25 27 20 16 0 184 Yards 22 21 24 24 24 8 1 55 56 0 0 26	0.0 0.0 -7.0 4.5 0.0 5.5 4.5 0.0 23.0 4.5 4.8 8.3 6.8 10.0 8.0 0.0 6.1 Avg. 11.0 7.0 7.0 6.0 2.0 1.0 11.0 5.5 6.5	0 0 -7 8 0 7 10 0 23 11 11 11 11 11 11 11 0 23 23 Long 11 10 20 18 3 1 16 15 0 14	0 0 0 0 0 0 0 0 0 0 0 0 0 0 0 0 0 0 0
9/12 9/19 9/26 10/4 10/10 10/24 10/31 11/7 11/14 11/21 12/5 12/12 12/19 12/26 1/2/05 Totals 9/11 9/18 10/2 10/9 10/16 10/23 10/31 11/6 11/13 11/20 12/4	@ Cleveland 3 Pittsburgh 9 @ Cincinnati 8 Kansas City 1 @ Washington 7 Washington 7 Washington 7 @ Washington 7 @ Washington 7 @ Philadelphia* 18 Cleveland 2 @ NY Jets 0 Dallas 15 © Cincinnati* 23 NY Giants 25 @ Indianapolis 7 @ Pittsburgh 3 Miami 2 GP/GS: 16/4 160 Opponent Att. Indianapolis 4 @ Tennessee 3 NY Jets 11 Ø Detroit 9 Cleveland 8 @ Chicago 2 @ Pittsburgh 8 @ Incinnati 3 @ Jacksonville 0 Pittsburgh 19 Houston 11	14 76 27 4 38 9 78 6 0 33 36 1 139 104 22 17 1 14 714 Yards 27 5 32 46 92 21 9 9 9 0 0 59 40	4.7 8.4 3.4 4.0 6.1 4.2 4.3 3.0 0.0 2.2 3.8 6.0 4.2 3.1 5.7 0.5 4.5 Avg. 6.8 1.7 2.9 5.1 11.5 10.5 1.1 3.0 0.0 3.1 3.6	6 35 11 4 16 15 13 3 0 9 8 47 19 9 12 1 47 23 7 9 14 52 14 7 4 0 14	0 0 0 0 0 0 0 0 0 0 0 0 0 0 0 0 0 0 0	0 0 1 2 4 0 1 4 5 3 4 2 2 0 30 No. 2 3 30 No. 2 3 2 4 4 1 5 5 0 4 1	0 0 -7 9 0 11 18 0 23 18 24 25 27 20 16 0 184 7 22 21 24 24 8 1 55 26 0 0 26 6	0.0 0.0 -7.0 4.5 0.0 5.5 4.5 0.0 23.0 4.5 4.8 8.3 6.8 10.0 8.0 0.0 6.1 Avg. 11.0 7.0 12.0 6.0 2.0 1.0 11.0 5.2 0.0 6.5 6.0	0 0 -7 8 0 7 10 0 23 10 12 13 11 11 11 11 11 23 23 Long 11 10 23 11 10 23 11 10 23 11 10 0 23 11 11 11 11 11 11 11 11 11 11 11 11 11	0 0 0 0 0 0 0 0 0 0 0 0 0 0 0 0 0 0 0
9/12 9/19 9/26 10/4 10/10 10/24 10/31 11/7 11/14 11/28 12/5 12/12 12/19 12/26 12/26 12/205 Totals 9/11 9/18 10/2 10/9 10/16 10/23 10/31 11/6 11/13 11/20 12/4 12/11	@ Cleveland 3 Pittsburgh 9 @ Cincinnati 8 Kansas City 1 @ Washington 7 @ Pitladelphia* 18 Cleveland 2 @ NY Jets 0 Dallas 15 @ New England* 16 Cincinnati* 23 NY Giants 25 @ Indianapolis 7 @ Pittsburgh 3 Miami 2 GP/GS: 16/4 160 Opponent Att. Indianapolis 4 @ Tennessee 3 NY Jets 11 @ Detroit. 9 Cleveland 8 @ Chicago 2 @ Pittsburgh 8 Cincinnati 3 @ Jacksonville 0 Pittsburgh 19 Houston 11	14 76 27 4 38 9 78 6 0 33 31 139 104 22 17 1 714 Yards 27 5 32 21 9 9 9 9 9 0 59 40 59	4.7 8.4 3.4 4.0 6.1 4.2 4.3 3.0 0.0 2.2 3.8 6.0 4.2 3.1 5.7 0.5 4.5 4.5 4.5 4.5 6.8 1.7 2.9 5.1 11.5 10.5 1.1 3.0 0.0 3.1 3.6 3.0	6 35 11 4 16 15 13 3 0 9 8 47 19 9 12 1 47 23 7 9 12 1 47 23 7 9 14 52 14 7 4 0 14	0 0 0 0 0 0 0 0 0 0 0 0 0 0 0 0 0 0 0	0 0 1 2 4 0 1 4 5 3 4 2 2 0 30 80 80 80 80 80 80 80 8	0 0 -7 9 0 11 18 0 23 18 24 25 27 20 16 0 184 Yards 22 21 24 24 24 24 24 8 1 55 26 0 26 0 26 6 14	0.0 0.0 -7.0 4.5 0.0 5.5 4.5 0.0 23.0 4.5 4.8 8.3 6.8 10.0 8.0 0.0 6.1 Avg. 11.0 7.0 7.0 6.0 2.0 1.0 11.0 5.5 6.5	0 0 -7 8 0 7 10 0 23 10 23 11 11 11 11 11 0 23 23 11 10 20 11 10 20 8 3 1 16 15 0 0 14 6 8	0 0 0 0 0 0 0 0 0 0 0 0 0 0 0 0 0 0 0
9/12 9/19 9/26 10/4 10/10 10/24 10/31 11/7 11/14 11/21 12/5 12/12 12/19 12/26 1/2/05 Totals 9/11 9/18 10/2 10/9 10/16 10/23 10/31 11/6 11/13 11/20 12/4	@ Cleveland 3 Pittsburgh 9 @ Cincinnati 8 Kansas City 1 @ Washington 7 Washington 7 Washington 7 @ Washington 7 @ Washington 7 @ Philadelphia* 18 Cleveland 2 @ NY Jets 0 Dallas 15 © Cincinnati* 23 NY Giants 25 @ Indianapolis 7 @ Pittsburgh 3 Miami 2 GP/GS: 16/4 160 Opponent Att. Indianapolis 4 @ Tennessee 3 NY Jets 11 Ø Detroit 9 Cleveland 8 @ Chicago 2 @ Pittsburgh 8 @ Incinnati 3 @ Jacksonville 0 Pittsburgh 19 Houston 11	14 76 27 4 38 9 78 6 0 33 36 1 139 104 22 17 1 14 714 Yards 27 5 32 46 92 21 9 9 9 0 0 59 40	4.7 8.4 3.4 4.0 6.1 4.2 4.3 3.0 0.0 2.2 3.8 6.0 4.2 3.1 5.7 0.5 4.5 Avg. 6.8 1.7 2.9 5.1 11.5 10.5 1.1 3.0 0.0 3.1 3.6	6 35 11 4 16 15 13 3 0 9 8 47 19 9 12 1 47 23 7 9 14 52 14 7 4 0 14	0 0 0 0 0 0 0 0 0 0 0 0 0 0 0 0 0 0 0	0 0 1 2 4 0 1 4 5 3 4 2 2 0 30 No. 2 3 30 No. 2 3 2 4 4 1 5 5 0 4 1	0 0 -7 9 0 11 18 0 23 18 24 25 27 20 16 0 184 7 22 21 24 24 8 1 55 26 0 0 26 6	0.0 0.0 -7.0 4.5 0.0 5.5 4.5 0.0 23.0 4.5 4.8 8.3 6.8 10.0 8.0 0.0 6.1 Avg. 11.0 7.0 12.0 6.0 2.0 1.0 11.0 5.2 0.0 6.5 6.0	0 0 -7 8 0 7 10 0 23 10 12 13 11 11 11 11 11 23 23 Long 11 10 23 11 10 23 11 10 23 11 10 0 23 11 11 11 11 11 11 11 11 11 11 11 11 11	0 0 0 0 0 0 0 0 0 0 0 0 0 0 0 0 0 0 0

12/25	Minnesota5	15	3.0	6	0	3	49	16.3	19	0	Ā
1/1/06	@ Cleveland8	36	4.5	12	0	4	16	4.0	8	0	e Se
Totals	GP/GS: 15/1 117	487	4.2	52	0	41	292	7.1	20	1	유
											-ii
2006	Opponent Att.	Yards	Avg.	Long	TD	No.	Yards	Avg.	Long	TD	
9/11	@ Washington*31	88	2.8	10	1	3	43	14.3	24	0	
9/17	Carolina*24	113	4.7	33	0	3	15	5.0	9	0	KECUT
9/24	Chicago*20	74	3.7	33	0	3	15	5.0	5	0	ŝ
10/1	@ Buffalo*10	23	2.3	11	0	3	14	4.7	10	0	
10/8	Detroit*26	123	4.7	28	0	5	31	6.2	8	0	Ē
10/22	@ Seattle*26	169	6.5	95t	1	4	19	4.8	11	0	S
10/30	New England*10	22	2.2	6	0	3	27	9.0	20	0	
11/5	@ San Francisco*26	96	3.7	11	0	8	45	5.6	13	0	B
11/12	Green Bay*20	75	3.8	11	0	2	20	10.0	15	0	A
11/19	@ Miami*28	80	2.9	10	2	0	0	0.0	0	0	Ξ
11/26	Arizona*27	136	5.0	28	1	3	35	11.7	15	0	ES .
12/3	@ Chicago*17	99	5.8	42	0	1	2	2.0	2	0	
12/10	@ Detroit	INACTIVE									Ś
12/17	NY Jets*11	38	3.5	13	0	0	0	0.0	0	0	TAFF
12/21	@ Green Bay*15	49	3.3	11	0	3	18	6.0	9	0	Ξ.
12/31	St. Louis*12	31	2.6	16	1	1	4	4.0	4	0	
Totals	GP/GS: 15/15 303	1,216	4.0	95t	6	42	288	6.9	24	0	-0
											PLAYERS
2007	MINNESOTA Att.	Yards	Avg.	Long	TD	No.	Yards	Avg.	Long	TD	_ ≍
9/9	Atlanta*3	18	6.0	14	0	1	3	3.0	3	0	37
9/16	@ Detroit	INACTIVE									S
9/23	@ Kansas City	INACTIVE									_
9/30	Green Bay*8	40	5.0	37	0	1	11	11.0	11	0	ROO
10/14	@ Chicago*22	83	3.8	14	0	0	0	0.0	0	0	9
10/21	@ Dallas*10	47	4.7	16	0	3	19	6.3	9	0	KIES
10/28	Philadelphia6	19	3.2	9	0	1	18	18.0	18	0	ŝ
11/4	San Diego9	60	6.7	34	1	2	23	11.5	16	0	
11/11	@ Green Bay3	37	12.3	23	0	2	59	29.5	50	0	20
11/18	Oakland*22	164	7.5	38t	3	3	38	12.7	15	0	l õ
11/25	@ NY Giants*31	77	2.5	13	1	2	12	6.0	11	0	8
12/2	Detroit14	70	5.0	15	1	2	17	8.5	10	0	SEAS
12/9	@ San Francisco* 8	101	12.6	84t	1	3	23	7.7	10	0	s
12/17	Chicago5	31	6.2	10	0	1	7	7.0	7	0	9
12/23	Washington6	14	2.3	6	0	5	42	8.4	14	0	
12/30	@ Denver*10	83	8.3	24	0	3	9	9.0	10	0	
Totals	GP/GS: 14/8 157	844	5.4	84t	7	29	281	9.7	50	0	Ē
											6
2008	MINNESOTA Att.	Yards	Avg.	Long	TD	No.	Yards	Avg.	Long	TD	~ ~
9/8	@ Green Bay5	19	3.8	9	0	3	21	7.0	14	0	S.
9/14	Indianapolis4	18	4.5	7	0	1	-2	-2.0	-2	0	
9/21	Carolina11	44	4.0	10	0	3	22	7.3	11	0	믿
9/28	@ Tennessee1	0	0.0	0	0	0	0	0.0	0	0	
10/6	@ New Orleans3	8	2.7	5	0	2	14	7.0	9	0	
10/12	Detroit5	12	4.2	13	0	3	33	11.0	15	0	Ē
10/19	@ Chicago10	34	3.4	8	1	6	48	8.0	13	0	
11/2	Houston7	38	5.4	12	0	3	25	8.3	12	0	Ē
11/9	Green Bay10	29	2.9	7	0	4	84	12.0	47t	1	6
11/16	@ Tampa Bay5	11	2.2	6	0	2	15	7.5	11	0	고
11/23	@ Jacksonville*9	25	2.8	18	1	2	12	6.0	10	0	S
11/30	Chicago10	46	4.6	21t	1	4	19	4.8	8	0	
12/7	@ Detroit6	27	4.5	17t	1	2	26	13.0	14	0	Ŧ
12/14	@ Arizona10	66	6.6	20	0	4	37	9.3	11t	1	\sim
12/21	Atlanta1	3	3.0	3	0	5	26	5.2	11	0	0
12/30	NY Giants4	10	2.5	8	0	1	19	19.0	19	0	HISTORY
Totals	GP/GS: 16/1 101	399	4.0	21t	4	45	399	8.9	47t	2	
PLAYOFF											
1/4/09	Philadelphia 12	48	4.0	11	0	5	36	7.2	10	0	×

TAYLOR ON MONDAY NIGHT FOOTBALL

		RUSHING					RECEIVII	NG		
	Opponent A	tt. Yards	Avg.	Long	TD	No.	Yards	Avg.	Long	TD
10/4/04	Kansas City	.1 4	4.0	4	0	2	9	4.5	8	0
10/31/05	@ Pittsburgh	.8 9	1.1	7	0	5	55	11.0	16	1
12/19/05	Green Bay	.6 37	6.2	15	0	0	0	0.0	0	0
9/11/06	@ Washington	31 88	2.8	10	1	3	43	14.3	24	0
10/30/06	New England	10 22	2.2	6	0	3	27	9.0	20	0
12/17/07	Chicago	.5 31	6.2	10	0	1	7	7.0	7	0
9/8/08	@ Green Bay	.5 19	3.8	9	0	3	21	7.0	14	0
10/6/08	@ New Orleans	.3 8	2.7	5	0	2	14	7.0	9	0
Total		69 218	3.2	15	1	19	176	9.3	24	1

TAYLOR ON SUNDAY NIGHT FOOTBALL

		RUSHING					RECEIVII	IG		
	Opponent At	. Yards	Avg.	Long	TD	No.	Yards	Avg.	Long	TD
10/6/02	@ Cleveland	3 7	2.3	4	0	1	5	5.0	5	0
11/9/03	@ St. Louis	4 18	4.5	6	0	3	10	3.3	7	0
12/28/03	Pittsburgh	2 9	4.5	9	0	2	6	3.0	4	0
10/10/04	@ Washington	7 43	6.1	16	0	0	0	0.0	0	0
11/7/04	Cleveland	2 6	3.0	3	0	0	0	0.0	0	0
12/19/04	@ Indianapolis	7 22	3.1	9	0	2	20	10.0	11	0
9/11/05	Indianapolis	4 27	6.8	23	0	2	22	11.0	11	0
12/25/05	Minnesota	5 15	3.0	6	0	3	49	16.3	19	0
12/23/07	Washington	6 14	2.3	6	0	5	42	8.4	14	0
11/30/08	Chicago1	D 46	4.6	21t	1	4	19	4.8	8	0
Total	5	D 207	4.1	23	1	27	215	8.0	19	0


<u>VIKINGS ED BLOCK COURAGE AWARD HONOREES</u>

Since 1984 the Ed Block Courage Awards annually honors one player from every NFL team who exemplifies commitment to the principles of sportsmanship and courage. Recipients are selected by a vote of their teammates to recognize both on and off the

field extra efforts and their ability to overcome great adversity, whether it be personal or professional. The Ed Block Courage Award is named in honor of Ed Block, the longtime head athletic trainer of the Baltimore Colts who was a pioneer in his profession and a respected humanitarian. The Ed Block Courage Award has become one of the most prestigious awards a player can receive because no other national football award is chosen solely by a vote of his peers. Winners travel to Baltimore every March to receive their trophy at a gala in their honor, but the experience does not end there. During their stay, the recipients spend time at the local Courage House at St. Vincent's Center, a facility specializing in working with abused children. This visit, and the time spent with the children, allows each recipient to fully comprehend the true meaning of the award.

Past Vikings Ed Block Courage Award Honorees

rasi vikiliys cu diuck coulaye Awalu nullulees	
Kenechi Udeze	2008
Chad Greenway	2007
Matt Birk	2006
Koren Robinson	2005
Corey Chavous	2004
Eric Kelly	2003
Lewis Kelly	2002
Daunte Culpepper	2001
Gary Anderson	2000
Robert Griffith	
Randall Cunningham	1998
Robert Smith	1997
Scottie Graham	1996
John Randle	1995
Cris Carter	1994
Henry Thomas	1993
Darrin Nelson	1992
Terry Allen	1991
Gary Zimmerman	1990
Jim Gustafson	1989
Leo Lewis	1988
Scott Studwell	1987
Walker Lee Ashley	1986
Keith Nord	1985
Steve Riley	1984



Robert Smith



Kenechi Udeze





GAMES/STARTS (regular season, playoffs) 2004 (16/15, 2/0), 2005 (3/2), 2006 (16/15), 2007 (16/15). Total-51/47, 2/0.

• Spent 2008 season on Vikings' Reserve/Non-Football Illness list following bone marrow transplant.

• His ability to play the run was a huge part of the Vikings defense ranking #1 in the NFL in rushing defense in 2006 and 2007.

Tied for 2007 Vikings lead in sacks and ranked 2nd on team with 30 QB hurries.

OFF THE FIELD Active with fundraising efforts for Leukemia and Lymphoma-related causes...Is one of the most active Vikings in the community by adopting Bancroft School in Minneapolis and supporting the school's reading program with visits and providing numerous game tickets as incentives to the kids...Takes part in youth mentoring and working with students at the elementary school in Los Angeles where his mother is a teacher...Comes from family of educators as sister is a teacher in Atlanta...Participated in the Vikings High School Coach of the Week program at Minneapolis South High School...Made appearance with 2004 inductee and fellow DE Carl Eller at the Pro Football Hall of Fame in May 2005 as part of the Hall's Best of Yesterday and Today series that features alumni stars and present players from a franchise... Older brother, Thomas Barnes, attended the University of St. Thomas and law school at the University of Minnesota... Younger brother, Echezona, attended Carleton College in Northfield, MN...Kenechi means "God's love will always be with me" in Nigerian... Has a collection of antique and replica swords...Majored in sociology at USC...Married to Terrica, has a daughter, Bailey, born during 2007 season.

PRO Key part of the Vikings ranking #1 in the NFL in rush defense in 2006 and 2007...Helped Vikings defense climb to #8 overall in NFL in 2006...Helped the defense hold opponents to 985 rushing yards in '06, a team record and the 2nd-lowest total in the NFL since the 1970 merger...Spent most of the 2005 seasononinjured reserve following season-ending knees surgery after 3 games...Madeimmediate impact during hisrookies eason by starting 15 games, which ranks 2nd in team history by a rookie DE, trailing only Kevin Williams...Finished tied for 3rd among all NFL rookies in '04 with 5.0 sacks (behind only Kanasa City's Jared Allen-9.0, New Orleans' Will Smith-7.5)...Was the 1st USC player selected by Vikings in 1stround (20th) since Joey Browner (19th) in 1983...Joins Browner, Steve Riley (1974) and Ron Yary (1968) as USC players drafted in the 1st round by the Vikings:

HONORS 2008 Vikings Ed Block Courage Award winner.

2008 Named the Vikings Ed Block Courage Award winner by teammates...Spent season on Reserve/Non-Football Illness list following bone marrow transplant.

2007 Keyed the Vikings defense as it ranked #1 in the NFL against the run for the 2nd straight season, allowing only 3.1 yards per rush and 74.1 yards per game...Tied for Vikings lead in sacks and ranked 2nd on team with 30 QB hurries...Set careerhigh with 53 tackles...Posted 1st career fumble return yards, rumbling 37 yards with a Jon Kitna fumble vs. Detroit (12/2), ending game with forced fumble, fumble recovery and career-high 2 passes defensed in a game played 4 days after his daughter was borr...Notched career-high 10 tackles in season finale at Denver (12/30)...Opened the season with sacks in back-to-back games vs. Atlanta (9/9) and at Detroit (9/16)...Had a sack and forced fumble at Dallas (10/21).

2006 Helped Vikings defense rank #1 in the NFL against the run, setting a team record with only 985 yards allowed on the ground...Matched career-high with 15 starts...Led team with a career-high 13 tackles for loss and ranked 2nd on the team with 41 QB hurries...Posted season-high 5 tackles and 3 QB hurries vs. Carolina (9/17)...Recorded career-high 2 tackles for loss along with 3 QB hurries vs. Detroit (10/8)... Matched career-high with 2 tackles for loss in the next game at Seattle (10/22) and added 3 QB hurries...Posted 2 tackles for loss again and 3 tackles at San Francisco (11/5)...Recorded a career-high 5 QB hurries along with 4 tackles at Miami (11/19)...Matched career best again with 2 tackles for loss and 3 tackles at Detroit (12/10)....Matched season-high with 5 tackles, 2 tackles for loss, and 3 QB hurries vs. NY. Jets (12/7)

2005 Started at LDE in season opener vs. Tampa Bay and matched his career high with 6 tackles and added a pair of QB hurries...Posted 1st sack of the season vs. New Orleans (9/25) when he brought down Aaron Brooks and recorded 3 tackles... Inactive for game at Atlanta (10/2), the 1st game of his career he missed due to injury...Was then placed on IRon 10/10 following knee surgery, ending his season.

2004 His 5.0 sacks were 3rd-best on the team and tied for 3rd-best among all NFL rookies...Led the team with 21 QB hurries...Became only the 4th Vikings rookie DE to start the season opener vs. Dallas (9/12), joining Carl Eller



Kenechi Udeze spread the word about courage and fighting cancer to Chaska elementary students as part of their Pennies for Patients fundraising drive for the Lymphoma Society.

in 1964, Al Noga in 1988, and Williams in 2003...Started in Monday Night Football debut at Philadelphia (9/20) and posted his 1st career sack when he caught Donovan McNabb...Forced a fumble on a sack of Byron Leftwich vs. Jacksonville (11/28) that was returned 77 yards for a TD by Kevin Williams to clinch a Vikings' 27-16 win and tied his season-high with 6 tackles...Had 6 tackles at Houston (10/10) to set season-high...Posted a sack on Saints' QB Aaron Brooks at New Orleans (10/17)...Recorded a season-high 3 QB hurries vs. Tennessee (10/24)...Posted a sack vs. NY Giants (10/31) on Sth sack of the season...Recovered a Patrick Ramsey fumble at Washington (1/2/05) following a sack by Williams...Played in Wild Card game and Divisional Playoff game.

COLLEGE Consensus All-America choice as a junior when he was named National Defensive Player of the Year by NFL Draft Report and Pigskin Club of Washington DC...Tied for NCAA lead in 2003 with 16.5 sacks...The 1st USC defensive lineman to earn All-America honors since Tim Ryan in 1989...Helped USC to a shared national championship, earning the #1 rank in the final Associated Press poll after the Rose Bowl victory over Michigan...Part of remarkable USC turnaround under former Vikings assistant coach Pete Carroll that culminated with national title...Earned 1st-team All-Pac-10 honors as a junior and was named USC's Defensive Lineman of the Year as a junior and as a sophomore...Named to Freshman All-America 2nd-team and Freshman All-Pac-10 team by The Sporting News...Redshirted as a true freshman in 2000.

PREP Standout 2-way lineman at Verbum Dei High in Los

UDEZE'S NFL TOTALS

Year	GP/GS	Solo	Asst.	Total	Sacks	INTs	PBU	TFL	QBH	FF/FR
2004 (Minn)	16/15	28	14	42	5.0	0	0	1.0	21	1/1
Playoffs	2/0	2	1	3	0.0	0	0	1.0	0	0/0
2005 (Minn)	3/2	5	4	9	1.0	0	0	0.0	3	0/0
2006 (Minn)	16/15	30	15	45	0.0	0	0	13.0	41	0/1
2007 (Minn)	16/15	33	20	53	5.0	0	2	5.0	30	2/1
Totals	51/47	96	53	149	11.0	0	2	19.0	95	3/3
Playoffs	3/2	2	1	3	0.0	0	0	1.0	0	0/0

SINGLE-GAME CAREER HIGHS

Tackles
Sacks11 times, last vs. Chicago, 12/17/07
Tackle For Loss
QB Hurries
Passes Defensed2
Fumble Recovery
Fumble Recovery Yds37vs. Detroit, 12/2/07
Forced Fumble

UDEZE'S SACKS		
GAME	QB	SACK
@ Philadelphia, 9/20/04	.Donovan McNabb	1.0
@ New Orleans, 10/17/04	.Aaron Brooks	1.0
vs. NY Giants, 10/31/04	.Kurt Warner	1.0
vs. Jacksonville, 11/28/04	.Byron Leftwich	1.0
@ Detroit, 12/19/04	Joey Harrington	1.0
vs. New Orleans, 9/25/05	Aaron Brooks	1.0
vs. Atlanta, 9/9/07	.Joey Harrington	1.0
@ Detroit, 9/16/07	.Jon Kitna	1.0
@ Dallas, 10/21/07	.Tony Romo	1.0
vs. Philadelphia, 10/28/07	.Donovan McNabb	1.0
vs. Chicago, 12/17/07	.Kyle Orton	1.0
Total		11.0

Angeles...Named All-Camino Real League Defensive MVP... Honored as a SuperPrep All-America, Prep Star All-Western and Tom Lemming All-West team member...Earned spot on Cal-Hi Sports All-State Small Schools 1st team...Notched 13 sacks as a senior and 14 as a junior...Competed in shot put.






GAMES/STARTS (regular season, playoffs) 2003 (12/1-Chi), 2004 (16/14-Chi), 2005 (14/1; 12/0-Chi, 2/1-Tenn.), 2006 (16/2-Tenn.), 2007 (16/12), 2008 (16/14, 1/0). Total-90/44, 1/0 (40/15-Chi, 18/3-Tenn., 32/26, 1/0-Minn.).

 \bullet Led Vikings in receptions in both his seasons in Minnesota in 2007 and 2008.

 Hauled in longest pass of his career on a 59-yard TD at Arizona (12/14/08), the 1st game of his career playing in his hometown of Phoenix.

OFF THE FIELD Through his Wade Family Foundation, works to spread the message for young people to Live, Play and Grow Through Athletics...Married with a child...A fan of horse racing, made his 1st trip to the Kentucky Derby in 2007...Owns a visual marketing company, Free Mind, that specializes in promotional items...Co-owner of PHX Niteclub in downtown Phoenix... Was a key element in the ESPN show The Season that followed his Arizona Wildcats team...Annually hosts a football camp for kids, the Bobby Wade Go Big Camp, in Phoenix...Majored in political science...Father, Bobby Wade, Sr., played football at UCLA in 1970-71...Youngest of 4 children in his family.

HONORS 2008 Korey Stringer Good Guy Award winner by Twin Cities chapter of the Pro Football Writers.



PRO Has posted top 2 career totals for receptions and led team in catches both seasons he has been with the Vikings in 2007 and 2008...Recognized as the winner of the 2008 Korey Stringer Good Guy Award by Twin Cities sports media...Only Viking to catch a pass in every game in 2007...Hauled in career-high 2 TD passes in final 5 minutes of game at Denver (12/30/07) to tie game and force overtime in the 2007 season finale for the Vikings...Joined Vikings as a free agent WR after a 2006 season in Tennessee where he was the leading kick returner and ranked 2nd on the team in receiving...Began NFL career with Chicago in 2003 as a 5th-round pick and was claimed off waivers by Tennessee in 2005...Had best receiving average of his career in 2006 at 14.0 yards per catch, 2.5 yards per catch over his previous 11µm.

2008 Led team in receptions for the 2nd straight season... Named the 2008 winner of the Korey Stringer Good Guy Award by Twin Cities sports media as the most cooperative and professional player in dealing with the media...Hauled in longest pass of his career on a 59-yard score from Tarvaris Jackson at Arizona (12/14), his 1st career game in his hometown of Phoenix...Set career-high with 98 receiving yards vs. NY Giants (12/28) in game that clinched the NFC North title for the Vikings...Caught a pass in final 15 games of season and in Wild Card Playoff game vs. Philadelphia (1/4/09)...Was 1 catch shy of matching his careerhigh mark set in 2007...Set career best with 8 receptions at New Orleans (10/6) on Monday Night Football

2007 Led team in receiving with career-high marks in catches and yards...Had career-best 2 TD catches at Denver (12/30)... Scored all 3 TDs on the season in the final 5 games...Tied career long with 40-yard catch vs. Green Bay (9/30)...Led team with 16 punt returns...Caught all 3 TD passes from Tarvaris Jackson.

2006 Made impact as kick returner in his 1st season in the role...His 23.9 kickoff return average ranked 7th in the NFL among players with 50+ returns...Set career-highs with 6 catches and 83 yards in Titans' win over playoff-bound NY Giants (11/26)... Caught a pass in the final 8 games of the season as team rebounded to go 6-2 in the 2nd half of the season to finish 8-8... Caught TD passes vs. Houston (10/29) and at Buffalo (12/24) from rookie Vince Young...Scored 1st points in game at Buffalo (12/24) that Tennessee won 30-29...Caught 17 of his 33 passes for the season.

2005 Claimed by Titans off waivers from Chicago on 12/14/05...Played in final 2 regular-season games for Tennessee, starting the regular-season finale vs. Jacksonville (1/1/06)... Scored 1st TD of his career on a 73-yard punt return vs. Detroit (9/18)...Served as punt return man for Bears during his 12 games with the team...In 1st game as a Titan at Miami (12/24) he had 2 catches for 14 yards and a rushing attempt.

2004 Set then-career-highs in his most productive season in the NFL with 42 catches for 481 yards and started 14 games... Carried the ball 12 times during the season...Twice hauled in 4 catches, at Minnesota (9/26) and at Green Bay (1/2/05)...Caught then-longest pass of his career with a 40-yarder at Minnesota (9/26) and ended day with 71 yards through the air.

2003 Played in 12 games and started 1st game of his career in the regular-season finale at Kansas City (12/28)...Played in 1st career game at San Francisco (9/7)...A 5th-round draft choice (#139 overall)...Part of Chicago draft class that included college roommate LB Lance Briggs.

COLLEGE Left Arizona as the all-time leading WR in school history in receptions (230) and yards (3,351) and ranked 3rd in TDs (23)...Ranked 4th in Wildcats record books in all-purpose yards with 4,785...Named team MVP as a senior and was 1st-Team All-Pac 10...Hauled in 93 catches for 1,389 yards during senior season, the 2nd-best single-season in UA history ... A 2nd-Team All-Pac 10 choice as a junior ... Averaged 98.1 allpurpose yards per game as a sophomore...Saw time in 9 games as a freshman.

PREP Helped Desert Vista High in Phoenix to state Class 5A title as a senior and was the USA Today Arizona Player of the Year...Won state championship in the triple jump...Lettered in baseball along with football and track.

RECEIVING

137 11.4

481 11.5

80 8.0

40 10.0

461 14.0

647 12.0

645 12.2

24 8.0

491 11.9

24 8.0

23.9

Avg.

TD

0

0

0

0

2

3

2

0 7

0

TD

0

0

0

0

0 0

0

Lg

24

40

17

15

25

40

59t

11

59t

11

48



Bobby Wade and his brother, James, regularly speak to students about making good decisions and staying away from gangs. James' life was changed permanently by violence.

WADE'S NFL TOTALS

			REC
Year	GP/GS	No.	Yds.
2003 (Chi)	12/1	12	137
2004 (Chi)	16/14	42	481
2005 (Chi)	12/0	10	80
(Ter	nn) 2/1	4	40
2006 (Teni	n) 16/2	33	461
2007 (Min	n) 16/12	54	647
2008 (Min	n) 16/14	53	645
Playoffs.	1/0	3	24
Totals	90/44	208	2,491
Playoffs		3	24

	KICKOFF RETURNS						
Year	GP/GS	No.	Yds.	Avg.	Lg		
2003 (Chi)	12/1	0	0	0.0	0		
2004 (Chi)	16/14	0	0	0.0	0		
2005 (Chi)	12/0	0	0	0.0	0		
2006 (Tenn)	16/2	50	1,194	23.9	48		
2007 (Minn)	16/12	0	0	0.0	0		
2008 (Minn)	16/14	0	0	0.0	0		

50 1,194

Att.	Yds	Avg	LG	TD
5	14	2.8	6	0
12	76	6.3	14	0
0	0	0.0	0	0
1	1	1.0	1	0
0	0	0.0	0	0
1	-9	-9.0	-9	0
0	0	0.0	0	0
0	0	0.0	0	0
19	82	4.3	14	0
0	0	0.0	0	0

RUSHING

	PUNT F				
PR	FC	Yds	Avg	Lg	TD
2	1	9	4.5	10	0
0	0	0	0.0	0	0
33	9	317	9.6	73t	1
3	3	27	9.0	18	0
16	11	112	7.0	17	0
3	3	35	11.7	20	0
57	27	500	8.8	73t	1

SINGLE-GAME CAREER HIGHS

Totals 90/44

Receptions8@ New Orleans, 10/6/08	vs. Detroit.
Receiving Yards98vs. NY Giants, 12/28/08	vs. Houstor
Long Reception 59t@ Arizona, 12/14/08	@ Buffalo,
TD Reception2@ Denver, 12/30/07	vs. Detroit, @ Denver, ⁻
Rushing Yards23@ Green Bay, 9/19/04	@ Tampa B
Rushing Attempts3@ Tennessee, 11/14/04	@ Arizona, Total
Long Rush14@ Minnesota, 9/26/04	10141
Kickoff Returns6vs. Baltimore, 11/12/06	
Kickoff Return Yards123vs. Baltimore, 11/12/06; @ San Dieg	go, 9/17/06
Long Kickoff Return	
Punt Returns4, last @ Pittsburgh, 12/11/06	
Punt Return Yards87vs. Detroit, 9/18/05	
Long Punt Return	
Punt Return TD1vs. Detroit, 9/18/05	

WADE'S TOUCHDOWNS	
Game	Play
vs. Detroit, 9/18/05	
vs. Houston, 10/29/06	
@ Buffalo, 12/24/06	
vs. Detroit, 12/2/07	6 pass from T. Jackson
@ Denver, 12/30/07	5 pass, 22 pass from T. Jackson
@ Tampa Bay, 11/16/08	4 pass from G. Frerotte
@ Arizona, 12/14/08	
Total	

WADE'S	CAREER GAME-BY-GAME	(*-start RECEVIN				10/29 11/5	Houston2 @ Jacksonville0	30 0	15.0 0.0	20t 0	1 0
2003	OpponentNo.		Avg.	Lona	TD	11/12	Baltimore1	18	18.0	18	0
9/7	@ San Francisco0	0	0.0	0	0	11/19	@ Philadelphia1	18	18.0	18	0
9/14	@ MinnesotaI	NACTIVE				11/26	NY Giants*6	83	13.8	25	0
9/29	Green BayI					12/3	Indianapolis1	18	18.0	18	0
10/5	OaklandI					12/10	@ Houston2	17	8.5	10	0
10/12	@ New OrleansI			0	0	12/17	Jacksonville	48	16.0	22	0
10/19 10/26	@ Seattle0 Detroit0	0 0	0.0 0.0	0 0	0 0	12/24 1/31	@ Buffalo1 New England4	22 33	22.0 8.3	22t 16	1 0
11/2	San Diego0	0	0.0	0	0	Totals	GP/GS: 16/2 33	461	14.0	25	2
11/9	@ Detroit0	0	0.0	0	0						-
11/16	St. Louis0	0	0.0	0	0	2007	OpponentNo.	Yards	Avg.	Long	TD
11/23	@ Denver1	4	4.0	4	0	9/9	Atlanta*1	28	28.0	28	0
11/30	Arizona1	-6	-6.0	-6	0	9/16	@ Detroit*5	34	6.8	10	0
12/7	@ Green Bay0	0	0.0	0	0	9/23	@ Kansas City*4	28	7.0	11	0
12/14 12/21	Minnesota1 Wasington1	6 5	6.0 5.0	6 5	0 0	9/30 10/14	Green Bay*5 @ Chicago*3	83 30	16.6 10.0	40 14	0 0
12/21	@ Kansas City*1	5	5.0	5	0	10/14	@ Dallas*1	16	16.0	14	0
Totals	GP/GS: 12/15	14	2.8	6	Ŭ	10/28	Philadelphia*4	53	13.3	19	0
						11/4	San Diego1	12	12.0	12	0
2004	OpponentNo.	Yards	Avg.	Long	TD	11/11	@ Green Bay*2	29	14.5	15	0
9/12	Detroit*1	12	12.0	12	0	11/18	Oakland5	45	9.0	16	0
9/19	@ Green Bay*3	42	14.0	19	0	11/25	@ NY Giants2	14	7.0	9	0
9/26	@ Minnesota*4	71	17.8	40	0	12/2	Detroit*4	54	13.5	19	1
10/3	Philadelphia4	36 17	9.0	13	0 0	12/9	@ San Francisco*3	25	8.3	14	0
10/17 10/24	Washington*4 @ Tampa Bay*1	11	4.3 11.0	16 11	0	12/17 12/23	Chicago6 Washington*3	70 34	11.7 11.3	19 19	0 0
10/31	San Francisco*	33	11.0	16	0	12/20	@ Denver*5	92	18.4	30	2
11/7	@ NY Giants*1	33	33.0	33	0	Totals	GP/GS: 16/1254	647	12.0	30	3
11/14	@ Tennessee*4	63	15.8	32	0						
11/21	Indianapolis*2	6	3.0	3	0	2008	OpponentNo.		Avg.	Long	TD
11/25	@ Dallas*2	23	11.5	19	0	9/8	@ Green Bay0	0	0.0	0	0
12/5	Minnesota2	43	21.5	31	0	9/14	Indianapolis3	42	14.0	22	0
12/12	@ Jacksonville*1 Houston*2	14	14.0	14 19	0 0	9/21 9/28	Carolina*3 @ Tennessee*7	35	11.7	15	0
12/19 12/26	@ Detroit*4	23 27	11.5 6.8	13	0	9/20 10/6	@ New Orleans*8	75 64	10.7 8.0	23 17	0 0
1/2/05	Green Bay*4	27	6.8	12	0	10/12	Detroit*4	71	17.8	46	0
Totals	GP/GS: 16/14 42	481	11.5	40	0	10/19	@ Chicago*5	60	12.0	19	0
						11/2	Houston*3	16	5.3	12	0
2005	OpponentNo.	Yards	Avg.	Long	TD	11/9	Green Bay*3	24	8.0	11	0
9/11	@ WashingtonI			_		11/16	@ Tampa Bay*2	12	6.0	8	1
9/18	Detroit1	2	2.0	2	0	11/23	@ Jacksonville*1	9	9.0	9	0
9/25	Cincinnati4	47 0	11.8	17 0	0 0	11/30	Chicago*1 @ Detroit*2	8	8.0	8	0
10/9 10/16	@ Cleveland0 Minnesota1	4	0.0 4.0	4	0	12/7 12/14	@ Arizona*2	19 67	9.5 33.5	13 59t	0 1
10/23	Baltimore0	0	0.0	0	0	12/21	Atlanta*5	38	7.6	20	0
10/30	@ Detroit0	0	0.0	0	0	12/28	NY Giants*4	98	24.5	41	0
11/6	@ New Orleans1	8	8.0	8	0	Totals	GP/GS: 16/1453	645	12.2	59t	2
11/13	San Francisco1	11	11.0	11	0	PLAYOF					-
11/20	Carolina0	0	0.0	0	0						~
11/27	@ Tampa Bay0	0	0.0	0	0	1/4/09	Philadelphia3	24	8.0	11	0
12/4 12/11	Green Bay1 @ Pittsburgh1	3 5	3.0 5.0	3 5	0 0						
12/11	SeattleI			J	U						
12/24	@ Miami2	14	7.0	8	0						
1/1/06	@ Jacksonville*2	26	13.0	15	0						
Totals	GP/GS: 14/1 14	120	8.6	17	0						
2006	OpponentNo.		Avg.	Long	TD						
9/10	NY Jets5	76	15.2	25	0						
9/17	@ San Diego*0	0	0.0	0	0						
9/24 10/1	@ Miami2 Dallas3	17 45	8.5 15.0	10 24	0 0						
10/1	@ Indianapolis0	45 0	15.0 0.0	24	0						
10/15	@ Washington2	36	18.0	23	0						
				20	Ŭ						

PLAYERS



GAMES/STARTS (regular season, playoffs) 2008 (PS).

 Spent 2008 season on Vikings practice squad and will compete for a spot in a deep defensive backfield in 2009.

• Started in National Championship game vs. USC as a freshman in Orange Bowl following 2004 season.

OFF THE FIELD Majored in human relations at OU and will be the 1st member of his family to earn a college degree... Roommates with Adrian Peterson during their collegiate days and was teammates at OU with 2009 rookies Phil Loadholt and Jon Cooper.

PRO Joined Vikings as a rookie free agent in 2008...Spent all 17 weeks of rookie season and Wild Card playoff game on Vikings practice squad.

2008 Went through training camp and preseason with the Vikings...Waived on 8/29 and signed on 8/30 to Vikings practice squad...Spent entire season with Vikings, honing his trade alongside Pro Bowl CB Antoine Winfield. **COLLEGE** Part of 3 Big 12 title teams during his OU career... Started 29 of the 40 games he played in his career...Started 4 games as a freshman, including National Championship game vs. USC in the Orange Bowl following the 2004 season...Fulltime starter as a junior and senior...Snared career-best 3 INTs as a junior in 2006, including scoring on a 33-yard INT return vs. Boise State in the Fiesta Bowl...Was slated to redshirt in 2004, but came off the bench after 9 games to play in the final 4 contests...Started 1st career game vs. Nebraska in 2004.

PREP Standout at Waco High in Waco, TX was among the most highly-recruited players in the state...Ranked as the #9 prospect in Texas by SuperPrep...Played in Army All-America game.

VIKINGS COMMUNITY TOURS TRAVEL STATE

in 2007, the Vikings launched the "You Made The Team" Community Tour, a new initiative designed to connect with fans, community partners and local leaders throughout Minnesota. With each stop, the tour brings players, team executives and ownership

1.14010

to build the excitement of Vikings football while also donating to local charities and encouraging physical fitness and a healthy lifestyle among youth.

The tour, which kicked off during the team's 2007 training camp in Mankato, has made 12 stops and continues to reach fans throughout the stateadi.

VIKINGS	YOU	MADE	THE	TEAM	COMMU	JNITY	TOU	R
2007								
Mankato.	MN				Rick	Spielr	nan.	Zvo

Rick Spielinan, Zygi win
Rick Spielman
Bob Lurtsema, Zygi Wilf
. Paul Allen, Mewelde Moore
Pete Bercich, Mark Wilf
Bob Lurtsema, Zygi Wilf
Greg Coleman, Bobby Wade

VIKINGS YOU MADE THE TEAM COMMUNITY TOUR 2008

Brainerd, MN	Adrian Peterson, Zygi Wilf
Iowa City, IA	Chad Greenway, Zygi Wilf
Moorhead, MN	Jared Allen, Mark Wilf
Duluth, MN	Bernard Berrian, Bobby Wade, Zygi Wilf

VIKINGS YOU MADE THE TEAM COMMUNITY TOUR 2009

Marshall, MN..... Chad Greenway, Ben Leber, Mark Wilf









KEVIN WILLIAMS DT / #93

HEIGHT 6-5 WEIGHT 311

DOB 8-16-80

ACQUIRED D1 (#9) FOR 2003 NFL 7th YEAR

COLLEGE OKLAHOMA STATE

VIKINGS 7th YEAR

GAMES/STARTS (regular season, playoffs) 2003 (16/16), 2004 (16/16, 2/2), 2005 (14/14), 2006 (16/16), 2007 (16/16), 2008 (16/16, 1/1). **Total**-94/94, 3/3.

 Part of Vikings defensive line that has keyed the #1 rush defense in the NFL for the past 3 straight seasons- the 1st time since the 1970 AFL-NFL merger a team accomplished the feat.

 Joined fellow DT Pat Williams and DE Jared Allen as Pro Bowlers in 2008, only the 3rd time in team history a trio of linemen earned Pro Bowl honors.

• Scored 2 TDs on INT returns in 2007 and holds the Vikings record for career INTs by a lineman with 4.

OFF THE FIELD Married in June 2005 to Tasha, couple has a son...Tasha ended her collegiate basketball career in 2006 as a senior at Louisiana Tech, helped the Lady Techsters to the NCAA Tournament and earned All-Conference honors...Majored in general studies and earned his degree in the spring of 2003... Active in the Twin Cities community through the Vikings/United Way Hometown Huddle ARC-Hennepin County Clothing Drive, supports the Minnesota National Guard and the Vikings and Friends Holiday Party for the Salvation Army...Shares the same hometown as legendary football coach Paul "Bear" Bryant... Enjoys the outdoors and is an avid fisherman...Current position coach, Karl Dunbar, was his collegiate position coach.

HONORS Selected to Pro Bowl in 2004, 2006, 2007 and 2008...Named AP 1st Team All-Pro in 2004, 2006, 2007 and 2008...Vikings 2008 Defensive MVP...NFC Defensive Player of the Week vs. Jacksonville (11/28/04)...2003 All-Rookie Team... December 2003 Defensive Rookie of the Month.

PRO Key part of the Vikings record-setting run defense in the past 3 seasons...Helped Vikings rank #1 in NFL rushing defense for the 3rd straight season in 2008, the 1st NFL team since the 1970 AFL-NFL merger to lead the League in 3 straight seasons... His 4 Pro Bowls rank behind only Alan Page (9) and John Randle (8) by Vikings DTs...Has posted 42.5 sacks in his 6 years with the Vikings, ranking #9 in Vikings history and ranks 4th in team his-

DEFENSIVE TDs

Kevin Williams tied a Vikings record with his 4th career defensive TD at San Francisco in 2007. He has scored on 2 FRs and 2 INT returns in his career. He is the only lineman in team history to score 4 TDs and was part of the Vikings record-tying 6 INT return TDs during the 2007 season. Williams returned an INT at San Francisco with only :14 expired in the game, making it the 2nd-fastest score in Vikings history.

VIKINGS	ALL-TIME	DEFENSIVE TDs
PLAYER		

1 LITT LIT	100
Kevin Williams	4 (2 INT, 2 FR)
Orlando Thomas	
Dewayne Washington	
Joey Browner	
Bobby Bryant	
Paul Krause	
Ed Sharockman	



tory for sacks by a DT in their opening 6 seasons...Named a 1st-Team Associated Press AII-Pro in 2008, 2007, 2006 and 2004, leading all DTs in the voting in 2004...Named an NFC starter in the **Pro Bowl** following the 2008, 2007, 2006 and 2004 seasons...Joined fellow DT Pat Williams and DE Jared Allen in the Pro Bowl following 2008, the 3rd time in Vikings history a trio of defensive linemen earned Pro Bowl berths...Joined fellow Vikings DT Pat Williams in Pro Bowl following 2006, 2007 and 2008 season, the only Vikings DT tandem to play in 3 Pro Bowls...Led NFL DTs in sacks in 2004, notching team-high 11.5...Became only the 2nd Vikings rookie defender to start all 16 games in 2003, joining CB Dewayne Washington in 1994...Led the Vikings with 10.5 sacks, ranking behind only Baltimore's Terrell Suggs among rookies...Consensus **AII-Rookie** honoree...Selected with the 9th overall pick in the 2003 NFL Draft...Vikings' highest draft choice



TD



Kevin Williams and teammates moved from the gridiron to the diamond to help E.J. Henderson and his Urban Youth Outreach program with a charity softball game in June 2009.

on defense since Chris Doleman was selected with the #4 pick in 1985...Was the 3rd defensive lineman drafted in 2003.

2008 Voted by his teammates as the Vikings Defensive MVP.... Earned 1st-Team All-Pro honors and named an NFC starter in the Pro Bowl...Took over as defensive captain after E.J. Henderson's season-ending injury...Tied for NFL lead among all DTs with 8.5 sacks...Key component of the Vikings run defense that led the NFL in rushing defense for the 3rd straight season, the 1st time since the 1970 AFL-NFL merger a team ranked #1 in 3 straight vears...Helped Vikings rank #6 in the NFL in total defense, the highest ranking since the 1994 season...Set career-high and tied the 2nd-best single-game sack total in a game with 4.0 vs. Detroit (10/12)...Blocked FG attempt at New Orleans (10/6) that Antoine Winfield returned 59 yards for a TD on Monday Night Football, the 1st returned FG for a TD in Vikings history...Blocked FG in season opener at Green Bay (9/8) ... Forced a fumble on Packers QB Aaron Rodgers while sacking him, which Rodgers recovered and attempted to throw from the end zone, resulting in an intentional grounding penalty and safety.

2007 Returned to **Pro Bowl** for 3rd time in his career and 2nd straight season...Joined teammate Pat Williams as the starting

PROLIFIC PRO BOWLS

Kevin Williams has earned trips to the Pro Bowl in 4 of his 6 NFL seasons. Joined by fellow DT Pat Williams, the duo have each earned Pro Bowl honors in 2006, '07 and '08. In 2008 they were joined by fellow lineman DE Jared Allen, a rare feat sending 3 players from a single line unit to the annual all-star game.

VIKINGS	ALL-TIME	PRO	BOWL	DTs	
DI AVED					

FLATER	FHU DUWLO
Alan Page	9
John Randle	
Kevin Williams	
Pat Williams	
Gary Larsen	2
Keith Millard.	
Henry Thomas	2

DTs for the NFC in the Pro Bowl, the 2nd time in Vikings history a pair of DTs went to consecutive Pro Bowls, following Alan Page and Gary Larsen in 1969 and 1970...Named 1st-Team All-Pro by Associated Press...Set a Vikings record for defensive linemen and tied a Vikings record with 4 career defensive TDs...Scored on a pair of INT returns, a 54-yarder vs. Atlanta (9/9) and an 18-yarder at San Francisco (12/9)...Scored the 2nd-fastest TD in Vikings history when he picked off 49ers QB Trent Dilfer and scored on the 18-yard return on the 1st offensive play of the game with only 14 seconds expired in the game...Keved the Vikings defensive effort that ranked #1 in the NFL against the run for the 2nd straight year...Led Vikings defensive linemen with 78 tackles and ranked 6th on team...Helped Vikings rank 3rd in the NFL by allowing only 7 rushing TDs on the season...Held opponents to an average if 74.1 rushing yards per game and limited some of the NFL's top talents during their games- holding Chargers All-Pro and 2007 NFL rushing champion LaDainian Tomlinson to 40 yards, Philadelphia All-Pro Brian Westbrook to 46 yards and Kansas City star Larry Johnson to 42 vards.

2006 Earned Associated Press All-Pro and starting job in the Pro Bowl for the 2nd time each in his career...Kev part of the Vikings ranking #1 in the NFL in rushing defense...Helped defensive turnaround that ended with the defense ranking #8 overall in the NFL, the highest ranking since 1994...Teamed with fellow DT Pat Williams to lead run defense that allowed 985 rushing yards for the season (61.6 yards per game)...Both Vikings DTs earned Pro Bowl trips, the 1st time the Vikings sent a pair of DTs to the game since 1970 when Alan Page and Gary Larsen were honored...Started all 16 games for the 3rd time in his 4 NFL seasons...Scored 2nd career TD when he recovered a Seahawks fumble in the end zone at Seattle (10/22)...Set career-high with 6 QB hurries vs. Carolina (9/17) and vs. Arizona (11/26), winning both games...Helped hold Arizona (11/26) to only 6 rushing attempts, matching an NFL record for fewest rushing attempts in a game ... Helped limit Lions to -3 rushing yards at Detroit (12/10) ... Had sacks in 3 consecutive games, at Buffalo (10/1), vs. Detroit (10/8) and at Seattle (10/22).

2005 Ranked 2nd on the team with 4.0 sacks despite missing 2 games...Opened at UT when team played 4-3 defense and at LDE when Vikings played 3-4...Had a season-high 4 QB hurries and added 6 tackles vs. New Orleans (9/25)...Posted 7 tackles and a forced fumble at Atlanta (10/2)...Recorded 6 tackles and a sack of Kyle Orton at Chicago (10/16)...Started vs. Cleveland (11/27) but left game with right knee injury...Inactive for game at Detroit (12/4), snapping his streak of 43 straight games started... Returned from injury to play vs. eventual Super Bowl XL champion Pittsburgh (12/18) where he sacked Ben Roethlisberger.

2004 Built on his impressive rookie debut in his 2nd campaign, earning Associated Press All-Pro honors, a starting berth in the Pro Bowl and led the NFL in sacks by a DT with 11.5...Led Vikings in sacks for 2nd straight season...Led all NFL DTs in All-Pro votes

Sack Attack

Kevin Williams moved into 9th place in Vikings history for career sacks. Williams has averaged over 7.0 sacks per season in his 6 years with the Vikings and tied for the lead among DTs in the NFL in 2008 with 8.5.

VIKINGS CAREER SACKS

PLAYER	SACKS
Carl Eller	130.0
Jim Marshall	127.0
John Randle	114.0
Alan Page	108.5
Chris Doleman	
Doug Martin	60.5
Henry Thomas	56.0
Keith Millard	53.0
Kevin Williams	42.5

PLAYERS

DEFENSIVE TDs

Kevin Williams blocked a pair of FGs during the 2008 season, including an attempt at New Orleans (10/6/08) that Antoine Winfield returned for a TD to mark the 1st return of a blocked FG for a score in Vikings history.

VIKINGS	ALL-TIME	BLOCKED	FIELD GOALS	5
---------	----------	---------	-------------	---

PLAYER	BLOCKS
Alan Page	8
Carl Eller	8
Bobby Bryant	
Jim Prestel	
Kevin Williams	2
Jim Marshall	2
Jeff Siemon	
Fred McNeill	
Mark Mullaney	
Randy Holloway	
······	

VIKINGS SINGLE-SEASON BLOCKED FIELD GOALS PLAYER, SEASON BLOCKS

Alan Page, 1976	3
Kevin Williams, 2008	2
Bobby Bryant, 1971	
Carl Eller, 1973	
Randy Holloway, 1979	
Matt Blair, 1980	
Tim Irwin, 1984, 1985, 1993	

and was named to numerous media outlets All-Pro and All-NFC squads...Named NFC Defensive Player of the Week for performance vs. Jacksonville (11/28) when he had 6 tackles, a sack and returned a fumble for a TD in the final 2:00 of the game... Set a Vikings record for most sacks by a Viking in his opening 2 seasons with 22.0 sacks, breaking the mark of 21.5 held by Keith Millard...Marked the 3rd time in Vikings history that a player led the team in sacks as a rookie and his 2nd season, joining Alan Page (1967-68) and Keith Millard (1985-86), although Millard played in the USFL in 1984, his debut in pro football...Along with Lance Johnstone's 11.0 sacks, joined only 2 other NFL tandems to post 10+ sacks each in 2004, Atlanta's duo of Pat Kerney/ Rod Coleman and Indianapolis' Dwight Freeney/Robert Mathis... Combined with Johnstone's 11.0 sacks to mark the 1st Vikings duo to post consecutive 10+ sack seasons since Chris Doleman/ John Randle in 1992-93...Led Vikings linemen and ranked 5th on the team with 98 tackles...Notched most tackles by a Vikings lineman since Chris Doleman's 101 in 1991...Set Vikings record for passes defensed by a lineman with 10, breaking the mark of 7 by Randy Holloway...Scored 1st career TD on a 77-vard return of a Byron Leftwich fumble vs. Jacksonville (11/28), the longest return in Vikings history by a lineman and the 3rd-longest overall... Intercepted his 2nd career pass when he picked Patrick Ramsev at Washington (1/2/05).

2003 Made presence felt immediately, leading the Vikings with 10.5 sacks, the 2nd-most sacks by a Vikings rookie behind Keith

WILLIAMS' NFL TOTALS

CENTURY MARK MEN

Kevin Williams is closing in on his 100th career game and will join an impressive list of teammates who have played in 100 games, a milestone of durability and talent.

VIKINGS CAREER GAMES PLAYED ENTERING 2009	
PLAYER, POSITION	GAMES
Ryan Longwell, K	192
Pat Williams, DT	170
Antoine Winfield, CB	144
Jim Kleinsasser, TE	133
Steve Hutchinson, G	116
Chester Taylor, RB	107
Ben Leber, LB	104
Bryant McKinnie, T	100
Visanthe Shiancoe, TE	
Kevin Williams, DT	
Bobby Wade, WR	
,	

LONGEST TENURED VIKINGS ENTERING 2009	
PLAYER, POSITION	GAMES
Jim Kleinsasser, TE	133
Bryant McKinnie, T	100
Kevin Williams, DT	

Millard's 11.0 in 1985...Consensus **All-Rookie** team honoree... Started opening 12 games of the season at LDE and moved inside to start at NT in final 4 games...Set Vikings rookie record with 3.0 sacks in season finale at Arizona (12/28)...Named **NFC Defensive Rookie of the Month** for December when he had 18 tackles, 5.0 sacks, a forced fumble and an interception in the 4-game stretch...Joined Carl Eller (1964) and Al Noga (1988) as the only rookie DEs in team history to start the season opener when he opened game at Green Bay (9/7) in the 1st regular season contest in the newly-renovated Lambeau Field, a 30-25 Vikings win... Joined DE Lance Johnstone as players with 10.0+ sacks, the 1st time for the Vikings since 1993 when Chris Doleman and John Randle accomplished the feat.

COLLEGE Was a mainstay on the Cowboys' defensive front, starting 42 games...All-Big 12 1st-team pick by the league's coaches and the Associated Press as a senior...Earned Big 12 Player of the Week honors for his performance vs. Nebraska... Started 10 of 11 games as a junior with 9 starts at DT and 1 at DE...Named 3rd-team Freshman-All American selection by The Sporting News in 1999...All-Big 12 3rd-team selection by the league's coaches and started all 11 games as a redshirt freshman...Redshirted as a true freshman in 1998.

PREP Played TE and DL at Fordyce (AR) High...Was an All-State selection in basketball.

Year	GP/GS	Solo	Asst.	Total	Sacks	INTs	PBU	TFL	QBH	FF/FR
2003 (Minn)	16/16	34	22	56	10.5	1 (3)	3	5.0	19	2/1 (0)
2004 (Minn)	16/16	63	35	98	11.5	1 (7)	10	5.0	20	2/3 (77)
Playoffs		6	2	8	0.0	0	0	0.0	4	0/0
2005 (Minn)	14/14	46	23	69	4.0	0	8	2.0	20	1/1 (6)
2006 (Minn)	16/16	42	31	73	5.0	0	7	9.0	51	2/3 (0)
2007 (Minn)	16/16	37	13	50	3.0	2 (72)	6	8.0	33	1/1
2008 (Minn)	16/16	62	22	84	8.5	0	5	7.0	52	1/0
Playoffs	1/1	3	3	6	0.0	0	0	0.0	2	0/0
Totals	94/94	284	146	430	42.5	4 (82)	39	36.0	195	9/9 (83)
Playoffs	3/3	9	5	14	0.0	0	0	0.0	6	0/0

SINGLE-GAME CAREER HIGHS

Tackles
Sacks4.0vs. Detroit, 10/12/08
QB Hurries8
Forced Fumble1
Interception1@ Arizona, 12/28/03; @ Washington, 1/2/05; vs. Atlanta, 9/9/07; @ San Francisco, 12/9/07
Long INT Return 54tvs. Atlanta, 9/9/07
Fumble Recoveries19 times, last @ Dallas, 10/21/07
Long Fumble Return 77tvs. Jacksonville, 11/28/04
Passes Defensed
Tackles For Loss
Blocked FG

WILLIAMS' SACKS

WILLIAMS' SACKS		
GAME	QB	SACKS
vs. San Francisco, 9/28/03		
vs. Denver, 10/19/03	Steve Beuerlein	0.5
vs. NY Giants, 10/26/03	Kerry Collins	1.0
vs. Green Bay, 11/2/03	Brett Favre	1.0
@ Oakland, 11/16/03	Rick Mirer	1.0
vs. Seattle, 12/7/03	Matt Hasselbeck	1.0
@ Chicago, 12/14/03	Rex Grossman	1.0
@ Arizona, 12/28/03	Josh McCown	3.0
vs. Dallas, 9/12/04	Vinny Testaverde	1.0
vs. Chicago, 9/26/04		
@ Houston, 10/10/04	David Carr	1.0
vs. Tennessee, 10/24/04	Billy Volek	1.0
vs. NY Giants, 10/31/04	Kurt Warner	1.0
@ Indianapolis, 11/8/04	Peyton Manning	1.0
vs. Jacksonville, 11/28/04	Byron Leftwich	1.0
@ Chicago, 12/5/04	Chad Hutchinson	2.0
vs. Seattle, 12/12/04	Matt Hasselbeck	1.0
@ Washington, 1/2/05	Patrick Ramsey	1.5
@ Chicago, 10/16/05	Kyle Orton	1.0
vs. Pittsburgh, 12/18/05	Ben Roethlisberger	1.0
vs. Chicago, 1/1/06	Kyle Orton	2.0
vs. Carolina, 9/17/06	Jake Delhomme	1.0
@ Buffalo, 10/1/06	J.P. Losman	1.0
vs. Detroit, 10/8/06	Jon Kitna	1.0
@ Seattle, 10/22/06	Seneca Wallace	1.0

@ San Francisco, 11/5/06	Alex Smith	1.0
vs. Atlanta, 9/9/07	Joey Harrington	1.0
@ Dallas, 10/21/07	Tony Romo	1.0
vs. Detroit, 12/2/07	Jon Kitna	1.0
vs. Carolina, 9/21/08	Jake Delhomme	2.0
vs. Detroit, 10/12/08	Dan Orlovsky	4.0
vs. Houston, 11/2/08	Sage Rosenfels	1.0
@ Jacksonville, 11/23/08	David Garrard	1.5
Totals		42.5

WILLIAMS' INTERCEPTIONS

GAME	QB	INTs
@ Arizona, 12/28/03	Josh McCown	1 (3)
@ Washington, 1/2/05	Patrick Ramsey	1 (7)
vs. Atlanta, 9/9/07	Joey Harrington	1 (54t)
@ San Francisco, 12/9/07	Trent Dilfer	1 (18t)
Totals		4 (82)

WILLIAMS' TOUCHDOWNS GAME

GAME	TD
vs. Jacksonville, 11/28/04	77 fumble return
@ Seattle, 10/22/06	0 fumble return
vs. Atlanta, 9/9/07	54 interception return
@ San Francisco, 12/9/07	
Totals	4 (2 FR, 2 INT)







GAMES/STARTS (regular season, playoffs) 2004 (16/13-Cinn.), 2005 (4/3-Cinn.), 2006 (16/16-Cinn.), 2007 (13/13-Cinn.), 2008 (9/9, 1/1). **Total**-58/54, 1/1 (9/9, 1/1-Minn., 49/45-Cinn.).

- · Native of Sierra Leone, moved with family to Maryland at age 9.
- Snared an INT in his 1st game as a Viking vs. Houston (11/2/08).
- Holds degree in family studies and started the Madieu Williams
 Foundation.
- · Scored a 51-yard TD on his 1st NFL interception in 2004.

OFF THE FIELD Serves as the Vikings 2009 spokesman for United Way...Recognized by the University of Maryland as a Distinguished Alumni by the School of Public Health in spring 2009...Works with Twin Cities youth through his Dievi's Crew program...Spent his childhood in Sierra Leone, move to the Untied States at age 9 and settled with family in Maryland...Has degree in family studies...Made visit to University of Minnesota Children's Hospital when he came to Twin Cities on free agent visit...His Madieu Williams foundation works with kids to encourage a healthy lifestyle and education...After signing free agent contract with Vikings, honored his commitment to build a playground in Cincinnati during spring 2008, parnering with the non-profit Kaboom! on the project...Has a website associated with his foundation- www.madieuwilliams.org.

HONORS 2004 USA Today All-Joe Team.

PRO Became the 8th player in Vikings history to have an INT in their 1st career game with the club...The Vikings' 1st defensive free agent signed during the 2008 period, joining the team on 5/1/08...Played under Vikings defensive coordinator Leslie Frazier in Cincinnati when he held the same position for the Bengals... Has 14 career takeaways (11 INTS, 3 FRs) in 58 games played... Scored a 51-yard INT-return TD on his 1st career pick, taking back a Billy Volek pass at Tennessee (10/31/04)...Has snared 9 of his 11 career INTs on the road....Started at LCB for the Bengals as a rookie in the 2004 opener...Started games at CB, FS, SS during rookie campaign...Dratted #56 overall by Bengals in 2004... Teammates at Maryland with fellow Vikings E.J. Henderson, Jeff Dugan and Erin Henderson.

2008 Started the final 9 games of the season opposite Darren Sharper in the defensive backfield...Tallied 45 tackles and 2 INTs in those 9 games...Recorded 5 tackles, T-2nd among DBs, in the Wild Card Playoff vs. Philadelphia (1/4/09)...Intercepted a pass vs. Houston (11/2) off OB Sage Rosenfels, becoming the 8th player in Vikings history to record an INT in their 1st game with the club...Led Vikings DBs in tackles vs. Houston...Grabbed 2nd INT of season off of David Garrard in Jacksonville (11/23)... Inactive for opening 7 games with a neck injury suffered during preseason.


2007 Ranked 6th on Bengals defense with 73 tackles and was 2nd among DBs...Matched his career-best with 2.0 sacks... Ranked 3rd on team with 40 yards on INT returns, including a 35-yarder off Matt Hasselbeck at Seattle (9/23)...Had 1st career game with a forced fumble and a fumble recovery in the season opener vs. Baltimore (9/10)...Started opening 12 games at FS and 13 total but ended season on injured reserve for the final game. **2006** Started all 16 games and played the most snaps of any Bengals player...Tied career-high with 3 INTs, including a season-long 25-yard return of a Drew Brees pass at New Orleans (11/19)...Forced a fumble on special teams at New Orleans (11/19) on Saints return man Michael Lewis that was recovered by return team...Forced a fumble on defense at Cleveland (11/26)...Tied career-high with 11 tackles at Tampa Bay (10/15)... Posted Bengals 1st INT of the season in opener at Kansas City (9/10) when he grabbed a Trent Green pass.

2005 Opened season as starter at FS but was sidelined by mid-October with shoulder injury...Had season-best 9 tackle and intercepted Bears OB Kyle Orton at Chicago (9/25)...Started opening 3 games at FS but missed 4th and 5th games of the season with shoulder injury...Started in 6th game of season at Tennessee (10/16) but re-aggravated injury...Placed on injured reserve on 10/31.

2004 Played in all 16 games with 13 starts...Started games at CB, FS, SS during season...Had career-high 95 tackles...1st career start was at LCB in opener at NY Jets (9/12)...Scored a 51-yard TD on 1st career INT at Tennessee (10/31) off a Billy Volek pass...Had 1st career sack vs. Pittsburgh (11/21) when he caught Ben Roethlisberger for an 11-yard loss that pushed the Steelers out of FG range...Led team with 9 tackles and snared an INT off Vinny Testaverde vs. Dallas (11/7).

COLLEGE Began collegiate career at Towson State before transferring to Maryland as a walk-on player...Was full-time starter for the Terps in his final 2 seasons, opening 27 games and helping with Maryland's rise in the polls...Teams went 21-6 in his tenure and outscored West Virginia (41-7) and Tennessee (30-3) by a combined 71-10 in the Gator Bowl and Peach Bowl respectively...Sat out 2001 season as a transfer...Played at Towson in 1999 and 2000.

PREP Standout CB at Duval High in Lanham, MD...Lettered in track and baseball.



WILLIAMS' NFL TOTALS

Tackles								Special			
Year	GP/GS	Solo	Asst.	Total	Sacks	INTs	PBU	TFL	QBH	FF/FR	Teams
2004 (Cinn)	16/13	71	24	95	2.0	3 (51)	11			0/2	13
2005 (Cinn)	4/3	18	5	23	0.0	1 (2)	4			0/0	3
2006 (Cinn)	16/16	60	17	77	0.0	3 (33)	12			2/0	9
2007 (Cinn)	13/13	54	19	73	2.0	2 (40)	4			1/1	5
2008 (Minn)		34	11	45	0.0	2 (-1)	3	0.0	1	0/0	0
Playoffs	1/1	4	1	5	0.0	0	0	0.0	0	0/0	0
Totals	58/54	237	76	313	4.0	11 (125)	34		1	3/3	30
Playoffs	1/1	4	1	5	0.0	0	0	0.0	0	0/0	0

SINGLE-GAME CAREER HIGHS

Tackles	.11@ Tampa Bay, 10/15/06
Forced Fumble	13 times, last vs. Baltimore, 9/10/07
Fumble Recovery	13 times, last vs. Baltimore, 9/10/07
Interception	111 times, last @ Jacksonville, 11/23/08
Long INT Return	51t@ Tennessee, 10/31/04
INT Return TD	1@ Tennessee, 10/31/04
Sack	1.04 times, last vs. Arizona, 11/18/07
QB Hurry	1vs. Green Bay, 11/9/08

WILLIAMS' SACKS		
GAME	QB	SACKS
vs. Pittsburgh, 11/21/04	Ben Roethlisberger	1.0
vs. NY Giants, 12/26/04	Eli Manning	1.0
@ Kansas City, 10/14/07	Damon Huard	1.0
vs. Arizona, 11/18/07	Kurt Warner	1.0
Total		4.0
WILLIAMS' INTERCEPTIONS		
GAME	QB	INTs
@ Tennesse, 10/31/04	Billy Volek	1 (51t)
vs. Dallas, 11/7/04	Vinny Testaverde	1 (0)
@ Baltimore, 12/5/04	Kyle Boller	1 (0)
@ Chicago, 9/25/05	Kyle Orton	1 (2)

@ Kansas City, 9/10/06	Trent Green 1 (-1)
@ Pittsburgh, 9/24/06	Ben Roethlisberger1 (9)
@ New Orleans, 11/19/06	Drew Brees 1 (25)
@ Seattle, 9/23/07	Matt Hasselbeck 1 (35)
	Ben Roethlisberger 1 (5)
vs. Houston, 11/2/08	Sage Rosenfels 1 (0)
@ Jacksonville, 11/23/08	David Garrard1 (-1)
Total	11 (125)

WILLIAMS' TOUCHDOWNS

GAINE	
@ Tennessee,	10/31/04.

PLAY

51 INT return

<u>THROWBACK UNIFORMS HONOR CLASSICS</u>

The Vikings introduced new uniforms for the 2006 season that featured an updated look for the traditional Vikings uniform and added subtle stylistic enhancements to the helmet logo and color. In 2007 and 2008 the Vikings wore throwback uniforms that paid homage to the uniforms of the 1970s era Vikings. The team has worn the throwback uniforms against traditional NFC North rivals. Green Bay and Chicago.







PAT WILLIAMS DT / #94

HEIGHT 6-3 WEIGHT 317

DOB 10-24-72 College Texas A&M ACQUIRED UFA (BUFF) FOR 2005 NFL 13th YEAR Vikings 5th YEAR

GAMES/STARTS (regular season, playoffs) 1997 (1/0-Buff.), 1998 (14/0, 1/0-Buff.), 1999 (16/0, 1/0-Buff.), 2000 (16/4-Buff.), 2001 (13/13-Buff.), 2002 (16/16-Buff.), 2003 (16/16-Buff.), 2004 (16/16-Buff.), 2005 (16/16), 2006 (16/16), 2007 (16/16), 2008 (14/14). **Total**- 170/127, 2/0 (62/62-Minn., 108/65, 2/0-Buff.).

• Earned consecutive **Pro Bowl** berths from 2006-08, earning his 1st Pro Bowl honors in his 10th NFL season.

• Named 2003 winner of the Ed Block Courage Award by Buffalo Bills teammates.

 Helped Vikings rank #1 in the NFL against the run from 2006-08, marking the 1st time since the 1970 AFL-NFL merger a team led the league 3 straight years.

OFF THE FIELD Owns an automobile detailing company in the Twin Cities called Automotive Concepts and finds much of his free time being spent at the shop...Hosts "Team Williams Week" in his hometown of Monroe, LA including a football camp since 2005...Has volunteered his time at the North Minneapolis Probation House to encourage positive relationships with youth and law enforcement...Participated in the Viking Children's Fund's "Bowl with the Vikings" event...Named the Bills 2003 recipient of the Ed Block Courage Award as voted by teammates for displaying courage and leadership...Married to Valarie, the couple has daughters, Crystal and Alesha, and a son, Pat.

HONORS Selected to Pro Bowl in 2006, 2007 and 2008... Associated Press 2nd-Team AII-Pro in 2007...Named to Sports Illustrated's Dr. Z's AII-Pro Team in 2005 and 2006...2003 Buffalo Bills Ed Block Courage Award winner...USA Today's AII-Joe Team in 2000.

PRO Joined fellow Vikings DT Kevin Williams and DE Jared Allen in the Pro Bowl after the 2008 season, the 1st time since 1969 a trio of Vikings linemen went to the Pro Bowl...Earned 1st career Pro Bowl honors in 2006 and followed up in 2007 and 2008 with Pro Bowl berths...Named to Associated Press **2nd-Team All-Pro** squad in 2007...Key element in the Vikings' #1-ranked NFL rush defense in 2006, 2007 and 2008, the 1st time since the 1970 AFL-NFL merger a team has led the NFL in

NOWHERE TO RUN

The Vikings have led the NFL in rushing defense each of the past 3 seasons, a feat not accomplished since the 1970 AFL-NFL merger. Pat Williams' play on the interior is a key part of that. Since the start of 2006, the Vikings have allowed 2 opposing RBs to break the 100-yard mark in a game, the last was Ryan Grant at Green Bay (11/11/07).

NFI	BUSHING	YARDS	ALLOWED.	PER GAME

TEAM, AVG. YARDS PER GAME 2008- Minnesota, 76.9 yds 2007- Minnesota, 74.1 yds	#1 #1
2006- Minnesota, 61.6 yds NFL RUSHING YARDS ALLOWED 2006-08 TEAM. YARDS	#1 AVG./GAME
Minnesota, 3,400 Baltimore, 3,784	70.8



rushing defense for 3 straight seasons...Entered the NFL as an rookie free agent and did not start a game until his 4th season, but has been a full-time starter since the 2001 season, starting the past 123 games he has played...Has played in 179 games during his 13-year career, 127 of which he started ... Helped the Vikings' defense hold opponents to 985 rushing yards in 2006, a team record and the 2nd-lowest total in the NFL since the 1970 merger...Has scored 2 career defensive TDs, a fumble return and an INT return...Signed by Vikings on 3/3/05, the 1st signing for the team in 2005 free agency and a priority signing...Was a teammate of CB Antoine Winfield in Buffalo when the Bills defense ranked among the NFL leaders, ranking #1 in 1999 and #3 in 2000...Had career-best 108 tackles in 2002, ranking 2nd on team behind LB London Fletcher...Intercepted 1st career pass and returned it 20 yards for a TD, picking off A.J. Feeley at Miami (12/5/04), sealing the win for Buffalo 42-32, breaking open a 3-point game with 1:55 left to play...Named to USA Today's All-Joe Team in 2000, recognizing the NFL's "overlooked, ignored and hard-working" players.

2008 Tabbed for 3rd straight **Pro Bowl** berth, joining fellow Vikings DT Kevin Williams in the game, making them the only Vikings DT duo to earn trips to the game game 3 times...Along with DE Jared Allen, the Vikings sent trio of defensive linemen to the Pro Bowl for the 1st time since 1969...Key part of #1-ranked NFL rush defense for the 3rd straight season...Helped Vikings rank #6 in total defense, the highest rank since the 1994 season... Part of Vikings defense that did not allow a 100-yard rusher in a game throughout the season...Notched lone sack of season at Jacksonville (11/23)...Sidelined for final 2 regular season games and Wild Card Playoffs with shoulder injury.

PRO BOWL PAIRS

Pat Williams and linemate Kevin Williams have grown into one of the dominant DT tandems in the NFL and in Vikings history, their 3 Pro Bowls leads Vikings duos. .

CAREER PRO BOWL BERTHS BY VIKINGS DT DUOS	
PLAYERS	SEASON
Pat Williams, Kevin Williams	2008
Pat Williams, Kevin Williams	2007
Pat Williams, Kevin Williams	2006
Gary Larsen, Alan Page	1970
Gary Larsen, Alan Page	

EXPERIENCE MATTERS

Pat Williams brings a veteran presence to the field and the locker room for the Vikings. He enters his 13th season in 2009 after entering the NFL as a rookie free agent in 1997.

CAREER GAMES BY ACTIVE VIKINGS	
PLAYER	GAMES
Ryan Longwell	192
Pat Williams	170
Antoine Winfield	

2007 Earned starting job in Pro Bowl, his 2nd straight season being selected to the all-star game ... Tabbed as an Associated Press 2nd-Team All-Pro...Keyed the Vikings defensive effort that ranked #1 in the NFL against the run for the 2nd straight year... Led Vikings defensive linemen with 78 tackles and ranked 6th on team...Helped Vikings rank 3rd in the NFL by allowing only 7 rushing TDs on the season...Held opponents to an average of only 74.1 rushing yards per game and limited some of the NFL top talents during their games- holding Chargers All-Pro and 2007 NFL rushing champion LaDainian Tomlinson to 40 yards, Philadelphia All-Pro Brian Westbrook to 46 yards and Kansas City star Larry Johnson to 42 yards...Notched a sack at Detroit (9/16) when he caught J.T. O'Sullivan and at San Francisco (12/9) when he snared Shaun Hill, forcing and recovering a fumble on Hill... Posted a pair of fumble recoveries, matching his career-best 2 he had in 2000.

2006 Earned Pro Bowl honors for 1st time in his career in his 10th season...Named to Dr. Z's All-Pro team in Sports Illustrated...Was a key part in the Vikings ranking #1 in the NFL against the run and #8 in total defense, the first time since 1994 the team ranked in the NFL's top 10 in total defense...Helped the Vikings defense hold opponents to 985 rushing yards on the season, a team record and the 2nd-lowest total in the NFL since the 1970 merger...Helped limit Detroit (12/10) to -3 rushing yards for the game ... Forced Arizona (11/26) to only 6 rushes in the game, matching an NFL record for fewest attempts...Helped the Vikings' run defense shut down the Packers' rushing game vs. Green Bay (11/12), limiting the team to 47 rushing yards... Ended the day with season-best 12 tackles, 9 solo, and 4 tackles for a loss...Had a pair of tackles, a TFL, a QB hurry and a pass defensed at San Francisco (11/5)...Sacked Jon Kitna, his 1st of the season, and forced a fumble that was recovered by Vikings' LB Ben Leber for a TD vs. Detroit (10/8)...Started at Buffalo (10/1) and ended the game with 7 tackles, a QB hurry and a pass defensed...Started vs. Chicago (9/24) and helped limit the Bears' rushing attack to 51 vards.

2005 Made his considerable presence felt quickly with the Vikings as he anchored the defensive line at NT...Earned votes in the Associated Press All-Pro balloting and was named to Dr. Z's All-Pro team in *Sports Illustrated*...Started all 16 games for the 4th straight season in his career...Led Vikings linemen with 88 tackles and led the team with 9 tackles for loss...Had double-digit tackles in 3 games on the season...Posted 5 tackles and a sack on Brian Griese in his Vikings debut vs. Tampa Bay (9/11).... Recorded 10 tackles and 2 OB hurries at Cincinnati (9/18)... Registered 6 tackles, 2 tackles for loss, and 1. forced fumble at Chicago (10/16)...Had 6 tackles, a tackle for loss, and 0.5 sack of the Giants' Eli Manning (11/13)...Posted 10 tackles and 2 tackles for loss vs. Cleveland (11/27).

2004 Started all 16 games for the 3rd straight season...Scored 2nd career TD on 1st career INT return when he took an A.J. Feeley pass 20 yards for a score at Miami (12/5)...Key element of the Bills #2 ranked defense in the NFL...Helped lead the Bills to the 3rd-highest sack total in the NFL with 45...Played under 1styear Bills head coach Mike Mularkey, a former Vikings TE from 1983-88...Following an 0-4 start, the Bills rebounded to win 9 of their final 12 games...Sacked Rich Gannon at Oakland (9/19) and had 4 tackles...Shared a sack of Jay Fiedler vs. Miami (10/17).

2003 Ranked 5th on team with 90 tackles, the 2nd-highest



Paul Spinelli/Spin Photos

total of his career...Selected as an alternate to the Pro Bowl... Scored 1st career TD when he scooped up a Billy Volek fumble and returned it 28 yards for a TD at Tennessee (12/14)...Had season-best 10 tackles at New England (12/27).

2002 Notched career-best 108 tackles and started all 16 games for the 1st time in his career...Ranked 2nd on team in tackles behind only LB London Fletcher...Selected as Pro Bowl alternate...Notched career-best 12 tackles vs. Chicago (9/29) and held the Bears to 52 team yards rushing...Shared a sack of Daunte Culpepper at Minnesota (9/15) with Aaron Schobel that forced a fumble which was recovered for a TD...Recovered a fumble at Miami (10/20) that was turned into a Buffalo FG.

2001 Started 13 games before suffering leg injury that sidelined him for final 3 games...Led Buffalo linemen with 74 tackles... Entering the final 4 games of the season, he was tied with CB Antoine Winfield for the Bills lead in tackles...Recorded 9 tackles and shared a sack with Shawn Price on Kordell Stewart vs. Pittsburgh (9/30)...Led the team with 8 tackles and added his 1st full sack of the season at Jacksonville (10/18).

2000 Enjoyed breakout season when he played in all 16 games and started 4...Was selected to *USA Today* All-Joe Team that recognizes "overlooked, ignored, and hard-working" players... Made an impact in season opening win when he had 8 tackles, forced a fumble and sacked Titans OB Steve McNair vs. Tennessee (9/3)...Sacked Packers OB Brett Favre the following week and vs. Green Bay (9/10)...In his 1st NFL start he tied his career-high at the time with 8 tackles at NY Jets (9/17)...Had 1st career fumble recovery vs. San Diego (10/15)...Recovered a fumble and blocked a FG attempt at Kansas City (11/19)...Teamed up for a half sack of

RIDING IN STYLE

Pat Williams has a lifelong passion for cars and turned his dreams into reality when he came to Minnesota. Williams owns Automotive Concepts, a shop that specializes in custom work including paint, wheels, audio/video and everything that makes your car an extension of your personality. Williams has many Vikings teammates as customers and has been able to branch out to other athletes in the Twin Cities.



Dolphins QB Jay Fiedler vs. Miami (12/3).

1999 Played in all 16 games for the 1st time in his career... Had 3 tackles, a sack and forced fumble on QB Brad Johnson at Washington (11/7)...Notched 4 tackles and a sack on Drew Bledsoe at New England (12/26)...Made 2nd career playoff appearance in Wild Card Game at Tennessee (1/8/00).

1998 Played big role in 14 regular season games and in the Wild Card game at Miami (1/2/99)...Was credited with his 1st sack when he shared a sack on Mark Brunell vs. Jacksonville (10/18)...Had a career day at Cincinnati (12/6) with 7 tackles and sacked Neil O'Donnell 3 times in the 4th quarter...Became the 7th Bills player with 3.0 sacks in a game, 1 shy of the team record... Had 3 tackles in 1st career playoff game at Miami (1/2/99).

1997 Signed with the Bills as a rookie free agent and made the team after an impressive preseason...Spent all 16 games of the season on the 53-man roster...Was deactivated for every game except NFL debut on the kickoff return team vs. Denver (10/26).

COLLEGE Started 8 games and appeared in 11 as a senior at A&M...Earned 2nd-team All-SWAC honors as a junior in 1995 in only 6 starts ... Transferred to A&M from NE Oklahoma in '94 ... A 2-time JUCO All-American at Navarro (TX) JC from 1992-93... Played basketball at Navarro.

PREP Attended Woosman High in Monroe, LA...Lettered in basketball, baseball, track and football...Hails from same hometown as former Vikings star WR Sammy White.

WILLIAMS' NFL TOTALS

		Tacl	des						
Year GP/GS	Solo	Asst.	Total	Sacks	INTs	PBU	TFL	QBH	FF/FR
1997 (Buff) 1/0	0	0	0	0.0	0	0		0	0/0
1998 (Buff) 14/0	14	5	19	3.5	0	0		4	0/0
Playoffs 1/0	1	1	2	0.0	0	0		0	0/0
1999 (Buff) 16/0	33	15	48	2.5	0	0		10	1/0
Playoffs 1/0	3	0	3	0.0	0	0		0	0/0
2000 (Buff) 16/4	50	30	80	2.5	0	0		5	1/2 (0)
2001 (Buff) 13/13	55	19	74	1.5	0	0		4	0/0
2002 (Buff) 16/16	74	34	108	0.5	0	1		7	2/1 (0)
2003 (Buff) 16/16	65	25	90	0.0	0	3		5	0/1 (28t)
2004 (Buff) 16/16	41	10	51	2.5	1 (20t)	1		1	0/0
2005 (Minn) 16/16	59	29	88	1.5	0	1	9.0	9	1/0
2006 (Minn) 16/16	39	20	59	1.0	0	5	11.0	14	1/0
2007 (Minn) 16/16	45	33	78	2.0	0	9	10.0	9	0/2 (0)
2008 (Minn) 14/14	37	24	61	1.0	0	3	4.0	5	0/1 (0)
Totals 170/127	512	244	756	18.5	1 (20t)	23	34.0	73	6/7 (28)
Playoffs 2/0	4	1	5	0.0	0	0	-	0	0/0


SINGLE-GAME CAREER HIGHS

Tackles	12vs. Chicago, 9/29/02; vs. Green Bay, 11/12/06
Sacks	.3.0@ Cincinnati, 12/6/98
Blocked FG	1@ Kansas City, 11/19/00
Interceptions	1@ Miami, 12/5/04
Long Int. Return	20t@ Miami, 12/5/04
Fumble Recoveries	1
Long Fumble Return	28t@ Tennessee, 12/14/03
Forced Fumbles	16 times, last vs. Detroit, 10/8/06
Passes Defensed	1

WILLIAMS' SACKS

GAME	QB	SACKS
vs. Jacksonville, 10/18/98	.Mark Brunell	0.5
@ Cincinnati, 12/6/98	.Neil O'Donnell	3.0
@ Washington, 11/7/99	.Brad Johnson	1.0
@ NY Jets, 11/21/99	.Ray Lucas	0.5
@ New England, 12/26/99	.Drew Bledsoe	1.0
vs. Tennessee, 9/3/00	.Steve McNair	1.0
vs. Green Bay, 9/10/00	.Brett Favre	1.0
vs. Miami, 12/3/00	.Jay Fiedler	0.5
vs. Pittsburgh, 9/30/01	.Kordell Stewart	0.5
vs. Jacksonville, 10/18/01	.Rob Johnson	1.0
@ Minnesota, 9/15/02	.Daunte Culpepper	0.5
@ Oakland, 9/19/04	.Rich Gannon	1.0
vs. Miami, 10/17/04	.Jay Fiedler	0.5
vs. Pittsburgh, 1/2/05	.Tommy Maddox	1.0
vs. Tampa Bay, 9/11/05	.Brian Griese	1.0

@ NY Giants, 11/13/05	Eli Manning0.5
vs. Detroit, 10/8/06	Jon Kitna 1.0
@ Detroit, 9/16/07	
@ San Francisco, 12/9/07	
@ Jacksonville, 11/23/08	David Garrard1.0
Totals	18.5
WILLIAMS' INTERCEPTIONS	
GAME	OB INTs
@ Miami, 12/5/04	
S Milann, 12/3/04	
WILLIAMS' TOUCHDOWNS	
	TD
GAME	TD
GAME	



ANTOINE WINFIELD CB / #26

HEIGHT 5-9 WEIGHT 180 DOB 6-24-77 College Ohio State ACQUIRED UFA (BUFF) FOR 2004 NFL 11th YEAR Vikings 6thyear

GAMES/STARTS (regular season, playoffs) 1999 (16/2, 1/1-Buff.), 2000 (11/11-Buff.), 2001 (16/16-Buff.), 2002 (13/13-Buff.), 2003 (16/16-Buff.), 2004 (14/12, 2/2), 2005 (16/16), 2006 (16/16), 2007 (10/10), 2008 (16/16, 1/1). Total-144/128, 4/4 (72/70, 3/3-Minn.).

 \bullet Earned 1st $Pro\ Bowl$ berth in his 10th NFL season in 2008 and earned 2nd-Team AP All-Pro honors.

 Has scored a TD in each of the past 3 seasons, scoring careerbest 2 TDs in 2008, 1 by FR and 1 on the 1st blocked FG return in franchise history.

• Has helped Vikings tie for NFL lead since 2006 with 15 defensive TDs (9 INTs, 6 FRs).

OFF THE FIELD Majored in communications at OSU... Visited Hennepin County Medical Center emergency room nurses in 2006 to recognize their under-appreciated work...Volunteered in the community through the inaugural Vikings Blood Drive at the Mall of America...Donated cars to 3 single mothers in 2005 through the Minneapolis Urban League Employment and Training Program, making life easier for each of the families by taking away the burden of finding transportation every day... Annually hosts the "Camp 26" football camp in his hometown of Akron, OH...He and wife, Erniece, have sons, Antoine Jr., Austin, and Ethan.

HONORS Selected to Pro Bowl in 2008...Named AP 2nd-Team All-Pro in 2008...NFC Defensive Player of the Week at New Orleans (10/6/08)...2006 Vikings Defensive MVP as voted teammates...NFL Defensive Player of the Week at Green Bay (Wild Card Playoffs) 1/9/05...2005 and 2006 USA Today All-Joe Team.

PRO Earned long-deserved credit in 2008, honored as Pro Bowler and a 2nd-Team Associated Press All-Pro...Has a nose

Playmaker

Antoine Winfield has been a driving force in the opportunistic Vikings defense in the past 3 seasons, scoring 4 TDs over that span. The Vikings record for return TDs is 6, set by former DB Ed Sharockman. Currently, Vikings defensive stalwarts Winfield and Kevin Williams are both tied for 2nd in club history with 4 TDs by return.

NFL DEFENSIVE TDs 2006-2008	
TEAM	TDs
Minnesota	15 (9 INTs, 6 FRs)
Green Bay	

VIKINGS CAREER RETURN TDs (ALL RETURNS)

PLAYER	TDs
Ed Sharockman, CB	
Antoine Winfield, CB	4 (2 INT, 1 FR, 1 BFG)
Kevin Williams, DT	
Joey Browner, S	
Bobby Bryant, CB	
Paul Krause, S	
Anthony Parker, CB	
Orlando Thomas, S	
DeWayne Washington, CB	4 (3 INT, 1 FR)

for the ball with 15 regular season and playoff INTs and 7 FRs since joining Minnesota, with the Vikings posting an 10-5 record in games he had a pick...During the 2006-2008 seasons he has helped the Vikings lead the NFL with 15 defensive TDs, 9 INTs and 6 FRs, with Winfield contributing 2 INTs for TDs, a FR for TD to the total,



a forced fumble that resulted in a another TD and became the 1st Viking to return a blocked FG for a TD, which counts as a special teams score but doesn't add to the defensive total of 15... Key part of the Vikings ranking #6 in the NFL in total defense in 2008, the highest mark since the 1994 season...His ability in run support from the secondary has been instrumental in the Vikings ranking #1 in the NFL in rushing defense for the past 3 seasons- marking the 1st time since the 1970 AFL-NFL merger a team has led the NFL in rush defense 3 straight years...Has been a part of 5 defenses during his NFL career that were ranked in the top 8 in the League, including the top-ranked unit in Buffalo as a rookie in '99...Reunited with Vikings' LB coach Fred Pagac, who was the Buckeyes' defensive coordinator during his time there... Teammate of DT Pat Williams in Buffalo.

2008 Enjoyed best season of his exceptional career, capped by his 1st **Pro Bowi** berth and being recognized as an Associated Press 2nd-Team **All-Pro**...Scored career-high 2 TDs-1 by FR and 1 on a blocked FG return, the 1st scored in Vikings history... Honored as NFC Defensive Player of the Week for performance at New Orleans (10/6) when he had 8 tackles, 4 tackles for loss, a sack, a forced fumble and recovered a fumble for 9 yards along with picking up a Saints FG that was blocked by Kevin Williams and returned for 59 yards for a TD, the 1st blocked FG returned for a TD in team history...Had a sack and forced fumble on QB Jake Delhomme he picked up and returned for a 19-yard TD



Paul Spinelli/Spin Photos

PLAYERS

vs. Carolina (9/21)...Helped Vikings rank #6 in the NFL in total defense, the highest rank since 1994...Part of unprecedented rush defense that led the NFL for the 3rd straight season, a feat not accomplished since the 1970 AFL-NFL merger...Ranked 3rd on team with 96 tackles...Posted double-digit tackles in 3 games.

2007 Snared his 2nd career INT-return TD in the opener vs. Atlanta (9/9) when he took a Joey Harrington pass back 14 yards for a 4th-quarter score, the 2nd INT-return TD of the game, joining Kevin Williams' 54-yarder in the 1st quarter...His INT-return TD helped the Vikings tie a team record with 6 TDs during the season off INTs...Forced a fumble on Cowboys WR Patrick Crayton at Dallas (10/21) that was recovered by Ben Leber and lateralled to Cedric Griffin and returned for a TD...Posted 67 tackles in only 10 games...Was 2nd on team with 13 passes defensed despite missing 6 games...Had season-best 12 tackles at Detroit (9/16).

2006 Posted a career-high 20 passes defensed and tied his career high with 4 interceptions...Finished 5th on the team with 88 tackles and 3rd on the team with 13 special teams tackles... Was an integral part of a defense that finished the season ranked 8th overall, the 1st time the Vikings have had a top-10 defense since 1994...Scored the 1st TD of his career when he picked off Rex Grossman vs. Chicago (9/17) and returned it 7 yards for the score...Added a team-high 11 tackles, a tackle for loss, and 2 passes defensed against the Bears...Led the team with 11 tackles at Buffalo, which was his 1st trip to face his former team...Posted his 2nd INT of the season when he picked off Alex Smith at San Francisco (11/5)...Picked off Joey Harrington at Miami (11/19) and set up a Vikings' field goal Led the team the following week with 10 tackles and 2 passes defensed vs. Arizona (11/26)... Intercepted Rex Grossman for the 2nd time on the season at Chicago (12/3)...Recorded 6 tackles, a tackle for loss, a fumble recovery, and 4 passes defensed at Green Bay (12/21).

2005 Posted a career-high 4 interceptions and led all DBs with 100 tackles, 3rd-best on the team...Tied for 3rd on the team and led all DBs with 6 tackles for loss...Tied for 2nd on the team with 12 passes defensed...Tied team high with a pair of fumble recoveries on special teams...Posted 9 tackles at Cincinnati (9/18) to lead the DBs...Notched a pair of takeaways when he picked off Aaron Brooks vs. New Orleans (9/25) and recovered an Aaron Stecker fumble on the opening kickoff of the game that turned into the Vikings' 1st TD pass of the season on the following play... Posted season-high 12 tackles to lead the team vs. Detroit (11/6) and grabbed his 2nd INT of the season along with a season-high 3 special teams tackles...Had 9 tackles and a pass defensed at NY Giants (11/13) and added a fumble recovery on the opening kickoff of the game...Recorded 3rd INT of the season vs. Cleveland (11/27) off of Trent Dilfer and a season-high 3 passes defensed, playing against his home state team...Had 9 tackles and picked off Ryan Fitzpatrick vs. St. Louis (12/11) for his career-high 4th INT on the year.

2004 Gave the Vikings an immediate boost in the secondary, leading the team in interceptions and raising the energy of the entire defensive unit with his aggressive style of play...Ranked 4th in the regular season with 99 tackles despite missing parts of 4 games...Led the Vikings during the playoffs with 22 tackles... Named the NFL Defensive Player of the Week for Wild Card Playoff game at Green Bay (1/9/05) where he had an interception and helped disrupt Packers QB Brett Favre into throwing 4 INTs in the game...Earned a vote in Associated Press All-Pro balloting...Started 12 of the 14 games he played in the regular season and both playoff contests...Fought back from ankle sprain that hampered his performance over the final 4 games of the regular season...Led team with 5.0 tackles for loss...Led team with 18 special teams tackles...Led or tied for team lead in tackles in 3 games, vs. Dallas (9/12), at Houston (10/10) and at Indianapolis (11/8)...His 16 tackles at Indianapolis (11/8) were a career-high and tied for the Vikings high for the season...His 3 interceptions were a career-high and led the Vikings...Posted back-to-back interception games for 1st time in his career at New Orleans (10/17) and vs. Tennessee (10/24)...Notched career-long interception return at New Orleans (10/17) off Aaron Brooks, taking back a pass 56 vards to set up a Vikings TD...Had 12 tackles in each of the opening 2 games of the season vs. Dallas (9/12)

FIRSTS FOREMOST

The 2009 Vikings feature 9 players who were 1st-round draft picks, including 6 selected by the Vikings in the 1st round.

FORMER 1ST-ROUND DRAFT PICKS	
PLAYER, TEAM	SEASON, SELECTION
Antoine Winfield, Buffalo	1999, #23
Steve Hutchinson, Seattle	
Bryant McKinnie, Minnesota	
Kevin Williams, Minnesota	
Jimmy Kennedy, St. Louis	
Kenechi Udeze, Minnesota	
Chad Greenway, Minnesota	
Adrian Peterson, Minnesota	
Percy Harvin, Minnesota	

and at Philadelphia (9/20) on Monday Night Football...Inactive for games vs. Seattle (12/12) and at Detroit (12/19) with sprained ankle...Played in final 2 regular season games in limited role with an ankle brace vs. Green Bay (12/24) and at Washington (12/05).

2003 Started all 16 games at LCB...Ranked 3rd on the team in total tackles with 124...Tied with Lawyer Milloy to lead team with 14 passes defensed ... Recorded the 1st sack of his career, bringing down QB Peyton Manning vs. Indianapolis (11/23)... Also posted 9 tackles and a pass defensed in the game...Tied for team-high 12 tackles and helped shut down the running game vs. New England (9/7)...Recorded 5 tackles, 3 for a loss, and 2 passes defensed at Jacksonville (9/14)...Tied for team lead with 11 tackles, including 3 for loss, and forced a fumble at Miami (9/21)...Posted 11 tackles, 2 tackles for loss and a pass defensed vs. Philadelphia (9/28)...Led the team with 11 tackles vs. Cincinnati (10/5)...Recorded 7 solo tackles at NY Jets (10/12)...Had 2 QB hurries, 3 passes defensed and 7 tackles vs. Washington (1019)...Led the team with 11 tackles and a QB hurry at Kansas City (10/26)...Recorded a team-leading and seasonhigh 4 passes defensed and made 5 tackles at Dallas (11/9)...Led the secondary with 9 tackles and recorded his only interception of the season, taking Tony Banks' pass and returning it 8 yards vs. Houston (11/16).

2002 Started 13 games at LCB, missing 3 games late in the season due to a knee injury...Finished 2 short of his career-high when he notched 11 tackles in an overtime win at the Metrodome against the Vikings (9/15)...Was 2nd on the team with 9 tackles at Denver (9/22)...Recorded 4 tackles vs. Chicago (9/29), contributing to the Bills' best defensive performance of the season in which they gave up just 52 yards rushing ... Suffered knee injury at Houston (10/13) and was inactive due to the injury at Miami (10/20), vs. Detroit (10/27) and vs. New England (11/3)...In his 1st game back, recorded 8 tackles and a pass defensed at Kansas City (11/17)...Had 4 tackles at NY Jets (11/24)...Recorded his 2nd career fumble recovery and it led directly to a TD vs. Miami (12/1)...Finished with 4 tackles and 2 passes defensed after physical game at Green Bay (12/22)...Made a memorable hit on Packer Terry Glenn just before halftime that separated the receiver from his helmet ... Had 3 tackles and a pass defensed in seasonending victory vs. Cincinnati (12/29).

2001 Led the team in tackles with a career-high 106 (79 solo) and became the 1st CB in Bills' history to finish #1 in tackles... Added 13 passes defensed as well as the 1st forced fumble and fumble recovery of his career...Started all 16 games for the 1st time in his NFL career...Was the Bills leading tackler in 3 games... Opened the season with 8 solo tackles vs. New Orleans (9/9)... Recorded his 1st career forced fumble as well as his 4th career interception off Peyton Manning at Indianapolis (9/23)...Snared 3 of his opening 4 career interceptions off Manning...Recorded his 5th career interception and his 1st career fumble recovery at New England (11/1)...Had a season-high 9 tackles in 4 straight games – at San Francisco (12/2), vs. Carolina (12/9), vs. New England (12/16) and at Atlanta (12/23).

2000 Started opening 11 games before being placed on injured reserve with a shoulder problem...Intercepted Peyton

TAKEAWAY 'TOINE

Antoine Winfield's nose for the ball and instinctive play has quickly moved him into elite company in Vikings history. Few Vikings CBs have had as much success making big plays and taking the ball away. For a player entering his 6th Vikings season, Winfield is poised to climb higher in the team record book and continue turning the tide for the Vikings defense

CAREER TAKEAWAYS	BY VIKINGS CBs	
PLAYER	TAKEAWAYS	GAMES
Bobby Bryant	58 (51 INT/7 FR)	160
Ed Sharockman	46 (40 INT/6 FR)	141
Nate Wright	35 (31 INT/4 FR)	126
Carl Lee	34 (29 INT/5 FR)	169
John Turner	26 (22 INT/4 FR)	103
Antoine Winfield	21 (14 INT/7 FR)	72
Audray McMillian	21 (19 INT/2 FR)	79
Earsell Mackbee	20 (15 INT/5 FR)	66
Willie Teal	20 (15 INT/5 FR)	81

Manning pass vs. Indianapolis (10/1)...Recorded 8 tackles at Miami (10/8)...Posted 9 tackles and a pass defensed vs. San Diego (10/15)...Tied his season-high with 9 tackles vs. NY Jets (10/29)...Started the game vs. Chicago (11/12), but left with an injured shoulder and did not return...Started at Kansas City (11/19) the following week, but injured his shoulder again and did not return...Placed on injured reserve list on 11/22/00 and missed final 5 cames. **1999** Picked off a deflected Peyton Manning pass to notch his 1st career interception at Indianapolis (9/12)...Recorded 5 special teams tackles at Miami (10/4)...Picked off his 2nd interception of the season vs. Miami (11/14) and returned it 10 yards...Replaced injured teammate Ken Irvin at Arizona (12/19) and recorded 3 tackles and 3 OB hurries...Started in Irvin's place for the final 2 games of the regular season as well as the Bills Wild Card playoff game at Tennessee (1/8)...Recorded a careerhigh 13 solo tackles vs. Indianapolis (1/2)...Finished his rookie season by recording 6 tackles and his 1st postseason interception off a Steve McNair pass at Tennessee (1/8)....Selected with the 23rd pick in 1999 NFL Draft.

COLLEGE Won the Jim Thorpe Award as the nation's outstanding defensive back following his senior season, becoming the 1st Ohio State player to ever earn the honor...Earned All-America honors following his junior and senior seasons...A 2-time All-Big Ten selection...Finished college career with 278 total tackles (224 solos)...Became the 1st non-LB in OSU school history (only 5th player ever) to top 200 career tackles...Played in all 50 games and started 29 in 4 seasons...A and Ohio State's Defensive Player of the Year as a senior...As a junior, became the 1st Ohio State DB selected as team MVP.

PREP Named All-State and Division I Defensive Player of the Year as a senior at Garfield High in his hometown of Akron...In addition to defense, rushed for 1,069 yards on 150 carries (7.1 average) as a senior...Helped lead the team to 3 Akron city titles and a 10-1 mark as a senior.

WINFIELD'S NFL TOTALS

Tackles										Special
Year GP/GS	Solo	Asst.	Total	Sacks	INTs	PBU	TFL	QBH	FF/FR	Teams
1999 (Buff) 16/2	40	12	52	0.0	2 (13)	12		3	0/0	28
Playoffs 1/1	2	1	3	0.0	1 (0)	1		0	0/0	0
2000 (Buff) 11/11	55	7	62	0.0	1 (8)	9		0	0/0	9
2001 (Buff) 16/16	79	27	106	0.0	2 (0)	13		0	1/1	0
2002 (Buff) 13/13	44	21	65	0.0	0	12		0	0/1	0
2003 (Buff) 16/16	97	27	124	1.0	1 (8)	14	8.0	2	1/0	0
2004 (Minn) 14/12	77	22	99	0.0	3 (89)	10	5.0	2	2/1	18
Playoffs	21	1	22	1.0	1 (3)	1	2.0	0	1/0	0
2005 (Minn) 16/16	92	8	100	0.0	4 (5)	12	6.0	4	1/2	12
2006 (Minn) 16/16	65	23	88	0.0	4 (33)	20	8.0	4	0/1	13
2007 (Minn) 10/10	50	17	67	0.0	1 (14)	13	3.0	1	1/1	4
2008 (Minn) 16/16	74	22	96	2.0	2 (5)	14	9.0	2	4/2	6
Playoffs 1/1	6	1	7	0.0	0	1	0.0	0	0/0	0
Totals 144/128	673	186	859	3.0	20 (175)	129	39.0	18	10/9	90
Playoffs 4/4	29	3	32	1.0	2 (3)	3	2.0	0	1/1	0

SINGLE-GAME CAREER HIGHS

Tackles16@ Indianapolis, 11/8/04
Forced Fumble1
Fumble Recovery19 times, last @ New Orleans, 10/6/08
Interception1
Long INT Return
INT Return TD1vs. Chicago, 9/24/06; vs. Atlanta, 9/9/07
Passes Defensed
Sack1.0vs. Indianapolis, 11/23/03; vs. Carolina, 9/21/08; @ New Orleans, 10/6/08
QB Hurries
Blocked FG Return
Long Blkd FG Return 59t@ New Orleans, 10/6/08
Blocked FG Return TD @ New Orleans, 10/6/08

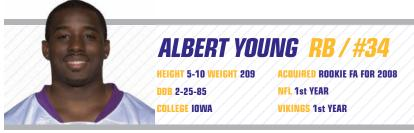
WINFIELD'S SACKS		
GAME	QB	SACKS
vs. Indianapolis, 11/23/03	Peyton Manning	1.0
@ Philadelphia, 1/16/05*	Donovan McNabb	1.0
vs. Carolina, 9/21/08	Jake Delhomme	1.0
@ New Orleans, 10/6/08	Drew Brees	1.0
Total		4.0

WINFIELD'S INTERCEPTIONS

GAME	QB	INTs
@ Indianapolis, 9/12/99	Peyton Manning	1 (3)
vs. Miami, 11/14/99	Damon Huard	1 (10)
@ Tennessee, 1/8/00*	.Steve McNair	1 (0)
vs. Indianapolis, 10/1/00	Peyton Manning	1 (8)
@ Indianapolis, 9/23/01	Peyton Manning	1 (0)
@ New England, 11/11/01	Tom Brady	1 (0)
vs. Houston, 11/16/03		1 (11)
@ New Orleans, 10/17/04	.Aaron Brooks	1 (56)
vs. Tennessee, 10/24/04	Billy Volek	1 (30)
vs. Detroit, 11/21/04	Joey Harrington	1 (3)
@ Green Bay, 1/9/05*	Brett Favre	1 (3)
vs. New Orleans, 9/25/05	.Aaron Brooks	1 (1)
vs. Detroit, 11/6/05	Joey Harrington	1 (4)
vs. Cleveland, 11/27/05	Trent Dilfer	1 (0)
vs. St. Louis, 12/11/05	Ryan Fitzpatrick	1 (0)
vs. Chicago, 9/24/06	Rex Grossman	1 (7t)
@ San Francisco, 11/5/06	Alex Smith	1(0)
@ Miami, 11/19/06	Joey Harrington	1 (26)
@ Chicago, 12/3/06	Rex Grossman	1 (0)
vs. Atlanta, 9/9/07	Joey Harrington	. 1 (14t)
vs. Indianapolis, 9/14/08		
vs. Houston, 11/2/08	Matt Schaub	1 (4)
Total	2	2 (178)

WINFIELD'S TOUCHDOWNS GAME vs. Chicago, 9/17/06 7 INT return vs. Atlanta, 9/9/07. 14 INT return vs. Carolina, 9/12/08..... @ New Orleans, 10/6/08 59 blocked FG return

* plavoffs



GAMES/STARTS (regular season, playoffs) 2008 (PS).

· Versatile player capable of playing special teams and working as a backup RB to the Vikings established starters.

· Benefitted from 2008 season on Vikings practice squad.

OFF THE FIELD Majored in health and sports studies at Iowa...Member of Hawkeyes 2006 and 2007 Leadership Group ... Interested in a career in advertising or packaging following his playing days ... Active in youth mentorship in his hometown ... Guest of Vikings RB Adrian Peterson in Hawaii for Pro Bowl festivities during 2009 offseason.

PRO Spent entire 2008 season on Vikings practice squad...Was able to learn the pro game from a pair of 1,000-yard rushers on the Vikings roster- Chester Taylor and Adrian Peterson...Position coach with the Vikings, Eric Bieniemy, is a former NFL RB... Teammates at Iowa with Vikings LB Chad Greenway.

2008 Signed by Vikings to practice squad on 8/30/08, the day following his release after the preseason...Spent all 17 weeks of the regular season and the Wild Card playoffs on the Vikings practice squad...Originally signed as a rookie free agent with the Vikings on 4/27/08.

COLLEGE Named Honorable Mention All-Big Ten in 2005 and 2007...A 2-time recipient of Iowa's offensive MVP award ... Only the 3rd player in Iowa history to rush for over 3.000 vards in a career...Ended Hawkeye tenure with 3,173 yards and 23 TDs.... Hauled in 79 career passes for 705 yards...Broke the 100-yard rushing mark in 7 straight games as a sophomore in 2005, setting an Iowa record...Team captain during senior year...Named semi-finalist for Doak Walker Award...Posted career-high 202 rushing yards against Northwestern as a sophomore.

PREP Named the New Jersey Offensive Player of the Year as a senior at Moorestown High in Moorestown, NJ...Earned 1st-Team All-State as a senior...Team MVP as a junior and senior...Ran for 2,180 yards and 32 TDs in senior year...Ended prep career with South Jersev record of 5.411 rushing vards.

PLAY

... 19 FR









MOA // RIDGEDALE // ROSEDALE ONLINE AT VIKINGS.COM









 One of only 2 WRs in Division I-A football since 1996 to have more than 1,500 rushing and 1,500 receiving yards, and is the only WR to accomplish those numbers in just 3 seasons.

• The only player in Florida history to have 100 yards rushing and 100 yards receiving in a single game.

OFF THE FIELD Active member of the Goodwill Gators who volunteered his time with the Children's Miracle Network at Shands Hospital...Majored in social and behavioral sciences...Member of the UF Leadership Committee.

PRO Selected #22 overall in 2009 by the Vikings, the 4th WR selected this year...Is the 1st Florida Gator drafted in the 1st round by the Vikings and the 5th WR drafted in the 1st round by the club in franchise history.

COLLEGE Helped Florida win 2 BCS National Championships in his 3 seasons in Gainesville...Saw action in 36 games with 26 starts...Set Florida records for most career yards rushing by a WR (1,852) and the most rushing yards in a season by a WR (858 yards in 2007)...Had 6 games with 100+ rushing yards and 6 games with 100+ receiving yards in his career...Had 32 TDs (19 rushing, 13 receiving) in 3 seasons...Earned All-America and All-SEC recognition all 3 years at Florida...2008 AFCA Coaches' All-America Team selection as a specialist...2007 Biletnikoff Award semi-finalist and Sporting News 1st-team All-America....2006 APC



SEC Freshman of the Year...2006 Freshman All-American...Played in 12 games, with 11 starts on the season, earning 2nd-team All-America honors and 1st-team All-SEC honors as a junior...Scored a TD in each of the last 15 UF games he played in, a streak that led the nation...Led the nation with a 9.4 yards per carry average...Had a



team-leading 17 TDs, averaging a TD every 6.5 touches...His 17 TDs was the 4th-highest total in the nation among WRs...Against Oklahoma in the BCS National Championship Game, rushed 9 times for 122 yards and a TD while catching 5 passes for 49 yards...Started 10-of-11 games as a sophomore...A 2nd-team All-SEC selection by the AP and coaches...Ended the season with over 200 all-purpose yards in the 3 games...Went over 100 yards receiving in 4 games...Sporting News 1st-team All-American... Earned 1st-team All-SEC by the AP as an all-purpose player ... Averaged 11.4 yards per touch, rushing or receiving...Led all WRs in the nation in rushing yards....Finished the season ranked 2nd on the team in rushing with 764 yards and led UF with 56 receptions... Had a career-high 165 yards rushing and more than 200 yards total offense against Michigan in the Capital One Bowl...Saw action in 13 games with 5 starts as a true freshman...Sporting News freshman All-America...Chosen as the SEC Freshman of the Year by the league's coaches and the AP...2006 SEC Championship Game MVP after rushing for a season-high 105 yards with 2 TDs and had 62 yards receiving.

PREP Considered the nation's top WR prospect at Landstown High in Virginia Beach, Va...Parade All-America as a senior... Selected to participate in the U.S. Army All-American Game... Rivals.com 2004 National Junior of the Year...Is the only athlete in Virginia history to claim 5 gold medals at the state track meet... Finished his prep career with 75 catches for 1,313 yards with 14 TD receptions...Offensive Player of the Year in the Beach District and Eastern Region in 2004...Captain of varsity basketball and football teams.

HARVIN'S COLLEGE TOTALS

		RECEIVING			RUSHING				RUSHING		
Year	GP/GS	No	Yds	Avg	LG	TD	Att	Yds	Avg	LG	TD
2006	13/5	34	427	12.6	58	2	41	428	10.4	67	3
2007	11/10	59	858	14.5	52	4	83	764	9.2	66	6
2008	12/11	40	644	16.1	70	7	70	660	9.4	80	10
Totals	36/26	133	1,929	14.5	70	13	194	1,852	9.5	80	19





PHIL LOADHOLTT / #71HEIGHT 6-8. WEIGHT 343ACQUIRED D2 (#54) FOR 2009DOB 1-21-86NFL ROOKIECOLLEGE OKLAHOMAVIKINGS ROOKIE

• The 6th OT drafted in 2009 and the highest OT selected by the Vikings since Bryant McKinnie in 2002.

Part of record-setting OU offense in 2008 that averaged over 51
points per game and 547 yards per game.

OFF THE FIELD Earned degree in multidisciplinary studies from Oklahoma in December 2008...Born in Honolulu but went to high school in Colorado...The oldest of 2 children, his father was a career US Army Sgt. 1st Class...Younger sister plays basketball at Garden City CC...Was the tallest starting football player in Sooners history...Named to Student Excellence List and earned Student Support Service Award after maintaining a 3.0 grade point average at Garden City CC...Wants to pursue a career in high school coaching when his NFL playing days are over... Enjoys fishing in his free time.

PRO The 2nd OU Sooner drafted by the Vikings in the past 3 seasons, joining RB Adrian Peterson in 2007 (#7 overal)... The 6th OT selected in the 2009 NFL Draft...Teammates at OU with fellow Vikings rookie lineman Jon Cooper and CB Marcus Walker...The 2009 Vikings feature 4 former Sooners on the roster...Played against Vikings 1st-round pick Percy Harvin in the 2008 National Championship game...Joins the Vikings as the highest-drafted OT since 2002 when Bryant McKinnie was the #7 overall choice.

COLLEGE Spent 2 seasons at OU, transferring after 2 seasons at Garden City (KS) Community College...Started all 48 collegiate games he played, 27 for the Sooners...As a senior, part of Sooner offense that scored team-record 96 TDs...Protected 2008 Heisman Trophy winner OB Sam Bradford...Sooners went 23-5 during his 2 seasons and won consecutive Big 12 Conference titles...Helped 2008 OU team set numerous national and team records, including scoring an NCAA-record 716 points, topping

SOONER BOON

When the Vikings selected Phil Loadholt in the 2nd round of the 2009 Draft he represented the 3rd OU Sooner taken by the team in the past 3 Drafts and the 7th player drafted from Oklahoma by the Vikings in franchise history. The Vikings feature 4 former Sooners on the roster as rookie free agents CB Marcus Walker and C Jon Cooper their former teammates Loadholt and Adrian Peterson. Loadholt was the highestdrafted of 5 Sooners selected in the 2009 NFL Draft.

VIKINGS ALL-TIME OKLAHOMA DRAFT	CHOICES
PLAYER, POSITION, SEASON	ROUND (OVERALL)
Phil Loadholt, T, 2009	2nd (#54)
Adrian Peterson, RB, 2007	1st (#7)
Rufus Alexander, LB, 2007	6th (#176)
Mike Gaddis, RB, 1992	6th (#152)
Derrick White, CB, 1988	6th (#164)
Buster Rhymes, WR, 1985	4th (#85)
Lance Rentzel, RB, 1965	2nd (#23)

SCHOOLS PRODUCING NFL DRAFT PIC	KS SINCE 1936
SCHOOL	DRAFT PICKS
Notre Dame	
Southern California	
Ohio State	
Oklahoma	339

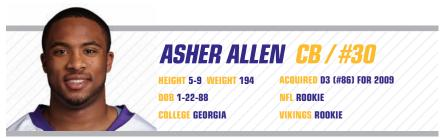
the 656 by Hawaii in 2006...OU scored 96 offensive TDs, breaking the old mark of 89 by Nebraska in 1983...Sooners scored 60+ points in 5 straight games in 2008 to set an NCAA mark... Won Big 12 title and advanced to National Championship game against Florida...Blocked for a pair of 1,000-yard rushers, RBs Chris Brown and DeMarco



Murray, in 2008...Named 1st-Team All-Big 12 by coaches and Associated Press as a senior...Helped 2007 Sooners win Big 12 title in his 1st season at 0U...Started all 14 games at LT...Named 2nd-Team All-Big 12 by the league coaches and Associated Press...Earned 2006 All-America honors in his 2nd season at Garden City Community College...Jayhawk Conference Offensive Lineman of the Year...In his freshman season, earned All-America honors at Garden City.

PREP Standout in football, track and basketball at Fountain Fort Carson High in Colorado...Played defensive line and TE... Led basketball team to state title game as a senior...Won Colorado state title in discus.






 Played the last half of his junior year at Georgia with a fractured right hand in a cast but still managed 53 tackles (44 solo), 4.5 tackles for loss and 7 pass breakups.

 Excelled as a kick returner at UGA, ranking 3rd in school history with 47 kickoff returns for 1,110 yards, good for a 23.6 average per return, which ranks 4th.

 Set UGA season records with 28 kickoff returns for 690 yards in 2007.

OFF THE FIELD Recipient of Tommy Reeder Football Scholarship and David C. Cooper Family Football Scholarship...



Majored in health promotion... Cousin of Pro Football Hall of Fame WR Michael Irvin.

PRO The Vikings 3rd round selection in 2009, taken with the 86th overall pick...One of 4 players drafted out of the talent-rich SEC conference in 2009...Declared for the NFL Draft following his junior



season...Palyed at Georgia under head coach Mark Richt, the brother-in-law for former Vikings QB Brad Johnson.

COLLEGE Started 24-of-39 games played in 3-year career... Played with a fractured right hand for nearly half his junior season and was still a semi-finalist for the Jim Thorpe Award and quarterfinalist for the Lott Trophy in 2008, which honors the nation's top collegiate defensive backs...Had 53 tackles and 7 pass breakups despite his hand injury in 2008 ... Started 11 games as a sophomore and had a career-best 64 tackles with 2 sacks, 4.5 tackles for loss and 3 INTs...Set UGA records with 28 kickoff returns for 690 yards...Named UGA's Defensive Newcomer of the Year as a freshman...Started all 13 games at CB as a junior...Jim Thorpe Award semi-finalist and played in the last 5 contests with a right hand fracture, wearing a cast that hindered his ability to make INTs and return kickoffs...Started the team's final 11 games as a sophomore...Recorded 3 INTs and broke up 4 passes...Tied the school single-season record with 28 kickoff returns and set a school mark with 690 yards...Enrolled at Georgia in January, 2006, competing during spring drills...UGA Defensive Newcomer of the Year.

PREP Earned Atlanta Journal-Constitution Super 11 and Super Southern 100 honors in football at Tucker HS in Atlanta...Member of the Fox Sports Net All-South 3rd-team, Super Prep All-American and Prep Star Top 200 squads...Rated the 9th-best CB in the country by Rivals.com...Earned Coaches Choice All-State honors as a junior PR/KR, with 7 punt returns and 2 kickoffs for TDs...As a CB, he recorded 6 INTs as a junior...Played basketball and ran track.

Tackies									
GP/GS	Solo	Asst.	Total	Sacks	INTs	PBU	TFL	QBH	FF/FR
13/0	20	4	24	0.0	0	0	1.5	1	0/0
13/11	50	14	64	2.0	3	4	3.0	2	0/1
13/13	44	9	53	1.0	0	7	4.5	1	0/1
39/24	114	27	141	3.0	3	11	9.0	4	0/2
		I	Returns						
KOR	Yds	Avg	TD	LG	PR	Yds	Avg	TD	LG
19	420	22.1	0	36	4	54	13.5	0	20
28	690	24.6	0	82	1	1	1.0	0	1
0	0	0.0	0	0	5	91	18.2	0	37
47	1,110	23.6	0	82	10	146	14.6	0	37
		13/0 20 13/11 50 13/13 44 39/24 114 KOR Yds	GP/GS Solo Asst. 13/0 20 4 13/11 50 14	GP/GS Solo Asst. Total 13/0 20 4 24 13/11 50 14 64 13/13 44 9 53 39/24 114 27 141 Returns KOR Yds Avg TD 19 420 22.1 0 28 690 24.6 0	GP/GS Solo Asst. Total Sacks 13/0 20 4 24 0.0 13/1 50 14 64 2.0 13/11 50 14 64 2.0 13/13 44 9 53 1.0 39/24 114 27 141 3.0 Returns KOR Yds Avg TD LG	GP/GS Solo Asst. Total Sacks INTs 13/0 20 4 24 0.0 0 13/11 50 14 64 2.0 3 13/13 44 9 53 1.0 0	GP/GS Solo Asst. Total Sacks INTs PBU 13/0 20 4 24 0.0 0 0 13/1 50 14 64 2.0 3 4 13/13 44 9 53 1.0 0 7	GP/GS Solo Asst. Total Sacks INTs PBU TFL 13/0 20 4 24 0.0 0 0 1.5 13/11 50 14 64 2.0 3 4 3.0 13/13 44 9 53 1.0 0 7 4.5 39/24 114 27 141 3.0 3 11 9.0 Returns KOR Yds Avg TD LG PR Yds Avg 19 420 22.1 0 36 4 54 13.5	GP/GS Solo Asst. Total Sacks INTs PBU TFL QBH 13/0 20 4 24 0.0 0 0 1.5 1 13/1 50 14 64 2.0 3 4 3.0 2 13/13 44 9 53 1.0 0 7 4.5 1 39/24 114 27 141 3.0 3 11 9.0 4 Returns NOR Yds Avg TD

Tooklor

ALLEN'S COLLEGE TOTALS



vinings added up o spots to doquito brinning in the our roun

Played with his twin brother, Casper, at South Carolina.

OFF THE FIELD Majored in African-American studies at South Carolina...Played with twin brother, Casper, at USC... Casper signed as a rookie free agent in 2007 with Carolina Panthers and spent 13 weeks in 2008 on Panthers practice squad...Teammates with a pair of Vikings WRs- Sidney Rice at South Carolina and Aundrae Allison at Georgia Military College... Enjoys working on cars and fishing in his free time...Has participated in a football camp in his hometown and worked with Relay For Life and Habitat For Humanity...Aspires to career in high school coaching when his playing days are over.

PRO Acquired after trade up with Washington to move from #158 to #150 and make the selection...The only LB drafted by the Vikings in 2009 and 1 of 3 defensive players selected...Joins 3 other SEC players drafted by the Vikings, joining collegiate rivals Percy Harvin (Florida), Asher Allen (Georgia) and Jamarca Sanford (Mississippi)...Part of 7 South Carolina Gamecocks drafted in 2009, the most players by any SEC squad...Marks the 2nd USC player drafted by the Vikings in the past 3 drafts, joining WR Sidney Rice in 2007.

COLLEGE Started all 30 games he played at South Carolina...Earned 2nd-Team All-SEC honors as a senior when he ranked 3rd on team in tackles...Wrapped up college career with 11 tackles against Iowa in Outback Bowl...Entered 2007 highly touted as a preseason All-SEC choice and on the watch list for several national awards...Plaved in only 4 games in 2007 before suffering knee injury that ended season...Snared INTs in consecutive games at Georgia and South Carolina State...His pick against Georgia came on the final play of the game to seal a 16-12 South Carolina win...Made immediate impact for the Gamecock defense in 2006 in his 1st season on campus after transferring from Georgia Military College...Led team in tackles in 2006 with 107 stops, over twice as many as the runner-up tackler...Led all SEC LBs in tackles...Posted career-best 13 tackles against the eventual national cham-

BRINKLEY'S COLLEGE TOTALS

Tackles Year GP/GS Total Sacks INTs PBU TFL QBH Solo Asst FF/FR 2006 13/13 85 22 107 5.0 0 Δ 14.5 2 0/0 2007 21 0.0 2 0 4/4 15 6 1 1.0 0/02008.. . 13/12 42 23 65 2.5 1 0 5.0 3 0/2 Totals 30/29 142 193 7.5 3 5 20.5 5 0/2 51

pion Gators vs. Florida...Spent 2004 and 2005 at Georgia Military College...Was honored as the team MVP in both seasons.

PREP Earned All-State honors at Thomson High in Thomson, GA...Standout basketball and baseball player.







JAMARCA SANFORD <mark>\$/#33</mark>

HEIGHT 5-10 WEIGHT 200 Dob 8-27-85 College Mississippi ACQUIRED D7 (#231) FOR 2009 NFL ROOKIE

VIKINGS ROOKIE

 Related to former Vikings 1st-round draft pick LB Dwayne Rudd and cousin of 2009 Falcons 1st-round DT Peria Jerry, a fellow Ole Miss teammate.

Started all 44 games he played at Ole Miss.

OFF THE FIELD Majored in criminal justice at Mississippi, earning his bachelor's degree in December 2008...Comes from a fotball family, cousin Peria Jerry was a fellow 2009 NFL Draft pick and related to Dwayne Rudd, a 1st-round pick by the Vikings in 1997...Honor roll student at 0le Miss in spring 2007... Recognized by the Birmingham Alumni Club with the 2008 Leadership Award...Recognized after 2008 spring practice with the Chucky Mullins Courage Award and wore the #38 patch to recognize the late Rebels player during the season.

PRO The 5th of 5 members of the Vikings draft class in 2009... Joins a group of 4 SEC players selected by the Vikings and helped the SEC lead all college football conferences with 37 players drafted...The last Ole Miss player drafted by the Vikings was OT Everett Lindsav in 1993.

COLLEGE Durable and productive player for the Rebels, started all 44 games he played at Ole Miss...Served as a team captain as a senior...Was the SEC's active tackles leader during his career...Helped Rebels defense rank #2 in the SEC and #4 in the country in rushing defense...Named SEC Defensive Player of the Week for his performance against Florida with career-high 11 solo tackles as a senior when the Rebels handed the eventual national champion Gators their only loss of the season and a rare loss at The Swamp...Started 10 games as a junior at SS... Ranked 3rd on team in total tackles as a junior...Started all 11 games he played as a sophomore in 2006, opening 7 at SS and 4 at LB...Posted career-best 1.5 sacks as a sophomore... Stepped into the Ole Miss lineup and made an immediate impact for the team as a redshirt freshman in 2005...Earned 3rd-Team Freshman All-America honors by The Sporting News and was a 1st-Team Freshman All-SEC honoree from league coaches and media...Started 10 games at SS...Ranked 4th on the team in tackles and led SEC freshmen...Started 1st career game against Memphis...Had a pair of fumble recoveries on the season... Redshirted in 2004.

PREP Led South Panola High in Batesville, MS to a 15-0 mark and the Class 5A state title as a senior...Helped team ascend to #9 in USA Today high school rankings...Named MVP of state title game...Team was 14-1 and state runner-up as a junior...All-State OLB as a senior...Played in Mississispi-Alabama All-Star Classic.





SANFORD'S COLLEGE TOTALS

		lac	kles						
Year GP/GS	Solo	Asst.	Total	Sacks	INTs	PBU	TFL	QBH	FF/FR
200510/10	40	18	58	0.0	0	3	5.5	1	0/2
200611/11	33	31	64	1.5	0	3	1.0	1	0/0
2007 10/10	48	35	83	0.0	0	4	5.5	0	2/0
200813/13	55	27	82	0.5	0	0	4.0	2	2/0
Totals 44/44	176	111	287	2.0	0	10	16.0	4	4/2

2009 VIKINGS ROOKIE FREE AGENTS #49 Colt Anderson, S. Montana, Rookie, HT: 5-10, WT: 194, DOB: 10/25/85

OFF THE FIELD Majored in business administration...His uncles, Dave Manovich (1971-73) and Pat Sullivan (1976-79), both played football at Montana.

PRO Signed as a rookie free agent on 4/27/09.

COLLEGE Two-time winner of Montana's Steve Carlson Award, given to the Grizzlies' MVP, as voted on by his teammates...His 313 career tackles rank 5th in school history...Did not miss a start from his sophomore to senior season, starting 40 games in a row...UM's team captain on defense in 2008 and led team with 129 tackles, tying Montana's single-season mark and ranking 8th in Big Sky Conference history...Consensus FCS All-American selection and was named to the All-Big Sky Team for the 3rd season in a row...Won Montana's Golden Helmet Award 2 years in a row, an award given annually to the player recognized as the team's hardest hitter ... First-Team All-Big Sky Conference for the 2nd year in a row as a junior and was tabbed All-America honorable mention by the Sports Network and named to the College Sporting News "Fab 50" team ... Had a break-out sophomore season in 2006, starting all 14 games and was Montana's 4th leading tackler with 92 stops...First-Team All-Big Sky selection at SS and on special teams...Played in 5 games as a sophomore, missing most of the last half of the season with an injury...Redshirted as a freshman.

PREP Earned 8 total letters at Butte (MT) High in football, basketball and track. Team captain in football and basketball...Tabbed team MVP on offense and defense in football as a senior, when he was 1st team All-State pick at S and an honorable mention choice at RB...Honorable mention all-state pick as a junior.

#36 Kahlil Bell, RB, UCLA, Rookie, HT: 5-11, WT: 212, DOB: 12/10/86

OFF THE FIELD Majored in history...Honor Roll student during his collegiate career.

PRO Signed as a rookie free agent on 4/27/09...Was coached and recruited by Vikings RB Coach Eric Bieniemy while at UCLA.

COLLEGE Totaled 1,741 yards rushing on 395 carries (4.4 avg.) with 17 TDs in his 4 years with the Bruins despite suffering injury during his junior season...Had 29 career receptions for 196 vards and a TD, and returned 13 kickoffs for 191 vards in his career...Appeared in 10 games with 9 starts and led the team in rushing with 397 yards on 141 attempts and 7 TDs in 2008 ... Named to the 2008 Doak Walker watch list...Led the Bruins in rushing with 795 yards on 142 attempts (5.6 average) and a team-high 5 TDs in just 8 games (5 starts) as a junior in 2007 ... Averaged of 99.4 rushing yards per game and 113.6 all-purpose yards per game ... Ran for a career-high 195 yards on 19 carries in the 2007 season opener against Stanford, including a 59-yarder... Made his 1st career start against Washington and rushed for 109 yards, a TD and a career-long 64-yard run...Scored on a 50-yard run at Washington State on the 3rd play of the game, but suffered an injury that cost him the rest of the season in the game ... Saw action in 7 of UCLA's 13 games as a sophomore in 2006 and ranked 2nd on the team in rushing with 239 yards ... Against Rice, he carried 19 times for 102 yards...Scored 2 4th-quarter TDs at Oregon on 1-yard blasts...Served as the team's No. 3 RB and kickoff return man as a true freshman in 2005...Co-MVP of the Sun Bowl, where he gained 136 yards and 2 TDs on 19 carries against Northwestern...Finished the season with 310 yards and 3 TDs on 52 carries, averaging 6.0 yards an attempt...Returned 11 kickoffs for 175 yards with a long return of 31 yards in 10 games.



HS...Selected Back of the Year and Regional Player of the Year as a senior...Had more than 6,000 yards of total offense for his career...Led Bay Area in rushing with 2,292 yards and 31 TDs as a senior..Lettered 3 years in basketball and in track...Basketball team won 3 league titles and the North Coast Section championship in his senior year.

#68 Jon Cooper, C, Oklahoma, Rookie, HT: 6-2, WT: 291, DOB: 10/1/86

OFF THE FIELD Majored in sociology...Father, Tom Cooper, played football at Missouri from 1972-75...Enjoys snow skiing.

PRO Signed as a rookie free agent on 4/27/09...College teammates with three current Vikings; RB Adrian Peterson, 2009 2nd-Round NFL Draft pick T Phil Loadholt and CB Marcus Walker.

COLLEGE Started 43 career games for one of the nation's top offenses, including 14 starts during his senior season of 2008, when OU was the highest-scoring team in college football's modern era...Named Big 12 Offensive Lineman of the Year by the coaches as a senior in 2008 and helped lead OU's No. 1 nationally-ranked offense to the 2009 BCS National Championship Game...All-Big 12 1st Team by the AP and 2nd-Team by the coaches...started all 14 games at center, snapping to Heisman Trophy-winning OB Sam Bradford...First team All-Big 12 by the Fort Worth *Star-Telegram* as a junior in 2007 and...AP Honorable Mention All-Big 12...Started all 14 games as a true freshman in 2005, earning 2 starts at center before suffering season-ending injury against Texas Tech...Saw action throughout the season at guard...Was not flagged for a penalty as a freshman.

PREP Three-year starter and letterman at Ft. Collins (CO) HS...Named Offensive Player of the Year in the Front Range Conference...Earned team MVP honors as a senior and also played DT...Rated as high as the No. 20 defensive tackle in the country (ESPN.com) and No. 6 center in the nation (Rivals.com).

PREP Lettered in football as a RB/DB Marin (CA) Catholic

#57 Robert Francois, LB, Boston College, Rookie, HT: 6-2, WT: 244, DOB: 5/14/85

OFF THE FIELD Attended prep school in Massachusetts and lived with family members for his senior year of high school...Native of Texas.

PRO Signed as a rookie free agent on 4/27/09.

COLLEGE Played in 52 games his career at Boston College, totaling 201 tackles and 16.5 TFLS...Helped lead BC to consecutive ACC Atlantic Division titles...Started the last 8 games of the 2008 season and was 3rd on the team with 82 tackles and 47 solo stops as a senior...Recorded 9 tackles for a loss, 2 sacks and returned an INT for a TD against Maryland, earning Walter Camp National Defensive Player of the Week recognition...Finished the 2007 season with 39 total tackles...Played in 13 of BC's 14 games as a junior... Played in all 13 games with 7 starts as a sophomore in 2006...Had 52 tackles, including 29 solo stops...Recorded a career-high 14 tackles against BYU in 2006...Played in all 12 games as a redshirt freshman in 2005...Redshirted in 2004.

PREP Earned All-Northeast accolades from Tom Lemming at The Governor's Academy in Massachusetts, a leading national boarding school...All-New England honors as a senior TE/DB...A 2-time All-Independent League 1st-team selection...Team MVP and captain as a senior...Played in the 2004 Massachusetts Shriners Football Classic...Played basketball and ran track, winning the New England Class C 100-meter title in 2003...Prepped at Sterling High in Baytown, TX before moving to Governor's Academy.

#67 Juan Garcia, C, Washington, Rookie, HT: 6-3, WT: 294, DOB: 4-24-84

OFF THE FIELD Winner of UW's Academic Excellence Award in 2006...Majored in American ethnic studies with a minor in diversity.

PRO Signed as a free agent following the 2009 Vikings rookie mini camp on 5/5/2009, attending the camp on a tryout basis... Will compete for roster spot on deep offensive line

COLLEGE A 3-year starter for the Huskies, finished his career with 37 straight starts...Won UW's John P. Angel Lineman of the Year award in both 2007 and 2008...Named team captain as a junior and senior...Earned Honorable Mention All-Pac 10 honors as a senior and was selected to play in the 2009 East-West Shrine Game...Was selected as 2nd-team All-Pac 10 in 2007...Part of a Huskies offensive line that only allowed 19 sacks in 12 games in 2006...Named UW's Pepsi Player of the Week after Oregon game in 2006...Sat out all of 2004 and 2005 with a leg and ankle injury suffered in 2004 spring practices...Redshirted in 2003.

PREP Was an All-State lineman at Eisenhower (Wa.) High... Named All-Big 9 on offense and defense as a senior and was named Big 9 Offensive Lineman of the Year...Selected as an Honorable Mention to the *Tacoma News Tribune's* 2003 Northwest Nuggets team of top football recruits...Named to the *PrepStar* All-West Region team...Competed in shot put for Eisenhower.

#6 Sean Glennon, QB, Virginia Tech, Rookie, HT: 6-4, WT: 220, DOB: 9/5/85

OFF THE FIELD Younger brother, Mike, plays QB at North Carolina State...Majored in finance at Virginia Tech.

PRO Signed as a rookie free agent on 4/27/09...Was recruited by and played under current Vikings QB Coach Kevin Rogers at Virginia Tech.

COLLEGE Led the Hokies to back-to-back ACC

Championships in 2007 and 2008, leading to consecutive appearances in the FedEx Orange Bowl...Compiled an 18-8 record as a starter ... Finished his career ranked 5th in passing yards (4,867) and 6th in total offense (4,695) in Virginia Tech history ... Completed 386-of-656-passes for 4,867 yards, 28 TDs and 11 INTs in 4 years at VT...MVP of the 2007 ACC Championship game after tossing 3 TD passes in Tech's win against Boston College...Threw an INT in each of Tech's opening 2 games, then went 149 consecutive passes until being intercepted for just the 3rd time during the ACC title game against BC...2nd in the ACC in pass efficiency...Completed 143-of-235 passes (60.9 percent) for 1,796 yards, 12 TDs and 5 TDs as a junior in 2007...Started at Georgia Tech and completed 22-of-32 passes for 296 yards and 2 TDs, and rushed for another...Passed for a TD against Kansas in the Orange Bowl., Hit on 170-of-302 passes for 2,191 vards and 11 TDs as a sophomore in 2006...Six of his 11 TD passes covered 47 yards or more...Passed for a career-high 339 yards in a losing cause against Georgia Tech and tied a school record with 53 pass attempts, completing 27...Redshirted in 2005...Won Iron Hokie honors during spring strength and conditioning tests... Played in 4 games as a true freshman, completing 8-of-11 passes for 137 vards and 2 TDs.

PREP Was named the District of Columbia Metropolitan Player of the Year for 2003 as he led Westfield High in Fairfax, VA, to the Virginia AAA Group 6 state championship as a senior...Passed for 1,840 yards with 26 TDs and only 4 INTs his senior year... Earned All-America honors from both SuperPrep and PrepStar... Accumulated over 4,800 yards passing during his career... Ranked 7th all-time in the Virginia High School League in career TD passes with 67 against only 11 INTs.

#44 De'von Hall, S, Utah State, Rookie, HT: 6-3, WT: 212, DOB: 9/8/87

OFF THE FIELD Majored in exercise science.

PRO Signed as an undrafted rookie free agent on 4/27/09... Joins a talented defensive secondary, featuring 2009 Pro Bowler Antoine Winfield...Will compete for time on special teams and defense.

COLLEGE Began his Utah State tenure as a WR, moving to LB and then DB as a senior...Selected to play in the East-West Shrine game after his senior season...Finished his career with 128 tackles, 11.5 TFLs, 2 sacks, 4 INTs, 4 FRs, and 13 passes defensed...Notched 72 tackles (33 solo) as a senior, with 2 TFLs and a sack in his 1st season as a safety...Recorded 69 tackles as a junior and posted career-best 11 tackles in a game twice... Returned an INT 38 yards for a score at Wyoming for the Aggies' only defensive TD in 2007...Started 10 of 11 games a sophomore and finished 3rd on the team with 68 tackles...Recovered 3 fumbles in 2006, including 1 he returned 64 yards for a TD against Boise State...Started 6 games, including the opening 2 and final 4 contests as a freshman in 2005, posting 44 tackles.

PREP A 4-year letter winner at Cleveland High in California... Named team MVP and 1st-team All-League as a QB his senior season...Played QB, WR, OLB, and DB as a prep athlete.

#97 Antoine Holmes, DT, North Carolina St., Rookie, HT: 6-2, WT: 289, DOB: 9/8/87

OFF THE FIELD Majored in sociology...An avid comic book reader and collector.

PRO Versatile player who can play both DT and DE...Will compete for time as a backup on a defensive line that features 3 Pro Bowlers... Joins current Vikings LT Bryant McKinnie as products of the Lackawanna Junior College program.

COLLEGE Junior college transfer, played both DE and DT for NC State...Played in all 13 Wolfpack games as a senior in 2008 and finished the season with 35 tackles (19 solo), 2.0 sacks, and

ranked 3rd on the team with 9.0 TFLs...Blocked a FG in the 2008 PapaJohns.com Bowl Game vs. Rutgers...Started the opening 7 games of his junior season in 2007 at DE, before missing 3 games and then returning for the final 2 contests at DT... Tallied 20 tackles (16 solo), 4 TFLs and 3 sacks in his 1st year at NC State in 2007...Played at Lackawanna (PA) Junior College in 2005 in 2006...Named Northeast Conference Defensive Player of the Year, 1st-Team All-American by the National Junior College at Athletic Association, 2nd-Team All-American by JC Grid-Wire and 1st-Team All-Northeast Conference in 2006.

PREP Standout in football and basketball at Yorktown High in Williamsburg, VA.

#42 Ian Johnson, RB, Boise State, Rookie, HT: 5-11, WT: 212, DOB: 10/10/86

OFF THE FIELD Majored in general business management, graduating in December 2008...Proposed to his wife, Chrissy, a BSU cheerleader, in a famous scene at the end of the dramatic Fiesta Bowl win over Oklahoma as a sophomore during the 2006 season...Worked as a plumber and in construction management during his collegiate career...Accomplished musician who plays trombone and is learning the piano...Interested in a career in football operations or coaching following his playing days.

PRO Will compete for time and learn the NFL game in a talented backfield that features a pair of 1,000-yard rushers with Adrian Peterson and Chester Taylor...Joins college teammate Vinny Perretta as a 2009 rookie free agent with the Vikings...Is 1 of 2 rookie free agent RBs the Vikings signed for 2009.

COLLEGE Ended his collegiate career with the school record in rushing TDs with 58 and broke WAC record formerly held by Marshall Faulk with 57 TDs...Ranks 2nd in BSU history with 4,183 career rushing yards...Ranks 3rd in school history with 16 career 100-yard rushing games, 3rd in all-purpose yards with 4,952 yards, 4th in rushing attempts with 745 and 4th in scoring with 356 points...Ended career with a 5.6-yard rushing average...Had consecutive 1,000-yard rushing campaigns with 1,713 in 2006 and 1,041 in 2007...Led NCAA in scoring with 25 TDs as a sophomore in 2006 and ranked 2nd in the nation with 142.83 rushing yards per game...Set school record with 1,713 rushing yards in 2006 and ranked 4th in the nation...Tied BSU singlegame record with 5 TDs against Oregon State in 2006...Finished 8th in Heisman Trophy voting in 2006 when Ohio State QB Troy Smith won the award...Named 1st-Team All-WAC in 2006 and 2007 and earned 2nd-Team All-WAC honors in 2008...Was a 3rd-Team All-America by Associated Press in 2006...Semifinalist for 2006 Doak Walker Award...Ran for career-best 240 yards against Oregon State as a sophomore, the 3rd-best total in school history...Ran for 100 yards and a TD on 24 rushing attempts and scored famous 2-point conversion on Statue-of-Liberty play in OT to upset Oklahoma 43-42 in Fiesta Bowl at end of 2006 season... Redshirted in 2004.

PREP Standout at Damien High in La Verne, CA...Ran for over 3,600 yards and scored 45 rushing TDs during high school career...Named Inland Valley Offensive Player of the Year and CIF Division II 1st-Team all-league as a senior...Sprinter on track team.

#67 Tremaine Johnson, DT, Louisiana State, Rookie, HT: 6-2, WT: 285, DOB: 9/26/85

OFF THE FIELD Majored in general studies with concentrations in African-American studies, communication studies and sports studies...Graduated from LSU in December 2008.

PRO Signed by Vikings as a rookie free agent on 4/27/09... Looks to add depth to a defensive line that features Pro Bowlers Pat Williams, Kevin Williams, and Jared Allen...Coached in his freshman season as LSU by current Vikings defensive line coach, Karl Dunbar. **COLLEGE** Played in all 13 games as a senior in 2008, including the Chick-Fil-A Bowl vs. Georgia Tech, and recorded his only 2 career starts in wins over Appalachian State and North Texas... Ended his college career with 43 tackles (15 solo), 7 TFLs, and 4.5 sacks...Received the Tigers' Most Improved Award following 2008 spring practices...Played behind future NFL'ers Melvin Oliver, Chase Pittman, and Glenn Dorsey in the defensive line rotation during the 2005-2007 seasons...Primary backup to 2009 1st-Round pick Tyson Jackson in 2007...Appeared in 13 of LSU's 14 games with 11 tackles and 1 sack in 2007...Part of an LSU defense that only allowed 242.2 yards per game and 12.6 points per game in 2006, appearing in 10 games...Appeared in 9 games a redshirt freshman in 2005 and tallied 7 tackles, 2 for a loss, and 1 sack in an OT win over Alabama .

PREP Standout at Galena Park High in Galena Park, TX...Rated the No.16 DE coming out of high school by Collegefootballnews. com and No.21 by ESPN.com.

#78 Andy Kemp, G, Wisconsin, Rookie, HT: 6-5, WT: 313, DOB: 3/12/87

OFF THE FIELD 3-time Academic All-Big 10 selection (2006-2008)...Enjoys hunting and fishing...Majored in sociology.

PRO Signed as a rookie free agent on 4/27/09...Looks to add depth to a Vikings offensive line that paved the way for the NFL's rushing king Adrian Peterson in 2008...Coached during freshman year at Wisconsin by current Vikings coach, Jim Hueber and while Vikings Special Teams Coordinator Brian Murphy was on Badgers staff...Joins college teammate K Taylor Mehlhaff on the 2009 Vikings roster.

COLLEGE Started 36 games out of 37 career contests with the Badgers, becoming a full-time starter as a sophomore...Led Badgers to bowl games in each of his 4 seasons in Madison.. Key contributor to a Badger offense that averaged over 28.0 points per game in all 4 of his seasons...Paved the way for Wisconsin's offense to average over 400 yards of total offense in consecutive years (2007-2008) for the 1st time since 1993-1994. as the Badgers had 1,000-yard rushers in 2005, 2006 and 2007... Earned consensus 2nd-Team All-Big Ten honors as a senior as the Badgers offense led the Big Ten and ranked 14th in the nation in rushing offense, averaging 212.0 yards per game...Paved the way for Wisconsin to rush for over 400 vards on 2 occasions in 2008...Named the Wayne Souza Coaches Appreciation Award co-winner in 2008...Led the Badgers to the Outback Bowl vs. Tennessee in 2007, as the team averaged 200.8 yards-per-game rushing and RB P.J. Hill who rushed for over 1,200 yards... Started all 13 games as a sophomore in 2006, clearing the way for Hill to rush for over 1,500 yards...Saw action in the Temple game as a true freshman in 2005.

PREP Rated the No. 3 ranked player in Wisconsin and 1 of the top-25 offensive linemen in the nation by Rivals.com as a senior at Menasha High...Named the 2004 Gatorade Wisconsin Player of the Year and to the Wisconsin Football Coaches Association All-State team...Twice named 1st-team All-Conference on offense and 2nd-team on defense...Was named Menasha High's team MVP after his sophomore, junior and senior seasons, and was named captain as a senior...Honor roll student all 4 years.

#72 Bobby Lepori, T, Fresno State, Rookie, HT: 6-4, WT: 297, DOB: 9/27/85 OFF THE FIELD Majored in business at Fresno State.

PRO Signed by Vikings as a rookie free agent on 4/27/09... Teammates at Fresno State with Vikings CB Marcus McCauley and joins WR Bernard Berrian as former Bulldogs on the roster.

COLLEGE Was a full-time starter his final 3 seasons with the Bulldogs...Named 1st-Team All-WAC as a senior by league coaches...Started 33 of the 39 games he played during career... Helped Fresno advance to 3 bowl games during his tenure, playing in the Liberty Bowl, Humanitarian Bowl and New Mexico Bowl to cap his Bulldog career...Changed commitment from Nevada to Fresno State entering his freshman year...Redshirted in 2004.

PREP A 2-time lineman of the year for the state at Bishop Manogue High School in Reno, NV...Twice named All-State.

#14 Nick Moore, WR, Toledo, Rookie, HT: 6-2, WT: 186, DOB: 6/25/86

OFF THE FIELD Brother is Toledo all-time leading receiver and New Orleans Saints WR Lance Moore...Majored in individualized studies and earned degree in spring 2009...Father is a karate instructor and Nick studied under him from age 3-12, earning his black belt at age 11...Avid ping pong player...Cousin of former Green Bay Packers and Ohio State DB Gary Berry.

PRO Signed by Vikings as a rookie free agent on 4/27/09...Will compete for roster spot at WR and on special teams in a deep receiving corps...Shares the same alma mater, Toledo, as Vikings RB Chester Taylor.

COLLEGE Ended Toledo career ranked 4th in Rockets history with 182 receptions, trailing his brother for the school record... Twice named All-MAC...Hauled in 138 catches in his final 2 collegiate seasons, catching 60 as a junior and 78 as a senior...Led Toledo with 78 catches as a senior in 2008 and was 2nd on club as a junior...Ranked 5th in the MAC as a senior with 78 receptions... Helped engineer an upset win for the Rockets over Michigan in 2008 when he had a career-best 20 catches in the 13-10 victory... Earned MAC West Division Offensive Player of the Week for performance against Michigan...Caught career-best 3 TDs against Northern Illinois as a junior in a 70-21 Toledo win...Ranked 4th on team as a sophomore with 20 catches...As a redshirt freshman in 2005 started 10 of the 11 games he played...Ranked 4th on team with 24 catches...Helped Toledo to win over Texas-El Paso is GMAC Bowl as in 2005.

PREP Helped Westerville (OH) South High School squad to a 10-1 mark as a senior and was named team MVP...Earned spot in Ohio-Pennsylvania Big 33 all-star game...Competed in state track meet as a long jumper...Standout basketball player ranked among Ohio's top players.

#15 Vinny Perretta, WR, Boise State, Rookie, HT: 5-9, WT: 186, DOB: 10-14-85

OFF THE FIELD Majored in history, earning his degree in December 2008...Twice earned Academic All-WAC during his Boise State days...Father, Ralph, played offensive line for San Diego Chargers from 1975-80...Interested in a career working in



the NFL at the team level...Avid golfer.

PRO Signed by Vikings as a rookie free agent on 4/27/09...Joins fellow Boise State standout RB lan Johnson in the Vikings rookie free agent class...Will compete as a WR and on special teams.

COLLEGE Helped Boise State earn notice on the national scene, winning the Fiesta Bowl over Oklahoma to cap the 2006 season and posting an undefeated 12-0 regular season mark as a senior in 2008...Played in 43 career games...Played in final collegiate game against TCU in Poinsettia Bowl in his hometown of San Diego...Earned Denny Erickson "Valor" Award as a senior for his dedication to the Boise program...Missed all but 4 games as a junior with shoulder injury...Averaged 16.1 yards per catch as a senior ...Ran for career-beit 316 yards as a sophornore on career-high 55 carries and scored career-high 3 rushing TDs... Versatile athlete that threw a pair of TD passes during his career, including the memorable one in Fiesta Bowl win over OU that set up teammate lan Johnson's game-winning 2-point conversion...

PREP Honor roll student at La Costa Canyon High in Encinitas, CA...Named team's offensive MVP as a senior...A 2-time All-Avocado League choice...Competed in track and field...Played in Alex Spanos San Diego All-Star Game as a senior...Gained 1,000+ yards of total offense as a senior...High school QB was future San Diego State standout Kevin O'Donnell.

#66 Nick Urban, G, Winona State, Rookie, HT: 6-4, WT: 309, DOB: 4-22-86

OFF THE FIELD Garnered national recognition following his signing with the team after rookie mini-camp, where he was a free agent tryout invite...Urban continued to work as a cashier at Target even after he signed, stating that he owed it to the company, which had given him a flexible work schedule while preparing for a professional football career...Majored in secondary education and has aspirations of becoming a teacher and coach following his playing career...Played collegiately at in-state Division II Winona State.

PRO Signed as a rookie free agent on 5/5/09...Attended Northern Sun Conference media day at Vikings training camp in summer 2008.

COLLEGE Named Winona State Male Athlete of the Year as a senior...Earned NCAA Division II All-America status by 5 organizations and publications, as well as being named First Team All-Region and First Team All-NSIC...Invited to play in the Cactus Bowl, a game that features the best Division II football players in the naiton...During WSU career the Warriors played in Division II playoffs 3 times and won a pair of Northern Sun Conference titles...Played in 11 games in 2005 as a true freshman.

PREP Two-time all-conference selection on offense and defense at Central High School in Brookfield, WI.

#89 Nick Walker, TE, Alabama, Rookie, HT: 6-4, WT: 253, DOB: 11-17-85

OFF THE FIELD Earned degree in human environmental science from Alabama in December 2008...Avid movie buff in his free time...Interested in an investment banking career following football...Native of Brundidge, AL, joining only QB Tarvaris Jackson on the Vikings roster as natives of Alabama.

PRO Signed by Vikings as a rookie free agent on 4/27/09...Joins a large contingent of SEC rookies competing for roster spots with the Vikings in 2009.

COLLEGE Durable player who started 36 of the 52 career games he suited up for the Crimson Tide...Matched Alabama school record by playing in all 52 games during his career... Played in a bowl game each of his 4 years and had a pair of 10-2 seasons in his tenure, as a freshman and again as a senior...

Played his freshman and sophomore season under current NFL assistant Mike Shula and as a junior and senior for Nick Saban, former Miami Dolphins head coach...As a senior, earned the Tide's Unsung Hero Award...Enjoyed career-best season as a senior when he ranked 2nd on team with 32 catches for 324 yards with 2 TDs...Posted career-highs against Clemson as a senior with 7 catches and 67 yards receiving ... Hauled in career-long 40-yard pass against Mississippi...Helped Tide start 12-0 as a senior and advanced to SEC title game against Florida...Played in Sugar Bowl against Utah in his final collegiate game...Had most catches by an Alabama TE since Lamonde Russell in 1989... Opened all 13 games at TE as a junior and caught 2 TDs...Had 4 catches for 38 yards in Independence Bowl win over Colorado... Hauled in 1st career TD as a sophomore with a 1-yard catch in OT against Arkansas...Played in all 12 games as a true freshman and started 11.

PREP Guided Pike County (AL) High to the Class 3A state title as a senior...Named All-State and All-County as a senior with 67 catches and over 1,000 yards receiving ... All-State honoree as a junior...High school teammates with Vanderbilt QB Chris Nickson...Played basketball as a prep.

#13 Bobby Williams, WR, North Alabama, Rookie, HT: 6-2, WT: 194, DOB: 11-26-85

OFF THE FIELD Majored in physical education...Aspires to a career as a high school teacher and coach following his football career...Cousin of NFL WR Jabar Gaffney, who has played with Houston, New England and Denver...Avid basketball player...Is a Viking for the 2nd time, having prepped for the Jacksonville Raines High Vikings.

PRO Joined Vikings on 6/2/09 as a rookie free agent ... Will compete with solid group of Vikings WRs for a roster spot...Attended workout camp with Jacksonville Jaguars during 2009 offseason.

COLLEGE Played senior season at Division II North Alabama... Transferred after his junior year from Middle Tennessee State to North Alabama...Helped North Alabama win the Gulf South Conference title and advance to the 2nd round of the Division II playoffs...Played in Motor City Bowl against Central Michigan following his sophomore season at MTSU...Had career-best 50 catches in 2008 at North Alabama and career-high 4 TDs...Hauled in 8 career TDs as a collegiate WR, posting 3 in 2007 at Middle Tennessee...Had a pair of 100-yard games in 2008, going for 127 on 6 catches against Harding and caught 5 passes for 121 yards vs. Henderson State, including career-high 2 TDs...Hauled in 7 passes for 71 vards at Maryland in 2006, his best game during his Middle Tennessee days...During his junior season in 2007, caught TD passes at Louisville, vs. Virginia and vs. Florida International... Played 1st career college game in opener at Alabama in 2005.

PREP Part of a pair of Class 5A state titles in basketball at Raines High in Jacksonville, FL ... Played on perennial state playoffbound football teams at Raines...Named All-Conference and named Raines' top WR as a junior and senior.



Colt Anderson



Sean Glennon



Kahlil Bell



De'von Hall



Jon Cooper



Antoine Holmes



Robert Francois



lan Johnson



Tremaine Johnson



Andy Kemp



Nick Walker





Bobby Williams



Nick Moore



Vinny Perretta



Nick Urban





2009 VIKINGS ROSTER

Name Pos H With Birthdate Exp College H9 Homstown Acquired 2. Sage Rosentifish DB 6-3. 213. 17/85 2. Southern Califorma Strewgont, I.A. DS average 3. Crints Kiuwe P. 6-4. 220. 95/85 A. Nationans State Manotos, CA. Virginia Tech Dette:Virginia Tech Dette:	LUL	J VININOJ N	UJI	511						
3. Topic Methinal K. 6-10. 164. 827:65 2. Visconsin Apprice 50. 74. 99. 6-2. 215. 216. 216. 216. 216. 216. 216. 216. 216. 216. 216. 216. 216. 216. 217. 217. 217. 217. 217. 217. 217. 217. 217. 217. 217. 217. 217. 217. 217. 217. 217. 217. 217. 217. 217. 217. 217. 217. 217. 217. 217. 217. 217. 217. 217. 217. 217. 217. 217. 217. 217. 217. 217. 217. 217. 217. 217. 217. 217. 217. 217. 217. 217. 217. 217. 217. 217. 217. 217. 217. 217. 217. 217. 217. 217. 217. 217. 217. 217.	No.	Name	Pos	Ht	Wt	Birthdate	Exp	College	HS Hometown	Acquired
 John David Booty	2		UB	6-4	225	3/b//8	9	Iowa State		I (HOU) 'U9
5. Oths Kluwe P 6.4 2215. 1/22/4/81 S. UCLA Los Alamintos, CA. W (Sa) 02 B. Ryan Longvell. K. 6.0. 200. 6/16/4 3. Cattornia. Dentroville. Mort Davies Dentroville. Mort Davies Dentroville. Dentroville. <td>3 1</td> <td>Iohn David Booty</td> <td>n OB</td> <td></td> <td>104 212</td> <td>0/20/00</td> <td>Z 2</td> <td>Southern California</td> <td>Shraveport IA</td> <td> FA U9 D5a '08</td>	3 1	Iohn David Booty	n OB		104 212	0/20/00	Z 2	Southern California	Shraveport IA	FA U9 D5a '08
6. Sean Glemon 0.08 6.4. 222. 9/5/85 R. Virginia Tech. Centrollie, VA. PA D9 1. Jaymar Longvell K. 6.6. 222. 4/2183 4. Abbara State Montgomery, M. LD2 to 60 1. Jaymar Jongvell K. 6.6. 222. 4/2183 4. Montgomery, M. D10 1. Jaymar Jongvell K. 6.6. 22. 5. Kinkawa Montgomery, M. D10 1. Jaymar Jongvell K. 6.6. 2. 8.6. 6.6. Centroling Abbara Jaymar Jongvell Jaymar Jongvelll Jaymar Jongvell Jaym	5	Chris Kluwe		6-4	215	12/24/81	2	LICLA	Los Alamitos CA	W (Sea) '05
Tomarais Jackson OB 6-2. 225. 4/21/83 4. Alabama State Montgomery, AL DC 06 11 Jaynar Johnson WR 6-0. 2006. Alford 1. Jackson State Gary, IN. DD 05 05 06 06 06 06 06 06 06 06 06 06 06 06 06 06 06 06 06 06 06 06 06 06 06 06 06 06 06 06 06 06 06 06 06 06 06 06 06 06 06 07 07 08 06 07 07 08 06 07 07 08 06 07 07 08 08 08 08 08 08 08 08 08 08 08 08 08 08 08 08 08 08 08 08 08 08 08	6	Sean Glennon	OB	6-4	220	9/5/85	R	Virginia Tech	Centreville VA	FΔ ÌOQ ĺ
B. Paya Longwell K. 6-0. 7/6. 7/1084 1. Jakarca Antono WE 6-0. 7/6. 7/1084 1. Jakarca Antono WE 7/1084 1. Jakarca Antono WE 1.01 109 12. Perry Harvin WE 5-11. 1.62 5. Jinove WE 5. Jinove FA 109 Jinove FA 108 Jinove Jinove FA Jinove Jinove Jinove Jinove Jinove Jinove <	7	Tarvaris Jackson	OB	6-2	225	4/21/83	4	Alahama State	Montgomery Al	D2c '06
12. Percy Harvin WR 6-11 844 5/28/88 R. Florida Virigina Beach, VA. D1 09 14. Mick Moore WR 6-2. 194. 1/26/85 R. North Alabama FA 09 14. Mick Moore WR 6-2. 186. 5/27/86 R. Foldes R. Foldes R. 5/27/87 A 7/27 7/27 R Foldes R. 5/27/87 R Foldes R Foldes R 5/27 7/27 Foldes R Foldes R Foldes R Foldes R Foldes	8	Ryan Longwell	K	6-0	200	8/16/74	13	California	Bend, OR	UFA (GB) '06
13. Bobby Williams. WPI. 6-2. 1941/26/85 R. North Abbarna Jacksonville, FL. FA 09 15. Jinny Perretta WPI. 5-486610/14/85 R. Boles State Enclark CA FA 09 15. Jinny Perretta WPI. 5-486810/14/85 R. Boles State Enclark FA 09 19. Bobby Wade WPI. 5-10868202310/16/81 A Northern Iowa Lanham, MD UFA (Env) 21. Marcus McCauley. CB 6-1202310/16/81 A Northern Iowa FL auderdrafe L WFA (FK) 22. Benny SpapCB 5-990010/28/36 L Okahoma Sna Antonio, TK	11	Jaymar Johnson	WR	. 6-0	176	7/10/84	1	Jackson State	Gary, IN	D6b '08
14 Mick Moore WRR 6-2 186. (25:66 R. Toteldo Westerville, OH FA '09 16 Glenn Holt WRR 6-1	12	Percy Harvin	WR	. 5-11	184		<u>R</u>	Florida	Virginia Beach, VA	D1 '09
15 Umny Perretta WR 5-9 186. 101/485 R. Bobby Design of the second seco	13	Bobby Williams	WK	. 6-2	194	11/26/85	K	North Alabama	Jacksonville, FL	FA '09
16. Bien Holt WR 6-4 202 97/86 South Carolina. Gaffney, SC. D2 D7 19. Bobby Wade WR 5-10. 186. South Carolina. Gaffney, SC. D2 D7 19. Bobby Wade WR 5-10. 106. Margiaw MD. UPA (Cin) '12 20. Marcus MCCauley, CB. 6-1. 203. Nontrien Inova. FL suberchait, FL. D4 (Cin V)'12 21. Marcus Walker CB. 5-11. 197. South Carolina. Arkanas State Rison, AR. D2 '08 24. Marcus Walker CB. 5-10. 182. Arkanas State Rison, AR. D2 '08 25. Jyreil Johnson. S. 6-10. 182. Arkanas State Rison, AR. D2 '08 26. Arkanas State Rison, AR. D2 '08 D2 '08 D2 '08 D2 '08 D3 '08 D4 '08 D4 '08 D4 '08	14	Vinny Perretta		0-2	100 186	10/11/1/25	n D	Roice State	Encitae CA	FA 09 FA '00
18. Solthey Rice WR 6-4 202 9/186 3. South Carolina Gaffney, SC D2 '0' rol 10. Madeieu Williams S. 6-1 203 9/1874 S. Fresno State Sacramento, CA. D3 '0' rol 12. Marcus McCalley, CB. 6-1 203 9/1874 Sacramento, CA. D3 '0' rol 24. Marcus Mclarey, CB. 5-11 10' rol Scate Nator, N. FA '0B 24. Marcus Waler CB. 5-11 10' rol Scate Akon, N. FA '0B 25. Jyrel Johnson, S. 6-0 20' rol Akon, A. D2' rol FA '0B 26. Antrian Peterson, RB. 5-11 27' 27' R8. Toldedo River Rouge, M. UPA' (Bu') 20. Astor Allenterson, RB. 5-10 200 Scate D' '0' rol Scate D' '0' rol D' '0' rol Scate CB '0' rol Scate D' '0' rol Scate D' '0' rol Scate D	16	Glenn Holt		6-1	100	7/31/8/	n 1	Kentucky	Miami Fl	FA 09 FΔ (Cin) '09
19. Bobby Wade WR 5-10. 168. 2/25/81 7. Arizona Pheenk, AZ UFA (Em) 21. Marcus McCauley, CB. 6-1. 203. 0/18/81 6. Marcus McCauley, CB. 6-1. 203. 0/18/81 6. Northern Inova. FL Lauderdale, FL. UFA (Gr V) 22. Benny Sapp. CB. 5-9. 190. Northern Inova. FL Lauderdale, FL. FA 00 23. Addrian Peterson. CB. 5-11. 151. 5/28/86 1. Okahoma Water, KA. FA 00 24. Articas Winfield CB. 5-10. 162. 3/27/85 Northern Inova. Water, FL Anon. FA 00 29. Chester Taylor RB. 6-11. 217. 3/21/86 Northern Inova. R. Advara Peterson. R. FA 00 TA 16/18/19/19/19/19/19/19/19/19/19/19/19/19/19/	18	Sidney Rice	W/R	6-4	202	0/1/86	3	South Carolina	Gaffney SC	D2 '07
22 Bering Sapp. CB 5-9 110 172/183 6 Northern Iowa FL Lauderdale, FL DFA 20 06 24 Marcus Walker CB 6-10 203 1171182 A Texal San Antonio, TX DFA 20 20 20 20 20 20 20 20 20 20 20 20 20 20 20 20 20 20 20 20 20 20 20 20 20 20 20 20 20 20 20 20 20 20 20 20 20 20 20 20 20 20 20 20 20 20 20 20 20 20 20 20 20 20 20 20 20 20 20 20 20 20 20 20 20 20 20 20 20 20 20 20 20 20 20 20 20	19	Bobby Wade	WR	. 5-10	186	2/25/81	7	Arizona	Phoenix. AZ	UFA (Tenn) '07
22 Bering Sapp. CB 5-9 110 172/183 6 Northern Iowa FL Lauderdale, FL DFA 20 06 24 Marcus Walker CB 6-10 203 1171182 A Texal San Antonio, TX DFA 20 20 20 20 20 20 20 20 20 20 20 20 20 20 20 20 20 20 20 20 20 20 20 20 20 20 20 20 20 20 20 20 20 20 20 20 20 20 20 20 20 20 20 20 20 20 20 20 20 20 20 20 20 20 20 20 20 20 20 20 20 20 20 20 20 20 20 20 20 20 20 20 20 20 20 20 20	20	Madieu Williams	S	. 6-1	203	10/18/81	6	Maryland	Lanham, MD	UFA (Cin) '08
22	21	Marcus McCauley	CB	. 6-1	203	9/3/83	3	Fresno State	Sacramento, CA	D3 '07 É
24Marcus Walker CB 5-11191 5/2366 10klahoma Maco, TX FA '08 25Tyrell Johnson S. 6-0 207.5/19/85 Arkanass State Rison, AR	22	Benny Sapp	СВ	. 5-9	190	1/20/81	6	Northern Iowa	Ft. Lauderdale. FL	UFA (KC) '08
25 Tyrell Johnson S. 6-0. 207. 5/19/85 2. Arkansas State Rison, AR. U2 08 26 Antoine Winfeld CS 5-10 182. 3/12/85 1. Autigers F1. Lauderdale, FA 08 28 Adrian Peterson RS 5-11 217 3/27.9 8.<.	23	Cedric Griffin	CB	. 6-0	203	11/11/82	4	Texas	San Antonio, TX	D2a '06
27. Derrick Roberson CB -510. 182.	24	Marcus Walker	CB	. 5-11	191	5/23/86	1	Oklahoma	Waco, TX	FA '08
27. Derrick Roberson CB -510. 182.	25	Iyrell Johnson		6-0	207	5/19/85	2	Arkansas State	Rison, AR	D2 '08
28. Adrian Peterson RB. 6-1. 217. 3/2/1/85 3. Oklahoma Pelestine, TX. D1 '07. 30. Asher Allen CB. 5-9. 194. 1/2/2/88 R. Georgia Tucker, GA. D3 '09 31. Aard Paymah. CB. 6-0. 160. 1/12/98.2 4. Washington State. Outver City, CA. LFA (Den). 32. Ameras Sanford S. 5-10. 200. 2/2/85 1. Iova. Moorestown, NJ. FA '09 33. Lamarca Sanford S. 5-11. 200. 2/2/85 1. Iova. Moorestown, NJ. FA '09 37. Eric Frampton S. 5-11. 200. 2/2/85 2. Washington State. Son Jose, Call (De,	26	Antoine Winfield	B	. 5-9	180	6/24/77	11	Unio State	AKron, UH	UFA (BUT) '04
29. Chester Taylor RB. 5-11 213. 9/22/79 8. Toledo Referring IIII (FA (Ball)) 20. Astarl Paymah. CB. 6-0. 195. 11/12/982 4. Washington State Culver Cirl, VA. IFA (Den) 21. Matemia Broughton. R6. 6-0. 26. 71.09 3. Jamarca Sanford . S. 71.09 3. Jamarca Sanford . S. 71.09 70.99 3. Jamarca Sanford . S. 71.00 8. Avaington State . San Anselmo, CA FA '09 32. Attain Hubell RB. 5-11.202. 27.08 R. Washington State . San Anselmo, CA FA '08 30. Jim Kleinsasser . TE. 6-3.272. 17.31/77 1. North Dakota . Carrington, ND. D2 '99 31. Charcine Sordon . RB. 5-11.212. 9/07.08 R. Jan Johnson . A '04 4. Kasses . San Dimas, CA . FA '09 A '04 A. Devoin Hube .	27	Adrian Potoroon	UD		102	2/01/05	l	Oklahoma		FA U0
30. Asher Allen CB -59 194 .1/22/88 R. Georgia Tucker, GA CJA 31. Karl Aymah. CB 6-0 26011/4/82 .4 Washington State. Curver City, CA CFA (DB) 32. Jamarca Sanford S. 5-10. 200	20	Chester Taylor	RR	5-11	213	0/22/70	8	Toledo	River Rouge MI	LIFA (Balt) '06
31. Axair Paymah. CB. 6-0. 195. 11/12/982 4. Washington State. Culver Cirit, CA. UFA (0En.) 33. Alabert Young RB. 6-0. 20.0. R/27/85 R. Mississippi Batesvile, NS. 7. 7.09 34. Albert Young RB. 5-11. 20.0. A/27/85 I. lowa. Moorestown, NJ. FA 108 36. Kahlil Bell RB. 5-11. 20.2. Z/6/84 Awashington State. San Jose, CA. W (Det) '07 38. Mauriahu Tahi. FB. 6-0. 254. 10/30/81 A. Washington State. Domona, CA. FA 108 40. Lin Kleinsasser TE. 6-3. 272. 1/31/17 1. North Dakota. CA: FA 109 41. Charles Gordon CB 5-11.180. 7/18/84 Kassas. Sant IMonica, CA. FA 109 42. Lay other Huicksass. Sant IMonica, CA. FA 109 Sant IMonica, CA. FA 109 44. <t< td=""><td>30</td><td>Asher Allen</td><td>CB</td><td>5-9</td><td>194</td><td>1/22/88</td><td>R</td><td>Georgia</td><td>Tucker GA</td><td>D3 '09</td></t<>	30	Asher Allen	CB	5-9	194	1/22/88	R	Georgia	Tucker GA	D3 '09
32. Almarca Sanford S-510. 200	31	Karl Paymah	CB				4	Washington State	Culver City. CA	UFA (Den.) '09
33. Jamarca Sanford S. 5-10. 200225/SE P. Mississippi Battsville, MS D7 '09 34. Albert Young R.B. 5-11. 2121.0786 R. UCLA San Anseino, CA. FA '09 37. Fric Frampton S. 5-11. 200	32	Nehemiah Broughton	FR	6-0	260	11/4/82	3	Citadel	North Charleston SC	FA '09
37. Eric Frampton S. > 5-11. 256/41. 3. Washington State Songe CA. W (Det) '07. 39. Husain Abdullah S. 6-0. 254. 10/30/81. 4. BVU West Valley City. UT – PS (Cin) '0 39. Husain Abdullah S. 6-0. 272. 1/31/77. 11. North Dakota Carrington, ND. D2 '99 41. Charles Gordon CB. 5-11. 180. North Dakota Carrington, ND. D2 '99 42. Lay Johnson RB. 5-11. 180. North Dakota Carrington, ND. D2 '99 43. Garett Mills TE. 6-1. 2212. J/10/86. R. Bolies State. Saret Mills FA '09 49. Colt Anderson S. 5-10. 194 J/27.86. R. Mortana Burle MT. FA '09 51. Ben Leber LB 6-3. 244 1/17.86. Satas State Vermilion, SD D1 '06 Satas State Vermilion, SD D1 '06 Satas State Vermilion, SD D1 '06 Satas State <td< td=""><td>33</td><td>Jamarca Sanford</td><td>S</td><td>. 5-10</td><td>200</td><td>8/27/85</td><td>R</td><td>Mississippi</td><td>Batesville, MS</td><td> D7 '09</td></td<>	33	Jamarca Sanford	S	. 5-10	200	8/27/85	R	Mississippi	Batesville, MS	D7 '09
37. Eric Frampton S. > 5-11. 256/41. 3. Washington State Songe CA. W (Det) '07. 39. Husain Abdullah S. 6-0. 254. 10/30/81. 4. BVU West Valley City. UT – PS (Cin) '0 39. Husain Abdullah S. 6-0. 272. 1/31/77. 11. North Dakota Carrington, ND. D2 '99 41. Charles Gordon CB. 5-11. 180. North Dakota Carrington, ND. D2 '99 42. Lay Johnson RB. 5-11. 180. North Dakota Carrington, ND. D2 '99 43. Garett Mills TE. 6-1. 2212. J/10/86. R. Bolies State. Saret Mills FA '09 49. Colt Anderson S. 5-10. 194 J/27.86. R. Mortana Burle MT. FA '09 51. Ben Leber LB 6-3. 244 1/17.86. Satas State Vermilion, SD D1 '06 Satas State Vermilion, SD D1 '06 Satas State Vermilion, SD D1 '06 Satas State <td< td=""><td>34</td><td>Albert Young</td><td>RB</td><td>. 5-10</td><td>209</td><td>2/25/85</td><td>1</td><td>lowa</td><td> Moorestown, NJ</td><td> FA '08</td></td<>	34	Albert Young	RB	. 5-10	209	2/25/85	1	lowa	Moorestown, NJ	FA '08
37. Eric Frampton S. > 5-11. 256/41. 3. Washington State Songe CA. W (Det) '07. 39. Husain Abdullah S. 6-0. 254. 10/30/81. 4. BVU West Valley City. UT – PS (Cin) '0 39. Husain Abdullah S. 6-0. 272. 1/31/77. 11. North Dakota Carrington, ND. D2 '99 41. Charles Gordon CB. 5-11. 180. North Dakota Carrington, ND. D2 '99 42. Lay Johnson RB. 5-11. 180. North Dakota Carrington, ND. D2 '99 43. Garett Mills TE. 6-1. 2212. J/10/86. R. Bolies State. Saret Mills FA '09 49. Colt Anderson S. 5-10. 194 J/27.86. R. Mortana Burle MT. FA '09 51. Ben Leber LB 6-3. 244 1/17.86. Satas State Vermilion, SD D1 '06 Satas State Vermilion, SD D1 '06 Satas State Vermilion, SD D1 '06 Satas State <td< td=""><td>36</td><td>Kahlil Bell</td><td>RB</td><td>. 5-11</td><td>212</td><td>12/10/86</td><td> R</td><td> UCLA</td><td>San Anselmo, CA</td><td> FA '09</td></td<>	36	Kahlil Bell	RB	. 5-11	212	12/10/86	R	UCLA	San Anselmo, CA	FA '09
39. Husain Abdullah S. 6-0. 204 Yizri North Dakota Carrington, ND. D2 Y99 41. Charles Gordon. CB. 5-11. 120. Y177 11. North Dakota. CArrington, ND. D2 Y99 42. Lan Johnson. RB. 5-11. 120. Y177 11. North Dakota. San Jimas, CA. FA Y09 44. De'von Hall. S. 6-3. 212. 9/8/87 R. Utah State. San Jimas, CA. FA Y09 45. Garrett Mills. TE. 6-5. 241. 127/718 A. Tutaks. Jimas, Y. FA Y04 49. Cott Anderson S. 5-10. 19/4 10/2/578 R. Montana Bute Her FA Y09 San Jimas, Y14 A. Anaryland. Aberdeen, MD FA Y08 San San Jimas, Y14 San San Jimas, Y14 San San Jimas, Y14 Y14 San San Jimas, Y14 Y14 Y14 Y14 Y	37	Eric Frampton	S	. 5-11	205	2/6/84	3	Washington State	San Jose, CA	W (Det) '07
40. Jim Kleinsasser. TE. 6-3. 272 .1/31/77 .1 North Dakota Carrata Monica, CA. FA '06 41. Charles Gordon. RB 5-11. .212 .9/8/87 R. Lutah State Santa Monica, CA. FA '09 44. De'von Hall. S. 6-3. .212 .9/8/87 R. Lutah State Santa Monica, CA. FA '09 45. Garrett Mills TE. 6-1. .231 .1/2/7/81 S. Texas	38	Naufahu Tahi	FB	. 6-0	254	10/30/81	4	BYU	West Valley City, UT.	PS (Cin) '06
42 Lan Johnson RB 5-11 212 10/10/86 R. Bois State. San Dimas, CA FA '09 44 De'von Hall S. 6-3. 212. 9/8/87 R. Utah State Reseda, CA FA '09 45. Garrett Mills TE 6-1. 235. 10/12/83 4. Tulsa Jeneks, OK W(NE) '07 40. Cult Anderson S. 5-10. 194. 10/25/85 R. Montana Butte, MT FA '09 51. Ben Leber LB 6-3. 244. 17/178 8. Kansas State Vermilion, SD UTA (SD) '1 52. Chad Greenway LB 6-1. 252. 10/8/82 1. Nebraska-Omaha Aberdeen, MD D2 '03 54. Jakper Brinkley B 6-1. 244. 5/14/85 R. Bostin College. Hiphlands, TX. FA '09 56. J. Henderson LB 6-2. 244. 5/14/85 R. Bostin College.	39	Husain Abdullah	<u>§ .</u>	. 6-0	204	7/27/85	2	Washington State	Pomona, CA	FA '08
42. Lan Johnson. RB 5-11 212. 10/10/26 R. Bois State. San Dimas, CA FA '09 44. De'von Hall S. 6-3. 212. 9/8/87 R. Utah State Reseda, CA FA '09 45. Garrett Mills TE 6-1. 235. 10/12/83 4. Tusa. Jenks, OK. W (NE) '07 40. Cult Anderson S. 5-10. 194. 10/25/85 R. Montana Butte, MT FA '09 51. Ben Leber LB 6-3. 244. /17/78 8. Kansas State Vermilion, SD UTA (SD) '1 52. Chad Greenway LB 6-1. 252. 10/8/82 1. Nebraska-Omaha Aberdeen, MD D2 '03 54. Jakper Brinkley B 1. 252. 10/8/82 1. Nebraska-Omaha Abbrideen, MD D2 '03 57. Robort Francois LB 6-2. 244. 5/14/85 R. Bostate Warren oH FA '07 50. Driva Mad	40	Jim Kleinsasser	IE	. 6-3	2/2	1/31///	1]	North Dakota	Carrington, ND	D2 '99
44. De'von Hall S. 6-3. 212. 9/8/87 P. Utah State Peseda, CA. FA '09 45. Garrett Mills TE 6-1. 235. 10/12/83 .4. Tulsa. Jenks, OK. W (NE) '07 46. Cullen Loeffler LS 6-5. 241. 1/27/81 .6. Texas Ingram, TX. FA '04 49. Colt Anderson LB 6-3. 244. 1/2/7/8 Manyland Aberdeen, MD. FA '08 50. Erin Henderson LB 6-3. 244. 12/7/78 8. Kanasa State Wremillion, SD. UTA (SD) '0 52. Chad Greenway LB 6-2. 242. 1/12/83 4. Jowa Mt. Vernon, SD. D1 '06 54. Jasper Brinkley LB 6-1. 252. 7/12/85 R. South Carolina Thomson, GA. D5 '09 55. Kenny Onatolu. LB 6-2. 244. 5/14/85 R. Bootn College. Highlands, TX. FA '09 56. Lay Henderson LB 6-1. 252. 1/10/85 S. South Carolinonia. Marren, OH. FA '07 59. David Herron LB 6-2. 244. 5/14/85 R. Booton College. Highlands, TX. FA '09 61. Martail Burnett. DE	41		B	. 5-11	180	//18/84	4	Kansas	Santa Monica, CA	FA 'Ub
45. Garrett Mills TE 6-1. 235. 10/12/83 -4. Tutsa. Jenaks, OK W (NE) 0Y 46. Cullen Loeffier LS 6-5. 241. 12/27/81 6. Texas Ingram, TX FA 04 50. Erin Henderson LB 6-3. 244. 71/86 Asnass State Vermilion, SD. UFA (SD) 'f 51. Ben Leber LB 6-3. 244. 12/778 & Kansas State Vermilion, SD. DT 06 54. Jasper Brinkley B 6-1. 252. 10/8/82 1. Nebraska-Omaha Aberdeen, MD D2 03 56. J. Hoderson LB 6-1. 245. 5/4/80 7. Maryland Aberdeen, MD D2 03 57. Robert Francois LB 6-1. 229. fA1/84 2. Michigan State Warren, 0H. FA 07 50. Drew Radovich. T. 6-5. 6/20. Southern Caiffornia. Mission Viejo, CA. FA 08	42		KB			10/10/86	K	Boise State		FA U9
49. Colt Anderson S. 5-10194. 10/25/85. R. Montana Butte, MT FA '08 50. Errin Henderson LB 6-3244. 17/1/86. 2. Maryland. Aberdeen, MD FA '08 51. Ben Leber. LB 6-3244. 17/1/285 Maryland. Aberdeen, MD DJ '106 54. Jasper Brinkley LB 6-1252. 17/1/285 R. South Carolina Thomson, GA DD '106 56. L.J. Henderson LB 6-1245. 8/3/80. 7. Maryland. Aberdeen, MD D2 '03 56. J.F. Henderson LB 6-1239. 6/17/84 .2 Michigan State Waren, OH FA '05 59. Heath Farwell LB 6-2244. 5/1/4/81 Southern Califorai. Mission Viejo, CA. FA '08 61. Martal Burnett DE 6-3262. J/0/3/184 2Colorado. Derver, CO. FA '04 62. Brian Daniels	44	De voli nali		0-3 61	ZIZ	10/10/07	n	Utali State	Intestua, CA	FA U9
49. Colt Anderson S. 5-10194. 10/25/85. R. Montana Butte, MT FA '08 50. Errin Henderson LB 6-3244. 17/1/86. 2. Maryland. Aberdeen, MD FA '08 51. Ben Leber. LB 6-3244. 17/1/285 Maryland. Aberdeen, MD DJ '106 54. Jasper Brinkley LB 6-1252. 17/1/285 R. South Carolina Thomson, GA DD '106 56. L.J. Henderson LB 6-1245. 8/3/80. 7. Maryland. Aberdeen, MD D2 '03 56. J.F. Henderson LB 6-1239. 6/17/84 .2 Michigan State Waren, OH FA '05 59. Heath Farwell LB 6-2244. 5/1/4/81 Southern Califorai. Mission Viejo, CA. FA '08 61. Martal Burnett DE 6-3262. J/0/3/184 2Colorado. Derver, CO. FA '04 62. Brian Daniels	45	Cullen Loeffler		6-5	235 241	1/27/81	4 6	Tuisa Tevas	Ingram TX	W (NE) 07 FΔ '04
50. Erin Henderson LB 6-3244. 7/1/86 2	40	Colt Anderson	S	5-10	194	10/25/85	0 R	Montana	Butte MT	FA '09
51 Ben Leber LB 6-3 .244 .1/12/83 .1. lowa Mt. Vernon, SD UFA (SD) 52 .Chad Greenway, LB 6-1 .252 .7/12/85 R. South Carolina Thomson, GA D5 '09 55 .Kenny Onatolu LB 6-1 .252 .7/12/85 R. South Carolina Thomson, GA D5 '09 56 E.J. Henderson LB 6-2 .224 Signad Abayaa Abayaa D2 '03 57 Robert Francois LB 6-2 .234 Signad Abayaa Meren, OH D2 '03 58 David Herron LB 6-0 .235 Signad Mitta Santa Sate Sate Abayaa Sate Sate <t< td=""><td>50</td><td>Erin Henderson</td><td>LB</td><td>. 6-3.</td><td></td><td></td><td>2</td><td>Maryland</td><td>.Aberdeen, MD</td><td> FA '08</td></t<>	50	Erin Henderson	LB	. 6-3.			2	Maryland	.Aberdeen, MD	FA '08
52 Chad Greenway. LB 6-2 .242. .1/12/83 .4	51	Ben Leber	LB	. 6-3		12/7/78	8	Kansas State	Vermillion. SD	UFA (SD) '06
55Kenny Onatolui. LB 6-2. 225. 10/8/82 1Nebraska-Omaha. Papillion, NE. FA '09 56E.J. Henderson. LB 6-1. 245. 8/3/80 7. Maryland. Aberdeen, MD. D2 '03 57. Robert Francois. LB 6-1. 245. 8/3/80 7. Michigan State Warren, 0H FA '09 58. David Herron LB 6-1. 235. Michigan State Warren, 0H FA '05 59. Heatth Farwell LB 6-0. 235. Southern California. Mission Viejo, CA. FA '05 61Drew Radovich. T. 6-5. 262. 1/10/85. Lutah Los Angeles, CA. FA '08 62Ryan Cook. T. 6-6. 328. S/8/83. A. New Mexico. Albuquerque, NM. D2b '06 63Brian Daniels G. 6-4. 303. 10/31/84. 2. Colorado Denver, CO. FA '04 65John Sullivan G. G. 4.4/24/84. R. Washington Yakima, WA. FA '09 67Johnson. DT -	52	Chad Greenway	LB	. 6-2		1/12/83	4	lowa	Mt. Vernon, SD	D1 '06
56 E.J. Henderson. LB 6-1. 245. 8/3/80 T. Maryland. Aberdeen, MD D2 '03 57. Robert Francois. LB 6-2. 244. Michigan State. Warren, OH FA '07 59. Heath Farwell LB 6-0. 235. 12/31/81 San Diego State. Corona, CA. FA '05 60. Drew Radovich. T. 6-5. 305. 6/20/85 2. Southern California. Mission Viejo, CA. FA '08 61. Martail Burnett. DE 6-3. 262. F/3/48 2. Colorado Denver, CO. FA '07 62. Ryan Cook. T. 6-6. 328. A. New Mexico. Albuquerque, MM. D2b '06 63. Brian Daniels. G. 6-4. 303. 10/31/84 2. Colorado Denver, CO. FA '07 64. Anthony Herrera G. 6-4. 303. 8/8/85 2. Notre Dame Old Greenwich, CT. D6a '08 65. Join Sullivan G. 6-4. 304. A/24/84 R.	54	lasner Brinklev	IR	6-1	252	7/12/85	R	South Carolina	Thomson GA	D5 '09
57 Robert Francois LB 6-2 224 5/1/485 R. Boston College. Highlands, TX. FA '09 58 David Herron LB 6-1 239. 6/17/84 2. Michigan State. Warren, 014 FA '05 60 Drew Radovich. T. 6-5. 305. 6/2/085 .2. Southern California. Mission Viejo, CA. FA '05 61 Martail Burnett DE 6-3. 262. .1/10/85 1. Utah Los Angeles, CA. FA '08 62. Ryan Cook. T. 6-6. 328. 5/8/83 4. New Mexico. Albuquerque, NM. D2b '06 63. Brian Daniels G. 6-4. 303. 10/31/84 2. Colorado Denver, CO. FA '04 65. John Sullivan C. 6-4. 304. A/22/86 R. Wiona State Brookfield, Wi FA '09 66. Mick Urban G. 6-2. 295. 9/26/85 R. LSU. Galena Park, TX. FA '09 67. Juan Garcia C.	55	Kenny Onatolu	LB	. 6-2	225	10/8/82	1	Nebraska-Omaha	Papillion, NE	FA '09
58 David Herron LB 6-12396/17/84 2Michigan State. Warren, 0H FA '07 59Heath Farwell LB 6-023512/31/81 5San Diego State. Corna, CAFA '05 60Drew Radovich. T6-53056/20/85 2Southern California. Mission Viejo, CAFA '08 61Martail Burnett. DE 6-32621/10/85 1Utah Los Angeles, CAFA '08 62Ryan Cook. T. 6-63285/8/83 4New Mexico. Albuquerque, IM	56	E.J. Henderson	LB	. 6-1	245	8/3/80	<u>7</u>	Maryland	Aberdeen, MD	D2 '03
61 Martail Burnett DE 6-3262 1/10/85 1Utah Los Angeles, CA FA '08 62 Ryan Cook. T. 6-6328 5/8/83 4New Mexico Albuquerque, IM D2b '06 63 Brian Daniels G 6-4303 10/31/84 2Colorado Denver, CO FA '07 64 Anthony Herrera G 6-4301 8/8/85 2Notre Dame Old Greenwich, CT DEa '08 65 John Garcia C 6-4309 4/22/86 RWinona State Brookfield, WI FA '09 67 Jran Garcia C 6-2294 4/24/84 RWashington Yakima, WA FA '09 67 Tremaine Johnson DT 6-2294 4/24/84 RWashington FA '09 68 Jon Cooper C 6-2291 10/1/86 ROklahoma Fourtain, CO D2 '09 72Bobby Lepori T. 6-8270 -4/3/82 BOklahoma Fourtain, CO D2 '09 72Bobby Lepori <td>57</td> <td>Robert Francois</td> <td>LB</td> <td> 6-2</td> <td>244</td> <td>5/14/85</td> <td> R</td> <td>Boston College</td> <td>Highlands, TX</td> <td> FA '09</td>	57	Robert Francois	LB	6-2	244	5/14/85	R	Boston College	Highlands, TX	FA '09
61 Martail Burnett DE 6-3262 1/10/85 IUtah Los Angeles, CA FA '08 62Ryan Cook. T. 6-6328 5/8/83 ANew Mexico Denver, CO FA '07 63Brian Daniels G 6-4303 10/31/84 2Colorado Denver, CO FA '07 64Anthony Herrera G 6-4301 3/8/85 2Notre Dame Old Greenwich, CT DE0a '08 65John Sullivan C 6-4309 4/22/86 RWinona State Brookfield, WI FA '09 67Juan Garcia C 6-3294 4/24/84 RWashington Yakima, WA FA '09 67Tremaine Johnson DT 6-2285 9/26/85 RLSU Galena Park, TX FA '09 68Jon Cooper C 6-2291 10/1/86 ROklahoma Fourtain, CO D2 '09 72Bobby Lepori T 6-8270 4/3/82 BOklahoma Fourtain, CO D2 '09 73Jimmy Kennedy DT 6-53713 1/11/5/79	58	David Herron	LB	6-1	239	6/17/84	2	Michigan State	Warren, OH	FA '07
61 Martail Burnett DE 6-3262 1/10/85 1Utah Los Angeles, CA FA '08 62 Ryan Cook. T. 6-6328 5/8/83 4New Mexico Albuquerque, IM D2b '06 63 Brian Daniels G 6-4303 10/31/84 2Colorado Denver, CO FA '07 64 Anthony Herrera G 6-4301 8/8/85 2Notre Dame Old Greenwich, CT DEa '08 65 John Garcia C 6-4309 4/22/86 RWinona State Brookfield, WI FA '09 67 Jran Garcia C 6-2294 4/24/84 RWashington Yakima, WA FA '09 67 Tremaine Johnson DT 6-2294 4/24/84 RWashington FA '09 68 Jon Cooper C 6-2291 10/1/86 ROklahoma Fourtain, CO D2 '09 72Bobby Lepori T. 6-8270 -4/3/82 BOklahoma Fourtain, CO D2 '09 72Bobby Lepori <td>59</td> <td>Heath Farwell</td> <td>LB</td> <td></td> <td>235</td> <td>12/31/81</td> <td>5</td> <td>San Diego State</td> <td>Corona, CA</td> <td> FA '05</td>	59	Heath Farwell	LB		235	12/31/81	5	San Diego State	Corona, CA	FA '05
62 Ryan Cook. T 6-6.328.5/8/83 New Mexico. Albuquerque, NM. D2b '06 63 Brian Daniels. G 6-4.303.10/31/84 2Colorado. Denver, CO. FA '07 64 Anthony Herrera. G 6-2.315.6/14/80 E Tennessee Naples, FL FA '04 65 John Sullivan C 6-4.309 Al22/86 RWinona State Brookfield, WI FA '09 66 Mick Urban G 6-2.294 Al22/86 RWashington Yakima, WA FA '09 67 Tremaine Johnson DT 6-2.295 9/26/85 RLSU Galena Park, TX FA '09 68 Jon Cooper C 6-2.291 10/1/86 RA (bahoma Fort Collins, CO FA '09 69 Jared Allen DE 6-6.270 4/3/82 6 Idahoma Fountain, CO D2 '09 72 Bobby Lepori T. 6-4.399 9/27/85 RFresno State Reno, NV FA '09 74 Bryant McKinnie T 6	61	DIEW Rauovicii	I	C-D	305	1/10/05	Z 1	Southern Galilornia		FA UO
63 Brian Daniels G 6-4 .303 .10/31/84 2 .Colorado Denver, CO FA '07 64 Anthony Herrera G 6-2 .315 .6/14/80 .6 .Tennessee Naples, FL .FA '04 65 John Sullivan C .6-4 .309 .4/22/86 R .Winona State Brookfield, WI .FA '09 67 Juan Garcia C .6-3 .294 .4/24/84 R. Washington Yakima, WA .FA '09 67 Juan Garcia C .6-2 .291 .10/1/86 .R. USU Galena Park, TX. .FA '09 68 Jon Cooper C .6-2 .291 .10/1/86 R. Oklahoma Four Collins, CO .FA '09 71 Phil Loadholt T .6-8 .370 .4/3/82 .6 .1dahostate Los Gatos, CA .T (KC) '08 71 Phil Loadholt T .6-8 .370 .7/1/86 R .6 .10/1/85 .1/2/1/80	62	Ryan Cook	DE T	6-6	202 328	5/8/83	1 A	New Mexico	Albuquerque MM	FA 00 D2h '06
65 John Sullivan C 6-4301 .8/8/85 Notre Dame Old Greenwich, CT D6a '08 66 Mick Urban G	63	Brian Daniels	G.	6-4	303	10/31/84		Colorado	Denver CO	FA '07
65 John Sullivan C 6-4301 .8/8/85 Notre Dame Old Greenwich, CT D6a '08 66 Mick Urban G	64	Anthony Herrera		. 6-2.		6/14/80	6	Tennessee	Naples, FL	FA '04
67 Juan Garcia C 6-3294 4/24/84 RWashington Yakima, WAFA '09 67 Tremaine Johnson. DT 62285 R.LSU Galena Park, TXFA '09 68 Jon Cooper C 62281 9/26/85 RLSU Galena Park, TXFA '09 69 Jared Allen DE 6-6270 4/3/82 Laho State Los Gatos, CA T (KC) '08 61 Prili Loadholt T 6-8343	65	John Sullivan		. 6-4	301		2	Notre Dame	Old Greenwich. CT	D6a '08
67 Juan Garcia C 6-3294 4/24/84 RWashington Yakima, WAFA '09 67 Tremaine Johnson. DT 62285 R.LSU Galena Park, TXFA '09 68 Jon Cooper C 62281 9/26/85 RLSU Galena Park, TXFA '09 69 Jared Allen DE 6-6270 4/3/82 Laho State Los Gatos, CA T (KC) '08 61 Prili Loadholt T 6-8343	66	Nick Urban	G	. 6-4	309	4/22/86	R	Winona State	Brookfield, WI	FA '09
68 Jon Cooper C 6-2 291 10/1/86 R. Oklahoma Fort Collins, CO FA '09 69 Jared Allen DE 6-6 270 4/3/82 6. Idaho State Los Gatos, CA T (KC) '08 71 Phil Loadholt T. 6-8 343 1/21/86 R. Oklahoma Fountain, CO D2 '09 72 Bobby Lepori T. 6-4 297 9/27/85 R. Fresno State Reno, NV FA '09 73 Jimmy Kennedy DT 6-5 332 11/15/79 7. Penn State Yonkers, NY FA (Jac) '04 74 D1 '02 75 Chris Clark T. 6-5 313 11/17/7 9. Micinigan FL Lauderdale, FL BFRA (Sea') 78 Andy Kemp G 6-5 313 3/12/87 R. Wisconsin Menasha, WI FA '09 79 ArtisHi cks. G 6-4 325 11/28/78 R. Misconsin Menasha, WI FA '09 704 34 Aundrae (W KT) <td>67</td> <td>Juan Garcia</td> <td>C</td> <td> 6-3</td> <td>294</td> <td>4/24/84</td> <td> R</td> <td>Washington</td> <td>Yakima, WA</td> <td> FA '09</td>	67	Juan Garcia	C	6-3	294	4/24/84	R	Washington	Yakima, WA	FA '09
69Jared Allen DE 6-62704/3/82 6Idaho State Los Gatos, CA T (KC) '08 71Phil Loadholt T. 6-83431/21/86 ROklahoma Fountain, CO D2 '09 72Bobby Lepori. T. 6-4297 9/27/85 RFresno State Reno, NV FA '09 73Jimmy Kennedy DT 6-5320 11/15/79 7Penn State Yonkers, NY FA (Jac) '01' 74Bryant McKinnie T. 6-5335 10/1/85 1Southern Miss. New Orleans, LA FA '08 76Steve Hutchinson G. 6-5313 3/1/2/87 RWisconsin Menasha, WIFA '09 79. ArtisHi cks. G. 6-4335 11/2/878 RMisconsin Menasha, WIFA '09 79. ArtisHi cks. G. 6-4335 11/2/878 RMemphis Jackson, TN T (Phi) '06 83JeffDuga n. FB. 6-4250 6/18/80 TMorgan State Laurel, MD UF4 (NYG) 84. Aundrae Allison WR 6-1186 12/2/84 Sa	67	Tremaine Johnson	DT	. 6-2	285	9/26/85	R	LSU	Galena Park, TX	FA '09
71Phil LoadholtT6-83431/21/86. ROklahomaFountain, CO	68	Jon Cooper	<u>C</u>	. 6-2	291	10/1/86	R	Oklahoma	Fort Collins, CO	FA '09
72 Bobby Lepori. T. 6-4. 297 9/27/85 R. Fresno State Reno, NV. FA '09 73 Jimmy Kennedy. DT 6-5. 332 11/15/79 .7. Penn State Yonkers, NY FA (Jac) '0i 74 Bryant McKinnie T. 6-5. 335 9/23/79 .8. Miami Woodbury, NJ D1 '02 75 Chris Clark T. 6-5. .315 10/1/85 1 Southern Miss. New Orleans, LA FA '08 76 Steve Hutchinson G 6-5. .313 .11/17/7 9. Michigan FL Lauderdale, FL BFRA (Sea) ' 78 Andy Kemp G 6-5. .313 .3/12/87 R. Wisconsin Menasha, WI FA '09 79 ArtisHi cks. G 6-4. .250 .6/18/80 7. Morgan State Laurel, MD UFA (NYG) 82 JeffDuga n. FB 6-4. .258 .4/8/81 . Maryland Diftsburgh, PA. D7 '04 84 Aundrae Allison WR 6-0. .198 .6/25/84 . <td>69</td> <td>Jared Allen</td> <td>DE</td> <td>. 6-6</td> <td>270</td> <td>4/3/82</td> <td>6</td> <td>Idaho State</td> <td>Los Gatos, CA</td> <td> I (KC) '08</td>	69	Jared Allen	DE	. 6-6	270	4/3/82	6	Idaho State	Los Gatos, CA	I (KC) '08
T3Jimmy Kennedy DT 6-5320 11/15/79 Penn State Yonkers, NY FA (Jac) '0' 74Bryant McKinnie T. 6-8335 9/23/79 8Miami Woodbury, NJ D1 '02 75Chris Clark T. 6-8335 9/23/79 8Miami Woodbury, NJ D1 '02 76Chris Clark T. 6-5315 10/1/85 Southern Miss. New Orleans, LA FA '08 76Steve Hutchinson G 6-5313 11/1/177 Michigan FL Lauderdale, FL FFA (Sea)' 78Andy Kemp G 6-5313 11/128/78 RMisconsin Menasha, WI FA' '09 79ArtisHi cks. G 6-4250 11/28/78 RMisconsin Menasha, WI FA' '09 20Darius Reynaud WR 5-9201 2/28/84 Mestonsin Menasha, WI FA' '08 20Darius Reynaud WR 5-9201 2/28/44 Mestonsin, NC	/1	Phil Loadholt	l	. 6-8	343	1/21/86	K	Uklahoma	Fountain, CU	D2 '09
74Bryant McKinnie. T. 6-83359/23/79 .8Miami Woodbury, NJ D1 ¹ 02 75Chris Clark T. 6-5313 .10/1/85 .1Southern Miss. New Orleans, LA FA ¹ 08 76Steve Hutchinson G. 6-5313 .11/1/77 .9Michigan FL Lauderdale, FL FKA (Sea) ¹ 78Andy Kemp G. 6-5313 .11/1/77 .9Michigan FL Lauderdale, FL FKA (Sea) ¹ 79ArtisHi cks. G. 6-4335 .11/28/78 RWisconsin Menasha, WI FA ¹ 09 70ArtisHi cks. G. 6-4250 .6/18/80 .7Morgan State Laurel, MD UFA (NYG) 82JefDuga n FE 6-4250 .6/18/80 .7Morgan State Laurel, MD D7 ¹⁰ 4 83JefDuga n FB .6-4250 .6/18/80 .7Morgan State Laurel, MD D7 ¹⁰ 4 84Aundrae Allison WR 5-9201 .12/29/84 .9Exas State .0D7 ¹⁰ 7 ¹⁰ 4 84Aundrae Allison WR 6-0198 .6/25/84 .3East Carolina Kannapolis, NC D5 ¹⁰ 7 ¹⁰ 4 <t< td=""><td>12</td><td>DUDDY Leport</td><td> I DT</td><td>. 0-4</td><td>29/</td><td></td><td>K</td><td> FIESHU STATE</td><td>nello, NV</td><td> FA U9</td></t<>	12	DUDDY Leport	I DT	. 0-4	29/		K	FIESHU STATE	nello, NV	FA U9
75Chris Clark T. 6-531510/1/85. 1Southern Miss. New Orleans, LA FA '08 76Steve Hutchinson. G. 6-531311/1/779. Michigan Ft. Lauderdale, FLRFA (Sea)' 78Andy Kemp G. 6-53133/12/87 RWisconsin. Menasha, WIFA '09 79AritsHi cks. G. 6-433511/28/78 RMemphis. Jackson, TNT (Phi) '06 81Visanthe Shiancoe. TE. 6-42506/18/80 7Morgan State Laurel, MDUF (NYG) 82Darius Reynaud WR 5-920112/29/84 2West Virginia Boutte, LA FA '08 83JeffDuga n. FB6-42506/18/80 6Maryland Pittsburgh, PAD7 '04 StD7 '04 84. Aundrae Allison WR 6-118512/27/80 EFresno StateWinton, CAUFA (ON) D5 '07 89Nick Walker TE. 6-425311/19/83 RFababana Brundidge, ALFA '09 90FredEv ans DT 6-425311/18/83 ATexas StSan MarcosMorgan Park, ILFA '07 FA '06 91Nick Walker TE. 6-425311/18/83 <td>13 71</td> <td></td> <td> I U I T</td> <td>c-o 6-8</td> <td>320 325</td> <td>11/10//9 0/23/70</td> <td>/ g</td> <td> r eiiii Əldle Miami</td> <td>Woodbury NI</td> <td> PA (JaC) U8</td>	13 71		I U I T	c-o 6-8	320 325	11/10//9 0/23/70	/ g	r eiiii Əldle Miami	Woodbury NI	PA (JaC) U8
78 Andy Kemp G 6-5. 313 3/12/87 R. Wisconsin Menasha, WI FA'09 79 ArtisHicks G 6-4. 335 11/28/78 8. Memphis Jackson, TN T (Phi) '06 81 Visanthe Shiancoe TE 6-4. 250 6/18/80 Morgan State Laurel, MD UFA (NYG) 82 DefDuga n FB 6-4. 250 West Virginia Boutte, LA FA '08 83 Andrae Allison WR 5-9. 201 12/29/84 West Virginia Boutte, LA FA '08 83 Andrae Allison WR 6-0. 198 6/25/84 East Carolina Kannapolis, NC D5 '07 84 Aundrae Allison WR 6-1. 185 2/780 R. Alabama Brundidge, AL FA '09 90 FredEv ans DT 6-4. 258 4/85 Audras Alabama Brundidge, AL FA '07 91 Ra	75	Chris Clark	т	6-5	315	10/1/25	0 1	Southern Miss	New Orleans 1 A	FA '08
78 Andy Kemp G 6-5. 313 3/12/87 R. Wisconsin Menasha, WI FA'09 79 ArtisHicks G 6-4. 335 11/28/78 8. Memphis Jackson, TN T (Phi) '06 81 Visanthe Shiancoe TE 6-4. 250 6/18/80 Morgan State Laurel, MD UFA (NYG) 82 DefDuga n FB 6-4. 250 West Virginia Boutte, LA FA '08 83 Andrae Allison WR 5-9. 201 12/29/84 West Virginia Boutte, LA FA '08 83 Andrae Allison WR 6-0. 198 6/25/84 East Carolina Kannapolis, NC D5 '07 84 Aundrae Allison WR 6-1. 185 2/780 R. Alabama Brundidge, AL FA '09 90 FredEv ans DT 6-4. 258 4/85 Audras Alabama Brundidge, AL FA '07 91 Ra	76	Steve Hutchinson		6-5	313	11/1/77	q	Michigan	Ft Lauderdale Fl	RFA (Sea) '06
79 Artishi cks. G 6-4. 335. 11/28/78 8. Memphis. Jackson, TN T (Phi) '06 81 Visanthe Shiancoe TE. 6-4. 250. 6/18/80 7. Morgan State Laurel, MD UFA (NYG) 82 Darius Reynaud WR 5-9. 201 12/29/84 West Virginia Boutte, LA FA '08 83 JeftDuga n. FB 6-4. Z50. Mergan State Morgan State Dirburgh, PA D7 '04 84 Aundrae Allison WR 6-0. 198 Fresno State Minn, CA UFA (Chi) '1 89 Nick Walker TE 6-4. 53 Fresno State Morgan Park, IL FA '07 90 FredEv ans DT 6-4. 305 Fresno State Morgan Park, IL FA '07 91 Fagtev ans DT 6-4. 305 Fresno State Morgan Park, IL	78	Andy Kemp		6-5	313	3/12/87	9 R	Wisconsin	Menasha WI	FA'09
81Visanthe ShiancoeTE	79	ArtisHi cks	G	. 6-4				Memphis	Jackson, TN	T (Phi) '06
83 JeffDuga n. FB 6-4. 258 .4/8/81 6. Maryland Pittsburgh, PA D7 04 84 Aundrae Allison WR 6-0. 198 6/25/84 3. East Carolina Kannapolis, NC D5 '07 87 Bernard Berrian WR 6-1. 198 6/25/84 3. East Carolina Kannapolis, NC D5 '07 89 Nick Walker TE 6-4 .253 11/19/85 R. Alabama Brundidge, AL FA '09 90 FredEv ans DT 6-4 .305 11/6/83 4. Texas SL-San Marcos. Morgan Park, IL FA '07 91 RayEdw ards DE 6-5 .268 .1/1/85 4. Purdue Cincinnati, OH D4 '06 92 Jayme Mitchell DE 6-6 .335 .315/84 4. Mississispipi Jackson, MS FA '06 93 Kevin Williams DT 6-6 .331 .81/6/80 .7										
83 JeffDuga n. FB 6-4. 258 .4/8/81 6. Maryland Pittsburgh, PA D7 04 84 Aundrae Allison WR 6-0. 198 6/25/84 3. East Carolina Kannapolis, NC D5 '07 87 Bernard Berrian WR 6-1. 198 6/25/84 3. East Carolina Kannapolis, NC D5 '07 89 Nick Walker TE 6-4 .253 11/19/85 R. Alabama Brundidge, AL FA '09 90 FredEv ans DT 6-4 .305 11/6/83 4. Texas SL-San Marcos. Morgan Park, IL FA '07 91 RayEdw ards DE 6-5 .268 .1/1/85 4. Purdue Cincinnati, OH D4 '06 92 Jayme Mitchell DE 6-6 .335 .315/84 4. Mississispipi Jackson, MS FA '06 93 Kevin Williams DT 6-6 .331 .81/6/80 .7	82	Darius Reynaud	WR	. 5-9	201	12/29/84	2	West Virginia	Boutte, LA	FA '08
84 Aundrae Allison WR 6-0. 198 .6/25/8/4 .3. East Carolina. Kannapolis, NC. .05 '07 87 Bernard Berrian WR 6-1. 185. 12/27/80 .6. Freson State Winton, CA. UFA (Chi) 'i 99 Mick Walker TE 6-4. .253 .11/19/85 R. Alabama Brundidge, AL FA '09 90 FredEv ans DT 6-4. .253 .11/6/83 .4. Texas St-San Marcos. Moran Park, IL FA '07 91 RayEdwards DE 6-5 .268 .11/8/5 4. Purdue Cincinnati, 0H D4 '06 92 Jayme Mitchell DE 6-5 .268 .3/15/84 .4. Mississippi Jackson, MS FA '06 93 Kevin Williams DT 6-5 .311 .8/16/80 .7. Oklahoma State Fordyce, AR D1' 03 94 Pat Williams DT 6-5 .317 .10/24/72 13. <td>83</td> <td>JeffDuga n</td> <td>FB</td> <td> 6-4</td> <td>258</td> <td>4/8/81</td> <td>6</td> <td>Maryland</td> <td>Pittsburgh, PA</td> <td> D7 °04</td>	83	JeffDuga n	FB	6-4	258	4/8/81	6	Maryland	Pittsburgh, PA	D7 °04
89Nick Walker. TE. 6-425311/19/85. RAlabama Brundidge, AL FA '09 90FredEv ans DT 6-430511/6/834. Texas StSan MarcosMorgan Park, IL FA '07 91RayEdw ards DE 6-52681/1/85 4Purdue Cincinnati, 0H D4 '06 92Jayme Mitchell DE 6-6285 3/15/84 4Mississippi Jackson, MS FA '06 93Kevin Williams DT 6-5311 .8/16/80 O. Uklahoma State Fordyce, AR D1 '03 94. Pat Williams DT 6-3317 .10/24/72 Oklahoma State Morroe, LA UFA (Bu') ' 95Kenechi Udeze DE 6-3228 Southern CaliforniaLos Angeles, CA D1 '04 96BrianRobi son DE 6-3229 .4/27/83 Southern CaliforniaLos Angeles, CA D1 '04 97. <antoine holmes<="" td=""> DI '02259 Southern CaliforniaLos Angeles, CA D1 '04</antoine>	84	Aundrae Allison	WR	6-0	198	6/25/84	3	East Carolina	Kannapolis, NC	D5 '07
90 FredEv ans D1 6-4 305 11/6/83	87	Bernard Berrian	<u>W</u> R	. 6-1	185	12/27/80	6	Fresno State	Winton, CA	UFA (Chi) '08
90 FredEv ans D1 6-4 305 11/6/83	89	Nick Walker	<u>TE</u>	. 6-4	253	11/19/85	R	Alabama	Brundidge, AL	FA '09
92Jayme Mitchell DE -6-62853/15/844Mississippi Jackson, MS -FA '06 93Kevin Williams DT -6-5311 .8/16/80 .7 .0klahoma State Fordyce, AR D1 '03 94Pat Williams DT 6-3317 .10/24/72 .13 Texas A&M Monroe, LA UFA (Buf) ' 95 Kenechi Udeze DE -6-3281 .3/5/83 .6 Southern CaliforniaLos Angeles, CA D1 '04 96 BrianRobi son DE 6-3259 .4/27/83 .3 Says Splendora, TX D4 '07 97 Antoine Holmes DT 6-2 289 .4/25/86 N.C. State WilliamsLing VA FA '09	90	FredEv ans	DI	6-4	305	11/6/83	4	Iexas StSan Marcos	Morgan Park, IL	FA '07
93Kevin WilliamsDT6-53118/16/8070klahoma StateFordyce, ARD1 '03 94Pat WilliamsDT6-331710/24/7213Texas A&MMonroe, LAUFA (Buf) ' 95Kenechi UdezeDE6-32813/5/83Southern California. Los Angeles, CAD1 '04 96BrianRobi sonDE6-32594/27/833TexasSplendora, TXD4 '07 97. Antoine HolmesDT6-22893/5/86 R. N.C. StateVilliamsburry VA. FA '09.	91	RayEdw ards	DE	6-5	268	1/1/85	4	Purdue		D4 '06
95Kenechi UdezeDE6-32813/5/836Southern CaliforniaLos Angeles, CAD1 '04 96BrianRobi sonDE6-32594/27/833TexasSplendora, TXD4 '07 97. Antoine Holmes DT	92	Jayme Mitchell			285	3/15/84	4	MISSISSIPPI	Jackson, MS	FA 'U6
95Kenechi UdezeDE6-32813/5/836Southern CaliforniaLos Angeles, CAD1 '04 96BrianRobi sonDE6-32594/27/833TexasSplendora, TXD4 '07 97. Antoine Holmes DT	93		UI		311	8/16/80	/	UKIANOMA State	rurayce, AK	U1 'U3
96BrianRobi sonDE	94		UI	0-J	ປ່ໄ/ ງ01	10/24/12	ເວ້ ເ	IEXdS A&IVI		UFA (BUI) 05
97 Antoine Holmes DT 6-2 289 3/25/86 B N.C. State Williamsburg VA FA '09	90	RrianRohi con		0-J 6. 2	∠ö1 250	3/J/03	ບ ຈ	Tevac	Splandors TV	D1 04 D4 107
98Letroy GuionDT	30 Q7	Antoine Holmee	 DT	U-J 6-2	209 280	2/25/26	ა P	ickas N.C. State	Williamshurg VA	D4 07 FΔ 'ΩΩ
00 Otio ri achy DE 6.2.260 11/10/00 2. Viotuala Otio ri Dividi di Company TV D2 00 00	98	Letrov Guion	DT	6-4	303	6/21/87		Florida State	Starke Fl	D5h' 08
33Olipoli uppyDeDe	99	OtisGri ashv		. 6-3				Kentucky	Converse, TX	PS (Car) '07



2008 SEASON REVIEW

2008 REGULAR SEASON STATISTICS

9/8 L 9/14 L 9/21 W 9/28 L 10/6 W 10/12 W 10/19 L 11/2 W 11/16 L 11/23 W 11/16 L 11/23 W 11/30 W	24-19 18-15 20-10 30-27 12-10 41-48 28-21 28-27 13-19 30-12 34-14 20-16	at Green Ba Indianapolis Carolina at Tennessa at New Orle Detroit at Chicago Houston Green Bay at Tampa B at Jacksony Chicago at Detroit	s ee eans ay	71,00 63,58 62,62 69,14 70,01 62,86 62,23 62,83 63,84 65,27 65,06 63,72	5 8 3 5 7 5 9 5 8 4 2	(S0) (S0) (S0) (S0) (S0) (S0) (S0) (S0)	Rushing Peterson Taylor Jackson Berrian Frerotte Dugan Ailison Kluwe VIKINGS OPPONENTS Benchives		Att. 363 101 26 4 19 4 1 1 519 371	Yds. 1760 399 145 26 7 7 1 -7 2338 1230	Avg. 4.8 4.0 5.6 6.5 0.4 1.8 1.0 -7.0 4.5 3.3	Lg 67t 21t 29 14 5 2 1 -7 67t 57	TD 10 4 0 1 0 0 15 10 TD
12/14 W 12/21 L 12/28 W Total First D Rushing Passing. Penalty. 3rd Dow 4th Dow 4th Dow Possession. Total Net Ya	n: Made/Att n Pct n: Made/Att n Pct. Avg. rds				7 9 1	72 20 8/203 33.5 5/13 38.5 28:41 4679	Receiving Wade Berrian Taylor Shiancoe Peterson Tahi Rice Allison Kleinsasser Mills Ferguson Dugan Tapeh VIKINGS OPPONENTS		No. 53 48 45 42 21 16 15 10 6 5 3 2 1 267 324	Yds. 645 964 399 596 125 37 141 109 92 65 25 12 7 3217 3753	Avg. 12.2 20.1 8.9 14.2 6.0 2.3 9.4 10.9 15.3 13.0 8.3 6.0 7.0 12.0 11.6	Long 59t 99t 47t 40 16 7 23t 21 34 23 9 9 9 7 99t 75	TD 2 7 2 7 0 4 0 0 0 0 0 22 15
Total Pla Avg. Per Net Yards Ru Avg. Per Total Ru Net Yards Pa Avg. Per Sacked/Y Gross Ya Attempts Completi	ys Play Game shes Game Game 'ards Lost ards /Completion ion Pct.	s				946 4.9 .1230 76.9 371 .3449 215.6 5/304 .3753 0/324 61.1	Interceptions Leber Sapp Winfield M. Williams Sharper Gordon Johnson Griffin VIKINGS OPPONENTS		No. 2 2 2 1 1 1 1 12 17	Yds. 29 13 5 -1 12 0 0 -2 56 329	Avg. 14.5 6.5 2.5 -0.5 12.0 0.0 -2.0 4.7 19.4	Long 28 14 4 0 12 0 0 -2 28 59t	TD 0 0 0 0 0 0 0 0 0 2
Touchdowns Rushing Passing.	Avg. Irds I Lost riods	1 2 4 114			109	39.1 /1002 34/13 36 10 15	Opp. Fumble Rec. Leber Winfield Sharper Harris Johnson E.J. Henderson Thomas P. Williams VIKINGS OPPONENTS		No. 4 2 1 1 1 1 1 13 10	Yds 10 28 20 27 7 0 0 0 92 10	Avg 2.5 14.0 10.0 27.0 7.0 0.0 0.0 0.0 7.1 1.0	Long 10 19t 20 27t 7 0 0 0 27t 4	TD 0 1 0 1 0 0 0 0 2 1
Scoring Longwell Peterson	Ru Re 0 0 10 0 0 7	Rt 1 pt. 0 40/40 0 -	2 pt.	FG 29/34	S - -	555 T0 127 60 48	Punting Kluwe VIKINGS OPPONENTS	No. 73 73 80	Yds 3473 3473 3481	Avg 47.6 46.9 43.5	35.0	TBIn20 Lg 13 23 62 13 23 62 4 29 66	B 1 1
Berrian Shiancoe Taylor Rice Wade Winfield Frerotte Harris Allen	0 7 0 7 4 2 0 4 0 2 0 0 1 0 0 0 0 0 0 0	1 - 0 - 0 - 0 - 2 - 1 - 0 -		-		48 42 36 24 12 12 6 6 4	Punt Returns Berrian Gordon Allison Wade VIKINGS OPPONENTS	No. 7 15 9 3 34 42	FC 5 11 4 3 23 8	Yds 114 66 58 35 273 624	Avg 16.3 4.4 6.4 11.7 8.0 14.9	Long 82t 20 27 20 82t 76t	TD 1 0 0 1 4
VIKINGS OPPONENTS Field Goals Longwell VIKINGS OPPONENTS Longwell: (3' 33, 30) (38B (35, 50) (34H Opponents: (46WL) (40) (15 22 10 15 7, 27) (45, 2 7, 27) (45, 2 9) (42, 23 3) (29) (48, 4 42, 33B) (3 (26, 42B, 48)	4 40/40 11 35/35 1-19 20- 0/0 10/ 0/0 10/ 0/0 10/ 7, 53, 46, 28,) (54, 47WR)	1/1 29 30-3 10 7/ 10 7/ 10 5/ 48N) (28 (43, 37) (20, 32, 49 WR) (39, 2	9 6/ 9 6/ 8 9/1 , 32) (42 (54, 32, 1) (46B, 26, 29, 2	3 1 9 9 2, 48 22) (35, 5 26, 46	379 333 50+ 6/6 6/6 2/3 RU) (53, 23, 27) 3, 50WR)	Kickoff Returns M. Hicks Taylor Reynaud Allison Gordon Kleinsasser Tahi Peterson VIKINGS OPPONENTS		No. 29 10 8 6 2 3 2 1 61 78	Yds 690 234 201 100 61 361 16 1369 1830	Avg 23.8 23.4 25.1 16.7 30.5 12.0 15.5 16.0 22.4 23.5	Long 38 37 49 22 42 14 20 16 49 58	TD 0 0 0 0 0 0 0 0 0 0

Passing	Att.	Cmp.	Yards	Pct	Yd./Att.	TD	TD%	Int.	Int%	Lg	Sack/Lost	Rating
Frerotte	301	178	2157	59.1	7.17	12	4.0	15	5.0	99t	29/164	73.7
Jackson	149	88	1056	59.1	7.09	9	6.0	2	1.3	59t	14/97	95.4
Taylor	1	1	4	100.0	4.00	1	100.0	0	0.0	4t	0/0	122.9
Rice	1	0	0	0.0	0.0	0	0.0	0	0.0	0	0/0	39.6
VIKINGS	452	267	3217	59.1	7.12	22	4.9	17	3.8	99t	43/261	81.5
OPPONENTS	530	324	3753	61.1	7.08	15	2.8	12	2.3	75	45/304	82.5

2008 REGULAR SEASON DEFENSIVE STATISTICS

	Solo	Tackles Ast.	Total	Sacks	Int.	Pass Def.	Tackles For Loss	FF	FR	QB Hurry
Greenway, Chad	103	47	150	5.5	0	8	8	3	0	11
Griffin. Cedric	77	23	100	0.0	1	13	3	3	Ő	0
Winfield, Antoine	74	22	96	2.0	2	14	9	4	2	2
Leber, Ben	60	28	88	1.5	2	12	ĩ	1	4	11
Williams, Kevin	62	22	84	8.5	0	5	7	1	0	52
Sharper, Darren	59	19	78	0.0	1	5	1	1	2	0
Allen, Jared	59	16	75	14.5	0	3	9	3	0	52
Edwards, Ray	51	12	63	5.0	0	5	10	1	0	42
Williams, Pat	37	24	61	1.0	0	3	4	0	1	5
Williams, Madieu	34	11	45	0.0	2	3	0	0	0	1
Harris, Napoleon	25	14	39	1.0	0	0	2	0	1	2
Henderson, E.J.	31	8	39	1.0	0	2	3	1	1	2
Johnson, Tyrell	19	10	29	0.0	1	4	0	0	1	1
Sapp, Benny	12	10	22	0.0	2	4	0	0	0	0
Robison, Brian	12	8	20	2.5	0	1	3	1	0	19
Evans, Fred	8	9	17	0.0	0	0	1	0	0	16
Gordon, Charles	14	2	16	0.0	1	3	2	1	0	1
Herron, David	5	3	8	0.0	0	0	0	0	0	1
Wyms, Ellis	4	2	6	2.5	0	1	0	1	0	7
Kennedy, Jimmy	2	2	4	0.0	0	0	0	0	0	0
McCauley, Marcus	3	1	4	0.0	0	0	0	0	0	0
Ciurciu, Vinny	3	0	3	0.0	0	0	0	0	0	0
Henderson, Erin	3	0	3	0.0	0	0	0	0	0	0
Grigsby, Otis	1	1	2	0.0	0	0	0	0	0	3
MISCELLANEOUS										
Shiancoe, Visanthe	4	0	4							
Peterson, Adrian	4	0	4							
Birk, Matt	3	0	3							
Taylor, Chester	2	0	2							
Frerotte, Gus	2	0	2							
Berrian, Bernard	2	0	2							
Kleinsasser, Jim	1	0	1							
Allison, Aundrae	1	0	1							
Cook, Ryan	1	0	1							
Hutchinson, Steve	1	0	1							
TOTALS	779	294	1073	45.0	12	86	63	21	12	228

2008 SEASON SPECIAL TEAMS

2008 SEASON SPECIAL	. TEAMS				
		Tackles			
	Solo	Asst.	Total	FF/FR	BK
Abdullah, Husain	12	12	24	0/0	0
Frampton, Eric	14	7	21	0/0	0
Hicks, Maurice	5	7	12	0/0	0
Henderson, Erin	6	5	11	1/0	0
Ciurciu, Vinny	5	3	8	0/0	0
Sapp, Benny	5	3	8	0/0	0
Herron, David	5	2	7	0/0	0
Griffin, Cedric	4	3	7	1/0	0
Gordon, Charles	5	1	6	0/0	0
Winfield, Antoine	5	1	6	0/0	0
Johnson, Tyrell	3	3	6	0/0	0
Tahi, Naufahu	4	1	5	0/1	0
Loeffler, Cullen	2	3	5	0/0	0
Reynaud, Darius	3	1	4	0/0	0
Ferguson, Robert	2	1	3	0/0	0
Thomas, Dontarrious	2	1	3	0/0	0
Mills, Garrett	2	0	2	0/0	0
Sharper, Darren	2	0	2	0/0	0
Greenway, Chad	1	1	2	0/0	0
Leber, Ben	1	1	2	0/0	0
McCauley, Marcus	1	1	2	0/0	0
Alexander, Rufus	1	0	1	0/0	0
Williams, Kevin	0	0	0	0/0	2
Williams, Pat	0	0	0	0/0	1
TOTALS	90	57	147	2/1	3

2008 VIKINGS PARTICIPATION

KEY: (S=Started, P=Pla	0	VS.	VS.	@	@	VS.	@	VS.	VS.	@	@	VS.	@	@	VS.	VS.	VS.	2008
	GB	Ind	Car	Ten	NO	Det	Chi	Hou	GB	TB	Jac	Chi	Det	Ari	Atl	NYG	Phi	GP GS
Abdullah, H.	P	Р	Р	P	P	P	Р	P	P	P	P	P	P	P	Р	Р	P	17 0
Alexander, R.	N	N	N	PS	PS	PS	P	PS	PS	PS	PS	PS	N	N	N	N	N	1 0
Allen, J. Allen, K.	S IR	S IR	S IR	S IR	S IR	S IR	S IR	S IR	S IR	S IR	S IR	S IR	S IR	S IR	S IR	S	S	17 17 0 0
Allen, K. Allison, A.	P	P	P	P	P	P	P	P	P	P	P	IN I	P	P	P	P	P	16 0
Berrian, B.	S	S	S	S	P	S	S	S	S	P	S	S	S	S	S	S	S	17 15
Birk, M.	S	S	S	S	S	S	S	S	S	S	S	S	S	S	S	S	S	17 17
Booty, J.D.	i i	i.	i.	i i	i.	i.	Í.	i.	i.	i.	i.	i.	i.	DNP	i.	Í.	- i	0 0
Boulware, M.	IR	IR	IR	IR	IR	IR	IR	IR	IR	IR	IR	IR	IR	IR	IR	IR	IR	0 0
Burnett, M.	N	PS	PS	PS	PS	PS	PS	PS	PS	PS	PS	PS	PS	PS	PS	PS	PS	0 0
Ciurciu, V.	Р	Р	Р		Р	Р	S	Р	Р	Р	1	Р	Р	Р	Р	Р	Р	15 1
Clark, C.	N	PS	PS	PS	PS	PS	PS	PS	PS	PS	PS	PS	PS	PS	PS	PS	PS	0 0
Cook, R.	S	S	S	S	S	S	S	S	S	S	P	S	P	S	S	S	S	17 15
Daniels, B. Douzable, L.	PS PS	PS N	PS N	PS	PS N	PS N	PS N	PS N	PS	PS N	PS	PS N	PS N	PS N	PS N	PS N	PS	0 0
Dugan, J.	1			N	P	1	1	P	P	1	N	P	P	P	P	S	N	10 3
Edwards, R.	s	S	s	i	S	S	s	S	s	s	S	s	S	S	s	S	ī	15 15
Evans. F.	P	P	P	P	P	P	P	P	P	P	P	P	P	P	S	S	S	17 3
Farwell, H.	IR	IR	IR	IR	IR	IR I	IR	IR	IR .	IR .	IR	IR	IR I	IR	IR	IR	IR	0 0
Ferguson, R.	Р	Р	Р	Р	Р	Р	Р	1	1	1	1	Р	Ν	Ν	Ν	N	Ν	8 0
Frampton, E.	Р	Р	Р	Р	Р	Р	Р	Р	Р	Р	Р	Р	Р	Р	Р	Р	Р	17 0
Frerotte, G.	DNP	DNP	S	S	S	S	S	S	S	S	S	S	S	1	I.	DNP	DNP	11 11
Gordon, C.	S	Р	Р	Р	Р	Ρ	Р	Р	S	IR	92							
Greenway, C.	S	S	S	S	S	S	S	S	Р	S	S	S	S	S	S	S	S	17 16
Griffin, C.	S	S	S	S	S	S	S	S	S	S	Р	S	S	S	S	S	S	17 16
Grigsby, O.	P	P	P	S	P	P		1	P				P			1	P	9 1
Guion, L.	1	I		P	I	1	I		I	I		I	P	I	1		I	2 0
Harris, N.	N	N	N	N P	N	N	P	S	P	S	S	P	Р	P	S	S	P	11 5
Henderson, E.J. Henderson, E.	S	S	S P	P	IR P	IR P	IR N	IR P	IR I	IR I	IR P	IR P	IR	IR P	IR P	IR P	IR P	4 3 11 0
Herrera, A.	S	S	S	S	S	F S	S	S	S	S	S	S	S	S	S	S	S	17 17
Herron, D.	P	P	P	S	S	S	i	ĩ	P	P	P	P	P	P	P	P	P	15 3
Hicks, A.	S	S	S	S	P	P	P	P	P	P	s	i	S	i	i.	P	DNP	
Hicks, M.	ī	Ĩ	P	P	P	P	P	P	P	P	Ĩ	i	ī	P	P	P	P	12 0
Hutchinson, S.	S	S	S	S	S	S	S	S	S	S	S	S	S	S	S	S	S	17 17
Jackson, T.	S	S	DNP	Р	Р	DNP	DNP	DNP	DNP	DNP	Р	DNP	Р	S	S	S	S	10 6
Johnson, J.	PS	PS	PS	PS	PS	PS	PS	PS	PS	PS	PS	PS	PS	PS	PS	PS	PS	0 0
Johnson, M.	P	Р	Р	Р	1		1	1	1	I	1	Р	1	Р	Р	I	I	7 0
Johnson, T.	S	S	S	S	S	S	S	Р	Р	Р	Р	Р	Р	P	Р	P	Р	17 7
Kennedy, J.	N	N	N	N	N	N	N	N	N	N	N	N			P	P	P	3 0
Kleinsasser, J.	S P	P P	S P	P P	S P	S P	S P	S P	S P	S P	P P	S P	P P	S P	P P	S P	S P	17 12 17 0
Kluwe, C. Leber, B.	P	S	S	S	S	S	S	S	S	S	S	S	S	S	S	S	S	17 16
Loeffler, C.	P	P	P	P	P	P	P	P	P	P	P	P	P	P	P	P	P	17 0
Longwell, R.	P	P	P	P	P	P	P	P	P	P	P	P	P	P	P	P	P	17 0
Mattran, T.	PS	PS	N	N	N	N	N	N	N	N	N	N	N	N	N	N	N	0 0
McCauley, M.	1	1	I.	1	Р	Ρ	Р	1	1	Р	S	Р	Р	Р	Р	Р	Р	11 1
McKinnie, B.	SUS	SUS	SUS	SUS	S	S	S	S	S	S	S	S	S	S	S	S	S	13 13
Mills, G.	Р	Р	Р	Р	Р	Р	Р	1	1	Р	1	1	1	1	1	1	1	8 0
Mitchell, J.	IR	IR	IR	IR	IR	IR	IR	IR	IR	IR	IR	IR	IR	IR	IR	IR	IR	0 0
Peterson, A.	S	S	S	S	S	S	S	S	S	S	Р	S	S	S	S	S	S	17 16
Radovich, D.		I	I		l	I	IR	0 0										
Reynaud, D. Rice, S.	PS S	PS S	PS DNP	PS P	PS I	PS I	PS P	PS P	PS P	PS P	P P	P P	P S	I P	I P	I P	I P	3 0 14 3
Roberson, D.	N	N	N	N	N	N	N	N	N	N	N	PS	PS	PS	PS	PS	PS	0 0
Robison, B.	P	P	P	P	P	P	P	P	P	P	P	P	10	P	P	P	S	16 1
Rogers, R.	N	N	N	N	N	Ň	N	N	N	N	N	N	PS	PS	PS	PS	PS	0 0
Ross, I.	N	N	PS	N	N	N	N	N	N	N	N	N	N	N	N	N	N	0 0
Sapp, B.	Р	Р	Р	Р	1	Р	1	Р	S	Р	Р	S	S	S	Р	Р	S	15 5
Sharper, D.	S	S	S	S	S	S	S	S	S	S	S	S	S	S	S	S	S	17 17
Shiancoe, V.	S	S	S	S	S	S	S	Р	S	S	S	S	S	S	S	S	S	17 16
Shotwell, K.	PS	Ν	N	N	Ν	Ν	N	N	Ν	Ν	Ν	N	Ν	N	Ν	N	Ν	0 0
Sullivan, J.	Ρ	Ρ	Р	Р	Ρ	Ρ	Р	Ρ	Р	Р	Р	Р	Р	Р	Р	Ρ	Ρ	17 0
Tahi, N.	P	Р	P	S	S	P	Р	S	P	S	P	P	P	P	S	P	P	17 5
Tapeh, T.	S	P					N	N	N	N	N	N	N	N	N	N	N	2 1
Taylor, C.	P	P	P	P	P	P	P	P	P	P	S	P	P	P	P	P	P	17 1
Thomas, D. Udeze, K.	N NFI	N NFI	N NFI	N NFI	N NFI	N NFI	P NFI	P NFI	I NFI	P NFI	P NFI	I NFI	I NFI	I NFI	I NFI	I NFI	I NFI	4 0 0 0
Wade, B.	P	P	S	S	S	S	S	S	S	S	S	S	S	S	S	S	P	17 14
Walker, M.	PS	PS	PS	PS	PS	PS	PS	PS	PS	PS	PS	PS	PS	PS	PS	PS	PS	0 0
Williams, K.	S	S	S	S	S	S	S	S	S	S	S	S	S	S	S	S	S	17 17
Williams, M.	1	1	1	1	1	1	1	S	S	S	S	S	S	S	S	S	S	10 10
Williams, P.	S	S	S	S	S	S	S	S	S	S	S	S	S	S	I	1	1	14 14
		S	S	S	S	S	S	S	S	S	S	S	S	S	s	S	S	17 17
	S	0																
Winfield, A. Wyms, Ellis	P	P	P	P	Р	Ρ	Р	Р	Ρ	Ρ	Ρ	Р	Ρ	Р	Ρ	Р	Ρ	17 0

2008 GAME-BY-GAME STARTERS

Offense

			_	nie	nosr				90		Ļ	uc			ISSEL
WC	IHI	1/4/09	Berrian	McKinr	Hutchii	Birk	Herrer	Cook	Shianc	Dugan	Jackso	Peterso	1	ı	Kleinså
16	NYG	12/28	Wade	McKinnie	Hutchinson	Birk	Herrera	Cook	Shiancoe	Dugan	Jackson	Peterson	;	;	Kleinsasser
15	ATL	12/21	Berrian	McKinnie	Hutchinson	Birk	Herrera	Cook	Shiancoe	Wade	Jackson	Peterson	Tahi	;	;
14	@ ARI	12/14	Berrian	McKinnie	Hutchinson	Birk	Herrera	Cook	Shiancoe	Wade	Jackson	Peterson	;	;	Kleinsasser
13	@ DET	12/7	Berrian	McKinnie	Hutchinson	Birk	Herrera	Hicks	Shiancoe	Wade	Frerotte	Peterson		Rice	1
12	CHI	11/30	Berrian	McKinnie	Hutchinson	Birk	Herrera	Cook	Shiancoe	Wade	Frerotte	Peterson	;	1	Kleinsasser
4	@ JAX	11/23	Berrian	McKinnie	Hutchinson	Birk	Herrera	Hicks	Shiancoe	Wade	Frerotte	Taylor		1	Dugan
10	@ TB	11/16	Wade	McKinnie	Hutchinson	Birk	Herrera	Cook	Shiancoe		Frerotte	Peterson	Tahi	1	Kleinsasser
6	GB	11/9	Berrian	McKinnie	Hutchinson	Birk	Herrera	Cook	Shiancoe	Wade	Frerotte	Peterson		1	Kleinsasser
8	NOH	11/2	Berrian	McKinnie	Hutchinson	Birk	Herrera	Cook	Kleinsasser	Wade	Frerotte	Peterson	Tahi	1	;
7	@ CHI	10/19	Berrian	McKinnie	Hutchinson	Birk	Herrera	Cook	Shiancoe	Wade	Frerotte	Peterson	;	;	Kleinsasser
9	DET	10/12	Berrian	McKinnie	Hutchinson	Birk	Herrera	Cook	Shiancoe	Wade	Frerotte	Peterson	;	;	Kleinsasser
5	@ NO	10/6	Wade	McKinnie	Hutchinson	Birk	Herrera	Cook	Shiancoe	;	Frerotte	Peterson	Tahi	;	Kleinsasser
4	@ TEN	9/28	Berrian	Hicks	Hutchinson	Birk	Herrera	Cook	Shiancoe	Wade	Frerotte	Peterson	Tahi	1	
3	CAR	9/21	Berrian	Hicks	Hutchinson	Birk	Herrera	Cook	Shiancoe	Wade	Frerotte	Peterson	;	1	Kleinsasser
2	IND	9/14	Berrian	Hicks	Hutchinson	Birk	Herrera	Cook	Shiancoe	Rice	Jackson	Peterson	1	1	Kleinsasser
-	@ GB	8/6	Berrian	Hicks	Hutchinson	Birk	Herrera	Cook	Shiancoe	Rice	Jackson	Peterson	Tapeh	Rice	1
			WR	L	ГG	c	RG	RT	Ħ	WR	QB	ßB	EB	WR	ΞL

Defense

		1/4/09	son	s	illiams		nway	_		ield	u	per	/illiams	_
WC	H	1/4/0	Robi	Evan	K. W	Allen	Gree	Lebe	÷	Winf	Griffi	Shar	M.V	Sapp
16	NYG	12/28	Edwards	Evans	K. Williams	Allen	Greenway	Harris	Leber	Winfield	Griffin	Sharper	M. Williams	
15	ATL	12/21	Edwards	Evans	K. Williams	Allen	Greenway	Harris	Leber	Winfield	Griffin	Sharper	M. Williams	;
14	@ ARI	12/14	Edwards	P. Williams	K. Williams	Allen	Greenway	Leber	;	Winfield	Griffin	Sharper	M. Williams	Sapp
13	@ DET	12/7	Edwards	P. Williams	K. Williams	Allen	Greenway		Leber	Winfield	Griffin	Sharper	M. Williams	Sapp
12	CHI	11/30	Edwards	P. Williams	K. Williams	Allen	Greenway	,	Leber	Winfield	Griffin	Sharper	M. Williams	Sapp
4	@ JAX	11/23	Edwards	P. Williams	K. Williams	Allen	Greenway	Harris	Leber	Winfield	McCauley	Sharper	M. Williams	1
10	@ TB	11/16	Edwards	P. Williams	K. Williams	Allen	Greenway	Harris	Leber	Winfield	Griffin	Sharper	M. Williams	1
6	GB	11/9	Edwards	P. Williams	K. Williams	Allen	1	Gordon (DB)	Leber	Winfield	Griffin	Sharper	M. Williams	Sapp
8	NOH	11/2	Edwards	P. Williams	K. Williams	Allen	Greenway	Harris	Leber	Winfield	Griffin	Sharper	M. Williams	;
7	@ CHI	10/19	Edwards	P. Williams	K. Williams	Allen	Greenway	Ciurciu	Leber	Winfield	Griffin	Sharper	Johnson	;
9	DET	10/12	Edwards	P. Williams	K. Williams	Allen	Greenway	Herron	Leber	Winfield	Griffin	Sharper	Johnson	
5	@ ND	10/6	Edwards	P. Williams	K. Williams	Allen	Greenway	Herron	Leber	Winfield	Griffin	Sharper	Johnson	;
4	@ TEN	9/28	Grigsby	P. Williams	K. Williams	Allen	Greenway	Herron	Leber	Winfield	Griffin	Sharper	Johnson	1
3	CAR	9/21	Edwards	P. Williams	K. Williams	Allen	Greenway	EJ Henderson	Leber	Winfield	Griffin	Sharper	Johnson	1
2	ONI	9/14	Edwards	P. Williams	K. Williams	Allen	Greenway	EJ Henderson	Leber	Winfield	Griffin	Sharper	Johnson	1
-	@ GB	9/8	Edwards	P. Williams	K. Williams	Allen	Greenway	EJ Henderson	;	Winfield	Griffin	Sharper	Johnson	Gordon
			Ш	LDT	RDT	RE	SLB	MLB	WLB	LCB	RCB	SS	FS	DB

<u>Underline</u> denotes: Rookie

ROOKIES 2008 SEASON RECORDS PLAYOFF RECORDS HISTORY EXTRA POINTS

THE LAST TIME (PLAYOFF PERFORMANCES IN ITALICS)

		BY AN OPPONENT
439 yards, at Chicago, 10/19/08	CATEGORY 400 Yards Total Offense	488 yards, at Green Bay, 11/11/07
429 yards, vs. New Orleans, 1/6/01		518 yards, at N.Y. Giants, 1/14/01
528 yards, vs. San Diego, 11/4/07 Has never happened	500 Yards Total Offense	504 yards, at Cincinnati, 9/18/05 518 yards, at N.Y. Giants, 1/14/01
Daunte Culpepper, 300 yards, vs. New Orleans, 9/25/05 Daunte Culpepper, 316 yards, at Phil., 1/16/05	300 Yards Passing In A Game By A Player	David Garrard, 317 yards, at Jacksonville, 11/23/08 Donovan McNabb, 300 yards, vs. Philadelphia, 1/4/08
Daunte Culpepper, 404 yards, at Detroit, 12/19/04 Jeff George, 424 yards, at St. Louis, 1/16/00	400 Yards Passing In A Game By A Player	Matt Leinart, 405 yards, vs. Arizona, 11/26/06 Has never happened
Tarvaris Jackson, at Arizona, 12/14/08 Daunte Culpepper, at Green Bay, 1/9/05	4 TD Passes In A Game By A Player	Tom Brady, vs. New England, 10/30/06 Kerry Collins (5), at N.Y. Giants, 1/14/01
Adrian Peterson, 103 yards, vs. N.Y. Giants, 12/28/08 Playoffs – Robert Smith, 140 yards, vs. Dallas, 1/9/00	100 Yards Rushing In A Game By A Player	Ryan Grant, 119 yards, at Green Bay, 11/11/07 Playoffs – Terry Kirby, 120 yards, at San Francisco, 1/3/98
Adrian Peterson, 296 yards, vs. San Diego, 11/4/07 Has never happened	200 Yards Rushing In A Game By A Player	Walter Payton, 275 yards, at Chicago, 11/20/77 Has never happened
Chester Taylor, vs. Oakland, 11/18/07 Has never happened	3 TDs Rushing In A Game By A Player	Steven Jackson, vs. St. Louis, 12/31/06 Has never happened
Visanthe Shiancoe, 136 Yards, vs. Atlanta, 12/21/08 Marcus Robinson, 119 yards, at Phil., 1/16/05	100 Yards Receiving In A Game By A Player	Maurice Jones-Drew, 113 Yards, at Jacksonville, 11/23/08 Ike Hilliard, 155 yards, at N.Y. Giants, 1/14/01
Marcus Robinson (15, 15, 2), vs. Cleveland, 11/27/05 Has never happened	3 TD Catches In A Game By A Player	Marvin Harrison (4, 15, 18), at Indianapolis, 12/24/00 Has never happened
Chester Taylor, vs. Oakland, 11/18/07 (3 rushing) Leroy Hoard, vs. Arizona, 1/10/99 (2 rushing, 1 rec.)	3 TD In A Game By A Player	Marshall Faulk, at St. Louis, 11/30/03 (3 rushing) Mario Bates, vs. Arizona, 1/10/99 (3 rushing)
Ahmad Rashad, vs. San Francisco, 9/2/79 (4 receiving) Has never happened	4 TD In A Game By A Player	Steven Jackson, vs. St. Louis, 12/31/06 (3 rushing, 1 rec.) Has never happened
Darren Sharper, at N.Y. Giants, 11/13/05 Has never happened	3 INTs In A Game By A Player	Deltha O'Neal, at Cincinnati, 9/18/05 Has never happened
Bernard Berrian, 82 yards, at Arizona, 12/14/08 Anthony Carter, 84 yards, at New Orleans, 1/3/88	Punt Returned For A TD	Will Blackmon, 65 yards, vs. Green Bay, 11/9/08 Golden Richards, 63 yards, at Dallas, 12/30/73
Aundrae Allison, 104 yards, vs. Detroit, 12/2/07 Has never happened	Kickoff Returned For A TD	J.J. Arrington, 99 yards, vs. Arizona, 11/26/06 Tony Horne, 95 yards, at St. Louis, 1/16/00
Kevin Williams, 18 yards, at San Francisco, 12/9/07 Reggie Rutland, 27 yards, at San Francisco, 1/9/88	INT Returned For A TD	Nick Collins, 59 yards, vs. Green Bay, 11/9/08 Asante Samuel, 44 yards, vs. Philadelphia, 1/4/08
Napoleon Harris, 27 yards at Jacksonville, 11/23/08 Nate Wright, 20 yards, vs. St. Louis, 12/21/74	Fumble Returned For A TD	Zachary Bowman, recovered in end zone at Chicago, 10/19/08 Kevin Miniefield, 48 yards, vs. Chicago, 1/1/95
Jim Kleinsasser, vs. Chicago, 1/1/06 Scott Studwell, at L.A. Rams, 12/31/78	Punt Blocked	Craig Steltz, at Chicago, 10/19/08 Spencer Tillman, at San Francisco, 1/6/90
Issiac Holt, recovered in end zone, vs. San Francisco, 10/12/86 (Blocked by Gerald Robinson) Terry Brown, recovered in end zone, vs. Pittsburgh 1/12/75 (Blocked by Matt Blair)	Punt Blocked For TD	Garrett Wolfe, 17 yds. at Chicago, 10/19/08 (Blocked by Craig Steltz) Doug Rogers recovered blocked kick in end zone, vs. Atlanta, 17/8/3 (Blocked by Paul Davis)
Mike Merriweather, vs. L.A. Rams, 11/5/89 Has never happened	Punt Blocked For Safety	Kevin Miniefield, vs. Chicago, 10/28/96 Has never happened
Aaron Rodgers sacked in end zone by Jared Allen, vs. Green Bay, 11/9/06 Ron Jaworski tackled in end zone by Doug Marrin and Matt Blair, at Philadelphia, 1/3/81	Safety Scored	Chris Kluwe out of bounds, at Jacksonville, 11/23/08 Fran Tarkenton tackled in end zone, vs. Pittsburgh, 1/12/75
Pat Williams, at Chicago, 10/19/08 Matt Blair, at Philadelphia, 1/3/81	Field Goal Blocked	Dominique Rodgers-Cromartie, at Arizona, 12/14/08 at Green Bay, 1/9/05
Antoine Winfield, 59 yards, at New Orleans, 10/6/08 Bobby Bryant, 90 yards, vs. L.A. Rams, 12/26/76	Blocked FG Returned For A TD	Roderick Hood, 68 yards, at Arizona, 12/14/08 Has never happened
Ryan Longwell, vs. Chicago, 12/17/07 Chuck Nelson, at San Francisco, 1/1/89	PAT Missed (1 pt.)	Jason Hanson (kick aborted), at Detroit, 12/19/04 Mike Cofer, at San Francisco, 1/6/90
Fernando Smith, at San Francisco, 12/18/95 Carl Eller, at Dallas, 1/1/78	PAT Blocked	Jared DeVries, vs. Detroit, 10/8/06 Has never happened
Minnesota 50, Jacksonville 10, 12/20/98 Has never happened	50 Points Scored In A Game	San Francisco 51, Minnesota 7, 12/8/84 Has never happened
Chicago 48, Minnesota 41, at Chicago, 10/19/08 Minnesota 41, Arizona 21, 1/10/99	40 Points Scored In A Game	Chicago 48, Minnesota 21, at Chicago, 10/19/08 N.Y. Giants 41, Minnesota 0, 1/14/01
Minnesota 13, Detroit 0, 12/5/93 Has never happened	Shutout Scored	Green Bay 34, Minnesota 0, 11/11/07 N.Y. Giants 41, Minnesota 0, 1/14/01
Minnesota 16, Carolina 13, 9/17/06 Has never happened	Overtime Victory	Denver 22, Minnesota 19, 12/30/07 Atlanta 30, Minnesota 27, 1/17/99
Tarvaris Jackson run, at Denver, 12/30/07 Leroy Hoard run, at St. Louis, 1/16/00	Two-Point Conversion	Dominic Rhodes run, vs. Indianapolis, 9/14/08 Has never happened

F EXECUTIVES COACHES ST/

2008 FINAL NFL STANDINGS

AMERICAN FOOTBALL CONFERENCE

		EAST	DIVIS	ION					EAST	DIVIS	ION		
	w	L	Т	%	Pts.	Opp.		w	L	т	%	Pts.	Opp.
Miami*	11	5	0	.688	345	317	New York*	12	4	0	.750	427	294
New England	11	5	0	.688	410	309	Philadelphia#	9	6	1	.594	416	289
New York Jets	9	7	0	.563	405	356	Dallas	9	7	0	.563	362	365
Buffalo Bills	7	9	0	.438	336	342	Washington	8	8	0	.500	265	296
	I	NORTH	H DIVI	SION				I	ORTH	I DIVI	SION		
Pittsburgh*	12	4	0	.750	347	223	Minnesota*	10	6	0	.625	379	333
Baltimore #	11	5	0	.688	385	244	Chicago	9	7	0	.563	375	350
Cincinnati	4	11	1	.281	204	364	Green Bay	6	10	0	.375	419	380
Cleveland	4	12	0	.250	232	350	Detroit	0	16	0	.000	268	517
	5	SOUTH	I DIVI	SION				5	SOUTH	DIVI	SION		
Tennessee*	13	3	0	.813	375	234	Carolina*	12	4	0	.750	414	329
Indianapolis#	12	4	0	.750	377	298	Atlanta#	11	5	0	.688	391	325
Houston	8	8	0	.500	366	394	Tampa Bay	9	7	0	.563	361	323
Jacksonville	5	11	0	.313	302	367	New Orleans	8	8	0	.500	463	393
		WEST	DIVIS	SION					WEST	DIVIS	ION		
San Diego#	8	8	0	.500	439	347	Arizona*	9	7	0	.563	427	426
Denver	8	8	0	.500	370	448	San Francisco	7	9	0	.438	339	381
Oakland	5	11	0	.313	263	388	Seattle	4	12	0	.250	294	392
Kansas City	2	14	0	.125	291	440	St. Louis	2	14	0	.125	232	465

NATIONAL FOOTBALL CONFERENCE

* Divisional Champion # Wild Card Qualifier

2008 NFL POSTSEASON

home team in CAPS

AFC Wild Card Playoffs SAN DIEGO 23, Indianapolis 17 Baltimore 27, MIAMI 9

AFC Divisional Playoffs Baltimore 13, TENNESSEE 10 PITTSBURGH 35, San Diego 24

AFC Championship Game PITTSBURGH 23, Baltimore 14 NFC Wild Card Playoffs ARIZONA 30, Atlanta 24 Philadelphia 26, MINNESOTA 14

NFC Divisional Playoffs Arizona 33, CAROLINA 13 Philadelphia 23, N.Y. GIANTS 11

NFC Championship Game ARIZONA 32, Philadelphia 25

Super Bowl XLIII at Raymond James Stadium, Tampa, FL Pittsburgh 27, Arizona 23

AFC-NFC Pro Bowl at Aloha Stadium, Honolulu, Hawaii NFC 30, AFC 21







2009 VIKINGS 209 TEAM GUIDE

NFL TEAMS OF THE DECADES

All-Decade Teams chosen by the Pro Football Hall of Fame

1970s ALL-DECADE TEAM OFFENSE WR - Harold Carmichael WR - Drew Pearson WR - Lynn Swann WR - Paul Warfield TE - Dave Casper TE - Charlie Sanders T - Dan Dierdorf T - Art Shell T - Rayfield Wright T- RON YARY G - Joe DeLamielleure G - John Hannah G - Larry Little G - Gene Upshaw

C - Jim Langer C - Mike Webster QB - Terry Bradshaw QB - Ken Stabler QB - Roger Staubach RB - Earl Campbell RB - Franco Harris **RB** - Walter Payton RB - O.J. Simpson K - Garo Yepremian K - Jim Bakken DEFENSE **DE - CARL ELLER** DE - L.C. Greenwood DE - Harvey Martin DE - Jack Youngblood DT - Joe Greene

- DT Bob Lilly
- DT Merlin Olsen
- **DT ALAN PAGE**
- LB Bobby Bell
- LB Robert Brazile
- LB Dick Butkus
- LB Jack Ham
- LB Ted Hendricks
- LB Jack Lambert
- CB Willie Brown
- CB Jimmy Johnson
- CB Roger Wehrli
- CB Louis Wright
- S Dick Anderson
- S Cliff Harris
- S Ken Houston
- S Larry Wilson
- P Ray Guy

1980s ALL-DECADE TEAM OFFENSE WR - Jerry Rice WR - Steve Largent WR - James Lofton WR - Art Monk TE - Kellen Winslow TE - Ozzie Newsome T - Anthony Munoz T - Jim Covert T - GARY ZIMMERMAN T - Joe Jacoby G - John Hannah G - Russ Grimm G - Bill Fralic G - Mike Munchak C - Dwight Stephenson C - Mike Webster QB - Joe Montana QB - Dan Fouts RB - Walter Payton **RB** - Eric Dickerson RB - Roger Craig **RB** - John Riggins DEFENSE DE - Reggie White DE - Howie Long DE - Lee Roy Selmon DE - Bruce Smith DT - Randy White DT - Dan Hampton DT - Dave Butz **DT - KEITH MILLARD** LB - Mike Singletary LB - Lawrence Taylor LB - Ted Hendricks LB - Jack Lambert LB - Andre Tippett LB - John Anderson LB - Carl Banks CB - Mike Haynes CB - Mel Blount CB - Frank Minnifield CB - Lester Hayes S - Ronnie Lott S - Kenny Easley S - Deron Cherry S - JOEY BROWNER S - Nolan Cromwell SPECIALISTS P - Sean Landeta P - Reggie Roby

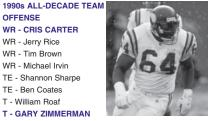
- K Morten Andersen
- K Gary Anderson
- K Eddie Murray
- PR Billy Johnson
- PR John Taylor
- KR Mike Nelms
- KR Rick Upchurch

1990s ALL-DECADE TEAM	100
OFFENSE	
WR - CRIS CARTER	
WR - Jerry Rice	
WR - Tim Brown	
WR - Michael Irvin	11.1
TE - Shannon Sharpe	
TE - Ben Coates	
T - William Roaf	all'h
T - GARY ZIMMERMAN	1.7
T - Tony Boselli	Ra
T - Richmond Webb	
G - Bruce Matthews	Se
G - RANDALL McDANIEL	
G - Larry Allen	2
G - Steve Wisniewski	201
C - Dermontti Dawson	V D
C - Mark Stepnoski	
QB - John Elway	E
QB - Brett Favre	
RB - Barry Sanders	
RB - Emmitt Smith	
RB - Terrell Davis	Ga
RB - Thurman Thomas	
DEFENSE	-
DE - Bruce Smith	
DE - Reggie White	R.
DE - CHRIS DOLEMAN	
DE - Neil Smith	-
DT - Cortez Kennedy	
DT - JOHN RANDLE	
DT - Warren Sapp	
DT - Bryant Young	
LB - Kevin Greene	
LB - Junior Seau	•
LB - Derrick Thomas	
LB - Cornelius Bennett	
LB - Hardy Nickerson	
LB - Levon Kirkland	Sec.
CB - Deion Sanders	
CB - Rod Woodson	
CB - Darrell Green	
CB - Aeneas Williams	
S - Steve Atwater	4
S - LeRoy Butler	9
S - Carnell Lake	13
S - Ronnie Lott	J
SPECIALISTS	
P - Darren Bennett	
P - Sean Landeta	

K - Morten Andersen

K - GARY ANDERSON

- PR Deion Sanders
- PR Mel Grav
- KR Michael Bates
- KR Mel Gray



ndall McDaniel



ry Zimmerman



John Randle



Joey Browner



Ron Yarv



RECORDS

ATTENDANCE RECORDS

TOTAL ATTENDANCE

Year	Home	Average	Away	Pre-Season	Post-Season	Total
1961				82,683 (5)		
1962				103,588 (5)		
1963						
1964						
1965				158,541 (5)		
1966						
1967						860,986
1968				155,591 (5)		926,346
1969				225,513 (6)		1,142,061
1971		49,246				1,091,428
1975						1,092,626
1976						1,187,851
1977						1.147.615
1978	353,497 (8)	44,187		178,682 (4)	69.631	1.074.474
1979	359,781 (8)	44,973		195,286 (4)		1.019.440
1981	361 200 (8)	45 150		192 876 (4)		1 033 236
1982	285 824 (5)	57 165		264 271 (5)	115 153	906 461
1083	466 264 (8)	58 283		202 745 (4)		1 137 415
1084	AAA 300 (8)	55 534		103 303 (4)		1 004 384
1025		56 713		222 051 (4)		1 072 627
1086	463 555 (8)	57 0//		220,001 (4)		1 081 / 80
1007	403,005 (0)			225 608 (4)	185 886	1 121 02/
1000				223,000 (4)	110 514	1 000 005
1000				177,031 (4) 208 605 (4)		1 220 100
1000				200,033 (4)		1 150 600
						1.053.718
1991						
1992				180,305 (4)		
1993						1,258,457
1995						1,102,998
1996						1,081,072
1997	464,834 (8)		513,269 (8)	172,755 (5)		1,351,690
2001	513,344 (8)	64,186		234,482 (4)		
2002	512,517 (8)	64,065		230,466 (4)		1,276,194
2003	513,437 (8)			239,888 (4)		1,257,185
2004	512,969 (8)					1,433,193
2006	509,743 (8)					1,320,012
2007	506,046 (8)			268,178 (4)		1,333,309
2008	506,136 (8)				61,746	1,341,523
Total 1	9.398.790 (364)		20.893.641 (362)	10.399.758 (219)		

LARGEST CROWDS

HOME

Regular Season 64,482 vs. Green Bay, 11/2/03 64,471 vs. Green Bay, 11/22/98 64,381 vs. Denver, 10/19/03

Postseason

64,060 vs. Atlanta, 1/17/99 64,056 vs. Dallas, 1/9/00

Preseason 63,845 vs. Tennessee, 8/23/02 63,804 vs. Indianapolis, 8/24/01

AWAY

Regular Season 90,608, vs. Washington, 9/11/06 83,505 vs. Cleveland, 10/31/65

Postseason 103,438 vs. Oakland (Super Bowl XI in Pasadena), 1/9/77

Preseason

84,236 vs. Atlanta (at Cleveland), 9/2/67

SMALLEST CROWDS

HOME

Regular Season

13,911 vs. Green Bay, 10/4/87 (Metrodome) 26,728 vs. LA Rams, 11/25/62

Postseason

44,626 vs. St. Louis, 12/21/74 57,353 vs. Washington, 1/2/93 (Metrodome)

Preseason

27,982 vs. LA Rams, 9/10/61 34,367 vs. San Diego, 8/3/96 (Metrodome)

AWAY

Regular Season 12,992 vs. Dallas 9/24/61 14,167 vs. Atlanta, 12/15/85

Postseason

22,961 vs. Dallas (at Miami), 1/5/69 54,593 vs. Washington, 1/15/83

Preseason 4,954 vs. Dallas (at Sioux Falls), 8/5/61

VIKINGS ALL-TIME LEADERS

RUSHING

Player	Att.	Yards	Avg.	Long	TD	
1. Smith, Robert (1993-00)	.1,411	6,818	4.8	78t	32	
2. Foreman, Chuck (1973-79)	.1,529	5,879	3.8	51	52	
3. Brown, Bill (1962-74)	.1,627	5,757	3.5	48	52	
4. Brown, Ted (1979-86)	.1,117	4,546	4.1	60	40	
5. Osborn, Dave (1965-75)	.1,172	4,320	3.7	73	29	
6. Nelson, Darrin (1982-89, '91-92)	981	4,231	4.3	72	18	
7. Mason, Tommy (1961-66)	761	3,252	4.3	71	28	
8. Bennett, Michael (2001-05)	713	3,174	4.5	85t	12	
9. Peterson, Adrian (2007-08)	601	3,101	5.2	73t	22	
10 Allen Terry (1990-94)	641	2 795	44	55t	23	

RECEIVING

Player		No.	Yards	Avg.	Long	TD	
1. Carter,	Cris (1990-01)	1,004	12,383	12.3	78t	110	
2. Moss,	Randy (1998-04)	574	9,142	15.9	82t	90	
3. Jordan	, Steve (1982-94)	498	6,307	12.7	68t	29	
4. Carter,	Anthony (1985-93)	478	7,635	16.0	73t	52	
5. Reed, J	lake (1991-99, 01)	413	6,433	15.6	82t	33	
6. Rashad	I, Ahmad (1976-82)	400	5,489	13.7	76t	34	
7. White,	Sammy (1976-86)		6,400	16.3	69t	50	
8. Brown,	Ted (1979-86)	339	2,850	8.4	67t	13	
9. Forema	ın, Chuck (1973-79)	336	3,057	9.1	66t	23	
10. Young,	Rickey (1978-83)	292	2,255	7.6	48	14	

RUSHING-RECEIVING YARDS

Player	Rushing	Receiving	Total
1. Carter, Cris (1990-01)	24	12,383	12,407
2. Moss, Randy (1998-04)	159	9,142	9,301
3. Foreman, Chuck (1973-79)	5,879	3,057	8,936
4. Brown, Bill (1962-74)	5,757	3,177	8,934
5. Smith, Robert (1993-00)	6,818	1,292	8,100

PASSER RATING (MINIMUM 1,500 ATTEMPTS)

Player	Att.	Cmp.	Pct.	Yards	TD	İnt	Lg	Rtg
 Culpepper, Daunte (1999-05) 	2,607	1,678	64.4	20,162	135	86	82t	91.5
 Johnson, Brad	1,670	1,036	62.0	11,098	65	48	82t	82.5
 Tarkenton, Fran	4,569	2,635	57.7	33,098	239	194	89t	80.1

SCORING

	Player	TD	2 pt.	PAT	FG	Total
1.	Cox, Fred (1963-77)	_	—	519	282	1,365
2.	Carter, Cris (1990-01)	110	5	-	_	670
3.	Reveiz, Fuad (1990-95)	_	_	199	133	598
4.	Moss, Randy (1998-04)	91	3	-	_	552
5.	Anderson, Gary (1998-02)	_	—	215	109	542
6.	Brown, Bill (1962-74)	76	_	_	_	456
7.	Foreman, Chuck (1973-79)	75	—	-	_	450
8.	Danmeier, Rick (1978-83)	_	—	154	70	364
9.	Carter, Anthony (1985-93)	54	_	_	_	324
10.	Brown, Ted (1979-86)	53	_	_	_	318

FIELD GOAL PCT. (MINIMUM 100 MADE)

Player	Att.	Made	Pct.	Long
1. Anderson, Gary (1998-02)	129	109	84.5	53
2. Reveiz, Fuad (1990-95)	171	133	77.8	52

PUNTING AVERAGE (MINIMUM 200)

Player	No.	Avg.	Long	Blk.	
1. Kluwe, Chris (2005-08)	318	44.5	70	1	
2. Newsome, Harry (1990-93)	. 308	43.8	84	2	
3. Berger, Mitch (1996-01)	. 386	43.5	75	2	

INTERCEPTIONS

Player	No.	Yards	Avg.	Long	TD
1. Krause, Paul (1968-79)	53	852	16.1	81	2
2. Bryant, Bobby (1967-80)	51	749	14.7	46t	3
3. Sharockman, Ed (1962-72)	40	804	20.1	47t	3
4. Browner, Joey (1983-91)	37	465	12.6	45	3
5. Wright, Nate (1971-80)	31	272	8.8	44	0
6. Lee, Carl (1983-93)	29	350	12.1	58t	2
7. Turner, John (1979-83, 85,87)	22	227	10.3	36	1
Thomas, Orlando (1995-01)	22	225	10.2	45t	2
9. McMillian, Audray (1989-93)	19	227	11.9	51t	3
Kassulke, Karl (1963-72)	19	187	9.8	27	0

SACKS

Player	No.	Yards
1. Eller, Carl (1964-78)	130.0	1,030
2. Marshall, Jim (1961-79)	127.0	1,015
3. Randle, John (1990-00)	114.0	722
4. Page, Alan (1967-78)	108.0	797
5. Doleman, Chris (1985-93, 99)	96.5	729

TACKLES (SPECIAL TEAMS AND DEFENSE)

Player	Solo	Asst.	Total
1. Studwell, Scott (1977-90)	1,308	673	1,981
2. Blair, Matt (1974-85)	986	466	1,452
3. Siemon, Jeff (1972-82)	1,008	374	1,382
4. Page, Alan (1967-78)	868	252	1,120
5. Browner, Joey (1983-91)	743	355	1,098

PUNT RETURNS (MINIMUM 50 RETURNS)

Player	No.	Yards	Avg.	Long	TD	
1. Moore, Mewelde (2004-07)	74	768	10.4	71t	2	
2. Palmer, David (1994-00)	162	1,610	9.9	74t	2	
3. Lewis, Leo (1981-91)	194	1,812	9.3	78t	1	
4. Payton, Eddie (1980-82)	94	733	7.8	35	0	
5. West, Charlie (1968-73)	123	820	6.7	98t	1	

KICKOFF RETURNS (MINIMUM 75 RETURNS)

Player	No.	Yards	Avg.	Long	TD	
1. West, Charlie (1968-73)	78	1,991	25.5	82	0	
2. Jones, Clinton (1967-72)	89	2,209	24.8	96t	1	
3. Nelson, Darrin (1982-89, 91-92)	159	3,619	22.8	50	0	
4. Payton, Eddie (1980-82)	104	2,353	22.6	99t	1	
5. Palmer, David (1994-00)	145	3,274	22.6	88t	1	

COMBINED YARDAGE

					Int.	Punt	Kick	Fum.
	Player	Total	Rush	Rec.	Ret.	Ret.	Ret.	Ret.
1.	Carter, Cris	12,410	24	12,383	-	-	_	3
2.	Nelson, Darrin (1982-89, 91-92)	10,365	4,231	2,202	_	313	3,619	—
3.	Moss, Randy (1998-04)	. 9,496	159	9,142	-	162	33	_
4.	Brown, Bill (1962-74)	. 9,237	5,757	3,177	_	0	303	—
5.	Foreman, Chuck (1973-79)	. 8,970	5,879	3,057	-	0	34	-

	 0		1	0
R	 ~	н	 м	

RUS	SHING							PAS	SSING
Year	Player	Att.	Yards	Avg.	Lg.	TD	NFL/NFC	Year	Player
1961	McElhenny, Hugh	120	570	4.8	41	3	15	1961	*Tarkenton,
1962	Mason, Tommy	167	740	4.4	71	2	10		Tarkenton, F
1963	Mason, Tommy	166	763	4.6	70t	7	5		Tarkenton, F
1964	Brown, Bill	226	866	3.8	48	7	4		Tarkenton, F
1965	Brown, Bill	160	699	4.5	40	6	6		Tarkenton, F
1966	Brown, Bill	251	829	3.3	33t	6	4		Tarkenton, F
1967	Osborn, Dave	215	972	4.5	73t	2	2	1967	
1968	Brown, Bill	222	805	3.6	32	11	8	1968	
1969	Osborn, Dave	186	643	3.5	58t	7	10	1969	Kapp, J.
1970	Osborn, Dave	207	681	3.2	16	5	13T/8	1970	
1971	Jones, Clinton	180	675	3.7	73t	4	20/10	1971	Cuozzo, G.
1972	Reed, Oscar	151	639	4.2	43	2	26/12	1972	Tarkenton, F
1973	*Foreman, Chuck	182	801	4.4	50t	4	18/9	1973	Tarkenton, F
1974	Foreman, Chuck	199	777	3.9	32	9	11/4	1974	
1975	Foreman, Chuck	280	1,070	3.8	31t	13	5/2	1975	Tarkenton, F
1976	Foreman, Chuck	278	1,155	4.1	46	13	6/4		Tarkenton, F
1977	Foreman, Chuck	270	1,112	4.1	51	6	6/3	1977	
1978	Foreman, Chuck	237	749	3.2	21	5	22/8	1978	
1979	Young, Rickey	188	708	3.8	23t	3	22T/10T		Kramer, T.
1980	Brown, Ted	219	912	4.2	55t	8 6	10/7	1980	
1981 1982	Brown, Ted	274 120	1,063	3.9 4.3	34	1	15/9		Kramer, T.
1982	Brown, Ted	120	515 642	4.3	30 56t	1	19T/9T 31/16		Kramer, T.
1963	Nelson, Darrin *Anderson, Alfred	201	773	4.2 3.8	23	2	20/12		Dils, S. Kramer, T.
1985	Nelson, Darrin	201	893	3.0 4.5	23	2	19/11		Kramer, T.
1986	Nelson, Darrin	191	793	4.2	42	4	16/10		Kramer, T.
1987	Nelson, Darrin	131	642	4.9	72	2	16/8	1987	
1988	Nelson, Darrin	112	380	3.4	27	1	53/23		Wilson, W.
1989	Walker, Herschel	169	669	4.0	47	5	20/10		Wilson, W.
1990	Walker, Herschel	184	770	4.2	58t	5	19/9	1990	Gannon, R.
1991	Walker, Herschel	198	825	4.2	71t	10	11/5	1991	Gannon, R.
1992	Allen, Terry	266	1.201	4.5	51	13	6/3	1992	
1993	Graham, Scottie	118	488	4.1	31	3	34/16	1993	McMahon, J
1994	Allen, Terry	255	1,031	4.0	45	8	8/4	1994	
1995	Smith, Robert	139	632	4.5	58t	5	30/15	1995	
1996	Smith, Robert	162	692	4.3	57	3	24/10		Johnson, B.
1997	Smith, Robert	232	1.266	5.5	78t	6	7/3	1997	Johnson, B.
1998	Smith, Robert	249	1,187	4.8	74t	6	11/5	1998	Cunningham
1999	Smith, Robert	221	1,015	4.6	70t	2	14/7	1999	
2000	Smith, Robert	295	1.521	5.2	72t	7	2/1	2000	Culpepper, D
2001	*Bennett, Michael	172	682	4.0	31t	2	27/13	2001	
2002	Bennett, Michael	255	1.296	5.1	85t	5	11/3	2002	
2003	Williams, Moe	174	745	4.3	61	5	27/14	2003	Culpepper, D
2004	Smith, Onterrio	124	544	4.4	38	2	36/18	2004	
2005	Moore, Mewelde	155	662	4.3	33	1	29/11	2005	Johnson, B.
2006	Taylor, Chester	303	1,216	4.0	95t	6	9/5	2006	Johnson, B.
2007	*Peterson, Adrian	238	1,341	5.6	73t	12	2/1	2007	
2008	Peterson, Adrian	363	1,760	4.8	67t	10	1/1	2008	Frerotte, G.
								1	

	Joinu								
Year	Player		Cmp.	Pct.	Yds.	TD	Int.	Rtg.	NFL/NFC
1961	*Tarkenton, F.	280	157	56.1	1,997	18	17	74.7	8
1962	Tarkenton, F.	329	163	49.5	2,595	22	25	66.9	12
1963	Tarkenton, F.	297	170	57.2	2,311	15	15	78.0	6
1964	Tarkenton, F.	306	171	55.9	2,506	22	11	91.8	2
1965	Tarkenton, F.	329	171	52.0	2,609	19	11	83.8	6
1966	Tarkenton, F.	358	192	53.6	2,561	17	16	73.8	6
1967	Kapp, J.	214	102	47.7	1,386	8	17	48.2	19
1968	Kapp, J.	248	129	52.1	1,695	10	17	58.8	13
1969	Kapp, J.	237	120	50.6	1,726	19	13	78.5	10
1970	Cuozzo, G.	257	128	49.8	1.720	7	10	64.3	20/10
1971	Cuozzo, G.	168	75	44.6	842	6	8	52.2	25T/14
1972	Tarkenton, F.	378	215	56.9	2.651	18	13	80.2	3/3
1973	Tarkenton, F.	274	169	61.7	2,113	15	7	93.2	2/2
1974	Tarkenton, F.	351	199	56.7	2.598	17	12	82.1	7/4
1975	Tarkenton, F.	425	273	64.2	2.994	25	13	91.8	2/1
1976	Tarkenton, F.	412	255	61.8	2,961	17	8	89.3	6/3
1977	Tarkenton, F.	258	155	60.1	1.734	9	14	69.2	9/3
1978	Tarkenton, F.	572	345	60.3	3,468	25	32	68.9	12/4
1979	Kramer, T.	566	315	55.7	3,397	23	24	69.3	17T/6T
	Kramer, T.	522	299	57.3	3,582	19	23	72.2	19/9
	Kramer, T.	593	322	54.3	3,912	26	24	72.6	18/10
	Kramer, T.	308	176	57.1	2.037	15	12	77.3	13T/8
	Dils, S.	444	239	53.8	2,840	11	16	66.8	22/11
	Kramer, T.	236	124	52.5	1.678	9	10	70.6	23/12
	Kramer, T.	506	277	54.7	3,522	19	26	67.8	21/11
	Kramer, T.	372	208	55.9	3,000	24	10	92.6	1/1
	Wilson, W.	264	140	53.0	2.106	14	13	76.7	16/8
	Wilson, W.	332	204	61.4	2,746	15	9	91.5	3/1
1989	Wilson, W.	342	184	53.8	2,467	9	12	71.1	21/9
	Gannon, R.	349	182	52.1	2,278	16	16	68.9	23T/12
	Gannon, R.	354	211	59.6	2,166	12	6	81.5	11/6
	Gannon, R.	279	159	57.0	1,905	12	13	72.9	18/11
	McMahon, J.	331	200	60.4	1,968	9	8	76.3	16/7
1994		601	371	61.7	4.264	18	19	79.9	13/7
1995	Moon, W.	606	377	62.2	4.228	33	14	91.5	7/6
1996	Johnson, B.	311	195	62.7	2,258	17	10	89.4	3/3
1997	Johnson, B.	452	275	60.8	3.036	20	12	84.5	9/4
1998	Cunningham, R	. 425	259	60.9	3,704	34	10	106.0	1/1
	George, J.	329	191	58.1	2.816	23	12	94.2	3/3
	Culpepper, D.	474	297	62.7	3.937	33	16	98.0	4/3
2001		366	235	64.2	2.612	14	13	83.3	11/6
	Culpepper, D.	549	333	60.7	3.853	18	23	75.3	26/11
	Culpepper, D.	454	295	65.0	3,479	25	11	96.4	3/1
	Culpepper, D.	548	379	69.2	4,717	39	11	110.9	2/1
	Johnson, B.	294	184	62.6	1.885	12	4	88.9	11/3
	Johnson, B.	439	270	61.5	2,750	.2	15	72.0	27/15
2007	Jackson, T.	294	171	58.2	1.911	9	12	70.8	28/13
	Frerotte, G.	301	178	59.1	2,157	12	15	73.7	28/14

*rookie



Hugh McElhenny (left) led the team in rushing in the inaugural 1961 season and went on to the Pro Bowl, while Tommy Mason (right) led the Vikes' rushing attack in 1962 and '63.



Gary Cuozzo notched a 16-5 record in his 21 games as starting QB for the Vikings.

RECEIVING

Year	Player	No.	Yds.	Avg.	Long	TD	NFL/NFC	Year	Player
1961	Reichow, Jerry	50	859	17.2	51t	11	12T	1961	*Mercer, Mike
1962	Reichow, Jerry	39	561	14.4	41	3	22T	1962	Mercer, Mike
1963	Flatley, Paul	51	867	17.0	62	4	10T	1963	Cox, Fred
1964	Brown, Bill	48	703	14.6	64	9	11	1964	Walden, Bobby
1965	Flatley, Paul	50	896	17.9	58	7	10T	1965	Walden, Bobby
1966	Flatley, Paul	50	777	15.0	41	3	10T	1966	Walden, Bobby
1967	Osborn, Dave	34	272	8.0	29	1	30T	1967	Walden, Bobby
1968	Washington, Gene	46	756	16.3	61	6	9	1968	Hill, King
1969	Washington, Gene	39	821	21.1	83t	9	29	1969	Lee, Bob
1970	Washington, Gene	44	702	15.9	49t	4	16T/11T	1970	McNeill, Tom
1971	Grim. Bob	45	691	15.3	55t	7	13T/7	1971	Lee, Bob
1972	Gilliam, John	47	1.035	22.0	66t	7	10T/5T	1972	Eischeid, Mike
1973	Gilliam, John	42	907	21.6	54t	8	19T/8T	1973	Eischeid, Mike
1974	Foreman, Chuck	53	586	11.1	66t	6	8/6	1974	Eischeid, Mike
1975	Foreman, Chuck	73	691	9.5	33	9	1/1	1975	*Clabo, Neil
1976	Foreman, Chuck	55	567	10.3	41t	1	5/2	1976	Clabo, Neil
1977	Rashad, Ahmad	51	681	13.4	48t	2	5T/1	1977	Clabo, Neil
1978	Young, Rickey	88	705	8.0	48	5	1/1	1978	Coleman, Greg
1979	Rashad, Ahmad	80	1.156	14.5	40 52t	9	2/1	1979	Coleman, Greg
1979	Rashad, Ahmad	69	1,156	14.5	76t	9 5	5/4	1980	Coleman, Greg
1980	Brown. Ted	83	694	8.4	63	2	3/2	1981	Coleman, Greg
1982	Brown, Ted	03 31	207	6.7	29	2	3/2 32T/17T	1982	Coleman, Greg
1962		51	618	12.1	29 68	2	321/1/1 33T/18T	1983	Coleman, Greg
	Nelson, Darrin				68 56	4		1984	Coleman, Greg
1984	Lewis, Leo	47	830	17.7			44/23	1985	Coleman, Greg
1985	Jordan, Steve	68	795	11.7	32	0	15/7	1986	Coleman, Greg
1986 1987	Jordan, Steve	58	859	14.8	68t	6 7	29T/12	1987	Coleman, Greg
	Carter, Anthony	38	922	24.3	73t		48T/19T	1988	Scribner, Bucky
1988	Carter, Anthony	72	1,225	17.0	67t	6	9T/7T	1989	Scribner, Bucky
1989	Carter, Anthony	65	1,066	16.4	50	4	17/12	1990	Newsome, Harry
1990	Carter, Anthony	70	1,008	14.4	56t	8 5	12/6	1991	Newsome, Harry
1991	Carter, Cris	72	962	13.4	50		9T/4	1992	Newsome, Harry
1992	Carter, Cris	53	681	12.8	44	6	33T/20	1993	Newsome, Harry
1993	Carter, Cris	86	1,071	12.5	58	9	4T/4T	1994	Saxon, Mike
1994	Carter, Cris	122	1,256	10.3	65t	7	1/1	1995	Saxon, Mike
1995	Carter, Cris	122	1,371	11.2	60t	17	2T/2T	1996	Berger, Mitch
1996	Carter, Cris	96	1,163	12.1	43t	10	5/4	1997	Berger, Mitch
1997	Carter, Cris	89	1,069	12.0	43	13	4/3	1998	Berger, Mitch
1998	Carter, Cris	78	1,011	13.0	54t	12	11T/5	1999	Berger, Mitch
1999	Carter, Cris	90	1,241	13.8	68	13	5T/2	2000	Berger, Mitch
2000	Carter, Cris	96	1,274	13.3	53	9	6/3	2000	Berger, Mitch
2001	Moss, Randy	82	1,233	15.0	73t	10	16/7	2001	Richardson, Kyle
2002	Moss, Randy	106	1,347	12.7	60	7	3/1	2002	*Johnson, Eddie
2003	Moss, Randy	111	1,632	14.7	72	17	2/2	2003	Bennett, Darren
2004	Wiggins, Jermaine	71	705	9.9	39	4	28/14	2004	*Kluwe, Chris
2005	Wiggins, Jermaine	69	568	8.2	24	1	29T/12T	2005	
2006	Taylor, Travis	57	651	11.4	36	3	48T/26T	2006	Kluwe, Chris
2007	Wade, Bobby	54	647	12.0	40	3	52T/27T		Kluwe, Chris
2008	Wade, Bobby	53	645	12.2	59t	2	56T/24T	2008	Kluwe, Chris
								L .	

*rookie

PUNTING

No. Avg.

63 39.0 59 2

19 43.5 77

70 38.7 57 0

72 46.4 73 0

51 42.1 61 0

60 41.1 70

75 41 6 76 0

35 41.0 53 0

67 40.0 56 0

61 38.0 64 0

89

62 42.7 61 1

66 39.8

73 36.1

73 41.1 62 2

69 38.8 55 0

83 39.8 69 Ō

51 39.0 59 1

90 39.5 70 1

81 38.8 67 0

88 41.4 73 0

58 41.1 67 0

91 41.5 65 0

82

67 42.8 62

67 41.4 69 0

45 39.7 54

84 40.3 55 2

72

78 42.3 61 1

68 72 45.5

90 42.9 64 0

77 42.9 67 0

72 40.9

88 41.1 63 2 0

73 42.9 65

55 44.7 67 0

61 45.4 75 0

62 44.7 60 0

47 43.5

62 39.9 59

56 39.1 55 1

57 39.3 61 0

71 44.1 62 0

93 42.3

81 44.7 70 0

47.6 73

39.6

42.4 62 0

39.8 55 Blckd

0

0 57

0

1

0

0

0

0 67

1

65 45.0

84 1

60

68 0

62 1

Long

58 0

50 1 NFL/NFC

12

12

15

1

8

9

6

DNQ

25/12

20/10

5T/2T

21/12

25/12

7/4

19/8

11/7

14/7

20/10

24/13

12/7

13/9

7/2

7/4

11/7

19/9

15T/8

19/9

7T/5

2/1

2/1

12T/6T

23T/11T

26/13

13T/5T

7T/3

2/1

4T/1

7T/2T

28T/14

27/14

29/15

25/14

6/2

8/4

4/3

7T/5

12T/4T

10



Ahmad Rashad was the 1st Vikings player with consecutive 1,000-yard receiving seasons.



Greg Coleman led the Vikings in punting from 1978-87 and still holds several career punting records.



Gene Washington led the Vikings in receiving from 1968-70

SCORING

800	RING						FIEL	D GUA
Year	Player	TD	PAT	FG	Tot.	NFL/NFC	Year	Player
1961	Reichow, Jerry	11	_	—	66	16T	1961	*Mercer,
1962	Christopherson, Jim	-	28	11	61	20	1962	Christoph
1963	Cox, Fred	-	39	12	75	10	1963	Cox, Fred
1964	Cox, Fred	_	40	21	103	6	1964	Cox, Fred
1965	Cox, Fred	-	44	23	113	3	1965	Cox, Fred
1966	Cox, Fred	-	34	18	88	11	1966	Cox, Fred
1967	Cox, Fred	-	26	17	77	8	1967	Cox, Fred
1968	Cox, Fred	-	31	19	88	6	1968	Cox, Fred
1969	Cox, Fred	_	43	26	121	1	1969	Cox, Fred
1970	Cox, Fred	-	35	30	125	1/1	1970	Cox, Fred
1971	Cox, Fred	-	25	22	91	8T/4T	1971	Cox, Fred
1972	Cox, Fred	-	34	21	97	9T/5T	1972	Cox, Fred
1973	Cox, Fred	—	33	21	96	12/8	1973	Cox, Fred
1974	Foreman, Chuck	15	_	—	90	4T/3	1974	Cox, Fred
1975	Foreman, Chuck	22	_	_	132	2/1	1975	Cox, Fred
1976	Cox, Fred	_	32	19	89	5/3	1976	Cox, Fred
1977	Foreman, Chuck	9	_	_	54	24T/9T	1977	Cox, Fred
	White, Sammy	9	_	_	54	24T/9T	1978	Danmeier
1978	Danmeier, Rick	_	36	12	72	19T/7T	1979	Danmeier
1979	Danmeier, Rick	-	28	13	67	30/12	1980	Danmeier
1980	Danmeier, Rick	-	33	16	81	16T/7T	1981	Danmeier
1981	Danmeier, Rick	_	34	21	97	15/8	1982	Danmeier
1982	Danmeier, Rick	_	23	8	47	26/15	1983	Ricardo,
1983	Ricardo, Benny	_	33	25	108	13/9	1984	Stenerud
1984	Stenerud, Jan	_	30	20	90	24/12	1985	Stenerud
1985	Stenerud, Jan	_	41	15	86	25/14	1986	Nelson, C
1986	Nelson, Chuck	_	44	22	110	4/3	1987	Nelson, C
1987	Nelson, Chuck	_	36	13	75	20T/10	1988	Nelson, C
1988	Nelson, Chuck	-	48	20	108	9T/4T	1989	Karlis, Ri
1989	Karlis, Rich	_	27	31	120	3T/3T	1990	Igwebuik
1990	Igwebuike, Donald	-	19	14	61	39/21	1991	Reveiz, F
1991	Reveiz, Fuad	_	34	17	85	21T/11T	1992	Reveiz, F
1992	Reveiz, Fuad	_	45	19	102	12/5	1993	Reveiz, F
1993	Reveiz, Fuad	_	27	26	105	14T/7	1994	Reveiz, F
1994	Reveiz, Fuad	_	30	34	132	2T/1T	1995	Reveiz, F
1995	Reveiz, Fuad	-	44	26	122	7T/4T	1996	Sisson, S
1996	Sisson, Scott	_	30	22	96	21/9	1997	Murray, E
1997	Carter, Cris	13	_	3 (2pt)	84	26T/11T	1998	Anderson
1998	Anderson, Gary	_	59	35	164	1/1	1999	Anderson
1999	Anderson, Gary	_	46	19	103	20/7	2000	Anderson
2000	Anderson, Gary	_	45	22	111	11/6	2001	Anderson
2001	Anderson, Gary	_	29	15	74	33T/15	2002	Anderson
2002	Anderson, Gary	_	36	18	90	28T/14	2003	Elling, Aa
2003	Elling, Aaron	_	48	18	102	17T/8T	2004	Andersen
	Moss, Randy	17	_	_	102	17T/8T	2005	Edinger,
2004	Andersen, Morten	_	45	18	99	20T/7T	2006	Longwell
2005	Edinger, Paul	_	31	25	106	19/7	2007	Longwell
2006	Longwell, Ryan	_	27	21	90	31/14	2008	Longwell
2000	Longwell, Ryan	_	39	20	99	24T/11T	2000	201191701
2008	Longwell, Ryan	_	40	29	127	7T/6T	*rool	kie
2000	g,, u.u.u		.5	20		, 51		

FIELD GOALS

Year	Player	Att.	Made	Pct.	Long	NFL/NFC
1961	*Mercer, Mike	21	9	42.9	34	11
1962	Christopherson, Jim	20	11	55.0	44	61
1963	Cox, Fred	24	12	50.0	46	71
1964	Cox, Fred	33	21	63.6	47	3
1965	Cox, Fred	35	23	65.7	53	1
1966	Cox, Fred	33	18	54.5	44	10
1967	Cox, Fred	33	17	51.5	44	7
1968	Cox, Fred	29	19	65.5	45	3
1969	Cox, Fred	37	26	70.3	48	1
1970	Cox, Fred	46	30	65.2	47	8/5
1971	Cox, Fred	32	22	68.7	47	5/3
1972	Cox, Fred	33	21	63.6	43	13T/41
1973	Cox, Fred	35	21	60.0	41	19T/91
1974	Cox, Fred	20	12	60.0	46	14T/71
1975	Cox, Fred	17	13	76.4	52	6/4
1976	Cox, Fred	31	19	61.3	49	11/7
1977	Cox, Fred	17	8	47.1	42	23/12
1978	Danmeier, Rick	19	12	63.2	47	18/1
1979	Danmeier, Rick	22	13	59.1	44	22/1
1980	Danmeier, Rick	26	16	61.5	47	18T/9
1981	Danmeier, Rick	25	21	84.0	45	2/2
1982	Danmeier, Rick	14	8	57.1	43	24T/12
1983	Ricardo, Benny	33	25	75.8	47	14/
1984	Stenerud, Jan	23	20	87.0	54	1/*
1985	Stenerud, Jan	26	15	57.7	49	25/12
1986	Nelson, Chuck	28	22	78.6	53	4/2
1987	Nelson, Chuck	24	13	54.2	51	27/13
1988	Nelson, Chuck	25	20	80.0	49	6/2
1989	Karlis, Rich	39	31	79.5	51	5/
1990	lgwebuike, Donald	16	14	87.5	48	4/
1991	Reveiz, Fuad	24	17	70.8	50	17/9
1992	Reveiz, Fuad	25	19	76.0	52	12/
1993	Reveiz, Fuad	35	26	74.3	51	10T/6
1994	Reveiz, Fuad	39	34	87.2	51	3/
1995	Reveiz, Fuad	36	26	72.2	51	13T/6
1996	Sisson, Scott	29	22	75.9	44	18T/8
1997	Murray, Eddie	17	12	70.6	49	28T/14
1998	Anderson, Gary	35	35	100.0	53	2/
1999	Anderson, Gary	30	19	63.3	44	23T/9
2000	Anderson, Gary	23	22	95.7	49	17T/9
2001	Anderson, Gary	18	15	83.3	44	29/14
2002	Anderson, Gary	23	18	78.3	53	23/12
2003	Elling, Aaron	25	18	72.0	51	23T/12
2004	Andersen, Morten	22	18	81.8	48	23T/11
2005	Edinger, Paul	34	25	73.5	56	12T/6
2006	Longwell, Ryan	25	21	84.0	49	22T/1
2007	Longwell, Ryan	24	20	83.3	55	28/14
2008	Longwell, Ryan	34	29	85.3	54	8T/5

Chuck Foreman scored a Vikings record 22 TDs in 1975.



Fred Cox holds the Vikings career scoring record and led the team in scoring 12 times.



Gary Anderson led the team in scoring from 1998-2002 and set a record with 164 points in 1998.

KICKOFF RETURNS

Year 1961	Player *Mason, Tommy	No. 25	Yds. 603	Avg. 24.1	Long 42	TD 0	NFL/NFC 15	Year 1961	Player *Mason, Tommy
1962	Butler, Billy	26	588	22.6	45	Ő	17	1962	Butler, Billy
1963	Butler, Billy	33	713	21.6	35	Ő	17	1963	Butler, Billy
1964	Butler, Billy	26	597	23.0	34	Ö	17	1964	Butler, Billy
1965	*Rentzel, Lance	23	602	26.2	1011	1	10	1965	Mason, Tommy
1966	Fitzgerald, Mike	14	301	21.5	28	Ó	21	1966	Sharockman, Ed
1967	Jones, Clinton	25	597	23.8	96t	1	14	1967	Grim, Bob
1968	*West, Charlie	22	576	26.1	82	0	6	1968	*West, Charlie
1969	Jones, Clinton	17	444	26.1	71	Ö	7	1969	West, Charlie
1970	Jones, Clinton	19	452	23.7	41	0	17/7	1970	West, Charlie
1971	West, Charlie	24	556	23.0	36	Ö	19/13	1971	West, Charlie
1972	Gilliam, John	14	369	26.3	47	Ő	8/6	1972	Gilliam, John
1973	McClanahan, Brent	16	410	25.6	45	Ő	14/5	1973	Bryant, Bobby
1974	McClanahan, Brent	23	549	23.9	52	Ö	20/10	1974	Wallace, Jackie
1975	McClanahan, Brent	17	360	21.2	42	Ő	30/15	1975	Bryant, Bobby
1976	*Willis, Leonard	24	552	23.0	57	Ö	19T/8	1976	*Willis, Leonard
1977	Moore, Manfred	24	523	21.8	48	Ő	25/15	1977	Moore, Manfred
1978	*Miller, Kevin	40	856	21.4	38	Ő	24T/10T	1978	*Miller, Kevin
1979	Edwards, Jimmy	44	1,103	25.1	83	0	2/1	1979	Edwards, Jimmy
1980	Pavton, Eddie	53	1,184	22.3	59	Ő	14T/7	1980	Pavton, Eddie
1981	Payton, Eddie	39	898	23.0	99t	1	11/6	1981	Payton, Eddie
1982	Redwine, Jarvis	12	286	23.8	76	0 0	5/3	1982	Payton, Eddie
1983	Nelson, Darrin	18	445	24.7	50	0	3/1	1983	Bess. Rufus
1984	Nelson, Darrin	39	891	22.8	47	Ö	6/3	1984	Nelson, Darrin
1985	*Rhymes, Buster	53	1.345	25.4	88	Ő	5/4	1985	Nelson, Darrin
1986	Bess, Rufus	31	705	22.7	43	0	9/4	1986	Bess, Rufus
1987	Guggemos, Neal	36	808	22.4	42	Ő	7T/5T	1987	Lewis, Leo
1988	*Harris, Darryl	39	833	21.4	30	0	12T/4T	1988	Lewis, Leo
1989	Nelson, Darrin	14	307	21.9	32	Ö	DNQ	1989	Lewis, Leo
1990	Walker, Herschel	44	966	22.0	64	Ő	7/5	1990	Lewis, Leo
1991	Nelson, Darrin	31	682	22.0	50	Ö	9/6	1991	Lewis, Leo
1992	Nelson, Darrin	29	626	21.6	53	Ő	10T/7	1992	Parker, Anthony
1993	*Ismail, Qadry	42	902	21.5	47	Ő	10/7	1993	*Guliford, Eric
1994	Ismail, Qadry	35	807	23.1	61	Ö	13/10	1994	*Palmer, David
1995	Ismail, Qadry	42	1,037	24.7	71	Ő	7T/2	1995	Palmer, David
1996	Ismail, Qadry	28	527	18.8	32	Ö	38/19	1996	Palmer, David
1997	Palmer, David	32	711	22.2	62	Ő	20/13	1997	Palmer, David
1998	Palmer, David	50	1,176	23.5	88t	1	18/9	1998	Palmer, David
1999	Tate, Robert	25	627	25.1	76t	i	4/3	1999	Moss, Randy
2000	*Walters, Troy	30	692	23.1	38	0	18/9	2000	*Walters, Troy
2001	Jacquet, Nate	46	1,012	22.0	53	Ö	24T/13	2001	Jacquet, Nate
2002	Williams, Moe	24	516	21.5	51	Ő	32/20	2002	*Davis, Nick
2003	*Smith, Onterrio	27	588	21.8	46	Ő	24/13	2003	*Howry, Keenan
2004	Campbell, Kelly	35	760	21.7	55	Ö	26/14	2004	Burleson, Nate
2005	Robinson, Koren	47	1,221	26.0	86t	1	5/1	2005	Moore, Mewelde
2005	Johnson, Bethel	45	1,054	23.4	65	Ó	21/10	2005	Moore, Mewelde
2007	*Allison, Aundrae	20	574	28.7	104t	1	3/1	2007	Moore, Mewelde
2008	Hicks, Maurice	29	690	23.8	38	0 0	24/13	2008	Berrian, Bernard
2000		20	000	20.0	00		2-1/10	2000	soman, pornard

*rookie

PUNT RETURNS

No. Yds. Avg. Long TD NFL/NFC

14 146 10.4 23 0

12 169 14.1 46 0

21 220 10.5 60t 1

22 156 7.1 32 0

9 63 7.0 17 0

9 95 10.5 76 0

25 101 4.0 81 0

20 201 10.0 98t 1

39 245 6.3

29 169 5.8 53 0

18 94 5.2 16 0

16 110 6.8 23 0

25 140 5.6 16 0

25 191 7.6 30 0

19 125 6.6 16 0

30 207 6.9 29 0 27T/13T

47 277 5.9 28 0

48 239 5.0 47 0

33 186 5.6 42 0

34 251 7.4 19 0

38 303 8.0 28 0

22 179 8.1 35 0

21 158 7.5 23 0

23 180 7.8 21 0

16 133 8.3 21 0

23

22 275 12.5 78t 1

58 550 9.5 64 0

44 446 10.1 65 0

25

30 225 7.5

33 336 10.2 42 0

29 212 7.3 50 0

30 193 6.4 20 0

26 342 13.2 74t 1

22 216 9.8 69t 1

34 444 13.1 57 0

28 289 10.3 53 0

17 162 9.5 64t 1

15 217 14.5 63 0

29 219 7.6 23 0

24 190 7.9 57 0

35 247 7.1 52 0

25

21

36 365 10.1 71t 1

13

7 114 16.3

162 7.0

180

214

245

130

8.6 91t 1

11.7

10.0

71t

42 0

82t 1

1

7.2 30 0 7.5 44 0



Clinton Jones scored on a 96-yard kickoff return and an 80-yard rush during his career.



Charlie West led the Vikings in punt and kick returns as a rookie in 1968.



David Palmer scored 3 TDs on returns during his career- 2 on punt returns and took back 1 kickoff.

5

4

12

DNQ

DNQ

55

0

Ō

15

12

4

6

24/10

22/9

13T/6T

26/12

30/15

25/15

33/15

30/15

26/12

25/13

18/10

13/6 25/13

19/9

DNQ

20/10

5T/3T

12/5

8/7

18T/12

19/14

21/10

24/11

1/1

12/6

3/1

14/8

DNQ

DNQ

22/12

17/12

25/11

16/7

3/2

11/4

DNQ

DNQ

9/4

DNQ

INTERCEPTIONS

Year	Player	No.	Yds.	Avg.	Long	TD	NFL/NFC
1961	*Hawkins, Rip	5	70	14.0	34	0	16T
1962 1963	Sharockman, Ed	6 5	92 93	15.3	32	0	9T 14T
1963	Sharockman, Ed	5 6	93 48	18.6 8.0	47 32	1	141 5T
1965	*Rose, George	6	48		32 40	1	3T
	Sharockman, Ed			19.7			
1966 1967	Hackbart, Dale	5 5	73 98	14.6 19.6	41t 40	1	9T 13T
	Mackbee, Earsell						
1968 1969	Krause, Paul	7 8	82 97	11.7 12.1	29 56	0	7T 2T
1969	Bryant, Bobby	7	132	12.1	20 43	1	5T/2T
1970	Sharockman, Ed	7	236	33.7	43 89	0	6T/3
1971	West, Charlie	6	230	33.7 18.1	89 35	2	7T/3T
1972	Krause, Paul	0 7	109	15.0	35 46	1	3/1
1973	Bryant, Bobby Wright, Nate	6	91	15.0	40	0	9T/4T
1974		10	201	20.1	44 81	0	2/1
1975	Krause, Paul Wright, Nate	7	47	20.1	21	0	6T/4T
1970	Bryant, Bobby	4	47	11.0	41	0	29T/15T
1977		4	69	9.9	23	0	291/131 6T/4T
1970	Bryant, Bobby Hannon, Tommy	4	85	21.3	23 52	0	32T/13T
19/9	Wright, Nate	4	44	11.0	32	0	32T/13T
1980	Turner, John	6	22	3.7	13	0	13T/4T
1981	Hannon, Tommy	4	28	7.0	28	0	32T/20T
1301	Teal, Willie	4	23	5.8	15	0	32T/20T
1982	Teal, Willie	4	15	3.8	13	0	9T/4T
1983	Turner, John	6	37	6.7	22	0	15T/8T
1000	Swain, John	6	12	2.0	11	Ő	15T/8T
1984	Bess, Rufus	3	7	2.4	7	0	53T/24T
1985	Turner, John	5	62	12.4	25	Ő	21T/10T
1986	Holt. Issiac	8	54	6.8	27	Ő	5T/4T
1987	Browner, Joey	6	67	11.2	23	Ő	2T/2T
1988	Lee, Carl	8	118	14.8	58t	2	2T/2T
1989	Browner, Joey	5	70	14.0	34	0	16T/9T
1990	Browner, Joey	7	103	14.7	31	1	3T/2T
1991	Browner, Joey	5	97	19.4	45	Ó	8T/5T
1992	McMillian, Audray	8	157	19.6	61t	2	1T/1
1993	Glenn, Vencie	5	49	9.8	23	0	14T/6T
1994	Parker, Anthony	4	99	24.8	44t	2	21T/12T
	Glenn, Vencie	4	55	13.8	32	0	21T/12T
1995	*Thomas, Orlando	9	108	12.0	45t	1	1/1
1996	Thomas, Orlando	5	57	11.4	34	0	11T/6T
1997	Washington, D.	4	71	17.8	27	0	23T/16T
1998	Hitchcock, Jimmy	7	242	34.6	79t	3	5T/2T
1999	Griffith, Robert	3	0	0.0	0	0	43/21
2000	Wong, Kailee	2	28	14.0	14	0	65T/34T
	Tate, Robert	2	12	6.0	12	0	65T/34T
2001	Griffith, Robert	2	25	12.5	14	0	72T/37T
	*Kelly, Eric	2	-7	-3.5	2	0	72T/37T
2002	Biekert, Greg	4	26	6.5	20	0	22T/11T
2003	Russell, Brian	9	185	20.6	50	0	1T/1T
2004	Winfield, Antoine	3	89	29.7	56	0	48T/23T
2005	Sharper, Darren	9	276	30.7	92t	2	3/1
2006	Smith, Dwight	4	81	20.3	47	0	18T/7T
	Winfield, Antoine	4	33	8.3	26	1	18T/7T
	Sharper, Darren	4	10	2.5	10	0	18T/7T
2007	Smith, Dwight	4	112	28.0	93t	1	23T/11T
	Sharper, Darren	4	61	15.3	41	1	23T/11T
2008	Leber, Ben	2	29	14.5	28	0	31T/15T
	Sapp, Benny	2	13	6.5	14	0	31T/15T
	Winfield, Antoine	2	5	2.5	4	0	31T/15T
	Williams, Madieu	2	-1	-0.5	0	0	31T/15T

TACKLES	(DEFENSIVE	ONLY)
---------	------------	-------

IAU	KLLO (DLI LI	IOIVL	UNL	1)	
Year	Player		Solo	Assists	Total
1961	*Hawkins, Rip		100	26	126
1962	Hawkins, Rip		74	16	90
1963	Hawkins, Rip		94	20	114
1964	Hawkins, Rip		61	38	99
1965	Vargo, Larry		78	10	88
1966	Warwick, Lonnie		66	26	92
1967	Warwick, Lonnie		90	23	113
1968	Page, Alan		66	30	96
1969	Warwick, Lonnie		70	6	76
1970	Warwick, Lonnie		60	11	70
			87		
1971	Hilgenberg, Wally			23	110
1972	Page, Alan		99	33	132
1973	Siemon, Jeff		112	43	155
1974	Siemon, Jeff		105	46	151
1975	Page, Alan		82	40	122
1976	Siemon, Jeff		120	41	161
1977	McNeill, Fred		92	44	136
1978	Siemon, Jeff		170	59	229
1979	Blair, Matt		132	37	169
1980	Studwell, Scott		151	54	205
1981	Studwell, Scott		156	74	230
1982	Studwell, Scott		85	37	122
1983	Studwell, Scott		132	83	215
1984			142	71	213
1984 1985	Studwell, Scott		142	97	213
	Studwell, Scott				
1986	Browner, Joey		98	41	139
1987	Solomon, Jesse		92	29	121
1000	Browner, Joey		87	34	121
1988	Studwell, Scott		81	45	126
1989	Studwell, Scott		101	71	172
1990	Merriweather, Mike		99	54	153
1991	Merriweather, Mike	9	101	88	189
1992	Del Rio, Jack		110	39	149
1993	Del Rio, Jack		108	61	169
1994	Del Rio, Jack		118	67	185
1995	McDaniel, Ed		96	40	136
1996	Brady, Jeff		89	57	146
1997	McDaniel, Ed		77	58	135
1998	McDaniel, Ed		100	55	155
1999	McDaniel, Ed		110	56	166
2000	Wong, Kailee		94	40	134
2001	Wong, Kailee		90	26	116
2001	Biekert, Greg		72	75	147
				22	
2003	Chavous, Corey		86		108
2004	Henderson, E.J.		92	43	125
2005	Cowart, Sam		70	34	104
2006	Henderson, E.J.		95	47	142
2007	Henderson, E.J.		117	38	155
2008	Greenway, Chad		103	47	150
SAC	KS				
Year	Player	Sacks	Year	Player	Sacks
1961	Marshall, Jim	6.0	1985	*Millard, Keith	11.0
1962	Marshall, Jim	9.0	1986	Millard, Keith	10.5
1963	Hultz, Don	10.5	1987	Doleman, Chris	11.0
1000		10.5	1988		8.0
1064	Marshall, Jim		1300	Millard, Keith	
1964	Marshall, Jim	11.5	1000	Doleman, Chris	8.0
1965	Marshall, Jim	7.5	1989	Doleman, Chris	21.0
1966	Marshall, Jim	7.0	1990	Doleman, Chris	11.0
1967	*Page, Alan	8.5	1991	Randle, John	9.5
1968					14.5
	Page, Alan	11.0	1992	Doleman, Chris	
	Page, Alan Eller, Carl	15.0	1992 1993	Doleman, Chris Doleman, Chris	12.5
1969	Eller, Carl	15.0		Doleman, Chris	12.5
1969 1970	Eller, Carl Eller, Carl	15.0 13.0	1993	Doleman, Chris Randle, John Randle, John	12.5 12.5
1969 1970 1971 1972	Eller, Carl Eller, Carl Page, Alan Eller, Carl	15.0 13.0 9.0 7.0	1993 1994 1995	Doleman, Chris Randle, John Randle, John Randle, John	12.5 12.5 13.5 10.5
1969 1970 1971 1972 1973	Eller, Carl Eller, Carl Page, Alan Eller, Carl Eller, Carl	15.0 13.0 9.0 7.0 11.0	1993 1994 1995 1996	Doleman, Chris Randle, John Randle, John Randle, John Randle, John	12.5 12.5 13.5 10.5 11.5
1969 1970 1971 1972 1973 1974	Eller, Carl Eller, Carl Page, Alan Eller, Carl Eller, Carl Page, Alan	15.0 13.0 9.0 7.0 11.0 11.0	1993 1994 1995 1996 1997	Doleman, Chris Randle, John Randle, John Randle, John Randle, John Randle, John	12.5 12.5 13.5 10.5 11.5 15.5
1969 1970 1971 1972 1973 1974 1975	Eller, Carl Eller, Carl Page, Alan Eller, Carl Eller, Carl Page, Alan Page, Alan	15.0 13.0 9.0 7.0 11.0 11.0 13.0	1993 1994 1995 1996 1997 1998	Doleman, Chris Randle, John Randle, John Randle, John Randle, John Randle, John Randle, John	12.5 12.5 13.5 10.5 11.5 15.5 10.5
1969 1970 1971 1972 1973 1974 1975 1976	Eller, Carl Eller, Carl Page, Alan Eller, Carl Eller, Carl Page, Alan Page, Alan Page, Alan	15.0 13.0 9.0 7.0 11.0 11.0 13.0 18.0	1993 1994 1995 1996 1997 1998 1999	Doleman, Chris Randle, John Randle, John Randle, John Randle, John Randle, John Randle, John Randle, John	12.5 12.5 13.5 10.5 11.5 15.5 10.5 10.0
1969 1970 1971 1972 1973 1974 1975 1976 1977	Eller, Carl Eller, Carl Page, Alan Eller, Carl Eller, Carl Page, Alan Page, Alan Page, Alan Eller, Carl	15.0 13.0 9.0 7.0 11.0 11.0 13.0 18.0 15.0	1993 1994 1995 1996 1997 1998 1999 2000	Doleman, Chris Randle, John Randle, John Randle, John Randle, John Randle, John Randle, John Randle, John	12.5 12.5 13.5 10.5 11.5 15.5 10.5 10.0 8.0
1969 1970 1971 1972 1973 1974 1975 1976 1977 1978	Eller, Carl Eller, Carl Page, Alan Eller, Carl Eller, Carl Page, Alan Page, Alan Page, Alan Eller, Carl Mullaney, Mark	15.0 9.0 7.0 11.0 13.0 18.0 15.0 9.0	1993 1994 1995 1996 1997 1998 1999 2000 2001	Doleman, Chris Randle, John Randle, John Randle, John Randle, John Randle, John Randle, John Randle, John Randle, John Hovan, Chris	12.5 12.5 13.5 10.5 11.5 10.5 10.5 10.0 8.0 6.0
1969 1970 1971 1972 1973 1974 1975 1976 1977 1978 1979	Eller, Carl Eller, Carl Page, Alan Eller, Carl Eller, Carl Page, Alan Page, Alan Page, Alan Eller, Carl Mullaney, Mark Mullaney, Mark	15.0 13.0 9.0 7.0 11.0 11.0 13.0 18.0 15.0 9.0 8.0	1993 1994 1995 1996 1997 1998 1999 2000 2001 2001	Doleman, Chris Randle, John Randle, John Randle, John Randle, John Randle, John Randle, John Randle, John Hovan, Chris Johnstone, Lance	12.5 12.5 13.5 10.5 11.5 10.5 10.0 8.0 6.0 7.0
1969 1970 1971 1972 1973 1974 1975 1976 1977 1978 1979	Eller, Carl Eller, Carl Page, Alan Eller, Carl Eller, Carl Page, Alan Page, Alan Page, Alan Eller, Carl Mullaney, Mark Mullaney, Mark * Martin, Doug	15.0 13.0 9.0 7.0 11.0 13.0 18.0 15.0 9.0 8.0 5.0	1993 1994 1995 1996 1997 1998 1999 2000 2001 2002 2003	Doleman, Chris Randle, John Randle, John Randle, John Randle, John Randle, John Randle, John Randle, John Randle, John Hovan, Chris Johnstone, Lance *Williams, Kevin	12.5 12.5 13.5 10.5 11.5 15.5 10.0 8.0 6.0 7.0 10.5
1969 1970 1971 1972 1973 1974 1975 1976 1977 1978 1979	Eller, Carl Eller, Carl Page, Alan Eller, Carl Eller, Carl Page, Alan Page, Alan Page, Alan Eller, Carl Mullaney, Mark Mullaney, Mark	15.0 13.0 9.0 7.0 11.0 13.0 18.0 15.0 9.0 8.0 5.0 5.0	1993 1994 1995 1996 1997 1998 1999 2000 2001 2002 2003 2004	Doleman, Chris Randle, John Randle, John Randle, John Randle, John Randle, John Randle, John Randle, John Randle, John Randle, John Hovan, Chris Johnstone, Lance	12.5 12.5 13.5 10.5 11.5 15.5 10.0 8.0 6.0 7.0 10.5 11.5
1969 1970 1971 1972 1973 1974 1975 1976 1977 1978 1979 1980	Eliër, Carl Eller, Carl Page, Alan Eller, Carl Eller, Carl Page, Alan Page, Alan Page, Alan Eller, Carl Mullaney, Mark Mullaney, Mark Mullaney, Mark Sutherland, Doug	15.0 13.0 9.0 7.0 11.0 13.0 18.0 15.0 9.0 8.0 5.0 5.0 5.0	1993 1994 1995 1996 1997 1998 1999 2000 2001 2002 2003 2004 2005	Doleman, Chris Randle, John Randle, John Randle, John Randle, John Randle, John Randle, John Randle, John Randle, John Hovan, Chris Johnstone, Lance "Williams, Kevin Johnstone, Lance	12.5 12.5 13.5 10.5 11.5 10.5 10.0 8.0 6.0 7.0 10.5 11.5 7.5
1969 1970 1971 1972 1973 1974 1975 1976 1977 1978 1979 1980	Eliër, Carl Eller, Carl Page, Alan Eller, Carl Eller, Carl Page, Alan Page, Alan Page, Alan Elier, Carl Mullaney, Mark Mullaney, Mark Sutherland, Doug Blair, Matt	15.0 13.0 9.0 7.0 11.0 13.0 18.0 15.0 9.0 8.0 5.0 5.0 5.0 6.0	1993 1994 1995 1996 1997 1998 1999 2000 2001 2002 2003 2004 2005 2006	Doleman, Chris Randle, John Randle, John Randle, John Randle, John Randle, John Randle, John Randle, John Randle, John Randle, John Hovan, Chris Johnstone, Lance "Williams, Kevin Johnstone, Lance Scott, Darrion	12.5 12.5 13.5 10.5 11.5 15.5 10.0 8.0 6.0 7.0 10.5 11.5
1969 1970 1971 1972 1973 1974 1975 1976 1977 1978 1979 1980	Eliër, Carl Eller, Carl Page, Alan Eller, Carl Eller, Carl Page, Alan Page, Alan Page, Alan Eller, Carl Mullaney, Mark Mullaney, Mark Mullaney, Mark Sutherland, Doug	15.0 13.0 9.0 7.0 11.0 13.0 18.0 15.0 9.0 8.0 5.0 5.0 5.0	1993 1994 1995 1996 1997 1998 1999 2000 2001 2002 2003 2004 2005	Doleman, Chris Randle, John Randle, John Randle, John Randle, John Randle, John Randle, John Randle, John Randle, John Randle, John Hovan, Chris Johnstone, Lance "Williams, Kevin Johnstone, Lance Scott, Darrion	12.5 12.5 13.5 10.5 11.5 10.5 10.0 8.0 6.0 7.0 10.5 11.5 7.5
1969 1970 1971 1972 1973 1974 1975 1976 1977 1978 1979	Elier, Carl Eller, Carl Page, Alan Eller, Carl Eller, Carl Page, Alan Page, Alan Page, Alan Eller, Carl Mullaney, Mark Mullaney, Mark Mullaney, Mark Suthertand, Doug Blair, Matt Holloway, Randy	15.0 13.0 9.0 7.0 11.0 13.0 18.0 15.0 9.0 8.0 5.0 5.0 5.0 6.0	1993 1994 1995 1996 1997 1998 1999 2000 2001 2002 2003 2004 2005 2006	Doleman, Chris Randle, John Randle, John Randle, John Randle, John Randle, John Randle, John Randle, John Randle, John Hovan, Chris Johnstone, Lance *Williams, Kevin Johnstone, Lance Scott, Darrion Edwards, Ray	$\begin{array}{c} 12.5\\ 12.5\\ 13.5\\ 10.5\\ 11.5\\ 15.5\\ 10.5\\ 10.0\\ 8.0\\ 6.0\\ 7.0\\ 10.5\\ 11.5\\ 11.5\\ 7.5\\ 5.5\end{array}$
1969 1970 1971 1972 1973 1974 1975 1976 1977 1978 1979 1980	Elier, Carl Eller, Carl Page, Alan Eller, Carl Eller, Carl Page, Alan Page, Alan Page, Alan Eller, Carl Mullaney, Mark Mullaney, Mark Mullaney, Mark Sutherland, Doug Blair, Matt Holloway, Randy Martin, Doug	$\begin{array}{c} 15.0\\ 13.0\\ 9.0\\ 7.0\\ 11.0\\ 11.0\\ 13.0\\ 18.0\\ 15.0\\ 9.0\\ 5.0\\ 5.0\\ 5.0\\ 5.0\\ 6.0\\ 6.0\\ 6.0\\ 6.0\\ \end{array}$	1993 1994 1995 1996 1997 1998 1999 2000 2001 2002 2003 2004 2005 2006	Doleman, Chris Randle, John Randle, John Randle, John Randle, John Randle, John Randle, John Randle, John Randle, John Randle, John Randle, John Hovan, Chris Johnstone, Lance *Williams, Kevin Williams, Kevin Williams, Kay Lobers, Ban	$\begin{array}{c} 12.5\\ 12.5\\ 13.5\\ 10.5\\ 10.5\\ 10.5\\ 10.5\\ 10.0\\ 8.0\\ 6.0\\ 7.0\\ 10.5\\ 11.5\\ 7.5\\ 5.5\\ 5.0\\ 5.0\\ 5.0\\ 5.0\\ \end{array}$
1969 1970 1971 1972 1973 1974 1975 1976 1977 1978 1979 1980 1981	Eliër, Carl Eller, Carl Page, Alan Eller, Carl Eller, Carl Page, Alan Page, Alan Page, Alan Eller, Carl Mullaney, Mark Mullaney, Mark Sutherland, Doug Blair, Matt Holloway, Randy Martin, Doug	$\begin{array}{c} 15.0\\ 13.0\\ 9.0\\ 7.0\\ 11.0\\ 13.0\\ 13.0\\ 15.0\\ 9.0\\ 8.0\\ 5.0\\ 5.0\\ 5.0\\ 5.0\\ 6.0\\ 6.0\\ 6.0\\ 10.5 \end{array}$	1993 1994 1995 1996 1997 1998 1999 2000 2001 2002 2003 2004 2005 2006 2007	Doleman, Chris Randle, John Randle, John Randle, John Randle, John Randle, John Randle, John Randle, John Randle, John Randle, John Hovan, Chris Johnstone, Lance "Williams, Kevin Williams, Kevin Bohnstone, Lance Scott, Darrion Edwards, Ray Leber, Ben Udeze, Kenechi	$\begin{array}{c} 12.5 \\ 12.5 \\ 13.5 \\ 10.5 \\ 15.5 \\ 10.5 \\ 10.0 \\ 8.0 \\ 6.0 \\ 7.0 \\ 10.5 \\ 11.5 \\ 7.5 \\ 5.5 \\ 5.0 \\ 5.0 \\ 5.0 \\ 5.0 \end{array}$
1969 1970 1971 1972 1973 1974 1975 1976 1977 1978 1979 1980 1981 1982 1983	Eliër, Carl Eller, Carl Page, Alan Eller, Carl Eller, Carl Page, Alan Page, Alan Page, Alan Eller, Carl Mullaney, Mark Mullaney, Mark Mullaney, Mark Mullaney, Mark Sutherland, Doug Blair, Matt Holloway, Randy Martin, Doug Martin, Doug	$\begin{array}{c} 15.0\\ 13.0\\ 9.0\\ 7.0\\ 11.0\\ 11.0\\ 13.0\\ 18.0\\ 15.0\\ 9.0\\ 5.0\\ 5.0\\ 5.0\\ 5.0\\ 6.0\\ 6.0\\ 6.0\\ 10.5\\ 12.0\\ \end{array}$	1993 1994 1995 1996 1997 1998 1999 2000 2001 2002 2003 2004 2005 2006	Doleman, Chris Randle, John Randle, John Randle, John Randle, John Randle, John Randle, John Randle, John Randle, John Randle, John Randle, John Hovan, Chris Johnstone, Lance *Williams, Kevin Williams, Kevin Williams, Kay Lobers, Ban	$\begin{array}{c} 12.5\\ 12.5\\ 13.5\\ 10.5\\ 10.5\\ 10.5\\ 10.5\\ 10.0\\ 8.0\\ 6.0\\ 7.0\\ 10.5\\ 11.5\\ 7.5\\ 5.5\\ 5.0\\ 5.0\\ 5.0\\ 5.0\\ \end{array}$
1969 1970 1971 1972 1973 1974 1975 1976 1977 1978 1979 1980 1981 1982 1983	Elier, Carl Eller, Carl Page, Alan Eller, Carl Eller, Carl Page, Alan Page, Alan Page, Alan Eller, Carl Mullaney, Mark Mullaney, Mark Mullaney, Mark Mullaney, Mark Sutherland, Doug Blair, Matt Holloway, Randy Martin, Doug Martin, Doug Martin, Doug Martin, Doug	$\begin{array}{c} 15.0\\ 13.0\\ 9.0\\ 7.0\\ 11.0\\ 13.0\\ 18.0\\ 15.0\\ 9.0\\ 5.0\\ 5.0\\ 5.0\\ 5.0\\ 6.0\\ 6.0\\ 6.0\\ 10.5\\ 12.0\\ 5.0\end{array}$	1993 1994 1995 1996 1997 1998 1999 2000 2001 2002 2003 2004 2005 2006 2007	Doleman, Chris Randle, John Randle, John Randle, John Randle, John Randle, John Randle, John Randle, John Randle, John Randle, John Hovan, Chris Johnstone, Lance "Williams, Kevin Williams, Kevin Bohnstone, Lance Scott, Darrion Edwards, Ray Leber, Ben Udeze, Kenechi	$\begin{array}{c} 12.5 \\ 12.5 \\ 13.5 \\ 10.5 \\ 15.5 \\ 10.5 \\ 10.0 \\ 8.0 \\ 6.0 \\ 7.0 \\ 10.5 \\ 11.5 \\ 7.5 \\ 5.5 \\ 5.0 \\ 5.0 \\ 5.0 \\ 5.0 \end{array}$
1969 1970 1971 1972 1973 1974 1975 1976 1977 1978 1979 1980 1981	Eliër, Carl Eller, Carl Page, Alan Eller, Carl Eller, Carl Page, Alan Page, Alan Page, Alan Eller, Carl Mullaney, Mark Mullaney, Mark Mullaney, Mark Mullaney, Mark Sutherland, Doug Blair, Matt Holloway, Randy Martin, Doug Martin, Doug	$\begin{array}{c} 15.0\\ 13.0\\ 9.0\\ 7.0\\ 11.0\\ 11.0\\ 13.0\\ 18.0\\ 15.0\\ 9.0\\ 5.0\\ 5.0\\ 5.0\\ 5.0\\ 6.0\\ 6.0\\ 6.0\\ 10.5\\ 12.0\\ \end{array}$	1993 1994 1995 1996 1997 1998 1999 2000 2001 2002 2003 2004 2005 2006 2007	Doleman, Chris Randle, John Randle, John Randle, John Randle, John Randle, John Randle, John Randle, John Randle, John Randle, John Hovan, Chris Johnstone, Lance "Williams, Kevin Williams, Kevin Bohnstone, Lance Scott, Darrion Edwards, Ray Leber, Ben Udeze, Kenechi	$\begin{array}{c} 12.5 \\ 12.5 \\ 13.5 \\ 10.5 \\ 15.5 \\ 10.5 \\ 10.0 \\ 8.0 \\ 6.0 \\ 7.0 \\ 10.5 \\ 11.5 \\ 7.5 \\ 5.5 \\ 5.0 \\ 5.0 \\ 5.0 \\ 5.0 \end{array}$

OFF EXECUTIVES COACHES STAP

KIES 2008 SEASON RECORDS PLAYOFF

VIKINGS INDIVIDUAL RECORDS

1961-77 - 14 games; 1978-2008 - 16 games

Note: The 1982 regular season was reduced to nine games and the 1987 season to 15 games due to players' strike

COACHES

Games 259 Bud Grant, 1967-83, 85 159 Dennis Green, 1992-01 95 Jerry Burns, 1986-91 Wins 158 Bud Grant, 1967-83, 85 97 Dennis Green, 1992-01 52 Jerry Burns, 1986-91 **Consecutive Wins** 13 Bud Grant, 1974-75 12 Bud Grant, 1969 10 Dennis Green, 1999-00 9 Bud Grant, 1973 9 Dennis Green, 1998-99 9 Mike Tice, 2002-03 Losses 96 Bud Grant, 1967-83, 85 62 Dennis Green, 1992-01 51 Norm Van Brocklin, 1961-66 **Consecutive Losses** 7 Norm Van Brocklin, 1961 7 Norm Van Brocklin, 1961-62 6 Les Steckel, 1984 Winning Percentage 62.0 Bud Grant, 1967-83, 85 (158-96-5) 61.0 Dennis Green, 1992-01 (97-62) 54.7 Jerry Burns, 1986-91 (52-43) Seasons 18 Bud Grant, 1967-83, 85 10 Dennis Green, 1992-01 6 Norm Van Brocklin, 1961-66 6 Jerry Burns, 1986-91 Consecutive Winning Seasons 6 Bud Grant, 1973-78 5 Dennis Green, 1996-00 4 Bud Grant, 1968-71 4 Jerry Burns, 1986-89 **Division Titles** 11 Bud Grant, 1968-71, 73-78, 80 4 Dennis Green, 1992, 94, 98, 2000 Jerry Burns, 1989 1 Brad Childress, 2008 **Consecutive Division Titles** 6 Bud Grant, 1973-78 4 Bud Grant, 1968-71

SERVICE

```
Most Seasons
      19 Jim Marshall, 1961-79
      17 Mick Tingelhoff, 1962-78
      15 Carl Eller, 1964-78
      15 Ron Yary, 1968-82
      15 Roy Winston, 1962-76
      15 Fred Cox, 1963-77
Most Games Played
    270 Jim Marshall, 1961-79
    240 Mick Tingelhoff, 1962-78
    210 Fred Cox, 1963-77
209 Carl Eller, 1964-78
    202 Scott Studwell, 1977-90
Most Consecutive Games Played
    270 Jim Marshall, 1961-79
    240 Mick Tingelhoff, 1962-78
    210 Fred Cox, 1963-77
Most Games Started
    270 Jim Marshall, 1961-79
    240 Mick Tingelhoff, 1962-78
    201 Carl Eller, 1964-78
Most Consecutive Games Started
    270 Jim Marshall, 1961-79
240 Mick Tingelhoff, 1962-78
    181 Tim Irwin, 1982-93
SCORING
```

Most Seasons Leading Team 12 Fred Cox, 1963-73, 1976 5 Rick Danmeier, 1978-82 5 Fuad Reveiz, 1991-95 5 Gary Anderson, 1998-02

Most Consecutive Seasons Leading Team 11 Fred Cox, 1963-73 5 Rick Danmeier, 1978-82 5 Fuad Reveiz, 1991-95 5 Gary Anderson, 1998-02 POINTS Career 1,365 Fred Cox, 1963-77 (519-pat, 282-fg) 670 Cris Carter 1990-01, (110-td, 5-2 pť) 598 Fuad Reveiz 1991-95, (199-pat, 133-fg) 552 Randy Moss 1998-04 (91-td, 3-2 pt) 542 Gary Anderson 1998-02 (215-pat, 109-fg) Season 164 Gary Anderson, 1998 (59-pat, 35-fg) 132 Fuad Reveiz, 1994 (30-pat, 34-fg) 132 Chuck Foreman, 1975 (22-td) 127 Ryan Longwell, 2008, (40-pat, 29-fg) Most Seasons, 100 or More Points 4 Fred Cox, 1964-65, 1969-70 4 Fuad Reveiz, 1992-95 3 Gary Anderson, 1998-2000 Season, Rookie 106 Randy Moss, 1998 (17-td, 2-2 pt) 78 Adrian Peterson, 2007 (13-td) 60 Sammy White, 1976 (10-td) Game 24 Chuck Foreman, @ Buff., 12/20/75 (4-tds) 24 Ahmad Rashad, vs. SF, 9/2/79 (4-tds) 21 Rich Karlis, vs. LA Rams, 11/5/89 (7-fg) 21 Distribution (2017) Game, Opponent 30 Shaun Alexander, @ Sea., 9/29/02 (5-tds) 28 Paul Hornung, @ G.B., 9/16/62 (3-tds, 4-pat, 2-tg) Most Consecutive Games Scoring 151 Fred Cox, 1963-73 TOUCHDOWNS Most Seasons Leading Team 5 Bill Brown, 1964, 1966-68, 1972 5 Ted Brown, 1980-81, 1983-85 5 Cris Carter, 1993, 1995-97, 1999 5 Randy Moss, 1998, 2000-01, 2003-04 Most Consecutive Seasons Leading Team 4 Chuck Foreman, 1974-77 Career 110 Cris Carter, 1990-01 (110-p) 91 Randy Moss, 1998-04 (90-p, 1-rt) 76 Bill Brown, 1962-74 (52-r, 23-p, 1-rt) 75 Chuck Foreman, 1973-79 (52-r, 23-p Season 22 Chuck Foreman, 1975 (13-r, 9-p) 17 Cris Carter, 1995 (17-p) 17 Randy Moss, 1998 (17-p) 17 Randy Moss, 2003 (17-p) 16 Bill Brown, 1964 (7-r, 9-p) 15 Chuck Foreman, 1974 (9-r, 6-p) 15 Terry Allen, 1992 (13-r, 2-p) 15 Randy Moss, 2000 (15-p) Season, Rookie 17 Randy Moss, 1998 (17-p) 13 Adrian Peterson, 2007 (12-r, 1-p) Game 4 Chuck Foreman, @ Buff.,12/20/75 (2-r, 2-p) 4 Ahmad Rashad, vs. S.F., 9/2/79 (4-p) Game, Opponent 5 Shaun Alexander, @ Sea., 9/29/02 Most Consecutive Games Scoring TD 10 Randy Moss, 2003-04 7 Moe Williams, 2002 Cris Carter, 1999 Randy Moss, 1998 7 Chuck Foreman, 1974 6 Tommy Mason, 1965 6 Bill Brown, 1968 6 Ted Brown, 1980 6 Cris Carter, 1996-1997 6 Cris Carter, 1998-99 POINTS AFTER TOUCHDOWN Most Attempted, Career 538 Fred Cox, 1963-77 217 Gary Anderson, 1998-02 201 Fuad Reveiz, 1990-95 Most Attempted, Season 59 Gary Anderson, 1998 49 Chuck Nelson, 1988

48 Fred Cox, 1975 48 Aaron Elling, 2003 Most Attempted, Game 7 Fred Cox, vs. Balt., 9/28/69 Fred Cox, vs. Pitt., 11/23/69 7 Fred Cox, vs. Hou., 10/13/74 7 Chuck Nelson, @ T.B., 10/23/88 Most Made, Career 519 Fred Cox, 1963-77 215 Gary Anderson, 1998-02 199 Fuad Reveiz, 1990-95 Most Made, Season 59 Gary Anderson, 1998 48 Chuck Nelson, 1988 48 Aaron Elling, 2003 46 Fred Cox, 1975 46 Gary Anderson, 1999 Most Made, Game 7 Fred Cox, vs. Balt., 9/28/69 7 Fred Cox, vs. Pitt., 11/23/69 7 Chuck Nelson, @ T.B., 10/23/88 Most Made, Game, Opponent 8 Jim Bakken, @ St. L., 10/6/63 7 Roger LeClerc, @ Chi., 12/17/61 Most Consecutive Made 199 Fred Cox, 1968-74 151 Gary Anderson, 1998-01 133 Fred Cox, 1964-68 Highest Percentage, Career (minimum 200 made) 99.1 Gary Anderson, 1998-02 (215-217) Most Made, No Misses, Season 59 Gary Anderson, 1998 48 Aaron Elling, 2003 46 Gary Anderson, 1999 FIELD GOALS Most Attempted, Career 455 Fred Cox, 1963-77 171 Fuad Reveiz, 1990-95 129 Gary Anderson, 1998-02 Most Attempted, Season 46 Fred Cox, 1970 39 Rich Karlis, 1989 39 Fuad Reveiz, 1994 Most Attempted, Game Rich Karlis, vs. LA Rams, 11/5/89 6 Fred Cox, vs. N.O., 9/27/70 6 Fred Cox, @ Chi., 9/23/73 6 Fred Cox, vs. Clev., 11/4/73 6 Rich Karlis, vs. Cin., 12/25/89 6 Fuad Reveiz, vs. G.B., 9/26/93 6 Gary Anderson, @ Balt., 12/13/98 6 Ryan Longwell, vs. Ind., 9/14/08 Most Attempted, Game, Opponent 8 Garo Yepremian, vs. Det., 11/13/66 Jason Hanson, @ Det., 10/17/99 6 Raul Allegre, vs. NYG, 11/16/86 Most Made, Career 282 Fred Cox, 1963-77 133 Fuad Reveiz, 1990-95 109 Gary Anderson, 1998-02 Most Made, Season 35 Gary Anderson, 1998 34 Fuad Reveiz, 1994 31 Rich Karlis, 1989 Most Made, Season, Rookie 9 Mike Mercer, 1961 Most Made, Game 7 Rich Karlis, vs. LA Rams, 11/5/89 Most Made, Game, Opponent 6 Garo Yepremian, vs. Det., 11/13/66 6 Jason Hanson, @ Det., 10/17/99 Most Made, No Misses, Game 7 Rich Karlis, vs. LA Rams, 11/5/89 Most Made, One Quarter 3 Many times, last Paul Edinger, vs. N.O., 9/25/05 (4th)

Most Consecutive Field Goals Made 35 Gary Anderson, 1998 31 Fuad Reveiz, 1994-95

Most Consecutive Games Made FG 31 Fred Cox, 1968-70 Longest Field Goal 56 Paul Edinger, vs. G.B., 10/23/05 55 Ryan Longwell, @ Chi., 10/14/07 54 Jan Stenerud, vs. Atl., 9/16/84 54 Paul Edinger, vs. Chi., 1/1/06 54 Ryan Longwell, vs. G.B., 11/9/08 54 Ryan Longwell, @ Jax., 11/23/08 53 Fred Cox, @ G.B., 12/5/65 53 Jan Stenerud, vs. T.B., 11/4/84 53 Chuck Nelson, vs. T.B., 11/30/86 53 Gary Anderson, vs. Jax., 12/20/98 53 Gary Anderson, vs. Mia., 12/21/02 53 Paul Edinger, vs. T.B., 9/11/05 53 Ryan Longwell, vs. Ind., 9/14/08 53 Ryan Longwell, @ N.O., 10/6/08 Longest Field Goal, Opponent 55 Donald Igwebuike, vs. T.B., 11/30/86 55 Kevin Butler, @ Chi., 10/25/93 54 Michael Husted, @ T.B., 11/21/93 54 Todd Peterson, @ Sea., 11/10/96 54 Mike Hollis, vs. Buf., 9/15/02 Most Made, 50 or More Yards, Career 8 Fuad Reveiz, 1990-95 7 Ryan Longwell, 2006-08 Most Made, 50 or More Yards, Season 6 Ryan Longwell, 2008 3 Jan Stenerud 1984 3 Fuad Reveiz, 1992 3 Paul Edinger, 2005 Most Made, 50 or More Yards, Game 2 Fuad Reveiz, @ T.B., 12/8/91 (50,50) Highest Field Goal Percentage, Career (100 made) 84.5 Gary Anderson, 1998-02 (109-129) 77.8 Fuad Reveiz, 1990-95 (133-171) 62.0 Fred Cox, 1963-77 (282-455) Highest Field Goal Percentage, Season (Qualifiers) 100.0 Gary Anderson, 1998 (35-35) 95.7 Gary Anderson, 2000 (22-23) 91.6 Fuad Reveiz, 1990 (11-12) Highest Field Goal Percentage, Season, Rookie (Qualifiers) 42.9 Mike Mercer, 1961 (9-21) SAFETIES Career 2.5 Chris Doleman, 1985-93 2.0 Carl Eller, 1964-78 2.0 Alan Page, 1967-78 2.0 Jared Allen, 2008 Season 2 Alan Page, 1971 2 Jared Allen, 2008 Game 1 Many Times, last vs. G.B., 11/9/08, Aaron Rodgers sacked by Jared Allen in end zone

RUSHING

```
Most Seasons Leading Team
       6 Chuck Foreman, 1973-78
       6 Robert Smith, 1995-00
       5 Darrin Nelson, 1983, 1985-88
Most Consecutive Seasons Leading Team
       6 Chuck Foreman, 1973-78
       6 Robert Smith, 1995-00
       4 Darrin Nelson, 1985-88
ATTEMPTS
Career
  1,627 Bill Brown, 1962-74
  1,529 Chuck Foreman, 1973-79
  1.411 Robert Smith, 1993-00
Season
    363 Adrian Peterson, 2008
    303 Chester Taylor, 2006
    295 Robert Smith, 2000
Season, Rookie
    238 Adrian Peterson, 2007
    201 Alfred Anderson, 1984
    182 Chuck Foreman, 1973
Game
     33 Chuck Foreman, vs. S.D., 11/23/75
33 Chuck Foreman, @ Det., 12/17/77
     33 Terry Allen, @ Pitt., 12/20/92
     33 Scottie Graham, vs. K.C., 12/26/93
Game, Opponent
     40 Walter Payton, @ Chi., 11/20/77
     36 James Jones, vs. Det., 9/7/86
     35 Earl Campbell, vs. N.O., 11/24/85
Consecutive Attempts Without Fumble
    478 Robert Smith, 1996-98
    349 Scottie Graham, 1993-96
```

Career 6.818 Robert Smith, 1993-00 5.879 Chuck Foreman, 1973-79 5.757 Bill Brown, 1962-74 Season 1,760 Adrian Peterson, 2008 1,521 Robert Smith, 2000 1,341 Adrian Peterson, 2007 1,296 Michael Bennett, 2002 1,266 Robert Smith, 1997 1,216 Chester Taylor, 2006 1,201 Terry Allen, 1992 1,187 Robert Smith, 1998 1,155 Chuck Foreman, 1976 1.112 Chuck Foreman, 1977 Season, Rookie 1,341 Adrian Peterson, 2007 801 Chuck Foreman, 1973 773 Alfred Anderson 1984 Game 296 Adrian Peterson, vs. S.D., 11/4/07 224 Adrian Peterson, @ Chi., 10/14/07 200 Chuck Foreman, @ Phil., 10/24/76 192 Adrian Peterson, vs. G.B., 11/9/08 179 Robert Smith, @ St.L., 9/13/98 179 Ted Brown, @ G.B., 10/23/83 172 Terry Allen, @ Pitt., 12/20/92 170 Robert Smith, @ Chi., 10/15/00 169 Robert Smith @ Buf 8/31/97 169 Chester Taylor, @ Sea., 10/22/06 Game, Rookie 296 Adrian Peterson, vs. S.D., 11/4/07 224 Adrian Peterson, @ Chi., 10/14/07 148 Onterrio Smith. @ Chi., 12/14/03 Game. Opponent 275 Walter Pavton, @ Chi., 11/20/77 220 Barry Sanders, vs. Det., 11/24/91 219 James Wilder, vs. T.B., 11/6/83 203 Earl Campbell, @ Hou., 12/21/80 Longest Run 95 Chester Taylor, @ Sea., 10/22/06 (td) 85 Michael Bennett. @ T.B., 11/3/02 (td) 84 Chester Taylor, @ S.F., 12/9/07 (td) 80 Clinton Jones, vs. Chi., 11/2/69 (td) 78 Robert Smith. @ Buf., 8/31/97 (td) 78 Michael Bennett, vs. NYG, 11/10/02 (td) 76 Robert Smith, vs. Ind., 12/21/97 74 Robert Smith, @ St.L., 9/13/98 (td) 73 Dave Osborn, vs. S.F., 9/17/67 73 Clinton Jones, vs. Atl., 11/28/71 (td) 73 Adrian Peterson, @ Chi., 10/14/07 (td) Longest Run, Opponent (All TDs) 99 Tony Dorsett, vs. Dal., 1/3/83 75 James Wilder, vs. T.B., 11/6/83 73 Dick Bass, vs. LA Rams, 12/3/61 73 LaDainian Tomlinson, vs. S.D., 11/9/03 Most Seasons, 1,000+ Yards 4 Robert Smith, 1997-00 3 Chuck Foreman, 1975-77 2 Terry Allen, 1992, 1994 2 Adrian Peterson, 2007-08 Most Consecutive Seasons, 1,000+ Yards 4 Robert Smith, 1997-00 3 Chuck Foreman, 1975-77 Most Games, 100+ Yards, Career 29 Robert Smith, 1993-00 17 Chuck Foreman, 1973-79 16 Adrian Peterson, 2007-08 9 Michael Bennett, 2001-05 8 Bill Brown, 1962-74 Most Games, 100+ Yards, Season 10 Adrian Peterson, 2008 8 Robert Smith, 2000 6 Robert Smith, 1997 6 Adrian Peterson, 2007 5 Chuck Foreman, 1975 5 Robert Smith, 1998 5 Michael Bennett, 2002 Most Consecutive Games, 100+ Yards 5 Robert Smith, 11/6/00-11/30/00 4 Michael Bennett, 10/27/02-11/17/02 4 Adrian Peterson, 10/12/08-11/9/08 3 Chuck Foreman, 11/9/75-11/23/75 3 Adrian Peterson, 9/23/07-10/14/07 3 Adrian Peterson, 11/30/08-12/14/08 AVERAGE GAIN Career (700 att.) 4.75 Robert Smith, 1993-99 (1,116-5,297) 4.45 Michael Bennett, 2001-05 (723-3,174) 4.31 Darrin Nelson, 1982-89, 1991-92 (981-4 231)

YARDS

Season (Qualifiers) 5.6 Adrian Peterson, 2007 (238-1,341) 5.5 Robert Smith, 1997 (232-1,266) 5.4 Chester Taylor, 2007 (157-844) Game (10 att.) 12.2 Tommy Mason, vs. Balt., 11/17/63 11.7 Terry Allen, @ G.B., 9/6/62 11.4 Michael Bennett, @ T.B., 11/3/02 11.2 Adrian Peterson, @ Chi., 10/14/07 TOUCHDOWNS Most Seasons Leading Team 6 Chuck Foreman, 1973-78 6 Ted Brown, 1980-81, 1983-86 Most Consecutive Seasons Leading Team 6 Chuck Foreman, 1973-78 4 Ted Brown, 1983-86 Career 52 Chuck Foreman, 1973-79 52 Bill Brown, 1962-74 40 Ted Brown, 1979-86 Season 13 Chuck Foreman, 1975 13 Chuck Foreman, 1976 13 Terry Allen, 1992 Season, Rookie 12 Adrian Peterson, 2007 5 Fran Tarkenton 1961 5 D.J. Dozier, 1987 5 Onterrio Smith 2003 Game 3 Tommy Mason, @ S.F., 10/24/65 3 Clinton Jones, vs. Det., 11/15/70 3 Chuck Foreman, @ G.B., 9/15/74 3 Chuck Foreman, vs. S.D., 11/23/75 3 D.J. Dozier, vs. Den., 10/26/87 3 Herschel Walker. @ Phoe., 10/27/91 3 Daunte Culpepper, vs. Chi., 9/3/00 3 Onterrio Smith, vs. K.C., 12/20/03 3 Artose Pinner, @ Det., 12/10/06 3 Adrian Peterson, @ Chi., 10/14/07 3 Adrian Peterson, vs. S.D., 11/4/07 3 Chester Taylor, vs. Oak., 11/18/07 Game, Opponent 4 Lenny Moore, @ Balt., 10/1/61 4 Billy Kilmer, vs. S.F., 10/15/61 4 Barry Sanders, vs. Det., 11/24/91 4 Marshall Faulk, @ St. L. 12/10/00 4 Shaun Alexander. @ Sea., 9/29/02 Most Consecutive Games w/Rushing TD Moe Williams, 2002 6 Bill Brown, 1968 5 Tommy Mason, 1965 PASSING Most Seasons Leading Team 13 Fran Tarkenton, 1961-66, 1972-78 7 Tommy Kramer, 1979-82, 1984-86 **Most Consecutive Seasons** Leading Team Fran Tarkenton, 1972-78 6 Fran Tarkenton, 1961-66 5 Daunte Culpepper, 2000-04 4 Tommy Kramer, 1979-82 RATING Highest, Career (1,500 att.) 91.5 Daunte Culpepper, 1999-05 82.5 Brad Johnson, 1992-98, 2005-06 80.2 Fran Tarkenton, 1961-66, 1972-78 Highest, Season (qualifiers) 110.9 Daunte Culpepper, 2004 106.0 Randall Cunningham, 1998 98.0 Daunte Culpepper, 2000 96.4 Daunte Culpepper, 2003 Highest, Rookie, Season (qualifiers) 74.5 Fran Tarkenton, 1961 Game (20 att.) 157.2 Gus Frerotte, vs. S.F., 9/28/03 152.9 Warren Moon, vs. N.O., 11/19/95 152.4 Brad Johnson vs. Ari., 12/1/96 151.8 Fran Tarkenton, vs. Hou., 10/13/74 151.3 Daunte Culpepper, vs. G.B., 12/24/04 ATTEMPTS Career 4,569 Fran Tarkenton, 1961-66, 1972-78 3,648 Tommy Kramer, 1977-89 2,607 Daunte Culpepper, 1999-05 Season 606 Warren Moon 1995 601 Warren Moon, 1994 593 Tommy Kramer, 1981

Season, Rookie 280 Fran Tarkenton, 1961 214 Joe Kapp, 1967 58 Ron VanderKelen, 1963 Game 63 Rich Gannon, @ N.E., 10/20/91 62 Steve Dils, @ T.B., 9/5/81 61 Tommy Kramer, @ N.E., 12/16/79 Game, Opponent 70 Drew Bledsoe, @ N.E., 11/13/94 57 Troy Aikman, @ Dal., 11/26/98 55 Doug Williams, vs. T.B., 11/16/80 COMPLETIONS Career 2,635 Fran Tarkenton, 1961-66, 1972-78 2,011 Tommy Kramer, 1977-89 1,678 Daunte Culpepper, 1999-05 Season 379 Daunte Culpepper, 2004 377 Warren Moon, 1995 371 Warren Moon, 1994 345 Fran Tarkenton, 1978 Season, Rookie 157 Fran Tarkenton 1961 Game 38 Tommy Kramer, vs. Clev., 12/14/80 38 Tommy Kramer, vs. G.B., 11/29/81 37 Steve Dils, @ T.B., 9/5/81 37 Daunte Culpepper, @ Phi., 9/20/04 Game, Opponent 45 Drew Bledsoe, @ N.E., 11/13/94 35 Drew Bledsoe, vs. Buf., 9/15/02 34 Troy Aikman, @ Dal., 11/26/98 34 Jim Miller, @ Chi., 11/14/99 Consecutive Passes Completed 16 Tommy Kramer, @ G.B., 11/11/79 14 Wade Wilson, vs. Det., 11/6/88 COMPLETION PERCENTAGE Career (1,500 att.) 64.4 Daunte Culpepper, 1999-05 (1,678-2,607) 62.0 Brad Johnson, 1992-98, 2005-06 (1,036-1,670) 57.6 Fran Tarkenton, 1961-66, 1972-78 (2,635-4,569) Season (qualifiers) 69.2 Daunte Culpepper, 2004 (379-548)
65.0 Daunte Culpepper, 2003 (295-454)
64.2 Fran Tarkenton, 1975 (273-425) 64.2 Daunte Culpepper, 2001 (235-366) 62.7 Brad Johnson, 1996 (195-311) 62.7 Daunte Culpepper, 2000 (297-474) Season, Rookie (qualifiers) 56.1 Fran Tarkenton, 1961 (157-280) Game (20 attempts) 84.0 Randall Cunningham. @ T.B., 11/1/98 (21-25) 83.9 Fran Tarkenton, vs. Sea., 11/14/76 (26-31) 80.0 Wade Wilson, vs. Det., 11/6/88 (28-35) 80.0 Joe Kapp, vs. Atl., 9/14/68 (16-20) 80.0 Rich Gannon, @ Cin., 9/27/92 (24-30) 80.0 Rich Gannon, vs. Chi., 10/4/92 (20-25) 80.0 Daunte Culpepper, vs. Tenn., 10/24/04 (24-30) YARDS GAINED Career 33,098 Fran Tarkenton, 1961-66, 1972-78 24,775 Tommy Kramer, 1977-89 20,162 Daunte Culpepper, 1999-05 Season 4,717 Daunte Culpepper, 2004 4,264 Warren Moon, 1994 4.228 Warren Moon, 1995 3,937 Daunte Culpepper, 2000 Season, Rookie 1,997 Fran Tarkenton, 1961 1.386 Joe Kapp, 1967 475 Tarvaris Jackson, 2006 Game 490 Tommy Kramer, @ Wash., 11/2/86 (OT) 456 Tommy Kramer, vs. Clev., 12/14/80 449 Joe Kapp, vs. Balt., 9/28/69 Game, Rookie 277 Fran Tarkenton, @ S.F., 11/26/61 252 Fran Tarkenton, vs. LA Rams, 12/3/61 250 Fran Tarkenton, vs. Chi., 9/17/61 Game, Opponent 486 Doug Williams, T.B., 11/16/80 463 Drew Bledsoe, vs. Buf., 9/15/02 455 Troy Aikman, vs. Dal., 11/26/98 Most Seasons, 3,000 or More Passing Yards 5 Tommy Kramer, 1979-81, 1985-86 4 Daunte Culpepper, 2000, 2002-04

Most Games, 300 or More Passing Yards, Career 19 Tommy Kramer, 1977-89 19 Daunte Culpepper, 1999-05 10 Warren Moon, 1994-95 Most Games, 300 or More Passing Yards, Season 6 Warren Moon, 1994 6 Daunte Culpepper, 2004 5 Tommy Kramer, 1981 5 Tommy Kramer, 1985 5 Daunte Culpepper, 2000 Most Consecutive Games, 300 or More Passing Yards 4 Daunte Culpepper, 2004 3 Randall Cunningham, 1998 3 Warren Moon, 1994 3 Warren Moon, 1995 3 Tommy Kramer, 1985 Longest Pass Completion (All TDs) 99 Gus Frerotte (to B. Berrian), vs. Chi., 11/30/08 89 Fran Tarkenton (to C. Ferguson), @ Chi., 11/11/62 86 Gus Frerotte (to B. Berrian), vs. Det., 10/12/08 85 Joe Kapp (to G. Washington), vs. St. L., 10/8/67 85 Warren Moon (to Q. Ismail), vs. Det 9/10/95 83 Joe Kapp (to G. Washington), vs. Balt., 9/28/69 82 Brad Johnson (to J. Reed), @ Oak., 11/17/96 82 Daunte Culpepper (to R. Moss), @ Det., 12/19/04 80 Fran Tarkenton (to J Gilliam) vs Hou., 10/13/74 80 Jeff George (to M. Hatchette), vs. S.F., 10/24/99 80 Todd Bouman (to M. Bennett), @ Pitt., 12/2/01 80 Brad Johnson (to K. Robinson). @ Det., 12/4/05 Opponent/Longest Pass Comp. (All TDs) 95 Lynn Dickey (to Steve Odom), vs. G.B., 10/2/77 94 Ken Anderson (to Billy Brooks), vs. Cin., 11/13/77 93 Rodney Peete (to Herman Moore). vs. Det., 10/31/93 AVERAGE GAIN Career (1.500 att.) 7.73 Daunte Culpepper, 1999-05 (2,607-20,162) 7.29 Wade Wilson, 1981-91 (1.665-12.135) 7.24 Fran Tarkenton, 1961-66, 1972-78 (4,569-33,098) 6.79 Tommy Kramer, 1977-89 (3,648-24,775) Season (qualifiers) 8.72 Randall Cunningham, 1998 (425-3,704) 8.61 Daunte Culpepper, 2004 (548-4,717) 8.56 Jeff George, 1999 (329-2,816) 8.31 Daunte Culpepper, 2000 (474-3,937) Game (20 att.) 14.0 Tommy Kramer, @ Wash.,11/2/86 (35-490) 13.9 Fran Tarkenton, vs. Det., 11/7/76 (25-347) 13.8 Randall Cunningham, @ G.B., 10/5/98 (32-4420 TOUCHDOWNS Career 239 Fran Tarkenton, 1961-66, 1972-78 159 Tommy Kramer, 1977-89 135 Daunte Culpepper, 1999-05 Season 39 Daunte Culpepper, 2004 34 Randall Cunningham, 1998 33 Warren Moon, 1995 33 Daunte Culpepper, 2000 Season, Rookie 18 Fran Tarkenton, 1961 Game 7 Joe Kapp, vs. Balt., 9/28/69 6 Tommy Kramer, vs. G.B., 9/28/86 5 Tommy Kramer, vs. Chi., 11/28/82 5 Daunte Culpepper, vs. Dall., 9/12/04 5 Daunte Culpepper, @ Hou., 10/10/04 5 Daunte Culpepper, @ N.O., 10/17/04 Game, Rookie 4 Fran Tarkenton, vs. Chi., 9/17/61 4 Fran Tarkenton, vs. LA Rams, 12/3/61 4 Fran Tarkenton, @ Chi., 12/17/61

Game, Opponent 5 Gary Cuozzo, vs. Balt., 11/14/65 5 John Brodie, vs. S.F., 11/28/65 5 Gary Danielson, @ Det., 12/9/78 5 John Elway, @ Den., 11/18/84 5 Brett Favre, @ G.B., 9/21/97 5 Brad Johnson, @ T.B., 11/3/02 Most Games, Four or More Touchdown Passes, Career 9 Tommy Kramer, 1977-89 7 Fran Tarkenton, 1961-66, 1972-78 6 Daunte Culpepper, 1999-05 Most Games, Four or More Touchdown Passes, Season 4 Randall Cunningham, 1998 4 Daunte Culpepper, 2004 3 Fran Tarkenton, 1961 3 Tommy Kramer, 1981 Most Consecutive Games, Four or More Touchdown Passes 2 Tommy Kramer, 1981 2 Warren Moon, 1995 2 Randall Cunningham, 1998 2 Randall Cunningham, 1998 2 Daunte Culpepper, 2004 Most Consecutive Games, Touchdown Pass 24 Daunte Culpepper, 2000-01 21 Daunte Culpepper, 2003-04 15 Brad Johnson, 1996-97 13 Fran Tarkenton, 1974-75 HAD INTERCEPTED Career 194 Fran Tarkenton, 1961-66, 1972-78 157 Tommy Kramer, 1977-89 86 Daunte Culpepper, 1999-2005 Season 32 Fran Tarkenton, 1978 26 Tommy Kramer, 1985 25 Fran Tarkenton 1962 Game 5 Many Times, last time by Daunte Culpepper, @ Cin., 9/18/05 Game, Opponent 6 Vinny Testaverde, @ T.B., 10/23/88 5 Billy Wade, @ Chi., 11/11/62 5 Kim McQuilken, vs. Atl., 11/9/75 5 Eric Hipple, vs. Det., 9/25/83 5 Ryan Fitzpatrick, vs. StL., 12/11/05 Consecutive Attempts. No Interceptions 193 Warren Moon, 1995 162 Randall Cunningham, 1997-98 156 Rich Gannon, 1990-91 Most Attempts. No Interceptions. Game 63 Rich Gannon. @ N.E., 10/20/91 Most Attempts. No Interceptions. Game, Opponent 70 Drew Bledsoe, @ N.E., 11/13/94 LOWEST PERCENTAGE PASSES INTERCEPTED Career (1,500 att.) 2.9 Brad Johnson, 1992-98, 2005-06 (1,670-48) 3.3 Daunte Culpepper, 1999-05, (2,607-86) 4.2 Fran Tarkenton, 1961-66, 1972-78 (4.569-194) Season (qualifiers) 1.1 Sean Salisbury, 1992 (175-2) 1.3 Tarvaris Jackson, 2008 (149-2) 1.4 Brad Johnson, 2005, (294-4) 1.7 Rich Gannon, 1991 (354-6) Season, Rookie (qualifiers) 6.1 Fran Tarkenton, 1961 (280-17) TIMES SACKED Career 417 Fran Tarkenton, 1961-66, 1972-78 248 Tommy Kramer, 1977-89 228 Daunte Culpepper, 1999-05 Season 47 Daunte Culpepper, 2002 46 Fran Tarkenton, 1964 46 Daunte Culpepper, 2004 45 Fran Tarkenton, 1962 Game 11 Archie Manning, @ Chi., 10/28/84 9 Fran Tarkenton, @ Chi., 12/17/61 9 Fran Tarkenton, vs. Balt., 9/23/62 9 Fran Tarkenton, vs. Det., 10/11/64 9 Daunte Culpepper, @ Atl., 10/2/0

Game, Opponent 9 Bill Munson, vs. Det., 10/6/68 9 Bobby Douglass, vs. Chi., 11/2/69 9 Randy Johnson, @ Atl., 12/20/70 9 Jim Harbaugh, @ Chi., 10/25/93 Highest Attempts/Sack Ratio, Career (1,000 att.) 18.0 Warren Moon, 1994-95 (1,207-67) 16.7 Brad Johnson, 1992-98, '05-06 (1,670-100) 14.7 Tommy Kramer, 1977-89 (3,648-248) 12.4 Rich Gannon, 1987-92 (1,003-81) Highest Attempts/Sack Ratio, Season (qualifiers) 31.2 Tommy Kramer, 1981 (593-19) 21.3 Randall Cunningham, 1998 (425-20) 20.6 Fran Tarkenton, 1974 (351-17) PASS RECEIVING RECEPTIONS Most Seasons, Leading Team 10 Cris Carter, 1991-00 4 Anthony Carter, 1987-90 Most Consecutive Seasons, Leading Team 10 Cris Carter, 1991-00 4 Anthony Carter, 1987-90 Career 1.004 Cris Carter, 1990-01 574 Randy Moss, 1998-04 498 Steve Jordan 1982-94 Season 122 Cris Carter, 1994 122 Cris Carter, 1995 111 Randy Moss, 2003 106 Randy Moss. 2002 Season, Rookie 69 Randy Moss. 1998 51 Paul Flatley, 1963 51 Sammy White, 1976 Game 15 Rickey Young, @ N.E., 12/16/79 14 Cris Carter, @ Ariz., 10/2/94 12 Bob Grim, @ NYG, 10/31/71 12 Rickey Young, @ N.O., 9/3/78 12 Ted Brown, @ T.B., 9/5/81 12 Darrin Nelson, vs. S.D., 10/20/85 12 Cris Carter, vs. N.O., 11/6/94 12 Cris Carter, vs. Hou., 10/8/95 12 Cris Carter, @ Ariz., 11/12/95 12 Cris Carter, vs. N.O., 11/19/95 12 Cris Carter, @ S.F., 12/18/95 12 Jake Reed, @ Chi., 9/7/97 12 Randy Moss. @ Chi., 11/14/99 12 Mewelde Moore. @ Hou., 10/10/04 Game, Rookie 9 Sammy White, vs. LA Rams, 9/19/76 9 Sammy White, @ Mia., 12/11/76 Game, Opponent 14 Jerry Rice, @ S.F., 12/18/95 13 James Wilder, @ T.B., 9/15/85 13 Peerless Price, vs. Buf., 9/15/02 12 Keith Jackson, @ Phil., 11/19/89 12 James Brooks, vs. Cin., 12/25/89 12 Brett Perriman, @ Det., 11/23/95 12 Eric Moulds, vs. Buf., 10/22/00 12 Peerless Price, @ Atl., 10/5/03 12 Laveranues Coles, vs. NYJ, 12/17/06 Most Consecutive Games, Pass Reception 111 Cris Carter, 1991-98 105 Anthony Carter, 1985-92 101 Randy Moss, 1998-04 Most Seasons 50 or More Pass Receptions 11 Cris Carter, 1991-01 6 Ahmad Rashad, 1976-81 6 Randy Moss, 1998-03 5 Steve Jordan, 1985-86, '88, '91, '93 5 Anthony Carter, 1988-91, '93 VARDS Most Seasons Leading Team 6 Randy Moss, 1998-03 5 Anthony Carter, 1985, 1987-90 5 Cris Carter, 1991-95 Most Consecutive Seasons Leading Team 6 Randy Moss, 1998-03 5 Cris Carter, 1991-95 4 Gene Washington, 1967-70 4 Anthony Carter, 1987-90 Career 12,383 Cris Carter, 1990-01 9,142 Randy Moss, 1998-04 7,635 Anthony Carter, 1985-93

Season 1,632 Randy Moss, 2003 1,437 Randy Moss, 2000 1.413 Randy Moss, 1999 1.371 Cris Carter, 1995 Season, Rookie 1,313 Randy Moss, 1998 906 Sammy White, 1976 867 Paul Flatley, 1963 Game 210 Sammy White, vs. Det., 11/7/76 204 Randy Moss, @ Chi., 11/14/99 202 Paul Flatley, @ S.F., 10/24/65 Game, Rookie 210 Sammy White, vs. Det., 11/7/76 190 Randy Moss, @ G.B., 10/5/98 174 Paul Flatley, vs. Det., 11/24/63 Game, Opponent 289 Jerry Rice, @ S.F., 12/18/95 201 Steve Smith, @ Car., 10/30/05 198 Billy Brooks, vs. Cin., 11/13/77 Longest Pass Reception (All TDs) 99 Bernard Berrian (from G. Frerotte), vs. Chi., 11/30/08 89 Charley Ferguson (from F. Tarkenton), @ Chi., 11/11/62 86 Bernard Berrian (from G. Frerotte), vs. Det., 10/12/08 85 Gene Washington (from J. Kapp), vs St I 10/8/67 85 Qadry Ismail (from W. Moon), vs. Det., 9/10/95 83 Gene Washington (from J. Kapp), vs. Balt., 9/28/69 82 Jake Reed (from B. Johnson), @ Oak 11/17/96 82 Randy Moss (from D. Culpepper). @ Det 12/19/04 80 John Gilliam (from F. Tarkenton). vs Hou 10/13/74 80 Matthew Hatchette (from J. George), vs. S.F., 10/24/99 80 Michael Bennett (from T. Bouman). @ Pitt., (12/2/01) 80 Koren Robinson (from B. Johnson). @ Det., 12/4/05 Most Seasons. 1.000+ Yards Pass Receiving 8 Cris Carter, 1993-00 6 Randy Moss, 1998-03 4 Jake Reed, 1994-97 Most Games, 100+ Yards, Career 41 Randy Moss, 1998-04 40 Cris Carter, 1990-01 22 Anthony Carter, 1985-93 Most Games, 100+ Yards, Season 8 Randy Moss, 2000 8 Randy Moss, 2003 Randy Moss, 1999 Randy Moss, 2002 6 Cris Carter, 2000 Most Consecutive Games, 100+ Yards 4 Jake Reed, 1997 4 Cris Carter, 1999 4 Randy Moss, 2000 4 Randy Moss, 2003 AVERAGE GAIN Career (200 receptions) 16.8 Hassan Jones, 1986-92 (222-3,733) 16.3 Sammy White, 1976-86 (393-6,400) 16.0 Paul Flatley, 1963-67 (202-3,222) 16.0 Anthony Carter, 1985-93 (478-7,635) Season (25 receptions) 24.3 Anthony Carter, 1987 (38-923) 22.2 John Gilliam, 1974 (26-577) 22.0 John Gilliam, 1972 (47-1,034) Game (3 receptions) 54.3 Randy Moss, @ Dal., 11/26/98 (3-163) 53.0 Leo Lewis, @ Wash., 11/2/86 (3-159) 44.0 Hassan Jones, @ Dal., 11/13/88 (3-132) TOUCHDOWNS Career 110 Cris Carter, 1990-01 90 Randy Moss, 1998-04 52 Anthony Carter, 1985-93 50 Sammy White, 1976-86 Season 17 Cris Carter, 1995 17 Randy Moss, 1998 17 Randy Moss. 2003 15 Randy Moss, 2000 13 Cris Carter, 1997 13 Cris Carter, 1999 13 Bandy Moss 2004

Season, Rookie 17 Randy Moss, 1998 Game 4 Ahmad Rashad, vs. S.F., 9/2/79 3 Jerry Reichow, @ Chi., 12/17/61 3 Charley Ferguson, @ Chi., 11/11/62 3 Gene Washington, vs. Clev., 11/9/69 3 Sammy White, @ Mia., 12/11/76 3 Sammy White, vs. Chi., 11/28/82 3 Cris Carter, vs. Mia., 9/25/94 3 Cris Carter, vs. Ind., 12/21/97 3 Randy Moss, @ Dal., 11/26/98 3 Randy Moss, vs. Chi., 12/6/98 3 Cris Carter, @ Chi., 11/14/99 3 Randy Moss, @ Det., 10/1/00 3 Randy Moss, vs. NYG, 11/19/01 3 Randy Moss, vs. S.F., 9/28/03 3 Marcus Robinson, vs. Cle., 11/27/05 Game, Opponent 3 Many times, last by Marvin Harrison, @ Ind., 12/24/00 Most Consecutive Games, Touchdown Randy Moss, 1998 7 Cris Carter, 1999 6 Cris Carter, 1996-97 6 Cris Carter, 1998-99 **BUSHING-BECEIVING** Most Seasons Leading Team 6 Chuck Foreman, 1973-78 4 Bill Brown, 1964-66, 1968 Most Consecutive Seasons Leading Team 6 Chuck Foreman, 1973-78 3 Bill Brown, 1964-66 3 Ted Brown 1980-82 3 Anthony Carter, 1987-89 3 Cris Carter, 1993-95 ATTEMPTS Career 1,911 Bill Brown, 1962-74 (ru-1,627, re-284) 1.865 Chuck Foreman, 1973-79 (ru-1.529, re-336) 1,589 Robert Smith, 1993-00 (ru-1,411, re-178) Season 384 Adrian Peterson, 2008 (ru-363, re-21) 357 Ted Brown, 1981 (ru-274, re-83) 353 Chuck Foreman, 1975 (ru-280, re-73) 345 Chester Taylor, 2006 (ru-303, re-42) Season, Rookie 257 Adrian Peterson, 2007 (ru-238, re-19) 219 Chuck Foreman, 1973 (ru-182, re-37) 218 Alfred Anderson, 1984 (ru-201, re-17) Game 39 Ted Brown, vs. T.B., 11/8/81 (ru-31, re-8) 37 Chuck Foreman, vs. S.D., 11/23/75 (ru-33, re-4) 35 Chuck Foreman, vs. NYJ, 10/12/75 (ru-25, re-9) 35 Scottie Graham, vs. K.C., 12/26/93 (ru-33, re-2) **Consecutive Attempts Without Fumble** 532 Robert Smith, 9/8/96-10/25/98 399 Ted Brown, 10/18/81-9/8/83



Sammy White holds the team record with 210 receiving yards in a game.

YARDS

Career

- 12,407 Cris Carter, 1990-01 (ru-24, re-12,383) 9.301 Randy Moss, 1998-04 (ru-159, re-9.142)
- 8,936 Chuck Foreman, 1973-79
- (ru-5,879, re-3,057)
- 8,934 Bill Brown, 1962-74 (ru-5,757,re-3,177) Season
- - 1,885 Adrian Peterson, 2008 (ru-1,760, re-125) 1,869 Robert Smith, 2000 (ru-1,521, re-348)
 - 1,761 Chuck Foreman, 1975 (ru-1,070, re-691)
 - 1,757 Ted Brown, 1981 (ru-1,063, re-694)
- Season, Rookie
 - 1,609 Adrian Peterson, 2007 (ru-1,341, re-268)
 - 1,317 Randy Moss, 1998 (re-1,313, ru-4)
- 1,163 Chuck Foreman, 1973 (ru-801, re-362)
- Game 315 Adrian Peterson, vs. S.D., 11/4/07
 - (ru-296, re-19) 265 Chuck Foreman, @ Phil., 10/24/76
 - (ru-200, re-65) 256 Darrin Nelson, vs. G.B., 11/13/83 (ru-119, re-137)

PUNTING

```
PUNTS
Career
     721 Greg Coleman, 1978-87
     386 Mitch Berger, 1996-01
     318 Chris Kluwe, 2005-08
    308 Harry Newsome, 1990-93
Season
     93 Chris Kluwe, 2006
     91 Greg Coleman, 1983
90 Greg Coleman, 1979
      90 Harry Newsome, 1993
Season Bookie
      73 Neil Claho 1975
      71 Chris Kluwe, 2005
     63 Mike Mercer, 1961
Game
      12 Greg Coleman, @ G.B., 11/21/82
      11 Bucky Scribner, @ Clev., 12/17/89
      10 Neil Clabo, @ Det., 9/26/76
      10 Greg Coleman, vs. Buf., 12/9/79
      10 Mike Saxon, vs. G.B., 10/20/94
      10 Chris Kluwe, @ G.B., 12/21/06
Game, Opponent
      12 Tom Blanchard, @ N.O., 11/16/75
      11 King Hill. @ St. L., 10/19/69
Lonaest Punt
      84 Harry Newsome. @ Pitt., 12/20/92
      77 Mike Mercer. @ G.B., 9/16/62
Longest Punt, Opponent
     82 Tommy Davis, @ S.F., 9/30/62
75 Boyd Dowler, vs. G.B., 10/22/61
AVERAGE GROSS YARDS
Career (200 punts)
    44.5 Chris Kluwe, 2005-08 (318-14,158)
    43.8 Harry Newsome, 1990-93 (308-13,501)
    43.5 Mitch Berger, 1996-01 (386-16,795)
Season (Qualifiers)
    47.6 Chris Kluwe, 2008 (73-3,473)
    46.4 Bobby Walden, 1964 (72-3,341
    45.5 Harry Newsome, 1991 (68-3,095)
    45.4 Mitch Berger, 1999 (61-2,769)
Season, Rookie
    44.1 Chris Kluwe, 2005 (71-3,130)
    41.1 Neil Clabo, 1975 (73-2,997)
    39.1 Eddie Johnson, 2003 (56-2,191)
    39.0 Mike Mercer, 1961 (63-2,458)
    39.0 John McCormick, 1962 (46-1,795)
Game (4 punts)
    57.5 Chris Kluwe, @ Det., 9/16/07 (4-230)
    55.8 Mitch Berger, vs. Cin., 11/15/98 (4-223)
    54.3 Chris Kluwe, vs. T.B., 9/11/05 (4-217)
Game, Opponent (4 punts)
    54.9 Mike Scifres, vs. S.D., 11/4/07
    54.8 Tom Rouen, @ Den., 10/31/99
53.3 Mat McBriar, @ Dal., 10/21/07
AVERAGE NET YARDS
Career (200 punts)
    38.2 Bobby Walden, 1964-67 (258-9,856)
    36.0 Chris Kluwe, 2005-08 318-11,439)
    35.3 Harry Newsome, 1990-92 (308-10,879)
Season
   41.8 Bobby Walden, 1964 (72-3,010)
38.8 Bobby Walden, 1967 (75-2,910)
    38.4 Mitch Berger, 1999 (61-2,343)
```

48.2 Mitch Berger, vs. Cin., 11/15/98 (4-193) 47.8 Greg Coleman, vs. Pitt., 9/21/86 (4-191) 46.4 Greg Coleman, vs. N.O., 11/24/85 (5-232) Game, Opponent (4 punts) 48.0 Billy Van Heusen, @ Den., 10/15/72 (5-240) HAD BLOCKED Career 3 Greg Coleman, 1978-87 2 Many Players Season 2 Mike Mercer, 1961 2 Neil Clabo, 1975 2 Mike Wood, 1978 2 Bucky Scribner, 1988 2 Mitch Berger, 1996 Most Consecutive Punts, None Blocked 565 Greg Coleman, 1979-87 INSIDE 20 Career 154 Greg Coleman, 1978-87 109 Mitch Berger, 1996-01 102 Chris Kluwe, 2005-08 Season 34 Chris Kluwe, 2007 28 Greg Coleman, 1983 28 Mike Saxon, 1994 28 Chris Kluwe, 2006 26 Bobby Walden, 1964 26 Mitch Berger, 1996 Game 5 Fred Cox, vs. LA Rams, 11/3/63 5 Mike Saxon, vs. N.O., 11/6/94 5 Mitch Berger, @ Chi., 9/15/96 5 Mitch Berger, @ Ind., 12/24/00 5 Chris Kluwe, vs. Atl., 9/9/07 Fewest Touchbacks in a Season (Minimum 30 punts) 1 King Hill, 1968 2 John McCormick, 1962 2 Bobby Walden, 1967 2 Greg Coleman, 1984 PUNT RETURNS Most Seasons Leading Team 5 Charlie West, 1968-72 5 Leo Lewis, 1987-91 5 David Palmer, 1994-98 Most Consecutive Seasons Leading Team 5 Charlie West, 1968-72 5 Leo Lewis, 1987-91 5 David Palmer, 1994-98 RETURNS Career 194 Leo Lewis, 1981-91 162 David Palmer, 1994-00 123 Charlie West, 1968-73 Season 58 Leo Lewis, 1988 48 Kevin Miller, 1978 47 Manfred Moore, 1977 Season, Rookie 48 Kevin Miller, 1978 35 Keenan Howry, 2003 30 Leonard Willis, 1976 30 David Palmer, 1994 Game 8 Kevin Miller, @ LA Rams, 12/2/79 7 Manfred Moore, vs. G.B., 10/2/77 Kevin Miller, vs. Buf., 12/9/79 7 Nate Jacquet, vs. Chi., 11/25/01 Game, Opponent 7 Johnnie Gray, @ G.B., 11/21/76 Robbie Martin, vs. Det., 10/21/84 Evan Cooper, @ Phil., 12/1/85 7 Charles Woodson, @ G.B., 12/21/06 FAIR CATCHES Career 96 David Palmer, 1994-00 91 Leo Lewis, 1981-91 75 Bobby Bryant, 1967-80 Season 27 Leo Lewis, 1989 20 David Palmer, 1996 19 Charlie West, 1969 19 Leo Lewis, 1988 19 David Palmer, 1997 Game 5 Billy Butler, vs. Balt., 11/17/63 5 Anthony Carter, vs. T.B., 9/30/90

Game (4 punts)

Game, Opponent 4 Carl Lockhart, @ NYG, 10/31/71 4 Terry Obee, @ Chi., 10/25/93 4 Winslow Oliver, vs. Car., 10/6/96 4 Jimmy Williams, @ Sea., 10/22/06 YARDS GAINED Career 1,812 Leo Lewis, 1981-91 1,610 David Palmer, 1994-00 820 Charlie West, 1968-73 Season 550 Leo Lewis, 1988 446 Leo Lewis, 1989 444 David Palmer, 1997 Season, Rookie 247 Keenan Howry, 2003 239 Kevin Miller, 1978 212 Eric Guliford, 1993 Game 107 Charlie West, vs. Wash., 11/3/68 101 Leo Lewis, vs. T.B., 10/1/89 98 Leo Lewis, vs. Atl., 11/22/87 98 Leo Lewis, vs. Chi., 12/19/88 Game, Opponent 176 Reggie Bush, @ N.O., 10/6/08 131 Dexter Carter, @ S.F., 10/3/93 109 Karl Williams, vs. T.B., 12/15/96 Longest Punt Return 98 Charlie West, vs. Wash., 11/3/68 (td) 91 Nate Burleson, @ Ind., 11/8/04 (td) 82 Bermard Berrian, @ Ari., 12/14/08 (td) 81 Hugh McElhenny, @ Chi., 12/17/61 (td) 81 Bob Grim, vs. NYG, 11/5/67 78 Leo Lewis, vs. Atl., 11/22/87 (td) 76 Ed Sharockman, vs. LA Rams, 10/16/66 74 David Palmer, @ Det., 11/23/95 (td) 71 Mewelde Moore, @ NYG, 11/13/05 (td) Longest Punt Return, Opponent (All TDs) 89 Devin Hester, @ Chi., 10/14/07 87 Eddie Payton, @ Det., 12/17/77 78 Dexter Carter, @ S.F., 12/18/95 **AVERAGE YARDAGE Career (50 returns)** 10.4 Mewelde Moore, 2004-07 (74-768) 9.9 David Palmer, 1994-00 (162-1.610) 9.3 Leo Lewis, 1981-91 (194-1.812) Season (Qualifiers) 13.2 David Palmer, 1995 (26-342) 13.1 David Palmer, 1997 (34-444) 12.5 Leo Lewis, 1987 (22-275) Season, Rookie (Qualifiers) 10.4 Tommy Mason, 1961 (14-146) 10.0 Charlie West, 1968 (20-201) 7.9 Nick Davis, 2002 (24-190) Game (3 returns) 35.6 Charlie West, vs. Wash., 11/3/68 (3-107) 29.0 Mewelde Moore, @ NYG, 11/13/05 (3-87) 26.0 Troy Walters, vs. Det., 11/30/00 (3-78) Game, Opponent (3 returns) 35.2 Reggie Bush @ N.O., 10/6/08 (5-176) TOUCHDOWNS Career 2 David Palmer, 1994-00 2 Mewelde Moore, 2004-07 Billy Butler, 1962-64 Leo Lewis, 1981-91 Hugh McElhenny, 1961-62 Charlie West, 1968-73 Randy Moss, 1998-04 1 Nate Burleson, 2003-05 1 Bernard Berrian, 2008 Season Hugh McElhenny, 1961 Billy Butler, 1963 Charlie West, 1968 Leo Lewis, 1987 David Palmer, 1995 David Palmer, 1996 Randy Moss, 1999 Nate Burleson, 2004 Mewelde Moore, 2005 Mewelde Moore, 2006 1 1 Bernard Berrian, 2008 Game Hugh McElhenny, @ Chi., 12/17/61 Billy Butler, vs. S.F., 9/29/63 1 Charlie West, vs. Wash., 11/3/68 Leo Lewis, vs. Atl., 11/22/87 David Palmer, @ Det., 11/23/95 David Palmer, @ NYG, 9/29/96 Randy Moss, @ K.C., 12/12/99 Nate Burleson, @ Ind., 11/8/04

1 Mewelde Moore, @ NYG, 11/13/05

1 Mewelde Moore, vs. N.E., 10/30/06 1 Bernard Berrian, @ Ari., 12/14/08 **KICKOFF RETURNS** Most Seasons Leading Team 5 Darrin Nelson, 1983-84, '89, '91-92 4 Qadry Ismail, 1993-96 Most Consecutive Seasons Leading 4 Qadry Ismail, 1993-96 3 Billy Butler, 1962-64 3 Brent McClanahan, 1973-75 RETURNS Career 159 Darrin Nelson, 1982-89, 1991-92 147 Qadry Ismail, 1993-96 145 David Palmer, 1994-00 Season 53 Eddie Payton, 1980 53 George "Buster" Rhymes, 1985 50 David Palmer, 1998 Season, Rookie 53 Buster Rhymes, 1985 42 Qadry Ismail, 1993 40 Kevin Miller 1978 Game 9 Nate Jacquet, @ Phi., 11/11/01 8 Qadry Ismail, @ Det., 11/23/95 8 Troy Walters, vs. G.B., 12/17/00 8 Troy Walters, @ N.O., 10/7/01 8 Nate Jacquet, vs. Jack., 12/23/01 8 Bethel Johnson, vs. StL., 12/31/06 Game, Opponent 8 Vernon Turner, @ T.B., 10/30/94 8 Tyrone Hughes, @ N.O., 11/19/95 8 Roell Preston, @ G.B., 10/5/98 8 Corey Harris, @ Balt., 12/13/98 8 Charlie Rogers, vs. Buf., 9/15/02 8 Ahmad Bradshaw, @ NYG, 11/25/07 YARDŠ Career 3,619 Darrin Nelson, 1982-89, 1991-92 3,274 David Palmer, 1994-00 3,273 Qadry Ismail, 1993-96 Season 1.345 Buster Rhymes, 1985 1.221 Koren Robinson, 2005 1.184 Eddie Pavton, 1980 Season, Rookie 1.345 Buster Rhymes, 1985 902 Qadry Ismail, 1993 856 Kevin Miller, 1978 Game 237 Nate Jacquet, @ Phi., 11/11/01 225 Bethel Johnson, vs. StL., 12/31/06 216 Robert Smith. @ Det., 12/17/94 Game, Opponent 256 Roell Preston, @ G.B., 10/5/98 243 Corey Harris, @ Balt., 12/13/98 242 Vernon Turner, @ T.B., 10/30/94 Longest Kickoff Return 104 Aundrae Allison, vs. Det., 12/2/07 (td) 101 Lance Rentzel, vs. Balt., 11/14/65 (td) 99 Eddie Payton, vs. Oak., 9/14/81 (td) 96 Clinton Jones, vs. NYG 11/5/67 (td) 93 Herschel Walker, @ Phi., 11/19/89 (td) 92 Dave Osborn, @ LA Rams, 10/3/65 88 Buster Rhymes, vs. Phi., 12/22/85 88 David Palmer, @ Balt., 12/13/98 (td) 86 Koren Robinson, @ NYG, 11/13/05 (td) 85 Moe Williams, @ NYG, 12/26/99 (td) Longest Kickoff Return, Opponent (All TDs) 103 Abe Woodson, @ S.F., 9/29/63 101 Don McCall, @ Pitt., 11/23/69 101 Dave Hampton, @ G.B., 10/4/70 101 Roell Preston, @ G.B., 10/5/98 AVERAGE YARDAGE Career (75 returns) 25.5 Charlie West, 1968-73 (78-1,991) 24.8 Clinton Jones, 1967-72 (89-2,209) 22.8 Darrin Nelson, 1982-89, '91-92 (159-3,619) Season (Qualifiers) 28.7 Aundrae Allison, 2007 (20-574) 26.3 John Gilliam, 1972 (14-369) 26.2 Lance Rentzel, 1965 (23-602) Season, Rookie (Qualifiers) 28.7 Aundrae Allison, 2007 (20-574) 26.2 Lance Rentzel, 1965 (23-602) 26.1 Charlie West, 1968 (22-576) Game (3 returns) 48.0 Aundrae Allison, vs. Det., 12/2/07 (3-144) 44.0 Jimmy Edwards, @ T.B., 11/25/79 (3-132) 42.8 Eddie Payton, vs. Oak., 9/14/81 (4-171)

Game, Opponent (3 returns) 57.0 Tyrone Hughes, vs. N.O., 11/28/93 (3-171) 45.8 Michael Lewis, @ N.O., 12/15/02 (4-183) TOUCHDOWNS Career 1 11 times, last by Aundrae Allison, 2007-08 Season 1 11 times, last by Aundrae Allison, 2007 Game 1 11 times, last by Aundrae Allison, vs. Det., 12/2/07 Game, Opponent 1 Many times, last by J.J. Arrington, vs. Ari., 11/26/06 COMBINED KICK RETURNS MOST RETURNS Career 307 David Palmer, 1994-00 (p-162, k-145) 202 Leo Lewis, 1981-91 (p-194, k-8) 201 Charlie West, 1968-73 (p-123, k-78) Season 88 Kevin Miller, 1978 (p-48, k-40) 87 Eddie Payton, 1980 (p-34, k-53) 78 David Palmer, 1998 (p-28, k-50) Game 11 David Palmer, vs. G.B., 12/1/97 (p-5, k-6) 10 Darrin Nelson, vs. Chi., 11/25/84 (p-3, k-7) Game, Opponent Tyrone Hughes, vs. Chi., 11/9/97 (p-5, k-5) YARDS GAINED Career 4,884 David Palmer, 1994-00, (p-1,610, k-3,274) 3,932 Darrin Nelson, 1982-89, 1991-92 (p-313, k-3,619) 3,273 Qadry Ismail, 1993-96 (k-3,273) Season 1,465 David Palmer, 1998 (p-289, k-1,176) 1,435 Eddie Payton, 1980 (p-251, k-1,184) 1,345 Buster Rhymes, 1985 (p-0, k-1,345) Game 237 Nate Jacquet, @ Phil., 11/11/01 (p-0, k-237) 225 Bethel Johnson, vs. StL., 12/31/06 (n-0 k-225) 217 Jimmy Edwards, vs. Chi., 10/21/79 (p-46, k-171) Game. Opponent 289 Eddie Pavton. @ Det., 12/17/77 (p-105, k-184) TOUCHDOWNS Career 3 David Palmer, 1994-00 (p-2, k-1) Season 1 Many times, last by Bernard Berrian, 2008 (p-1) Game 1 Many times, last by Bernard Berrian, @ Ari., 12/14/08 Game, Opponent 2 Eddie Payton, @ Det., 12/17/77 (p-1,k-1) 2 Reggie Bush, @ N.O., 10/6/08 (p-2) COMBINED NET YARDS Rushing, receiving, interception returns, kickoff returns, punt returns and fumble returns Most Seasons Leading Team 6 Chuck Foreman, 1973-78 4 Bill Brown, 1964-66, 1968 Consecutive Seasons Leading Team 6 Chuck Foreman, 1973-78 3 Many times, last by Qadry Ismail, 1993-95 ATTEMPTS Career 1,931 Bill Brown, 1962-74 1,867 Chuck Foreman, 1973-79 1,609 Robert Smith, 1993-00 Season 385 Adrian Peterson, 2008 357 Ted Brown, 1981 354 Chuck Foreman, 1975 Game 39 Ted Brown vs. Tampa Bay, 11/8/81 (ru-31, re-8) 37 Chuck Foreman vs. San Diego, 11/23/75 (ru-33, re-4) 35 Chuck Foreman vs. NY Jets 10/12/75 (ru-25, re-9, rt-1) 35 Scottie Graham, vs. K.C. 12/26/93 (ru-33, re-2) 35 Michael Bennett, vs. Chi. 10/27/02 (ru-29, re-6)

YARDS

Career 12,410 Cris Carter, 1990-01 10.365 Darrin Nelson, 1982-89, 1991-92 9.496 Randy Moss, 1998-04 Season 2,051 Herschel Walker, 1990 (ru-770, re-315, rt-966) 2,021 Adrian Peterson, 2007 (ru-1,341, rt-412, re-268) 1,901 Adrian Peterson, 2008 (ru-1,760, re-125, rt-16) Season, Rookie 2,021 Adrian Peterson, 2007 (ru-1,341, rt-412, re-268) 1,514 Alfred Anderson, 1984 (ru-773, rt-639, re-102) 1,469 Buster Rhymes, 1985 (rt-1,345, re-124) Game 361 Adrian Peterson, at Chicago, 10/14/07 (ru-224, rt-128, re-9) 315 Adrian Peterson, vs. San Diego, 11/4/07 (ru-296, re-19) 278 Darrin Nelson, vs. Green Bay, 11/13/83 (ru-119, re-137, rt-22) INTERCEPTIONS BY Most Seasons Leading Team 4 Ed Sharockman, 1962-63, 1965, 1970 4 Bobby Bryant, 1968, 1972, 1977-78 4 Joey Browner, 1987, 1989-91 Most Consecutive Seasons Leading Team 3 Joey Browner, 1989-91 3 Darren Sharper, 2005-07 Career 53 Paul Krause, 1968-79 51 Bobby Brvant, 1967-80 40 Ed Sharockman, 1962-72 Season 10 Paul Krause, 1975 9 Orlando Thomas, 1995 9 Brian Russell, 2003 9 Darren Sharper, 2005 8 Bobby Bryant, 1969 8 Issiac Holt, 1986 8 Carl Lee, 1988 8 Audray McMillian, 1992 8 Corev Chavous, 2003 Season. Rookie 9 Orlando Thomas, 1995 6 George Rose, 1964 5 Rip Hawkins, 1961 Game 3 Many times, last time by Darren Sharper. @ NYG, 11/13/05 Game, Opponent 3 Many times, last time by Deltha O'Neal, @ Cin., 9/18/05 **Consecutive Games With Interception** 6 Paul Krause, 1968 6 Brian Russell, 2003 4 Issiac Holt, 1986 4 Carl Lee, 1988 4 Orlando Thomas, 1995 YARDS Career 852 Paul Krause, 1968-79 804 Ed Sharockman, 1962-72 749 Bobby Bryant, 1967-80 Season 276 Darren Sharper, 2005 242 Jimmy Hitchcock, 1998 236 Charlie West, 1971 Season, Rookie 135 Dewayne Washington, 1994 108 Orlando Thomas, 1995 85 Tim Newton, 1985 Game 123 Darren Sharper, @ NYG, 11/13/05 112 Dwight Smith, @ NYG, 11/25/07 97 Reggie Rutland, vs. LA Rams, 12/15/91 Game, Opponent 151 Tommy Myers, @ N.O., 9/3/78 116 Marcus Turner, @ NY Jets, 11/20/94 Longest Returns 97 Reggie Rutland, vs. LA Rams, 12/15/91 (td) 94 Walker Lee Ashley, vs. Chi., 12/19/88 (td) 93 Dwight Smith, @ NYG, 11/25/07 (td) 92 Darren Sharper, @ NYG, 11/13/05 (td) 90 Issiac Holt, vs. Det., 10/8/89 (td) 89 Charlie West, @ Chi., 12/19/71 88 Darren Sharper, vs. T.B., 9/11/05 (td)

2009 VIKINGS 224 TEAM GUIDE

84 Jack Del Rio, @ Chi., 11/2/92 (td) 81 Dewayne Washington, @ Chi., 9/18/94 (td) Longest Return, Opponent (all TDs) 100 Barry Wilburn, vs. Wash., 12/26/87 97 Tommy Myers, @ N.O., 9/3/78 TOUCHDOWNS Career 3 Rip Hawkins, 1961-65 3 Ed Sharockman, 1962-72 3 Bobby Bryant, 1967-80 3 Joey Browner, 1983-91 3 Audray McMillian, 1989-93 3 Dewayne Washington, 1994-97 3 Jimmy Hitchcock, 1998-99 3 Darren Sharper, 2005-08 Season 3 Jimmy Hitchcock, 1998 2 Rip Hawkins, 1964 2 Carl Lee, 1988 2 Audray McMillian, 1992 2 Anthony Parker, 1994 2 Dewayne Washington, 1994 2 Darren Sharper, 2005 2 Kevin Williams 2007

FUMBLES

OPPONENTS' FUMBLES BECOVERED Career 29 Jim Marshall 1961-79 23 Carl Eller, 1964-78 19 Matt Blair, 1974-85 18 Alan Page, 1967-78 Season 9 Don Hultz, 1963 7 Alan Page, 1970 6 Fred McNeil, 1978 Game 3 Joey Browner, vs. S.F., 9/8/85 2 Many times, last by E.J. Henderson, @ S.F., 12/9/07 Longest Fumble Returns (All TDs) 94 Dwayne Rudd, vs. Chi., 12/6/98 88 Ed Sharockman, @ Det., 12/9/62 77 Kevin Williams, vs. Jack., 11/28/04 70 Paul Krause. @ Det., 12/14/75 65 Alan Page, @ Chi., 10/11/70 65 Willie Teal, @ Phil., 12/1/85 Longest Fumble Returns, Opponents (All TDs) 99 Adrian Wilson, vs. Ari., 11/26/06 90 Aeneas Williams, @ St. L., 11/30/03 80 Bobby Jackson, vs. NY Jets. 12/26/82 **OPPONENTS' FUMBLES RETURNED FOR** TOUCHDOWNS Career Roy Winston, 1962-76 2 Paul Krause, 1968-79 Charlie Johnson, 1982-84 2 Chris Martin, 1983-88 2 Henry Thomas, 1987-92

- 2 Anthony Parker, 1992-94 2 Orlando Thomas, 1995-01
- 2 Dwayne Rudd, 1997-00
- 2 Kevin Williams, 2003-08

Season 2 Dwavne Rudd, 1998 SACKS Most Seasons Leading Team 9 John Randle, 1991, 1993-00 6 Jim Marshall, 1961-66 6 Alan Page, 1967-68, 1971, 1975-77 6 Chris Doleman, 1987-90, 1992-93 Most Consecutive Seasons Leading Team 8 John Randle, 1993-00 6 Jim Marshall, 1961-66 4 Doug Martin, 1980-83 4 Chris Doleman, 1987-90 TOTAL SACKS Career 130 Carl Eller, 1964-78 127 Jim Marshall, 1961-79 114 John Randle, 1990-00 Season 21 Chris Doleman, 1989 18 Alan Page, 1976 18 Keith Millard, 1989 Season, Rookie 11.0 Keith Millard 1985 10.5 Kevin Williams, 2003 8.5 Alan Page, 1967 Game 5 Randy Holloway, vs. Atl., 9/16/84 4 Many times, last by Kevin Williams, vs. Det., 10/12/08 Game, Rookie 3.0 Kevin Williams, @ Ari., 12/28/03 2.5 Gerald Robinson, vs. Chi., 10/19/86 Game, Opponent 4 Many times, last by Peter Boulware, @ Balt., 1/7/02

TACKLES

COMBINED TACKLES (DEFENSE & SPECIAL TEAMS TACKLES) Career 1.981 Scott Studwell, 1977-90 1,452 Matt Blair, 1974-85 1.382 Jeff Siemon, 1972-82 DEFENSIVE TACKLES Career 1.928 Scott Studwell, 1977-90 1,404 Matt Blair, 1974-85 1.375 Jeff Siemon, 1972-82 Season 230 Scott Studwell, 1981 229 Jeff Siemon, 1978 220 Matt Blair, 1981 Game 24 Scott Studwell, @ Det., 11/17/85 21 Scott Studwell, @ Pitt., 9/24/89 21 Ed McDaniel, @ G.B., 9/4/94 SOLO COMBINED TACKLES

Career

- 1,308 Scott Studwell, 1977-90 1,008 Jeff Siemon, 1972-82
 - 986 Matt Blair. 1974-85

Season	
	Jeff Siemon, 1978
	Scott Studwell, 1981
153	Scott Studwell, 1980
Game	
18	Rip Hawkins, vs. Det., 11/18/62
18	Rip Hawkins, vs. S.F., 12/2/62
17	Rip Hawkins, vs. Balt., 11/12/61
	ED COMBINED TACKLES
Career	0
	Scott Studwell, 1977-90
	Matt Blair, 1974-85
Season	Fred McNeill, 1974-85
	Scott Studwell, 1985
	Mike Merriweather, 1991
	Scott Studwell, 1983
Game	Scott Studwell, 1905
	Wally Hilgenberg, @ Chi., 10/23/72
	Scott Studwell, vs. T.B., 9/30/90
	L TEAMSTACKLES
Career	
147	Chris Walsh, 1994-02
140	Harold Morrow, 1996-02
120	Walker Lee Ashley, 1983-88
113	Keith Nord, 1979-85
Season	
38	Joey Browner, 1989
	Nate Allen, 1977
	Harold Morrow, 1997
32	Heath Farwell, 2007
Game	
	Heath Farwell, @ NYG, 11/25/07
6	Wymon Henderson, vs. Det., 11/6/88
BL OC	KED KICKS
DLOU	
Career	
20	Matt Blair, 1974-85
16	Alan Page, 1967-78
10	Tim Irwin, 1981-93
	Carl Eller, 1964-78
Saaaan	

Season

Game

Game, Opponent

5 Alan Page, 1976

5 Matt Blair, 1979

2 Alan Page, vs. Pitt., 10/4/76 2 Matt Blair, vs. Dal., 10/7/79

2 Matt Blair, @ G.B., 11/11/79

2 Matt Blair, vs. Oak., 9/14/81 2 Tim Irwin, @ Atl., 12/15/85

2 Neil Elshire. @ Wash., 11/2/86

1 Many times, last time by Dominique

Rodgers-Cromartie @ Ari., 12/14/08

2 Tim Irwin, @ Den., 11/14/93



Keith Millard (left) and Chris Doleman (right) formed the greatest single-season sack duo in Vikings history in 1989. Millard set a Vikings record with 21.0 sacks, while Doleman posted the second-most sacks ever in a season by a Viking with 18.0. The duo's 39.0 comined sacks accounted for more than half of the franchise-record 72.0 sacks in the 1989 season.

VIKINGS BIG DAYS

RUSHING

296 Adrian Peterson, vs. S.D., 11/4/07 (30 att.) 224 Adrian Peterson @ Chi., 10/14/07 (20 att.) 200 Chuck Foreman @ Phil., 10/24/76 (28 att.) 192 Adrian Peterson, vs. G.B., 11/9/08 (30 att.) 179 Ted Brown @ G.B., 10/23/83 (29 att.) 179 Robert Smith @ St. Louis, 9/13/98 (23 att.) 172 Terry Allen @ Pitt., 12/20/92 (33 att.) 170 Robert Smith @ Chi., 10/15/00 (15 att.) 169 Robert Smith @ Buf., 8/31/97 (16 att.) 169 Chester Taylor @ Sea., 10/22/06 (24 att.) 167 Michael Bennett vs. NYG. 11/10/02 (15 att.) 166 Scottie Graham vs. K.C., 12/26/93 (33 att.) 165 Adrian Peterson, @ Ari., 12/14/08 (28 att.) 164 Chester Taylor vs. Oak., 11/18/07 (22 att.) 160 Robert Smith vs. Ind., 12/21/97 (17 att.) 160 Adrian Peterson, vs. Ind., 9/14/08 (29 att.) 159 Terry Allen @ Chi., 9/18/94 (22 att.) 156 Chuck Foreman @ Det., 12/18/77 (33 att.) 155 Dave Osborn vs. G.B., 12/3/67 (21 att.) 155 Clinton Jones vs. Atl., 11/28/71 (22 att.) 150 Chuck Foreman vs. Chi., 10/16/77 (26 att.) 148 Chuck Foreman vs. Pitt., 10/4/76 (27 att.) 148 Herschel Walker vs. G.B., 10/15/89 (18 att.) 148 Robert Smith @ Dal., 11/23/00 (21 att.) 148 Onterrio Smith @ Chi., 12/14/03 (27 att.) 146 Tommy Mason vs. Balt., 11/17/63 (12 att.) 146 Darrin Nelson vs. G.B., 11/10/85 (21 att.) 146 Robert Smith @ NYG, 12/26/99 (16 att.) 146 Onterrio Smith vs. K.C., 12/20/03 (21 att.) 143 Tommy Mason @ Balt., 12/16/62 (20 att.) 140 Terry Allen @ G.B., 9/6/92 (12 att.) 139 Dave Osborn vs. Chi., 12/5/70 (29 att.) 139 Scottie Graham @ G.B., 12/19/93 (30 att.) 139 Adrian Peterson, vs. Hou., 11/2/08 (25 att.) 138 Tommy Mason @ Det., 12/9/62 (16 att.) 138 Bill Brown @ Cle., 10/31/65 (26 att.) 138 Mewelde Moore vs. Tenn., 10/24/04 (20 att.) 137 Tommy Mason vs. Balt., 9/13/64 (20 att.) 137 Bohert Smith vs N 0 11/8/98 (20 att.) 136 Chester Taylor vs. Ari., 11/26/06 (27 att.) 134 Robert Smith vs. Det., 10/25/98 (19 att.) 134 Robert Smith @ Det., 10/1/00 (16 att.) 133 Chuck Foreman vs. Cinn., 11/13/77 (29 att.) 133 Robert Smith @ T.B., 10/13/96 (18 att.) 132 Robert Smith @ G.B., 9/21/97 (28 att.) 131 Adrian Peterson, vs. Chi., 11/30/08 (28 att.) 130 Michael Bennett vs. G.B., 11/17/02 (19 att.) 129 Ted Brown vs. T.B., 11/8/81 (31 att.) 127 Chuck Foreman vs. S.D., 11/23/75 (33 att.) 127 Terry Allen vs. T.B., 11/3/91 (14 att.) 126 Herschel Walker @ T.B., 12/8/91 (16 att.) 125 Herschel Walker @ Atl., 9/8/91 (25 att.) 125 Robert Smith vs. Phil., 9/28/97 (22 att.) 125 Artose Pinner @ Det., 12/10/06 (29 att.) 124 Tommy Mason vs. Pitt., 10/18/64 (20 att.) 124 Oscar Reed vs. Det., 11/12/72 (23 att.) 123 Raymond Hayes vs. LA Rams, 12/3/61 (18 att.) 123 Chester Taylor vs. Det., 10/8/06 (26 att.) 122 Chuck Foreman @ N.O., 9/3/78 (18 att.) 122 Darrin Nelson vs. Det., 11/3/85 (25 att.) 122 Robert Smith @ G.B., 11/9/00 (24 att.) 122 Mewelde Moore @ G.B., 11/21/05 (22 att.) 121 Mel Triplett @ Chi., 12/17/61 (15 att.) 121 Adrian Peterson, @ Chi., 10/19/08 (22 att.) 120 Alfred Anderson @ Det., 9/23/84 (19 att.) 120 Robert Smith vs. Car., 10/12/97 (23 att.) 120 Michael Bennett @ G.B., 12/8/02 (19 att.) 119 Darrin Nelson vs. G.B., 11/13/83 (16 att.) 118 Dave Osborn @ Chi., 12/18/66 (19 att.) 118 Darrin Nelson vs. Cle., 10/26/86 (22 att.) 118 Darrin Nelson @ Dal., 11/26/87 (16 att.) 118 Robert Smith @ K.C., 12/12/99 (21 att.) 117 Bill Brown vs. Chi., 10/16/65 (15 att.) 117 Chuck Foreman @ N.O., 11/16/75 (24 att.) 117 Robert Smith vs. Ariz., 11/12/00 (20 att.) 116 Chuck Foreman vs. Chi., 9/23/73 (16 att.) 116 Adrian Peterson vs. Det., 12/2/07 (15 att.) 115 Bill Brown @ Dal., 9/25/66 (20 att.) 115 Dave Osborn vs. NYG, 11/5/67 (16 att.) 115 Robert Smith vs. Det., 10/31/93 (23 att.) 115 Robert Smith @ Pitt., 9/24/95 (15 att.) 115 Scottie Graham @ Cinn., 12/24/95 (25 att.)



The Vikings were 16-1 when Chuck Foreman ran for 100 yards.

115 Robert Smith vs. Det., 11/30/00 (17 att.) 114 Chuck Foreman @ Det., 10/7/73 (16 att.) 114 Michael Bennett @ T.B., 11/3/02 (10 att.) 113 Ted Brown @ Chi., 9/21/80 (22 att.) 113 Terry Allen vs. Mia., 9/25/94 (15 att.) 113 Terry Allen @ T.B., 10/30/94 (17 att.) 113 Robert Smith vs. Det., 9/1/96 (22 att.) 113 Michael Bennett, vs. Tenn., 12/9/01 (16 att.) 113 Chester Taylor, vs. Car., 9/17/06 (24 att.) 112 Adrian Peterson vs. G.B., 9/30/07 (12 att.) 111 Robert Smith vs. Det., 9/10/95 (20 att.) 111 Adrian Peterson vs. Det., 10/12/08 (25 att.) 109 Bill Brown vs. Chi., 9/29/68 (12 att.) 109 Ted Brown @ G.B., 9/27/81 (21 att.) 109 Robert Smith vs. Chi., 9/3/00 (14 att.) 109 Mewelde Moore @ N.O., 10/17/04 (15 att.) 108 Ted Brown @ Atl., 11/23/81 (16 att.) 108 Leroy Hoard vs. Oak., 11/17/96 (20 att.) 108 Moe Williams vs. Chi., 9/14/03 (21 att.) 107 Chuck Foreman vs. Det., 10/19/75 (22 att.) 107 Robert Smith vs. Chi., 10/10/99 (12 att.) 106 Bill Brown @ Balt 11/16/64 (14 att.) 106 Dave Osborn @ Chi., 10/12/69 (15 att.) 106 Michael Bennett vs. Chi., 10/27/02 (29 att.) 106 Michael Bennett vs. Det., 11/6/05 (18 att.) 105 Alfred Anderson @ Phi., 9/9/84 (20 att.) 105 Leroy Hoard vs. S.F., 10/24/99 (17 att.) 105 Adrian Peterson @ Det., 12/7/08 (22 att.) 104 Tony Galbreath @ Chi., 10/9/83 (16 att.) 104 Robert Smith vs. S.D., 11/28/99 (20 att.) 104 Michael Bennett @ G.B., 12/30/01 (25 att.) 103 Bill Brown vs. Balt., 9/13/64 (20 att.) 103 Bill Brown @ NYG, 12/6/64 (18 att.) 103 Dave Osborn @ Atl., 10/29/67 (19 att.) 103 Darrin Nelson vs. T.B., 11/15/87 (17 att.) 103 Herschel Walker vs. Den., 9/29/91 (12 att.) 103 Robert Smith vs. Wash., 10/18/98 (24 att.) 103 Robert Smith vs. Car., 11/19/00 (23 att.) 103 Michael Bennett vs. Sea., 12/7/03 (25 att.) 103 Adrian Peterson vs Atl., 9/9/07 (19 att.) 103 Adrian Peterson @ G.B., 9/8/08 (19 att.) 103 Adrian Peterson vs. NYG, 12/28/08 (21 att.) 102 Chuck Foreman @ Chi., 10/27/75 (26 att.) 102 Chuck Foreman vs. Atl., 11/9/75 (26 att.) 102 Robert Smith vs. Car., 10/6/96 (27 att.) 102 Moe Williams vs. Buf., 9/15/02 (17 att.) 102 Adrian Peterson @ K.C., 9/23/07 (25 att.) 101 Tommy Mason @ G.B., 12/5/65 (21 att.) 101 Clinton Jones vs. Atl., 9/14/68 (17 att.) 101 Bill Brown vs. Det., 11/11/73 (19 att.) 101 Chuck Foreman @ G.B., 11/27/77 (26 att.) 101 Chuck Foreman @ Dal., 10/26/78 (22 att.) 101 Leroy Hoard vs. T.B., 12/15/96 (20 att.) 101 Robert Smith vs. Det., 12/14/97 (20 att.) 101 Mewelde Moore vs. N.O., 9/25/05 (23 att.) 101 Robert Smith vs. Jax., 12/20/98 (19 att.) 101 Chester Taylor @ S.F., 12/9/07 (8 att.) 100 Chuck Foreman vs. G.B., 12/8/73 (19 att.) 100 Chuck Foreman vs. Sea., 11/14/76 (17 att.) 100 Ted Brown vs. Dal., 1/3/83 (29 att.) 100 Terry Allen vs. G.B., 12/27/92 (20 att.)

Career	100-Yard Rushing Gar	nes
	Player	W-L
29	.Robert Smith	.22-7
17	.Chuck Foreman	.16-1
16	Adrian Peterson	11-5
9	.Michael Bennett	5-4
8	.Bill Brown	4-4
7	.Terry Allen	7-0
6	.Tommy Mason	2-4
6	.Dave Ösborn	3-3
6	.Ted Brown	5-1
6	.Darrin Nelson	3-3
6	Chester Taylor	6-0
4	.Herschel Walker	3-1
4	.Mewelde Moore	4-0
3	.Scottie Graham	2-1
3	.Leroy Hoard	3-0
2	.Clinton Jones	2-0
2	.Alfred Anderson	1-1
2	.Moe Williams	1-1
2	.Onterrio Smith	1-1
1	.Ray Hayes	1-0
1	.Mel Triplett	0-1
	.Oscar Reed	
1	.Tony Galbreath	1-0
1	.Artose Pinner	1-0

PASSING

Tommy Kramer @ Wash., 11/2/86 (20 of 35) Tommy Kramer vs. Clev., 12/14/80 (38 of 49) 490 456 449 Joe Kapp vs. Balt., 9/28/69 (28 of 43) Tommy Kramer @ S.D., 10/11/81 (27 of 43) 444 Randall Cunningham @ G.B., 10/5/98 (20 of 32) 442 436 Tommy Kramer vs. Chi., 9/19/85 (28 of 55) 425 Daunte Culpepper @ N.O., 10/17/04 (26 of 37) 420 Warren Moon vs. N.O., 11/6/94 (33 of 57) Fran Tarkenton @ S.F., 10/24/65 (21 of 34) 407 404 Daunte Culpepper @ Det., 12/19/04 (25 of 35) Warren Moon vs. NY Jets, 11/20/94 (33 of 50) 400 Daunte Culpepper @ Oak., 11/16/03 (27 of 49) 396 396 Daunte Culpepper @ Hou., 10/10/04 (36 of 50) 395 Tommy Kramer vs. Atl., 9/7/80 (30 of 42) Wade Wilson vs. Det., 11/6/88 (28 of 35) 391 386 Tommy Kramer @ T.B., 10/7/84 (27 of 47) 384 Warren Moon @ Det., 11/23/95 (30 of 47) Tommy Kramer vs. G.B., 11/29/81 (38 of 55) 384 374 Wade Wilson @ T.B., 12/16/90 (24 of 39) 374 Jeff George @ Chi., 11/14/99 (25 of 44)) Daunte Culpepper @ S.D., 11/9/03 (32 of 44) 370 Sean Salisbury @ Den., 11/14/93 (19 of 37) 366 Randall Cunningham vs. Oak., 9/19/99 (23 of 39) 364 363 Jeff George vs. S.D., 11/28/99 (28 of 43) Daunte Culpepper @ G.B., 11/14/04 (27 of 44) 363 361 Steve Dils @ T.B., 9/5/81 (37 of 62) 361 Wade Wilson vs. N.O., 12/21/86 (24 of 39) Daunte Culpepper vs. Chi., 9/26/04 (19 of 30) 360 Randall Cunningham @ Dal., 11/26/98 (17 of 35) 359 357 Daunte Culpepper, vs. Car., 11/19/00 (22 of 29) 355 Warren Moon @ Ari., 10/2/94 (29 of 47) 355 Daunte Culpepper vs. Mia., 9/10/00 (23 of 37) 349 Warren Moon @ N.E., 11/13/94 (26 of 42) 349 Randall Cunningham vs. Chi., 12/6/98 (21 of 31) 3/18 Todd Bouman vs. Tenn., 12/9/01 (21 of 31) 347 Fran Tarkenton @ Wash., 11/30/75 (27 of 37) Fran Tarkenton vs. Det., 11/7/76 (17 of 25) 347 347 Sean Salisbury vs. S.D., 11/7/93 (29 of 47) Randall Cunningham @ Balt., 12/13/98 (32 of 55) 345 3/13 Tommy Kramer @ St.L., 10/25/81 (25 of 55) 343 Daunte Culpepper @ Phi., 9/20/04 (37 of 47) 342 Tommy Kramer vs. Chi., 11/28/82 (26 of 35) 342 Warren Moon @ Ariz., 11/12/95 (24 of 43) 339 Wade Wilson vs. T.B., 11/30/86 (22 of 33) Warren Moon vs. N.O., 11/19/95 (25 of 32) 338 335 Wade Wilson @ T.B., 10/23/88 (22 of 30) 335 Daunte Culpepper vs. G.B., 12/17/00 (23 of 38) 334 Brad Johnson vs. T.B., 9/14/97 (29 of 44) 333 Tommy Kramer vs. Det., 9/20/81 (25 of 42) Warren Moon @ T.B., 10/15/95 (33 of 48) 332 332 Daunte Culpepper @ N.O., 10/7/01 (23 of 34) Tommy Kramer @ Atl., 11/23/81 (24 of 47) 330 330 Daunte Culpepper @ St.L., 11/30/03 (33 of 47) Tommy Kramer vs. NYJ, 12/26/82 (32 of 56) 328 327 Fran Tarkenton vs. LA Rams, 10/16/66 (21 of 31)

326	Warren Moon vs. Mia., 9/25/94 (26 of 37)
324	Tommy Kramer vs. T.B., 11/16/80 (24 of 37)
322	Tommy Kramer @ S.F., 10/12/86 (26 of 41)
322	Daunte Culpepper vs. T.B., 9/30/01 (30 of 44)
321	Tommy Kramer vs. Phi., 12/22/85 (21 of 36)
319	Fran Tarkenton vs. LA Rams, 11/19/72 (14 of 28)
318	Rich Gannon @ Cinn., 9/27/92 (25 of 32)
317	Fran Tarkenton vs. N.O., 12/1/74 (20 of 29)
317	Rich Gannon @ N.E., 10/20/91 (35 of 63)
316	Fran Tarkenton @ Oak., 12/17/78 (23 of 38)
316	Brad Johnson vs. N.O., 11/8/98 (28 of 38)
315	Tommy Kramer @ Atl., 12/15/85 (22 of 43)
314	Steve Dils @ St.L., 10/30/83 (27 of 38)
313	Daunte Culpepper @ T.B., 10/29/00 (29 of 53)
312	Brad Johnson @ NYJ, 11/23/97 (24 of 35)
312	Daunte Culpepper @ N.O., 12/15/02 (26 of 36)
312	Daunte Culpepper @ Det., 12/29/02 (21 of 29)
311	Fran Tarkenton vs. Chi., 9/20/64 (22 of 34)
311	Tommy Kramer vs. S.D., 10/20/85 (31 of 46)
309	Tommy Kramer vs. T.B., 12/8/85 (21 of 36)
309	Wade Wilson @ G.B., 11/26/89 (23 of 38)
309	Randall Cunningham vs. Chi., 10/10/99 (25 of 47)
308	Tommy Kramer @ N.E., 12/16/79 (35 of 61)
307	Fran Tarkenton @ N.O., 11/16/75 (25 of 39)
306	Warren Moon vs. Chi., 12/1/94 (27 of 48)
303	Steve Dils vs. G.B., 11/13/83 (21 of 37)
303	Wade Wilson vs. Cinn., 12/25/89 (19 of 35)
302	Daunte Culpepper vs. Ariz., 11/12/00 (25 of 32)
300	Daunte Culpepper vs. N.O., 9/25/05 (21 of 29)

Career 300-Yard Passing Games

No.	Player	W-L
19	.Tommy Kramer	9-10
19	.Daunte Culpepper	11-8
10	.Warren Moon	5-5
9	.Fran Tarkenton	6-3
7	.Wade Wilson	5-2
6	.Randall Cunningham	4-2
3	.Steve Dils	0-3
3	.Brad Johnson	1-2
2	.Rich Gannon	1-1
2	.Sean Salisbury	1-1
2	.Jeff George	2-0
	.Joe Kapp	
	.Todd Bouman	

RECEIVING

Sammy White vs. Det., 11/7/76 (7 rec.) 210 204 Randy Moss @ Chi., 11/14/99 (12 rec.) 202 Paul Flatley @ S.F., 10/24/65 (7 rec.) 190 Randy Moss @ G.B., 10/5/98 (5 rec.) 188 Anthony Carter vs. Det., 11/6/88 (8 rec.) Anthony Carter @ Dal., 11/26/87 (8 rec.) 184 179 Steve Jordan @ Wash., 11/2/86 (6 rec.) 177 Sammy White vs. Chi., 11/28/82 (10 rec.) 174 Paul Flatley vs. Det., 11/24/63 (6 rec.) 172 Gene Washington vs. Balt., 9/28/69 (6 rec.) Randy Moss vs. S.F., 9/28/03 (8 rec.) 172 171 Randy Moss vs. NYG, 11/19/01 (10 rec.) 168 Cris Carter vs. Mia., 9/10/00 (9 rec.) 168 Randy Moss @ Det., 10/1/00 (7 rec.) 167 Cris Carter @ Ari., 10/2/94 (14 rec.) 164 Anthony Carter vs. S.D., 11/7/93 (10 rec.) 163 Randy Moss @ Dal., 11/26/98 (3 rec.) 162 Hassan Jones @ T.B., 12/16/90 (7 rec.) Ahmad Rashad vs. Atl., 9/7/80 (11 rec.) 160 160 Randy Moss @ St. L., 11/30/03 (10 rec.) 159 Leo Lewis @ Wash., 11/2/86 (3 rec.) Randy Moss vs. Tenn, 12/9/01 (7 rec.) 158 Cris Carter @ Ari., 11/12/95 (12 rec.) 157 157 Jake Reed vs. N.O., 11/6/94 (8 rec.) Paul Flatley vs. Balt., 11/17/63 (7 rec.) 156 155 Randy Moss vs. Det., 1/2/00 (5 rec.) 153 Jake Reed vs. Chi., 10/28/96 (11 rec.) Randy Moss vs. G.B., 11/22/98 (8 rec.) 153 152 Gene Washington @ NYG, 9/21/69 (7 rec.) Ahmad Rashad vs. S.F., 9/2/79 (7 rec.) 152 151 Ahmad Rashad @ Atl., 11/23/81 (9 rec.) Cris Carter @ Phil., 10/15/90 (6 rec.) 151 Cris Carter vs. N.O., 11/6/94 (12 rec.) 151 151 Randy Moss vs. Den., 10/19/03 (10 rec.) Jake Reed @ NY Jets, 11/23/97 (8 rec.) 150 Randy Moss @ G.B., 9/7/03 (9 rec.) 150 150 Marcus Robinson @ Hou., 10/10/04 (9 rec.) 149 Jake Reed @ Det., 11/23/95 (6 rec.)

148 Jake Reed @ Atl., 9/8/96 (4 rec.) 148 Koren Robinson @ Det, 12/4/05 (4 rec.) 146 Anthony Carter vs. Den., 11/4/90 (5 rec.) 144 Anthony Carter @ Atl., 12/15/85 (7 rec.) 144 James Brim vs. G.B., 10/4/87 (6 rec.) 144 Cris Carter @ Den., 10/31/99 (8 rec.) 144 Randy Moss @ Dall., 11/23/00 (7 rec.) 144 Randy Moss @ Pitt., 12/2/01 (8 rec.) 144 Randy Moss @ Det., 12/16/01 (7 rec.) 142 Jim Phillips vs. LA, 10/16/66 (6 rec.) 142 Ahmad Rashad vs. Cle., 12/14/80 (9 rec.) 142 Sammy White @ Buff., 9/16/82 (9 rec.) Qadry Ismail vs. N.O., 11/19/95 (5 rec.) 142 142 Cris Carter @ Sea., 11/10/96 (7 rec.) 141 Anthony Carter @ G.B., 10/28/90 (9 rec.) 141 Cris Carter @ Chi., 11/14/99 (9 rec.) 141 Nate Burleson @ G.B., 11/14/04 (11 rec.) Ted Brown vs. Det., 11/9/80 (9 rec.) 140 140 Sammy White vs. Oak., 9/14/81 (7 rec.) 140 Hassan Jones vs. Pitt., 9/21/86 (6 rec.) 139 John Gilliam vs. Chi., 11/25/73 (5 rec.) 139 John Gilliam @ N.O., 11/16/75 (6 rec.) 139 Sammy White vs. LA Rams, 9/19/76 (9 rec.) 139 Ahmad Rashad @ Det., 12/18/77 (8 rec.) 138 Cris Carter vs. Car., 11/19/00 (8 rec.) Rav Poage vs. S.F., 9/29/63 (4 rec.) 137 137 John Henderson @ Bos., 12/13/70 (8 rec.) 137 Darrin Nelson vs. G.B., 11/13/83 (7 rec.) Cris Carter vs. N.O., 11/19/95 (12 rec.) 137 136 Jim Lash vs. G.B., 11/17/74 (6 rec.) 136 Ahmad Rashad vs. G.B., 9/23/79 (9 rec.) 136 Cris Carter vs. T.B., 12/3/95 (6 rec.) 136 Cris Carter vs. S.D., 11/28/99 (11 rec.) 136 Randy Moss vs. G.B., 12/17/00 (4 rec.) 136 Visanthe Shiancoe vs. Atl., 12/21/08 (7 rec.) 135 Cris Carter @ Dall., 11/26/98 (7 rec.) Rickey Young @ N.O., 9/3/78 (12 rec.) 134 134 Cris Carter @ Den., 11/14/93 (6 rec.) Jake Reed @ Oak., 11/17/96 (4 rec.) 134 134 Jake Reed vs. Phil., 9/28/97 (6 rec.) 134 Randy Moss vs. Atl., 12/1/02 (9 rec.) 134 Nate Burleson @ N.O., 10/17/04 (6 rec.) Nate Burleson @ Det., 12/19/04 (5 rec.) 134 133 Paul Flatley vs. G.B., 11/21/65 (6 rec.) 133 Gene Washington @ Chi., 10/27/68 (6 rec.) 133 Randy Moss vs. Sea., 12/7/03 (8 rec.) 132 Mike Jones @ LA Raiders, 10/14/84 (5 rec.) 132 Anthony Carter vs. Phil., 12/22/85 (6 rec.) 132 Hassan Jones @ Dall., 11/13/88 (3 rec.) 131 Chuck Foreman @ Dall., 10/6/74 (5 rec.) 131 Sammy White vs. Dall., 10/7/79 (7 rec.) 131 Jake Reed vs. T.B., 9/14/97 (6 rec.) 131 Randy Moss vs. G.B., 12/20/99 (5 rec.) 131 Cris Carter @ NYG, 12/26/99 (5 rec.) 131 Bernard Berrian vs. Det., 10/12/08 (5 rec.) 130 Charley Ferguson @ Chi., 11/11/62 (3 rec.) 130 Leo Lewis vs. Wash., 11/29/84 (7 rec.) 130 Randy Moss @ G.B., 11/6/00 (6 rec.) 129 John Henderson @ Atl., 12/20/70 (7 rec.) 129 John Gilliam vs. Det., 11/11/73 (5 rec.) 129 Jake Reed vs. G.B., 9/22/96 (7 rec.) 128 Bill Brown @ Chi., 12/13/64 (3 rec.) 127 Cris Carter vs. LA Raiders, 12/22/90 (8 rec.) 127 Jake Reed vs. Mia., 9/25/94 (9 rec.) 127 Randy Moss vs. S.D., 11/28/99 (7 rec.) 126 Bob Grim @ Det., 9/20/71 (7 rec.) 126 Moe Williams @ S.D., 11/9/03 (11 rec.) 125 Randy Moss @ Det., 10/17/99 (10 rec.) 125 Randy Moss vs. NYG, 10/26/03 (7 rec.) 124 Anthony Carter @ Phil., 12/1/85 (5 rec.) 124 Cris Carter @ Cinn., 9/27/92 (11 rec.) 124 Cris Carter vs. Chi., 12/1/94 (9 rec.) 124 Cris Carter vs. Clev., 12/9/95 (8 rec.) 123 Gordon Smith @ S.F., 11/26/61 (3 rec.) 123 Anthony Carter @ T.B., 10/23/88 (6 rec.) 123 Anthony Carter vs. Hou., 9/10/89 (7 rec.) 122 Gene Washington @ Chi., 10/11/70 (8 rec.) 122 Randy Moss vs. Chi., 10/10/99 (8 rec.) 122 Bernard Berrian vs. Chi., 11/30/08 (4 rec.) 121 Ahmad Rashad vs. S.F., 12/4/77 (7 rec.) 121 Jake Reed vs. NYJ, 11/20/94 (5 rec.) 121 Cris Carter @ Buff., 8/31/97 (8 rec.) 120 Sammy White @ Mia., 12/11/76 (9 rec.) 120 Sammy White vs. T.B., 11/16/80 (6 rec.) 120 Terry LeCount @ S.D., 10/11/81 (6 rec.) 120 Sammy White @ St.L. Cards, 10/25/81 (7 rec.)

120 Randy Moss vs. T.B., 10/3/99 (4 rec.) 120 Randy Moss @ S.D., 11/9/03 (11 rec.) 119 Tommy Mason vs. LA Rams, 11/25/62 (5 rec.) 119 Gene Washington vs. Cle., 11/9/69 (7 rec.) 119 Jake Reed @ G.B., 9/21/97 (9 rec.) 119 Cris Carter @ G.B., 10/5/98 (8 rec.) 119 Cris Carter vs. Ariz., 11/12/00 (11 rec.) 119 Randy Moss vs. Chi., 10/27/02 (9 rec.) 119 Randy Moss vs. Chi., 9/26/04 (7 rec.) 118 Hugh McElhenny vs. G.B., 10/14/62 (5 rec.) 118 Paul Flatley vs. Chi., 10/2/66 (5 rec.) 118 Sam McCullum @ K.C., 12/14/74 (6 rec.) 118 Chuck Foreman vs. NYG, 10/17/76 (8 rec.) 118 Anthony Carter vs. Cinn., 12/25/89 (7 rec.) 118 Cris Carter vs. Phoe. Cards, 10/13/91 (6 rec.) 118 Jake Reed @ Chi., 9/7/97 (12 rec.) 118 Randy Moss vs. T.B., 10/9/00 (5 rec.) 117 John Gilliam vs. N.E., 10/27/74 (5 rec.) 117 Ahmad Rashad vs. T.B., 10/28/79 (7 rec.) 117 Anthony Carter @ LA Rams, 9/20/87 (4 rec.) 117 Jake Reed @ T.B., 11/1/98 (6 rec.) 117 Qadry Ismail @ NYG, 10/10/94 (7 rec.) 116 Bill Brown @ LA Rams, 11/19/72 (5 rec.) 116 John Gilliam vs. Phil., 10/21/73 (6 rec.) 116 Rickey Young @ N.E., 12/16/79 (15 rec.) 116 Cris Carter vs. N.E., 11/2/97 (8 rec.) 116 Cris Carter vs. Dall., 11/8/99 (9 rec.) 115 Ahmad Rashad @ Oak., 12/17/78 (5 rec.) 115 Ted Brown vs. Det., 9/20/81 (9 rec.) 115 Joe Senser vs. NYJ, 12/26/82 (10 rec.) 115 Cris Carter vs. Hou. Oilers, 10/8/95 (12 rec.) 115 Cris Carter @ T.B., 10/29/00 (7 rec.) 115 Randy Moss vs. G.B., 11/17/02 (6 rec.) 115 Kelly Campbell @ Oak., 11/16/03 (4 rec.) 114 Cris Carter @ N.E., 10/20/91 (10 rec.) 113 Tommy Mason vs. Phil., 10/28/62 (4 rec.) 113 Anthony Carter vs. Phil., 9/25/88 (6 rec.) 113 Cris Carter @ Wash., 12/31/93 (7 rec.) 113 Randy Moss @ N.O., 12/15/02 (11 rec.) 112 Jerry Reichow vs. LA Rams, 12/3/61 (6 rec.) 112 Jim Lash vs. N.O., 12/1/74 (3 rec.) 112 Sammy White @ Chi., 12/6/81 (8 rec.) 112 Steve Jordan vs. G.B., 9/28/86 (6 rec.) 112 Cris Carter vs. G.B., 12/21/91 (7 rec.) 111 John Gilliam vs. N.O., 11/5/72 (4 rec.) 111 John Gilliam vs. Chi., 12/3/72 (5 rec.) 111 Anthony Carter @ Det., 11/9/86 (5 rec.) 111 Cris Carter vs. Det., 11/24/91 (7 rec.) 111 Anthony Carter @ Den., 11/14/93 (4 rec.) 111 Cris Carter @ Buff., 12/11/94 (9 rec.) 111 Jake Reed @ Cinn., 12/24/95 (5 rec.) 111 Cris Carter @ Chi., 10/15/00 (7 rec.) 111 Cris Carter vs. Det., 10/14/01 (8 rec.) 111 Randy Moss vs. Buf., 9/15/02 (11 rec.) 111 Randy Moss vs. K.C., 12/20/03 (7 rec.) 110 Tony Galbreath vs. T.B., 11/6/83 (11 rec.) 110 Mike Jones @ T.B., 10/7/84 (6 rec.) 110 Terry Allen @ LA Rams, 11/29/92 (10 rec.) 110 Randy Moss vs. Buff., 10/22/00 (5 rec.) 110 Randy Moss vs. Mia., 12/21/02 (7 rec.) 110 Nate Burleson vs. G.B., 12/24/04 (2 rec.) 110 Bernard Berrian @ N.O., 10/6/08 (6 rec.) 109 Bill Brown vs. St.L., 10/8/67 (3 rec.) 109 John Gilliam @ Det., 9/24/72 (4 rec.) 109 John Gilliam vs. N.O., 12/1/74 (5 rec.) 109 Ahmad Rashad vs. Chi., 10/10/76 (7 rec.) 109 Ted Brown @ S.D., 10/11/81 (5 rec.) 109 Anthony Carter vs. Det., 10/15/92 (5 rec.) 109 Cris Carter vs. Wash., 10/18/98 (5 rec.) 109 Randy Moss @ Det., 12/29/02 (6 rec.) 108 Jake Reed @ G.B., 9/26/99 (6 rec.) 107 Paul Flatley @ G.B., 11/10/63 (3 rec.) 107 John Gilliam @ S.F., 10/14/73 (7 rec.) 107 Ahmad Rashad vs. Phil., 12/3/78 (9 rec.) 107 Terry LeCount vs. S.F., 9/8/83 (5 rec.) 107 Sammy White vs. Dall., 10/2/83 (3 rec.) 107 Jake Reed vs. Dall., 9/17/95 (7 rec.) 107 Cris Carter @ Chi., 9/7/97 (9 rec.) 107 Cris Carter vs. Buff., 10/22/00 (7 rec.) 106 Charley Ferguson @ Pitt., 11/3/62 (4 rec.) 106 Ray Poage vs. G.B., 10/13/63 (3 rec.) 106 John Gilliam @ G.B., 10/29/72 (5 rec.) 106 Chuck Foreman @ N.O., 9/12/76 (7 rec.) 106 Hassan Jones vs. G.B., 9/28/86 (6 rec.) 106 Anthony Carter vs. Chi., 12/6/87 (3 rec.) 106 Anthony Carter @ T.B., 12/16/90 (8 rec.)

106	Cris Carter @ G.B., 12/19/93 (6 rec.)
106	Randy Moss vs. Chi., 12/6/98 (8 rec.)
106	Randy Moss vs. Car., 11/19/00 (5 rec.)
105	Paul Flatley vs. L.A Rams, 11/7/65 (5 rec.)
105	John Gilliam @ LA Rams, 11/19/72 (4 rec.)
105	Chuck Foreman vs. NYJ, 10/12/75 (9 rec.)
105	Cris Carter @ NYJ, 11/23/97 (6 rec.)
104	Sammy White vs. Det., 10/9/77 (4 rec.)
104	Mike Jones vs. T.B., 12/8/85 (4 rec.)
104	Anthony Carter @ T.B., 11/21/93 (9 rec.)
104	Randy Moss vs. Ariz., 11/12/00 (7 rec.)
104	Onterrio Smith vs. Chi., 9/26/04 (6 rec.)
104	Randy Moss vs. Seattle, 12/12/04 (4 rec.)
104	Bernard Berrian vs. Hou., 11/2/08 (2 rec.)
103	Jerry Reichow vs. Chi., 9/17/61 (3 rec.)
103	Tom Hall @ G.B., 10/4/64 (7 rec.)
103	Ahmad Rashad @ S.F., 11/19/76 (6 rec.)
103	Anthony Carter @ G.B., 11/26/89 (6 rec.)
103	Hassan Jones vs. N.O., 9/16/90 (4 rec.)
102	John Gilliam vs. Hou., 10/13/74 (2 rec.)
102	Ahmad Rashad @ LA Rams, 12/2/79 (6 rec.)
102	Anthony Carter vs. Chi., 9/19/85 (4 rec.)
102	Anthony Carter @ Det., 11/17/85 (6 rec.)
102	Randy Moss @ Det., 12/19/04 (4 rec.)
102	Troy Williamson vs. Car., 9/17/06 (6 rec.)
101	Gene Washington @ Bos., 12/13/70 (7 rec.)
101	Bob Grim @ G.B., 10/17/71 (7 rec.)
101	Joe Senser vs. T.B., 11/8/81 (8 rec.)
101	Leo Lewis @ Det., 9/23/84 (5 rec.)
101	Hassan Jones vs. T.B., 9/30/90 (5 rec.)

101	Adrian Cooper vs. NYJ, 11/20/9	4 (7 rec.)
101	Qadry Ismail vs. T.B., 11/27/94	(6 rec.)
100	Sammy White @ Det., 9/30/79 (6 rec.)
100	Joe Senser @ S.D., 10/11/81 (7	rec.)
100	Joe Senser @ St L Cards, 10/25	
100	Hassan Jones vs. N.O., 12/21/8	
100	Cris Carter vs. NYJ, 11/20/94 (9	
100	Jake Reed vs. Oak., 9/19/99 (5	rec.)
_		_
Car	eer 100-Yard Receiving	Games
	Player	W-L
41	Randy Moss	29-12
	Cris Carter	
	Anthony Carter	
18	Jake Reed	7-11

3Leo Lewis1-2

100 Hassan Jones vs. N.O., 12/21/86 (5 rec.)	2Bob Grim2-0
100 Cris Carter vs. NYJ, 11/20/94 (9 rec.)	2Jim Lash2-0
100 Jake Reed vs. Oak., 9/19/99 (5 rec.)	2Rickey Young0-2
	2
Career 100-Yard Receiving Games	21-1
No. Player W-L	1Gordie Smith0-1
41Randy Moss29-12	1Hugh McElhenny0-1
40Cris Carter	1
22Anthony Carter12-10	1Jim Phillips1-0
18Jake Reed7-11	1Sam McCullum1-0
13John Gilliam12-1	1Terry Allen1-0
13	1O-1
13Ahmad Rashad8-5	1Darrin Nelson0-1
7Paul Flatley	1James Brim0-1
7Hassan Jones5-2	1O-1
6Gene Washington4-2	1Moe Williams0-1
4 Bernard Berrian 4-0	1Kelly Campbell0-1
4Chuck Foreman4-0	1Marcus Robinson1-0
4	10nterrio Smith1-0
4Nate Burleson2-2	1Koren Robinson1-0
3Qadry Ismail2-1	1Troy Williamson1-0
3Bill Brown2-1	1 Visanthe Shiancoe0-1
3	

BOLD indicates current Vikings players

2Jerry Reichow.....2-0 21-1 2Charley Ferguson0-2 2Ray Poage.....1-1 2John Henderson......2-0

VIKINGS ALL-TIME SCORING

PLAYER	YRS	TDR	TDP	TDRt	FGM/FGA	1PT	2PT	SAF	POINTS
					(type of return)				
Fred Cox, K, 1963-77									
Cris Carter, WR, 1990-2001									
Fuad Reveiz, K, 1990-95									
Randy Moss, WR, 1998-2004									
Gary Anderson, K, 1998-2002									
Bill Brown, RB, 1962-74									
Chuck Foreman, RB, 1973-79									
Rick Danmeier, K, 1978-83									
Anthony Carter, WR, 1985-93									
Ted Brown, RB, 1979-86									318
Ryan Longwell, K, 2006-08									316
Sammy White, WR, 1976-86									
Chuck Nelson, K, 1986-88									
Tommy Mason, RB, 1961-66									234
Robert Smith, RB, 1993-2000									230
Dave Osborn, RB, 1965-75									216
Ahmad Rashad, WR, 1976-82									204
Jake Reed, WR, 1991-99, 2001							1	0	200
Daunte Culpepper, QB, 1999-2005	7		0	0	/	/	4	0	182
Jan Stenerud, K, 1984-85									176
Steve Jordan, TE, 1982-94				0	/	/	0	0	174
John Gilliam, WR, 1972-75	4			0	/	/	0	0	168
Alfred Anderson, RB, 1984-91	8		5	0	/	/	0	0	162
Leroy Hoard, RB, 1996-99	4		1	0	/	/	0	0	
Terry Allen, RB, 1990-94	5			0	/	/	0	0	158
Moe Williams, RB, 1996-2000, '02-05	9		4	1	(1 KO)	/	1	0	158
Herschel Walker, RB, 1989-91									
Rickey Young, RB, 1978-83	6		14	0	/	/	0	0	
Hassan Jones, WR, 1986-92	7	0		0	/	/	0	0	
Gene Washington, WR, 1967-72	6	0		0	/	/	0	0	
Darrin Nelson, RB, 1982-89, 91-92				0	/	/	0	0	
Adrian Peterson, RB, 2007-08	2	22	1	0	/-	/	0	0	138
Fran Tarkenton, QB, 1961-66, 72-78			0	0		/	0	0	
Clinton Jones, RB, 1967-72									
Rich Karlis, K. 1989		0	0	0			0	0	
Jerry Reichow, WR. 1961-64									114
Allen Rice, RB, 1984-90									114
Chester Tavlor. RB. 2006-08									114
Stu Vojat. TE. 1970-80									108
Benny Ricardo, K. 1983-84									
Paul Edinger, K. 2005									
Marcus Robinson, WR. 2004-06									
Paul Flatley, WR, 1963-67									
Leo Lewis. WR. 1981-91									
Michael Bennett, RB, 2001-2005									
Aaron Elling, K. 2003-04									
Morten Andersen, K. 2004									
WUTTER ANDERSEN, N, 2004		U	U	U	10/22	40/40	U	U	

PLAYER	YRS	TDR	TDP	TDRt	FGM/FGA (type of return)	1PT	2PT	SAF	POINTS
Joe Senser, TE, 1979-84					/				

Gordon Smith, TE, 1961-65									
John Beasley, TE, 1967-73	7	0	12	1	(1 FR)	/	0	0	78
Rick Fenney, RB, 1987-91									
Qadry Ismail, WR, 1993-96									
Oscar Reed, RB, 1968-74									
Ed Marinaro, RB, 1972-75	4	4		0	/	-/	0	0	
Jim Christopherson, K, 1962									
Donald Igwebuike, K, 1990	1	0	0	0		19/19	0	0	61
Brent McClanahan, RB, 1973-80 Eddie Murray, K, 1997								0	60
Onterrio Smith, RB, 2003-04								U 0	
Bob Grim, WR, 1967-71, 76-77	2		2	0	-/-	-/-	2		
John Henderson, WR, 1968-72								0	
Tommy Kramer, QB, 1977-89									
Wade Wilson, QB, 1981-91								0	54
Tony Galbreath, RB, 1981-83 D.J. Dozier, RB, 1987-91					/			0	
D.J. Dozier, RB, 1987-91 Andrew Glover, TE, 1997-99									54 .54
Hal Bedsole, TE, 1964-66								*****	
Robert Miller, RB, 1975-80	6			0	/	/	0		
Kelly Campbell, WR, 2002-04	3	0	8	0	/	/	0	0	
Sidney Rice, WR, 2007-08						/	0		
Visanthe Shiancoe, TE, 2007-08 Bernard Berrian, WR, 2008									
Hugh McElhenny, RB, 1961-62									48 42
Tom Hall, WR, 1964-66, 68-69									
Jim Phillips, WR, 1965-67		0		0	/	-/	0		
Terry LeCount, WR, 1979-83					/			0	42
Bob Bruer, TE, 1980-84	5	0	7	0	/	/	0	0	42
Scottie Graham, RB, 1993-96									
Amp Lee, RB, 1994-96 Jim Kleinsasser, FB/TE, 1999-2008	• • • • • • • • • • • • • • • • • • • •		5	• • • • • • • • • • • • • • • • • • • •		/	• • • • • • • • • • • • • • • • • • • •		
Travis Taylor, WR, 2005-06			0 7	u 0	-/-	-/-	u 0		
Charley Ferguson, WR, 1962					/		0	*****	
Ed Sharockman, S, 1962-72									
Roger Craig, RB, 1992-93									
Mewelde Moore, RB, 2004-07 Jermaine Wiggins, TE, 2004-06									
Charles Evans, RB, 1993-98	3 6	U /	b 1	U 0	-/	/ -/-	U 1	U 0	
Greg Davis, K, 1997					7/10			0	
Joe Kapp, QB, 1967-69			0	0	/	/	0	0	
Sam McCullum, WR, 1974-75, 82-83									
Bob Tucker, TE, 1977-80									
Mike Mularkey, TE, 1983-88 Mike A. Jones, WR, 1983-85									
Jim Gustafson, WR, 1985-90			5		-/-	-/-	0 0		
						-/	0		
D'Wayne Bates, WR, 2002-2003						/		*****	
Ciatrick Fason, RB, 2005-06						/			
Bobby Wade, WR, 2007-08 Andrew Jordan, TE, 1994-97, 99-01	2	0	5	0		······	0		
Andrew Jordan, TE, 1994-97, 99-01 Tarvaris Jackson. QB. 2006-08			4 0			-/ -/-		U N	20 28
Chris Walsh, WR, 1994-2002						······ /- ·····		0	
Mel Triplett, RB, 1961-62	2	3	1	0	/	/	0	0	24
					/				24
Preston Carpenter, WR, 1966								0	24
Bobby Bryant, CB, 1968-80 Paul Krause, S, 1968-79									
Jim Lash, WR, 1973-76									
Joey Browner, S, 1983-91									
Anthony Parker, CB, 1992-94	3	0	0	4	(2 FR, 2 INT)	/	0	0	24
Dewayne Washington, CB, 1994-97									
Orlando Thomas, S, 1995-2001 Matthew Hatchette, WR, 1997-2000									
Matthew Hatchette, WR, 1997-2000 TEAM, 1961-2008									
Kevin Williams, DT, 2003-08									
Antoine Winfield, CB, 2004-08									
Brad Johnson, QB, 1992-98, 2005-06	9	2	1	0	/	/	2	0	22
Roy Winston, LB, 1962-76									
Mike Merriweather, LB, 1989-92									
Doug Brien, K, 2002 Rip Hawkins, LB, 1961-65									
				J		/		v	

Carl Hilton, TE, 1986-89. 4 .0 .3 0 /- Rich Gamon, 0B, 1987-92. 6 .3 .0 /- James Brin, WR, 1987. 1 1 2 0 /- Audray McMillian, CB, 1989-93. 5 .0 3 /3 /1 Jimmy Hitchcock, CB, 1998-99. 2 .0	-/ -/ -/ -/ -/ -/ -/ -/ -/	0 0 0 0 0 00 00	0 0 0 0 0	
James Brim, WR, 1987. 1 2 0	-/ -/ -/ -/ -/ -/ -/ -/ -/	0 0 0 0 0	0 0 0 0	
Audray McMillian, CB, 1989-93	-/ -/ -/ -/ -/ -/ -/	0 0 0 0	0 0 0	
Jimmy Hitchcock, CB, 1998-99 2 .0 .3	-/ -/ -/ -/ -/ -/	0 0 0	0 0	18
Johnny McWilliams, TE, 2000	-/ -/ -/ -/	0 0	0	
Byron Chamberlain, TE, 2001-02	-/ -/ -/	0 0		
Koren Robinson, WR, 2005	-/ -/ -/	0		
	/			
	/			
Troy Williamson, WR, 2005-07				
Billy McMullen, WR, 2006	-/-			
Artose Pinner, RB, 2006				
Alan Page, DT, 1967-78				
Chris Doleman, DE, 1985-93, '99				
Wally Hilgenberg, LB, 1968-79				
Issiac Holt, CB, 1985-89 (1 INT, 1 BP)				
Henry Thomas, DT, 1987-94	/	0	1	14
Raymond Hayes, RB, 19610				
Dave Middleton, WR, 19610				
Doug Mayberry, RB, 1961-620				
Billy Butler, RB/S, 1962-64				
	/			
Earsell Mackbee, CB, 1965-69				
Phil King, RB, 1965-660				
Dale Hackbart, CB, 1966-70				
Bob Lee, QB, 1969-72, 75-78				
Terry Brown, S, 1972-75				
Matt Blair, LB, 1974-85				
	/			
Willie Teal, CB, 1980-86				
Charlie Johnson, NT, 1982-84				
Carl Lee, CB, 1983-93				
Cirris Martin, LB, 1983-88				
Najee Mustanaa, GB, 1967-92				
Brent Novoselsky, TE, 1989-94				
Carlos Jenkins, LB, 1991-94				
Mike Tice, TE, 1992-93, '95				
Barry Word, RB, 1993				
Dwayne Rudd, LB, 1997-00				
Travis Prentice, RB, 2001				
Corey Chavous, S, 2002-05				
Teddy Garcia, K, 1989				
Carl Eller, DE, 1964-78	/	0	2	10
Randy Holloway, DE, 1978-841				
Jim Marshall, DE, 1961-79 19				
Jim Prestel, DE, 1961-65 1				
Tommy Hannon, S, 1977-84 (1 INT)				
Hunter Goodwin, TE, 1996-98, '02-035				
Randall Cunningham, QB, 1997-99				
Dale Dawson, K, 19870				
Bob Schnelker, WR, 1961				
A.D. Williams, WR, 1961				
Oscar Donahue, TE, 1962				
Bob Reed, RB, 1962-63				
Steve Stonebreaker, TE, 1962-63				
Don Hultz, DE, 1963				
Mike Relliy, LB, 1963				
Jim Boylan, WR, 1963-64 Ron VanderKelen, QB, 1963-67		U 0		
Roll valuerkeleit, ub, 1963-07	-/ _/_	U N	U N	0 ء
George Rose, CB, 1964-66		0 0	U 0	00 6
George Rose, CB, 1964-66				
Lance Rentzel, WR, 1965-66				
Lonnie Warwick, LB, 1965-72				
Jim Hargrove, LB, 1967-70				
Billy Martin, TE, 1968				
Mike McGill, LB, 1968-70				
Charlie West, S, 1968-73				
Kent Kramer, TE, 1969-700	/	0	0	6
Norm Snead, QB, 19710				
Nate Wright, CB, 1971-801	/	0	0	6
Amos Martin, LB, 1972-76	/	0	0	6
Steve Craig, TE, 1974-78				
Fred McNeill, LB, 1974-85 12 0	/	0	0	6
Nate Allen, CB, 1976-781				
Kevin Miller, WR, 1978-800	/	0	0	6

PLAYER	YRS	TDR	TDP		FGM/FGA	1PT	2PT 9	SAF	POINTS
					(type of return)				
John Turner, S, 1978-83, '85, '87									
Kurt Knoff, S, 1979-82									
Keith Nord, S, 1979-85	7	0	0		(1 KO)	/	0	0	6
David Huffman, G/T, 1979-83, 85-90									
Doug Paschal, RB, 1980-81	2	1	0	0	/	/	0	0	6
Eddie Payton, RB, 1980-82		0	0		(1 KO)	-/	0	0	6
Walker Lee Ashley, LB, 1983-88, '90									
Dwight Collins, WR, 1984									
Tim Newton, DT, 1985-89							0		
Keith Millard, DT, 1985-91									
Jesse Solomon, LB, 1986-89									
Jeff Womack. RB. 1987							0		
Darryl Harris, RB, 1988									
Brad Edwards, S, 1988-89									
Darryl Ingram, TE, 1989									
Todd Scott, S, 1991-94									
Keith Henderson, RB, 1992									
Joe Johnson, WR, 1992									
Jack Del Rio, LB, 1992-95									
Lamar McGriggs, S, 1993-94	2	0	0		(1 INT)	/	0	0	6
James Harris, DE, 1993-95		0	0		(1 FR)	/	0	0	6
Alfred Jackson, CB, 1995-96	2	0	0	1	(1 INT)	-/-	0	0	6
Jeff Brady, LB, 1995-97									
Corev Fuller. CB. 1995-98									
David Frisch. TE. 1996									
Robert Tate, WR/CB, 1997-2001									
Kailee Wong, LB, 1998-01									
Carlester Crumpler, TE, 1999									
John Davis, TE, 2000									
Tyrone Carter, S, 2000-02									
Doug Chapman, RB, 2000-03	4	0	1	0	/	/	0	0	6
Lance Johnstone, DE, 2001-05	5	0	0		(1 INT)	/	0	0	6
Derrick Alexander, WR. 2002	1	0	1	0	-/-	-/-	0		
Brian Williams, CB. 2002-05									
John Avery, RB, 2003									
Chris Claiborne, LB. 2003-04									
Mike Nattiel, LB, 2003-04					(1 INT)				
Gus Frerotte, QB, 2003-04, 2008									
E.J. Henderson, LB, 2003-08									
Jeff Dugan, TE/FB, 2004-08							0		
Richard Owens, FB/TE, 2004-06									
Dovonte Edwards, CB, 2005-06									
Napoleon Harris, LB, 2005-06, 2008									
Fred Smoot, CB, 2005-06	2	0	0		(1 INT)	/	0	0	6
Ray Edwards DE, 2006-08	3	0	0	1	(1 FR)	/	0	0	6
Ben Leber, LB, 2006-08	3	n	n	1	(1 FR)	-/-	0	0	6
Cedric Griffin, CB, 2006-08							0		
Dwight Smith, S, 2006-07									
Aundrae Allison, WR, 2007-08									
Robert Ferguson, WR, 2007-08									
Jared Allen, DE, 2008									
Jim Leo, DE, 1961-62									
Joe Blahak, CB, 1974-75, '77						/			2
Autry Beamon, S, 1975-76									
Mark Mullaney, DE, 1975-87	13	0	0	0	/	-/	0	1	2
Neil Elshire, DE, 1981-86	6	0	0	0	/	/	0	1	2
Joe Stepanek, DT, 1987	1	0		0	-/-	-/-	0	. 1	2
Ray Berry, LB, 1987-92									
Mark Dusbabek, LB, 1989-92						-/-		1	2
Walt Williams. CB. 1981						······································	UU	(
Robin Sendlein, LB, 1981-84									
							U	[2
Brooks Bollinger, 2006-07	2	0	U	0	/	-/	1	U	2

VIKINGS ALL-TIME STARTING QB RECORDS

Won 92 54 38 Lost 73 56 42 Player Yrs Games Tied Fran Tarkenton, 1961-66, 72-78 Tommy Kramer, 1977-89 Daunte Culpepper, 1999-05 13 171 6 0 0 0 0 0 0 0 0 0 0 0 0 0 0 0 13 7 110 80 Vade Wilson, 1981-91 Brad Johnson, 1992-98, 2005-06 Joe Kapp, 1967-69 Warren Moon, 1994-96 Rich Gannon, 1987-92 Pandell Granischerer, 1007-00 11 48 21 18 13 18 27 28 23 21 19 9 46 39 ž 39 6 35 16 7 Rich Gannon, 1997-92 Randall Cunningham, 1997-99 Gary Cuozzo, 1968-71 Gus Frerotte, 2003-04, 2008 **Tarvaris Jackson, 2006-08** Steve Dils, 1979-84 Jim MuMber, 1002 23 21 13 19 16 16 10 **10** 3 4 5 3 9 3 6 15 12 6 9 4 0 Jim McMahon, 1993

Player Bob Lee, 1960-72, 75-78 Jeff George, 1999 Sean Salisbury, 1990-94 George Shaw, 1961 Todd Bouman, 1997-02 Ron VanderKein, 1963-76 Ron VanderKein, 1963-76 Keily Holcomb, 2007 Norm Snead, 1971 Bob Berry, 1965-67, 73-76 Archie Manning, 1983-84 Spergon Wynn, 2001 Brooks Bollinger, 2006-07

Games	Won	Lost	Tied	%
11	9	2	0	.818
10	8	2	0	.800
9	5	4 3 2 3 3	0	.556
4	1	3	0	.250 .333
4 3 3 3 3 2 2 2 2 2	1	2	0	.333
3	0	3	0	.000
3	0	3	0	.000
3	0	3	0	.000
2	2	0	0	1.000
2		1	0	.500
2	0	2	0	.000
2	0	2	0	.000
1	0	1	0	.000

Yrs

8

5

6 5 1

2

ż

% .556

.491

.475

.563

.609

.538

.543

.696

.762

.769

.526

.400

.667

VIKINGS ALL-TIME PASSING

QUALIFIERS - 500+ ATTEMPTS									
PLAYER	ATT	COMP	PCT.	YARDS	TD	INT	LG	SK/YDS	RATING
Randall Cunningham (1997-99)	713		59.9	5,680	48	23	67t		
Daunte Culpepper (1999-05)	2,607	1,678	64.4	20,162	135	86	82t		
Warren Moon (1994-96)	1,454		60.7	10,102	58	42	85t		
Brad Johnson (1992-98, 2005-06)	1,670	1,036	62.0	11,098	65	48	82t		
Fran Tarkenton (1961-66, '72-78)	4,569	2,635		33,098	239	194	89t		
Tarvaris Jackson (2006-08)		306	58.4	3,442	20	18	71		
Rich Gannon (1987-92)	1,003			6,457	40		78t		73.9
Wade Wilson (1981-91)	1,665			12,135	66	75	75t		73.4
Tommy Kramer (1977-89)		2,011		24,775	159	157	76t		73.3
Steve Dils (1979-84)					15	18	68		
Gary Cuozzo (1968-71)					18	23	52t		63.7
Joe Kapp (1967-69)		351	50.2	4,807	37	47	85t		62.3

NON-QUALIFIERS -	FEWER	THAN 500	ATTEMPTS
------------------	-------	----------	----------

PLAYER	ATT	COMP	PCT.	YARDS	TD	INT	LG	SK/YDS	RATING
Todd Bouman (1997-02)				880	8	4	80t	6/49	
Jeff George (1999)				2,816	23	12	80t		
Brooks Bollinger (2006-07)	68		67.6	537	1	2	50		
Gus Frerotte (2003-04, 08)				2,847	19	17	99t		81.4
Sean Salisbury (1990-94)	404			2,772	14	9	55		
Jim McMahon (1993)			60.4	1,968	9	8	58		76.2
Kelly Holcomb (2007)				515	2	1	40		73.1
Bob Lee (1969-72, '75-78)					15	17	63		67.8
Archie Manning (1983-84)					2	3	56		
George Shaw (1961)	91				4	4	42t		64.8
Tony Adams (1987)					3	5	63t		64.3
Bob Berry (1965-67, '73-76)		63		708		8	52t		
Ron VanderKelen (1963-67)									
Norm Snead (1971)	75				1	6	55t		40.3
Bubby Brister (2000)	20				0	1	20		40.0
Spergon Wynn (2001)				418	1	6	47t		
Steve Bono (1985-86)				8	0	5			
John McCormick (1962)		7			0	5	53		

FEWER THAN 10 ATTEMPTS									
PLAYER	ATT	COMP	PCT	YARDS	TD	INT	LG	SK/YDS	RATING
Keith Henderson (1992)									
Darrin Nelson (1982-89, '91-92)									
Ryan Longwell (2006-08)									158.3
Mewelde Moore (2004-07)									
D.J. Dozier (1987-91)									145.9
Jay Walker (1996-97)									118.8
Hassan Jones (1986-92)									
Chris Kluwe (2005-08)									
Sidney Rice (2007-08)									
Paul Krause (1968-79)									
Phil King (1965-66)						0			104.2
Randy Moss (1998-04)									95.8
Chester Taylor (2006-08)						0			
Mike Eischeid (1972-74)					0	0		0/0	91.7
Bill Cappleman (1970)						0		0/0	78.8
Herschel Walker (1989-91)								0/0	68.5
Fred Cox (1963-77)								0/0	62.5
Alfred Anderson (1984-90)									
Tommy Mason (1961-66)					1	2			
Bill Brown (1962-74)						0		0/0	
Jamie Caleb (1961)								0/0	
Anthony Carter (1985-93)				0				0/0	
Greg Coleman (1978-87)									
Bob Grim (1967-71, '76-77)									
Jim Lash (1973-76)					0	0	0	0/0	
Terry LeCount (1979-83)					0	0	0	0/0	
Hugh McElhenny (1961-62)							0		
Harry Newsome (1990-93)								0/0	
Allen Rice (1984-90)									
Mike Saxon (1994-95)									
Joe Senser (1979-84)								0/0	
Chris Walsh (1994-02)								0/0	
David Palmer (1994-00)									
Jay Fiedler (1998)									
Larry Miller (1987)									
Jerry Reichow (1961-64)									
Mitch Berger (1996-01)								0/0	
Ted Brown (1979-86)	1	0	0.0	0	0	1	0	0/0	0.0

VIKINGS ALL-TIME RECEIVING

				-
PLAYER Cris Carter (1990-01)	REC. 1 004	YARDS 12,383	AVG. 12.3	TD 110
Randy Moss (1998-04)		9,142	15.9	90
Steve Jordan (1982-94)		6,307	12.7	28
Anthony Carter (1985-93)		7,635	16.0	52
Jake Reed (1991-99, 2001) Ahmad Rashad (1976-82)		6,433 5,489	15.6 13.7	33 34
Sammy White (1976-86)		6,400	16.3	50
Ted Brown (1979-86)		2,850	8.4	13
Chuck Foreman (1973-79)	336	3,057	9.1	23
Rickey Young (1978-83)		2,255	7.6	14
Bill Brown (1962-74) Darrin Nelson (1982-89, '91-92)		3,177	11.2	23
Hassan Jones (1986-92)		2,202 3,733	8.8 16.8	5 24
Paul Flatley (1963-67)		3,222	16.0	17
Jermaine Wiggins (2005-06)	186	1,659	8.9	6
Leo Lewis (1981-91)		2,924	16.1	16
Robert Smith (1993-00)		1,292	7.3	6
Stu Voigt (1970-80) Dave Osborn (1965-75)		1,919 1,412	10.8 8.2	17 7
Gene Washington (1967-72)		3,087	18.0	23
Amp Lee (1994-96)		1,348	7.9	5
John Gilliam (1972-75)		3,297	20.0	27
Joe Senser (1979-84)		1,822	11.0	16
Jim Kleinsasser (1999-08) Tommy Mason (1961-66)	104	1,466 1,689	8.9 11.2	6 11
Jerry Reichow (1961-64)		2,183	15.2	19
Moe Williams (1996-00, '02-05)	131	1,301	9.9	4
Nate Burleson (2003-05)		1,789	14.1	12
Michael Bennett (2001-05)		1040	8.3	5
Ed Marinaro (1972-75) Qadry Ismail (1993-96)	IZD 118	1,088 1,856	8.1 15.7	7 12
Mewelde Moore (2004-07)		1,093	9.4	3
Chester Taylor (2006-08)		968	8.3	2
John Beasley (1967-73)		1,242	10.8	12
Alfred Anderson (1984-91)		1,042	9.1	5
Marcus Robinson (2004-06) Travis Taylor (2005-06)		1,553 1,255	14.5 11.7	17 7
Brent McClanahan (1973-80)		772	7.2	4
Bobby Wade (2007-08)	107	1,292	12.1	5
Allen Rice (1984-90)	100	1,066	10.6	6
Andrew Jordan (1994-97, '99-01)		763	7.9	4
Bob Grim (1967-71, '76-77) Andrew Glover (1997-99)		1,414 1.227	14.8 12.9	9 9
Bob Tucker (1977-80)		1,045	11.0	5
Robert Miller (1975-80)		771	8.1	5 1
Oscar Reed (1968-74)		676	7.4	3 5 5 9 7
Byron Chamberlain (2001-02)		1,055	11.6	3
Mike Anthony Jones (1983-85) Herschel Walker (1989-91)		1,327 681	14.7 7.9	5
John Henderson (1968-72)		1,330	16.2	9
Tom Hall (1964-66, '68-69)		1,163	14.4	7
Tony Galbreath (1981-83)		645	8.0	2 7
Terry LeCount (1979-83, '87) Troy Williamson (2005-07)		1,225 1,067	15.5 13.5	2
Charles Evans (1993-98)		531	6.8	3 1
Jim Lash (1973-76)		1,252	16.7	3
David Palmer (1994-00)	73	631	8.6	1
Terry Allen (1990-94)		675	9.4	3 2
Rick Fenney (1987-91)		628	8.8	
Visanthe Shiancoe (2007-08) Jim Phillips (1965-67)		919 1,091	13.3 16.0	8 7
Chris Walsh (1994-02)		719	10.7	4
D'Wayne Bates (2002-03)	65	840	12.9	5
Leroy Hoard (1996-99)		577	9.6	1
Gordon Smith (1961-65)		1,277	22.4	13
Kelly Campbell (2002-04) Jim Lindsey (1966-72)		1,062 632	18.6 11.3	8 4
Hugh McElhenny (1961-62)		474	8.9	
Onterrio Smith (2003-04)	51	523	10.3	3 2 0
Adrian Cooper (1994-95)		570	11.4	
Bernard Berrian (2008)		964 455	20.1	7
Bob Bruer (1980-84) Sidney Rice (2007-08)		455 537	9.8 11.7	7 8
Matthew Hatchette (1997-00)		640	14.9	4
Sam McCullum (1974-75, '82-83)		608	14.4	5
Mike Mularkey (1983-88)	42	464	11.0	5
Roger Craig (1992-93)		333	8.1	1
Adrian Peterson (2007-08) Jim Gustafson (1985-90)		393 491	9.8 12.9	1 5
Robert Ferguson (2007-08)		491	12.9	1
D.J. Dozier (1987-91)		298	9.3	2
Clinton Jones (1967-72)		306	9.9	0
Dave Middleton (1961)		444	14.8 6.8	2 0
Greg DeLong (1995-98) Preston Carpenter (1966)		205 487		
Greg DeLong (1995-98) Preston Carpenter (1966) Hal Bedsole (1964-66)		203 487 418	17.3 16.1	4
Preston Carpenter (1966)	27 	487	17.3	4

Johnny McWilliams (2000)	22 180
log Johnson (1002)	21 211
Note: Note: 1992). Joe Johnson (1992). Hunter Goodwin (1996-98, '02-03). Sottie Graham (1993-96). James Brim (1987). Steve Craig (1974-78). Aundrae Allison (2007-08). Aber Davie (2007-08). Sottie Davie (1974-78). Sottie Davie (1974-78).	19 147
Coettia Carbon (1002-00)	10 10
Scottie Granami (1993-90)	19 125
James Brim (1987)	18 282
Steve Graig (1974-78)	18 172
Aundrae Allison (2007-08)	18 231
John Davis (2000)	17 202
John Davis (2000) Bob Reed (1962-63)	17 174
Doug Chapman (2000-03)	17 143
Doug Chapman (2000-03) Derek Tennell (1992-93) Jeff Dugan (2004-08)	17 134
leff Dugan (2004-08)	17 109
Naufahu Tahi (2006-08)	17 44
Occer Depended (1060)	10 005
Richard Owens (2004-06)	16 285
Richard Owens (2004-06)	16 132
Raymond Hayes (1961)	16 121
Ray Poage (1963)	15 354
Carroll Dale (1973)	14 192
Marlin McKeever (1967)	14 184
Harold Morrow (1006-02)	14 144
Derrick Alexander (2002)	14 134
NUL THE MORE OF ICT	14 104
Cranel Dale (19(13))	14 126
Phil King (1965-66)	14 120
A D. Williams (1961)	13 172
Doug Mayberry (1961-62)	13 118
Steve Stonebreaker (1962-63)	12 227
Mel Trinlett (1061-62)	12 71
Dwight Colline (1004)	11 143
Dwigitt Guillis (1904)	10 105
Al Denson (1971) Billy Martin (1968)	10 125
Billy Martin (1968)	10 101
Bethel Johnson (2006)	.9 156
Barry Word (1993)	.9 105
Sean Berton (2003-04)	9 78
Ruster Rhymes (1085-87)	8 1/0
Doug Kingsriter (1973-75)	.7 116
Tom Wilcon (1963)	7 /8
Garrett Mills (2007-08)	.7 91
Deb Drawn (1071)	.6 141
Bob Brown (1971)	.0 141
Jim Boylan (1963-64)	.6 78
Bob Schnelker (1961)	.6 70
Bob Schnelker (1961) Sam Harrell (1980-82, '87)	.6 43
Sammy Johnson (1976-78)	.6 43
Darryl Harris (1988)	. 6 30
Charles Stackhouse (2003)	.6 30
Darryl Harris (1988) Charles Stackhouse (2003) Billy Butler (196264) John Holland (1974) Doug Cumpingham (1979)	.5 97
John Holland (107/)	.5 84
Doug Cunningham (1974)	.J 04
Darryl Ingram (1989)	.5 47
Jeff Womack (1987)	.5 46
Mark Kellar (1976-78)	.5 17
Keith Henderson (1992)	.4 60
Olanda Truitt (1993)	.4 40
Bill Barnes (1965-66)	.4 35
Martin Nance (2006)	.4 33
Steve Finch (1987)	.3 54
Jeve I III (1307)	.0 54
Tom Adams (1962)	.3 51
Kent Kramer (1969-70)	.3 47
Ricky Parks (1987)	.3 46
Dick Haley (1961)	.3 43
Leon Clarke (1963)	.3 34
John Henry Mills (1999)	. 3 30
Mardye McDole (1981-83)	.3 29
David Frisch (1996)	
Phil Frye (1987)	.3 25
Ciatrick Fason (2005-06)	.3 19
lana Clarka (1090.00)	.3 18
Jesse Clarke (1989-90) Carl Hilton (1986-89)	.3 10
Gan Hillon (1980-89)	0 17
Keenan Howry (2003-05)	.3 17
	.3 17
Will Sherman (1961)	.3 17 .3 18 .2 40
Will Sherman (1961)	.3 17 .3 18 .2 40
Will Sherman (1961) Carlester Crumpler (1999) Willie Gillespie (1987)	.3 17 .3 18 .2 40 .2 35 .2 28
Will Sherman (1961) Carlester Crumpler (1999) Willie Gillespie (1987) Clint Hackerin (1925).	.3 17 .3 18 .2 40 .2 35 .2 28 2 28
Will Sherman (1961) Carlester Crumpler (1999) Willie Gillespie (1987) Clint Hackerin (1925).	.3 17 .3 18 .2 40 .2 35 .2 28 2 28
Will Sherman (1961)	.3 17 .3 18 .2 40 .2 35 .2 28 .2 28 .2 28 .2 28 .2 24 2 22
Will Sherman (1961)	.3 17 .3 18 .2 40 .2 35 .2 28 .2 28 .2 28 .2 28 .2 24 2 22
Will Sherman (1961) Carlester Crumpler (1999) Wille Gillespie (1967) Clint Haskrig (1975) Raht Dawson (1973) Gary Ballman (1973) Ron Daugherty (1987) Pohert Tate (1902-01)	.3 17 .3 18 .2 40 .2 35 .2 28 .2 28 .2 28 .2 24 .2 22 .2 21 .2 21 .2 21
Will Sherman (1961) Carlester Crumpler (1999) Wille Gillespie (1967) Clint Haskrig (1975) Raht Dawson (1973) Gary Ballman (1973) Ron Daugherty (1987) Pohert Tate (1902-01)	.3 17 .3 18 .2 40 .2 35 .2 28 .2 28 .2 28 .2 24 .2 22 .2 21 .2 21 .2 21
Will Sherman (1961) Carlester Crumpler (1999) Wille Gillespie (1967) Clint Haskrig (1975) Raht Dawson (1973) Gary Ballman (1973) Ron Daugherty (1987) Robert Tate (1997-01) Doug Paschel (1980-81)	.3 17 .3 18 .2 40 .2 28 .2 28 .2 24 .2 22 .2 24 .2 21 .2 21 .2 18
Will Sherman (1961) Carlester Cumpler (1999) Willie Gillespie (1987) Clim Haslerig (1975) Rathet Dawson (1973) Gary Ballman (1973) Ron Daugherty (1987) Robert Tate (1997-01) Doug Paschel (1987) Steve Harris (1987)	.3 17 .3 18 .2 40 .2 35 .2 28 .2 28 .2 24 .2 22 .2 21 .2 20 .2 21 .2 21 .2 18 .2 17
Will Sherman (1961) Carlester Cumpler (1999) Willie Gillespie (1987) Clim Haslerig (1975) Rathet Dawson (1973) Gary Ballman (1973) Ron Daugherty (1987) Robert Tate (1997-01) Doug Paschel (1987) Steve Harris (1987)	.3 17 .3 18 .2 40 .2 35 .2 28 .2 28 .2 24 .2 22 .2 21 .2 20 .2 21 .2 21 .2 18 .2 17
Will Sherman (1961) Carlester Crumpler (1999) Willie Gillespie (1987) Clint Haslerig (1975) Rhett Dawson (1973) Gary Ballman (1973) Rob Daugherty (1987) Robert Tate (1997-01) Doug Paschel (1980-81) Steve Harris (1987) Artose Pinner (2006) Brett Wilson (1987)	.3 17 .3 18 .2 40 .2 35 .2 28 .2 28 .2 24 .2 22 .2 24 .2 22 .2 24 .2 22 .2 21 .2 20 .2 18 .2 17 .2 15 .2 14
Will Sherman (1961) Carlester Crumpler (1999) Willie Gillespie (1987) Clint Haslerig (1975) Rhett Dawson (1973) Gary Ballman (1973) Rob Daugherty (1987) Robert Tate (1997-01) Doug Paschel (1980-81) Steve Harris (1987) Artose Pinner (2006) Brett Wilson (1987)	.3 17 .3 18 .2 40 .2 35 .2 28 .2 28 .2 24 .2 22 .2 24 .2 22 .2 24 .2 22 .2 21 .2 20 .2 18 .2 17 .2 15 .2 14
Will Sherman (1961) Carlester Cumpler (1999) Willie Gillespie (1987) Clint Haslerig (1975) Rhett Davson (1973) Gary Ballman (1973) Robert Tate (1997-01) Doug Paschel (1987) Artoss Pinner (2006) Brett Wilson (1987) Andre Thomas (1987)	.3 17 .3 18 .2 40 .2 35 .2 28 .2 28 .2 28 .2 28 .2 28 .2 28 .2 28 .2 24 .2 22 .2 21 .2 20 .2 18 .2 17 .2 15 .2 14 .2 13
Will Sherman (1961) Carlester Cumpler (1999) Willie Gillespie (1987) Clint Haslerig (1975) Rhett Davson (1973) Gary Ballman (1973) Robert Tate (1997-01) Doug Paschel (1987) Artoss Pinner (2006) Brett Wilson (1987) Andre Thomas (1987)	.3 17 .3 18 .2 40 .2 35 .2 28 .2 28 .2 28 .2 28 .2 28 .2 28 .2 28 .2 24 .2 22 .2 21 .2 20 .2 18 .2 17 .2 15 .2 14 .2 13
Will Sherman (1961) Carlester Cumpler (1999) Willie Gillespie (1987) Clint Haskrig (1975) Rhett Dawson (1973) Gary Ballman (1973) Robert Tate (1997-01) Doug Paschel (1980-01) Steve Harris (1987) Artose Pinner (2006) Brett Wilson (1987) Andre Thomas (1987) Lance Rentzel (1980-91) Lance Rentzel (1980-91)	.3 17 .3 18 .2 40 .2 35 .2 28 .2 28 .2 24 .2 22 .2 24 .2 22 .2 21 .2 21 .2 21 .2 18 .2 17 .2 15 .2 14 .2 13 .2 10 .2 8
Will Sherman (1961) Carlester Cumpler (1999) Willie Gillespie (1987) Clint Haskrig (1975) Rhett Dawson (1973) Gary Ballman (1973) Robert Tate (1997-01) Doug Paschel (1980-01) Steve Harris (1987) Artose Pinner (2006) Brett Wilson (1987) Andre Thomas (1987) Lance Rentzel (1980-91) Lance Rentzel (1980-91)	.3 17 .3 18 .2 40 .2 35 .2 28 .2 28 .2 24 .2 22 .2 24 .2 22 .2 21 .2 21 .2 21 .2 18 .2 17 .2 15 .2 14 .2 13 .2 10 .2 8
Will Sherman (1961) Carlester Cumpler (1999) Willie Gillespie (1987) Clint Haslerig (1975) Rhett Davson (1973) Gary Ballman (1973) Robert Tate (1997-01) Doug Paschel (1987) Artoss Pinner (2006) Brett Wilson (1987) Andre Thomas (1987)	.3 17 .3 18 .2 40 .2 35 .2 28 .2 28 .2 24 .2 22 .2 24 .2 22 .2 21 .2 21 .2 21 .2 18 .2 17 .2 15 .2 14 .2 13 .2 10 .2 8

3	
1	
1 0 2	
1	
1	
1 0	
1 0 1	
1	
2	
0	
012	
2	
1 0	
1 1 1	
1 1 0	
1 0	
0	
0 0 0	
0	
1 1	
0 0 0	
0	
0 0	
1 1 0	
0 0 0	
0 0	
0	
1 0 0	
0 0	
0	
0 0 0	
3 0	
0	
0 0 0	
0	
0 0	
0 0 0	
0 0	
2 0	
0	

RECORDS

8.2

15.8 10.0 7.7 6.6 15.7 9.6 **12.8** 11.9 10.2 8.4 7.9 **6.4 2.6** 17.8

8.3 7.6 23.6 26.0 13.7 13.1 10.3 9.6

9.0 8.6 7.7 13.4 13.2

9.1 18.9 5.9 13.0 12.5 10.1 17.3 11.7 8.7 18.6

16.6 6.9 20.8 13.0 11.7 7.2 7.2 5.0 5.0 19.4 16.8

10.0 9.4 8.1

3.4 15.0 10.0 8.8 8.3 18.0

17.0 15.7 15.3 14.3 11.3 10.0 9.7

9.0 7.2 6.3 6.0 5.6 6.0 20.0 17.5 14.0 14.0 12.0 11.0

10.5 10.0

9.0 8.5 7.5 7.0 6.5 5.0 4.0 1.5 -0.5

Jamie Caleb (1961)2	-8	-4.0	0
John Avery (2003)	24	12.0	1
Eric Guliford (1993-94) 1	45	45.0	0
Kevin Miller (1978-80) 1	35	35.0	1
Art Powell (1968) 1	31	31.0	0
Cedric James (2002) 1	29	29.0	0
Harry Washington (1978)1	24	24.0	Ó
Ted Dean (1964) 1	23	23.0	Ó
Tommy Kramer (1977-89) 1	23	20.0	1
Marc May (1987)1	22	22.0	Ó
Tom Michel (1964) 1	14	14.0	ō
Larry Vargo (1964-65)1	13	13.0	õ
Bill Harris (1969-70)1	12	12.0	õ
Richard Angulo (2005) 1	11	11.0	Ő
Don Hasselbeck (1984)	10	10.0	Ő
Travis Prentice (2001)	10	10.0	0
Ed Shenk (1987)1	10	10.0	0
Robert Steele (1979)	10	10.0	0
	9	9.0	0
Larry Ned (2003-04)1	9	9.0 8.0	-
Jay Carroll (1985) 1			0
Leonard Moore (1987)1	8	8.0	0
Thomas Tapeh (2008) 1		7.0	0
Nate Wright (1971-80)1	6	6.0	0
Bob Goodridge (1968) 1	5	5.0	0
Robert Green (1997) 1	5	5.0	0
Troy Walters (2000-01) 1	5	5.0	0
Ron Yary (1968-81)1	5	5.0	0
Jarvis Redwine (1981-83) 1	4	4.0	0
Danta Whitaker (1992) 1	4	4.0	0
John Gerak (1993-96) 1	3	3.0	0
Brad Johnson (1992-98)1	3	3.0	1
James Stewart (1995) 1	3	3.0	0
Jimmy Edwards (1979) 1	2	2.0	0
John Ward (1970-74) 1	1	1.0	0
Daunte Culpepper (1999-05) 1	0	0.0	0
Rich Gannon (1987-92) 1	Ó	0.0	Ó
Korey Stringer (1995-00) 1	-1	-1.0	Ó
Randall Cunningham (1997-99)1	-3	-3.0	õ
Ed White (1969-77)0	3	0.0	õ
Fran Tarkenton (1961-66, '72-78)0	-12		Ő
	14		J

VIKINGS ALL-TIME RUSHING

PLAYER	ATT.	YARDS	AVG.	TD
Robert Smith (1993-00)		6.818	4.8	32
		5.879		52
Chuck Foreman (1973-79)				
Bill Brown (1962-74)		5,757		52
Ted Brown (1979-86)		4,546		40
Dave Osborn (1965-75)		4,320	3.7	29
Darrin Nelson (1982-89, '91-92)		4,231	4.3	18
Tommy Mason (1961-66)		3,252	4.3	28
Michael Bennett (2001-05)		3,174	4.5	12
Adrian Peterson (2007-08)	601	3,101	5.2	22
Terry Allen (1990-94)		2,795	4.4	23
Fran Tarkenton (1961-66, '72-78)	464	2,548	5.5	22
Daunte Culpepper (1999-05)	454	2,476	5.5	29
Alfred Anderson (1984-91)	626	2,374	3.8	22
Herschel Walker (1989-91)	551	2,264	4.1	20
Chester Taylor (2006-08)	561	2,459	4.4	17
Clinton Jones (1967-72)		2.008	3.7	19
Oscar Reed (1968-74)		1.968	4.0	8
Rickey Young (1978-83)		1,744	2.9	10



Robert Smith retired as the Vikings' career leading rusher and holds the team record with by going over 100 yards in 29 career games.

Brooks Bollinger (2006-07) 5	18	3.6	0
Brett Wilson (1987)	16	3.2	0
Eddie Payton (1980-82)2	15	7.5	0
Eddie Johnson (2003)	15	7.5	0
Sam Harrell (1980-82, '87)	15	2.5	0
Naufahu Tahi (2006-08) 6	15	2.5	0
Wayne Wilson (1986)	14	1.8	0
Jeff Dugan (2004-08)6	14	2.3	0
Bob Berry (1965-67, '73-76)5	13	2.6	0
Bill Harris (1969-70)6	13	2.2	Ó
Jimmy Smith (1987)7	13	1.9	Ó
Travis Prentice (2001)	13	0.9	2
Nick Davis (2002-03)1	11	11.0	0
Jamie Caleb (1961)	11	3.7	ō
Leonard Moore (1987) 4	11	2.8	ō
Earl Denny (1967-68)	9	4.5	ō
Ahmad Rashad (1976-81) 1	8	8.0	ō
Travis Taylor (2005-06)	8	27	ō
Bethel Johnson (2006) 4	8	2.0	ō
Norm Snead (1971)	6	1.0	1
Gus Frerotte (2003-04, 08)	5	0.2	1
Steve Jordan (1982-94) 1	4	4.0	1
Robert Tate (1997-01)	4	4.0	Ó
Brian Russell (2002-04) 1	4	4.0	ő
John McCormick (1962)	4	2.0	ő
Jim Young (1965-66)	4	1.3	ŏ
Phil Frye (1987)	4	1.0	ő
Andre Thomas (1987)	4	0.7	ő
Aundrae Allison (2007-08) 3	4	1.3	ň
Dave Nelson (1984) 1	3	3.0	ő
Troy Walters (2000-01) 1	3	3.0	ŏ
Stu Voigt (1970-80)	3	1.5	1
Steve Harris (1987)	3	0.8	0
Gordon Smith (1961-65) 1	2	2.0	0
Goruon Siniar (1901-03)	2	2.0	U

Jeff Williams (1966) 1	2	2.0
Willie Spencer (1976) 4	2	0.5
Larry Miller (1987) 1	1	1.0
Joe Senser (1979-84)	1	0.5
Randall McDaniel (1988-99) 2	1	0.5
Bob Ferguson (1963)	1	0.3
Sean Salisbury (1990-94) 15	1	0.1
Paul Krause (1968-79) 1	Ó	0.0
Al Denson (1971)	Ō	0.0
Jeff Siemon (1972-82) 1	ő	0.0
Mike Saxon (1994-95)	ő	0.0
Mitch Berger (1996-01) 1	ŏ	0.0
Kyle Richardson (2002) 1	ŏ	0.0
John Avery (2003)	ő	0.0
Charles Stackhouse (2003) 1	ő	0.0
Lance Rentzel (1965-66)	-1	-1.0
Jim Gustafson (1985-89)	-2	-2.0
Harry Newsome (1990-93)	-2	-1.0
Shaun Hill (2005)	-2	-1.0
Tom Hall (1964-66, '68-69)	-4	-1.0
lav Fiedler (1998) 4	-6	-1.5
Jay Fiedler (1998)	-6	-6.0
Bucky Scribner (1987-89)	-7	-3.5
Chris Kluwe (2005-08)	-7	-7.0
Bobby Wade (2007-08)	-9	-9.0
Preston Carpenter (1966)	-10	-10.0
Jerry Reichow (1961-64)1	-12	-12.0
Jelly Reichow (1901-04)1	-12	-12.0
Mike Eischeid (1972-74)	-13	-13.0
Dwight Collins (1984)		
Mike Mercer (1961) 1	-32	-32.0

VIKINGS TOUCHDOWNS BY SEASON

			nsive			Defens				Special ⁻		
Year	Rush		Fumble	Total	Int	Fumble					Blk FG	Total
	14		0		0	0		01		······		1
	7		0		1			2		0		0
	17		0		2			41				2
	14				4							0
	19		0		2			20		1		2
					1)	1				0
					2					0		1
	19				1							1
	15				2			2(1
	16							50			0	2
	14		0		1						0	0
1972					2		2	4	00	0	0	0
	14		0					20				1
	17				0						0	0
1975	18				0			20			0	0
	18				0			00		1		1
1977	9		0		0			10		1		1
					0			1		1		1
	9		0		0							0
	14		0		2			20		0		1
1981	8				0							1
					1					0		0
	17				0						0	1
1984	10				1)0		0	0
1985	19		0		1			2			0	0
	14		0		2)				0	1
1987	20		0		0)	01	0	0	0	1
1988			0		5					0	0	0
1989	12		0		2	4	4	60)1	0	0	1
1990	10		0		2	2	2	4)0	0	0	0
1991	18		0		2)	20)0	0	0	0
1992			0		6		2	8)0	0	0	0
1993	8)	2)Ö	0		0
1994							3	70)Ö	0		0
1995	10	33			2	1	,	41	0	0		
	7				1			11				
1997	14				0			2				
	17				3			5				1
		32			1			1		0		3
					0					Ö		0
					1			2		0		0
		20. 19										0
			0					4		0		0
2003								21		0		
								31				
								51				
2000	12 22							8		0		ا ۲
					0			ot			U 1.	I
2000			U		U		<u></u>	۷	۰U	U	I	L

VIKINGS TEAM RECORDS

1961-77 - 14 games; 1978-08 - 16 games *= 16-game record where applicable &= 9 games #= 15 games Note: The 1982 regular season was reduced to nine games and the 1987 season to 15 games due to players' strike

GAMES WON Most Consecutive Games Won (Including Postseason) 12 1969 10 1975 9 1973 9 1998 9 2002-03 Most Consecutive Games Won (Regular Season) 12 1969 10 1975 10 1999-00 9 1973 9 1998-99 9 2002-03 Most Games Won, Season (Including Postseason) 16 1998 14 1969, 1973 13 1976 Most Games Won, Season (Regular Season) 15 1998 12 1969, 1970, 1973, 1975 11 1976, 1992, 2000 Most Consecutive Games Won. Start of Season 10 1975 9 1973 7 1998, 2000 Most Consecutive Games Won, End of Season 8 1998 3 1964, 1970, 1974, 1993, 1999, 2002 Most Consecutive Home Games Won 15 1974-76 14 1969-70 13 1988-90 13 1999-00 Most Consecutive Road Games Won 7 1970-71 7 1973-74

GAMES LOST

Most Consecutive Games Lost 8 2001-02 7 1961 7 1961-62 Most Consecutive Games Without Victory 8 2001-02 7 1961 7 1961-62 7 1962 Most Games Lost, Season 13 1984 11 1961 11 1962 11 2001 Most Consecutive Home Games Lost 5 1966-67 Most Consecutive Home Games Without Mus. Victory 7 1966-67 Most Consecutive Away Games Lost 16 2000-02 Most Consecutive Away Games Without Victory 16 2000-02

SCORING

 Most Points, Season

 556 1998

 416 2003

 412 1995

 Most Points, Opponent, Season

 484 1984

 Fewest Points, Season

 187 19828

 259 1979*

 Fewest Points, Opponent, Season

 133 1969

 133 1969

 134 1970*

 Most Points, Game

 54 vs. Dal., 10/18/70

 52 vs. Patt, 11/23/69

 52 vs. Patt, 12/28/69

Most Points, Opponent, Game 56 vs. St. L., 10/6/63 Most Points, Both Teams, Game 89 @ Chi., 10/1908 (Minn. 41, Chi. 48) 87 @ Chi., 12/17/61 (Minn. 35, Chi. 52) 86 @ LA Rams, 11/19/72 (Minn. 45, LA Rams 41) Fewest Points, Both Teams, Game 3 vs. G.B., 11/14/71 (Minn. 3, G.B. 0) Most Points Overcome To Win Game 24 vs. S.F., 12/4/77 23 @ Phil., 12/1/85 21 @ S.F., 10/24/65 20 vs. Chi., 10/4/92 Most Points, Opponent, **Overcome To Win Game** 21 @ Cin., 12/24/95 20 @ N.E., 11/13/94 19 @ Buf., 9/16/82 Most Points, First Half 35 vs. G.B., 9/28/86 35 vs. Det., 12/2/07 34 vs. Dal., 10/18/70 34 vs Chi 11/25/90 Most Points, Opponent, First Half 45 @ Sea., 9/29/02 Most Points, Both Teams, First Half 55 @ Sea., 9/29/02 Most Points, Second Half 38 vs. Jack., 12/20/98 35 @ LA Rams, 11/19/72 35 vs. Pitt., 11/23/69 Most Points, Opponent, Second Half 35 vs. St.L., 10/6/63 Most Points, Both Teams, Second Half 58 vs. Buf., 9/15/02 Most Points, First Quarter 28 vs. G.B., 9/28/86 21 vs. Det., 11/15/92 21 @ Dal., 11/26/98 21 @ Ual., 11/20198 21 ws. T.B., 10/3/99 21 @ Ari., 12/14/08 Most Points, Opponent, First Quarter 21 @ Oak., 12/11/77 21 @ Oak., 12/17/78 21 @ Den., 11/18/84 21 @ Den., 11/18/84 21 @ Cin., 11/23/86 21 @ S. F., 12/18/95 Most Points, Both Teams, First Quarter 31 @ Cin., 11/23/86 Most Points, Second Quarter 28 vs. S.F., 9/29/63 28 vs. Atl., 9/14/68 28 vs. S.D., 11/28/99 28 vs. Det., 12/2/07 24 vs. Det., 10/8/89 Most Points, Opponent, Second Quarter 31 @ Sea., 9/29/02 Most Points, Both Teams, Second Quarter 35 vs. S.F., 9/29/63 35 @ S.F., 10/24/65 35 vs. Det., 12/2/07 Most Points, Third Quarter 24 @ Pitt., 9/24/95 21 @ S.F., 10/24/65 21 vs. Phil., 12/22/85 21 vs. Det., 9/13/87 Most Points, Opponent, Third Quarter 24 @ Chi., 9/19/85 Most Points, Both Teams, Third Quarter 31 @ Chi., 12/17/61 Most Points, Fourth Quarter 28 @ Phil., 12/1/85 24 @ Pitt., 11/26/67 24 vs. T.B., 11/30/86 24 vs. Jack, 12/20/98 Most Points, Opponent, Fourth Quarter 28 @ Balt., 12/16/62 28 vs. St.L., 10/6/63 28 vs. G.B., 11/21/65 28 @ Chi., 9/17/89 Most Points, Both Teams, Fourth Quarter 35 @ Balt., 12/16/62 35 @ Chi., 12/19/65 35 @ LA Rams, 11/19/72 Most Consecutive Games Scoring 260 1991-2007 161 1962-73

Largest Margin of Victory 48 vs. Cle., 11/9/69 (51-3) 42 vs. N.O., 12/4/88 (45-3) 41 vs. Dal., 10/18/70 (54-13) 41 vs. Hou., 10/13/74 (51-10) 40 vs. Atl., 9/14/68 (47-7) 40 @ Dal., 11/13/88 (43-3) 40 vs. Jack., 12/20/98 (50-10) 8 vs. Balt., 9/28/69 (52-14) 38 vs. Pitt., 11/23/69 (52-14) 38 vs. Atl., 11/9/75 (38-0) Largest Margin of Defeat 44 @ S.F., 12/8/84 (7-51) 38 @ Det., 12/12/81 (7-45) 36 @ LA Rams, 9/22/67 (3-39) 35 vs. Phil., 9/14/80 (7-42) 34 @ G.B., 11/11/07 (0-34) 32 @ L.A. Rams, 10/24/77 (3-35) 31 @ Balt., 12/8/63 (10-41) 31 @ Det., 12/9/78 (14-45) 31 vs. SF., 9/8/83 (17-48) 31 vs. Chi., 11/25/84 (3-34) 31 @ St. L., 11/30/03 (17-48) Most Touchdowns Season 64 1998 51 2003 50 2004 49 1988 49 1999 Most Touchdowns, Opponent, Season 59 1984 Fewest Touchdowns, Season 23 1982& 28 1993* Fewest Touchdowns, Opponent, Season 14 1970 14 1971 24 1988 Most Touchdowns, Game 7 vs. Balt., 9/28/69 7 vs. Pitt., 11/23/69 7 @ T.B., 10/23/88 Most Touchdowns, Opponent, Game 8 vs. St.L., 10/6/63 7 @ Chi., 12/17/61 Most Touchdowns, Both Teams, Game 12 @ Chi., 12/17/61 Most Consecutive Games Scoring Touchdown 97 1995-2001 55 1962-66 52 2002-2005 POINT AFTER TOUCHDOWNS Most Point After Touchdowns, Season 59 1998 48 1988 48 2003 Most Point After Touchdowns. **Opponent**, Season 58 1984 Most Point After Touchdowns, Game 7 vs. Balt., 9/28/69 7 vs. Pitt., 11/23/69 7 @ T.B., 10/23/88 Most Point After Touchdowns, **Opponent**, Game 8 @ St. L., 10/6/63 7 @ Chi., 12/17/61 Most Consecutive Point After Touchdowns 199 1968-74 FIFI D GOALS Most Field Goals Attempted, Season 45 1970 44 1989 39 1994 Most Field Goals Attempted, **Opponent**, Season 42 1990 Fewest Field Goals Attempted, Season 14 1982& 18 2001* Most Field Goals Attempted, Game 7 vs. LA Rams, 11/5/89 6 vs. N.O., 9/27/70 6 @ Chi., 9/23/73 6 vs. Clev., 11/4/73 6 vs. Cin., 12/25/89

Fewest Rushing Attempts, Opponent, Season

Most Rushing Attempts, Opponent, Game 65 vs. LA Rams, 9/19/76

Fewest Rushing Attempts, Opponent, Game

Most Yards Gained Rushing, Season

Most Yards Gained Rushing, Opponent,

Fewest Yards Gained Rushing, Season

Most Yards Gained Rushing, Game 378 vs. S.D., 11/4/07 311 @ Chi., 10/14/07

343 vs. Chi., 11/20/70

548 vs. LA Rams, 11/5/61

486 vs. Chi., 10/17/65

11 vs. Chi., 10/28/96

-3 @ Det., 12/10/06 7 @ Mia., 11/19/06

AVERAGE GAIN

3.2 1970

TOUCHDOWNS

26 2002

29 1961

6 1982&

7 1996*

7 2007

Season

Season

Game

Game

PASSING

ATTEMPTS

709 1981

646 2007

282 1968

432 2007

292 19828

Season

2 1971

22 1988, 2007

5.3 2002. 2007

Most Yards Gained Rushing, Opponent,

Most Yards Gained Rushing, Both Teams,

Fewest Yards Gained Rushing, Game

Fewest Yards Gained Rushing, Opponent,

Highest Average Gain Rushing, Season

Lowest Average Gain Rushing, Season

11/4/07

Most Touchdowns, Rushing, Season

Most Touchdowns, Rushing, Opponent,

Fewest Touchdowns, Rushing, Season

Most Touchdowns, Rushing, Game

5 vs. S.F., 10/15/61

5 @ St.L, 12/10/00

7 vs. S.F., 10/15/61 7 @ Sea., 9/29/02

Most Passes Attempted, Season

Fewest Passes Attempted, Season

Fewest Passes Attempted, Opponent,

Most Touchdowns, Rushing, Opponent,

Most Touchdowns, Rushing, Both Teams,

Most Passes Attempted, Opponent, Season

Fewest Touchdowns, Rushing, Opponent,

4 Many times, last time vs. S.D., 11/4/07

Highest Average Gain Game (Min. 10 att.)

Fewest Yards Gained Rushing, Opponent,

260 1982&

Most Rushing Attempts, Game 63 vs. Atl., 11/9/75

Fewest Rushing Attempts, Game

11 vs. G.B., 11/29/81

6 vs. Ari., 11/26/06

11 @ N.O., 10/7/01

338 1969 352 1995*

VARNŠ

Season

Season 985 2006*

Game

Game

Game

2,634 2007 2,507 2002

2.343 2003

2 338 2008

2 637 1961

1,467 2005*

1,020 1982&

912 1982&

6 vs. G.B., 9/26/93 6 @ Balt., 12/13/98 6 vs. Ind., 9/14/08 Most Field Goals Attempted. Opponent, Game 8 vs. Det., 11/13/66 Most Field Goals Attempted, Both Teams, Game 10 @ Chi., 9/23/73 Most Field Goals, Season 35 1998 3/ 100/ 32 1080 Most Field Goals, Opponent, Season 34 2006 Fewest Field Goals, Season 8 1977, 1982& 12 1978 Most Field Goals. Game vs. LA Rams. 11/5/89 6 @ Balt., 12/13/98 Most Field Goals, Opponent, Game 6 vs. Det., 11/13/66 6 @ Det., 10/17/99 Most Field Goals, Both Teams, Game 7 vs. Det., 11/13/66 7 @ Chi., 9/23/73 7 vs. NYG. 11/16/86 7 vs. LA Rams, 11/5/89 7 vs. G.B., 9/26/93 7 vs. Det., 9/20/98 7 @ Det. 10/17/99 7 vs. Chi., 9/24/06 7 vs. Oak., 11/18/07 Most Consecutive Games Scoring **Field Goal** 1968-70 SAFETIES Most Safeties, Season 3 1965, 1981, 2008 Most Safeties, Opponent, Season 2 1988, 1995, 1996, 2007 Most Safeties, Game 2 @ Atl., 10/5/03 2 vs. G.B., 11/9/08

FIRST DOWNS

Most First Downs, Season 351 2004 350 2002 Most First Downs, Opponent, Season 350 2004 Most First Downs, Both Teams, Season 701 2004 Fewest First Downs. Season 167 1982& 272 2006* Fewest First Downs, Opponent, Season 158 1969 243 1988 Most First Downs, Game 34 vs. Balt., 9/28/69 33 vs. Det., 11/6/88 32 @ G.B., 11/17/91 32 vs. N.O., 11/19/95 Most First Downs, Opponent, Game 33 @ Phil., 11/11/01 Most First Downs, Both Teams, Game 57 vs. Buf., 9/15/02 Fewest First Downs, Game 3 @ G.B., 12/21/06 Fewest First Downs, Opponent, Game 3 @ Det., 11/24/88 Fewest First Downs, Both Teams, Game 14 @ Atl., 12/21/69 Most First Downs, Rushing, Season 142 1975 Most First Downs, Rushing, Opponent, Season 148 1979 Fewest First Downs, Rushing, Season 52 1982& 75 1996 Fewest First Downs, Rushing, Opponent, Season 53 1982& 53 2006* Most First Downs, Rushing, Game 19 vs. Chi., 10/17/65 Most First Downs, Rushing, Opponent, Game 20 vs. S.F., 10/15/61 Fewest First Downs, Rushing, Game 0 vs. Chi., 10/28/96

Game 0 vs. S.F., 12/14/69 0 @ Det., 11/24/88 0 vs. Det., 1/2/00 0 @ Det., 12/10/06 Most First Downs Passing, Season 225 2004 Most First Downs Passing, Opponent, Season 222 2007 Fewest First Downs Passing, Season 85 1967 136 1987# 139 2007 Fewest First Downs Passing, Opponent, Season 80 1977 Most First Downs, Passing, Game 24 vs. Balt., 9/28/69 Most First Downs, Passing, Opponent, Game 22 @ N.E., 11/13/94 22 vs. Buf., 9/15/02 22 @ G.B., 11/11/07 Fewest First Downs, Passing, Game 1 @ G.B., 12/21/06 Fewest First Downs, Passing, Opponent, Game 1 vs. Chi., 10/1/67 1 @ S.F., 11/29/76 1 @ Chi., 11/20/77 1 @ Chi., 12/3/06 Most First Downs, Penalty, Season 36 1999 Most First Downs, Penalty, Opponent, Season 36 2003 Fewest First Downs, Penalty, Season 8 1982& 16 1992, 1993* Fewest First Downs, Penalty, Opponent, Season 8 1062 10 1974 Most First Downs, Penalty, Game 6 vs. Oak., 9/14/81 6 vs. S.F., 10/24/99 Most First Downs, Penalty, Opponent, Game 7 @ Chi., 9/25/78 NET YARDS GAINED RUSHING AND PASSING Most Yards Gained, Season 6.339 2004 6,294 2003 Most Yards Gained, Opponent, Season 6,352 1984 Fewest Yards Gained, Season 2 879 1982& 4.316 2005* Fewest Yards Gained, Opponent, Season 2 720 1969 4 001 1088 Most Yards Gained. Game 622 vs. Balt., 9/28/69 605 @ N.O., 10/17/04 559 vs. S.F., 10/30/66 Most Yards Gained, Opponent, Game 576 @ Balt., 12/16/62 Most Yards Gained, Both Teams, Game 1,013 @ Wash., 11/2/86 Fewest Yards Gained, Game 87 vs. G.B., 11/14/7 Fewest Yards Gained, Opponent, Game 60 vs. Atl., 11/9/75 60 @ N.O., 11/16/75 60 @ Det., 11/24/88 Fewest Yards Gained, Both Teams, Game 272 vs. LA Rams, 10/26/70 Most Consecutive Games. 300 or More Yards 36 2002-2004 Most Consecutive Games, 400 or More Yards 5 2004 RUSHING

Fewest First Downs, Rushing, Opponent,

ATTEMPTS

Most Rushing Attempts, Season 556 1975 551 1966 Most Rushing Attempts, Opponent, Season 583 1979 Fewest Rushing Attempts, Season 245 1982& 376 2001

Most Passes Attempted, Game 63 @ T.B., 9/5/81 63 @ N.E., 10/20/91 Most Passes Attempted, Opponent, Game 70 @ N.E., 11/13/94 Most Passes Attempted, Both Teams, Game 112 @ N.E., 11/13/94 Fewest Passes Attempted, Game 8 @ G.B., 11/27/77 Fewest Passes Attempted, Opponent, Game 6 @ Chi., 10/23/72 Fewest Passes Attempted. Both Teams. Game 22 vs. G.B., 11/14/71 COMPLETIONS Most Passes Completed, Season 409 1994 Most Passes Completed, Opponent, Season 415 2007 Fewest Passes Completed, Season 150 1967 232 1987# 249 2007 Fewest Passes Completed, Opponent, Season 149 1967 149 1977 218 1990 Most Passes Completed, Game 38 vs. Clev., 12/14/80 38 vs. G.B., 11/29/81 37 @ T.B., 9/5/81 37 @ Phi., 9/20/04 Most Passes Completed, Opponent, Game 45 @ N.E., 11/13/94 Most Pass Completions, Both Teams, Game 71 @ N.E., 11/13/94 Fewest Passes Completed, Game 2 @ G.B., 10/15/67 Fewest Passes Completed, Opponent, Game 2 vs Chi 12/3/72 Fewest Pass Completions Both Teams Game 11 vs. G.B., 11/14/71 YARDS Most Yards Gained, Passing, Season 4.754 2004 4 492 1998 4 333 1981 Most Yards Gained, Passing, Opponent, Season 4,500 2007 Fewest Yards Gained, Passing, Season 1 655 1971 2 826 1987# 2 869 1992 Fewest Yards Gained, Passing, Opponent, Season 1.442 1970 2,489 1988 Most Yards Gained, Passing, Game 530 vs. Balt., 9/28/69 Most Yards Gained, Passing, Opponent, Game 486 @ T.B., 12/7/80 Most Yards Gained, Passing, Both Teams, Game 918 @ S.D., 11/9/03 Fewest Yards Gained, Passing, Game 21 vs. G.B., 11/14/71 21 vs. Det., 12/11/71 Fewest Yards Gained, Passing, Opponent, Game . -7 @ N.O., 11/16/75 Fewest Yards Gained, Passing, Both Teams, Game 102 vs. Atl., 11/9/75 COMPLETION PERCENTAGE Highest Completion Percentage, Season 68.8 2004 (380-552) Highest Completion Percentage, Opponent, Season 65.1 1984 (319 of 490) Lowest Completion Percentage, Season 44.6 1967 (150 of 336) Lowest Completion Percentage, Opponent, Season 45.6 1988 (219 of 480) Highest Completion Percentage, Game (10 att.) 87.5 vs. Cin., 11/13/77 (21 of 24) Highest Completion Percentage, Opponent, Game (10 att.) 85.2 @ LA Raiders, 9/5/93 (23 of 27) 83.3 vs. S.F., 12/26/94 (30 of 36)

Highest Completion Percentage, Both Teams, Game 77.6 @ Chi., 9/18/94 (52 of 67) Lowest Completion Percentage, Game (10 att.) 18.2 @ G.B., 10/15/67 (2 of 11) Lowest Completion Percentage, Opponent, Game 15.3 vs. Chi., 12/3/72 (2 of 13) Lowest Completion Percentage, Both Teams, Game 29.8 @ Det., 12/17/67 (14 of 47) TOUCHDOWNS Most Touchdowns, Passing, Season 41 1998 Most Touchdowns, Passing, Opponent, Season 35 1984 Fewest Touchdowns, Passing, Season 9 1971 12 2007 Fewest Touchdowns, Passing, Opponent, Season 6 1970 11 1993 Most Touchdowns, Passing, Game 7 vs. Balt., 9/28/69 6 vs. G.B., 9/28/86 Most Touchdowns, Passing, Opponent, Game 5 Many Times, last @ T.B., 11/3/02 SACKS TOTAL SACKS Most Sacks, Season 71 1980 51 1992 Most Sacks, Opponent, Season 64 1984 61 1961 Fewest Sacks, Season 16 1961 30 1979, 1980, 2001, 2006 Fewest Sacks, Opponent, Season 19 1974 25 1998* Most Sacks, Game 9 vs. Det., 10/6/68 9 vs. Chi., 11/2/69 9 @ Atl., 12/20/70 9 @ Chi., 10/25/93 Most Sacks, Opponent, Game 11 @ Chi., 10/28/84 10 vs Balt 9/23/62 Most Sacks, Both Teams, Game 14 vs. Chi. SACK YARDAGE Most Sack Yardage, Season 502 1989 Most Sack Yardage, Opponent, Season 538 1961 Most Sack Yardage, Game 78 vs. Chi., 11/2/6 77 @ Atl., 12/20/70 Most Sack Yardage, Opponent, Game 114 @ Chi., 12/17/61 SACK BATIO Highest Attempts/Sack Ratio, Season 24.4 1981 (709-29) 21.7 1994 (673-31) 21.1 1974 (400-19) Highest Attempts/Sack Ratio, Opponent, Season 22.8 1961 (365-16) 20.1 2002 (542-27) 20.0 2006 (599-30) Fewest Attempts/Sack Ratio, Season 6.2 1961 (377-61) 6.8 1964 (326-48) 7.1 1962 (348-49) Fewest Attempts/Sack Ratio, Opponent, Season 6.9 1989 (488-71) 7.0 1963 (404-58) 7.2 1968 (323-45) INTERCEPTIONS TOTAL INTERCEPTIONS Most Intercentions Season

36 1988 Most Interceptions, Opponent, Season 34 1978 Fewest Interceptions, Season 8 2000, 2001

Most Interceptions, Game 6 @ T.B., 10/23/88 6 @ Pitt., 9/24/95 Most Interceptions, Opponent, Game 5 Many Times, last @ Cin., 9/18/05 YARDS Most Yards, Season 693 2003 589 1988 Most Yards, Opponent, Season 445 1962 442 1978 Fewest Yards, Season 47 2001 Fewest Yards, Opponent, Season 37 1982& 88 1973, 1986 Most Yards, Game 169 @ NYG, 11/25/07 Most Yards, Opponent, Game 176 @ N.O., 9/3/78 TOUCHDOWNS Most Touchdowns By Interceptions, Season 6 1992, 2007 Most Touchdowns By Interceptions, **Onnonent Season** 4 1967 2006

PUNTING

TOTAL PUNTS Most Punts, Season 94 2006 Most Punts, Opponent, Season 99 1969 Most Punts, Game 12 @ G.B., 11/21/82 Most Punts, Opponent, Game 12 @ N 0 11/16/75 Fewest Punts, Both Teams, Game 1 @ T.B., 10/29/00 **Consecutive Punts, No Blocks** 563 1979-87 AVERAGE YARDAGE Highest Average Distance, Punting, Season 46.9 2008 Highest Average Distance, Punting, **Opponent**, Season 43.9 1963 Highest Average Distance, Punting, Game (4 punts) 57.5 @ Det., 9/16/07 Highest Average Distance, Punting, **Opponent, Game (4 punts)** 54.9 vs. S.D., 11/4/07

PUNT RETURNS

TOTAL RETURNS Most Punt Returns, Season 59 1988 Most Punt Returns, Opponent, Season 52 1978 Most Punt Returns, Game 9 @ LA Rams, 12/2/79 Most Punt Returns, Opponent, Game 9 @ G.B., 12/21/06 YARDS GAINED Most Yards, Punt Returns, Season 553 1988 Most Yards, Punt Returns, Opponent, Season 624 2008 Most Yards, Punt Returns, Game 117 vs. Wash., 11/3/68 Most Yards, Punt Returns, Opponent, Game 176 @ N.O., 10/6/08 TOUCHDOWNS Most Touchdowns, Punt Returns, Season 1 Many times, last in 2008 Most Touchdowns, Punt Returns, Opponent, Season / 2008

KICKOFF RETURNS

Most Kickoff Returns, Season 86 1984, 2002 Most Kickoff Returns, Opponent, Season 83 1994 Most Kickoff Returns, Game 9 @ Phil, 11/11/01 9 @ Sea, 929/02 Most Kickoff Returns, Opponent, Game 10 @ Bait, 12/13/98

OFF EXECUTIVES COACHES STAFT

YARDS GAINED Most Yards, Kickoff Returns, Season 1,775 1984, 2002 Most Yards, Kickoff Returns, 0pponent, Season 2,008 1993 Most Yards, Kickoff Returns, Game 237 @Phil. 11/11/01 Most Yards, Kickoff Returns, Opponent, Game 367 @ Balt., 12/13/98 TOUCHDOWNS Most Touchdowns, Kickoff Returns, Season 2 1999 Most Touchdowns, Kickoff Returns, Opponent, Season

4 1998

- FUMBLES
- TOTAL FUMBLES Most Fumbles, Season 45 1963 Most Fumbles, Opponent, Season 50 1963 Fewest Fumbles, Season 10 1998 12 1982& Fewest Fumbles, Opponent, Season 16 2002 Most Fumbles, Game 8 @ S.F., 10/24/65 Most Fumbles, Opponent, Game 10 vs Det., 11/12/67 FUMBLES LOST Most Fumbles Lost, Season 25 1965 Most Fumbles Lost, Opponent, Season 31 1963 Fewest Fumbles, Lost, Season 3 1980 Fewest Fumbles, Lost, Opponent, Season 7 2002, 2003 8 1966

Most Fumbles Lost, Game 5 @ At, 1221/99 (LT) Most Fumbles Lost, Opponent, Game 6 vs. Det, 11/24/63 (LT) Most Consecutive Games without Losing Fumble 10 1998-99

PENALTIES

TOTAL PENALTIES Most Penalties, Season 137 2002 Most Penalties, Opponent, Season 137 2005 Fewest Penalties, Season 36 1961 83 1991 Fewest Penalties, Opponent, Season 47 1972 81 1994' Most Penalties, Game 16 @ Det., 12/19/82 Most Penalties, Opponent, Game 17 @ Cin., 9/18/05 Fewest Penalties, Game 0 Many times, last vs. Chi., 12/3/72 Fewest Penalties, Opponent, Game 0 @ G.B., 11/27/77 0 @ Chi., 10/23/72 YARDS PENALIZED Most Yards Penalized, Season 1.139 2002 Most Yards Penalized, Opponent, Season 1,167 1998 Fewest Yards Penalized, Season 375 1961 565 1991* Fewest Yards Penalized, Opponent, Season 399 1982& 614 1994 Most Yards Penalized, Game 173 @ L.A. Rams, 9/22/67 Most Yards Penalized, Opponent, Game 169 @ Det., 10/25/98

Fewest Yards Penalized, Game 0 Many times, last vs. Chi., 12/3/72 Fewest Yards Penalized, Opponent, Game 0 Many times, last @ NYJ, 11/23/97

BLOCKED KICKS

Most, Season
13 1976, 1979
Most, Season, Opponent
6 1961, 1974
Most, Game
4 @ T.B., 11/25/79 (2 pat, 1-fg, 1 punt)
Most, Game, Opponent
2 Dal., 10/20/68 (2-fgs)
2 Buff., 12/9/79 (1-fg, 1 punt)
2 @ Atl., 12/15/85 (2-fgs)
2 Chi., 10/28/96 (1 punt, 1-fa)
,


VIKINGS OPENING DAY RESULTS

DATE 9/17/1961	OPPONENT (ATTENDANCE) vs. Chicago (32,236)	RESULT W 37-13	HEAD COACH Norm Van Brocklin	STARTING QB	FINAL RECORD
9/16/1962	at Green Bay (38.669)	1 7-34	Norm Van Brocklin	Fran Tarkenton	2-11-1
	vs. Baltimore Colts (35,563)				
9/19/1965	at Baltimore Colts (56,562)	1 16-35	Norm Van Brocklin	Fran Tarkenton	7-7
9/11/1966	at San Francisco (29,312)	T 20-20	Norm Van Brocklin	Fran Tarkenton	4-9-1
9/17/1967	vs. San Francisco (39,638)	L 21-27	Bud Grant	. Ron VanderKelen	3-8-3
9/14/1968	vs. Atlanta (45,563)	.W. 47-7	Bud Grant	Joe Kapp	8-6#
9/21/1969	at NY Giants (62.900)	.1.23-24	Bud Grant	Gary Cuozzo	12-2#
9/20/1970	vs. Kansas City (47,900)	W. 27-10	Bud Grant	Garv Cuozzo	
9/20/1971	at Detroit (54.418)	W. 16-13	Bud Grant	Garv Cuozzo	
9/18/1972	vs. Washington (47.900)	L. 21-24	Bud Grant	Fran Tarkenton	
9/16/1973	vs. Oakland (46,619)	W. 24-16	Bud Grant	Fran Tarkenton	
9/15/1974	at Green Bay (56.312)	. W. 32-17	Bud Grant	Fran Tarkenton	10-4#
9/21/1975	vs. San Francisco (48.418)	W. 27-17	Bud Grant	Fran Tarkenton	
9/12/1976	at New Orleans (58.156)	W. 40-9	Bud Grant	Fran Tarkenton	
9/18/1977	vs. Dallas (47,678)	L. 10-16 (OT)	Bud Grant	Fran Tarkenton	
9/3/1978	at New Orleans (54,187)	. L. 24-31	Bud Grant	Fran Tarkenton	
9/2/1979	vs. San Francisco (46.539)	W. 28-22	Bud Grant	Tommy Kramer	
9/7/1980	vs. Atlanta (44,733)	. W. 24-23	Bud Grant		9-7#
9/5/1981	at Tampa Bay (66.287)	. L. 13-21	Bud Grant	Steve Ďils	7-9
9/12/1982	vs. Tampa Báv (58.440)	W. 17-10	Bud Grant	Tommv Kramer	
9/4/1983	at Cleveland (70.087)	W. 27-21	Bud Grant	Tommy Kramer	
9/2/1984	vs. San Diego (57,276)	. L. 13-42	Les Steckel	Tommy Kramer	3-13
9/8/1985	vs. San Francisco (57,375)	W, 28-21	Bud Grant	Tommy Kramer	
9/7/1986	vs. Detroit (54,851)	L, 10-13	Jerry Burns	Tommy Kramer	
9/13/1987	vs. Detroit (57.061)	W. 34-19	Jerry Burns	Wade Wilson	
9/4/1988	at Buffalo (76,783)	L, 10-13	Jerry Burns	Wade Wilson	
9/10/1989	vs. Houston (54,015)	W, 38-7	Jerry Burns	Wade Wilson	
9/9/1990	at Kansas City (68,363)	L, 21-24	Jerry Burns	Wade Wilson	6-10
9/1/1991	at Chicago (64,112)	L, 6-10	Jerrý Burns	Wade Wilson	8-8
9/6/1992	at Green Bay (58,617)	W, 23-20 (OT)	Dennis Green	Rich Gannon	
	at LA Raiders (44,120)				
9/4/1994	at Green Bay (59,487) [′]	L, 10-16	Dennis Green	Warren Moon	
9/3/1995	at Chicago (63,036)	L, 14-31	Dennis Green	Warren Moon	8-8
9/1/1996	vs. Detroit (52,972)	W, 17-13	Dennis Green	Warren Moon	
8/31/1997	at Buffalo (79,139)	W, 34-13	Dennis Green	Brad Johnson	
9/6/1998	vs. Tampa Bay (62,538)	W, 31-7	Dennis Green	Brad Johnson	
9/12/1999	at Atlanta (69,555)	W, 17-14	Dennis Green	Randall Cunningham	
9/3/2000	vs. Chicago (64,104)	W, 30-27	Dennis Green	Daunte Culpepper	
9/9/2001	vs. Carolina (64,108)	L, 13-24	Dennis Green	Daunte Culpepper	
9/8/2002	at Chicago (63,226) * at Green Bay (70,505)	L, 23-27	Mike Tice	Daunte Culpepper	6-10
9/7/2003	at Green Bay (70,505)	W, 30-25	Mike Tice	Daunte Culpepper	
9/12/2004	vs. Dallas (64,105)	W, 35-17	Mike Tice	Daunte Culpepper	
9/11/2005	vs. Tampa Bay (63,939)	L, 13-24	Mike Tice	Daunte Culpepper	
9/11/2006	at Washington (90,608)	W, 19-16	Brad Childress	Brad Johnson	6-10
9/9/2007	vs. Atlanta (62,815)	W, 24-3	Brad Childress	Tarvaris Jackson	8-8
9/8/2008	at Green Bay (71,004)	L, 19-24	Brad Childress	Tarvaris Jackson	
*at Champaig	n, IL #qualified for playoffs				

VIKINGS IN FINAL NFL OFFENSIVE, DEFENSIVE RANKINGS

		Offense		Defense				
Year	Total	Rush	Pass	Total	Rush	Pass		
	12					13		
						11		
				9				
				7				
						3		
				5		3		
969		4		*1		*1		
				*1				
				2				
				5				
974		15	2		5			
975				*1				
976			4	6		*1		
977	14		6					
						19		
						11		
980						24		
983						6		
984								
985						15		
988	7		4	*1	5	2		
				*1				
990								
992		7		8	14	7		
993				*1	6	6		
994					*1			
995								
996			8			9		
997	8	6				29		
998	2		*1			19		
999		14	5		14	30		
000		6						
001			7					
002	2	*1	9			29		
003	*1		4					
005								
007		*1			*1			

* Led NFL



The 1989 Vikings defense ranked #1 in the NFL and featured Pro Bowlers DE Chris Doleman (56), DT Keith Millard (75), LB Scott Studwell (55), S Joey Browner and CB Carl Lee. Millard was named NFL Defensive Player of the Year that season while Doleman led the NFL with 21.0 sacks. The defense amassed 71.0 sacks on the season, the 2nd-most in NFL history.

PLAYOFF RECORDS

VIKINGS ALL-TIME PLAYOFF LEADERS

PASSING (MINIMUM 100 ATTEMPTS)

Player	G	Att. C	mp.	Pct.	Yds.	TD	Lg	Int	Rtg
 Cunningham, R. (1997-99) 	5	151	79	52.3	1,036	9	66t	3	85.9
 Kapp, Joe (1967-69) 	4	101	61	60.3	835	3	28	3	84.4
 Culpepper, D. (1999-05) 	4	134	73	54.5	980	8	68t	5	82.3
 Wilson, Wade (1981-91) 	6	185	99	53.5	1,322	7	63	6	75.6
5. Tarkenton, Fran (1961-66, 72-78)		292	149	51.0	1,803	11	57	17	58.6

RUSHING

Player	G	Att.	Yds.	Avg.	Lg	TD
Foreman, Chuck (1973-79)	13	229	860	3.8	62	7
Smith, Robert (1993-00)	9	145	590	4.1	27	1
Osborn, Dave (1965-75)	13	109	380	3.5	22	5
Reed, Oscar (1968-74)	9	56	229	4.1	46	0
Nelson, Darrin (1982-89, '91-92)	7	46	170	3.7	14	0
Brown, Ted (1979-86)	3	42	160	3.8	18t	3
Kapp, Joe (1967-69)	4	27	160	5.9	19	2
Hoard, Leroy (1996-99)	6	41	155	3.8	12	4
Brown, Bill (1962-74)	12	42	139	3.3	19	1
Culpepper, Daunte (1999-05)	4	18	133	7.4	30	1
	Player Foreman, Chuck (1973-79) Smith, Robert (1993-00) Osborn, Dave (1965-75) Reed, Oscar (1968-74) Nelson, Darrin (1982-89, '91-92) Brown, Ted (1979-86) Kapp, Joe (1967-89) Hoard, Leroy (1967-89) Brown, Bill (1962-74) Culpepper, Daunte (1999-05)	Foreman, Chuck (1973-79) 13 Smith, Robert (1993-00) 9 Osborn, Dave (1965-75) 13 Reed, Oscar (1968-74) 9 Nelson, Darrin (1982-89, '91-92) 7 Brown, Ted (1979-86) 3 Kapp, Joe (1967-69) 4 Hoard, Leroy (1996-99) 6 Brown, Tell (1982-74) 12	Foreman, Chuck (1973-79) 13 229 Smith, Robert (1993-00) 9 145 Osborn, Dave (1965-75) 13 109 Reed, Oscar (1968-74) 9 56 Nelson, Darrin (1982-89, '91-92) 7 46 Brown, Ted (1979-86) 3 42 Kapp, Joe (1967-69) 4 27 Hoard, Leroy (1996-99) 6 41 Brown, Till (1962-74) 12 42	Foreman, Chuck (1973-79) 13 229 860 Smith, Robert (1993-00) 9 145 590 Osborn, Dave (1965-75) 13 109 380 Reed, Oscar (1968-74) 9 56 229 Nelson, Darin (1982-89, '91-92) 7 46 170 Brown, Ted (1979-86) 3 42 160 Kapp, Joe (1967-69) 4 27 160 Hoard, Leroy (1996-99) 6 41 155 Brown, Bid (1962-74) 12 24 139	Foreman, Chuck (1973-79) 13 229 860 3.8 Smith, Robert (1993-00) 9 145 590 4.1 Osborn, Dave (1965-75) 13 109 380 3.5 Reed, Oscar (1968-74) 9 56 229 4.1 Nelson, Darin (1982-89, '91-92) 7 46 170 3.7 Brown, Ted (1979-86) 3 42 160 3.8 Kapp, Joe (1967-99) 4 27 160 5.9 Hoard, Leroy (1996-99) 6 41 155 3.8 Brown, Teil (1962-74) 12 42 139 3.3	Foreman, Chuck (1973-79) 13 229 860 3.8 62 Smith, Robert (1993-00) 9 145 590 4.1 27 Osborn, Dave (1965-75) 13 109 380 3.5 22 Reed, Oscar (1968-74) 9 56 229 4.1 46 Nelson, Darrin (1982-89, '91-92) 7 46 170 3.7 14 Brown, Ted (1979-86) 3 42 160 3.8 181 Kapp, Joe (1967-99) 4 27 160 5.9 19 Hoard, Leroy (1996-99) 6 41 155 3.8 12 Brown, Ted (1962-74) 12 42 139 3.3 19

RECEIVING

Player	G	No.	Yds.	Avg.	Lg	TD
1. Carter, Cris (1990-01)	12	60	842	14.0	66t	8
Foreman, Chuck (1973-79)	13	45	447	9.9	57	0
Carter, Anthony (1985-93)	8	37	644	17.4	63	1
4. Moss, Randy (1998-04)	8	35	723	20.7	68t	9
5. Voigt, Stu (1970-80)	14	30	362	12.1	28	3
Jordan, Steve (1982-94)	11	26	343	13.2	36	1
7. Henderson, John (1968-72)		23	309	13.4	46	0
8. Reed, Jake (1991-99, '01)	8	21	353	16.8	53	2
9. Rashad, Ahmad (1976-82)	7	20	278	13.9	35	1
Smith, Robert (1993-00)	9	20	153	7.7	32	1

PUNTING (MINIMUM 20 PUNTS)

Player	G	No.	Avg.	LgE	Blk	
 Berger, Mitch (1996-01) 	9	41	40.1	63	0	
2. Clabo, Neil (1975-77)	4	41	38.6	52	0	
Coleman, Greg (1978-87)	4	20	38.3	46	1	
4. Eischeid, Mike (1972-74)	6	31	38.1	52	1	
5. Scribner, Bucky (1987-90)	6	36	36.2	46	1	

INTERCEPTIONS

Player 1. Bryant, Bobby (1967-80) 2. Browner, Joey (1983-91) Wright, Jeff (1971-77) Wright, Nate (1971-77) Wright, Nate (1971-780) Turner, John (1979-83, 85, 87) Krause, Paul (1968-79) Griffith, Robert (1987-92) Hilgenberg, Wally (1968-79) Tate, Robert (1977-01) PUNT RETURNS (MINI		6333333222 222	25 14 46 45 0 5	13.3 13.3 11.3 8.7 8.3 4.7 15.3 22.5 0.0 2.5	63t 1 26 0 18 0 26 0 17 0 14 0 31 0 45t 1 0 0 4 0	3
Plaver	G				Lg TD	2
1. Carter, Anthony (1985-93)	8	17		15.2		
	MINI	мим	10 RE	TURN	S)	_
Player	G				.ongTD	
1. Palmer, David (1994-00) 2. West, Charlie (1968-73)	6 8	22 18			51 0 51 0	
3. Nelson, Darrin (1982-89, 91-92)	8				34 0	
SCORING						
Player	G	TD	PAT	FG	2ptTot	
1. Cox, Fred (1963-77)	19		38	11	71	
2. Moss, Randy (1998-04) 3. Carter, Cris (1990-01)	8 12	9 8			54 1 50	
4. Anderson, Gary (1998-02)	6		17		44	
5. Nelson, Chuck (1986-88)	5		13	10	43	
6. Foreman, Chuck (1973-79)	13				36	
White, Sammy (1976-86)	9				30	
Gilliam, John (1972-75)	7	5			30	
Osborn, Dave (1965-75) Hoard, Leroy (1996-99)	14 7	5 5			30 30	
FIELD GOALS (MINIMUM 10 MADE)						
Player			Made	Pct.	Lq	-
1. Nelson, Chuck (1986-88)	5			.909	47	
2. Cox, Fred (1963-77)	19	18	11	.611	44	
Bold indicates active in 2008						

BIG DAYS/PLAYOFFS 100 YARDS RUSHING

- 140 Robert Smith vs. Dal., 1/9/00
- 124 Robert Smith vs. Ari., 1/10/99 118 Chuck Foreman vs. LA Rams, 12/26/76
- 118 Chuck Foreman vs. LA Rams, 12/20/76 114 Chuck Foreman vs. StL., 12/21/74
- 108 Dave Osborn vs. Clev., 1/4/70
- 105 Chuck Foreman vs. Wash., 12/18/76
- 101 Brent McClanahan vs. Wash., 12/18/76
- 101 Chuck Foreman @ LA Rams, 12/26/77

250 YARDS PASSING

- 424 Jeff George @ St.L., 1/16/00
- 331 Randall Cunningham @ S.F., 1/3/98
 316 Daunte Culpepper @ Phi., 1/16/05
- 302 Daunte Culpepper @ Phi., 1/16/05 302 Daunte Culpepper vs. N.O., 1/6/01
- 298 Wade Wilson @ S.F., 1/9/88
- 292 Warren Moon vs. Chi., 1/1/95
- 287 Joe Kapp @ Balt., 12/22/68
- 284 Daunte Culpepper @ G.B., 1/9/05
- 266 Randall Cunningham vs. Atl., 1/17/99 255 Wade Wilson @ S.F., 1/1/89
- 253 Tommy Kramer vs. Atl., 1/9/83
- 253 Wade Wilson vs. LA Rams, 12/26/88
- 252 Tommy Kramer @ Wash., 1/15/83

100 YARDS RECEIVING

- 227 Anthony Carter @ S.F., 1/9/88
- 188 Randy Moss @ St.L., 1/16/00
- 159 Amp Lee vs. Chi., 1/1/95
- 149 Steve Jordan @ S.F., 1/6/90 127 Randy Moss vs. Dal., 1/9/00
- 127 Randy Moss vs. Dal., 1/9/00 121 Randy Moss vs. N.O., 1/6/01
- 120 Gene Washington vs. Clev., 1/4/70
- 120 Cris Carter, vs. N.O., 1/6/01
- 119 Marcus Robinson @ Phi., 1/19/05
- 114 Jake Reed @ S.F., 1/3/98
- 111 John Henderson vs. K.C., 1/11/70
- 111 Cris Carter @ St.L., 1/16/00`
- 102 Anthony Carter vs. LA Rams, 12/26/88

INDIVIDUAL PLAYOFF RECORDS

COACHES

Playoff Seasons

- 12 Bud Grant, 1968-71, 73-78, 80, 82 8 Dennis Green, 1992-94,96-00 3 Jerry Burns, 1987-89
- Consecutive Playoff Seasons 6 Bud Grant, 1973-78 5 Dennis Green, 1996-00 4 Bud Grant, 1968-71
 - - 3 Dennis Green, 1992-94
 - 3 Jerry Burns, 1987-89

SERVICE

Most Seasons

- 11 Ron Yary, 1968-71, 1973-78, 80 10 Carl Eller, 1968-71, 1973-78 10 Vally Higenberg, 1968-71, 1973-78 10 Paul Krause, 1968-71, 1973-78 10 Jim Marshall, 1968-71, 1973-78 10 Mick Tingelhoff, 1968-71, 1973-78

- 10 Mick Ingelhoff, 1968-71, 19 Most Games Played 20 Ron Yary, 1968-81 19 Carl Eller, 1964-78 19 Wally Hilgenberg, 1968-79 19 Paul Krause, 1968-79 19 Jim Marshall, 1968-79

 - 19 Mick Tingelhoff, 1968-78
- Most Consecutive Games Played
 - - 20 Ron Yary, 1968-80 19 Wally Hilgenberg, 1968-78
 - 19 Jim Marshall, 1968-78
 - 19 Mick Tingelhoff, 1968-78
 - 18 Carl Eller, 1968-78 18 Paul Krause, 1968-78

Most Games Started 19 Jim Marshall, 1968-79

- 19 Mick Tingelhoff, 1968-78
- 19 Carl Eller, 1968-78
- 19 Paul Krause, 1968-79

Most Consecutive Games Started

- 19 Carl Eller, 1968-78
- 19 Jim Marshall, 1968-79
- 19 Mick Tingelhoff, 1968-78
- 19 Paul Krause, 1968-79

SCORING

Total Points

- 18 Leroy Hoard vs. Ari., 1/10/99 18 Chuck Nelson @ S.F., 1/9/88
- 14 Chuck Nelson @ N.O., 1/3/88 Touchdowns 3 Leroy Hoard vs. Ari., 1/10/99
- 2 12 times, last by Adrian Peterson
- vs. Phi. 1/4/09 Field Goals Made
 - 5 Chuck Nelson @ S.F., 1/9/88
- 3 Rick Danmeier vs. Atl., 1/9/83
 3 Chuck Nelson @ N.O., 1/3/88
 3 Eddie Murray @ NYG, 12/27/97
- Longest Field Goal 52 Fuad Reveiz @ NYG, 1/9/94
- Field Goals Attempted
- 5 Chuck Nelson @ S.F., 1/9/88 (5 FG) Extra Points Attempted-Made
- 5-5 Fred Cox vs. Wash., 12/18/76 5-5 Chuck Nelson @ N.O., 1/3/88 5-5 Gary Anderson vs. Ari., 1/10/99
- RUSHING

Yards

- 140 Robert Smith vs. Dal., 1/9/00
- 124 Robert Smith vs. Ari., 1/10/99 118 Chuck Foreman vs. LA Rams, 12/26/76
- **Rushing Attempts**
- 31 Chuck Foreman @ LA Rams, 12/26/77 31 Chuck Foreman w Dr. Harris, 12/27/69 2 Dave Osborn vs. LA Rams, 12/27/69 2 Chuck Foreman vs. Wash., 12/18/76 2 Alfred Anderson vs. LA Rams, 12/28/76
- 2 Leroy Hoard vs. Ari., 1/10/99 2 Adrian Peterson vs. Phi., 1/4/09 **Rushing Average (Min. 10 Attempts)** 7.0 Church Foregan (Min. 10 Attempts) 7.9 Chuck Foreman vs. LA Rams,
 - 12/26/76 (15-118)
 - 6.5 Robert Smith vs. Ari., 1/10/99 (19-124) 6.0 Dave Osborn vs. Clev., 1/4/70 (18-108)

Longest Run

62 Chuck Foreman vs. LA Rams, 12/26/76 46 Oscar Reed vs. Wash., 12/22/73 41 Brent McClanahan vs. Wash., 12/18/76 40 Adrian Peterson vs. Phi., 1/4/09 (td)

PUNT RETURNS

6 Anthony Carter @ N.O., 1/3/88 Punt Return Yardage 143 Anthony Carter @ N.O., 1/3/88 Longest Punt Return

84 Anthony Carter @ N.O., 1/3/88 (td) 26 Anthony Carter @ Wash., 1/17/88

Punt Return Average (3 returns) 23.8 Anthony Carter @ N.O., 1/3/88, (6-143)

5 Bobby Bryant vs. S.F., 12/27/70

7 Robert Tate @ St. L., 1/16/00

61 Clinton Jones vs. Dal., 12/25/71 58 Robert Smith vs. Chi., 1/1/95

Kickoff Return Average (3 returns) 26.5 David Palmer @ NYG., 12/27/97,

2 Bobby Bryant @ Dal., 12/30/73

2 Robert Griffith vs. Ari., 1/10/99 Interception Return Yardage

63 Bobby Bryant @ Dal., 12/30/73

Longest Interception Return (All TDs)

63 Bobby Bryant @ Dal., 12/30/73

45 Reggie Rutland, @ S.F., 1/9/88

Longest Fumble Return (All TDs)

Career Total (solos and assists)

Season Total (solos and assists)

Game Total (solos and assists)

17 Jeff Siemon vs. Oak., 1/9/77

16 Wally Hilgenberg vs. Dall., 12/28/75 16 Jeff Siemon @ Phil., 1/3/81

22 Paul Krause vs. S.F., 12/27/70

20 Nate Wright vs. StL., 12/21/74

2 John Turner vs. Atl., 1/9/83

2 Bobby Bryant vs. LA Rams, 12/26/76

2 Joey Browner vs. LA Rams, 12/26/88

KICKOFF RETURNS

Kickoff Return Yardage 151 Robert Tate @ St. L., 1/16/00

Longest Kickoff Return

(4-106)

INTERCEPTIONS

Interceptions

FUMBLES

TACKLES

129 Jeff Siemon

112 Alan Page

SACKS

Career

Season

Game

123 Wally Hilgenberg

34 Jeff Siemon, 1974

32 Joey Browner, 1987

28 Roy Winston, 1969

28 Jeff Siemon, 1976

10.5 Carl Eller (1964-78)

8.5 Alan Page (1967-78)

3.0 Bob Lurtsema, 1974

3.0 Chris Doleman, 1987

3.0 Carl Eller vs. Dall., 12/28/75 2.0 Carl Eller vs. LA Rams, 12/27/69

2.0 Carl Eller vs. LA Rams, 12/26/76 2.0 Jim Marshall @ Dall., 1/1/78

2.0 Alan Page vs. Dall., 12/25/71

2.0 Chris Doleman @ S.F., 1/9/88 2.0 Jason Fisk vs. Atl., 1/17/99

2.0 Jared Allen vs. Phi., 1/4/09

3.0 Carl Eller, 1975

7.5 Jim Marshall (1961-79)

Punt Returns

Fair Catches

Kickoff Returns

- 30 Chuck Foreman vs. Wash.
- 12/18/76 (td)
- 30 Daunte Culpepper vs. N.O., 1/6/01

PASSING

Passing Yards

- 424 Jeff George @ St.L., 1/16/00
- 331 Randall Cunningham @ S.F., 1/3/98
- 316 Daunte Culpepper @ Phi., 1/16/05 302 Daunte Culpepper vs. N.O., 1/6/01
- Pass Attempts
- 52 Warren Moon vs. Chi., 1/1/95 48 Randall Cunningham vs. Atl., 1/17/99 Pass Completions
- 29 Warren Moon vs. Chi., 1/1/95
 - 29 Randall Cunningham vs. Atl., 1/17/99 29 Jeff George @ St.L., 1/16/00
- Touchdown Passes
- - 4 Jeff George @ St.L., 1/16/00 4 Daunte Culpepper @ G.B., 1/9/05

 - 3 Fran Tarkenton vs. Wash., 12/18/76 3 Randall Cunningham @ S.F., 1/3/98

 - Randall Cunningham vs. Ari., 1/0/99
 Randall Cunningham vs. Ari., 1/10/99
 Jeff George vs. Dall., 1/9/00
 Daunte Culpepper vs. N.O., 1/6/01
- Passes Had Intercepted
- 5 Tommy Kramer @ Phil., 1/3/81
- Completion Percentage

- (Min. 15 attempts) 72.2 Rich Gannon @ S.F., 1/6/90 (13-18) 65.5 Daunte Culpepper @ G.B., 1/9/05 (19-29)
 - 64.3 Fran Tarkenton vs. Mia., 1/13/74
- (18-28) Longest Completion

Most Times Sacked

Receptions

2

Yards

Yards

Punts

PUNTING

Receiving Yards

Touchdowns Receiving 2 John Gilliam vs. Wash., 12/22/73

- 75 Joe Kapp to Gene Washington
 - vs. Clev., 1/4/70, (td) 68 Daunte Culpepper to Randy Moss
- vs. N.O., 1/6/01 (td)
- 68 Daunte Culpepper to Moe Williams,

8 Wade Wilson @ Wash., 1/17/88

11 Amp Lee vs. Chi., 1/1/95 10 Anthony Carter @ S.F., 1/9/88

227 Anthony Carter @ S.F., 1/9/88 188 Randy Moss @ St.L., 1/16/00

2 John Gilliam vs. St.L., 12/21/74

2 Cris Carter @ S.F., 1/3/98 2 Randy Moss @ St.L., 1/16/00

2 Randy Moss vs. N.O., 1/6/01

2 Randy Moss @ G.B., 1/9/05

1/9/88, (ru-30, re-227) 199 Chuck Foreman @ LA Rams, 12/26/77, (ru-118, re-81)

1/9/00. (ru-140, re-58)

COMBINED YARDAGE

278 Anthony Carter @ S.F., 1/9/88 (ru-30, re-227, rt-21)

10 Bucky Scribner @ Wash., 1/17/88

Punt Average (Min. 4 punts) 50.8 Mitch Berger vs. Atl., 1/17/99 (4-203) 2009 VIKINGS 242 TEAM GUIDE

RUSHING-RECEIVING

257 Anthony Carter @ S.F.

198 Robert Smith vs. Dal.

Sammy White vs. Wash., 12/18/76

@ G.B., 1/9/05 (td) 66 Randall Cunningham to Cris Carter

@ S.F., 1/3/98

PASS RECEIVING

TEAM PLAYOFF RECORDS

SCORING

Most Points 44 @ N.O., 1/3/88, 44-10 W Fewest Points 0 @ NYG, 1/14/01, 0-41 L **Opponent/Most Points** 49 @ St.L., 1/16/00, 37-49 L **Opponent/Fewest Points** 7 Clev., 1/4/70, 27-7 W 7 @ LA Rams, 12/26/77, 14-7 W Most Decisive Win 34 @ N.O., 1/3/88, 44-10 Most Decisive Loss 41 @ NYG, 1/14/01, 0-41 Most Points Combined 86 @ St.L., 1/16/00, 37-49 L 62 vs. Ari., 1/10/99, 41-21 W Most Points Overcome To Win Game 16 @ NYG, 12/27/97, 23-22 W 10 vs. LA Rams, 12/27/69, 23-20 W 8 vs. Atl., 1/9/83, 30-24 W

FIRST DOWNS

Most First Downs 28 @ N.O., 1/3/88 27 @ St.L., 1/16/00 Fewest First Downs 9 vs. Pitt., 1/12/75 9 @ NYG, 1/14/01 **Opponent/Most First Downs** 31 @ S.F., 1/3/98 31 @ NYG, 1/14/01 **Opponent/Fewest First Downs** 9 @ Dal., 12/30/73 9 @ N.O., 1/3/88 9 @ NYG, 1/14/01 MOST FIRST DOWNS BY: Rushing 14 @ Dal., 12/30/73 14 @ N.O., 1/3/88 Passing 20 @ St.L., 1/16/00 19 vs. Atl., 1/17/99 Penalty 4 vs. Atl., 1/9/83 FEWEST FIRST DOWNS BY: Rushing 2 vs. K.C., 1/11/70 2 vs. Oak., 1/9/77 2 @ LA Rams, 12/31/78 2 @ S.F., 1/3/98 2 @ NYG, 1/14/01 Passing 4 vs. Pitt., 1/12/75 4 @ LA Rams, 12/26/77 4 vs. Wash., 1/2/93 MOST OPP. FIRST DOWNS BY: Rushing 16 @ Dal., 12/28/96 Passing 19 @ NYG, 1/14/01 Penalty 5 @ S.F., 1/3/98 5 vs. Ari., 1/10/99 FEWEST OPP. FIRST DOWNS BY: .__ Rushing 0 @ N.O., 1/3/88 Passing 4 vs. Mia., 1/13/74 4 @ Wash., 1/17/88

TOTAL YARDS

 Most Net Yards Gained

 476 @ St. L., 1/16/00

 429 vs. N.O., 1/6/01

 417 @ N.O., 1/3/88

 Fewest Net Yards Gained

 114 @ NYG, 1/14/01

 123 vs. Pitt., 1/12/75

 Opponent/Most Net Yards Gained

 518 @ NYG, 1/14/01

 0pponent/Fewest Net Yards Gained

 149 @ N.O., 1/3/88

RUSHING

 Most Yards Rushing
 222 vs. Clev., 1/4/70

 210 @ N.O., 1/3/88
 7

 Fewest Yards Rushing
 21 vs. Pitt., 1/12/75

 Opponent/Most Yards Rushing
 255 @ Dal., 12/28/96

 Opponent/Fewest Yards Rushing
 31 @ St.L., 1/16/00

 30 @ Balt., 12/22/68
 12/22/68

PASSING

Most Net Yards Passing 389 @ St.L., 1/16/00 340 vs Chi 1/1/95 Fewest Net Yards Passing 45 @ LA Rams, 12/26/77 **Opponent/Most Net Yards Passing** 380 @ NYG, 1/14/01 **Opponent/Fewest Net Yards Passing** 63 @ Dal., 12/30/73 63 vs. Mia., 1/13/74 Most Pass Attempts 61 vs. Chi., 1/1/95 50 @ St.L., 1/16/00 Fewest Pass Attempts 10 @ LA Rams, 12/26/77 13 vs. Clev., 1/4/70 **Opponent/Most Pass Attempts** 48 vs. N.O., 1/6/01 45 vs. LA Rams, 12/26/88 **Opponent/Fewest Pass Attempts** 7 vs. Mia., 1/13/74 Most Pass Completions 33 vs. Chi., 1/1/95 29 vs. Atl., 1/17/99 29 @ St.L., 1/16/00 **Fewest Pass Completions** 5 @ LA Rams, 12/26/77 6 vs. Wash., 1/2/93 **Opponent/Most Completions** 30 vs. N.O., 1/6/01 29 @ NYG, 1/14/01 **Opponent/Fewest Completions** 6 vs. Mia., 1/13/74 Most QB Sacks 5 vs. Dal., 12/28/75 **Opponent/Most QB Sacks** 8 @ Wash., 1/17/88



Leroy Hoard tied a Vikings record with 18 points in a playoff game against Arizona on Jan. 10, 1999.

INTERCEPTIONS

 Most Passes
 Intercepted

 4
 @ Dal., 12/30/73

 4
 @ N.O., 1/3/88

 4
 @ G.B., 1/9/05

 Opponent/Most Passes Intercepted
 5

 9
 Phil., 1/3/81

PENALTIES

Most Penalties 11 vs. Chi., 1/1/95 Fewest Penalties 1 vs. S.F., 12/27/70 Opponent/Most Penalties 13 vs. Ari., 1/10/99 Opponent/Fewest Penalties 0 vs. Wash., 12/22/73 Most Yards Penalized 108 @ Phi., 1/16/05 Fewest Yards Penalized 5 vs. S.F., 12/27/70 Opponents/Most Yards Penalized 107 vs. Pitt., 1/12/75

PUNTING

 Most Punts
 10 @ Wash., 1/17/88

 Fewest Punts
 1 vs. Ari., 1/10/99

 Opponent/Most Punts
 8 ws. S.F., 12/27/70

 8 @ Dai., 11/17/8
 8 @ Wash., 1/17/88

 Opponent/Fewest Punts
 1 @ Dai., 12/28/96

 1 @ Dai., 12/28/96
 1 @ NYG, 1/14/01

 Highest Average (4 Punts)
 50.8 vs. Atl., 1/17/99

 Opponent/Highest Average (4 Punts)
 48.5 @ K.C., 1/11/70

PUNT RETURNS

 Most Punt Returns
 6
 ©
 N.O., 1/3/88

 Most Punt Return Yards
 143
 @
 N.O., 1/3/88

 Opponent/Most Punt Returns
 7
 ys. LA Rams, 12/26/76

 Opponent/Most Punt Return Yards
 109 vs. Phi. 1/4/09
 109 vs. Phi. 1/4/09

KICKOFF RETURNS

 Most Kickoff Returns
 6
 ©
 7
 7
 7
 7
 7
 7
 7
 7
 7
 7
 7
 7
 7
 7
 7
 7
 7
 7
 7
 7
 7
 7
 7
 7
 7
 7
 7
 7
 7
 7
 7
 7
 7
 7
 7
 7
 7
 7
 7
 7
 7
 7
 7
 7
 7
 7
 7
 7
 7
 7
 7
 7
 7
 7
 7
 7
 7
 7
 7
 7
 7
 7
 7
 7
 7
 7
 7
 7
 7
 7
 7
 7
 7
 7
 7
 7
 7
 7
 7
 7
 7
 7
 7
 7
 7
 7
 7
 7
 7
 7
 7
 7
 7
 7
 7
 7
 7
 7
 7
 <th7</th>

FUMBLES

 Most Fumbles
 5 vs. LA Rams, 12/29/74

 5 @ Dal., 11/178

 Most Fumbles Lost
 4 @ Dal., 12/28/96

 Opponent/Most Fumbles
 5 vs. S.F., 12/27/70

 Opponent/Most Fumbles Lost
 3 vs. S.F., 12/27/70

 3 vs. LA Rams, 12/29/74

ALL-TIME VIKINGS PLAYOFF GAMES

1968 (8-6 regular season, NFL Central Champions) Western Conference Championship at Baltimore (60,238)	19 NF at
1969 (12-2 regular season, NFL Central Champions) Western Conference Championship vs. L.A. Rams (47,900)	19 NF vs
NFL Championship vs. Cleveland (47,900)1/4/7027-7 W Super Bowl IV (New Orleans, LA) vs. Kansas City (80,562)1/11/707-23 L	19 NF at
1970 (12-2 regular season, NFC Central Champions) NFC Divisional Playoffs vs. San Francisco (46,050)12/27/7014-17 L	19 NF vs
1971 (11-3 regular season, NFC Central Champions) NFC Divisional Playoffs vs. Dallas (49,100)	19 NF at
1973 (12-2 regular season, NFC Central Champions) NFC Divisional Playoffs vs. Washington (46,409) NFC Championship Game at Dallas (60,272) Super Bowl VIII (Houston, TX) vs. Miami (68,142)	19 NF at NF at 19
1974 (10-4 regular season, NFC Central Champions) NFC Divisional Playoffs vs. St. Louis (44,626) NFC Championship Game vs. LA. Rams (47,404) 2/29/74 Super Bowl IX (New Orleans, LA) vs. Pittsburgh (80,997) 1/12/75 6-16 L	NF VS NF VS 19 NF VS
1975 (12-2 regular season, NFC Central Champions) NFC Divisional Playoffs vs. Dallas (46,425)12/28/75	NF @ 20
1976 (11-2-1 regular season, NFC Central Champions) NFC Divisional Playoffs vs. Washington (47,221) NFC Championship Game vs. LA. Rams (47,191) Super Bowl XI(Pasadena, CA) vs. Oakland (103,438) 1/9/77	NF VS NF @ 20 NF @
1977 (9-5 regular season, NFC Central Champions) NFC Divisional Playoffs at LA. Rams (62,538) NFC Championship Game at Dallas (61,968) 1/1/78	00 NF
1978 (8-7-1 regular season, NFC Central Champions) NFC Divisional Playoffs at L.A. Rams (69,631)12/31/7810-34 L	
1980 (9-7 regular season, NFC Central Champions) NFC Divisional Playoffs at Philadelphia (68,434)1/3/81	
1982 (5-4 regular season, strike-shortened season) NFC First-Round Playoffs vs. Atlanta (60,560) MFC Second-Round Playoffs at Washington (54, 593)	
1987 (8-7 regular season, NFC Central runner-up) NFC First-Round Playoffs at New Orleans (68,127)	
1988 (11-5 regular season, NFC Central runner-up) NFC First-Round Playoffs vs. L.A. Rams (57,666)	O S G S G M M

1989 (10-6 regular season, NFC Central Champions)
NFC Divisional Playoffs
at San Francisco (64,585)1/6/9013-41 L
1992 (11-5 regular season, NFC Central Champions)
NFC First-Round Playoffs
vs. Washington (57,353)1/2/93
1993 (9-7 regular season, NFC Central runner-up)
NFC First-Round Playoffs
at N.Y. Giants (75,089)1/9/9410-17 L
1994 (10-6 regular season, NFC Central Champions)
NFC First-Round Playoffs
vs. Chicago (60,347) 1/1/95 18-35 L
1996 (9-7 regular season, NFC Central runner-up)
NFC First-Round Playoffs
at Dallas (64,682) 12/28/96 15-40 L
1997 (9-7 regular season, NFC Central 4th place) NFC First-Round Playoffs
at N.Y. Giants (77,710)12/27/9723-22 W
NFC Divisional Playoffs
at San Francisco (65,018)1/3/9822-38 L
1998 (15-1 regular season, NFC Central Champions)
NFC Divisional Playoffs
vs. Arizona (63, 760)1/10/9941-21 W NFC Championship
vs. Atlanta (64,060)1/17/9927-30 L (OT)
1999 (10-6 regular season, NFC Central runner-up) NFC First-Round Playoffs
vs. Dallas (64,056)
NFC Divisional Playoffs @ St. Louis (66,194)1/16/00
@ St. Louis (00,194)
2000 (11-5 regular season, NFC Central Champions)
NFC Divisional Playoffs vs. New Orleans (63,881)1/6/0134-16 W
NFC Championship
@ NY Giants (79,310)0-41 L
2004 (8-8 regular season, NFC North runner-up)
NFC First-Round Playoffs
@ Green Bay (71,075)1/9/05
NFC Divisional Playoffs @ Philadelphia (67,222)1/16/0514-27 L
@ Filiadelphia (07,222)
2008 (10-6 regular season, NFC North Champions)
NFC First-Round Playoffs vs. Philadelphia (61,746)1/4/091/4/09
vs. + filladelpfila (01,740)

ALL TIME PLAYOFF GAMES BY FRANCHISE						
Team	Total Games	W-L				
Dallas		32-24				
Pittsburgh		31-19				
N.Y. Giants		20-24				
Oakland	43	25-18				
St. Louis/Los Angeles	Rams43	19-24				
MINNESOTA	43	18-25				
San Francisco		25-17				
Green Bay	40	25-15				
	40					
	40					



HISTORY

VIKINGS LORE

FRANCHISE FOUNDED — Minnesota was granted an NFL franchise at the league owners' meetings in Miami on Jan. 28, 1960. The tam began play in 1961. The founding group consisted of Max Winter, E. William Boyer, H.P. Skoglund, Ole Haugsrud and Bernard H. Ridder, Jr.

ROSE NAMED GENERAL MANAGER — In late summer, 1960, former Los Angeles Rams Public Relations Director Bert Rose was named the team's first General Manager.

TEAM NICKNAMED — In one of his first moves with the team, Bert Rose recommended the nickname Vikings' to the Board of Directors. The name was selected because it represented both an aggressive person with the will to win and the Nordic tradition in the ontherm Midwest.



Norm Van Brocklin (center) was named the Vikings first head coach prior to the 1961 inaugural season.

FIRST HEAD COACH — Norm Van Brocklin was selected as the first head coach in franchise history. He retired as a player in 1960 after 12 seasons in the NFL as a Hall of Fame QB.

FIRST COLLEGE DRAFT — On Dec. 27, 1960, RB Tommy Mason of Tulane was taken with the 1st overall choice and the first-ever draft pick utilized by the Vikings. Also selected that year were OB Fran Tarkenton (3rd round) and DB Ed Sharockman (5th round).

EXPANSION DRAFT — Following the 1960 season, the Vikings were allowed to select 3 players from the roster of each team after each team was allowed to protect 30 of their 38 players. Dallas was exempt from this process. Among the players selected were OL Grady Alderman (Detroit) and RB Hugh McElhenny (San Franciso).

ASSIGNED CONFERENCE — On April 12, 1961, the NFL assigned the Vikings to the Western Conference. Minnesota joined Baltimore, Chicago, Detroit, Green Bay, Los Angeles and San Francisco in the conference.

FIRST GAME — In the first game in franchise history, the Vikings played the Dallas Cowboys in a preseason game in Sioux Falls, SD, on Aug. 5, 1961. The Cowboys defeated the Vikings, 38-13.

FIRST HOME GAME — The Minnesota Vikings played the Los Angeles Rams in preseason action at Metropolitan Stadium in Bloomington, MN, on Sept. 10, 1961, the team's first game in the Twin Cities. The Rams defeated the Vikings, 21-17.

FIRST REGULAR-SEASON GAME — In a stunning upset, the Vikings defeated the Chicago Bears, 37-13, at Metropolitan Stadium in the Vikings' first NR- regular-season game on Sept. 17, 1961. Kicker Mike Mercer scored the first points in team history with a 12-yard field goal. BOS Schneiker scored the team's first touchdown on a 14-yard pass from Fran Tarkenton. In his NFL debut Tarkenton came off the bench to complete 7-0f-23 passes for 250 yards and 4 touchdowns. FIRST PRO BOWLERS — On Jan. 14, 1962, RB Hugh McElhenny and WR Jerry Reichow became the first Vikings to compete in the Pro Bowl. They were part of the Western Conference All-Stars who beat the Eastern Conference squad, 31-30, at the Los Angeles Coliseum.

FIRST ALL-PRO — In 1963 RB Tommy Mason, who was the team's first ever draft choice, was the first Vikings player to earn All-Pro recognition. He was a consensus pick after rushing for 763 yards and 7 touchdowns on 166 carries (4.6 avg.).

FINKS HIRED — In September, 1964, Jim Finks was named the team's second general manager, succeeding Bert Rose, who resigned in June, 1964. Finks previously had served as general manager for Calgary of the Canadian Football League for 7 years.

FIRST WINNING SEASON — Minnesota won its final 3 regular-season games in 1964 to achieve the first winning season in team history with an 8-5-1 record. The Vikings tied for 2nd in the NFL Western Conference behind Battimore.

MET EXPANDED — A new grandstand was constructed on the east side of Metropolitan Stadium that increased capacity from 41,200 to 47,200. The new seats were formally dedicated on Aug. 20, 1965, when Minnesota played Philadelphia in a preseason game.

NFL RE-ALIGNED — On Dec. 2, 1966, Minnesota, Chicago, Detroit and Green Bay were chosen to make up the newly-formed Central Division of the Western Conference of the NFL.

VAN BROCKLIN RESIGNS — After compiling a 29-51-4 record while leading the Vikings in their first six years of existence, Head Coach Norm Van Brocklin resigned in February, 1967. His best season was 1964, when he led the team to a tie for 2nd place in the NFL Western Conference with an 8-5-1 record.

TARKENTON TRADED — On March 7, 1967, OB Fran Tarkenton is traded to the NY Giants for a 1st and 2ndround choice in 1967, a 1st-round choice in 68 and a 2nd-round choice in '69. With the picks Minnesota selected Clinton Jones and Bob Grim in '67, Ron Yary in '68 and Ed White in '69.

GRANT NAMED HEAD COACH — Bud Grant was named the second head coach in Vikings history on March 10, 1967. He came to Minnesota after leading the Winnipeg Blue Bombers to 4 Grey Cup Championships in 10 years as head coach.

FIRST DIVISION TITLE — On Dec. 15, 1968 the Vikings defeated the Philadelphia Eagles, 24-17, at Franklin Field then retired to the dressing room to listen to the Chicago-Green Bay game on the radio. Minnesota needed the Bears to lose to clinch the Vikings' 1st Division title. Chicago tried to rally from a 28-10 4th quarter deficit but eventually fell 28-17.

FIRST PLAYOFF GAME — On Dec. 22, 1968, in the first playoff game in franchise history, the Colts defaetd the Vikings 24-14, in the Western Conference Championship Game at Baltimore's Memorial Stadium. Minnesota trailed 21-0 in the 4th quarter but a late raily fell short.

SECOND DIVISION TITLE — On Nov. 27, 1969, the Vikings shut out Detroit, 27-0, at Tiger Stadium to clinch the franchise's 2nd division title. The victory over the Lions was the 10th of a 12-game win streak, the longest in the NFL in 35 years. Minnesota finished the season with the NFL's best record (12-2) of '69.

FIRST PLAYOFF WIN — On Dec. 27, 1989, in the first NFL playoff game in Minnesota, the Vikings came from behind to defeat the LA Rams, 23-20, in the Western Conference Championship Game. Minnesota overcame deficits of 17-7 at halftime and 20-14 in the 4th quarter for the franchise's 1st postseason win.

FIRST NFL CHAMPIONSHIP GAME — The Vikings defeated the Browns, 27-7, in the NFL Championship Game on Jan. 4, 1970, at Metropolitan Stadium. Minnesota became the 1st modern NFL expansion team to win an NFL Championship Game. The Vikings dominated the game, leading 27-0 at one point.

FIRST SUPER BOWL — On Jan. 11, 1970, the Vikings lost to Kansas City, 23-7, in Super Bowl IV at Tulane Stadium in New Orleans. Not only was the game the 1st Super Bowl in franchise history, but it was the 1st Super Bowl played by a modern expansion team.

THIRD DIVISION TITLE — On Dec. 5, 1970, the Vikings defeated the Bears, 16-13, at Metropolitan Stadium to clinch their 3rd straight divisional playoff game but lost, 17-14. For the 2nd consecutive season, the Vikings had the league's best record with a 12-2 mark.

FOURTH DIVISION TITLE — On Dec. 11, 1971, the Vikings defeated the Lions, 29-10, at Metropolitan Stadium to clinch their 4th straight division title. Minnesota finished the year with an 11-3 mark, which tied Dallas for the league's best record in '71. The Vikings lost to the eventual Super Bowl champion Cowboys, 20-12, in a divisional playoff game at Metropolita Stadium.

PAGE NAMED NFL'S MVP — In 1971 Alan Page became the first defensive player to be named the Most Valuable Player of the National Football League by the Associated Press. Page headed a Vikings defense that held opponents to fewer than 10 points a



The Vikings played the Kansas City Chiefs in Super Bowl IV, the last Super Bowl before the AFL-NFL merger in 1970.





Bud Grant coached the Vikings to 4 Super Bowls and was inducted to the Pro Football Hall of Fame in 1994.

game to lead the league in scoring defense for the 3rd consecutive year.

VIKINGS RE-ACQUIRE TARKENTON — In 1972 the Vikings traded Norm Snead, Bob Grim, Vince Clements and a 1st-round choice in '72 and '73 to the NY Giants for Fran Tarkenton.

BOYER DIES — In 1972 E. William Boyer passed away. He was one of the prime forces in the drive to bring an NFL franchise to Minnesota. Boyer was president of the Vikings from 1960-64 and sat on the Board of Directors for the first 12 years of the team's existence. He was replaced on the team's Board of Directors by his son-in-law Jack Steele.

FIFTH DIVISION TITLE — The Vikings began the '73 season with 9 straight victories and clinched the NFC Central championship before they even lost a game. Minnesota clinched the division crown by defeating Detroit, 28-7, at Metropolitan Stadium on Nov. 11, 1973. The Vikings finished with a 12-2 mark, which tied for the best record in the league that year.

SECOND SUPER BOWL — On Jan. 13, 1974, the Vikings played in the 2nd Super Bowl in franchise history against the Maim Jolphins at Rice Stadium in Houston, TX. The Dolphins prevailed, 24-7. Minnesota earned the trip to Super Bowl VIII by defeating Dallas, 27-10, in the NFC Championship game.

FINKS RESIGNS — After the 1973 season, Executive Vice President and General Manager Jim Finks resigned. Under Finks, who was hired in 1964, the Vikings won 5 division titles and appeared in 2 Super Bowls. He also hired Bud Grant as head coach in '67.

SIXTH DIVISION TITLE — On Dec. 1, 1974, the Vikings clinched the NFC Central crown by defeating the Saints, 29-9, at Metropolitan Stadium, while the Packers lost, 36-14, at Philadelphia. Minnesota tied for the best record in the NFC with a 10-4 mark.

THIRD SUPER BOWL — The Vikings played in their 2nd straight Super Bowl, losing to the Pittsburgh Steelers, 16-6, at Tulane Stadium in New Orleans on Jan. 12, 1975. Minnesota earned a trip to Super Bowl IX by defeating the Los Angeles Rams, 14-10, at Metropolitan Stadium on Dec. 29, 1974.

FRONT OFFICE CHANGES — In the spring of 1975, Max Winter, one of the team's founders and its president since 1965, took over active management of the franchise. In addition, Mike Lynn, who was hired as an assistant to the president on Aug. 15, 1974, was named the team's general manager.

SEVENTH DIVISION TITLE — The Vikings clinched their 3rd straight NFC Central title and their 7th division championship in 8 years on Thanksgiving Day Nov. 27, 1975, when the Lions lost to the Rams, 20-0. Minnesota won 10 consecutive games to start the season and finished the year with the best record (12-2) in the NL. The Vikings were upset, 17-14, in the divisional playoffs at Metropolitan Stadium on Dec. 28, 1975, when the Dallas Cowboy's scored on a last minute 50-year touchdown pass.

TARKENTON NAMED LEAGUE MVP — Quarterback Fran Tarkenton was named the NFL's Most Valuable Player for 1975 atter leading the Vikings to the league's best record (12-2). He led the NFC and finished 2nd in the NFL in passing with a 91.7 rating. He completed 273-of-425 passes for 2,994 yards and 25 TDs with 13 INTs.

HAUGSRUD DIES — Ole Haugsrud passed away in March, 1976. He was one of the prime forces in the drive to bring an NE. franchise to Minnesota. Haugsrud sat on the Board of Directors for 16 years of the team's existence. He was replaced on the team's Board of Directors by his widow Margaret Haugsrud.

EIGHTH DIVISION TITLE — The Vikings clinched their 4th consecutive NFC Central championship and their 8th division title in 9 years by defauting the Packers, 17-10, at Milwaukee County Stadium on Nov. 21, 1976. Minnesota finished the season with the best record in the NFC at 11-2-1.

FOURTH SUPER BOWL — The Vikings played in their 3rd Super Bowl in 4 years against the Oakland Raiders at the Rose Bowl in Pasadena, CA, on Jan. 9, 1977. Minnesota lost, 32-14. The Vikings earned a trip to Super Bowl XI by defeating the Rams, 24-13, at Metropolitan Stadium on Dec. 26, 1976, in what ended up being the last Vikings playoff game at the Met.

KAPLAN NAMED TO BOARD — In 1977 team attorney Sheldon Kaplan was named to the Vikings Board of Directors. He replaced Bernard H. Ridder, Jr., who was one of the team's 5 founders.

NINTH DIVISION TITLE — The Vikings clinched the NFC Central crown on the season's final weekend by defeating the Lions, 30-21, in Detroit on Dec. 17, 1977. Minnesota wrapped up its 5th straight NFC central title and its 9th division crown in 10 seasons.

FOURTH NFC CHAMPIONSHIP GAME — On Jan. 1, 1978 the Vikings played Dallas in their 4th NFC Championship Game in 5 years at Texas Stadium. Minnesota lost 23-6 to the Super Bowl champs.

CHANGES ON BOARD — John Skoglund and Vikings General Manager Mike Lynn were named to the team's Board of Directors replacing Margaret Haugsrud and H.P. Skoglund, who was one of the team's founders. Haugsrud joined the board in 1976, replacing her husband Ole, who passed away.

10TH DIVISION TITLE — Despite losing in the regularseason finale to the Raiders, 27-20, on Dec: 71, 1978, at Oakland-Alameda County Coliseum, the Vikings captured the NFC Central tile when the Packers, who payed at the same time as Minnesota, lost to the Rams, 31-14, at the LA Coliseum. It was the Vikings' 6th straight NFC Central crown and their 10th division championship in 11 years.

METRODOME GROUND BREAKING — In December, 1979, ground was broken for construction of the Hubert H. Humphrey. Metrodome in downwin Minneapolis. The stadium, which will house both the Vikings and Twins, was scheduled to open in April, 1982.

11TH DIVISION TITLE — Minnesota clinched its 7th NFC Central title in 8 years by defeating the Browns, 28-23, at Met Stadium on Dec. 14, 1980. It also was the Vikings' 11th division title in 13 seasons. Minnesota lost to the NFC Champion Eagles, 31-16, at Veterans Stadium on Jan. 3, 1981 in the divisional playoffs.

WINTER PARK OPENS — On May 15, 1981, the Vikings moved into a new facility in Eden Prairie that houses the team's offices, locker room and practice

2009 VIKINGS 247 TEAM GUIDE

fields. The complex was named "Winter Park" after Max Winter, one of the Vikings founders who served as the team's president from 1965-87.

FAREWELL MET — On Dec. 20, 1981, the Vikings hosted the Chiefs in Minnesota's final game at Metropolitan Stadium. The Vikings lost, 10-6. The final politis at the stadium were scored on a 33-yard field goal by Minnesota kicker Rick Danneier. The last Vikings touchdown at Met Stadium was scored on a 6-yard run by Ted Brown against Green Bay on Nov. 29, 1981.

METRODOME OPENS — The Vikings played their 1st game at the Metrodome in a preseason matchup against Seattle on Aug. 21, 1982. Minnesota prevailed, 7-3. The 1st touchdown in the new facility was scored by Joe Senser on an 11-yard pass from Tommy Kramer. The 1st regular-season game in the Metrodome was the 1982 opener on September 12, when the Vikings defated Tampa Bay, 17-10. Rickey Young scored the 1st regular-season touchdown in the facility on a 3-yard run in the 2nd quarter.

12TH PLAYOFF APPEARANCE — In a strike-shortened 9-game 1982 season, the Vikings won 3-of-their-last-4 regular-season games to earn a post-season berth.

FIRST DOME PLAYOFF GAME — On Jan. 9, 1983, the Vikings defeated Atlanta, 30-24, in a 1st-round game that was the 1st playoff matchung in the Metrodome. Minnesota lost to the eventual Super Bowl Champion Redskins, 21-7, in the NFC semi-finals at RFK Stadium on Jan. 15, 1983.

GRANT RETIRES — On Jan. 27, 1984, Bud Grant retired as Head Coach of the Vikings. In 17 seasons Grant led Minnesota to 12 playoff appearances, 11 division titles and 4 Super Bowls. His career regularseason record was 151-87-5 (.632).

STECKEL HIRED — Les Steckel, who was an offensive assistant with the Vikings for 5 seasons, was named the 3rd head coach in franchise history on Jan. 29, 1984. Steckel, who came to the Vikings in 1979 after working as an assistant with the 49ers, was the youngest head coach in the NFL in 784 at age 38.

GRANT RETURNS — On Dec. 18, 1984, Bud Grant was re-hired as head coach. He replaced Les Steckel who guided the team in 1984 after Grant retired following the 1983 season.

GRANT RE-RETIRES — On Jan. 6, 1986 following the 1985 season, Bud Grant retired as head coach of the Vikings. He originally retired after the 1983 season but returned in '85. At the time of his retirement he was the 6th winningest coach in NFL history with 168 career wins, including playoffs. In 18 seasons he led the team to a 158-965 regular-season record.



Vikings LB Wally Hilgenberg was a rock-solid part of the Vikings glory days defense, playing 157 games during his 12-year career.

BURNS HIRED — Longtime Vikings assistant coach Jerry Burns was named the 4th head coach in team history on Jan. 7, 1986. He served as the Vikings offensive coordinator from 1968-85, when the team won 11 division titles and played in 4 Super Bowls.

TARKENTON ENSHRINED — On Aug. 2, 1986, Fran Tarkenton became the 1st player who spent the majority of his career with the Vikings to be inducted into the Pro Football Hall of Fame. He retired following the 1978 season with NFL career records for passing yards (47,003), completions; (3,866) and touchdown passes (342). He led the team to 6 NFC Central titles, 4 NFC Championship Games and 3 Super Bowls.

13TH PLAYOFF APPEARANCE — Despite a strike replacement unit that sadiled the Vikings with 3 losses, the team made the playoffs as a wild-card entrant with an 8-7 record in 1987. It was the team's 1st postseason appearance under Jerry Burns, who was in his 2nd season as the Vikings head coach.

FIFTH NFC CHAMPIONSHIP GAME — The Vikings played the Redskins in the NFC Championship Game on Jan. 71, 1988, at RFK Stadium. Trailing 17-10, the Vikings drove to the Redskins' 6-yard line with a little over a minute left in the game but failed to get the ball into the end zone. Minnesotu upset New Orlaans, 44-10, at the Superdome and San Francisco, 36-24, at Candiestick Park in the first 2 rounds of the playoffs to earn a trip to the conference title game.

BOARD ADDS MEMBERS — Four people were added to the Vikings Board of Directors in 1988. Joining Max Winter, John Skoglund, Jack Steele, Sheldon Kaplan and Mike Lynn were Wheelock Whitney, Jaye Dyer, Irwin Jacobs and Carl Pohlad.

PAGE ENSHRINED — On July 30, 1988, Alan Page became the 2nd player who spent the majority of his career with he Vikings to be inducted into the Pro Football Hall of Fame. Drafted by Minnesota in the 1st round in 1967, Page made the Pro Bowl 9 times. In 1971 he became the 1st defensive player to be named the NFL's Most Valuable Player by Associated Press. Page played on teams that won 10 NFC Central titles and played in 4 Super Bowls.

14TH PLAYOFF APPEARANCE — The Vikings won 6-of-their-last-7 games in 1988 to earm a wild-card berth into the playoffs. Minnesota finished with an 11-5 record then defeated the Rams, 28-17, on December 26 in a firstround playoff game at the Metrodome. The Vikings fell the following week to eventual Super Bowl winner San Francisco at Candlestick Park.

REMAINING FOUNDER LEAVES BOARD — In 1989, Max Winter, the last of the original 5 Vikings' founders on the team's Board of Directors, left the board. He also served as the team's president from 1965-87. He was replaced on the board by Gerald Schwalbach.

WALKER ACQUIRED — On Oct. 12, 1989, the Vikings acquired Herschel Walker from Dallas for Issiac Holt, David Howard, Darrin Nelson, Jeses Solomon, Alex Stewart, a 1st-round choice in 1992, conditional 1stround choices in 1990 and '91, conditional 2nd-round choices in 1990. Yel and '92, and a conditional 3rdround choice in 1992. The final result of the trade gave the Vikings Walker, a 3rd (Mike Jones), 5th (Reggie Thornton) and 10th-round choice (Pat Newman) in 1990 and a 3rd-round choice in 1991 (Jake Reed), while Dallas received all 5 players, a 1st, 2nd and 6th-round choice in 1990, a 1st and 2nd-round choice in 1991 and 1st, 2nd and 3rd-round choice in 1992.

12TH DIVISION TITLE — The Vikings captured their 12th division title since 1968 by detailing the Cincinnati Bengals, 29-21, at the Metrodome in a Monday night game on Christmas Day in 1988. It also was Minnesota's 15th postseason appearance in the past 22 years. The Vikings finished the season with a 10-6 record but tost to eventual Super Bowl Champion San Francisco, 41-13, at Candlestick Park in the divisional playoffs on Jan. 6, 1990. HEADRICK NAMED TEAM PRESIDENT — On Jan. 1, 1991, Roger Headrick became president and CEO of the Vikings. He replaced Milks Lynn as the person in charge of day-to-day operations of the club. In addition Headrick and Philip Maas replaced Jack Steele and Sheldon Kaplan on the board of directors.

BURNS RETIRES — On Dec. 3, 1991, Jerry Burns announced his retirement. In 6 seasons as Head Coach of the Vikings, Burns compiled a career record of 52-43 (.547). He also led Minnesota to 3 playoff appearances, including a division title and an NFC Championship Game.

CHANGES ON BOARD — On Dec. 16, 1991, the team's ownership structure was reorganized. Iwin Jacobs and Carl Pohlad sold their shares to a group consisting of Vikings President/CEO Roger Headrick, John Skoglund, Jaye Dyer, Philip Maas, Mike Lynn, Whelock Whitney, James Binger, Bud Grossman, Eizabeth MacMillan and Carol Sperry.

GREEN NAMED HEAD COACH — On Jan. 10, 1992, Dennis Green was named the 5th Head Coach in team history. He came to Minnesota after turning around a struggling Stanford University football program as head coach there from 1989-91.

13TH DIVISION TITLE — On Dec. 20, 1992 the Vikings defeated the Steelers, 6-3, at Three Rivers Stadium to earn the franchise's 13th division title. It also was Minnesota's 16th playoff season since 1968. Dennis Green also posted the most victories (11) and the 1st division title by a 1st-year head coach in team history. The Vikings lost to the defending Super Bowl champion Redskins, 24-7, in a 1st-round playoff game at the Metrodome on Jan. 2, 1993.

17TH PLAYOFF APPEARANCE — For the first time since 1974, the Vikings won their final 3 regularseason games to earn a Wild-Card playoff berth. It was the team's 17th postseason appearance since 1968. Minnesota lost to the Giants, 17-10, in Giants Stadium in a first-round playoff game on Jan 9, 1994.

MOON ACQUIRED — On April 14, 1994 the Vikings traded a 4th-round draft choice in 1994 and a 3rdround draft choice in 1995 to the Houston Oilers for quarterback Warren Moon, who has thrown for more yardage and buchdowns as a professional than any other player. He set team season records for passing yards (4,264) in '94 and for completions (377) and touchdown passe (33) in '95.

GRANT ENSHRINED — On July 30, 1994, Bud Crant was inducted into the Pro Football Hall of Fame. He coached the Vikings from 1967-83 then again in 85. During his tenure Minnesota made the playoffs 12 times, won 11 division tittles and played in 4 Super Bowls. Grant was the first person to be elected to the Pro Football Hall of Fame and the Canadian Football League Hall of Fame.

14TH DIVISION TITLE — On the final day of the 1994 regular season, the Vikings defeated the 49ers, 21-14, in a Monday night game to earn their 2nd NFC Central tile in 3 seasons and their 3rd straight playoft berth. It also was Minnesota's 14th division title and 18th postseason appearance since 1968. Dennis Green became only the 7th NFL coach to lead his team to the playoffs in his first 3 seasons.

FINKS ENSHRINED — Former Vikings General Manager Jim Finks was inducted into the Pro Football Hall of Fame on July 25, 1995. During his decade with Minnesota, the team won 5 division titles and appeared in 2 Super Bowls. Finks passed away on May 8, 1994, and was inducted posthumously, represented by his family.

WINTER PASSES AWAY — Max Winter, who served as the owner and President of the Vikings from 1965-87, pased away on July 26, 1996. He was one of the prime forces bringing an NEL franchise to Minnesota and was a big factor in the building of the Metrodome and dtratching Super Bowl XXVI to the Twin Cities.



Randall Cunningham led the Vikings to a team-record 15 wins and one of the greatest offensive seasons in NFL history in 1998.

19TH PLAYDFF APPEARANCE — On D.ec. 15, 1996, the Vikings defeated the Buccaneers, 21-10, in the Metrodome. After a Washington loss to Arzona later that day, Minnesota was guaranteed a playoff berth for the 19th time since 1988 and the 4th in 5 seasons under Dennis Green. The Vikings lost, 40-15, to the Dallas Cowboys in a first-round game at Texas Stadium on Dec. 28, 1996.

2011 PLAYOFF APPEARANCE — On Dec. 21, 1997, the Vikings beat the Colts in the regular season finale to reach the playoffs for the 2011 time in team history and the 5th time in 6 seasons under Dennis Green. The Vikings went on the road and came beak from 16 points down to defeat the NY Giants 23-22 at the Meadowlands on Dec. 27, 1997. It was the biggest comeback win in team playoff history and the 5th biggest postseason comeback in NFL history. The following week the Vikings lost, 38-22, to the San Francisco 49ers at 3Com Park in the Divisional Playoffs on Jan. 3, 1998.

KRAUSE ENSHRINED — On August 1, 1998, Paul Krause was inducted into the Pro Football Hall of Fame. Krause played free safety with the Vikings from 1968-79 and the Redskins from 1964-67. He holds the NFL record for career interceptions with 61. Krause was selected to 8 Pro Bowls in hit 51-year career.

BOARD AGREES TO SELL — On July 3, 1998, The Minnesota Vikings 10 owners voted unanimously to accept the bid of Texas businessman B.J. "Red" McCombs to purchase the Vikings.

NFL APPROVES McCOMBS — On July 28, 1998, the NFL owners unanimously approved Red McCombs' purchase of the Vikings, finalizing the change of ownership from the 10 previous owners to sole ownership by McCombs.

GREEN CONTRACT EXTENDED — Head Coach Dennis Green received a 3-year contract extension on September 5, the day before the 1998 opener vs. Tampa Bay.

VIKINGS 15 WINS BEST IN TEAM HISTORY — The Vikings won their 15th NFC Central Division tile in 1998 and became only the 3rd team in NFL history to go 15-1 through the regular season with their 26-16 win at Tennessee in the regular-season finale. The Vikings also established a new NFL scoring record with 556 points, breaking the old mark of 541 set by the 1983 Washington Redskins.

SIXTH NFC CHAMPIONSHIP GAME — The Vikings hosted Atlanta in the 6th NFC Championship game in franchise history with a berth in Super Bowl XXXIII on the line. The teams played to a 27-27 deadlock during regulation, forcing the game into overtime where the Falcons claimed a 30-27 win. It was the first NFC Championship game played in the Metrodome.

HISTORY

22ND PLAYOFF APPEARANCE — The Vikings turned their 1999 season around, winning eight of the final 10 games to finish 10-6 and host a 1st-round playoff game vs. Dallas. Robert Smith set a team post-season record with 140 rushing yards in the 27-10 win over the Cowboys. The Vikings fell 49-37 to eventual Super Bowl XXXIV champion SL Louis in the Divisional Round at the TWA Dome.

CARTER NAMED MAN OF THE YEAR — Cris Carter was honored as the first recipient of the Walter Payton NFL Man of the Year Award for civic involvement, charity work and displaying high character on January 29, 2000, in a ceremony during Super Bowl week in Atlanta. The award was re-named atter Payton, a Hall of Fame running back who died in 1999.

SMITH BREAKS TEAM RUSHING RECORD — Robert Smith surpassed Chuck Foreman's 20-year-old career rushing record in the team's 28-16 win at Chicago (10/15/00). Smith ended his career with 6,818 yards. He also established a new team record with 1,521 rushing yards on the season and holds the team record with 29 career 100-yard games.

40th ANNIVERSARY TEAM ANNOUNCED — The Vikings celebrated their 40th season of NFL football in 2000, highlighted by a luncheon on November 30 to introduce the Vikings 40th Anniversary Team. That night the Vikings topped Detroit 24-17 and Cris Carter caught his 1,000th pass on a 4-yard TD from Daunte Culpepper. Carter was only the 2nd player in NFL history to record 1,000 career receiptions.

15TH DIVISION TITLE — The Vikings overcame every critic's expectations in 2000 to post an 11-5 regularseason record, win the franchise's 15th NFC Central title and made the 23rd playoff appearance in team history, ending in the 7th NFC Championship game at Giants Stadium.

YARY ENSHRINED — On August 4, 2000, Ron Yary was enshrined in the Pro Football Hall of Fame. Yary played 14 seasons with Minnesota and played in 4 Super Bowls and 7 Pro Bowls during his career.

TICE REPLACES GREEN — On January 4, 2002, Mike Tree replaced Dennis Green on the sideline for the Vikings. Tice coached the 2001 regular season finale a Baltimore. Green assembled a 97-62 regular season record at the helm of the Vikings. Green led the team to 4 NFC Central Division titles and twice played in the NFC Championship game. Green's teams made the playoffs in 80 this 10 seasons.

TICE NAMED HEAD COACH — On January 10, 2002 Mike Tice was named the 6th Head Coach in Vikings history. Tice is the 3rd of the 6 Vikings Head Coaches to be promoted from within the team's coaching ranks but is the 1st Head Coach to have played for the Vikings.

NFL RE-ALIGNS — The 2002 season marked the re-alignment of the NFL as the League expanded to 32 teams when the Houston Texans joined as an expansion franchise. The NFL re-aligned into 8 divisions of 4 teams each. The Vilkars moved into the newly-formed NFC North after years in the NFC Central.

VIKINGS LEAD NFL IN RUSHING - The 2002 Vikings led the NFL in rushing for the first time in team history with 2,507 yards for the season, an average of 156.7 yards per game. Second-year RB Michael Bennett ranked 2nd in team history with 1,296 rushing yards and earned a berth in the Pro Bowl. The Vikings set team records for rushing TDs (26), average per carry (5.3) and total first downs (350). The team also established an NFL mark by becoming the 1st team to make a successful 2-point conversion to win a game when Daunte Culpepper scored on a 2-point run with :05 remaining in the game to give the Vikings a 32-31 win at New Orleans on December 15, 2002, Culpepper proved to be a dangerous runner himself in 2002, setting team records for attempts (106), yards (609) and rushing TDs (10) by a QB.

VIKINGS OFFENSE RANKS #1 - The 2003 Vikings

became the 1st squad in franchise history to finish the season with the #1 ranked offense in the NFL, averaging 393.4 yards per game and scoring an average of 26.0 points per game.

ELLER ENSHRINED — On August 8, 2004, Carl Eller was enshrined in the Pro Football Hall of Fame. Eller, the Vikings career sacks leader, was a member of the vaunted Purple People Eaters defense.

WILF FAMILY TAKES OWNERSHIP — An investment group led by brothers Zygmunt and Mark Wilf were unanimously approved as the new owners of the Vikings by their fellow NFL owners on May 25, 2005. The Wilfs, owners of a real estate development company in New Jersey, took ownership in mid-June from former owner Red McCombs, who had owned the club since 1998. Johning the Wilfs ownership group is cousin Leonard Wilf, Reggie Fowler, David Mandelbaum and Alan Landis.

CHILDRESS TAKES THE HELM — The Vikings named Brad Childress the 7th head coach in the history of the franchise on January 6, 2006. Childress comes to the Vikings after seven seasons with the Philadelphia Eagles, spending the 2002-05 seasons as offensive coordinator. The Eagles won NFC East titles in 2001, '02, '03 and '04 and represented the NFC in Super Bowl XXXIX against New England. During his tenure with the Eagles, Childress was instrumental in the development of 5-time Pro Bowl selection OB Donovan McKlabb. Childress began his coaching career at the University of Illinois from 1978-84 and tutored the Wisconsin Badgers offense from 1991-88.

VIKINGS UNVEIL NEW UNIFORMS — The franchise made the most dramatic change to its uniforms in the history of the team during the 2006 offseason. The team unveiled the new uniforms before an enthusiastic crowd at Mall of America on April 27, 2006.

VIKINGS SEND 4 LINEMEN TO PRO BOWL — The 2006 Vikings strong play along the defensive and offensive lines was recognized league-wide as C Matt Birk, G Steve Hutchinson, DT Kevin Williams and DT Pat Williams all earned Pro Bowl honors.

ROOKIE RUNS TO RECORDS — In only his 5th NFL game, rookie RB Adrian Peterson broke the team record for rushing yards in a game with 224 at Chicago (10/14/07). Three weeks later he topped that by setting the NFL single-game rushing record with 296 yards vs. San Diego (11/4/07). He went on to lead the NFC in rushing with 1,341 yards, was named All-Pro, NFL Offensive Rookie of the Year, started in the Pro Bowl and took home game MVP honors.

SOLID 7 EARN PRO BOWL TRIPS — The Vikings sent 7 players to Hawaii for the Pro Bowl, the most to earn the honor since the 2000 season. The team was represented by C Matt Birk, G Steve Hutchinson, S Darren Sharper, FB Tony Richardson, DT Kevin Williams, DT Pat Williams and RB Adrian Peterson. BLOCKBUSTER TRADE LANDS ALLEN — The Vikings struck a deal with Kansas City to trade 2007 NFL sack leader DE Jared Allen to the club for the Vikings 1stround (#17) pick in the 2008 Draft, a pair of 3rd-round picks in 2008 and a swap of 6th-round choices. Allen was introduced to a boistrous crowd of fans at the Winter Park facility as part of the Vikings Draft Party days after the trade.

VIKINGS CLAIM FIRST NFC NORTH TITLE — The Vikings ratile off 9 wins in their last 12 games to capture their 1st division tile since 2000 and the team 's 1st NFC North Championship since the NFC Central was realigned in 2002. Winnesota also played host to a playoff game for the 1st time since 2000 and made its 1st playoff appearance since 2004.

PETERSON LEADS NFL IN RUSHING — Second-year RB Adrian Peterson set a team record with 1,760 yards rushing to become the 1st-ever Viking to lead the NFL in rushing. Peterson broke the 100-yard barrier 10 times during the season and became just the 5th player in NFL history to rush for more than 3,000 yards in his 1st 2 seasons (3,101).

RUSHING DEFENSE DYNASTY — The Vikings become the first defense since the 1970 merger to rank No. 1 in the NFL against the run for 3 straight years. Minnesota gave up just 76.9 yards per game to lead the league.

VIKINGS LOSE FOUNDING FATHER — One of the Vikings original stockholders and most-adamant supporters, Don McWeely passed away in March of 2009. In addition to his role in helping build the Vikings tradition, McNeely was revered as one of Minnesota's great philanthropists. NeWeely was an ardent supporter of the arts and also donated large gifts to the Minnesota State Fair, St. John's University, the Warner Nature Center and the Como Conservatory.

McDANIEL ENSHRINED — G Randall McDaniel joined former linemate Gary Zimmerman in the Pro Football Hall of Fame on August 8, 2009. McDaniel started 12 consecutive Pro Bowls (1989-2000), started 202 consecutive games and missed only 2 games his entire career, which started when he was a 1st-Round Draft pick by the Vikings in 1988.



Vikings G Randall McDaniel and T Gary Zimmerman anchored the Vikings line in the early 1990s and are both now members of the Pro Football Hall of Fame.

VIKINGS COACHING HISTORY

Years	Head Coach	Total Games	Regular Season (%)	Playoffs (%)	Overall (%)
1961-66	Norm Van Brocklin				
1967-83, '85	Bud Grant			10-12-0 (.454)	
1984	Les Steckel			0-0-0 (.000)	
1986-91	Jerry Burns				
1992-2001	Dennis Green				
2001-05	Mike Tice			1-1-0 (.500)	
2006-08	Brad Childress			0-1-0 (.000)	
Total		769	395-322-9 (.550)	18-25-0 (.419)	413-347-9 (.543)





Bud Grant



Jerry Burns



Brad Childress

Norm Van Brocklin- Named Vikings Head Coach in 1961...The former quarterback had retired from the NFL following the 1960 season after 12 professional seasons with the Los Angeles Rams (1949-57) and Philadelphia Eagles (1958-60)..."The Dutchman" led the Eagles to the NFL crown in 1960 and was the League MVP...Set an NFL record with 554 passing yards in the 1951 season opener...Threw for 23,611 yards and 173 TDs in his NFL career and played in 10 Pro Bowls...Inducted into the Pro Football Hall of Fame in 1971...Coached 84 games with the Vikings with a 29-51-4 record....Went on to coach the Atlanta Falcons from 1968-73...Born March 15, 1926, in Eagle Butte, SD...Died May 2, 1983...Attended the University of Oregon where he was an All-American.

Bud Grant- Named Vikings Head Coach on March 10, 1967...Came to Minnesota following a successful coaching career in the Canadian Football League with the Winnipeg Blue Bombers, leading the team to 4 Grey Cup championships and playing in the game 6 times...Coached the Vikings in 281 total games, retiring after the 1983 season only to be coaxed back to coach the team again in 1985 before retiring for good...Led Vikings to Super Bowl IV, VIII, IX and XI...Won 11 Central Division titles and made 12 appearances in the playoffs...Member of both the CFL and Pro Football Halls of Fame...Born May 20, 1927 in Superior, WI...Resides in Bloomington, MN...An avid outdoorsman who travels the world hunting and fishing.

Les Steckel- Named Vikings Head Coach on January 29, 1984... Coached the Vikings for the 1984 season, finishing 3-13... Served as an offensive assistant with the Vikings for 5 seasons prior to taking over head coaching duties...Came to Minnesota in 1979 after working on the San Francisco 49ers staff...Was the youngest Head Coach in the NFL in 1984 at age 38...Born July 1, 1946, in Whitehall, PA...Began his playing career at Kansas as a walk-on, playing 4 seasons for the Jayhawks as a running back...Worked for Senator Robert Kennedy's campaign as a volunteer following his 1968 graduation...Joined the Marine Corps and served as an infantry Lieutenant, seeing combat in Vietnam...Left the service in 1972 and began his coaching career at Colorado, working with the Buffaloes from 1972-76, the US Naval Academy in 1977 and the 49ers in 1978.

Jerry Burns- Named Vikings Head Coach on January 7, 1986 ... Served as Vikings offensive coordinator from 1968-85, guiding the team to 4 Super Bowl berths and 11 Central Division titles...Served as Vikings Head Coach 6 seasons, 1986-91...Coached the team in 101 total games, going 52-43 in the regular season and 3-3 in the playoffs...Led the Vikings to the NFC Championship game in 1987, earning upset wins at New Orleans and San Francisco along the way before falling to the Redskins 17-10 in Washington... Won the NFC Central in 1989...Coached in 6 Super Bowls. 4 as Vikings offensive coordinator and 2 as the Green Bay Packers' defensive backs coach in Super Bowls I and II... Played QB for Michigan on the 1950 Rose Bowl team...Began his coaching career in 1951 at University of Hawaii...Head Coach at the University of Iowa from 1961-65...Born January 24, 1927...Resides in Eden Prairie, MN.

Dennis Green- Named Vikings Head Coach on January 10, 1992...Came to Minnesota after reviving the Stanford University football program, serving as Head Coach from 1989-91, the only Vikings Head Coach to come directly from the college ranks...Coached 171 total games in 10 seasons with the Vikings, leading the team to 4 Central Division titles and the NFC Championship game twice...Vikings made the playoffs 8 of Green's 10 seasons and the 1998 club set the NFL single-season scoring record at 556 points, averaging 34.8 points per game... An advocate of community involvement. Green initiated Community Tuesdays, which had players active in the Twin Cities on their day off, a concept that spread to the entire National Football League...Born February 17, 1949 in Harrisburg, PA...Named NFL Coach of the Year in 1992 by the Washington Touchdown Club and in 1998 by Sports Illustrated and the Maxwell Club.

Mike Tice- Named Vikings Head Coach on January 10, 2002 after serving as the team's coach for the final regular season game of the 2001 season...Became the 1st Vikings player to go on and serve as Head Coach...Enjoyed a 14-year NFL playing career as a TE, including 1992-93, '95 with the Vikings...Played in 177 career games with Seattle, Washington and Minnesota...Originally signed by Seattle as a rookie free agent QB in 1981...Born February 2, 1959, in Bayshore, NY...Began coaching career with Minnesota Vikings as TE coach in 1996...Coached offensive line from 1997-2001 and added title of Assistant Head Coach in 2001.

Brad Childress- Named Vikings Head Coach on January 6, 2006...Won first game at helm of Vikings over Washington on Monday Night Football...Joined the Vikings after 7 seasons on the staff of the Philadelphia Eagles, working from 2002-05 as the Eagles' offensive coordinator...Helped guide Eagles to Super Bowl XXXIX...Coached at University of Wisconsin from 1991-98...Got first taste of NFL coaching with Indianapolis Colts in 1985...Started coaching career at University of Illinois from 1978-84...Born June 27, 1965 and raised in Aurora, IL...Holds bachelor's degree in psychology from Eastern Illinois University.

VIKINGS ALL-TIME COACHING STAFFS YFARS

1061-66

1985

1986-91

HEAD COACH

Norm Van Brocklin

Walt Yowarsky, Darrel Brewster (1961-63), Harry Gilmer (1961-64), Stan West (1961-63), Tom McCormick (1963-66), Marion Campbell (1964-66), Lew Carpenter (1964-66), Jack Faulkner (1965), Jim Carr (1966).

1967-83

Buster Mertes, John Michels, Jim Carr (1967-68, 1978-81), Bob Hollway 1967-70, '78-83), Jerry Burns (1968-83), Neill Armstrong (1969-77), Jack Patera (1969-75), Jocko Nelson (1971-78), Buddy Ryan (1976-77), Murray Warmath (1978-79), Floyd Reése (1979-83), Les Steckel (1979-83), Tom Cecchini (1980-83), Jed Hughes (1982 - 83)1984

Les Steckel

Tom Batta, Raymond Berry, Bud Bjornaraa, Dean Brittenham, Jerry Burns, Ross Fichtner, Bob Hollway, Bob Leahy, Buster Mertes, John Michels, Dan Radakovich, Hoyd Reese, Dick Rehbein, Mike Sweatman.

Bud Grant

Tom Batta, Jerry Burns, Pete Carroll, Bob Hollway, John Michels, Floyd Reese, Dick Rehbein, Marc Trestman, Paul Wiggin.

Jerry Burns

Tom Batta, John Michels, Dick Rehbein, Paul Wiggin, Pete Carroll (1986-89), Bob Hollway (1986), Monte Kiffin (1986-89, '91), Floyd Peters (1986-90), Bob Schnelker (1986-90), Marc Trestman (1986, '89-91), John Brunner (1987-91), Rollie Dotsch (1987), Jerry Brown (1988-91), Maxie Baughan (1989-91), Tom Moore (1989-91). Dennis Green, Mike Tice 1992-2001

Richard Solomon (1992-01), Steve Wetzel (1992-01), Tom Batta (1992-93), Jack Burns (1992-93), Brian Billick (1992-98), Tony Dungy (1992-95), Monte Kiffin (1992-Richard Solomon (1992-01), Steve Wetzel (1992-01), Iom Batta (1992-93), Jack Burns (1992-93), Batan Billick (1992-98), Iony Dungy (1992-95), Monte Kithin (1992-94), John Michels (1992-95), Tom More (1992-93), Willie Shaw (1992-93), 2001), John Teerlinck (1992-94), Tyrone Willingham (1992-94), Mike Wolf (1992-94), Chris Foerster (1993-95), Carl Hargrave (1994-2001), Foge Fazio (1995-99), John Levra (1995-97), Chip Myeris (1995-98), Ray Sherman (1995-97, '99), Jeff Fridagy (1996-98), Tom Olivadoti (1996-99), Mike Tei (1996-2001), Dave Atkins (1997-99), Wade Harman (1997-98), Hubbard Alexander (1998-99), Andre Patterson (1998-99), Dean Datton (1999-2001), John Kasper (1999), John Tice (1999-2001), Alex Wood (1999-2001), Charlie Baggett (2000-01), John Fontes (2000), Chuck Knox, Jr. (2000-01), Daryl Lawrence (2000-01), Sherman Lewis (2000-01), Emmitt Thomas (2000-1), Fred von Appen (2000), Brian Baker (2001), Gary Zauner (1994-94), Trent Walters (1984-01), Keitth Rowen (1994-96), Jerry Rhome (1994), Mark Asanovich (1995).

Mike Tice

2002-05

Charlie Baggett (2002-04), Brian Baker, Pete Bercich, Ted Cottrell (2004-05), Dean Dalton, Mark Ellis (2004-05), Jay Hayes (2002), Chuck Knox, Jr., Daryl Lawrence (2002-03), Scott Linehan (2002-04), Siber Loney, George O'Leary (2002-03), Wille Shaw (2002-03), Junn Tice, Steve Wetzel (2002-03), Alex Wood (2002), Ray Hanson (2003-05), Kevin Roos (2003-05), Kurit Shultz (2004-05), Rusy Tillman (2003-05), Wes Chardler (2005), Roje Taio (2005), (2005), Jerry Rhome (2005).

Brad Childress

2006-09

Juney Barnett, Darrell Bevell, Eric Bieniemy, Brendan Daly (2006-08), Karl Dunbar, Paul Ferraro (2006-08), Ryan Ficken (2007-09), Leslie Frazier (2007-09), Jason Glenn (2009), Jim Hueber, Jeff Inguniza, Jimmie Johnson, Tom Kanavy, Derek Mason (2007-09), Caw Matchett (2006), Pat Morris, Brian Murphy, Chad O'Shea (2006-08), Free Pagac, Diron Repndles (2008), Kevin Rogers, Ryan Silverfield (2008-09), Fevin Stefanski, George Stewart (2007-09), Martin Streight, Mike Tomlin (2006), Joe Woods, Darrell Wyatt (2006).

VIKINGS ALL-TIME ASSISTANT COACHES ROSTER

Alexander, Hubbard, 1998-99 Armstrong, Neill, 1969-77 Atkins, Dave, 1997-99 Asanovich, Mark, 1995 Baggett, Charlie, 2000-04 Baker, Brian, 2001-03 Barnett, Juney, 2006-08 Batta, Tom, 1984-93 Baughan, Maxie, 1989-91 Bercich, Pete, 2002-05 Berry, Raymond, 1984 Bevell, Darrell, 2006-08 Bieniemy, Eric, 2006-08 Billick, Brian, 1992-98 Bjornaraa, Bud, 1984 Brewster, Darrel, 1961-63 Brittenham, Dean, 1984 Brown, Jerry, 1988-91 Brunner, John, 1987-91 Burns, Jerry, 1968-85 Burns, Jack, 1992-93 Campbell, Marion, 1964-66 Carpenter, Lew, 1964-66 Carr, Jim, 1966-68; 1978-81 Carroll, Pete, 1985-89 Cecchini, Tom, 1980-83 Cotttrell, Ted, 2004-05 Dalton, Dean, 1999-2005 Dalv. Brendan, 2006-08 Dotsch, Rollie, 1987 Dunbar, Karl, 2006-08 Dungy, Tony, 1992-95 Ellis, Mark, 2004-05 Faulkner, Jack, 1965 Fazio, Foge, 1995-99, 2005 Ferraro, Paul, 2006-08 Fichtner, Ross, 1984 Ficken, Ryan, 2007-08 Foerster, Chris, 1993-95 Fontes, John, 2000 Frazier, Leslie, 2007-08 Friday, Jeff, 1996-98 Gilmer, Harry, 1961-64 Gilliter, Harly, 1901-04 Hanson, Randy, 2003-05 Hargrave, Carl, 1994-2001 Harman, Wade, 1997-98 Hayes, Jay, 2002 Hollway, Bob, 1967-70; '78-86 Hueber, Jim, 2006-08 Hughes, Jed, 1982-83

Imamura, Jeff, 2006-08 Johnson, Jimmie, 2006-08 Kanavy, Tom, 2006-08 Kasper, John, 1999 Kiffin, Monte, 1986-89; '91-94 Knox, Jr., Chuck, 2000-05 Lawrence, Daryl, 2000-03 Leahy, Bob, 1984 Levra, John, 1995-97 Lewis, Sherman, 2000-01 Linehan, Scott, 2002-04 Loney, Steve, 2002-05 Mason, Derek, 2007-08 Matchett, Clay, 2006 McCormick, Tom, 1963-66 Mertes, Buster, 1967-84 Michels, John, 1967-93 Moore, Tom, 1989-93 Morris, Pat, 2006-08 Murphy, Brian, 2006-08 Myers, Chip, 1995-98 Nelson, Jocko, 1971-78 O'Leary, George, 2002-03 O'Shea, Chad, 2006-08 Olivadotti, Tom, 1996-99 Olson, Rich, 2005 Pagac, Fred, 2006-08 Panagos, Jim, 2002-05 Patera, Jack. 1969-75

Patterson, Andre, 1998-99 Peters, Flovd, 1986-90 Radakovich, Dan, 1984 Reese, Floyd, 1979-85 Rehbein, Dick, 1984-91 Rhome, Jerry, 1994, 2005 Rogers, Kevin, 2006-08 Ross, Kevin, 2003-05 Rowen, Keith, 1994-96 Ryan, Buddy, 1976-77 Schnelker, Bob, 1986-90 Shultz, Kurtis, 2004-05 Shaw, Willie, 1992-93; '01-02 Sherman, Ray, 1995-97; '99 Silverfield, Ryan, 2008 Solomon, Richard, 1992-2001 Steckel, Les, 1979-83 Stefanski, Kevin, 2006-08 Stewart, George, 2007-08 Streight, Martin, 2006-08 Sweatman, Mike, 1984

LONGEST TENURED VIKINGS COACHES

Ľ	Years	Coach	Position
	26	.John Michels	OL, RBs
	24	.Jerry Burns	Offensive Coordinator, Head Coach
ŀ	18	.Buster Mertes	RBs
ŀ	17	.Bud Grant	
ŀ	14	.Bob Hollway	Offensive Coordinator, Head Coach RBs

Teerlinck, John, 1992-94

Tice, John, 1999-2005 Tice, Mike, 1996-2001

Tillman, Rusty, 2003-05

von Appen, Fred, 2000

West, Stan, 1961-63 West, Start, 1997-003 Wetzel, Steve, 1992-2003 Wiggin, Paul, 1985-91 Willingham, Tyrone, 1992-94

Wolf, Mike, 1992-94

Wood, Alex, 1999-2002

Yowarsky, Walt, 1961-66

Zauner, Gary, 1994-2001

Woods, Joe, 2006-08

Wyatt, Darrell, 2006

Tomlin, Mike, 2006

Thomas, Emmitt, 2000-01

Trestman, Marc, 1985-86; 89-91

Walters, Trent, 1994-2001 Warmath, Murray, 1978-79



The 1976 Minnesota Vikings coaching staff: John Michels, Jerry Burns, Buster Mertes, Bud Grant, Buddy Ryan, Neill Armstrong, Jocko Nelson.

VIKINGS RESULTS YEAR-BY-YEAR ALL-TIME RECORD: REGULAR SEASON 395-322-9 / POST SEASON 18-25 / OVERTIME 17-17-2

1961

1001						
	Head Coach: Norm Van Brocklin					
Presea	aso	n (C	1-5)			
8/5			Dallas at Sioux Falls (4,954)	38		
8/18	L	3	at Baltimore Colts (10,203)	13		
			San Fran. at Portland (27,044)	14		
9/2	L	7	Chicago at Cedar Rapids (12,500) 30		
9/10	L	17	L.A. Rams (27,982)	21		
Regul	ar S	Sea	son (3-11)			
Finish	: 71	th in	NFL Western Conference			
9/17	W	37	Chicago (32,236)	13		
9/24	L	7	at Dallas (12,992)	21		
10/1	L	33	at Baltimore Colts (54,259)	34		
10/8	L	0	Dallas (33,070)	28		
10/15	L	24	San Francisco (34,415)	38		
10/22	L	7	Green Bay (42,007)	33		
10/29	L	10	at Green Bay (Milw.) (44,112)	28		
11/5	L	17	at L.A. Rams (38,594)	31		
11/12	W	28	Baltimore Colts (38,010)	20		
11/19	L	10	Detroit (32,296)	37		
11/26	L	28	at San Francisco (43,905)	38		
12/3	W	42	L.A. Rams (30,068)	21		
12/10	L	7	at Detroit (42,655)	13		
12/17	L	35	at Chicago (34,539)	52		
	2	285	/	407		

1962

Head Coach: Norm Van Brocklin

riese	asu	''' (2	-3)	
8/11	L	24	San Francisco at Seattle (22,500)	30
8/18	L	24	L.A. Rams at Portland (23,544)	33

0/10	L	24	L.A. Rams at Portiano (23,544)	33
8/25	L	21	St. L Cards at MplsParade (15,500	24 (
9/2	W	24	Baltimore Colts (29,544)	13
9/8	W	45	Dallas at Atlanta (12,500)	26
Regul	ar S	Seas	son (2-11-1)	
Finish	: 61	th in	NFL Western Conference	
9/16	L	7	at Green Bay (38,669)	34
9/23	L	7	Baltimore Colts (30,787)	34
9/30	L	7	at San Francisco (38,407)	21
10/7	L	0	Chicago (33,141)	13
10/14	L	21	Green Bay (41,475)	48
10/21	W	38	at L.A. Rams (33,071)	14
10/28	W	31	Philadelphia (30,071)	21
11/4	L	31	at Pittsburgh (14,642)	39
11/11	L	30	at Chicago (46,984)	31
11/18	L	6	Detroit (31,257)	17
11/25	Т	24	L.A. Rams (26,728)	24
12/2	L	12	San Francisco (33,076)	35
12/9	L	23	at Detroit (42,256)	37
12/16	L	17	at Baltimore Colts (53,645)	42
	2	254		410

1963

			: Norm Van Brocklin	
Prese	easo	IN (4	4-1)	
8/10	W	43	San Francisco at Portland, OR	28
			(20,837)	
8/17	W	27	at L.A. Rams (42,966)	3
8/25	W	17	N.Y. Giants (29,815)	16
8/31	L	27	Philadelphia at Hershey, PA (15,861)	34
9/6	W	35	at St. Louis (30,842)	0
Regu	lar S	Sea	son (5-8-1)	
Finis	h: Ti	ied	4th in NFL Western Conf.	
9/15	W	24	at San Francisco (30,781)	20
9/22	L	7	Chicago (33,923)	28
9/29	W	45	San Francisco (28,567)	14
10/6	L	14	St. Louis Cards (30,220)	56

10/6 L 14 St. Louis Cards (30,220) 10/13 L 28 Green Bay (42,567)

10/20	L 24	at L.A. Rams (30,555)	27
10/27	L 10	at Detroit (44,509)	28
11/3	W 21	L.A. Rams (33,567)	13
11/10	L 7	at Green Bay (42,327)	28
11/17	L 34	Baltimore Colts (33,136)	37
11/24	W 34	Detroit (28,763)	31
12/1	T 17	at Chicago (47,249)	17
12/8	L 10	at Baltimore Colts (54,122)	41
12/15	W 34	at Philadelphia (54,403)	13
	309		390

27 1966 28 13 28

1964

Head Prese			: Norm Van Brocklin	
8/8			N.Y. Giants (31,581)	7
8/15			St. L Cards at Atlanta (9,500)	10
				21
			San Fran. at Salt Lake (20,207)	
			at L.A. Rams (39,938)	23
			Philadelphia at Hershey (9,212)	20
			son (8-5-1)	
			2nd in NFL Western Conf.	
9/13		34		24
9/20		28		34
			at L.A. Rams (50,009)	22
10/4	W	24	at Green Bay (42,327)	23
10/11	L	20	Detroit (40,840)	24
10/18	W	30	Pittsburgh (39,873)	10
10/25	W	27	at San Francisco (31,845)	22
11/1	L	13	Green Bay (44,278)	42
11/8	W	24	San Francisco (40,408)	7
11/15	L.	14	at Baltimore Colts (60,213)	17
11/22			at Detroit (48,291)	23
11/29			L.A. Rams (31,677)	13
12/6		30	at N.Y. Giants (62,802)	21
12/13		41	at Chicago (46,486)	14
12/10		355	at omougo (40,400)	296
				230
1965				

Head Coach: Norm Van Brocklin Preseason (5-0) 8/14 W 31 Pittsburgh at Atlanta (39,240) 21 8/20 W 35 Philadelphia (43,125) 21 8/28 W 20 Washington at Charlotte, NC 16 (20,426) W 57 Dallas at Birmingham (41,500) 9/3 17 9/11 W 24 N.Y. Giants at Omaha (14,250) 9 Regular Season (7-7) Finish: Tied 5th in NFL Western Conf. 9/19 L 16 at Baltimore Colts (56,562) 35 9/26 29 Detroit (46,826) 31 10/3 W 38 at L.A. Rams (36,755) 35 10/9 W 40 N.Y. Giants (44,283) 14 10/17 37 Chicago (47,426) 45 W 42 at San Francisco (42,680) 10/24 41 10/31 W 27 at Cleveland (83,505) 17 11/7 W 24 L.A. Rams (47,426) 13 11/14 L 21 Baltimore Colts (47,426) 41 11/21 13 Green Bay (47,426) 38 11/28 L 24 San Francisco (40,306) 45 12/5 19 at Green Bay (40,852) 24 12/12 W 29 at Detroit (45,420) 7 W 24 at Chicago (46,604) 17 12/19 383 403



37

The 1964 Vikings posted the franchise's first-ever winning record and finished tied for 2nd in the NFL Western Conference.

1900			
Head	Coach	: Norm Van Brocklin	
8/6	ason (3 T 6	Detroit at New Orleans (38 500)	6
8/13	W 35	Detroit at New Orleans (38,500) Pittsburgh at Portland (21,228)	6
8/20	VV 24	L.A. ndiiis (40,270)	10
8/26	W 30	Washington at Clev. (83,414)	27
9/2 Pogu	L 24	at Dallas (58,316)	28
Finisl	ai Sea. 1: Tied	at San Francisco (29,312) Bolti and Francisco (29,312)	
9/11	T 20	at San Francisco (29,312)	20
	L 23	Dailiiii018 60115 (47,420)	38
9/25 10/2	L 17 L 10	at Dallas (64,116) Chicago (47,426)	28
	L 10 W 35	L.A. Rams (47,426)	13 7
10/2 10/16 10/23 10/30	L 17	LA. Kams (47,420) at Baltimore Colts (60,238) San Francisco (45,077) at Green Bay (50,861) Detroit (43,339) at L.A. Rams (38,775) Green Bay (47,426) Atlanta (37,117) et Detroit (40,202)	20
10/30	W 28	San Francisco (45,077)	3
11/6	W 20	at Green Bay (50,861)	17
11/13	L 31	Detroit (43,939) at L A Bame (38,775)	32
11/27	L 16	Green Bay (47.426)	28
12/4	L 13	Atlanta (37,117)	20
12/11	VV 20	al Dell'Ull (43,022)	10
12/18	L 28 292	at Chicago (45,191)	41 304
	292		304
1967			
		: Bud Grant	
8/12	ason (2 W 34	Philadelphia at Tulsa (24,500)	0
8/18	L 9	at Denver (31,850)	14
8/27	1 3	N.Y. Giants at New Haven (43,58	4)21
9/2 9/10	W 16	Atlanta at Cleveland (84,236) Cleveland (40,012)	3 42
Reau	ar Sea	son (3-8-3)	42
Finisl	h: 4th in	son (3-8-3) NFL Central	
9/17	L 21	San Francisco (39.638)	27
9/22	L 3 L 7	at L.A. Rams (52,255) Chicago (44,868)	39 17
10/1 10/8	1 24	Chicago (44,868) St. Louis Cards (40,017) at Green Bay (Milw.) (49,601) Baltimore Colts (47,693) at Atlanta (52,859) N.Y. Giants (44,960)	34
10/15	W 10	at Green Bay (Milw.) (49,601)	7
10/22	T 20	Baltimore Colts (47,693)	20
10/29	L 20	at Atlanta (52,859)	21 24
11/5 11/12 11/19	T 10	Detroit (40.032)	10
11/19	L 10	at Cleveland (68,431)	14
11/26	W 41	at Atlanta (52,859) N.Y. Giants (44,960) Detroit (40,032) at Cleveland (68,431) at Pittsburgh (23,773)	27
12/3 12/10	L 27 T 10	at Pittsburgh (23,773) Green Bay (47,693) at Chicago (40,110) at Detroit (44,874)	30 10
12/10	L 3	at Detroit (44,874)	14
	233		294
1968			
Head		: Bud Grant	
Prese 8/10	ason (3	8-2) Kansas City (45,228)	13
8/17	W 39	at Denver (20,901)	16
8/24	W 52	Philadelphia (41,229)	10
9/1	L 28	at St. Louis Cards (25,233)	31
9/6	W 20	New Orleans	17
Reau	ar Sea	at Shreveport, LA (23,000) son (8-6)	
Finisl	n: NFL (Central Champions Atlanta (45,563)	_
9/14 9/22	W 47 W 26	Atlanta (45,563)	7 13
9/29		at Green Bay (Milw.) (49,346) Chicago (47,644)	27
10/6	W 24	Detroit (44.289)	10
10/13	L 17	at New Urleans (71,105)	20
10/20	L 7	Dallas (47,644)	20 26
10/27 11/3	L 24 W 27	Dallas (47,644) at Chicago (46,562) Washington (47,644)	20 14
11/10	VV 14	Green Bay (47,044)	10
11/17	W 13	at Detroit (48.654)	6
11/24	L 9	at Baltimore Colts (60,238) L.A. Rams (47,644)	21
12/1 12/8	L 3 W 30	L.n. nallis (47,044) at San Francisco (29,049)	31 20
12/15	W 24	at San Francisco (29,049) at Philadelphia (54,530)	17
	282		242
Weste	ern Con	ference Chamnionshin	

282 Western Conference Championship

(Memorial Stadium, Baltimore, MD)	
12/22 L 14 Baltimore Colts (60,238)	24
NFL Playoff Bowl	
(Orange Bowl, Miami, FL)	
1/5/69 L 13 Dallas (22,961)*	17
*Statistics from game do not count.	



The 1969 Vikings' picked off 30 p were, led (from left to right) by Pa Ed Sharockman, Karl Kassulke, a Mackbee.

1969		
		: Bud Grant
Prese	ason (5	i-1)
8/2	W 45	Miami at Tampa (37,219)
8/9		Denver (45,916)
8/23	W 41	St.L. Cards at Memphis (34,417) N.Y. Jets at Winston-Salem (31,500)
8/30	L 21	N.Y. Jets at Winston-Salem (31,500)
9/6	W 28	N.Y. Giants (47,900)
9/13	W 23	Cleveland at Akron (28,561)
		son (12-2)
Finish	: NFL (Central Champions
9/21	L 23	at N.Y. Giants (62,900)
9/28	W 52	Baltimore Colts (47,900)
10/5	W 19	
10/12	W 31	at Chicago (45,757)
10/19	W 27	at St. Louis Cards (49.430)
10/26	W 24	Detroit (47,900) Chicago (47,900)
11/2	W 31	Chicago (47,900)
11/9	W 51	Cleveland (47,900)
11/16	W 9	at Green Bay (Milw.) (48.321)
11/23	W 52	Pittsburgh (47,202)
11/27	W 27	at Detroit (57,906)
12/7	W 20	at L.A. Rams (80,430)
12/14	W 10	San Francisco (43,028)
12/21	L 3	at Atlanta (52,872)
12/21	379	11 11 11 11 11 12 12 12
Weste		ference Championship
		Stadium, Bloomington, MN)
		L.A. Rams (47,900)
	hampio	
(Metro	nolitan (Stadium, Bloomington, MN)
		Cleveland (47,900)
	Bowli	
		um, New Orleans, LA)
		Kansas City (80,562)
1/11//0		Railsas olly (00,302)
1970		
Head	Coach	: Bud Grant
	ason (4	
8/8		New Orleans at Canton (17,932)
8/15		Pittsburgh (45,591)
8/22	W 1/	at Houston (44,563)
8/30	W 52	N.Y. Jets (47,900)
9/5		at Cleveland (83,043)
9/11	W 31	at Chicago (46,630)
		son (12-2)
Einich	AI SEA	Central Champions
9/20	W 27	Kansas City (47,900)
9/27	W 26	
10/4	L 10	
10/11	VV 24	at Chicago (45,485)
10/18	W 54	Dallas (47,900)
10/26	W 13	L.A. Rams (47,900)
11/1		at Detroit (58,210)
11/8	W 19	
11/15	W 24	Detroit (47.900)

11/22

11/29

12/5

12/13

12/20 W 37

NFC Divisional Playoffs

W 10 Green Bay (47,900) L 10 at N.Y. Jets (62,333)

W 16 Chicago (47,900)

W 35 at Boston (37.819)

(Metropolitan Stadium, Bloomington, M 12/27 L 14 San Francisco (46,050)

at Atlanta (57,992)

		Head Coach: Bud Grant	
		Preseason (4-2) 8/8 L 10 New Engl. at U of M (31,813)	17
20		8/14 W 34 at San Diego (49.267)	7
		8/21 W 34 Chicago (47,900) 8/28 W 26 at Pittsburgh (46,276)	14 21
-			14
	1	9/4 L 7 at Denver (43,000) 9/11 W 24 Miami (47,900)	0
1.	21	Regular Season (11-3) Finish: NFC Central Champions	
	1	9/20 W 16 at Detroit (54,418)	13
	D.	9/26 L 17 Chicago (47,900) 10/3 W 19 Buffalo (47,900)	20 0
fall (-		Ő
900		10/17 W 24 at Green Bay (56,263)	13
1220		10/25 W 10 Baltimore Colts (49,784) 10/31 W 17 at N.Y. Giants (62,829)	3 10
1000		11/7 L 9 San Francisco (49,784)	13
NOT THE	1	11/14 W 3 Green Bay (49,784) 11/21 W 23 at New Orleans (83,130)	0 10
oasses	and	11/21 W 23 at New Orleans (83,130) 11/28 W 24 Atlanta (49,784)	7
aul Kra		12/5 L 14 at San Diego (54,505)	30
and Ea		12/11 W 29 Detroit (49,784) 12/19 W 27 at Chicago (55,049)	10 10
		245	139
		NFC Divisional Playoffs	
		(Metropolitan Stadium, Bloomington, MN) 12/25 L 12 Dallas (49,100)	20
)	10		
	6	1972	
(34,417)		Head Coach: Bud Grant	
n (31,500	0) 24 27	Preseason (3-2) 8/12 W 24 San Diego (47,900)	13
61)	16	8/18 L 10 at Buffalo (41,006)	21
		8/26 W 20 at Cleveland (70,583)	17
	24	9/4 W 26 Houston (47,900) 9/10 L 19 at Miami (74,298)	14 21
	14	Regular Season (7-7)	2.
60,740)	7 0	Finish: 3rd in NFC Central 9/18 L 21 Washington (47,900)	24
30)	10	9/18 L 21 Washington (47,900) 9/24 W 34 at Detroit (54,418)	10
	10 14	10/1 L 14 Miami (47,900)	16
	3	10/8 L 17 St. Louis Cards (49,784) 10/15 W 23 at Denver (51,656)	19 20
,321)	7	10/23 L 10 at Chicago (55.701)	13
	14 0	10/29 W 27 at Green Bay (56,263)	13
	13	11/5 W 37 New Orleans (49,784) 11/12 W 16 Detroit (49,784)	6 14
	7	11/19 W 45 at L.A. Rams (77,982)	41
	10 133	11/26 L 10 at Pittsburgh (50,348)	23
р	100	12/3 W 23 Chicago (49,784) 12/10 L 7 Green Bay (49,784)	10 23
AN)	00	12/16 L 17 at San Francisco (61,214)	20
	20	301	252
AN)	_	1973	
	7	Head Coach: Bud Grant	
		Preseason (5-0)	
	23	8/11 W 10 Pittsburgh (46,619) 8/18 W 13 at Kansas City (72,676)	6 10
		8/25 W 34 at Oakland (57,515)	10
		8/31 W 20 Miami (46,619)	17
		9/8 W 24 at San Diego (42,007) Regular Season (12-2)	16
17,932)	14	Finish: NFC Central Champions	
	20 7	9/16 W 24 Oakland (46,619) 9/23 W 22 at Chicago (55,701)	16 13
	21	9/30 W 11 Green Bay (48,503)	3
	21 30	10/7 W 23 at Detroit (54,418)	9
	30	10/14 W 17 at San Francisco (59,359) 10/21 W 28 Philadelphia (48,503)	13 21
		10/28 W 10 L.A. Rams (48,503)	9
	10	11/4 W 26 Cleveland (48,503)	3
,967)	13	11/11 W 28 Detroit (48,503) 11/19 L 14 at Atlanta (50,850)	7 20
	0	11/25 W 31 Chicago (48,503)	13
	13 3	12/2 L 0 at Cincinnati (59,580) 12/8 W 31 at Green Bay (56,267)	27
	17	12/8 W 31 at Green Bay (56,267) 12/16 W 31 at N.Y. Giants (New Haven) (70,0	7 141) 7
	10	296	168
	20 3	NFC Divisional Playoffs (Metropolitan Stadium Bloomington MN)	
	20	(Metropolitan Stadium, Bloomington, MN) 12/22 W 27 Washington (46,409)	20
	13	NFC Championship Game	
	14 7	(Texas Stadium, Irving, TX) 12/30 W 27 Dallas (60,272)	10
	143	Super Bowl VIII (Rice Stadium, Houston,	TX)
(N)		1/13/74 L 7 Miami (68,142)	Ź4
	17		

Sι (Τ 1/*

8/ 10

9/

> H

9/-

20

1974		
Head Coach:		
Preseason (3 8/10 L 21	at Denver (23,822)	27
8/19 L 9	at Miami (67,963) Buffalo (46,553)	21 13
8/31 W 14	at St. Louis Cards (42,544) San Diego (46,553)	10
9/7 W 42 Regular Seas	San Diego (46,553)	0
Finish: NFC C	Central Champions	
9/15 W 32 9/22 W 7	Iterial Champions at Green Bay (56,312) at Detroit (42,703) Chicago (46,619) at Dalas (60,817) Houston (48,490) Detroit (48,501) New England (48,497) at SL Louis Cards (51,392) Green Bay (48,480) at LA. Amars (90,2666) New Orleans (48,456) Attanta (48,480) at Kanass City (72,474)	17
9/29 W 11	Chicago (46,619)	7
10/6 W 23	at Dallas (60,817)	21
10/20 L 16	Detroit (48,501)	20
10/27 L 14	New England (48,497) at Chicago (55,753)	17
11/11 W 28	at St. Louis Cards (51,392)	24
11/17 L 7	Green Bay (48,480)	19
12/1 W 29	New Orleans (48,456)	9
12/7 W 23	Atlanta (48,480)	10
12/14 W 35 310	dl Ndl15d5 Gily (72,474)	195
NFC DIVISION	al Playoffs tadium, Bloomington, MN)	
12/21 W 30	St. Louis Cards (44,626)	14
NFC Champio	nship Game tadium, Bloomington, MN)	
12/29 W 14	L.A. Rams (47,404)	10
Super Bowl I) (Tulane Stadiu	(ım, New Orleans, LA)	
1/12/75 L 6	Pittsburgh (80,997)	16
1975		
Head Coach:	Bud Grant	— I
Broosson (2	2 1)	
8/9 L 15 8/17 I 10	 3-1) N.Y. Jets at Phoenix (51,323) at New England (40,218) at Dallas (45,395) Miami (47,653) St. Louis Cards (46,975) at San Diego (31,642) on (12-2) 	20 36
8/23 W 16	at Dallas (45,395)	13
9/1 W 20	Miami (47,653) St. Louis Cards (46,975)	7 13
9/13 T 14	at San Diego (31,642)	14
Regular Seas	on (12-2) Central Chamnions	
9/21 W 27	San Francisco (48,418)	17
9/28 W 42 10/5 W 28	at Cleveland (65,419) Chicago (48,446)	10 3
10/12 W 29	N.Y. Jets (48,444)	21
10/19 W 25	Detroit (48,446) at Chicago (56,302)	19 9
11/2 W 28	at Green Bay (55,279)	17
11/9 W 38	Atlanta (48,446) at New Orleans (60,214)	0 7
11/23 W 28	San Diego (48,443)	13 31
11/30 L 30	at Washington (54,311) Green Bay (48,446)	31 3
12/14 L 10	at Detroit (78,990)	17
12/20 W 35 377	on (12-2) lentral Champions San Francisco (48,418) at Cleveland (65,419) Chicago (48,446) N.Y. Jets (48,444) Detroit (48,444) Detroit (48,446) at Chicago (56,302) at Green Bay (55,279) Atlanta (48,446) at New Orieans (60,214) San Diego (48,443) at Washington (54,311) Green Bay (48,446) at Detroit (79,900) at Buffalo (73,391)	13 180
NFC Divisiona	al Playoffs	
	tadium, Bloomington, MN) Dallas (46,425)	17
	- 1	
1976 Head Coach:	Rud Grant	
Head Coach: Preseason (3	2)	
7/21 2	at Miami (20.020)	16 10
8/16 L 7	at Cleveland (44,336)	31
0/22 11 20	Cincinnati (43,784) Philadelphia (46,512)	17 16
9/5 L 17	at Denver (52,129)	30
Regular Seas	on (11-2-1) Central Champions	
9/12 W 40	at New Orleans (58,156)	9
	L.A. Rams (47,310) (OT) at Detroit (77,292)	10 9
10/4 W 17	Pittsburgh (47,809)	6
	Chicago (47,948) N.Y. Giants (47,156)	19 7
10/24 W 31	at Philadelphia (56,233)	12
	at Chicago (56,602) Detroit (46,735)	14 23
11/14 W 27	Seattle (45,087)	23 21
11/21 W 17	at Green Bay (Mil.) (53,104)	10 20
12/5 W 20	at San Francisco (56,775) Green Bay (43,700)	20
12/11 W 29	at Miami (46,543)	7
305		176



NFC Divisional Playoffs

(Metropolitan Stadium, Bloomington, MN)	
12/18 W 35 Washington (47,221)	20
NFC Championship Game	
(Metropolitan Stadium, Bloomington, MN)	
12/26 W 24 L.A. Rams (47,191)	13
Super Bowl XI (Rose Bowl, Pasadena, CA)	
1/9/77 L 14 Oakland (103,438)	32

1977

10/22

10/26 W 21

11/5

11/12

11/19

W 17

Head Prese			: Bud Grant	
				17
8/6	VV	22	at L.A. Rams (55,168)	17
8/13	VV	34	Cleveland (45,370) at Baltimore (45,529)	33
8/19	L	.(at Baltimore (45,529)	29
8/26	W	33	Miami (44,396)	7
9/3	L	7	at Cincinnati (52,942)	26
9/10				6
Regul	ar S	Sea	son (9-5)	
Finish	i: Ni	FC	Central Champions	
9/18	L	10	Dallas (47,678) (OT)	16
9/24	W	9	at Tampa Bay (66,272)	3
10/2	W	19	Green Bay (47,143)	7
10/9	W	14	Detroit (45,860)	7
10/16	W	22	Detroit (45,860) Chicago (47,708) (0T) at L.A. Rams (62,414)	16
10/24	i.	3	at I A Bams (62 414)	35
10/30	w	14	at Atlanta (59,257)	7
11/6	ï	7	St. Louis (47,066)	27
			Cincinnati (47,371)	10
11/20	ï	7	at Chicago (49,563)	10
11/20	Ŵ	12	at Green Bay (52,267)	6
11/27 12/4	W	20	San Francisco (40,745)	27
12/4	L			35
	Ŵ			
12/17			at Detroit (78,572)	21
-		31	-1.51	227
			al Playoffs	
			n, Los Angeles, CA)	-
			L.A. Rams (62,538)	7
			onship Game	
			ım, Irving, TX)	
1/1/78	L	6	Dallas (61,968)	23
1978				
	0	1.	. Dud Our at	
Head Prese			: Bud Grant 2-2)	
			Washington (46,212)	13
8/12		13		17
8/18	Ĺ		at Miami (46,316)	30
5720	W	30	Buffalo (45 062)	27
Reall	W	30 Sea	Buffalo (45,062)	27
	W ar S	Sea	son (8-7-1)	27
Finish	W ar S n: Ni	Sea: FC I	son (8-7-1) Central Champions	
Finish 9/3	W ar S n: Ni L	Gea: F C 1 24	son (8-7-1) Central Champions at New Orleans (54,187)	31
<i>Finish</i> 9/3 9/11	W ar S i: Ni L W	Cea FC 1 24 12	son (8-7-1) Central Champions at New Orleans (54,187) Denver (46,508) (OT)	31 9
Finish 9/3 9/11 9/17	W ar S I: NI L W L	<i>Eea:</i> FC 1 24 12 10	son (8-7-1) Central Champions at New Orleans (54,187) Denver (46,508) (OT) Tampa Bay (46,152)	31 9 16
Finish 9/3 9/11 9/17 9/25	W ar S I: NI L W L W	Sea: FC 1 24 12 10 24	son (8-7-1) Central Champions at New Orleans (54,187) Denver (46,508) (OT) Tampa Bay (46,152) at Chicago (53,561)	31 9 16 20
Finish 9/3 9/11 9/17 9/25 10/1	W ar S I: NI U W L W W W	5ea: FC 1 24 12 10 24 24 24	son (8-7-1) Central Champions at New Orleans (54,187) Denver (46,508) (OT) Tampa Bay (46,152) at Chicago (53,561) at Tampa Bay (65,972)	31 9 16 20 7
Finish 9/3 9/11 9/17 9/25 10/1	W ar S L W L W W L	5ea: FC 1 24 12 10 24 24 24	son (8-7-1) Central Champions at New Orleans (54,187) Denver (46,508) (OT) Tampa Bay (46,152) at Chicago (53,561) at Tampa Bay (65,972) at Seattle (62,031)	31 9 16 20

W 21 Green Bay (47,411)

W 17 Chicago (43,286)

L 7 San Diego (38,859)

at Dallas (61,848)

Detroit (46,008)

11/26 12/3 12/9	W 28	at Green Bay (51,737) (OT) Philadelphia (38,722) at Detroit (78,685)
12/17	L 20 294	at Oakland (44,643)

NFC Divisional Playoffs

(L.A. Coliseum, Los Angeles, CA) 12/31 L 10 L.A. Rams (69,631)

1979

7

10

7

14

Head	Co	ach	: Bud Grant	
Prese	aso	n (L	7-4)	
8/2	L	ġ	at Seattle (60,881)	12
8/11			at San Diego (49,037)	19
8/18	L	10	Miami (45,790)	21
8/23		0		25
			son (7-9)	
			n NFC Central	
9/2			San Francisco (46,539)	22
			at Chicago (53,231)	26
			Miami (46,187)	27
9/23				21
9/30				10
10/7		20		36
10/15				14
10/21				27
10/28			Tampa Bay (46,906)	12
11/4		7		37
11/11		7		19
11/18				7
11/25				22
12/2				27
12/9				3
12/16		23	at New England (54,710)	27
	2	259		337

1980 Head Coach: Bud Grant Preseason (3-1) 8/9 W 21 Sán Diego (45,179) 8/18 L 10 at Kansas City (39,879) W 17 at Miami (36,116) 8/23 8/30 W 38 Cleveland (47,262) Regular Season (9-7) Finish: NFC Central Champions W 24 Atlanta (44,733) L 7 Philadelphia (46,460) 9/7 9/14 W 34 at Chicago (59,983) 9/21 9/28 L at Detroit (80,291) 17 Pittsburgh (47,583) 10/5 10/12 W 13 Chicago (46,751) 10/19 L 0 at Cincinnati (44,487) 10/26 3 at Green Bay (44,361) 11/2 W 39 at Washington (52,060) W 34 11/9 Detroit (46,264) W 38 11/16 Tampa Bay (46,032) 11/23 13 Green Bay (47,234) W 23 11/30 at New Orleans (30,936) 12/7 W 21 at Tampa Bay (65,649) 12/14 W 28 Cleveland (42,202) 12/21 L 16 at Houston (51,064) 317

Ν () 1/

7 1

17

14

10

16

23

42

14

27 1

23

7 1

14

16 1

14 1

0

30

25

20 10

23

20

308

		al Playoffs	
(veter 1/3/81	L 16	idium, Philadelphia, PA) Philadelphia (68,434)	31
4004			
1981	Cooch	: Bud Grant	
	ason (1		
8/8	L 6	Miami (45,165)	20
8/14 8/22	L 13 W 20	at Washington (44,662) Atlanta (42,908)	27 19
8/27	L 31	at L.A. Rams (60,141)	34
Regul Finisl	lar Sea h• Ath ii	son (7-9) h NFC Central	
9/5	L 13	at Tampa Bay (66,287)	21
9/14	L 10	Oakland (47,186)	36
9/20 9/27		Detroit (45,340) at Green Bay (Mil.) (55,012)	24 13
9/27 10/4	W 24	Chicago (43,827)	21
10/11	W 33	at San Diego (50,708) Philadelphia (45,459) at St. Louis Corda (48,020)	31 23
10/25	W 35 L 17	At San Diego (30,706) Philadelphia (45,459) at St. Louis Cards (48,039) at Denver (74,834) Tampa Bay (47,038)	30
11/2	L 17	at Denver (74,834)	19
11/8 11/15	W 25 W 20	Tampa Bay (47,038) New Orleans (45,215)	10 10
11/23	L 30	New Orleans (45,215) at Atlanta (54,086) Green Bay (46,025)	31
11/29	L 23 L 9	Green Bay (46,025)	35
12/6 12/12	L 9 L 7	at Chicago (50,766) at Detroit (79,428)	10 45
12/20	L 6	Kansas City (41,110)	10
	325		369
1982			
		: Bud Grant	
Prese	acon /	2.2)	1/
	ason (3 W 30		14 20
Prese 8/7 8/14 8/21	W 30 L 17 W 7	3-2) Baltimore (at Canton) (23,379) at Atlanta (49,831) Seattle (57,880)	20 3
Prese 8/7 8/14 8/21 8/28	W 30 L 17 W 7 L 17	3-2) Baltimore (at Canton) (23,379) at Atlanta (49,831) Seattle (57,880) at Denver (73,371)	20 3 27
Prese 8/7 8/14 8/21 8/28 9/3 Regul	ason (3 W 30 L 17 W 7 L 17 W 24 ar Sea	3-2) Baltimore (at Canton) (23,379) at Atlanta (49,831) Seattle (57,880) at Denver (73,371) New Orleans (59,810) son (5-4)	20 3 27 21
Prese 8/7 8/14 8/21 8/28 9/3 Regul 9/12	ason (3 W 30 L 17 W 7 L 17 W 24 ar Seas W 17	3-2) Baltimore (at Canton) (23,379) at Atlanta (49,831) Seattle (57,880) at Denver (73,371) New Orleans (59,810) Son (5-4) Tamon Ray (58,440)	20 3 27 21 10
Prese 8/7 8/14 8/21 8/28 9/3 Regul 9/12 9/16	ason (3 W 30 L 17 W 7 L 17 W 24 ar Seas W 17	3-2) Baltimore (at Canton) (23,379) at Atlanta (49,831) Seattle (57,880) at Denver (73,371) New Orleans (59,810) Son (5-4) Tamon Ray (58,440)	20 3 27 21
Prese 8/7 8/14 8/21 8/28 9/3 Regul 9/12 9/16 11/21 11/28	A son (3 W 30 L 17 W 7 L 17 W 24 A sea W 17 L 22 L 7 W 35	7-2) Baltimore (at Canton) (23,379) at Atlanta (49,831) Seattle (57,880) at Denver (73,371) New Orleans (59,810) Son (5-4) Tampa Bay (68,440) at Buffalo (77,753) at Green Bay (Miw.) (44,661) Chicago (54,724)	20 3 27 21 10 23 26 7
Prese 8/7 8/14 8/21 8/28 9/3 Regul 9/12 9/16 11/21 11/28 12/5	Ason (3 W 30 L 17 W 7 L 17 W 24 Asr Seas W 17 L 22 L 7 W 35 L 14	7-2) Baltimore (at Canton) (23,379) at Alfanta (48,831) Seattie (57,880) at Denver (73,371) New Orleans (59,810) Son (5-4) Tampa Bay (58,440) at Buffalo (77,753) at Green Bay (Miwu), (44,681) Chicago (54,724) at Mami (45,721)	20 3 27 21 10 23 26 7 22
Prese 8/7 8/14 8/21 8/28 9/3 Regul 9/12 9/16 11/21 11/28	Ason (3 W 30 L 17 W 7 L 17 W 24 Asr Seas W 17 L 22 L 7 W 35 L 14	7-2) Baltimore (at Canton) (23,379) at Alfanta (48,831) Seattie (57,880) at Denver (73,371) New Orleans (59,810) Son (5-4) Tampa Bay (58,440) at Buffalo (77,753) at Green Bay (Miwu), (44,681) Chicago (54,724) at Mami (45,721)	20 3 27 21 10 23 26 7
Prese 8/7 8/14 8/21 8/28 9/3 Regul 9/12 9/16 11/21 11/28 12/5 12/12 12/19 12/26	ason (3 W 30 L 17 W 7 L 17 W 24 ar Sea W 17 L 22 L 7 W 35 L 14 W 13 W 34 L 14	7-2) Baltimore (at Canton) (23,379) at Atlanta (49,831) Seattle (57,880) at Denver (73,371) New Orleans (59,810) son (5-4) Tampa Bay (58,440) at Buffalo (77,753) at Green Bay (Miwu), (44,681) Chicago (54,724) at Miami (45,721) Baltimore (53,981) at Detroit (73,056) N.Y. Jets (56,72)	20 3 27 21 10 23 26 7 22 10 31 42
Prese 8/7 8/14 8/21 8/28 9/3 Regul 9/12 9/16 11/21 11/28 12/5 12/12 12/12 12/19	ason (3 W 30 L 17 W 7 L 17 W 24 ar Seas W 17 L 22 L 7 W 35 L 14 W 13 W 34 L 14	F-2) Baltimore (at Canton) (23,379) at Atlanta (49,831) Seattle (57,880) at Denver (73,371) New Orleans (59,810) Son (5-4) Tampa Bay (58,440) at Buffalo (77,753) at Green Bay (Milw.) (44,681) Chicago (54,724) at Miami (45,721) Baltimore (53,981) at Detroit (73,058)	20 3 27 21 10 23 26 7 22 10 31
Prese 8/7 8/14 8/21 8/28 9/3 Regul 9/12 9/16 11/21 11/28 12/5 12/12 12/19 12/26 1/3/83 NFC F	ason (3 W 30 L 17 W 7 L 17 W 24 Jar Seas W 17 L 22 L 7 W 35 L 14 W 13 W 34 L 14 W 13 W 34 L 14 W 35 First-Ro	7-2) Baltimore (at Canton) (23,379) at Atlanta (49,831) Seattle (57,880) at Derwer (73,371) New Orleans (59,810) Son (5-4) Tampa Bay (58,440) at Buffalo (77,753) at Green Bay (Minw), (44,681) Chicago (54,724) at Miami (45,721) Baltimore (53,981) at Detroit (73,058) N.Y. Jets (58,672) Dallas (60,007) und Playoffs	20 3 27 21 10 23 26 7 22 10 31 42 27
Prese 8/7 8/14 8/21 8/28 9/3 Regul 9/12 9/16 11/21 11/28 12/5 12/12 12/19 12/26 1/3/83 NFC F (Metro	ason (3 W 30 L 17 W 7 L 17 W 24 Iar Seas W 17 L 22 L 7 W 35 L 14 W 13 W 34 L 14 W 34 L 14 W 34 First-Ro odome,	7-2) Baltimore (at Canton) (23,379) at Atlanta (49,831) Seattle (57,880) at Denver (73,371) New Orleans (59,810) Son (5-4) Tampa Bay (58,440) at Buffalo (77,753) at Green Bay (Milw.) (44,661) Chicago (54,724) at Miami (45,721) Baltimore (53,981) at Detroit (73,058) N.Y. Jats (58,672) Dallas (60,007) und Playoffs Minneapolis, MN)	20 3 27 21 10 23 26 7 22 10 31 42 27 198
Prese 8/7 8/14 8/21 8/28 9/3 Regul 9/12 9/16 11/21 11/21 11/28 12/5 12/12 12/19 12/26 1/3/83 NFC F (Metri 1/9/83 NFC S	ason (3 W 30 L 17 W 77 L 17 W 17 L 22 L 17 W 35 L 14 W 35 L 14 W 31 187 First-Roodome, W 30 Second	7-2) Baltimore (at Canton) (23,379) at Atlanta (49,831) Seattle (57,880) at Denver (73,371) New Orleans (59,810) Son (5-4) Tampa Bay (58,440) at Buffalo (77,753) at Green Bay (Milw.) (44,681) Chicago (54,724) at Miami (45,721) Baltimore (53,981) at Detroit (73,058) N.Y. Jets (58,672) Dallas (60,007) und Playoffs Minneapolis, MN) Atlanta (60,560) Round Playoffs	20 3 27 21 10 23 26 7 22 10 31 42 27
Prese 8/7 8/14 8/21 9/3 Regul 9/12 9/12 9/16 11/21 11/28 12/5 12/12 12/19 12/26 1/3/83 NFC F (Metro 1/9/83 NFC S (RFK 5)	ason (3 W 30 L 17 W 17 L 17 W 24 lar Seas W 17 L 22 L 7 W 35 L 14 W 13 W 34 L 14 W 31 187 First-Ro odome, W 30 Second Stadium	7-2) Baltimore (at Canton) (23,379) at Atlanta (48,831) Seattle (57,880) at Denver (73,371) New Orleans (59,810) Son (5-4) Tampa Bay (58,440) at Buftalo (77,753) at Green Bay (Miwu), (44,681) Chicago (54,724) at Miami (45,721) Baltimore (53,881) at Detroit (73,058) N.Y. Jets (56,72) Dallas (60,007) und Playoffs Minneagobis, MN) Atlanta (60,560) Round Playoffs N, Washington, DC)	20 3 27 21 10 23 26 7 22 10 31 42 27 198 24
Prese 8/7 8/14 8/21 8/28 9/3 Regul 9/12 9/16 11/21 11/21 11/28 12/5 12/12 12/19 12/26 1/3/83 NFC F (Metri 1/9/83 NFC S	ason (3 W 30 L 17 W 17 L 17 W 24 lar Seas W 17 L 22 L 7 W 35 L 14 W 13 W 34 L 14 W 31 187 First-Ro odome, W 30 Second Stadium	7-2) Baltimore (at Canton) (23,379) at Atlanta (49,831) Seattle (57,880) at Denver (73,371) New Orleans (59,810) Son (5-4) Tampa Bay (58,440) at Buffalo (77,753) at Green Bay (Milw.) (44,681) Chicago (54,724) at Miami (45,721) Baltimore (53,981) at Detroit (73,058) N.Y. Jets (58,672) Dallas (60,007) und Playoffs Minneapolis, MN) Atlanta (60,560) Round Playoffs	20 3 27 21 10 23 26 7 22 10 31 42 27 198
Prese 8/7 8/14 8/21 9/3 8/28 9/3 Regul 9/12 9/16 11/21 12/12 12/19 12/26 1/3/83 NFC F (Metra 1/9/83 NFC F (Metra 1/15/8; 1/15 /8; 1/15 /8; 1/16 /8; 1/17 /8;	Asson (2) W 30 L 17 W 7 L 17 W 7 L 17 W 7 L 17 W 7 L 17 W 7 L 17 L 17 W 7 L 12 L 17 W 13 L 14 W 17 L 12 L 17 W 35 L 14 W 17 L 12 L 17 W 35 L 14 W 17 L 17 W 7 Sector W 17 W 7 L 17 W 24 L 17 W 7 L 17 W 7 L 17 W 17 L 17 W 17 L 17 L 17 W 17 L 12 L 17 W 35 L 14 W 17 L 12 L 12 L 17 W 35 L 14 W 17 W 35 L 14 W 35 L 14 W 35 L 14 W 35 Sector W 35 L 14 W 35 L 14 W 35 L 14 W 35 Sector W 35 L 14 W 35 L 14 W 35 L 14 W 35 L 14 W 35 L 14 W 35 Sector W 35 Sector W 35 Sector W 37 Sector W 30 Sector W 30 S W 30 S	7-2) Baltimore (at Canton) (23,379) at Alfanta (48,831) Seattie (57,880) at Denver (73,371) New Orleans (59,810) Son (5-4) Tampa Bay (58,440) at Buffalo (77,753) at Green Bay (Milw.) (44,681) Chicago (54,724) at Miami (45,721) Baltimore (53,981) at Detroit (73,058) N.V. Jets (56,672) Dallas (60,007) und Playoffs Minneapolis, MN) Atlanta (60,560) Round Playoffs Nu Washington, DC) Washington (54,593)	20 3 27 21 10 23 26 7 22 10 31 42 27 198 24
Prese 8/7 8/14 8/21 8/28 9/3 9/12 9/16 11/21 12/5 12/12 12/19 12/26 1/3/83 NFC F (Metri 1/9/83 NFC S (RFK) 1/9/83 Head	ason (2 W 30 L 17 W 7 L 17 W 7 Star Star W 17 L 17 W 7 Star Star Star Star Star Star Star Star	7-2) Baltimore (at Canton) (23,379) at Atlanta (49,831) Seattle (57,880) son (57,880) at Denver (73,371) New Orleans (59,810) son (5-4) Tampa Bay (56,440) at Buffalo (77,753) at Green Bay (Milw), (44,681) Chicago (54,724) at Milami (45,721) Baltimore (53,961) at Detroit (73,058) N.Y. Jets (56,72) Dallas (60,007) und Playoffs Minneapolis, MN) Atlanta (60,560) Round Playoffs N, Washington, DC) Washington (54,593)	20 3 27 21 10 23 26 7 22 10 31 42 27 198 24
Prese 8/7 8/14 8/21 8/28 9/3 9/12 9/16 11/21 12/5 12/12 12/19 12/26 1/3/83 NFC F (Metri 1/9/83 NFC S (RFK) 1/9/83 Head	ason (2 W 30 L 17 W 7 L 17 W 24 L 17 W 24 L 22 W 7 W 24 L 24 V 24 L 14 W 7 V 24 L 22 V 24 V 24 L 27 W 24 L 24 V 24 V 24 V 24 V 24 V 24 V 24 V 24 V	7-2) Baltimore (at Canton) (23,379) at Atlanta (49,831) Seattle (57,880) at Denver (73,371) New Orleans (59,810) son (5-4) Tampa Bay (58,440) at Buftalo (77,753) at Green Bay (Minw), (44,681) Chicago (54,724) at Miami (45,721) Baltimore (53,981) at Detroit (73,056) N.Y. Jets (56,722) Dallas (60,007) und Playoffs Minneapolis, MN) Atlanta (60,560) Round Playoffs N, Washington, DC) Washington, DC) Washington (54,593)	20 3 27 21 10 23 26 7 22 10 31 42 27 198 24 21
Prese 8/7 8/14 8/21 8/28 9/3 Regul 9/12 9/16 9/12 9/12 11/21 11/28 12/12 12/12 12/12 12/12 12/12 12/13 8/ NFC F (Metri 1/9/83 NFC S (RFK : 1/15/83 Head Prese 8/6 8/13	ason (3 W 30 L 17 W 7 L 17 W 7 L 27 W 24 L 22 L 22 L 22 L 22 L 22 L 22 L 22 L	7-2) Baltimore (at Canton) (23,379) at Atlarta (48,831) Sattle (57,880) at Derver (73,371) New Orleans (59,810) Son (5-4) Tampa Bay (58,440) at Buffalo (77,753) at Green Bay (58,440) at Buffalo (77,753) at Green Bay (Milw.) (44,681) Chicago (54,724) at Miami (45,721) Baltimore (53,981) at Detroit (73,058) N.Y. Jets (58,672) Dallas (00,007) und Playoffs Minneapolis, MN) Atlanta (60,560) Round Playoffs N Washington, DC) Washington (54,593) : Bud Grant t-1) St. Louis Cards at London (32,84 Baltimore (56,061)	20 3 27 21 10 23 26 7 22 10 31 42 27 198 24 21 (7) 10 (1) (1) (1) (1) (1) (1) (1) (1)
Prese 8/7 8/14 8/21 8/28 9/3 9/12 9/16 11/21 11/28 12/5 12/12 12/19 12/26 1/3/83 NFC E (Metrr 1/9/83 NFC S (RFK : 1/15/8; 1/15/8; 1983 Head Prese 8/6	ason (3 W 30 L 17 W 7 L 17 W 7 L 27 W 24 L 22 L 22 L 22 L 22 L 22 L 22 L 22 L	7-2) Baltimore (at Canton) (23,379) at Atlanta (49,831) Seattle (57,880) at Denver (73,371) New Orleans (59,810) son (5-4) Tampa Bay (58,440) at Buftalo (77,753) at Green Bay (Minw), (44,681) Chicago (54,724) at Miami (45,721) Baltimore (53,981) at Detroit (73,056) N.Y. Jets (56,722) Dallas (60,007) und Playoffs Minneapolis, MN) Atlanta (60,560) Round Playoffs N, Washington, DC) Washington, DC) Washington (54,593)	20 3 27 21 10 23 26 7 22 10 31 42 27 198 24 21 (7) (7) 10 (7) 10 (7) 23 26 (7) 27 21 10 23 26 26 27 21 10 23 26 26 27 21 20 21 20 20 20 20 20 20 20 20 20 20

Regular Season (8-8) Finish: 4th in NFC Central

FINIS	1: 4th i	n NFC Central	
9/4	W 27	at Cleveland (70,087)	21
9/8	L 17		48
9/18	W 19	at Tampa Bay (47,567) (OT)	16
9/25	W 20	Detroit (58,254)	17
10/2	L 24	Dallas (62,136)	37
10/9	W 23	at Chicago (59,632)	14
10/16	W 34	Houston (58,910)	14
10/23	W 20	at Green Bay (55,236) (OT)	17
10/30	L 31	at St. Louis Cards (38,796)	41
11/6	L 12	Tampa Bay (59,239)	17
11/13	L 21	Green Bay (60,113)	29
11/20	W 17	at Pittsburgh (58,417)	14
11/27	L 16	at New Orleans (59,502)	17
12/5	L 2	at Detroit (79,169)	13
12/11	L 13		19
12/17	W 20	Cincinnati (51,565)	14
	316		348
11/20 11/27 12/5 12/11	W 17 L 16 L 2 L 13 W 20	at Pittsburgh (58,417) at New Orleans (59,502) at Detroit (79,169) Chicago (57,880) Cincinnati (51,565)	3



Pro Bowl safety Joey Browner led or finished 2nd on the Vikings in tackles from 1985-89.

33

20

13

20 17

27 13

27 41

30

23

7 14

37

359

16

27

27

20

13

10

7

1984				
			: Les Steckel	
Prese				
8/4	W	37	Atlanta (51,693)	6
8/11	L		Miami (54,003) Philadelphia (51,743)	29
8/18	L	10	Philadelphia (51,743)	31
8/24	L	0		31
			son (3-13)	
			n NFC Central	40
9/2		13		42
9/9			at Philadelphia (55,942)	19
9/16				20
9/23				28
9/30	L.	12	Seattle (57,171)	20
10/7 10/14 10/21	L.	31	at Tampa Bay (47,405)	35
10/14	L.	20	at L.A. Raiders (49,276)	23
10/21	L.	14	Detroit (57,953)	16
10/28				16
11/4		27		24
11/11				45
11/18				42
11/25		3		34
11/29			Washington (55,017)	31
12/8		7		51
12/16		14	Green Bay (51,197)	38
	Ż	276		484
1985				
			: Bud Grant	
Prese				
8/10			at Miami (41,129)	13
8/17	W	41	Pittsburgh (56,887)	34
8/24	L	10	Seattle (56,562)	27
8/30	W	13	at Denver (69,373)	9
			son (7-9)	
			n NFC Central	
			San Francisco (57,375)	21
9/15	W	31	at Tampa Bay (46 188)	16

Finish	: 3	rd iı	n NFC Central
9/8	W	28	San Francisco (57,375)
9/15	W	31	at Tampa Bay (46,188)
9/19	L	24	Chicago (61,242)
9/29	W	27	at Buffalo (45,667)
10/6	L	10	at L.A. Rams (61,139)
10/13	L	17	at Green Bay (Mil.) (54,674)
10/20	W	21	San Diego (61,670)
10/27	L	9	at Chicago (63,815)
11/3	W	16	Detroit (58,012)
11/10	L	17	Green Bay (59,970)
11/17	L	21	at Detroit (54,647)
11/24	L	23	New Orleans (54,117)
12/1	W	28	at Philadelphia (54,688)
12/8	W	26	Tampa Bay (51,593)
12/15	L	13	at Atlanta (14,167)
12/22	L	35	Philadelphia (49,722)
		246	

1986

		: Jerry Burns
Prese	eason (3	3-1)
8/9	W 30	Miami (52,865)
		Denver (53,193)
8/22	L 17	at Seattle (57,730)
8/30	W 23	at Indianapolis (57,969)
Regu	lar Sea	son (9-7)
Finis	h: 2nd i	n NFC Central
9/7	L 10	Detroit (54,851)
9/14	W 23	at Tampa Bay (34,579)
9/21	W 31	Pittsburgh (56,795)
9/28	W 42	Green Bay (60,478)

10/5	L 0	at Chicago (63,921)	23
10/12	W 27	at San Francisco (58,637) (OT)	24
10/19	W 23	Chicago (62,851)	7
10/26	L 20	Cleveland (59,133)	23
11/2	L 38	at Washington (51,928) (OT)	44
11/9	W 24	at Detroit (53,725)	10
11/16	L 20	N.Y. Giants (62,003) at Cincinnati (53,003)	22 24
11/23	L 20 W 45	at Gincinnali (53,003)	24 13
11/30 12/7	W 45 W 32	Tampa Bay (56,235)	6
12/14	L 10	at Green Bay (47,637) at Houston (32,738)	23
12/21	W 33	New Orleans (51,209)	17
12/21	398		273
1987			
head	Coach	: Jerry Burns	
Prese	ason (2	2-2)	
8/15	1 17	at New Orleans (52,884)	23
8/22	W 37	Indianapolis (49,304)	13
8/29	1 27	New England (49 339)	38
9/3	W 27	at Denver (74,081)	17
Regul	ar Sea	son (8-7) n NFC Central	
Finish	1: 2nd i	n NFC Central	40
9/13	W 34	Detroit (57,061) at L.A. Rams (63,367)	19
9/20 10/4	L 16	at L.A. Rams (63,367)	16
10/4	L 10	Green Bay (13,911) at Chicago (32,113)	23 27
10/18	1 10	at Tampa Bay (20.850)	20
10/18 10/26	W 34	at Philadelphia (66,296)	27
11/1	L 17	Denver (51,011)	27
11/1 11/8	W 31	Denver (51,011) L.A. Raiders (57,150) Tampa Bay (48,605)	20
11/15	W 23 W 24 W 44	Tampa Bay (48,605)	17
11/22	W 24	Atlanta (53,866)	13
11/26	W 44	at Dallas (54,229) (OT)	38
12/6	L 24	Chicago (62,331)	30
12/13	L 10	at Green Bay (Milw.) (47,059) at Detroit (27,693)	16
12/20		al Delfoit (27,093) Weshington (50,160) (OT)	14 27
12/26	L 24 336	Washington (59,160) (OT)	335
NFC F		und Playoffs	500
(Supe	rdome.	New Orleans, LA)	
1/3/88	W 44	New Orleans (68,127)	10
		al Playoffs	
(Candl	lestick I	Park, San Francisco, CA)	
1/9/88	W 36	San Francisco (62,547)	24
		onship Game	
1/17/88		1, Washington, DC) Washington (55 212)	17
1/17/88	3 L 10	Washington (55,212)	17
1/17/88 1988	3 L 10	Washington (55,212)	17
1/17/88 1988	3L 10	Washington (55,212)	17
1/17/88 1988 Head	Coach	Washington (55,212) : Jerry Burns	17
1/17/88 1988 Head Prese	Coach	Washington (55,212) : Jerry Burns 3-1)	
1/17/88 1988 Head	Coach	Washington (55,212) : Jerry Burns 3-1) New Orleans (47,624)	23
1/17/88 1988 Head Prese	Coach ason (3 L 20 W 28 W 19	Washington (55,212) : Jerry Burns 3-1)	23
1/17/88 1988 Head Prese 8/7 8/14 8/21 8/26	Coach ason (3 L 20 W 28 W 19 W 24	Washington (55,212) : Jerry Burns -7) New Orleans (47,624) Chicago at Goteburg, Sweden (33,115 at Phoenix Cards (45,429) (OT) Miami (51,463)	23
1/17/88 1988 Head Prese 8/7 8/14 8/21 8/26 Regul	Coach ason (3 L 20 W 28 W 19 W 24 ar Sea	Washington (55,212) : Jerry Burns 1) New Orleans (47,624) Chicago at Goteburg, Sweden (33,115 at Phoenix Cards (45,429) (0T) Miami (51,463) son (11-5)	23) 21 16
1/17/88 1988 Head <i>Prese</i> 8/7 8/14 8/21 8/26 <i>Regul</i> <i>Finish</i>	Coach ason (3 W 28 W 19 W 24 ar Sea : 2nd i	Washington (55,212) : Jerry Burns 7-7) New Orleans (47,624) Chicago at Goteburg, Sweden (33,115 at Phoenix Cards (45,429) (0T) Miami (51,463) son (17-5) n NFC Central	23) 21 16 17
1/17/88 1988 Head <i>Prese.</i> 8/7 8/14 8/21 8/26 <i>Regul</i> <i>Finish</i> 9/4	Coach ason (3 L 20 W 28 W 19 W 24 dar Sea : 2nd i L 10	Washington (55,212) : Jerry Burns -1) New Orleans (47,624) Chicago at Goteburg, Sweden (33,115 at Phoenix Cards (45,429) (OT) Miami (51,462) son (11-5) n NFC Central at Buftalo (76,783)	23) 21 16 17
1/17/88 1988 Head <i>Prese</i> 8/7 8/14 8/21 8/26 <i>Regul</i> <i>Finish</i> 9/4 9/11	Coach ason (3 L 20 W 28 W 19 W 24 ar Sea : 2nd i L 10 W 36	Washington (55,212) : Jerry Burns 	23) 21 16 17 13 6
1/17/88 1988 Head <i>Prese</i> 8/7 8/14 8/21 8/26 <i>Regul</i> <i>Finish</i> 9/4 9/11 9/18	Coach ason (3 L 20 W 28 W 19 W 24 ar Sea t: 2nd i L 10 W 36 W 31	Washington (55,212) : Jerry Burns 1) New Orleans (47,624) Chicapo at Goteburg, Sweden (33,115 at Phoenix Cards (45,429) (OT) Miami (51,463) son (11-5) n MFC Central at Buffalo (76,783) New England (55,545) at Chicago (63,990)	23) 21 16 17 13 6 7
1/17/88 1988 Head <i>Prese</i> 8/7 8/14 8/21 8/26 <i>Regul</i> <i>Finish</i> 9/4 9/11	Coach ason (3 L 20 W 28 W 19 W 24 ar Sea t: 2nd i L 10 W 36 W 31	Washington (55,212) : Jerry Burns)-1) New Orleans (47,624) Chicago at Goteburg, Sweden (33,115 at Phoenix Carist (45,429) (OT) Miami (51,463) son (11-5) n NFC Central at Buffalo (76,783) New England (55,545) at Chicago (63,990) Philadelphia (56,012)	23) 21 16 17 13 6 7 21 24
1/17/88 1988 Head <i>Prese</i> 8/7 8/14 8/21 8/26 <i>Regul</i> <i>Finish</i> 9/4 9/11 9/18 9/25	Coach ason (3 L 20 W 28 W 19 W 24 car Sea: : 2nd i L 10 W 36 W 31 W 23 L 7	Washington (55,212) : Jerry Burns 7-7) New Orleans (47,624) Chicago at Goteburg, Sweden (33,115 at Phoenix Cards (45,429) (0T) Miami (51,463) son (17-5) n NFC Central at Buffalo (76,783) New England (55,545) at Chicago (63,990) Philadelphia (56,012) at Miami (59,867)	23) 21 16 17 13 6 7 21
1/17/88 1988 Head <i>Prese</i> 8/7 8/14 8/21 8/26 <i>Regul</i> <i>Finish</i> 9/4 9/11 9/18 9/25 10/2	Coach ason (3 L 20 W 28 W 19 W 24 ar Sea : 2nd i L 10 W 36 W 31 W 23 L 7 W 14 L 14	Washington (55,212) : Jerry Burns New Orleans (47,624) Chicago at Goteburg, Sweden (33,115 at Phoenix Cards (45,429) (0T) Miami (51,463) son (11-5) n NFC Central at Buftalo (76,783) New England (55,545) at Chicago (63,990) Philadelphia (56,012) at Miami (59,067) Tampa Bay (55,374) Green Bay (59,053)	23) 21 16 17 13 6 7 21 24 13 34
1/17/88 1988 Head <i>Prese</i> 8/7 8/21 8/26 <i>Regult</i> <i>Finish</i> 9/4 9/11 9/18 9/25 10/2 10/9 10/16 10/23	Coach ason (3 L 20 W 28 W 19 W 24 tar Sea t: 2nd i L 10 W 36 W 31 W 31 W 31 U 7 W 14 L 14 W 49	Washington (55,212) : Jerry Burns 	23) 21 16 17 13 6 7 21 24 13 34 20
1/17/88 1988 Head <i>Prese</i> . 8/7 8/14 8/26 <i>Regul</i> <i>Finish</i> 9/4 9/11 9/18 9/25 10/2 10/9 10/16 10/23 10/30	Coach ason (3 L 20 W 28 W 19 W 24 ar Sea c 2nd i L 10 W 36 W 31 W 31 W 23 L 7 W 14 L 14 W 49 L 21	Washington (55,212) : Jerry Burns 	23) 21 16 17 13 6 7 21 24 13 34 20 24
1/17/88 1988 Head <i>Prese.</i> 8/7 8/14 8/21 8/26 <i>Regul</i> <i>Finish</i> 9/4 9/11 9/18 9/25 10/2 10/9 10/9 10/9 10/9 10/23 10/30 11/6	Coach ason (3 L 20 W 28 W 19 W 24 ar Sea : 2nd i L 10 W 36 W 31 W 31 W 23 L 7 W 14 L 14 W 49 L 21 W 44	Washington (55,212) : Jerry Burns 	23) 21 16 17 13 6 7 21 24 13 34 20 24 17
1/17/88 1988 Head Prese. 8/7 8/26 Regul Finish 9/4 9/11 9/18 9/25 10/2 10/9 10/16 10/23 10/30 11/13	Coach ason (3 L 20 W 28 W 19 W 24 ar Sea t: 2nd i L 10 W 36 W 31 W 33 L 7 W 31 U 23 L 7 W 14 L 14 W 49 L 21 W 43	Washington (55,212) : Jerry Burns)-1) New Orleans (47,624) Chicago at Goteburg, Sweden (33,115 at Phoenix Caris (45,429) (OT) Miami (51,463) son (11-5) n NFC Central at Buffalo (76,783) New England (55,545) at Chicago (63,990) Philadelphia (56,012) at Miami (59,867) Tampa Bay (48,020) at San Francisco (60,738) Detroit (55,573) at Dallas (57,380)	23) 21 16 17 13 6 7 21 24 13 34 20 24 17 3
1/17/88 1988 Head Prese. 8/7 8/14 8/21 8/26 Regul 9/4 9/11 9/18 9/25 10/2 10/2 10/2 10/20 10/20 10/20 11/6 11/13 11/20	Coach ason (2 L 200 W 28 W 19 W 24 W 29 W 24 L 10 W 36 W 31 U 70 W 36 W 31 U 70 W 49 L 14 W 49 L 21 W 49 W 43 W 43 W 43 W 43 W 43 W 43 W 43 W 43	Washington (55,212) : Jerry Burns Prove Orleans (47,624) Chicago at Goteburg, Sweden (33,115 at Phoenix Cards (45,429) (0T) Miami (51,463) son (11-5) n NFC Central at Buftalo (76,783) New England (55,545) New England (55,545) at Chicago (63,990) Philadelphia (56,012) at Miami (59,067) Tampa Bay (48,020) at Tampa Bay (48,020) at San Francisco (60,738) Detroit (55,573) at Dallas (57,830) Indianapolis Coths (58,342)	23) 21 16 17 13 6 7 21 24 13 34 20 24 17 3 3
1/17/88 1988 Head Prese . 8/7 8/14 8/26 Regui Finish 9/4 9/11 9/18 9/25 10/2 10/9 10/16 10/23 10/30 11/6 11/20 11/24	Coach ason (2 L 20 W 28 W 19 W 28 W 29 W 29 W 29 W 29 W 23 L 7 W 14 L 10 W 36 W 23 L 7 W 14 L 14 W 43 W 49 L 21 W 44 W 43 W 12 W 23	Washington (55,212) : Jerry Burns :-1) New Orleans (47,624) Chicago at Goteburg, Sweden (33,115 at Phoenix Cards (45,429) (OT) Miami (51,463) son (11-5) n MFC Central at Buffalo (76,783) New England (55,545) at Chicago (63,990) Philadelphia (56,012) at Miami (56,012) at Miami (56,012) at Miami (55,374) Green Bay (58,030) at Tampa Bay (48,020) at San Francisco (60,738) Detroit (55,573) at Dallas (57,830) Indianapolis Colts (58,342) at Detroit (46,379)	23) 21 16 17 13 6 7 21 24 13 34 20 24 17 3 0
1/17/88 1988 Head Prese . 8/7 8/14 8/21 8/26 Regul Finish 9/4 9/11 9/18 9/25 10/2 10/9 10/16 11/03 11/10 11/12 11/24	BL 10 Coach A Aason (3) 20 W 12 20 W 28 W 14 W 24 Yar Seat Card i L W 30 W 31 W 31 W 32 L 7 W 14 L L 21 W 44 W 43 W 43 W 43 W 28 W 23 W 23 W 23 W 45 Ya 45	Washington (55,212) : Jerry Burns 	23) 21 16 17 13 6 7 21 24 13 34 20 24 17 3 3 0 3
1/17/88 1988 Head Prese . 8/7 8/14 8/26 Regui Finish 9/4 9/11 9/18 9/25 10/2 10/9 10/16 10/23 10/30 11/6 11/20 11/24	BL 10 Coach Asson (3 L 20 W 28 W 19 W 24 ar Sea 27 W 11 W 36 W 31 W 36 U 12 W 44 W 49 U 21 W 43 W 43 W 43 W 23 W 43 W 23 W 43 W 44 W 43 W 44 W 44 <td>Washington (55,212) : Jerry Burns </td> <td>23) 21 16 17 13 6 7 21 24 13 34 20 24 17 3 0</td>	Washington (55,212) : Jerry Burns 	23) 21 16 17 13 6 7 21 24 13 34 20 24 17 3 0
1/17/88 1988 Head Prese . 8/7 8/14 8/26 Regult <i>Finish</i> 9/4 9/18 9/25 10/2 10/9 10/16 10/23 10/30 11/24 12/4 12/11	BL 10 Coach ason (3 J 20 W 28 W 29 W 24 W 24 Var Sea: : 2nd i W 24 W 24 Var Sea: : 2nd i W 11 W 31 W 24 14 W 49 L L 14 W 49 L W 12 W 43 W 12 W 23 W 42 L L 6	Washington (55,212) : Jerry Burns)-1) New Orleans (47,624) Chicago at Goteburg, Sweden (33,115 at Phoenix Carts (45,429) (OT) Miami (51,463) son (11-5) n NFC Central at Buffalo (76,783) New England (55,545) at Chicago (63,990) Philadelphia (56,012) at Miami (59,067) Tampa Bay (40,020) at San Francisco (60,738) Detroit (55,573) at Dalais (57,380) Indianapolis Coltis (56,342) at Detroit (46,379) New Orleans (61,215) at Green Bay (48,822) Chicago (62,067)	23) 21 16 17 13 6 7 21 24 13 34 20 24 17 3 3 0 3 18
1/17/88 1988 Head Prese: 8/7 8/14 8/21 8/26 Regult 9/18 9/12 10/2 10/2 10/2 10/2 10/2 10/2 10/2 10/2 10/2 10/2 10/2 10/2 10/2 10/2 10/2 10/2 10/2 10/2 10/2 10/2 10/2 10/2 10/2 10/2 10/2 10/2 10/2 10/2 10/2 10/2 10/2 10/2 10/2 10/2 10/2 10/2 10/2 10/2 10/2 10/2 10/2 10/2 10/2 10/2 10/2 10/2 10/2 10/2 10/2 10/2 10/2 10/2 10/2 10/2 10/2 10/2 10/2 10/2 10/2 10/2 10/2 10/2 10/2 10/2 10/2 10/2 10/2 10/2 10/2 10/2 10/2 10/2 10/2 10/2 10/2 10/2 10/2 10/2 10/2 10/2 10/2 10/2 10/2 10/2 10/2 10/2 10/2 10/2 10/2 10/2 10/2 10/2 10/2 10/2 10/2 10/2 10/2 10/2 10/2 10/2 10/2 10/2 10/2 10/2 10/2 10/2 10/2 10/2 10/2 10/2 10/2 10/2 10/2 10/2 10/2 10/2 10/2 10/2 10/2 10/2 10/2 10/2 10/2 10/2 10/2 10/2 10/2 10/2 10/2 10/2 10/2 10/2 10/2 10/2 10/2 10/2 10/2 10/2 10/2 10/2 10/2 10/2 10/2 10/2 10/2 10/2 10/2 10/2 10/2 10/2 10/2 10/2 10/2 10/2 10/2 10/2 10/2 10/2 10/2 10/2 10/2 10/2 10/2 10/2 10/2 10/2 10/2 10/2 10/2 10/2 10/2 10/2 10/2 10/2 10/2 10/2 10/2 10/2 10/2 10/2 10/2 10/2 10/2 10/2 10/2 10/2 10/2 10/2 10/2 10/2 10/2 10/2 10/2 10/2 10/2 10/2 10/2 10/2 10/2 10/2 10/2 10/2 10/2 10/2 10/2 10/2 10/2 10/2 10/2 10/2 10/2 10/2 10/2 10/2 10/2 10/2 10/2 10/2 10/2 10/2 10/2 10/2 10/2 10/2 10/2 10/2 10/2 10/2 10/2 10/2 10/2 10/2 10/2 10/2 10/2 10/2 10/2 10/2 10/2 10/2 10/2 10/2 10/2 10/2 10/2 10/2 10/2 10/2 10/2 10/2 10/2 10/2 10/2 10/2 10/2 10/2 10/2 10/2 10/2 10/2 10/2 10/2 10/2 10/2 10/2 10/2 10/2 10/2 10/2 10/2 10/2 10/2 10/2 10/2 10/2 10/2 10/2 10/2 10/2 10/2 10/2 10/2 10/2 10/2 10/2 10/2 10/2 10/2 10/2 10/2 10/2 10/2 10/2 10/2 10/2 10/2 10/2 10/2 10/2 10/2 10/2 10/2 10/2 10/2 10/2 10/2 10/2 10/2 10/2 10/2 10/2 10/2 10/2 10/2 10/2 10/2 10/2 10/2 10/2 10/2 10/2 10/2 10/2 10/2 10/2 10/2 10/2 10/2 10/2	BL 10 Coach ason (3 L 20 W 19 W 19 W 24 Var 78ea V 14 L 10 W 36 L 7 W 14 L 14 W 49 L 2 W 42 W 43 W 42 406 6	Washington (55,212) : Jerry Burns)-11 New Orleans (47,624) Chicago at Goteburg, Sweden (33,115 at Phoenix Caris (45,429) (OT) Miami (51,463) son (11-5) n NFC Central at Buffalo (76,783) New England (55,545) at Chicago (63,390) Philadelphia (56,012) at Miami (59,067) Tampa Bay (48,020) at San Francisco (60,738) Detroit (55,573) at Dalais (57,340) Indianapolis Coltis (56,342) at Green Bay (48,379) New Orleans (61,215) at Green Bay (48,892) Chicago (62,067) 2 und Playoffs	23) 21 16 17 13 6 7 21 24 13 34 20 24 17 3 3 0 3 18 27
1/17/88 1988 Head Prese. 8/7 8/14 8/21 8/26 Regult 9/4 9/11 9/18 9/25 10/2 10/9 10/20 10/20 11/20 11/20 11/20 11/20 NFC F(Metro	Coach ason (3 L 20 W 28 W 29 W 24 W 19 W 24 W 19 W 28 W 19 W 28 W 19 W 28 W 31 L 7 W 31 W 31 L 7 W 44 W 43 W 42 W 12 W 44 W 42 W 12 W 44 W 42 W 12 W 23 W 45 L 6 Coach ason (3 Coach ason (3 Coach (3 Coach (3 Coach (3 Coach (3 Coach (3 Coach (3 Coach (3 Coach (3 Coach (3 Coach (3 Coach (3 Coach (3 Coach (3 Coach (3 Coach (3 Coach (3 Coach (3 Coach (3 Coach (3 Coach (3 Coach (3 Coach (3 Coach (3 Coach (3 Coach (3 Coach (3 Coach (3 Coach (3 Coach (3 Coach (3 Coach (3 Coach (3 Coach (3 Coach (3 Coach (3 Coach (3 Coach (3 Coach (3 Coach (3 Coach (3 Coach (3 Coach (3 Coach (3 Coach (3 Coach (3 Coach (3 Coach (3 Coach (3 Coach (3 Coach (3 Coach (3 Coach (3 Coach (3 Coach (3 Coach (3 Coach (3 Coach (3 Coach (3 Coach (3 Coach (3 Coach (3 Coach (3 Coach (3 Coach (3 Coach (3 Coach (3 Coach (3 Coach (3	Washington (55,212) : Jerry Burns Prev Orleans (47,624) Chicago at Goteburg, Sweden (33,115 at Phoenix Cards (45,429) (OT) Miami (51,463) son (11-5) n MFC Central at Buftalo (75,783) New England (55,545) at Chicago (63,990) Philadelphia (66,012) at Miami (59,867) Tampa Bay (55,374) Green Bay (48,020) at San Francisco (60,738) Detroit (55,573) at Dallas (57,830) Indianapolis Colts (58,342) at Detroit (46,379) New Orleans (61,215) at Green Bay (48,892) Chicago (62,067)	23) 21 16 17 13 6 7 1 24 13 4 20 24 17 3 3 0 3 18 27 233
1/17/88 1988 Head Prese: 8/7 8/7 8/7 8/2 8/7 8/7 8/2 8/7 8/7 8/7 8/7 8/7 8/7 8/7 8/7	BL 10 Coach ason (3 L 20 W 28 W 19 W 28 W 19 W 24 <i>isr</i> 27 I 10 W 31 L 10 W 32 L 14 W 49 L 21 W 44 W 43 W 42 W 44 W 43 W 44 W 43 W 44 W 43 W 44 W 44 W 48 W 48 W 28 W 28 W 28 W 28 W 28 W 20	Washington (55,212) : Jerry Burns 	23) 21 16 17 13 6 7 21 24 13 34 20 24 17 3 3 0 3 18 27
1/17/88 1988 Head Prese. 8/7 8/7 8/7 8/14 8/21 8/26 8/74 8/21 8/24 8/24 8/25 8/14 8/21 8/26 8/14 8/21 8/26 8/14 8/21 8/26 8/14 8/21 8/26 8/14 8/21 8/26 8/14 8/21 8/26 8/14 8/21 8/26 8/27 10/2 10/2 10/2 10/2 10/2 10/2 10/2 10/2 10/2 10/2 10/2 10/2 10/2 10/2 10/2 10/2 10/2 10/2 10/2 10/2 10/2 10/2 10/2 10/2 10/2 10/2 10/2 10/2 10/2 10/2 10/2 10/2 10/2 10/2 10/2 10/2 10/2 10/2 10/2 10/2 10/2 10/2 10/2 10/2 10/2 10/2 10/2 10/2 10/2 10/2 10/2 10/2 10/2 10/2 10/2 10/2 10/2 10/2 10/2 10/2 10/2 10/2 10/2 10/2 10/2 10/2 10/2 10/2 10/2 10/2 10/2 10/2 10/2 10/2 10/2 10/2 10/2 10/2 10/2 10/2 10/2 10/2 10/2 10/2 10/2 10/2 10/2 10/2 10/2 10/2 10/2 10/2 10/2 10/2 10/2 10/2 10/2 10/2 10/2 10/2 10/2 10/2 10/2 10/2 10/2 10/2 10/2 10/2 10/2 10/2 10/2 10/2 10/2 10/2 10/2 10/2 10/2 10/2 10/2 10/2 10/2 10/2 10/2 10/2 10/2 10/2 10/2 10/2 10/2 10/2 10/2 10/2 10/2 10/2 10/2 10/2 10/2 10/2 10/2 10/2 10/2 10/2 10/2 10/2 10/2 10/2 10/2 10/2 10/2 10/2 10/2 10/2 10/2 10/2 10/2 10/2 10/2 10/2 10/2 10/2 10/2 10/2 10/2 10/2 10/2 10/2 10/2 10/2 10/2 10/2 10/2 10/2 10/2 10/2 10/2 10/2 10/2 10/2 10/2 10/2 10/2 10/2 10/2 10/2 10/2 10/2 10/2 10/2 10/2 10/2 10/2 10/2 10/2 10/2 10/2 10/2 10/2 10/2 10/2 10/2 10/2 10/2 10/2 10/2 10/2 10/2 10/2 10/2 10/2 10/2 10/2 10/2 10/2 10/2 10/2 10/2 10/2 10/2 10/2 10/2 10/2 10/2 10/2 10/2 10/2 10/2 10/2 10/2 10/2 10/2 10/2 10/2 10/2 10/2 10/2 10/2 10/2 10/2 10/2 10/2 10/2 10/2 10/2 10/2 10/2 10/2 10/2 10/2 10/2 10/2 10/2 10/2 10/2 10/2 10/2 10/2 10/2 10/2 10/2 10/2 10/2 10/2 10/2 10/2 10/2 10/2 10/2 10/2 10/2 10/2 10/2 10/2 10/2 10/2 10/2 10/2 10/2 10/2 10/2 10/2 10/2 10/2 10/2 10/2 10/2 10/2 10/2 10/2 10/2 10/2 10/2 10/2 10/2 10/2 10/2 10/2 10/2 10/2 10/2 10/2 10/2 10/2 10/2 10/2	Coach ason (3 k 2 0 k 28 k 28 k 28 k 29 k 28 k 28 k 28 k 28 k 29 k 28 k 28 k 29 k 28 k 28 k 29 k 28 k 28 k 29 k 28 k 28 k 28 k 29 k 28 k 28 k 28 k 29 k 28 k 28 k 29 k 29 k 28 k 29 k 28 k 29 k 29 k 29 k 29 k 29 k 29 k 29 k 29	Washington (55,212) . Jerry Burns . Joy a Goteburg, Sweden (33,115 at Phoenix Cards (45,429) (OT) Miami (51,463) son (11-5) nNFC Central at Buffalo (76,783) New England (55,545) at Chicago (63,990) Philadelphia (56,012) at Miami (59,867) Tampa Bay (48,020) at San Francisco (60,738) Detroit (45,573) at Dallas (57,830) Indianapolis Colts (58,342) at Dallas (57,830) Indianapolis Colts (58,342) at Dallas (57,830) Indianapolis Colts (58,342) at Gene Bay (48,882) Chicago (62,067) und Playotfs Minneapolis, MN) LA, Rams (57,666) al Playotfs	23) 21 16 17 13 6 7 1 24 13 4 20 24 17 3 3 0 3 18 27 233
1/17/88 1988 Head Prese 8/7 8/14 8/26 Regult 9/4 9/4 9/4 9/11 9/18 9/25 10/2 10/21 10/23 10/20 11/24 12/24 12/24 12/24 12/24 12/24 12/24 12/24 12/24 12/24 12/24 12/24 12/24 12/24 12/24 12/24 12/24 12/24 12/24 12/24 12/24 12/24 12/24 12/24 12/24 12/24 12/24 12/24 12/24 12/24 12/24 12/24 12/24 12/24 12/24 12/24 12/24 12/24 12/24 12/24 12/24 12/24 12/24 12/24 12/24 12/24 12/24 12/24 12/24 12/24 12/24 12/24 12/24 12/24 12/24 12/24 12/24 12/24 12/24 12/24 12/24 12/24 12/24 12/24 12/24 12/24 12/24 12/24 12/24 12/24 12/24 12/24 12/24 12/24 12/24 12/24 12/24 12/24 12/24 12/24 12/24 12/24 12/24 12/24 12/24 12/24 12/24 12/24 12/24 12/24 12/24 12/24 12/24 12/24 12/24 12/24 12/24 12/24 12/24 12/24 12/24 12/24 12/24 12/24 12/24 12/24 12/24 12/24 12/24 12/24 12/24 12/24 12/24 12/24 12/24 12/24 12/24 12/24 12/24 12/24 12/24 12/24 12/24 12/24 12/24 12/24 12/24 12/24 12/24 12/24 12/24 12/24 12/24 12/24 12/24 12/24 12/24 12/24 12/24 12/24 12/24 12/24 12/24 12/24 12/24 12/24 12/24 12/24 12/24 12/24 12/24 12/24 12/24 12/24 12/24 12/24 12/24 12/24 12/24 12/24 12/24 12/24 12/24 12/24 12/24 12/24 12/24 12/24 12/24 12/24 12/24 12/24 12/24 12/24 12/24 12/24 12/24 12/24 12/24 12/24 12/24 12/24 12/24 12/24 12/24 12/24 12/24 12/24 12/24 12/24 12/24 12/24 12/24 12/24 12/24 12/24 12/24 12/24 12/24 12/24 12/24 12/24 12/24 12/24 12/24 12/24 12/24 12/24 12/24 12/24 12/24 12/24 12/24 12/24 12/24 12/24 12/24 12/24 12/24 12/24 12/24 12/24 12/24 12/24 12/24 12/24 12/24 12/24 12/24 12/24 12/24 12/24 12/24 12/24 12/24 12/24 12/24 12/24 12/24 12/24 12/24 12/24 12/24 12/24 12/24 12/24 12/24 12/24 12/24 12/24 12/24 12/24 12/24 12/24 12/24 12/24 12/24 12/24 12/24 12/24 12/24 12/24 12/24 12/24 12/24 12/24 12/24 12/24 12/24 12/24 12/24 12/24 12/24 12/24 12/24 12/24 1	Coach ason (; L 200 W 28 W 29 W 24 W 28 W 24 W 28 W 24 W 24 W 36 W 36 W 31 L 10 W 36 W 32 L 7 W 14 W 49 U 23 L 1 U 10 W 49 W 28 W 49 U 24 W 49 W 28 W 49 U 2 U 2 W 49 W 28 W 49 W 49 W 49 W 49 W 49 W 49 W 49 W 49	Washington (55,212) : Jerry Burns Prove Orleans (47,624) Chicago at Goteburg, Sweden (33,115 at Phoenix Cards (45,429) (OT) Miami (51,463) son (11-5) n NFC Central at Buftalo (76,783) New England (55,543) New England (55,543) at Miami (59,867) Tampa Bay (48,020) at Sampa Bay (48,020) at Sampa Bay (48,020) at Sampa Bay (48,020) at Sampa Bay (48,020) at Green Bay (48,020) at Green Bay (48,020) at Green Bay (48,020) at Green Bay (48,020) Chicago (62,057) at Green Bay (48,052) Chicago (62,057) at Green Bay (48,052) Chicago (62,057) at Green Bay (48,052) Chicago (57,666) al Playoffs ark, San Francisco, CA)	23) 21 16 17 13 6 7 21 24 13 34 20 24 17 3 3 0 3 18 27 2 33 17
1/17/88 1988 Head Prese. 8/7 8/7 8/7 8/14 8/21 8/26 8/74 8/21 8/24 8/24 8/25 8/14 8/21 8/26 8/14 8/21 8/26 8/14 8/21 8/26 8/14 8/21 8/26 8/14 8/21 8/26 8/14 8/21 8/26 8/14 8/21 8/26 8/27 10/2 10/2 10/2 10/2 10/2 10/2 10/2 10/2 10/2 10/2 10/2 10/2 10/2 10/2 10/2 10/2 10/2 10/2 10/2 10/2 10/2 10/2 10/2 10/2 10/2 10/2 10/2 10/2 10/2 10/2 10/2 10/2 10/2 10/2 10/2 10/2 10/2 10/2 10/2 10/2 10/2 10/2 10/2 10/2 10/2 10/2 10/2 10/2 10/2 10/2 10/2 10/2 10/2 10/2 10/2 10/2 10/2 10/2 10/2 10/2 10/2 10/2 10/2 10/2 10/2 10/2 10/2 10/2 10/2 10/2 10/2 10/2 10/2 10/2 10/2 10/2 10/2 10/2 10/2 10/2 10/2 10/2 10/2 10/2 10/2 10/2 10/2 10/2 10/2 10/2 10/2 10/2 10/2 10/2 10/2 10/2 10/2 10/2 10/2 10/2 10/2 10/2 10/2 10/2 10/2 10/2 10/2 10/2 10/2 10/2 10/2 10/2 10/2 10/2 10/2 10/2 10/2 10/2 10/2 10/2 10/2 10/2 10/2 10/2 10/2 10/2 10/2 10/2 10/2 10/2 10/2 10/2 10/2 10/2 10/2 10/2 10/2 10/2 10/2 10/2 10/2 10/2 10/2 10/2 10/2 10/2 10/2 10/2 10/2 10/2 10/2 10/2 10/2 10/2 10/2 10/2 10/2 10/2 10/2 10/2 10/2 10/2 10/2 10/2 10/2 10/2 10/2 10/2 10/2 10/2 10/2 10/2 10/2 10/2 10/2 10/2 10/2 10/2 10/2 10/2 10/2 10/2 10/2 10/2 10/2 10/2 10/2 10/2 10/2 10/2 10/2 10/2 10/2 10/2 10/2 10/2 10/2 10/2 10/2 10/2 10/2 10/2 10/2 10/2 10/2 10/2 10/2 10/2 10/2 10/2 10/2 10/2 10/2 10/2 10/2 10/2 10/2 10/2 10/2 10/2 10/2 10/2 10/2 10/2 10/2 10/2 10/2 10/2 10/2 10/2 10/2 10/2 10/2 10/2 10/2 10/2 10/2 10/2 10/2 10/2 10/2 10/2 10/2 10/2 10/2 10/2 10/2 10/2 10/2 10/2 10/2 10/2 10/2 10/2 10/2 10/2 10/2 10/2 10/2 10/2 10/2 10/2 10/2 10/2 10/2 10/2 10/2 10/2 10/2 10/2 10/2 10/2 10/2 10/2 10/2 10/2 10/2 10/2 10/2 10/2 10/2 10/2 10/2 10/2 10/2 10/2 10/2 10/2 10/2 10/2 10/2 10/2 10/2 10/2 10/2 10/2 10/2 10/2 10/2 10/2 10/2 10/2 10/2 10/2	Coach ason (; L 200 W 28 W 29 W 24 W 28 W 24 W 28 W 24 W 24 W 36 W 36 W 31 L 10 W 36 W 32 L 7 W 14 W 49 U 23 L 1 U 10 W 49 W 28 W 49 U 24 W 49 W 28 W 49 U 2 U 2 W 49 W 28 W 49 W 49 W 49 W 49 W 49 W 49 W 49 W 49	Washington (55,212) . Jerry Burns . Joy a Goteburg, Sweden (33,115 at Phoenix Cards (45,429) (OT) Miami (51,463) son (11-5) nNFC Central at Buffalo (76,783) New England (55,545) at Chicago (63,990) Philadelphia (56,012) at Miami (59,867) Tampa Bay (48,020) at San Francisco (60,738) Detroit (45,573) at Dallas (57,830) Indianapolis Colts (58,342) at Dallas (57,830) Indianapolis Colts (58,342) at Dallas (57,830) Indianapolis Colts (58,342) at Gene Bay (48,882) Chicago (62,067) und Playotfs Minneapolis, MN) LA, Rams (57,666) al Playotfs	23) 21 16 17 13 6 7 1 24 13 4 20 24 17 3 3 0 3 18 27 233
1/17/88 1988 Head Prese 8/7 8/14 8/21 8/26 Regult 9/14 9/18 9/14 9/17 10/21 10/21 10/21 10/21 10/21 10/21 10/21 11/24 12/21 12/19 NFC F (Mettro NFC D (Candi) 1/1/89	Coach ason (; L 200 W 28 W 29 W 24 W 28 W 24 W 28 W 24 W 24 W 36 W 36 W 31 L 10 W 36 W 32 L 7 W 14 W 49 U 23 L 1 U 10 W 49 W 28 W 49 U 24 W 49 W 28 W 49 U 2 U 2 W 49 W 28 W 49 W 49 W 49 W 49 W 49 W 49 W 49 W 49	Washington (55,212) : Jerry Burns Prove Orleans (47,624) Chicago at Goteburg, Sweden (33,115 at Phoenix Cards (45,429) (OT) Miami (51,463) son (11-5) n NFC Central at Buftalo (76,783) New England (55,543) New England (55,543) at Miami (59,867) Tampa Bay (48,020) at Sampa Bay (48,020) at Sampa Bay (48,020) at Sampa Bay (48,020) at Sampa Bay (48,020) at Green Bay (48,020) at Green Bay (48,020) at Green Bay (48,020) at Green Bay (48,020) Chicago (62,057) at Green Bay (48,052) Chicago (62,057) at Green Bay (48,052) Chicago (62,057) at Green Bay (48,052) Chicago (57,666) al Playoffs ark, San Francisco, CA)	23) 21 16 17 13 6 7 21 24 13 34 20 24 17 3 3 0 3 18 27 2 33 17
1/17/86 1988 Head Presex 8/7 8/14 8/21 8/26 Regui 9/4 9/11 9/25 10/2 10/2 10/2 10/2 10/2 10/2 10/2 10/2 11/2 11/2 NFC F (Metro 12/26 NFC 10 (Candil 1/1/89 1989	BL 10 Coach asson (2) Asson (2) (2) W 18 W 19 W 24 406 L 10 W 31 L L 10 W 33 L L 10 W 33 L L 14 W 43 W 49 L 21 W 44 W 43 W 45 L L 26 W 45 L U 28 406 cirst-Radome, W 28 W 28 W 20 Strist-Radome, L 9	Washington (55,212) : Jerry Burns Prev Orleans (47,624) Chicago at Goteburg, Sweden (33,115 at Phoenix Cards (45,429) (OT) Miami (51,463) son (11-5) n MFC Central at Buftalo (76,783) New England (55,545) at Chicago (63,990) Philadelphia (66,012) at Miami (59,867) Tampa Bay (55,374) Green Bay (56,374) Green Bay (48,020) at San Francisco (60,738) Detroit (46,379) New Orleans (61,215) at Grien Bay (48,892) Chicago (62,067) 2 und Playoffs Park, San Francisco, CA) San Francisco (61,848)	23) 21 16 17 13 6 7 21 24 13 34 20 24 17 3 3 0 24 17 3 18 27 233 17
1/17/86 1988 Head Presex 8/7 8/14 8/26 Regult 9/4 9/34 9/25 10/21 10/21 10/21 10/21 10/21 10/21 11/22 11/22 11/22 12/24 12/24 12/24 12/24 12/24 12/24 12/24 12/24 12/24 12/24 12/24 12/24 12/24 12/24 12/24 12/24 12/24 12/24 12/24 12/24 12/24 12/24 12/24 12/24 12/24 12/24 12/24 12/24 12/24 12/24 12/24 12/24 12/24 12/24 12/24 12/24 12/24 12/24 12/24 12/24 12/24 12/24 12/24 12/24 12/24 12/24 12/24 12/24 12/24 12/24 12/24 12/24 12/24 12/24 12/24 12/24 12/24 12/24 12/24 12/24 12/24 12/24 12/24 12/24 12/24 12/24 12/24 12/24 12/24 12/24 12/24 12/24 12/24 12/24 12/24 12/24 12/24 12/24 12/24 12/24 12/24 12/24 12/24 12/24 12/24 12/24 12/24 12/24 12/24 12/24 12/24 12/24 12/24 12/24 12/24 12/24 12/24 12/24 12/24 12/24 12/24 12/24 12/24 12/24 12/24 12/24 12/24 12/24 12/24 12/24 12/24 12/24 12/24 12/24 12/24 12/24 12/24 12/24 12/24 12/24 12/24 12/24 12/24 12/24 12/24 12/24 12/24 12/24 12/24 12/24 12/24 12/24 12/24 12/24 12/24 12/24 12/24 12/24 12/24 12/24 12/24 12/24 12/24 12/24 12/24 12/24 12/24 12/24 12/24 12/24 12/24 12/24 12/24 12/24 12/24 12/24 12/24 12/24 12/24 12/24 12/24 12/24 12/24 12/24 12/24 12/24 12/24 12/24 12/24 12/24 12/24 12/24 12/24 12/24 12/24 12/24 12/24 12/24 12/24 12/24 12/24 12/24 12/24 12/24 12/24 12/24 12/24 12/24 12/24 12/24 12/24 12/24 12/24 12/24 12/24 12/24 12/24 12/24 12/24 12/24 12/24 12/24 12/24 12/24 12/24 12/24 12/24 12/24 12/24 12/24 12/24 12/24 12/24 12/24 12/24 12/24 12/24 12/24 12/24 12/24 12/24 12/24 12/24 12/24 12/24 12/24 12/24 12/24 12/24 12/24 12/24 12/24 12/24 12/24 12/24 12/24 12/24 12/24 12/24 12/24 12/24 12/24 12/24 12/24 12/24 12/24 12/24 12/24 12/24 12/24 12/24 12/24 12/24 12/24 12/24 12/24 12/24 12/24 12/24 12/24 12/24 12/24 12/24 12/24 12/24 12/24 12/24 12/24 12/24 12/24 12/24 12/24 12/24 1	Coach asson (2 U 20 W 28 W 19 W 24 W 28 W 29 W 24 ar Seaa C 20 W 24 W 24 U 21 W 23 U 7 W 31 W 23 U 7 W 31 U 7 W 31 U 7 W 24 U 21 W 23 U 7 W 14 U 21 W 23 U 7 W 14 U 21 W 24 W 24 U 21 W 24 W 24 U 21 W 24 W 24 W 24 U 21 W 24 W 24 W 24 U 21 W 24 W 24 U 21 W 24 W 24 W 24 U 21 W 24 W 24 U 21 W 24 U 21 W 24 U 21 W 24 W 24 U 21 W 24 W 24 U 21 W 24 U 21 W 24 U 21 W 24 U 21 W 24 U 24 W 24 W 24 U 24 W 24 U 24 W 24 U 24 W 24 W 24 U 24 U 24 W 24 U 24 U 24 U 24 U 24 U 24 U 24 U 24 U	Washington (55,212) : Jerry Burns -1) New Orleans (47,624) Chicago at Goteburg, Sweden (33,115 at Phoenix Caris (45,429) (OT) Miami (51,463) son (11-5) n NFC Central at Buffalo (76,783) New England (55,545) at Chicago (63,990) Philadelphia (56,012) at Miami (59,987) Tampa Bay (56,012) at Miami (59,987) Tampa Bay (55,734) d Tampa Bay (48,020) at San Francisco (60,738) Detroit (46,379) New Orleans (61,215) at Green Bay (48,892) Chicago (62,067) 2 und Playoffs Minneapolis, MN) LA. Rams (57,666) al Playoffs Park, San Francisco, CA) San Francisco (61,848)	23) 21 16 17 13 6 7 21 24 13 34 20 24 17 3 3 0 24 17 3 18 27 233 17
1/17/86 1988 Head Prese: 8/7 8/14 8/2 8/2 8/2 8/2 8/2 8/2 8/2 8/2	Coach asson (2 W 28 W 19 W 24 L 20 W 28 W 19 W 24 L 10 W 31 L 10 W 34 L 10 W 31 L 10 W 34 L 10 W 31 L 10 W 31 L 10 W 31 L 10 W 31 L 20 W 28 W 42 W 42 W 43 W 42 L 21 W 44 W 43 U 22 W 44 W 43 W 42 L 21 U 20 W 44 W 43 L 21 U 20 W 44 W 43 L 21 L 10 W 28 W 44 W 43 L 21 L 10 W 28 W 44 W 43 L 21 U 20 W 28 W 44 W 43 L 21 U 20 W 28 W 44 W 43 L 21 U 20 W 28 W 19 W 31 L 10 W 44 W 43 W 42 W 44 W 43 W 42 W 44 W 43 W 44 W 43 W 44 W 43 W 44 W 43 W 44 W 44	Washington (55,212) : Jerry Burns Prove Orleans (47,624) Chicago at Goteburg, Sweden (33,115 at Phoenix Cards (45,429) (OT) Miami (51,463) son (11-5) nNFC Central at Buftalo (76,783) New England (55,545) at Chicago (63,990) Philadelphia (56,012) at Miami (59,867) Tampa Bay (48,020) at San Francisco (60,738) Detroit (45,573) at Dallas (57,830) Indianapolis Colts (58,342) at Dallas (57,666) al Playoffs Minneapolis, MN) L.A. Rams (57,666) al Playoffs Ark, San Francisco, CA) San Francisco (61,848)	23) 21 16 17 13 6 7 21 24 13 34 20 24 17 3 0 3 18 27 233 17 34
1/17/88 1988 Head Prese. 8/7 8/14 8/2 8/2 8/2 8/2 10/2 10/2 10/2 10/2 10/2 10/2 10/2 10	Coach asson (2 W 28 W 19 W 24 L 20 W 28 W 19 W 24 L 10 W 31 L 10 W 34 L 10 W 31 L 10 W 34 L 10 W 31 L 10 W 31 L 10 W 31 L 10 W 31 L 20 W 28 W 42 W 42 W 43 W 42 L 21 W 44 W 43 U 22 W 44 W 43 W 42 L 21 U 20 W 44 W 43 L 21 U 20 W 44 W 43 L 21 L 10 W 28 W 44 W 43 L 21 L 10 W 28 W 44 W 43 L 21 U 20 W 28 W 44 W 43 L 21 U 20 W 28 W 44 W 43 L 21 U 20 W 28 W 19 W 31 L 10 W 44 W 43 W 42 W 44 W 43 W 42 W 44 W 43 W 44 W 43 W 44 W 43 W 44 W 43 W 44 W 44	Washington (55,212) : Jerry Burns Prev Orleans (47,624) Chicago at Goteburg, Sweden (33,115 at Phoenix Cards (45,429) (0T) Miami (51,463) son (11-5) n NFC Central at Buftalo (76,783) New England (55,543) New England (55,543) Philadelphia (56,012) at Miami (59,667) Tampa Bay (48,020) at Tampa Bay (48,020) at Tampa Bay (48,020) at Tampa Bay (48,020) at Tampa Bay (48,020) at Green Bay (48,020) at Green Bay (48,020) at Green Bay (48,020) at Green Bay (48,020) Chicago (62,067) at Green Bay (48,892) Chicago (62,067) at Green Bay (48,892) Chicago (62,067) at Green Bay (48,892) Chicago (62,067) Chicago (62,067) C	23) 21 16 17 13 6 7 21 24 13 34 20 24 17 3 18 27 23 3 18 27 34 13
1/17/86 1988 Head Prese, 8/7 8/14 8/26 1/27 1/27 1/27 1/27 1/27 1/27 1/27 1/27 1/27 1/27 1/27 1/27 1/27 1/27 1/27 1/27 1/27 1/27 1/27 1/27 1/27 1/27 1/27 1/27 1/27 1/27 1/27 1/27 1/27 1/27 1/27 1/27 1/27 1/27 1/27 1/27 1/27 1/27 1/27 1/27 1/27 1/27 1/27 1/27 1/27 1/27 1/27 1/27 1/27 1/27 1/27 1/27 1/27 1/27 1/27 1/27 1/27 1/27 1/27 1/27 1/27 1/27 1/27 1/27 1/27 1/27 1/27 1/27 1/27 1/27 1/27 1/27 1/27 1/27 1/27 1/27 1/27 1/27 1/27 1/27 1/27 1/27 1/27 1/27 1/27 1/27 1/27 1/27 1/27 1/27 1/27 1/27 1/27 1/27 1/27 1/27 1/27 1/27 1/27 1/27 1/27 1/27 1/27 1/27 1/27 1/27 1/27 1/27 1/27 1/27 1/27 1/27 1/27 1/27 1/27 1/27 1/27 1/27 1/27 1/27 1/27 1/27 1/27 1/27 1/27 1/27 1/27 1/27 1/27 1/27 1/27 1/27 1/27 1/27 1/27 1/27 1/27 1/27 1/27 1/27 1/27 1/27 1/27 1/27 1/27 1/27 1/27 1/27 1/27 1/27 1/27 1/27 1/27 1/27 1/27 1/27 1/27 1/27 1/27 1/27 1/27 1/27 1/27 1/27 1/27 1/27 1/27 1/27 1/27 1/27 1/27 1/27 1/27 1/27 1/27 1/27 1/27 1/27 1/27 1/27 1/27 1/27 1/27 1/27 1/27 1/27 1/27 1/27 1/27 1/27 1/27 1/27 1/27 1/27 1/27 1/27 1/27 1/27 1/27 1/27 1/27 1/27 1/27 1/27 1/27 1/27 1/27 1/27 1/27 1/27 1/27 1/27 1/27 1/27 1/27 1/27 1/27 1/27 1/27 1/27 1/27 1/27 1/27 1/27 1/27 1/27 1/27 1/27 1/27 1/27 1/27 1/27 1/27 1/27 1/27 1/27 1/27 1/27 1/27 1/27 1/27 1/27 1/27 1/27 1/27 1/27 1/27 1/27 1/27 1/27 1/27 1/27 1/27 1/27 1/27 1/27 1/27 1/27 1/27 1/27 1/27 1/27 1/27 1/27 1/27 1/27 1/27 1/27 1/27 1/27 1/27 1/27 1/27 1/27 1/27 1/27 1/27 1/27 1/27 1/27 1/27 1/27 1/27 1/27 1/27 1/27 1/27 1/27 1/27 1/27 1/27 1/27 1/27 1/27 1/27 1/27 1/27 1/27 1/27 1/27 1/27 1/27 1/27 1/27 1/27 1/27 1/27 1/27 1/27 1/27 1/27 1/27 1/27 1/27 1/27 1/27 1/27 1/27 1/27 1/27 1/27 1/27 1/27 1/27 1/27 1/27 1/27 1/27 1/27 1/27 1/27 1/27 1/27 1/	Coach asson (2) W 28 W 19 W 24 L 20 W 29 W 24 U 19 W 24 L 10 W 31 U 20 W 31 U 20 W 31 U 30 W 44 U 40 W 43 U 40 U 40 U 40 U 40 U 40 U 40 U 40 U 40	Washington (55,212) : Jerry Burns -11) New Orleans (47,624) Chicago at Goteburg, Sweden (33,115 at Phoenix Carts (45,429) (OT) Miami (51,463) son (11-5) n NFC Central at Buffalo (76,783) New England (55,545) at Chicago (63,990) Philadelphia (56,012) at Miami (59,067) Tampa Bay (40,020) at San Francisco (60,738) Detroit (46,379) New Orleans (61,215) at Gen Bay (48,822) Chicago (62,067) und Playoffs Minneapolis, MN) L.A. Rams (57,666) al Playoffs Minneapolis, MN) L.A. Rams (57,666) al Playoffs Ark, San Francisco, CA) San Francisco (61,848) : Jerry Burns -17) Kansas City at Memphis (63,528)	23 21 16 17 13 6 7 21 24 33 20 24 17 3 3 18 27 23 3 18 27 3 3 17 34 13 13
1/17/86 1988 Head Prese. 8/7 8/74 8/24 8/21 8/26 10/21 10/21 10/21 10/21 10/21 10/21 10/21 10/21 10/21 10/21 10/21 11/20 NFC F (Candl 1/1/89 Head Prese. 8/12 8/12 12/21 12/21 12/21 12/21 12/21 12/21 12/21 12/21 12/21 12/21 12/21 12/21 12/21 12/21 12/21 12/21 12/21 12/21 12/21 12/21 12/21 12/21 12/21 12/21 12/21 12/21 12/21 12/21 12/21 12/21 12/21 12/21 12/21 12/21 12/21 12/21 12/21 12/21 12/21 12/21 12/21 12/21 12/21 12/21 12/21 12/21 12/21 12/21 12/21 12/21 12/21 12/21 12/21 12/21 12/21 12/21 12/21 12/21 12/21 12/21 12/21 12/21 12/21 12/21 12/21 12/21 12/21 12/21 12/21 12/21 12/21 12/21 12/21 12/21 12/21 12/21 12/21 12/21 12/21 12/21 12/21 12/21 12/21 12/21 12/21 12/21 12/21 12/21 12/21 12/21 12/21 12/21 12/21 12/21 12/21 12/21 12/21 12/21 12/21 12/21 12/21 12/21 12/21 12/21 12/21 12/21 12/21 12/21 12/21 12/21 12/21 12/21 12/21 12/21 12/21 12/21 12/21 12/21 12/21 12/21 12/21 12/21 12/21 12/21 12/21 12/21 12/21 12/21 12/21 12/21 12/21 12/21 12/21 12/21 12/21 12/21 12/21 12/21 12/21 12/21 12/21 12/21 12/21 12/21 12/21 12/21 12/21 12/21 12/21 12/21 12/21 12/21 12/21 12/21 12/21 12/21 12/21 12/21 12/21 12/21 12/21 12/21 12/21 12/21 12/21 12/21 12/21 12/21 12/21 12/21 12/21 12/21 12/21 12/21 12/21 12/21 12/21 12/21 12/21 12/21 12/21 12/21 12/21 12/21 12/21 12/21 12/21 12/21 12/21 12/21 12/21 12/21 12/21 12/21 12/21 12/21 12/21 12/21 12/21 12/21 12/21 12/21 12/21 12/21 12/21 12/21 12/21 12/21 12/21 12/21 12/21 12/21 12/21 12/21 12/21 12/21 12/21 12/21 12/21 12/21 12/21 12/21 12/21 12/21 12/21 12/21 12/21 12/21 12/21 12/21 12/21 12/21 12/21 12/21 12/21 12/21 12/21 12/21 12/21 12/21 12/21 12/21 12/21 12/21 12/21 12/21 12/21 12/21 12/21 12/21 12/21 12/21 12/21 12/21 12/21 12/21 12/21 12/21 12/21 12/21 12/21 12/21 12/21 12/21 12/21	Coach asson (2) W 28 W 19 W 24 L 20 W 29 W 24 U 19 W 24 L 10 W 31 U 20 W 31 U 20 W 31 U 30 W 44 U 40 W 43 U 40 U 40 U 40 U 40 U 40 U 40 U 40 U 40	Washington (55,212) : Jerry Burns Prev Orleans (47,624) Chicago at Goteburg, Sweden (33,115 at Phoenix Cards (45,429) (OT) Miami (51,463) son (11-5) n MFC Central at Buftalo (76,783) New England (55,545) at Chicago (63,990) Philadelphia (66,012) at Miami (59,867) Tampa Bay (55,374) Green Bay (56,073) at Chicago (63,990) Philadelphia (56,012) at Miami (59,867) Tampa Bay (48,020) at San Francisco (60,738) Detroit (46,379) New Orleans (61,215) at Green Bay (48,892) Chicago (62,067) at Minneapolis, MN) LA, Rams (57,666) al Playoffs Park, San Francisco, CA) San Francisco (61,248) Chicago (62,047) Chicago (62,047) Chicago (62,048) Chicago (62,057) Chicago (50,057) Chicago (50,0	23) 21 16 17 13 6 7 21 24 13 34 20 24 17 3 8 27 3 18 27 23 3 17 34 13 13 24
1/17/86 1988 Head Prese. 8/7 8/14 8/26 9/4 9/4 9/4 9/4 9/4 9/4 9/25 10/2 10/9 10/16 10/23 11/20 11/24 12/11 12/24 12/21 12/24 12/21 12/24 12/24 12/24 12/24 12/24 12/24 12/24 12/24 12/24 12/24 12/24 12/24 12/24 12/24 12/24 12/24 12/24 12/24 12/24 12/24 12/24 12/24 12/24 12/24 12/24 12/24 12/24 12/24 12/24 12/24 12/24 12/24 12/24 12/24 12/24 12/24 12/24 12/24 12/24 12/24 12/24 12/24 12/24 12/24 12/24 12/24 12/24 12/24 12/24 12/24 12/24 12/24 12/24 12/24 12/24 12/24 12/24 12/24 12/24 12/24 12/24 12/24 12/24 12/24 12/24 12/24 12/24 12/24 12/24 12/24 12/24 12/24 12/24 12/24 12/24 12/24 12/24 12/24 12/24 12/24 12/24 12/24 12/24 12/24 12/24 12/24 12/24 12/24 12/24 12/24 12/24 12/24 12/24 12/24 12/24 12/24 12/24 12/24 12/24 12/24 12/24 12/24 12/24 12/25 12/24 12/24 12/24 12/25 12/24 12/25 12/24 12/24 12/25 12/24 12/25 12/24 12/25 12/24 12/25 12/24 12/25 12/24 12/25 12/24 12/25 12/24 12/25 12/25 12/25 12/25 12/25 12/25 12/25 12/25 12/25 12/25 12/25 12/25 12/25 12/25 12/25 12/25 12/25 12/25 12/25 12/25 12/25 12/25 12/25 12/25 12/25 12/25 12/25 12/25 12/25 12/25 12/25 12/25 12/25 12/25 12/25 12/25 12/25 12/25 12/25 12/25 12/25 12/25 12/25 12/25 12/25 12/25 12/25 12/25 12/25 12/25 12/25 12/25 12/25 12/25 12/25 12/25 12/25 12/25 12/25 12/25 12/25 12/25 12/25 12/25 12/25 12/25 12/25 12/25 12/25 12/25 12/25 12/25 12/25 12/25 12/25 12/25 12/25 12/25 12/25 12/25 12/25 12/25 12/25 12/25 12/25 12/25 12/25 12/25 12/25 12/25 12/25 12/25 12/25 12/25 12/25 12/25 12/25 12/25 12/25 12/25 12/25 12/25 12/25 12/25 12/25 12/25 12/25 12/25 12/25 12/25 12/25 12/25 12/25 12/25 12/25 12/25 12/25 12/25 12/25 12/25 12/25 12/25 12/25 12/25 12/25 12/25 12/25 12/25 12/25 12/25 12/25 12/25 12/25 12/25 12/25 12/25 12/25 12/25 12/25 12/25 12/25 12/25 12/25 12/25	Coach ason (2 2 0 2 0 2 0 2 0 2 0 2 0 2 0 2 0 2 0 2	Washington (55,212) : Jerry Burns Prev Orleans (47,624) Chicago at Goteburg, Sweden (33,115 at Phoenix Cards (45,429) (OT) Miami (51,463) son (11-5) n NFC Central at Buftalo (76,783) New England (55,545) at Chicago (63,990) Philadelphia (56,012) at Miami (59,867) Tampa Bay (56,374) Green Bay (48,020) at San Francisco (60,788) Detroit (46,379) New Orleans (61,215) at Gene Bay (48,882) Chicago (62,067) at Playoffs Minneapolis, MN) L.A. Rams (57,666) al Playoffs Park, San Francisco, CA) San Francisco (61,848) : Jerry Burns P-1) Kansas City at Memphis (63,528) Washington (50,213) at L.A. Rams (45,087) Cincinnati (49,867) Son (10-6)	23 21 16 17 13 6 7 21 24 33 20 24 17 3 3 18 27 23 3 18 27 3 3 17 34 13 13
1/17/86 1988 Head Prese, 8/7 8/14 8/2 8/7 8/14 8/2 19/4 9/4 9/2 10/9 10/2 10/2 10/2 10/2 10/2 10/2 10/2 10/2	BL 10 Coach asson (2) asson (2) 20 W 28 W 19 W 24 ar Sea: 27 W 14 W 23 L 10 W 24 L 21 W 42 L 14 W 43 W 23 L 14 W 43 W 23 L 14 W 43 W 42 L 14 W 43 W 42 W 42 W 42 W 28 ivision 406 irst-FAO 406 Gorach asson (2) W 23 W 24 W 14 <t< td=""><td>Washington (55,212) : Jerry Burns -1) New Orleans (47,624) Chicago at Goteburg, Sweden (33,115 at Phoenix Caris (45,429) (OT) Miami (51,463) son (11-5) n NFC Central at Buffalo (76,783) New England (55,545) at Chicago (63,990) Philadelphia (56,012) at Miami (59,067) Tampa Bay (56,012) at Miami (59,067) Tampa Bay (48,020) at Chicago (63,784) Detroit (46,379) New Orleans (61,215) at Oter Bay (48,379) New Orleans (61,215) at Green Bay (48,872) Chicago (62,067) 20 20 20 21 21 21 21 21 22 23 24 24 25 25 25 25 25 25 25 25 25 25</td><td>23) 21 16 17 13 6 7 21 24 13 34 20 24 17 3 8 27 3 18 27 23 3 17 34 13 13 24</td></t<>	Washington (55,212) : Jerry Burns -1) New Orleans (47,624) Chicago at Goteburg, Sweden (33,115 at Phoenix Caris (45,429) (OT) Miami (51,463) son (11-5) n NFC Central at Buffalo (76,783) New England (55,545) at Chicago (63,990) Philadelphia (56,012) at Miami (59,067) Tampa Bay (56,012) at Miami (59,067) Tampa Bay (48,020) at Chicago (63,784) Detroit (46,379) New Orleans (61,215) at Oter Bay (48,379) New Orleans (61,215) at Green Bay (48,872) Chicago (62,067) 20 20 20 21 21 21 21 21 22 23 24 24 25 25 25 25 25 25 25 25 25 25	23) 21 16 17 13 6 7 21 24 13 34 20 24 17 3 8 27 3 18 27 23 3 17 34 13 13 24

9/17 L 7 at Chicago (66,475) 38 9/24 14 at Pittsburgh (50,744) 27 L 10/1 W 17 Tampa Bay (54,817) 3 W 24 Detroit (55,380) 17 10/8 10/15 W 26 Green Bay (62,075) 14 W 20 at Detroit (51,579) 7 10/22 10/30 14 at N.Y. Giants (76,041) 24 11/5 W 23 L.A. Rams (59,600) (OT) 21 11/12 W 24 at Tampa Bay (56,271) 10 11/19 L 9 at Philadelphia (65,944) 10 11/26 19 at Green Bay (Milw.) (55,592) 20 12/3 W 27 Chicago (60,664) 16 12/10 W 43 Atlanta (58,116) 17 12/17 17 at Cleveland (70,777) (OT) 23 12/25 W 29 Cincinnati (58,829) 21 351 275 NFC Divisional Playoffs (Candlestick Park, San Francisco, CA) 1/6/90 L 13 San Francisco (64,585) 41 1990 Head Coach: Jerry Burns Preseason (3-1) 8/11 L 10 New Orleans (48,154) 8/11 13 W 23 at Cleveland (60,989) 20 8/19 8/26 W 22 Houston (46,191) 21 W 20 at Miami (44,689) 17 8/31 Regular Season (6-10) Finish: 5th in NFC Central 9/9 L 21 at Kansas City (68,363) 24 W 32 New Orleans (56,272) 9/16 3 L 16 at Chicago (65,420) 19 9/23 Tampa Bay (54,462) (OT) Detroit (57,586) 9/30 L 20 23 10/7 27 34 L 32 10/15 L 24 at Philadelphia (66,296) 10 at Green Bay (Milw.) (55,125) 24 10/28 L W 27 Denver (57,331) 22 11/4 11/11 W 17 at Detroit (68,264) 7 11/18 W 24 at Seattle (59,735) 21 W 41 Chicago (58,866) 13 11/25 12/2 W 23 Green Bay (62,058) 7 12/9 L 15 at N.Y. Giants (76,121) 23 12/16 13 26 L at Tampa Bay (47,272) 12/22 L 24 L.A. Raiders (53,899) 28 17 San Francisco (51,590) 20 12/30 L 351 326 1991 Head Coach: Jerry Burns Preseason (2-2) L 21 at New Orleans (58,953) W 34 Pittsburgh (44,959) 24 8/3 8/10 24 L 24 at Cincinnati (56,358) (OT) W 31 Cleveland (45,925) 8/17 27 8/23 7 Regular Season (8-8) Finish: 3rd in NFC Central L 6 at Chicago (64,112) W 20 at Atlanta (50,936) 10 9/19/8 19 14 9/15 W 17 San Francisco (59,148) 9/22 0 at New Orleans (68,591) 26 L 9/29 6 Denver (55,031) 13 10/6 20 at Detroit (63,423) 24 W 34 Phoenix Cards (51,209) 10/13 7 23 at New England (45,367) (OT) 26 0 10/20 L W 28 at Phoenix Cards (45,447) 10/27W 28 13 Tampa Bay (35,737) 11/11 17 Chicago (59,001) 34 11/17 W 35 at Green Bay (57,614) 21 14 Detroit (51,644) 34 11/24 12/8 W 26 at Tampa Bay (41,091) 24 W 20 L.A. Rams (61,518) 14 12/15 27 12/21 7 Green Bay (52,860) 301 306 1992 Head Coach: Dennis Green Preseason (4-0) 8/8 W 24 Buffalo (36,603) 3 8/15 W 30 Kansas City (38,132) 0 8/24 W 56 at Cleveland (55,775) 3 8/29 W 30 at Washington (55,855) 0 Regular Season (11-5) Finish: NFC Central Champions 9/6 W 23 at Green Bay (58,617) (OT) 20 9/13 17 at Detroit (57,519) 31 9/20 W 26 Tampa Bay (48,113) 20 9/27 W 42 at Cincinnati (53,847) 7 20 10/4W 21 Chicago (60,992) 10/15 W 31 Detroit (52,816) 14 10/25 L 13 Washington (59,098) 15

11/2	W 38	at Chicago (61,257)	10
11/8 11/15	W 35 L 13	at Tampa Bay (49,095) Houston (56,726)	7 17
11/22	W 17	Cleveland (53,323)	13
11/29	W 31	at L.A. Rams (54,831)	17
12/6 12/13	L 17 L 17	at Philadelphia (65,280) San Francisco (60,685)	28 20
12/20	W 6	at Pittsburgh (53,613)	3
12/27	W 27 374	Green Bay (61,461)	7
NFC F		und Playoffs	249
		Minneapolis, MN)	0.4
1/2/93	L 7	Washington (57,353)	24
1993			
		: Dennis Green	
<i>Prese</i> 8/1	ason (4 W 13	at Dallas (60,110)	7
8/7	W 20	Buffalo at Berlin, Germany (67,	132) 6
8/14 8/21	W 23 L 20	Seattle (42,240) at Kansas City (73,080)	10 27
8/26	W 30	Pittsburgh (41,512)	13
Regul	ai sea	SUII 19-77	
9/5	L 7	n NFC Central at L.A. Raiders (44,120)	24
9/12	W 10	Chicago (57,921)	7
9/26 10/3	W 15 L 19	Green Bay (61,746) at San Francisco (63,071)	13 38
10/10	W 15	Tampa Bay (54,215)	0
10/25		at Chicago (64,677)	12
10/31 11/7	L 27 L 17	Detroit (53,428) San Diego (55,527)	30 30
11/14		at Denver (67,329)	23
11/21	L 10 L 14	at Tampa Bay (40,848)	23
11/28 12/5		New Orleans (53,030) at Detroit (63,216)	17 0
12/12	L 20	Dallas (63,321)	37
12/19 12/26	W 21	at Green Bay (Milw.) (54,773) Kansas City (59,236)	17 10
12/20	W 30 W 14	at Washington (42,836)	9
	277		290
		und Playoffs um, East Rutherford, NJ)	
1/9/94	L 10	N.Y. Giants (75,089)	17
1994			
1994 Head	Coach	· Dennis Green	
Head Prese	ason (3	: Dennis Green 3-2)	
Head Prese	ason (3 L 9	3-2) at Dallas (59,062)	17
Head Prese 7/31 8/7	ason (3	3-2) at Dallas (59,062) Kansas City at Tokyo, Japan (49,	
Head Prese 7/31 8/7 8/13 8/20	ason (3 L 9 W 17 W 21	3-2) at Dallas (59,062) Kansas City at Tokyo, Japan (49, New Orleans (46,067)	555) 9 17 30
Head Prese 7/31 8/7 8/13 8/20 8/26	ason (3 L 9 W 17 W 21 L 19 W 31	3-2) at Dallas (59,062) Kansas City at Tokyo, Japan (49, New Orleans (46,067) at Seattle (45,497) Miami (46,933)	555) 9 17
Head Prese 7/31 8/7 8/13 8/20 8/26 Regul Finish	ason (3 L 9 W 17 W 21 L 19 W 31 ar Seas	3-2) at Dallas (59,062) Kansas City at Tokyo, Japan (49, New Orleans (46,067) at Seattle (45,497) Miami (46,933) son (10-6) Central Champions	555) 9 17 30 16
Head Prese 7/31 8/7 8/13 8/20 8/26 Regul Finish 9/4	ason (3 L 9 W 17 U 21 L 19 W 31 W 31 Car Seas L 10	3-2) at Dallas (59,062) Kansas City at Tokyo, Japan (49, New Orleans (46,067) at Seattle (45,497) Miami (46,933) son (10-6) Central Champions at Green Bay (59,487)	555) 9 17 30 16
Head Prese 7/31 8/7 8/13 8/20 8/26 Regul Finish 9/4 9/11	ason (3 L 9 W 17 W 21 L 19 W 31 ar Seas	5-2) at Dallas (59,062) Kanasa City at Tokyo, Japan (49, New Orleans (46,067) at Seattle (45,497) Miami (46,933) son (10-6) Central Champions at Green Bay (59,487) Detroit (57,349)	555) 9 17 30 16
Head Preser 7/31 8/7 8/13 8/20 8/26 Regul Finish 9/4 9/11 9/18 9/25	ason (3 L 9 W 17 W 21 L 19 W 31 ar Sea : NFC 0 L 10 W 10 W 42 W 38	1-2) at Dallas (59,062) Kansas City at Tokyo, Japan (49, New Orleans (46,067) Miami (46,933) son (10-6) Central Champions at Green Bay (59,487) Detroit (57,349) at Chicago (61,073) Miami (46,035)	555) 9 17 30 16 16 3 14
Head Prese 7/31 8/7 8/13 8/20 8/26 Regul Finish 9/4 9/11 9/18 9/25 10/2	ason (3 L 9 W 17 W 21 L 19 W 31 ar Seas c NFC 0 W 10 W 42 W 38 L 7	F-2) at Dallas (59,062) Kanas City at Tokyo, Japan (49, New Orieans (46,067) Miami (46,933) son (10-6) Central Champions at Green Bay (59,487) Detroit (57,349) at Chicago (61,073) Miami (64,035) at Arizona Cards (67,950)	555) 9 17 30 16 3 14 35 17
Head Prese. 7/31 8/7 8/20 8/26 Regul Finish 9/4 9/11 9/18 9/25 10/2 10/20	ason (3 L 9 W 17 W 21 L 19 W 31 ar Seas ar NFC 0 W 10 W 42 W 38 L 7 W 27 W 13	F-2) at Dallas (59,062) Kanas City at Tokyo, Japan (49, New Orleans (46,067) Miami (46,933) son (10-6) Dentral Champions at Green Bay (59,487) Detroit (57,349) at Africopa (61,073) Miami (64,035) at Africopa Cards (67,950) at N2, Giants (77,294) Green Bay (63,041) (01)	555) 9 17 30 16 16 3 14 35 17 10 10
Head Prese. 7/31 8/7 8/20 8/26 Regul Finish 9/4 9/11 9/18 9/25 10/2 10/20 10/20 10/30	ason (3 L 9 W 17 W 21 L 19 W 31 ar Sea r: NFC 0 L 10 W 10 W 42 W 42 L 7 W 27 W 27 W 36	F-2) at Dallas (59,062) Kansas City at Tokyo, Japan (49, New Orieans (46,067) Miami (46,933) son (10-6) Central Champions at Green Bay (59,487) Detroit (57,349) at Chicago (61,073) Miami (64,035) at Arizona Cardis (67,950) at NZ, Giants (77,294) Green Bay (63,041) (0T) at Tampa Bay (42,110)	555) 9 17 30 16 16 3 14 35 17 10 10 10 13
Head Prese. 7/31 8/7 8/20 8/26 Regul Finish 9/4 9/11 9/18 9/25 10/2 10/20	ason (3 L 9 W 17 W 21 L 19 W 31 ar Sea C NFC 0 U 10 W 10 W 42 W 38 L 7 W 27 W 27 W 13 W 36 W 21	1-2) at Dallas (59,062) Kansas City at Tokyo, Japan (49, New Orleans (46,067) Miami (46,933) son (10-6) Central Champions at Green Bay (59,487) Detroit (57,349) at Chicago (61,073) Miami (46,035) at Arizona Cards (67,950) at N.Y. Giants (77,291) at N.Y. Giants (77,564) New Orleans, (57,564)	555) 9 17 30 16 3 14 35 17 10 10 13 20
Head Prese. 7/31 8/7 8/7 8/20 8/26 Regul Finish 9/4 9/11 9/18 9/25 10/2 10/10 10/20 10/20 10/30 11/6 11/13 11/20	ason (3 L 9 W 17 W 21 L 19 W 31 ar Sea: C NFC 0 W 10 W 42 W 38 L 7 W 27 W 27 W 27 W 27 W 27 W 27 W 21 L 20 L 21	1-2) at Dallas (59,062) Kansas City at Tokyo, Japan (49, New Orleans (46,067) Miami (46,933) son (10-6) Central Champions at Green Bay (59,487) Detroit (57,349) at Chicago (61,073) Miami (46,035) at Arizona Cards (67,950) at N.Y. Giants (77,294) Green Bay (63,041) (0T) at Tampa Bay (42,110) New Orleans (57,564) at N.Y. Jets (60,67)	555) 9 17 30 16 3 14 35 17 10 10 13 20 26 31
Head Presed 7/31 8/7 8/13 8/20 8/20 8/20 8/20 8/20 8/20 9/4 9/11 9/14 9/15 10/2 10/20 10/20 10/20 10/30 11/13 11/20 11/27	ason (3 L 9 W 17 W 21 L 19 W 31 ar Seas r: NFC (W 10 W 10 W 42 W 38 L 7 W 27 W 13 W 36 W 21 L 20 L 21 L 17	1-2) at Dallas (59,062) Kansas City at Tokyo, Japan (49, New Orleans (46,067) Miami (46,933) son (10-6) Central Champions at Green Bay (59,487) Detroit (57,349) at Chicago (61,073) Miami (46,035) at Arizona Cards (67,950) at N.Y. Giants (77,294) Green Bay (63,041) (0T) at Tampa Bay (42,110) New Orleans (57,564) at N.Y. Jets (60,67)	555) 9 17 30 16 3 14 35 17 10 10 13 20 26 31 20
Head Prese. 7/31 8/7 8/7 8/20 8/26 Regul Finish 9/4 9/11 9/18 9/25 10/2 10/10 10/20 10/20 10/30 11/6 11/13 11/20	ason (3 L 9 W 17 W 21 L 19 W 31 ar Seas r: NFC (W 10 W 10 W 42 W 38 L 7 W 27 W 13 W 36 W 21 L 20 L 21 L 17	1-2) at Dallas (59,062) Kansas City at Tokyo, Japan (49, New Orieans (46,067) Miami (46,933) son (10-6) Central Champions at Green Bay (59,487) Detroit (57,349) at Chicago (61,073) Miami (46,035) at Arizona Cards (67,950) at Arizona Cards (67,950) at N2, Giants (77,294) Green Bay (63,041) (0T) at Tampa Bay (42,110) New Orleans (57,564) at New Orleans (56,501)	555) 9 17 30 16 3 14 35 17 10 10 13 20 26 31
Head Prese. 7/31 8/7 8/13 8/20 8/26 Regul 9/4 9/11 9/18 9/25 10/2 10/20 10/20 10/20 10/20 10/20 11/6 11/127 11/127 12/11	ason (3 L 9 W 17 W 21 L 19 W 31 L 19 W 31 L 19 W 31 L 20 W 31 L 10 W 42 W 38 L 7 W 27 W 13 W 36 W 21 L 21 L 17 W 33 W 21 L 17 W 31 L 21 L 21 L 21 L 21 L 21 M 22 M 38 L 7 M 22 M 38 L 7 M 21 L 21 M 38 M 36 M 21 L 21 M 33 M 21 L 17 M 21 L 17 M 21 M 31 M 32 M 21 M 32 M 21 M 32 M 21 M 21 L 17 M 21 M 21 L 17 M 21 M 21 L 19 M 31 M 21 L 17 M 21 M 21 L 19 M 33 M 21 M 21 M 21 L 19 M 33 M 21 M 31 M 21 M	F-2) at Dallas (59,062) Kanas City at Tokyo, Japan (49, New Orieans (46,067) Miami (46,033) son (10-6) Central Champions at Green Bay (59,487) Detroit (57,349) at Arizona Cardis (67,950) at Arizona Cardis (67,950) at Arizona Cardis (67,950) at N.Y. Jeans (27,244) Green Bay (63,041) (0T) at Tampa Bay (42,110) New Orieans (57,563) (41 New England (58,382) (0T) N.Y. Jets (60,687) Chicago (61,483) (0T) at Buffalo (65,501) at Detroit (73,881)	555) 9 9 17 30 16 16 16 3 14 35 17 10 10 10 13 20 26 31 20 26 31 20 27 7 17 17
Head Prese. 7/31 8/7 8/13 8/20 8/26 Regul Finish 9/4 9/11 9/18 9/25 10/2 10/10 10/20 10/20 11/27 11/20 11/27 11/27 12/11	ason (3 L 9 W 17 W 21 L 19 W 31 ar Sea : NFC 0 L 10 W 10 W 42 W 38 L 7 W 23 W 38 L 7 W 23 W 38 L 7 W 21 L 20 L 20 L 20 L 20 W 21 U 33 W 21 L 33 W 21	7-2) at Dallas (59,062) Kansas City at Tokyo, Japan (49, New Orleans (46,067) Miami (46,933) son (10-6) Detroit (57,349) at Green Bay (59,487) Detroit (57,349) at Chicago (61,073) Miami (46,035) at Arizona Cards (67,950) at Arizona Cards (67,950) at N2, Giants (77,294) Green Bay (63,041) (0T) at Tampa Bay (42,110) New Orleans (57,564) at New Orleans (56,501)	555) 9 17 30 16 16 3 14 35 17 10 10 10 13 20 26 31 20 26 31 20 27 7 17
Head Prese. 7/31 8/7 8/20 8/26 8/26 8/26 9/4 9/4 9/11 9/18 9/25 10/20 10/20 10/20 10/20 10/20 11/20 11/21 11/22 12/11 12/11 12/17	ason (3 L 9 W 17 W 17 L 19 W 21 L 19 W 31 I: ICC L 10 W 10 W 40 W 38 L 7 W 38 L 7 W 38 L 21 W 21 L 21 W 21 W 21 W 21 W 21 W	-2) at Dallas (59,062) Kansas City at Tokyo, Japan (49, New Orieans (46,067) Miami (46,933) son (10-6) Detroit (57,349) at Green Bay (59,487) Detroit (57,349) at Chicago (61,073) Miami (46,035) at Arizona Cards (67,950) at Arizona Cards (67,950) at N.Y. Giants (72,94) Green Bay (68,261,7264) Green Bay (68,7564) at N.Y. Jets (60,67) Tampa Bay (42,150) N.Y. Jets (60,67) Tampa Bay (47,259) (0T) Chicago (61,483) (0T) at Buffalo (66,501) at Detroit (72,881) San Francisco (63,326)	555) 9 17 300 16 16 3 14 35 17 10 10 10 10 13 20 26 31 20 26 31 20 27 7 17 17 11 20 24 31 20 24 31 20 24 31 24 24 27 14 14 20 14 24 24 24 24 24 24 24 24 24 24 24 24 24
Head Prese: 7/31 8/7 8/13 8/20 8/26 9/4 9/11 9/18 9/25 10/20 10/20 10/20 10/20 10/20 10/20 10/20 11/27 12/11 12/21 12/21 12/26 NFC F	ason (3 L 9 W 17 W 17 W 21 L 19 W 31 I 19 W 21 L 19 W 31 I 29 W 31 I 10 W 42 W 42 W 33 W 42 W 33 W 36 W 21 L 20 L 17 W 33 W 21 L 19 W 31 W 31 C 0 C 0 C 0 C 0 C 0 C 0 C 0 C 0	7-2) at Dallas (59,062) Kansas City at Tokyo, Japan (49, New Orieans (46,067) Miami (46,933) son (10-6) Central Champions at Green Bay (59,487) Detroit (57,349) at Chicago (61,073) Miami (46,035) at Arizona Cards (67,950) at Arizona Cards (67,950) at N2, Giants (77,294) Green Bay (63,041) (0T) at Tampa Bay (42,110) New Orieans (57,564) at New Orieans (57,564) at New Orieans (57,564) at Burdia (66,501) at Burdia (66,501) at Burdia (66,501) at Detroit (73,881) San Francisco (63,326) und Playoffs	555) 9 17 300 16 16 3 14 35 17 10 10 10 10 13 20 26 31 20 26 31 20 27 7 17 17 11 20 24 31 20 24 31 20 24 31 24 24 27 14 14 20 14 24 24 24 24 24 24 24 24 24 24 24 24 24
Head Prese: 7/31 8/7 8/13 8/20 8/26 9/4 9/11 9/18 9/25 10/20 10/20 10/20 10/20 10/20 10/20 10/20 11/27 12/11 12/21 12/21 12/26 NFC F	ason (3 L 9 W 17 W 21 L 19 W 21 L 19 W 21 L 19 W 31 W 31 W 31 W 31 W 31 W 31 W 31 W 31 W 31 W 10 W 42 W 38 L 7 W 27 W 13 W 21 L 10 W 17 W 31 W 17 W 17	-2) at Dallas (59,062) Kansas City at Tokyo, Japan (49, New Orieans (46,067) Miami (46,933) son (10-6) Detroit (57,349) at Green Bay (59,487) Detroit (57,349) at Chicago (61,073) Miami (46,035) at Arizona Cards (67,950) at Arizona Cards (67,950) at N.Y. Giants (72,94) Green Bay (68,261,7264) Green Bay (68,7564) at N.Y. Jets (60,67) Tampa Bay (42,150) N.Y. Jets (60,67) Tampa Bay (47,259) (0T) Chicago (61,483) (0T) at Buffalo (66,501) at Detroit (72,881) San Francisco (63,326)	555) 9 17 300 16 16 3 14 35 17 10 10 10 10 13 20 26 31 20 26 31 20 27 7 17 17 11 20 24 31 20 24 31 20 24 31 24 24 27 14 14 20 14 24 24 24 24 24 24 24 24 24 24 24 24 24
Head Prese: 7/31 8/7 8/13 8/26 Regul Finish 9/4 9/11 9/25 10/2 10/20 10/20 11/6 11/13 11/27 12/11 12/11 12/26 NFC F (Metro:	ason (3 L 9 W 17 W 21 L 19 W 21 L 19 W 21 L 19 W 31 W 31 W 31 W 31 W 31 W 31 W 31 W 31 W 31 W 10 W 42 W 38 L 7 W 27 W 13 W 21 L 10 W 17 W 31 W 17 W 17	-2) at Dallas (59,062) Kanasa City at Tokyo, Japan (49, New Orieans (46,067) Miami (46,933) son (10-6) Central Champions at Green Bay (63,487) Detroit (57,349) at Chicago (61,073) Miami (64,035) at Arizona Cardis (67,950) at Arizona Cardis (67,950) at Arizona Cardis (67,950) at New England (58,382) (0T) N.Y. Jets (60,687) Tampa Bay (42,110) New Orieans (57,564) New Johans (57,564) N.Y. Jets (60,687) Tampa Bay (42,59) (0T) Chicago (61,483) (0T) at Detroit (73,881) San Francisco (63,326)	555) 9 17 30 16 3 16 3 14 4 5 5 17 10 10 10 10 10 10 26 31 20 26 31 20 27 7 17 41 14 314
Head Prese, 7/31 8/7 8/13 8/20 Regul 9/4 9/4 9/25 10/10 10/20 10/10 10/20 11/13 11/21 12/11 12/12 12/11 12/16 NFC F (Metro: 1/1/95	ason (3 L 9 W 17 W 21 L 19 W 17 W 21 L 19 W 31 ar Sease r. NFC 1 U 10 W 42 W 31 W 42 W 32 U 20 W 21 L 10 W 42 W 32 W 22 U 3 W 22 L 20 U 20 W 22 W 32 W 22 L 20 W 22 U 32 W 22 L 20 W 32 W 22 L 20 W 32 W 22 L 20 W 32 W 22 L 20 W 32 W 32 L 20 W 32 W 33 W 32 W 33 W 32 W 33 W 32 W 33 W 32 W 33 W 32 W 21 W 33 W 21 W 25 W 25 W 21 W 25 W 25 W 25 W 25 W 25 W 25 W 21 W 25 W 25	1-2) at Dallas (59,062) Kanas City at Tokyo, Japan (49, New Orleans (46,067) Miami (46,933) son (10-6) Dentral Champions at Green Bay (59,487) Detroit (57,349) at Chicago (61,073) Miami (64,035) at Arizona Cards (67,950) at NY. Giants (77,294) Green Bay (63,041) (0T) at Tampa Bay (42,110) New Orleans (67,754) at New England (58,382) (0T) N.Y. Jets (60,687) Tampa Bay (42,110) New Orleans (67,754) at Burfalo (66,501) at Burfalo (66,501) at Burfalo (66,501) at Burfalo (66,501) at Francisco (63,326) wund Playoffs Minneapolis, MN) Chicago (60,347)	555) 9 17 30 16 3 16 3 14 4 5 5 17 10 10 10 10 10 10 26 31 20 26 31 20 27 7 17 41 14 314
Head Prese. 7/31 8/7 8/7 8/7 8/7 8/7 8/7 8/7 8/7 8/7 8/7 8/7 8/7 8/7 8/7 8/7 8/7 8/7 8/7 8/7 8/7 8/7 8/7 8/7 8/7 8/7 8/7 8/7 8/7 8/7 8/7 8/7 8/7 8/7 8/7 8/7 8/7 8/7 8/7 8/7 8/7 8/7 8/7 8/7 8/7 8/7 8/7 8/7 8/7	ason (3 L 9 W 17 W 21 L 19 W 17 W 21 L 19 W 31 ar Seaaco : NFC (L 10 W 10 W 42 W 42 W 13 W 42 U 10 W 42 W 42 W 42 W 42 W 42 W 42 W 42 U 10 W 42 W 42 U 10 W 42 W 42 L 10 W 42 U 10 W 13 W 31 U 20 U 11 U 10 W 21 U 10 W 42 U 10 W 11 U 20 U 21 U 11 U 10 W 21 U 10 W 11 U 10 W 11 U 10 W 11 U 10 W 42 U 10 W 11 U 10 W 11 U 10 W 10 U 11 U 10 W 10 U 11 U 10 W 10 U 10 U 10 W 10 U 10 U 10 W 11 U 11 W 33 W 21 L 18 Coachte ason (2 Coachte ason (2 Coachte Coachte Coachte Coachte Coachte Coachte Coachte Coachte Coachte Coachte Coachte Coachte Coachte Coachte Coachte Coachte Coachte Coachte Coachte Coachte Coachte Coachte Coachte Coachte Coachte Coachte Coachte Coachte Coachte Coachte Coachte Coachte Coachte Coachte Coachte Coachte Coachte Coachte Coachte Coachte Coachte Coachte Coachte Coachte Coachte Coachte Coachte Coachte Coachte Coachte Coachte Coachte Coachte Coachte Coachte Coachte Coachte Coachte Coachte Coachte Coachte Coachte Coachte Coachte Coachte Coachte Coachte Coachte Coachte Coachte Coachte Coachte Coachte Coachte Coachte Coachte Coachte Coachte Coachte Coachte Coachte Coachte Coachte Coachte Coachte Coachte Coachte Coachte Coachte Coachte Coachte Coachte Coachte Coachte Coachte Coachte Coachte Coachte Coachte Coachte Coachte Coachte Coachte Coachte Coachte Coachte Coachte Coachte Coachte Coachte Coachte Coachte Coachte Coachte Coachte Coachte Coachte Coacht	7-2) at Dallas (59,062) Kansas City at Tokyo, Japan (49, New Orleans (46,067) Miami (46,933) son (10-6) Detroit (57,349) at Chicago (61,073) Miami (40,035) Detroit (57,349) at Chicago (61,073) Miami (64,035) at Arizona Cards (67,950) at Arizona Cards (67,950) at N.Y. Giarts (77,294) Green Bay (63,041) (0T) at Tampa Bay (42,110) New Orleans (57,564) at New Orleans (57,564) at Buffalo (66,501) at Buffalo (66,501) at Detroit (73,881) San Francisco (63,326) und Playoffs Minneapolis, MN) Chicago (60,347)	555) 9 17 300 16 3 16 3 14 35 17 10 10 10 10 20 26 31 10 20 27 71 17 11 14 314 35
Head Prese, 7/31 8/7 8/13 8/20 9/4 9/41 9/41 9/25 10/2 10/20 10/20 10/20 10/20 11/63 11/27 12/11 12/17 12/17 12/17 12/17 12/17 12/17 12/17 12/17 12/17 12/17 12/17 12/17 12/17 12/17 12/17 12/17 12/17 12/17 12/17 12/17 12/17 12/17 12/17 12/17 12/17 12/17 12/17 12/17 12/17 12/17 12/17 12/17 12/17 12/17 12/17 12/17 12/17 12/17 12/17 12/17 12/17 12/17 12/17 12/17 12/17 12/17 12/17 12/17 12/17 12/17 12/17 12/17 12/17 12/17 12/17 12/17 12/17 12/17 12/17 12/17 12/17 12/17 12/17 12/17 12/17 12/17 12/17 12/17 12/17 12/17 12/17 12/17 12/17 12/17 12/17 12/17 12/17 12/17 12/17 12/17 12/17 12/17 12/17 12/17 12/17 12/17 12/17 12/17 12/17 12/17 12/17 12/17 12/17 12/17 12/17 12/17 12/17 12/17 12/17 12/17 12/17 12/17 12/17 12/17 12/17 12/17 12/17 12/17 12/17 12/17 12/17 12/17 12/17 12/17 12/17 12/17 12/17 12/17 12/17 12/17 12/17 12/17 12/17 12/17 12/17 12/17 12/17 12/17 12/17 12/17 12/17 12/17 12/17 12/17 12/17 12/17 12/17 12/17 12/17 12/17 12/17 12/17 12/17 12/17 12/17 12/17 12/17 12/17 12/17 12/17 12/17 12/17 12/17 12/17 12/17 12/17 12/17 12/17 12/17 12/17 12/17 12/17 12/17 12/17 12/17 12/17 12/17 12/17 12/17 12/17 12/17 12/17 12/17 12/17 12/17 12/17 12/17 12/17 12/17 12/17 12/17 12/17 12/17 12/17 12/17 12/17 12/17 12/17 12/17 12/17 12/17 12/17 12/17 12/17 12/17 12/17 12/17 12/17 12/17 12/17 12/17 12/17 12/17 12/17 12/17 12/17 12/17 12/17 12/17 12/17 12/17 12/17 12/17 12/17 12/17 12/17 12/17 12/17 12/17 12/17 12/17 12/17 12/17 12/17 12/17 12/17 12/17 12/17 12/17 12/17 12/17 12/17 12/17 12/17 12/17 12/17 12/17 12/17 12/17 12/17 12/17 12/17 12/17 12/17 12/17 12/17 12/17 12/17 12/17 12/17 12/17 12/17 12/17 12/17 12/17 12/17 12/17 12/17 12/17 12/17 12/17 12/17 12/17 12/17 12/17 12/17 12/17 12/17 12/17 12/17 12/17 12/17 12/17 12/17 12/17 12/17 12/17 12/17 12/17 12/17 12/17 12/17 12/17 12/17 12/17 12/17 12/17 12/17 12/17 12/17 12/17 12/17 12/17 12/17 12/17 12/17 12/17 12/17 12/17 12/17 12/17 12/17 12/17 12/17 12/17 12/17 12/17 12/17 12/17 12/17 12/17 12/17 12/17 12/17 12/17 12/17 12/17 12/17 12/17 12/17 12/17 12/17 12/17 12/17 12/17	ason (3 L 9 W 17 W 21 L 19 W 17 W 21 L 10 W 10 L 10 W 10 W 10 W 10 W 10 W 11 L 10 W 10 W 12 L 10 W 12 W 31 W 21 L 10 W 12 W 32 W 22 W 23 W 27 W 13 W 27 W 12 W 27 W 27 W 12 W 27 W 27 W 27 W 27 W 27 W 12 W 27 W 12 W 27 W 12 W 27 W 27 W 27 W 12 L 11 L 10 W 27 W 27 W 12 L 11 L 11 W 27 W 27 W 12 L 11 L 11 W 27 W 12 L 11 L 11 W 27 W 12 L 11 L 11 W 27 W 13 S S Coach (2 S S W 27 W 12 S S S Coach (2 S W 27 W 13 S S S Coach (2 W 27 W 27 W 27 W 13 S S S Coach (2 W 27 W 27 W 27 W 27 W 27 W 27 W 27 W 27 S S S S S Coach (2 W 27 W 27	7-2) 4-2) Kansas City at Tokyo, Japan (49, New Orleans (46,067) Miami (46,933) Son (10-6) Detroit (57,349) at Circago (61,073) Miami (64,033) ta Green Bay (69,487) Detroit (57,349) at Chicago (61,073) Miami (64,035) at Arizona Cards (67,950) at Arizona Cards (65,071) at Tampa Bay (47,259) (01) Chicago (61,438) (071 at Detroit (73,881) San Francisco (63,326) san Francisco (63,326) Control Playoffs Minneapolis, MN) Chicago (60,347) Chicago (47,934)	555) 9 17 300 16 3 14 4 35 17 10 13 20 26 31 20 26 31 20 27 41 14 35 37 4 1 35
Head Prese. 7/31 8/7 8/7 8/7 8/7 8/7 8/7 8/7 8/7 8/7 8/7 8/7 8/7 8/7 8/7 8/7 8/7 8/7 8/7 8/7 8/7 8/7 8/7 8/7 8/7 8/7 8/7 8/7 8/7 8/7 8/7 8/7 8/7 8/7 8/7 8/7 8/7 8/7 8/7 8/7 8/7 8/7 8/7 8/7 8/7 8/7 8/7 8/7 8/7	ason (3 L 9 W 17 W 21 L 19 W 31 ar Sease r: NFC CL L 10 W 10 W 12 U 19 W 31 ar Sease W 22 W 12 U 10 W 42 W 22 W 23 W 21 L 19 W 21 L 21 L 21 L 21 U 19 W 31 Ar Seasen (2 W 23 L 18 Coachch M 22 W 23 L 18 W 21 W 23 W 21 L 19 W 21 H 10 W 17 W 21 H 10 W 17 W 22 W 31 Ar Seasen (2 W 23 L 18 W 21 H 10 W 21 H 10 H 10 W 12 L 11 L 10 W 31 Ar Seasen (2 W 23 L 18 W 23 W 23 W 21 H 10 W 21 W 21 W 21 W 21 W 21 W 21 W 21 W 20 W 23 L 14 W 20 W 23 H 10 W 20 H 10 H 10	7-2) at Dallas (59,062) Kanasa City at Tokyo, Japan (49, New Orieans (46,067) Miami (46,933) son (10-6) Dentral Champions at Green Bay (59,487) Detroit (57,349) at Arizona Cards (67,950) at Arizona Cards (67,950) at Nicapo (61,073) Miami (46,033) Green Bay (53,041) (01) at Tampa Bay (42,110) New Orleans (67,564) at New England (58,382) (07) N.Y. Jets (60,687) Tampa Bay (42,110) New Orleans (67,564) at Burfalo (66,501) at Burfalo (65,501) Chicago (60,347) Chicago (60,347) Chicago (47,934) at San Diego (47,934) at New England (56,241) Oakland (45,306)	555) 9 17 300 16 3 14 4 35 17 10 13 35 17 10 13 20 20 20 27 77 17 10 13 31 41 4 35 35 35 35 35 35 35 35 35 35 35 35 35
Head Prese. 7/31 8/7 8/7 8/13 8/20 8/26 8/27 8/28 9/4 9/4 9/4 9/11 9/18 9/25 10/20 10/20 10/20 10/20 10/20 11/21 12/11 12/16 NFC FF (Metric 1/1/95 Head Prese. 8/7 8/12 8/12 8/12	ason (3	7-2) at Dallas (59,062) Kansas City at Tokyo, Japan (49, New Orleans (46,067) Miami (46,933) son (10-6) Central Champions at Green Bay (59,487) Detroit (57,349) at Chicago (61,073) Miami (46,035) at Arizona Cards (67,950) at Arizona Cards (67,950) at N.Y. Giants (77,294) Green Bay (63,041) (0T) at Tampa Bay (42,110) New Orleans (57,564) at New Orleans (53,667) Tampa Bay (47,259) (0T) Chicago (61,483) (0T) at Buffalo (66,301) at Detroit (73,881) San Francisco (63,326) und Playoffs Minneapolis, MN) Chicago (60,347) Chicago (40,334) at New England (55,241) Oakland (45,306) Kansas Chi (93,449)	555) 9 9 17 300 16 16 3 14 4 35 17 10 10 10 20 26 31 20 27 17 17 10 13 20 26 31 35 35
Head Prese. 7/31 8/7 8/7 8/13 8/20 8/20 8/20 8/20 8/20 8/20 8/20 8/20 8/20 8/20 8/21 10/20 10/20 10/20 10/20 10/20 10/20 11/21 12/11 12/11 12/11 12/11 12/12 19955 Head Prese. 8/12 8/12 8/12 8/26	ason (3 L 9 W 17 W 21 L 19 W 31 ar Sea: r: NFC C W 10 W 31 W 21 L 11 B Coach Assoc (2 W 23 W 21 B Coach Assoc (2 W 23 W 21 B Coach Assoc (2 W 23 W 21 L 18 Coach Coach Coach Coach Coach Coach Coach Coach Coach Coach Coach Coach Coach Coach Coach Coach Coach Coach Coach Coach Coach Coach Coach Coach Coach Coach Coach Coach Coach Coach Coach Coach Coach Coach Coach Coach Coach Coach Coach Coach Coach Coach Coach Coach Coach Coach Coach Coach Coach Coach Coach Coach Coach Coach Coach Coach Coach Coach Coach Coach Coach Coach Coach Coach Coach Coach Coach Coach Coach Coach Coach Coach Coach Coach Coach Coach Coach Coach Coach Coach Coach Coach Coach Coach Coach Coach Coach Coach Coach Coach Coach Coach Coach Coach Coach Coach Coach Coach Coach Coach Coach Coach Coach Coach Coach Coach Coach Coach Coach Coach Coach Coach Coach Coach Coach Coach Coach Coach Coach Coach Coach Coach Coach Coach Coach Coach Coach Coach Coach Coach Coach Coach Coach Coach Coach Coach Coach Coach Coach Coach Coach Coach Coach Coach Coach Coach Coach Coach Coach Coach Coach Coach Coach Coach Coach Coach Coach Coach Coach Coach Coach Coach Coach Coach Coach Coach Coach Coach Coach Coach Coach Coach Coach Coac	7-2) at Dallas (59,062) Kansas City at Tokyo, Japan (49, New Orieans (46,067) Miami (46,933) son (10-6) Central Champions at Green Bay (59,487) Detroit (57,349) at Chicago (61,073) Miami (46,035) at Arizona Cards (67,950) at Arizona Cards (67,950) at N2, Giants (77,224) Green Bay (63,041) (0T) at Tampa Bay (42,110) New Orieans (57,564) at New Origans (57,564) at Buffalo (66,501) at Buffalo (66,501) at Buffalo (66,501) at Buffalo (66,501) at Detroit (73,881) San Francisco (63,326) und Playoffs Minneapolis, MN) Chicago (60,347) Chicago (60,347) Chicago (47,934) at New England (56,241) Oakiand (45,306) Kansas City (39,349) son (8-8)	555) 9 17 300 16 3 14 4 35 17 10 13 35 17 10 13 20 20 20 27 77 17 10 13 31 41 4 35 35 35 35 35 35 35 35 35 35 35 35 35
Head Prese. 7/31 8/13 8/20 8/26 8/26 8/26 8/26 10/20 10/21 10/20 10/20 10/20 11/21 11/27 12/21 12/21 12/21 12/21 12/21 12/21 12/21 12/21 12/21 12/21 12/21 12/21 12/21 12/21 12/21 12/21 12/21 12/21 12/21 12/21 12/21 12/21 12/21 12/21 13/20 Regul 8/12 8/12 8/12 8/12 8/12 12/20 12/20 <td>ason (3 L 9 W 17 W 21 L 19 W 17 W 17 H 19 W 17 W 17 W 10 W 10</td> <td>7-2) at Dallas (59,062) knass City at Tokyo, Japan (49, New Orleans (46,067) Wiami (46,933) son (10-6) Central Champions at Green Bay (59,487) Detroit (57,349) at Chicago (61,073) Miami (46,035) at Arizona Cards (67,950) at Arizona Cards (67,950) at N.Y. Giants (77,294) Green Bay (63,041) (0T) at Tampa Bay (42,110) New Orleans (57,564) at New Orleans (57,564) at New Orleans (57,564) at Buffalo (65,01) at Buffalo (65,01) at Buffalo (65,01) at Buffalo (65,01) at Detroit (73,881) San Francisco (63,326) Und Playoffs Minneapolis, MN) Chicago (60,347) Chicago (47,934) at New Dregland (56,241) Oakland (45,306) kanasa City (39,349) son (8-8) NHC Central at Chicago (63,06)</td> <td>555) 9 9 17 30 16 16 3 14 35 14 35 10 10 20 27 17 17 10 10 10 20 27 37 4 11 20 27 37 4 11 20 27 37 5 35</td>	ason (3 L 9 W 17 W 21 L 19 W 17 W 17 H 19 W 17 W 17 W 10 W 10	7-2) at Dallas (59,062) knass City at Tokyo, Japan (49, New Orleans (46,067) Wiami (46,933) son (10-6) Central Champions at Green Bay (59,487) Detroit (57,349) at Chicago (61,073) Miami (46,035) at Arizona Cards (67,950) at Arizona Cards (67,950) at N.Y. Giants (77,294) Green Bay (63,041) (0T) at Tampa Bay (42,110) New Orleans (57,564) at New Orleans (57,564) at New Orleans (57,564) at Buffalo (65,01) at Buffalo (65,01) at Buffalo (65,01) at Buffalo (65,01) at Detroit (73,881) San Francisco (63,326) Und Playoffs Minneapolis, MN) Chicago (60,347) Chicago (47,934) at New Dregland (56,241) Oakland (45,306) kanasa City (39,349) son (8-8) NHC Central at Chicago (63,06)	555) 9 9 17 30 16 16 3 14 35 14 35 10 10 20 27 17 17 10 10 10 20 27 37 4 11 20 27 37 4 11 20 27 37 5 35
Head Prese. 7/31 8/7 8/7 8/13 8/20 8/26 8/26 8/26 8/26 8/26 8/26 8/26 8/26 8/26 9/4 9/4 9/4 9/11 9/11 9/12 10/20 10/20 10/20 10/21 11/21 11/12 12/11 12/21 12/21 12/21 12/21 12/21 12/21 12/21 12/21 12/21 12/21 12/21 12/21 12/21 12/21 12/21 12/21 12/21 12/21 12/21 12/21	ason (3) L 9 W 17 W 21 L 19 W 31 <i>ar Sea:</i> <i>is NFC (</i> W 10 W 12 W 38 L 19 W 10 W 21 M 20 L 10 W 10 W 10 W 10 M 20 L 10 W 10 W 21 M 20 L 10 W 10	7-2) at Dallas (59,062) Kansas City at Tokyo, Japan (49, New Orieans (46,067) Miami (46,933) son (10-6) Detrot (57,349) at Green Bay (59,487) Detrot (57,349) at Chicago (61,073) Miami (46,032) at Arizona Cards (67,950) at Arizona Cards (67,950) at Arizona Cards (67,950) at Arizona Cards (67,950) at N.Y. Giants (72,94) Green Bay (68,041) (0T) at Tampa Bay (42,110) New Orieans (57,564) New Orieans (57,564) New Orieans (57,564) N.Y. Jats (60,67) Tampa Bay (47,259) (0T) Chicago (61,438) (0T) at Defrait (73,881) San Francisco (63,326) und Playoffs Minneapolis, MN) Chicago (47,934) at New England (56,241) Oakland (45,206) Kanasa City (39,349) Son (<i>16-8</i>) <i>NFC Central</i>	555) 9 17 30 16 3 3 14 35 17 17 10 10 10 13 20 26 31 1 20 27 7 17 7 17 3 7 41 14 35 35

10/15 10/22 10/30 11/5 11/12 11/19 11/23 12/3		Houston (56,430) (OT) at Tampa Bay (55,703) (OT) at Green Bay (60,332) Chicago (61,238) Green Bay (62,839) at Arizona Cards (51,342) (OT) New Orleans (58,108) at Detroit (74,559) Tampa Bay (52,879)	17 20 38 14 24 24 24 24 44 17
12/3 12/9 12/18 12/24	W 27 L 30 L 24 412	Cleveland (47,984)	11 37 27 385
1996 Hood	Coach	· Donnis Groon	
	ason (1	: Dennis Green 1-3)	
8/3 8/8	W 23 L 12	San Diego (34,367) (OT) Buffalo (36,297)	20 35
8/19 8/23	L 17	at Miami (55,598)	24
8/23 Regul	ar Sea	at New Orleans (35,728) son (9-7) nd in NFC Central	16
9/1	W 17	Detroit (52,972)	13
9/1 9/8	W 23	at Atlanta (42,688) at Chicago (61,301) Green Bay (64,168) at N.Y. Giants (70,970) Carolina (60,894) at Tampa Bay (32,175) Chicago (60,774) at Samba (59,552) at Saattle (50,794) at Cakland (41,183) (07) Denver (59,142) Arizona (45,767) at Detroit (46,043) Tampa Bay (49,302) at Green Bay (59,306)	17
9/15 9/22	W 20 W 30	at Chicago (61,301) Green Bay (64,168)	14 21
9/29	L 10	at N.Y. Giants (70,970)	15 12
10/13	L 13	at Tampa Bay (32,175)	24
10/28	L 13	Chicago (60,774) Kansas City (59,552)	15 21
11/10	L 23	at Seattle (50,794)	42
11/17 11/24	W 16 L 17	at Oakland (41,183) (OT) Denver (59,142)	13 21
12/1	W 41	Arizona (45,767)	17
12/8	W 24 W 21	Tampa Bay (49,302)	22 10
12/22	L 10 298	at Green Bay (59,306)	38 315
NFC F	irst-Ro	und Playoffs	010
(Texas 12/28	L 15	ım, Irving, TX) Dallas (64,682)	40
1997			
	Cooch	Donnio Croon	
	ason (3	: Dennis Green 3-2)	
7/26 8/2		Seattle at Canton (23,846)	26
	W 26	St. Louis Rame (36.071)	
8/8	W 26 L 3		6 19
8/8	L 3	at Buffalo (32,559)	6 19 37
8/8 8/16 8/22 Regul	L 3 L 13 W 28 <i>ar Sea</i>	at Buffalo (32,559) at Cincinnati (44,316) San Diego (44,300) son (9-7)	6 19
8/8 8/16 8/22 Regul Finish 8/31	L 3 L 13 W 28 <i>ar Sea</i> h: 4th in	at Buffalo (32,559) at Cincinnati (44,316) San Diego (44,300) son (9-7) n NFC Central	6 19 37
8/8 8/16 8/22 Regul Finish 8/31 9/7	L 3 L 13 W 28 Par Sea W 34 W 34 W 27	at Buffalo (32,559) at Cincinnati (44,316) San Diego (44,300) son (9-7) nNFC Central at Buffalo (79,139) at Chicago (59,263)	6 19 37 22 13 24
8/8 8/22 Regul Finish 8/31 9/7 9/14 9/21	L 3 L 13 W 28 Aar Sea W 34 W 34 W 27 L 14 L 32	at Buffalo (32,559) at Cincinnati (44,316) San Diego (44,300) son (9-7) n NFC Central at Buffalo (79,139) at Chicago (59,263) Tampa Bay (63,697) at Green Bay (60,115)	6 19 37 22 13 24 28 38
8/8 8/22 Regul Finish 8/31 9/7 9/14 9/21 9/28	L 3 L 13 W 28 Aar Sea W 34 W 34 W 27 L 14 L 32 W 28	at Buffalo (32,559) at Cincinnati (44,316) San Diego (44,300) San (9-7) NHFC Central at Buffalo (79,139) at Chicago (59,263) Tampa Bay (63,697) at Green Bay (60,115) Philadelphia (55,149)	6 19 37 22 13 24 28 38 19
8/8 8/16 8/22 Regul Finish 8/31 9/7 9/14 9/21 9/21 9/28 10/5 10/12	L 3 L 13 W 28 Jar Sea A: 4th in W 34 W 27 L 14 L 32 W 28 W 20 W 21	at Buffalo (32,559) at Cincinati (44,316) San Diego (44,300) San (9-7) NHC Central at Buffalo (79,139) at Chicago (59,263) Tampa Bay (63,697) at Green Bay (60,115) Philadelphia (55,149) at Arizona (45,550) Carolina (62,625)	6 19 37 22 13 24 28 38 19 19 19
8/8 8/16 8/22 Regul <i>Finish</i> 8/31 9/7 9/14 9/21 9/28 10/5 10/12 10/26 11/2	L 3 L 13 W 28 Par Sea To: 4th in W 34 W 27 L 14 L 32 W 28 W 20 W 21 W 10 W 23	at Buffalo (32,559) at Cincinati (44,316) San Diego (44,300) San (9-7) NFC Central at Buffalo (79,139) at Chicago (59,263) Tampa Bay (63,687) at Green Bay (60,115) Philadelphia (55,149) at Arizona (45,550) Carolina (62,551) New England (62,917)	6 19 37 22 13 24 28 38 19 19
8/8 8/16 8/22 Regul <i>Finish</i> 8/31 9/7 9/14 9/21 9/28 10/5 10/12 10/26 11/2 11/9	L 3 L 13 W 28 Par Sea To: 4th in W 34 W 27 L 14 L 32 W 28 W 20 W 21 W 10 W 23 W 29	at Buffalo (32,559) at Cincinati (44,316) San Diego (44,300) San (9-7) NHC Central at Buffalo (79,139) at Chicago (59,263) Tampa Bay (63,697) at Green Bay (60,115) Philadelphia (55,149) at Arizona (45,550) Carolina (82,825) at Tampa Bay (66,815) New England (82,917) Chicago (63,443)	6 19 37 22 13 24 28 38 19 19 14 6 18 22
8/8 8/16 8/22 Regul Finish 8/31 9/7 9/14 9/21 9/28 10/25 10/12 10/26 11/2 11/9 11/16 11/23	L 3 L 13 W 28 Jar Sea: h: 4th in W 34 W 27 L 14 L 32 W 28 W 20 W 21 W 10 W 23 W 29 L 15 L 21	at Buffalo (32,559) at Cincinati (44,316) San Diego (44,300) San (9-7) NHC Central at Buffalo (79,139) at Chicago (59,263) Tampa Bay (63,697) at Green Bay (60,115) Philadelphia (55,149) at Arizona (45,550) Carolina (62,625) at Tampa Bay (66,815) New England (62,2917) Chicago (63,443) at Detroit (66,910) at NY_dets (77,716)	6 19 37 22 13 24 28 38 19 19 14 6 18 22 38 23
8/8 8/16 8/22 Regul Finish 8/31 9/7 9/21 9/28 10/5 10/12 10/26 11/2 11/2 11//2 11/16 11/23 12/1	L 3 L 13 W 28 Far Seaa To 4th in W 34 W 27 L 14 L 32 W 28 W 20 W 21 W 10 W 23 W 29 L 15 L 21 L 11	at Buffalo (32,559) at Cincinati (44,316) San Diego (44,300) San (9-7) NFC Central at Buffalo (79,139) at Chicago (59,263) Tampa Bay (63,697) at Green Bay (60,115) Philadelphi (55,149) at Arizona (45,550) Carolina (62,625) at Tampa Bay (66,815) New England (62,917) Chicago (63,443) at Detroit (68,910) at N.7, 465 (77,716) Green Bay (40,01)	6 19 37 22 13 24 28 38 19 19 14 6 18 22 38 23 27
8/8 8/16 8/22 Regul Finish 8/31 9/7 9/14 9/21 9/21 9/25 10/12 10/26 11/2 11/9 11/16 11/23 12/1 12/7	L 3 L 13 W 28 Par Sea: 4th in W 34 W 27 L 14 L 32 W 28 W 20 W 21 U 14 U 20 W 21 W 10 W 23 W 29 L 15 L 21 L 11 L 17 L 13	at Buffalo (32,559) at Cincinati (44,316) San Diego (44,300) San (9-7) NHC Central at Buffalo (79,139) at Chicago (59,263) Tampa Bay (63,697) at Green Bay (60,115) Philadelphia (55,149) at Arizona (45,550) Carolina (42,625) at Tampa Bay (66,815) New England (62,917) Chicago (63,443) at Detroit (68,910) at N Y.Jets (77,716) Green Bay (64,001) at San Francisco (55,761) Detroit (60,82)	6 19 37 22 13 24 28 38 19 19 14 6 18 22 38 23 23 27 28 14
8/8 8/16 8/22 Regul <i>Finish</i> 8/31 9/7 9/21 9/21 9/28 10/5 10/12 10/26 11/2 11/9 11/16 11/23 12/1 12/7 12/14 12/21	L 3 L 13 W 28 <i>far Sea</i> <i>s</i> : <i>4th ii</i> 3 W 34 W 27 L 14 L 32 W 28 W 20 W 21 W 10 W 23 W 29 L 15 L 21 L 11 L 17 L 13 W 39 <i>354</i>	at Buffalo (32,559) at Cincinati (44,316) San Diego (44,300) San (9-7) NHC Central at Buffalo (79,139) at Chicago (59,263) Tampa Bay (63,697) at Green Bay (60,115) Philadelphia (55,149) at Arizona (45,550) Carolina (62,625) at Tampa Bay (66,815) New England (62,2917) Chicago (63,443) at Detroit (68,910) at NY_Jets (27,716) Green Bay (64,001) at San Francisco (55,761) Detroit (60,962) Indianapolis (54,107)	6 19 37 22 13 24 28 38 19 19 14 6 18 22 38 23 27 28
8/8 8/16 8/22 <i>Regul</i> <i>Finish</i> 8/31 9/7 9/21 9/21 9/28 10/5 10/12 10/26 11/2 11/9 11/16 11/23 12/1 12/7 12/14 12/21 NFC F	L 3 L 13 W 28 ar Sea: : 4th ii W 34 W 27 L 14 L 32 W 20 W 20 W 20 W 20 W 20 W 20 W 20 W 2	at Buffalo (32,559) at Cincinati (43,316) San Diego (44,300) San (9-7) NFC Central at Buffalo (79,139) at Chicago (59,253) Tampa Bay (63,697) at Green Bay (60,115) Philadelphi (55,149) at Arizona (45,550) Carolina (62,625) at Tampa Bay (66,815) New England (62,917) Chicago (63,443) at Detroit (68,910) at N.Y. Jets (77,716) Green Bay (64,001) at San Francisco (55,761) Detroit (60,922) Indianapolis (54,107) und Playoffs	6 19 37 22 13 24 28 38 38 19 19 14 6 18 22 38 23 27 28 23 27 28 14 28
8/8 8/16 8/22 Regui 9/7 9/7 9/21 9/24 9/21 9/24 10/5 10/12 10/12 11/9 11/12 11/12 11/12 11/12 11/12 12/1 12/14 12/21 NFC F (Giant	L 3 L 13 W 28 28 27 27 27 27 27 27 27 27 27 27 27 27 27	at Buffalo (32,559) at Cincinati (43,316) San Diego (44,300) San (9-7) NHC Central at Buffalo (79,139) at Chicago (59,263) Tampa Bay (63,697) at Green Bay (60,115) Philadelphia (55,149) at Arizona (45,550) Carolina (42,625) at Tampa Bay (66,815) New England (62,917) Chicago (63,443) at Detroit (69,910) at N.Y.dist (77,716) Green Bay (64,001) at San Francisco (55,761) Detroit (60,922) Indianapolis (54,107) und Playotfs um, East Rutherford, NJ) N.Y. Giants (77,710)	6 19 37 22 13 24 28 38 38 19 19 14 6 18 22 38 23 27 28 23 27 28 14 28
8/8 8/16 8/22 Regul 9/7 9/7 9/7 9/14 9/21 10/5 10/12 10/2 10/2 11/2 11/2 11/2 11/2 12/1 12/1	L 3 L 13 W 28 W 28 Lar Sea: r: 4th ii W 34 W 27 L 14 L 32 W 28 W 20 W 21 L 14 L 32 W 20 W 20 W 21 U 20 W 20 W 20 W 21 L 15 L 21 L 11 L 17 L 13 S54 dir irst-Roo S Stati irst-Roo S S Stati S St	at Buffalo (32,559) at Cincinati (44,316) San Diego (44,300) San (9-7) NFC Central at Buffalo (79,139) at Chicago (59,263) Tampa Bay (63,697) at Criang (49,500) Philadelphia (55,149) at Arizona (45,550) Carolina (62,625) at Tampa Bay (66,815) New England (62,917) Chicago (63,443) at Detroti (69,910) at N.Y. Jets (77,716) Green Bay (64,001) at San Francisco (55,761) Detroti (69,982) Indianapolis (54,107) um Playoffs um, East Rutherford, NJ) N.Y. Giants (77,710) at Playoffs	6 19 37 22 13 24 28 38 19 19 14 6 18 22 38 23 27 28 14 28 3 359
8/8 8/16 8/22 Regul 9/7 9/7 9/7 9/14 9/21 10/5 10/12 10/2 10/2 11/2 11/2 11/2 11/2 12/1 12/1	L 3 L 13 W 28 W 28 Lar Sea: r: 4th ii W 34 W 27 L 14 L 32 W 28 W 20 W 21 L 14 L 32 W 20 W 20 W 21 U 20 W 20 W 20 W 21 L 15 L 21 L 11 L 17 L 13 S54 dir irst-Roo S Stati irst-Roo S S Stati S St	at Buffalo (32,559) at Cincinati (43,316) San Diego (44,300) San (9-7) NHC Central at Buffalo (79,139) at Chicago (59,263) Tampa Bay (63,697) at Green Bay (60,115) Philadelphia (55,149) at Arizona (45,550) Carolina (42,625) at Tampa Bay (66,815) New England (62,917) Chicago (63,443) at Detroit (69,910) at N.Y.dist (77,716) Green Bay (64,001) at San Francisco (55,761) Detroit (60,922) Indianapolis (54,107) und Playotfs um, East Rutherford, NJ) N.Y. Giants (77,710)	6 19 37 22 13 24 28 38 19 19 14 6 18 22 38 23 27 28 14 28 3 359
8/8 8/16 8/22 Regul Finist 8/31 9/7 9/74 9/7 9/7 9/7 9/7 9/7 9/7 9/7 9/7 9/7 9/7	L 3 L 13 W 28 W 28 V: 4th in W 34 W 27 L 14 L 32 W 28 W 20 U 21 U 14 L 32 W 28 W 20 U 21 L 14 L 32 W 28 W 20 U 21 L 14 L 13 L 15 L 21 L 17 L 13 St4 St4 V 39 W 39 V 29 V 20 V 20 V 20 V 20 V 20 V 20 V 20 V 20	at Buffalo (32,559) at Cincinati (44,316) San Diego (44,300) San (9-7) NHC Central at Buffalo (79,139) at Chicago (59,263) Tampa Bay (63,697) at Green Bay (60,115) Philadelphia (55,149) at Arizona (45,550) Carolina (62,625) at Tampa Bay (66,815) New England (62,2917) Chicago (63,443) at Detroit (68,910) at NY.Jets (77,716) Green Bay (64,001) at San Francisco (55,761) Detroit (60,982) Indianapolis (54,107) und Playoffs un, East Rutherford, NJ) N.Y. Giants (77,710) al Playoffs San Francisco, CA)	6 19 37 22 13 24 28 38 19 19 14 6 18 22 38 27 28 23 27 28 23 359 22
8/8 8/16 8/22 Regul Finists 8/21 9/7 9/74 9/7 9/74 9/21 9/21 9/21 10/26 11/2 11/9 11/16 11/23 12/1 12/1 12/1 12/1 12/1 12/1 12/	L 3 L 13 W 28 Var Sea. C: 4th ii W 34 V 27 L 14 L 22 W 27 U 27 L 14 L 22 U 28 W 20 W 21 U 27 L 14 L 22 L 21 L 15 L 21 L 17 L 13 U 354 S 5tadi ivision A Park, L 22	at Buffalo (32,559) at Cincinati (44,316) San Diego (44,300) San (9-7) NHC Central at Buffalo (79,139) at Chicago (59,263) Tampa Bay (63,697) at Green Bay (60,115) Philadelphia (55,149) at Arizona (45,550) Carolina (62,625) at Tampa Bay (66,815) New England (62,2917) Chicago (63,443) at Detroit (68,910) at NY.Jets (77,716) Green Bay (64,001) at San Francisco (55,761) Detroit (60,982) Indianapolis (54,107) und Playoffs un, East Rutherford, NJ) N.Y. Giants (77,710) al Playoffs San Francisco, CA)	6 19 37 22 13 24 28 38 19 19 14 6 18 22 38 27 28 23 27 28 23 359 22
8/8 8/16 8/22 Reguid Finisti 9/7 9/21 9/24 9/21 9/24 9/21 9/25 10/25 10/25 10/25 10/25 10/21 11/2 11/2 11/2 11/2 12/14 12/27 12/14 12/27 12/14 12/27 12/14 12/27 12/14 12/27 12/14 12/27 12/14 12/27 12/14 12/27 12/14 12/27 12/14 12/27 12/14 12/27 12/14 12/27 12/14 12/27 12/14 12/27 12/14 12/27 12/14 12/27 12/14 12/27 12/14 12/27 12/14 12/27 12/14 12/27 12/14 12/27 12/14 12/27 12/14 12/27 12/14 12/27 12/14 12/27 12/14 12/27 12/14 12/27 12/14 12/27 12/14 12/27 12/14 12/27 12/14 12/27 12/14 12/27 12/14 12/27 12/14 12/27 12/14 12/27 12/14 12/27 12/14 12/27 12/14 12/27 12/14 12/27 12/14 12/27 12/14 12/27 12/14 12/27 12/14 12/27 12/14 12/27 12/14 12/27 12/14 12/27 12/14 12/27 12/14 12/27 12/14 12/27 12/14 12/27 12/14 12/27 12/14 12/27 12/14 12/27 12/14 12/27 12/14 12/27 12/14 12/27 12/14 12/27 12/14 12/27 12/14 12/27 12/14 12/27 12/14 12/27 12/14 12/27 12/14 12/27 12/14 12/27 12/14 12/27 12/14 12/27 12/14 12/27 12/27 12/27 12/27 12/27 12/27 12/27 12/27 12/27 12/27 12/27 12/27 12/27 12/27 12/27 12/27 12/27 12/27 12/27 12/27 12/27 12/27 12/27 12/27 12/27 12/27 12/27 12/27 12/27 12/27 12/27 12/27 12/27 12/27 12/27 12/27 12/27 12/27 12/27 12/27 12/27 12/27 12/27 12/27 12/27 12/27 12/27 12/27 12/27 12/27 12/27 12/27 12/27 12/27 12/27 12/27 12/27 12/27 12/27 12/27 12/27 12/27 12/27 12/27 12/27 12/27 12/27 12/27 12/27 12/27 12/27 12/27 12/27 12/27 12/27 12/27 12/27 12/27 12/27 12/27 12/27 12/27 12/27 12/27 12/27 12/27 12/27 12/27 12/27 12/27 12/27 12/27 12/27 12/27 12/27 12/27 12/27 12/27 12/27 12/27 12/27 12/27 12/27 12/27 12/27 12/27 12/27 12/27 12/27 12/27 12/27 12/27 12/27 12/27 12/27 12/27 12/27 12/27 12/27 12/27 12/27 12/27 12/27 12/27 12/27 12/27 12/27 12/27 12/27 12/27 12/27 12/27 12/27 12/27 12/27 12/27 12/27 12/27 12/27 12/27 12/27 12/27 12/27 12/27 12/27 12/27 12/27 12/27 12/27 12/27 12/27 12/27 12/27 12/27 12/27 12/27 12/27 12/27 12/27 12/27 12/27 12/27 12/27 12/27 12/27 12/27 12/27 12/27 12/27 12/27 12/27 12/27 12/27 12/27 12/27 12/27 12/27 12/27 12/27 12/27 12/27 12/27 12/27 12/27 12/27 12/27 12/27 12/27 12/27 1	L 3 L 13 W 28 Var Sea: 	at Buffalo (32,559) at Cincinati (44,316) San Diego (44,300) San (9-7) NFC Central at Buffalo (79,139) at Chicago (59,263) Tampa Bay (63,697) at Criang (49,263) Philadelphia (55,149) at Arizona (45,550) Carolina (62,655) at Tampa Bay (66,815) New England (62,917) Chicago (63,443) at Detroti (69,910) at Arizona (45,561) Detroti (69,910) at San Francisco (55,761) Detroti (69,910) um, East Rutherford, NJ) N.Y. Giants (77,716) at Playoffs San Francisco (65,018) San Francisco (65,018)	6 19 37 22 13 24 28 38 23 27 28 23 23 27 28 359 22 38
8/8 8/16 8/22 Reguid 8/31 9/7 9/24 9/24 9/24 9/21 10/26 10/26 11/2 11/9 11/2 11/16 11/23 12/1 12/7 12/14 12/27 NFC D (Giant 12/27 NFC D (Giant 12/398 Head Press 8/9	L 3 L 13 L 13 V 28 V 28 V 28 V 28 V 28 V 28 V 28 V 28	at Buffalo (32,559) at Cincinati (44,316) San Diego (44,300) Son (9-7) NFC Central at Buffalo (79,139) at Chicago (59,263) Tampa Bay (63,687) at Creat Bay (60,115) Philadelphia (55,149) at Arizona (45,550) Carolina (62,625) at Tampa Bay (66,815) New England (62,917) Chicago (63,443) at Detroti (69,910) at N.Y. Jets (77,716) Green Bay (64,001) Green Bay (64,001) dr San Francisco (55,761) Detroti (69,910) at San Francisco (55,761) San Francisco (55,761) San Francisco (55,761) Charles (77,710) at Playoffs San Francisco (55,018) Charles (74,710) Charles	6 19 37 22 13 24 28 38 19 14 6 18 23 27 28 38 359 22 38 0 0 0
8/8 8/16 8/22 <i>Regui</i> 9/7 9/7 9/7 9/28 10/5 10/12 10/26 11/2 11/9 11/16 11/23 12/1 12/14 12/21 NFC E (Giant 12/21 13/98 Head <i>Press</i> 8/9 8/15 8/22	L 3 L 13 L 13 L 13 L 13 L 13 L 13 L 13 L	at Buffalo (32,559) at Cincinati (44,316) San (3-7) NFC Central at Cincinati (44,316) NFC Central at Buffalo (79,139) at Chicago (59,263) Tampa Bay (63,697) at Green Bay (60,115) Philadelphia (55,149) at Arizona (45,550) Carolina (62,625) at Tampa Bay (66,815) New England (62,917) Chicago (63,443) at Detroit (60,910) at NY. Jets (77,716) Green Bay (64,001) at San Francisco (55,761) Detroit (60,982) Indianapolis (54,107) und Playoffs San Francisco (56,018) San Francisco (56,018) Chemis Green I-O at New England (54,111) Kansas (Chy (60,959) (T)	6 19 37 22 13 24 28 19 19 19 19 14 6 18 82 27 28 12 27 28 359 22 38 359 0 0 0 22
8/8 8/16 8/22 Regui 9/7 9/7 9/7 9/28 10/5 10/12 10/26 11/2 11/9 11/16 11/23 12/1 12/1 12/1 12/1 12/21 NFC E (Gianth 1/22 12/24 NFC E (Gianth 72/30)8 Head Press 8/9 8/15 8/12 8/15 8/15 8/15 8/15 8/15 8/15 8/15 8/15	L 3 L 12 L 13 L 13 L 13 L 13 L 13 L 14 L 13 L 14 L 17 L 14 L 14 L 14 L 14 L 14 L 14 L 14 L 14	at Buffalo (32,559) at Cincinati (44,316) San (3-7) NFC Central at Cincinati (44,316) NFC Central at Buffalo (79,139) at Chicago (59,263) Tampa Bay (63,697) at Green Bay (60,0115) Philadelphia (55,149) at Arizona (45,550) Carolina (62,625) at Tampa Bay (66,815) New England (52,917) Chicago (63,443) at Detroit (68,910) at N Y. Jets (77,716) Green Bay (64,001) at San Francisco (55,761) Detroit (60,982) Indianapolis (54,107) und Playoffs San Francisco (56,118) Coensis Green <i>I-0</i> at New England (54,111) Kansas City (60,995) at Carolina (64,569) (07) San (15-7)	6 19 37 22 13 24 28 38 19 14 6 18 23 27 28 38 359 22 38 0 0 0
8/8 8/16 8/22 Regui 9/7 9/7 9/7 9/28 10/5 10/12 10/26 11/2 11/9 11/16 11/23 12/1 12/1 12/1 12/1 12/21 NFC E (Gianth 1/22 12/24 NFC E (Gianth 72/30)8 Head Press 8/9 8/15 8/12 8/15 8/15 8/15 8/15 8/15 8/15 8/15 8/15	L 3 L 13 L 13 W 28 L 13 W 28 L 14 W 28 W 20 W 34 L 14 L 14 L 14 L 14 L 14 L 14 L 14 L 1	at Buffalo (32,559) at Cincinati (44,316) San Diego (44,300) San (9-7) NFC Central at Buffalo (79,139) at Chicago (59,263) Tampa Bay (63,697) at Craiti (55,149) at Arizona (45,550) Carolina (62,625) at Carolina (62,625) at Carolina (62,625) at Carolina (62,625) at Carolina (62,625) at Carolina (62,637) Chicago (63,443) at Detroit (69,910) at N.Y. Jets (77,716) Green Bay (64,001) at San Francisco (55,761) Detroit (69,910) at San Francisco (55,761) Detroit (69,910) at San Francisco (55,761) Detroit (69,910) at San Francisco (55,761) Detroit (69,910) at San Francisco (55,761) San Francisco (55,761) San Francisco (65,018) Constanti Streen Fol at New England (54,111) Kanasa City (69,995) at Carolina (64,569) (07) San Diego (62,127) San (15-7) Central Champions Tampa Bay (62,388)	6 19 37 22 13 24 28 19 19 19 19 14 6 18 82 27 28 12 27 28 359 22 38 359 0 0 0 22
8/8 8/16 8/22 Regui 9/7 9/74 9/7 9/7 9/7 9/7 9/7 9/7 9/7 9/7 9/7 9/7	L 3 L 3 L 13 W 28 W 28 W 28 W 28 W 28 W 28 W 27 L 14 L 14 L 14 L 14 L 14 U 22 W 29 W 21 W 20 W 21 U 21 L 14 L 14 U 22 U 20 U 21 L 15 L 11 L 11 L 13 354 U 20 S 5 L 21 L 14 L 12 L 12 L 14 L 12 V 28 W 29 U 21 L 15 L 14 L 14 L 12 V 28 W 29 U 21 L 15 L 14 L 14 L 12 V 28 W 29 U 21 L 15 L 14 L 14 L 12 V 29 V 29 U 21 L 15 L 14 L 14 L 12 V 29 V 29 U 21 L 15 L 14 L 14 L 14 L 12 V 29 V 29 U 21 L 15 L 14 L 14 L 14 L 14 L 14 L 14 L 14 L 14	at Buffalo (32,559) at Cincinati (44,316) San Diego (44,300) San (9-7) NFC Central at Buffalo (79,139) at Chicago (59,263) Tampa Bay (63,697) at Green Bay (60,115) Philadelphia (55,149) at Arizona (45,550) Carolina (62,625) at Tampa Bay (66,815) New England (52,917) Chicago (63,443) at Detroit (66,910) at San Francisco (55,761) Detroit (60,982) Indianapolis (54,107) und Playoffs San Francisco (55,761) San Francisco (55,18) Chemis Green <i>I-0</i> at New England (54,111) Kansas (Chy (60,995) at Carolina (45,659) (017) San Diego (62,127) San Diego (62,127) San Diego (62,127) San Diego (62,127)	6 19 37 22 13 24 28 38 19 14 4 6 18 22 23 27 7 28 23 27 28 359 22 38 0 0 22 28

W 31	at Chicago (EZ 200)	28
W 31		
W 97	at Chicago (57,783)	
W 37 W 41	al Green Bay (09,849)	24
W 41	washington (64,004)	7
W 34	at Detroit (77,885)	13
L 24	at Tampa Bay (64,979)	27
W 31	New Orleans (63,779)	24
W 24	Cincinnati (64,232)	3
W 28	Green Bay (64,471)	14
W 46	at Dallas (64.366)	36
W 48	Chicago (64,247)	22
W 38	at Baltimore Bayens (69 074)	28
W 50	Jacksonville (64 363)	10
W 26	at Tennessee (/1 121)	16
VV 20	at Tennessee (41,121)	296
550	al Diavatta	290
IVISIUI	di Fidyulis	
Mu 41	Avirana (C2 7C0)	01
		21
nampi		
	Atlanta (C4.0C0) (OT)	30
L 2/	Aliania (64,060) (01)	30
Coach	· Dennis Green	
6086II		
		00
LZI	N.Y. GIAILS (03,434)	36
W 24		17
W 17	Philadelphia (63,387)	13
L 17	at N.Y. Jets (76,782)	38
ar Sea	son (10-6)	
: 2nd i	n NFC Central	
W 17	at Atlanta (69,555)	14
L 17	Oakland (64,080)	22
L 20	at Green Bay (59.868)	23
W 21	Tampa Bay (64.106)	14
L 22	Chicago (64,107)	24
L 23	at Detroit (76.516)	25
W 40	San Francisco (64 109)	16
W 23	at Denver (75 021)	20
W 27	Dallas (6/ 111)	17
W 27	at Chicago (66 0/4) (0T)	24
W 21	Con Diago (64 020)	24
VV 30	Sdii Diego (04,232)	21
L 1/	at Tampa Bay (05,741)	24
L 20	at Kallsas City (78,932)	31
W 24	Green Bay (64,203)	20
W 34		
W 24	Detroit (64,103)	17
399		335
<i>399</i> irst-Ro	und Playoffs	335
<i>399</i> irst-Ro	und Playoffs Minneapolis, MN)	335
399 irst-Ro odome, W 27	Minneapolis, MN) Dallas (64,056)	335 10
399 irst-Ro odome, W 27 ivision	Minneapolis, MN) Dallas (64,056) al Plavoffs	
399 irst-Ro odome, W 27 ivision	Minneapolis, MN) Dallas (64,056) al Plavoffs	10
399 irst-Ro odome, W 27 ivision	Minneapolis, MN) Dallas (64,056) al Plavoffs	
399 irst-Ro odome, W 27 ivision	Minneapolis, MN) Dallas (64,056)	10
399 irst-Ro odome, W 27 ivision	Minneapolis, MN) Dallas (64,056) al Plavoffs	10
399 irst-Ro odome, W 27 ivision Dome, 0 L 37	Minneapolis, MN) Dallas (64,056) al Playoffs St. Louis, MO) St. Louis Rams (66,194)	10
399 irst-Ro odome, W 27 ivision Dome, L 37 Coach	Minneapolis, MN) Dallas (64,056) al Playoffs St. Louis, MO) St. Louis Rams (66,194) : Dennis Green	10
399 irst-Ro odome, W 27 ivision Dome, L 37 Coach ason (1	Minneapolis, MN) Dalas (64.0560) al Playoffs St. Louis, MO) St. Louis Rams (66,194) : Dennis Green 1-3)	10 49
399 irst-Ro odome, W 27 ivision Dome, L 37 Coach ason (1 L 24	Minneapolis, MN) Dallas (64,056) al Playoffs St. Louis, MO) St. Louis Rams (66,194) : Dennis Green /-3) New Orleans (63,445)	10 49 25
399 irst-Ro odome, W 27 ivision Dome, L 37 Coach ason (1 L 24 L 7	Minneapolis, MN) Dallas (64,056) al Playoffs St. Louis, MO) St. Louis Rams (66,194) : Dennis Green <i>I-3)</i> New Orleans (63,445) at San Diego (43,805)	10 49 25 31
399 irst-Ro odome, W 27 ivision Dome, L 37 Coach ason (1 L 24 L 7 W 35	Minneapolis, MN) Dallas (64,056) al Playoffs St. Louis, MO) St. Louis Rams (66,194) : : Dennis Green -7.3) New Orleans (63,445) at San Diego (43,805) Arizona Cards (63,563)	10 49 25 31 17
399 irst-Ro odome, W 27 ivision Dome, L 37 Coach ason (1 L 24 L 7 W 35 L 30	Minneapolis, MN) Dalas (64,056) al Playoffs St. Louis, MO) St. Louis Rams (66,194) : Dennis Green <i>r-3)</i> New Orleans (63,445) at San Diego (43,005) Arizona Cards (63,563) at Indianapolis (51,337)	10 49 25 31
399 irst-Ro odome, W 27 ivision Dome, L 37 Coach ason (1 L 24 L 7 W 35 L 30 ar Sea	Minneapolis, MN) Dallas (64.056) al Playoffs St. Louis, MO) St. Louis Rams (66,194) : Dennis Green -3 New Orleans (63,445) at San Diego (43,805) Arizona Cards (63,563) at Indianapolis (51,337) son (11-5)	10 49 25 31 17
399 irst-Ro odome, W 27 ivision Dome, L 37 Coach ason (1 L 24 L 7 W 35 L 30 ar Sea : NFC 6	Minneapolis, MN) Dallas (64,056) al Playoffs St. Louis, MO) St. Louis Rams (66,194) : Dennis Green -3) New Orleans (63,445) at San Diego (43,805) Arizona Cards (63,653) at Indianapolis (51,337) son (11-5) Central Champions	10 49 25 31 17 32
399 irst-Ro odome, W 27 ivision Dome, L 37 Coach ason (1 L 24 L 7 W 35 L 30 x 85 Coach ar Sea: x 87 W 30	Minneapolis, MN) Dallas (64.056) al Playoffs St. Louis, MO) St. Louis Rams (66,194) : Dennis Green 1-3) New Orleans (63,445) at San Diego (43,805) Arizona Cards (63,563) at Indianapolis (51,337) Son (11-6) Central Champions Chicago (64.104)	10 49 25 31 17 32 27
399 irst-Ro odome, W 27 ivision Dome, L 37 Coach ason (1 L 24 L 7 W 35 L 30 ar Sea : NFC (W 30 W 13	Minneapolis, MN) Dallas (64,056) al Playoffs St. Louis, MO) St. Louis Rams (66,194) : Dennis Green (-3) New Orleans (63,445) at San Diego (43,305) Arizona Cards (63,563) at Indianapolis (51,337) son (11-5) Central Champions Chicago (64,104) Miami (64,112)	10 49 25 31 17 32 27 7
399 irst-Ro odome, W 27 ivision Dome, L 24 L 7 W 35 L 30 ar Sea : NFC (W 30 W 13 W 21	Minneapolis, MN) Dallas (64.056) al Playoffs St. Louis, MO) St. Louis Rams (66,194) : Dennis Green <i>I-3)</i> New Orleans (63,445) at San Diego (43,805) Arizona Cards (63,563) at Indianapolis (51,337) son (11-5) Central Champions Chicago (64,104) Miami (64,112) Ai New Enoland (60,292)	10 49 25 31 17 32 27 7 13
399 irst-Ro odome, W 27 ivision Dome, L 24 L 7 W 35 L 30 ar Sea : NFC (W 30 W 13 W 21	Minneapolis, MN) Dallas (64.056) al Playoffs St. Louis, MO) St. Louis Rams (66,194) : Dennis Green <i>I-3)</i> New Orleans (63,445) at San Diego (43,805) Arizona Cards (63,563) at Indianapolis (51,337) son (11-5) Central Champions Chicago (64,104) Miami (64,112) Ai New Enoland (60,292)	10 49 25 31 17 32 27 7
399 irst-Ro dome, W 27 ivision Dome, U 2 1 L 37 Coach ason (1 L 24 L 7 W 35 L 30 U 2 V W 30 W 31 W 31 W 31	Minneapolis, MN) Dalas (64,056) al Playoffs St. Louis, MO) St. Louis Rams (66,194) : Dennis Green (-3) New Orleans (63,445) at San Diego (43,805) Arizona Cards (63,563) at Indianapolis (51,337) Sen (11-5) Central Champions Chicago (64,104) Miami (64,112) at New England (60,292) at Detroit (76,438) Tamea Bay (64,162)	10 49 25 31 17 32 27 7 13
399 irst-Ro dome, W 27 ivision Dome, U 2 1 L 37 Coach ason (1 L 24 L 7 W 35 L 30 U 2 V W 30 W 31 W 31 W 31	Minneapolis, MN) Dalas (64,056) al Playoffs St. Louis, MO) St. Louis Rams (66,194) : Dennis Green (-3) New Orleans (63,445) at San Diego (43,805) Arizona Cards (63,563) at Indianapolis (51,337) Sen (11-5) Central Champions Chicago (64,104) Miami (64,112) at New England (60,292) at Detroit (76,438) Tamea Bay (64,162)	10 49 25 31 17 32 27 7 13 24
399 irst-Ro dome, W 27 ivision Dome, U 2 1 L 37 Coach ason (1 L 24 L 7 W 35 L 30 U 2 V W 30 W 31 W 31 W 31	Minneapolis, MN) Dalas (64,056) al Playoffs St. Louis, MO) St. Louis Rams (66,194) : Dennis Green (-3) New Orleans (63,445) at San Diego (43,805) Arizona Cards (63,563) at Indianapolis (51,337) Sen (11-5) Central Champions Chicago (64,104) Miami (64,112) at New England (60,292) at Detroit (76,438) Tamea Bay (64,162)	10 49 25 31 17 32 27 7 32 27 7 32 24 23
399 irst-Ro bodome, W 27 ivision Dome, L 37 Coach asson (1 L 24 L 7 W 35 L 30 ar Sea: r: NFC W 30 W 13 W 21 W 31 W 32 W 31 W 31	Minneapolis, MN) Dallas (64.056) al Playoffs St. Louis, MO) St. Louis Rams (66,194) : Dennis Green -3) New Orleans (63.445) at San Diego (43.805) Arizona Cards (63.563) at Indianapolis (51.337) Sen (11-5) Central Champions Chicago (64.104) Miami (64.112) at Derugal (64.162) at Chicago (66.944) Buffalo (64.162)	10 49 25 31 17 32 27 7 13 24 23 16
399 irst-Ro bdome, W 27 ivision Dome, l L 37 Coach asson (1 L 24 L 7 W 35 L 24 L 37 W 30 W 30 W 21 W 31 W 31 W 31 W 31 L 37 H 20 H 20	Minneapolis, MN) Dallas (64.056) al Playoffs St. Louis, MO) St. Louis, Rams (66,194) : Dennis Green <i>I-3)</i> New Orleans (63,445) at San Diego (43,805) Arizona Cards (63,563) at Indianapolis (51,337) son (11-5) Central (Chargionis (51,337) San (11-5) Central (Chargionis (51,537) San (11-5) Central	10 49 25 31 17 32 27 7 13 24 23 16 27 41
399 irst-Ro bdome, W 27 ivision Dome, l L 37 Coach asson (1 L 24 L 7 W 35 L 24 L 37 W 30 W 30 W 21 W 31 W 31 W 31 W 31 L 37 H 20 H 20	Minneapolis, MN) Dallas (64.056) al Playoffs St. Louis, MO) St. Louis, Rams (66,194) : Dennis Green <i>I-3)</i> New Orleans (63,445) at San Diego (43,805) Arizona Cards (63,563) at Indianapolis (51,337) son (11-5) Central (Chargionis (51,337) San (11-5) Central (Chargionis (51,537) San (11-5) Central	10 49 25 31 17 32 27 7 13 32 27 7 13 32 41 23 16 27 41 26
399 399 irst-Rodome, W 27 ivision Dome, L 37 Coach asson (1 L 24 W 35 L 37 W 35 L 30 W 31 W 31 W 31 W 31 L 13 L 13 L 20 W 31 W 32 W 31 W 32 W 31 W 31 W 32 W 32 W 31 W 32 W 31 W 32 W 32 W 31 W 32 W 32 W 32 W 32 W 32 W 32 W 32 W 31 W 32 W 33 W 31 W 31 W 32 W 33 W 33 W 33 W 33 W 33 W 33 W 34 W	Minneapolis, MN) Dalas (64,056) al Playoffs St. Louis, MO) St. Louis Rams (66,194) : Dennis Green (-3) New Orleans (63,445) at San Diego (43,005) Arizona Cards (63,563) at Indianapolis (51,337) Sen (11-5) Central Champions Chicago (64,104) Miami (64,112) at New England (60,292) at Detroit (76,438) Tampa Bay (64,162) at Chicago (66,944) Buffalo (64,116) at Tampa Bay (65,599) at Green Bay (59,854) (0T) Arizona (64,223)	10 49 25 31 17 32 27 7 13 24 23 16 27 41 266 27 41 266 27 41
399 irst-Ro W 27 ivision Dome, L 37 Coach ason (: L 37 Coach ason (: L 37 W 35 L 30 W 30 W 31 W 31 L 33 W 21 W 30 W 21 U 31 W 31 L 30 W 31 W 31 L 30 W 31 W 31	Minneapolis, MN) Dallas (64.056) al Playoffs St. Louis, MO) St. Louis Rams (66,194) : Dennis Green -3) New Orleans (63,445) at San Diego (43,805) Arizona Cards (63,563) at Indianapolis (51,337) Son (11-5) Central Champions Chiclago (64,104) Miami (64,112) at New England (60,292) at Detroit (76,438) Tampa Bay (64,162) at Chicago (64,162) at Chicago (64,162) at Green Bay (59,854) (0T) Arizona (64,208)	10 49 25 31 17 32 27 7 13 24 23 16 27 41 26 14 17
399 399 irst-Roo dorme, W 27 ivision Dome, W 27 ivision Dome, I L 37 Coacht asson (1 L 24 L 7 W 35 L 24 L 30 ar Sea: : NFC W 30 ar Sea: : NFC W 30 W 21 W 31 W 31 L 13 L 20 W 31 L 2 20 W 31 W 3	Minneapolis, MN) Dalas (64.056) al Playoffs St. Louis MO) St. Louis Rams (66,194) Context Context Context Context St. Louis Rams (63,445) at San Diego (43,805) Arizona Cards (63,543) Arizona Cards (63,543) Arizona Cards (63,543) Chicago (64,104) Miami (64,112) at New England (60,292) at Detroit (76,438) Tampa Bay (64,162) at Chicago (66,944) Buffalo (64,112) at Chicago (66,944) Buffalo (64,112) at Chicago (66,944) Buffalo (64,112) at Chicago (66,944) Buffalo (64,122) at Green Bay (59,854) (0T) Arizona (64,223) Carolina (64,208) at Dalas (63,878)	10 49 255 31 17 32 27 7 3 24 23 16 27 41 26 14 17 5
399 399 irst-Roo dorma, W 27 ivision Dome, W 27 ivision Dome, U 37 I 37 V 35 L 30 V 35 L 30 V 35 V 37	Minneapolis, MN) Dallas (64.056) al Playoffs St. Louis, MO) St. Louis, Rams (66,194) : Dennis Green <i>I-3)</i> New Orleans (63,445) at San Diego (43,805) Arizona Cards (63,563) at Indianapolis (51,337) son (11-5) Central (Charlon) Gentral Champions Chicago (64,104) Miami (64,112) at New England (60,292) at Detroit (76,438) Tampa Bay (64,162) at Chicago (65,944) Buffalo (64,116) at Tampa Bay (65,599) at Green Bay (59,854) (0T) Arizona (64,223) Carolina (64,208) at Dallas (63,878) Detroit (64,214)	10 49 255 311 17 32 27 7 32 27 7 32 24 23 16 27 41 26 27 41 26 14 17 15 7 7
399 irst-Ro dome, W 27 ivision Dome, L 37 Coacht asson (1 L 24 L 7 W 35 Coacht asson (2 X 42 X	Minneapolis, MN) Dallas (64.06) al Playoffs St. Louis, MO) St. Louis, MO) St. Louis Rams (66,194) : Dennis Green -3) New Orleans (63,445) at San Diego (43,805) Arizona Cards (63,563) at Indianapolis (51,337) son (11-5) Central (Chargo (64,104) Miami (64,112) at Detroit (76,438) Tampa Bay (64,162) at Chicago (64,104) Buffalo (64,116) at Green Bay (59,854) (0T) Arizona (64,223) Carolina (64,208) at Dallas (63,878) Detroit (64,214) at St. Louis Rams (66,273)	10 49 255 311 17 32 27 7 7 32 4 23 16 6 7 41 26 41 41 7 15 7 40
399 irst-Roo dorme, W 27 ivision Dorme, W 27 ivision Dorme, W 27 ivision Coach asson (1 L 24 K 4 L 37 Coach asson (2 K 4 K 9 Sea Sea Sea Sea Sea Sea Sea Sea	Minneapolis, MN) Dalas (64,056) al Playoffs St. Louis Rams (66,194) St. Louis Rams (66,194) : Dennis Green (-3) New Orleans (63,445) at San Diego (43,805) Arizona Cards (63,583) at Indianapolis (51,337) Sen (11-5) Central Champions Chicago (64,104) Miami (64,112) at New England (60,292) at Detroit (76,438) Tampa Bay (64,162) at Chicago (66,944) Buffal (64,116) at Grien Bay (65,589) at Green Bay (69,876) Detroit (64,212) at Dalas (63,878) Detroit (64,213)	10 49 25 31 17 32 27 7 13 24 41 23 16 27 41 26 14 17 5 17 7 33
399 irst-Ro dorme, W 27 ivision D Dome, U 2 37 Coach asson (1 L 24 L 7 W 35 L 30 W 35 L 30 W 35 L 30 W 31 W 30 W 31 L 20 W 31 W 30 W 31 L 20 W 31 L 20 U 37 W 30 W 31 L 20 W 31 L 20 U 37 W 30 W 31 L 20 W 31 L 20 U 37 W 30 W 31 L 20 U 37 W 31 U 20 W 31 U 20 W 31 U 20 W 31 U 20 W 31 W 31 W 20 W 21 U 31 W 20 W 21 U 31 W 20 W 21 U 20 U 20	Minneapolis, MN) Dallas (64.06) al Playoffs St. Louis, MO) St. Louis, MO) St. Louis Rams (66,194) : Dennis Green -3) New Orleans (63,445) at San Diego (43,805) Arizona Cards (63,563) at Indianapolis (51,337) son (11-5) Central (Chargo (64,104) Miami (64,112) at Detroit (76,438) Tampa Bay (64,162) at Chicago (64,104) Buffalo (64,116) at Green Bay (59,854) (0T) Arizona (64,223) Carolina (64,208) at Dallas (63,878) Detroit (64,214) at St. Louis Rams (66,273)	10 49 25 31 17 32 27 7 32 27 7 13 24 23 16 27 7 41 26 27 7 13 16 27 7 13 16 27 7 13 31 16 27 7 13 31 31 17 32 31 31 31 32 31 31 31 32 31 31 32 31 31 32 31 31 32 31 32 31 31 32 31 31 32 31 31 32 31 31 32 31 31 32 31 32 31 32 31 32 31 32 31 32 31 32 31 32 31 32 31 32 31 32 31 32 31 32 31 32 31 32 31 32 31 32 31 32 31 32 31 32 31 32 31 32 31 32 31 32 31 32 31 32 31 32 31 32 31 32 31 32 31 32 31 32 31 32 31 32 31 32 31 32 31 32 31 32 31 32 32 31 32 31 32 31 32 31 32 31 32 31 32 31 32 31 32 31 32 31 32 32 31 31 32 32 31 32 31 32 32 31 31 32 31 31 32 31 31 32 31 32 31 31 32 31 31 32 32 31 31 32 31 31 32 31 32 31 31 32 31 31 32 31 31 32 31 31 32 31 31 32 31 31 31 31 31 31 31 31 31 31 31 31 31
3999 irst-Ro dorme, W 27 ivision Dome, U 37 Coach ason (1 U 37 Coach ason (1 U 4 W 30 W 35 L 30 W 35 L 30 W 35 U 37 W 30 W 35 U 37 W 35 U 37 U 24 U 37 U 24 U 37 U 24 U 37 U 24 U 35 U 37 U 24 U 35 U 37 U 24 U 35 U 37 U 24 U 37 U 24 U 37 U 24 U 37 U 24 U 37 U 24 U 37 U 37 U 24 U 37 U 37 U 24 U 37 U	Minneapolis, MN) Dalas (64,056) al Playoffs St. Louis Rams (66,194) St. Louis Rams (66,194) : Dennis Green <i>1-3)</i> New Orleans (63,445) at San Diego (43,005) Arizona Cards (63,543) at Indianapolis (51,337) Sen (11-5) Central Champions Chicago (64,104) Miami (64,112) at New England (60,292) at Detroit (76,438) Tampa Bay (64,162) at Chicago (66,944) Buffalo (64,116) at Tampa Bay (65,599) at Green Bay (64,273) Carolina (64,208) at Dalas (64,273) Green Bay (64,183) at Indianapolis Cotts (56,672)	10 49 25 31 17 32 27 7 13 24 41 27 7 13 24 27 7 13 24 41 26 14 17 5 17 7 40 33
399 irst-Roo dorme, W 27 W 27 Coach asson (1 L 37 Coach asson (2 L 7 W 35 Coach ar Sea. : NFC (W 30 W 13 W 21 L 30 W 31 L 30 W 31 W 31 L 30 W 31 W	Minneapolis, MN) Dallas (64.06) al Playoffs St. Louis, MO) St. Louis, Rams (66,194) : Dennis Green I-3) New Orleans (63,445) at San Diego (43,805) Arizona Cards (63,563) at Indianapolis (51,337) son (11-5) Central (Chargionis (51,337) di New England (60,292) at Dallas (63,478) Detroit (64,273) Green Bay (64,183) at Indianapolis Colts (56,672) al Playoffs	10 49 25 31 17 7 32 27 7 32 27 7 33 16 6 27 41 26 27 41 26 14 17 15 17 17 40 33 31
399 irst-Ro dome, W 27 ivision Dome, U 1 37 Coach ason (1 L 24 W 30 U 27 W 35 L 37 W 35 U 37 W 30 W 31 U 37 W 30 W 31 U 31 W 31 U 31 W 31 U 31 W 31 U 31 W 31 U 24 U 37 W 30 U 37 U 37	Minneapolis, MN) Dalas (64.056) al Playoffs St. Louis AMO) St. Louis Rams (66,194) : Dennis Green (-3) New Orleans (63,445) at San Diego (43,805) Arizona Cards (63,563) at Indianapolis (51,337) Sen (11-5) Central Champions Chicago (64,104) Miami (64,112) at New England (60,292) at Detroit (76,438) Tampa Bay (64,162) at Chicago (66,944) Buffalo (64,116) at Green Bay (59,854) (0T) Arizona (64,223) Carolina (64,223) Carolina (64,223) Carolina (64,223) Carolina (64,214) at St. Louis Rams (66,273) Green Bay (64,183) at Indianapolis Colts (56,672) al Playoffs Minneapolis, MN)	10 49 255 31 17 32 27 7 33 16 27 7 13 24 41 26 14 126 17 15 5 17 40 33 31 371
3999 irst-Roo dorme, W 27 Coacht asson (1 L 37 Coacht asson (2 L 7 W 35 Coacht asson (2 L 7 W 35 W 31 W	Minneapolis, MN) Dallas (64.056) al Playoffs St. Louis, MO) St. Louis, Rams (66,194) : Dennis Green <i>I-30</i> New Orleans (63,445) at San Diego (43,805) Arizona Cards (63,563) at Indianapolis (51,337) Son (11-5) Central Champions Chicago (64,104) Miami (64,112) at Okicago (66,104) Miami (64,112) at Chicago (66,944) Buffal (64,1162) at Chicago (66,944) Buffal (64,162) at Green Bay (65,589) at Green Bay (64,163) at Dallas (63,878) Detroit (64,123) at Indianapolis Colts (56,672) al Playoffs Minneapolis, MN) New Orleans (63,881)	10 49 25 31 17 7 32 27 7 32 27 7 33 16 6 27 41 26 27 41 26 14 17 15 17 17 40 33 31
3999 irst-Roo docme, W 27 Coach asson (1) Coach asson (2) W 35 L 30 W 31 L 30 W 31 L 30 W 31 L 30 W 31 L 30 W 31 L 30 W 35 L 30 W 31 W 31 L 30 W 35 L 30 H 30 W 35 H 40 H 40 W 35 H 40 H	Minneapolis, MN) Dalas (64.056) al Playoffs St. Louis AMO) St. Louis AmO, St. Louis AmO, St. Louis AmO, St. Louis AmO, St. Louis Cards (63.445) at St. Diego (43.805) Arizona Cards (63.563) Arizona Cards (63.563) at Indianapolis (51.337) Son (11-5) Central Champions Chicago (64.104) Miami (64.112) at Detroit (76.438) Tampa Bay (64.162) at Chicago (66.944) Buffalo (64.162) at Chicago (66.944) Buffalo (64.162) at Chicago (66.944) Buffalo (64.162) at Chicago (66.944) Buffalo (64.162) at Chicago (66.239) at Green Bay (69.854) (0T) Arizona (64.223) Carolina (64.223) Carolina (64.214) at St. Louis Rams (66.273) Green Bay (64.183) at Indianapolis Colts (56.672) al Playoffs Minneapolis, MN) New Orieans (63.881) onship	10 49 255 31 17 32 27 7 33 16 27 7 13 24 41 26 14 126 17 15 5 17 40 33 31 371
3999 irrst-Rod irrst-Rod irrst-Rod W 27 Coach ason (1 L 24 U 37 Coach ason (2 L 24 U 37 Coach ason (2 U 37 W 30 W 31 U 37 W 30 W 31 U 37 W 31 U 37 W 31 U 37 W 31 U 37 W 31 U 37 W 32 U 37 W 32 W 33 U 37 W 32 U 37 W 32 W 33 U 37 W 32 W 31 U 37 W 32 W 31 W 31 U 37 W 32 W 37 W 3	Minneapolis, MN) Dalas (64,056) al Playoffs St. Louis Rams (66,194) St. Louis Rams (66,194) St. Louis Rams (66,194) Context (53,000) St. Louis Rams (63,445) at San Diego (43,005) Arizona Cards (63,543) Arizona Cards (63,563) at Indianapolis (51,337) Son (11-5) Central Champions Chicago (64,104) Miami (64,112) at New England (60,292) at Chicago (66,944) Buffalo (64,162) at Chicago (66,273) Green Bay (64,183) at Indianapolis Cotts (56,672) al Playofts Minneapolis, MN) New Orleans (63,881) onship	10 49 25 31 17 32 27 7 7 13 32 24 23 16 16 31 17 32 41 17 32 32 77 10 33 33 77 16
3999 irrst-Rod irrst-Rod irrst-Rod W 27 Coach ason (1 L 24 U 37 Coach ason (2 L 24 U 37 Coach ason (2 U 37 W 30 W 31 U 37 W 30 W 31 U 37 W 31 W 31 U 37 W 31 U 37 W 31 U 37 W 31 U 37 W 31 U 37 W 37 U 37 W 3	Minneapolis, MN) Dalas (64.056) al Playoffs St. Louis AMO) St. Louis AmO, St. Louis AmO, St. Louis AmO, St. Louis AmO, St. Louis Cards (63.445) at St. Diego (43.805) Arizona Cards (63.563) Arizona Cards (63.563) at Indianapolis (51.337) Son (11-5) Central Champions Chicago (64.104) Miami (64.112) at Detroit (76.438) Tampa Bay (64.162) at Chicago (66.944) Buffalo (64.162) at Chicago (66.944) Buffalo (64.162) at Chicago (66.944) Buffalo (64.162) at Chicago (66.944) Buffalo (64.162) at Chicago (66.239) at Green Bay (69.854) (0T) Arizona (64.223) Carolina (64.223) Carolina (64.214) at St. Louis Rams (66.273) Green Bay (64.183) at Indianapolis Colts (56.672) al Playoffs Minneapolis, MN) New Orieans (63.881) onship	10 49 25 31 17 7 32 27 7 7 32 41 26 27 7 41 26 27 41 26 41 41 7 15 5 17 17 40 33 31 37 1
	ivision odome, W 41 hampio odome, L 27 Coach ason (2 W 24 W 17 L 17 ar Sea : 2nd i	W 34 at Detroit (77.885) L 24 at Tampa Bay (64.979) W 31 New Orleans (63.779) W 24 Cincinnati (64.232) W 28 Green Bay (64.471) W 46 Chicago (64.247) W 48 Chicago (64.247) W 38 at Baltimore Ravens (69.074) W 30 Jacksonville (64.363) W 26 at Tennessee (41.121) 556 Jacksonville (64.363) W 41 Arizona (63.760) hampionship Game Ndome, Minneapolis, MNI) L 27 Atlanta (64.060) (0T) Coach: Dennis Green son (2-2) L 21 N.Y. Giants (63.434) W 24 at Cleveland (71.386) W 17 at Atlanta (69.555) L 17 at N.Y. Jets (76.782) ar Season (10-6) : 2nd in NFC Central W 17 at Atlanta (64.060) W 17 at Atlanta (64.060) W 17 at Atlanta (64.060) W 17 at Atlanta (64.060) W 17 at Atlanta (64.060) L 23 at Derroit (76.516) W 40 San Francisco (64.109) W 23 at Denver (75.021) W 27 Dallas (64.111) W 27 Dallas (64.111) W 27 dat Green Bay (65.944) (0T) W 35 San Diego (64.232) L 71 at Tampa Bay (65.741) Z 20 di Green Bay (65.932) H 74 at Tampa Bay (65.741) W 25 San Diego (64.232) L 17 at Tampa Bay (65.741) W 24 di Green Bay (58.963) W 24 di Green Bay (58.920) W 24 di Green Bay (58.920) W 24 di Green Bay (58.920) W 24 di Green Bay (64.203) W 24 di Green Bay (64.203)

2001			
	s),	Mi	: Dennis Green (1st 15 ke Tice (final game)
8/11	W	28	New Orleans (46,752) at San Antonio, TX
8/16	W	24	Pittsburgh (63,790)
8/24		28	
8/31		20	
Reaul	ar i	Sea	son (5-11)
			n NFC Central
9/9	L	13	Carolina (64,108)
9/23	L	10	at Chicago (66,944)
9/30	W	20	Tampa Bay (64,105)
10/7	L	15	at New Orleans (70,020)
10/14	W	31	Detroit (64,048)
10/21	W	35	Green Bay (64,165)
10/28	L	14	at Tampa Bay (65,558)
11/11	L	17	at Philadelphia (65,638)
11/19	W	28	N.Y. Giants (64,283)
11/25	L	6	Chicago (64,214)
12/2	L	16	at Pittsburgh (62,661)
12/9		42	Tennessee (64,271)
12/16		24	
12/23		3	Jacksonville (64,150)
12/30		13	at Green Bay (59,870)
1/7/02	L	3	at Baltimore (69,465)
	2	290	

2	n	n	2
2	υ	U	2

2002			
	Coach	: Mike Tice 2-2)	
8/10		Cleveland (63,532)	27
8/16	W 24		21
8/23	W 14	Tennessee (63,845)	10
		at Pittsburgh (57,062)	17
		son (6-10)	
		n NFC North	
9/8		at Chicago (63,226) (Champaigi	
9/15	L 39	Buffalo (64,047) (OT)	45
9/22 9/29	L 14	Carolina (63,945) at Seattle (65,212)	21 48
9/29 10/13	L 23	al Seallie (05,212)	48
10/13	L 7	Detroit (64,013) at N.Y. Jets (78,516)	24
10/20	W 25	Chicago (64,122)	20
11/3	L 24	at Tampa Bay (65,667)	38
11/10		N.Y. Giants (64,005)	27
11/17	W 31	Green Bay (64 153)	21
11/24	L 17	at New England (68,436)	24
12/1	L 24	Atlanta (63.947) (OT)	30
12/8	L 22	at Green Bay (64,070)	26
12/15	W 32	at New Orleans (67 851)	31
	W 20		17
12/29	W 38	at Detroit (60,233)	36
	390		442
2003			
	Casak	. Mike Ties	
	ason (1	: Mike Tice	
8/9		Jacksonville (63,370)	16
8/16	L 16		26
8/22		at Oakland (37,411)	6
8/28	L 27	Arizona (63,473)	31
Regul		son (9-7)	
Finist	h: 2nd i	n NFC North	
9/7	W 30	at Green Bay (70,505)	25
9/14	W 24	Chicago (64,144)	13
9/21	W 23		13
9/28	W 35		7
10/5	W 39	at Atlanta (70,427)	26
10/19	W 28 L 17	Denver (64,381)	20
10/26 11/2	L 1/	N.Y. Giants (64,114) Green Bay (64,482)	29 30
11/2	L 28		42
11/16	L 18		28
11/23		Detroit (63,946)	14
11/30			48
12/7	W 34		7
12/14			13
	W 45	Kansas City (64,291)	20
12/28		at Arizona (52,734)	18
	416		353
2004			
2004			

Head Coach: Mike Tice

Preseason (2-2)				
8/14	W 23	Arizona (63,658)		
8/16	L 24	at Atlanta (70,623)		
8/22	W 23	San Francisco (63,960)		

27 10

F1	L 21 at Seattle (50,198) ar Season (8-8)	23
<i>Finish</i> 9/12	: <i>2nd in NFC North</i> W 35 Dallas (64,105)	17
9/12 9/20	L 16 at Philadelphia (67,676)	27
9/26	W 27 Chicago (64,163)	22
10/10	W 34 at Houston (70,718) (OT)	28
10/17	W 38 at New Orleans (64 900)	31
10/24	W 20 Tennessee (64,108)	3
10/31	L 13 N.Y. GIANTS (64,012)	34 31
11/8 11/14 11/21	L 28 at Indianapolis (57,307) L 31 at Green Bay (70,671)	31
11/21	W 22 Detroit (64,156) W 27 Jacksonville (64,004)	19
11/28	W 27 Jacksonville (64,004)	16
12/5	W 27 Jacksonville (64,004) L 14 at Chicago (62,051) L 23 Seattle (64,110)	24
12/12	L 23 Seattle (64,110)	27
12/19	W 28 at Detroit (62.337)	27
12/24	L 31 Green Bay (64,311)	34 21
1/2/05	L 18 at Washington (76,876) 405	395
NFC F	irst-Round Playoffs	030
(Lamb	eau Field, Green Bay, WI)	
1/9/05	eau Field, Green Bay, WI) W 31 at Green Bay (71,705)	17
NFC D	ivisional Playoffs	
	In Financial Field, Philadelphia, PA)	07
1/10/05	i L 14 at Philadelphia (67,722)	27
2005		
	Coach: Mike Tice ason (3-1)	
8/14	W 27 Kansas City (63,621)	16
8/16	L 21 at N.Y. Jets (76,441)	28
8/22 8/28	W 19 San Diego (64,172)	16
8/28 Pocul	W 23 at Seattle (63,746)	21
ntyuli Finich	ar Season (9-7) : 2nd in NFC North	
9/11		24
9/18	L 8 at Cincinnati (65,763)	37
0/25	W 33 New Orleans (63 052)	16
10/2	L 10 at Atlanta (69,552)	30
10/16	L 10 at Atlanta (69,552) L 3 at Chicago (62,143) W 23 Green Bay (64,278)	28
10/23	w 23 Green Bay (64,278)	20 38
10/30 11/6	L 13 at 6a101111a (73,302) W 27 Detroit (63.813)	38 14
11/13	W 23 Green Bay (04,276) L 33 at Carolina (73,502) W 27 Detroit (63,813) W 24 at N.Y. Giants (78,637) W 20 at Green Bay (70,610) W 24 Cleveland (63,814) W 21 at Detroit (61,375) W 27 St. Louis (64,005) - 2 Dithetroit (64,015)	21
11/21	W 20 at Green Bay (70,610)	17
11/27	W 24 Cleveland (63,814)	12
12/4	W 21 at Detroit (61,375)	16
12/11	W 27 St. Louis (64,005)	13
12/10	L 3 FillSburgii (04,130)	13 18
12/10	L 23 at Baltimore (70,246)	13
12/10	L 23 at Baltimore (70,246)	13 18 30
12/16 12/25 1/1/06	L 23 at Baltimore (70,246) W 34 Chicago (64,023)	13 18 30 10
12/16 12/25 1/1/06 2006 Head Presea	L 33 rHsLuingu (64,130) L 23 at Baltimore (70,246) W 34 Chicago (64,023) 306 Coach: Brad Childress ason (2-1-1)	13 18 30 10 344
12/18 12/25 1/1/06 2006 Head Prese: 8/14	L 3 at Bittimore (70,246) W 34 Chicago (64,023) 306 Coach: Brad Childress ason (2-1-1) 13 (Oktom/ (63,278))	13 18 30 10 344 16
12/10 12/25 1/1/06 2006 Head Prese: 8/14 8/19	L 3 at Baltimore (70,246) U3 at Baltimore (70,246) W 34 Chicago (64,023) 306 Coach: Brad Childress ason (2-1-1) L 13 Oakland (63,278) W 1 at Pittsuph (57,813)	13 18 30 10 344 16 10
12/10 12/25 1/1/06 2006 Head Prese: 8/14 8/19	L 3 at Baltimore (70,246) U 3 at Baltimore (70,246) W 34 Chicago (64,023) 306 Coach: Brad Childress ason (2-1-1) L 13 Oakland (63,278) W 17 at Pittsburgh (57,813) W 30 Baltimore (63,257)	13 18 30 10 344 16 10 7
12/16 12/25 1/1/06 2006 Head Presea 8/14 8/19 8/25 8/31	L 3 at Bittimore (70,246) W 34 Chicago (64,023) 306 Coach: Brad Childress ason (2-1-1) L 13 Oakland (63,278) W 17 at Pittsburgh (57,813) W 30 Battimore (63,257) T 10 at Dallas (60,299)	13 18 30 10 344 16 10
12/10 12/25 1/1/06 2006 Head Presea 8/14 8/19 8/25 8/31 Regula Einish:	L 3 at Baltimore (70,246) W 34 Chicago (64,023) 306 Coach: Brad Childress ason (2-1-1) L 13 Oakland (63,278) W 17 at Pittsburgh (57,813) W 30 Baltimore (63,257) T 10 at Dallas (60,299) ar Season (6-10) J Seri In JEF North	13 18 30 10 344 16 10 7
12/10 12/25 1/1/06 2006 Head <i>Presea</i> 8/14 8/19 8/25 8/31 Regula Finish: 9/11	L 3 at Baltimore (70,246) U 3 at Baltimore (70,246) W 34 Chicago (64,023) 306 Coach: Brad Childress ason (2-1-1) L 13 Oakland (63,278) W 30 Baltimore (63,277) W 30 Baltimore (63,277) T 10 at Dallas (60,299) at Ceason (6-10) 37d in NFC North W 19 at Washington (90,608)	13 18 30 10 344 16 10 7
12/10 12/25 1/1/06 2006 Head <i>Presea</i> 8/14 8/19 8/25 8/31 Regula Finish: 9/11	L 3 at Baltimore (70,246) 23 at Baltimore (70,246) W 34 Chicago (64,023) 306 Coach: Brad Childress ason (2-1-1) L 13 Oakland (63,278) W 17 at Pittsburgh (57,813) W 30 Baltimore (63,257) T 10 at Dallas (60,299) at Ceason (6-10) 37 din NFC North W 19 at Washington (90,608) W 16 Coreitin (52,620) (90)	13 18 30 10 344 16 10 7 10 16 13
12/10 12/25 1/1/06 2006 Head <i>Presea</i> 8/14 8/19 8/25 8/31 Regula Finish: 9/11	L 3 at Baltimore (70,246) 23 at Baltimore (70,246) W 34 Chicago (64,023) 306 Coach: Brad Childress ason (2-1-1) L 13 Oakland (63,278) W 17 at Pittsburgh (57,813) W 30 Baltimore (63,257) T 10 at Dallas (60,299) at Ceason (6-10) 37 din NFC North W 19 at Washington (90,608) W 16 Coreitin (52,620) (90)	13 18 30 10 344 16 10 7 10 16 13 19
12/10 12/25 1/1/06 2006 Head <i>Presea</i> 8/14 8/19 8/25 8/31 Regula Finish: 9/11	L 3 at Baltimore (70,246) 23 at Baltimore (70,246) W 34 Chicago (64,023) 306 Coach: Brad Childress ason (2-1-1) L 13 Oakland (63,278) W 17 at Pittsburgh (57,813) W 30 Baltimore (63,257) T 10 at Dallas (60,299) at Ceason (6-10) 37 din NFC North W 19 at Washington (90,608) W 16 Coreitin (52,620) (90)	13 18 30 10 344 16 10 7 10 16 13 19 17
12/10 12/25 1/1/06 2006 Head <i>Presea</i> 8/14 8/19 8/25 8/31 Regula Finish: 9/11	L 3 at Baltimore (70,246) 23 at Baltimore (70,246) W 34 Chicago (64,023) 306 Coach: Brad Childress ason (2-1-1) L 13 Oakland (63,278) W 17 at Pittsburgh (57,813) W 30 Baltimore (63,257) T 10 at Dallas (60,299) at Ceason (6-10) 37 din NFC North W 19 at Washington (90,608) W 16 Coreitin (52,620) (90)	13 18 30 10 344 16 10 7 10 16 13 19 17 7 13
12/10 12/25 1/1/06 2006 Head <i>Presea</i> 8/14 8/19 8/25 8/31 Regula Finish: 9/11	L 3 at Baltimore (70,246) 23 at Baltimore (70,246) W 34 Chicago (64,023) 306 Coach: Brad Childress ason (2-1-1) L 13 Oakland (63,278) W 17 at Pittsburgh (57,813) W 30 Baltimore (63,257) T 10 at Dallas (60,299) at Ceason (6-10) 37 din NFC North W 19 at Washington (90,608) W 16 Coreitin (52,620) (90)	13 18 30 10 344 16 10 7 10 16 13 19 17 7 13 13
12/10 12/25 1/1/06 2006 Head <i>Presea</i> 8/14 8/19 8/25 8/31 Regula Finish: 9/11	L 3 at Baltimore (70,246) 23 at Baltimore (70,246) W 34 Chicago (64,023) 306 Coach: Brad Childress ason (2-1-1) L 13 Oakland (63,278) W 17 at Pittsburgh (57,813) W 17 at Pittsburgh (57,813) W 10 at Dallas (60,299) ar Zeason (6-10) 3rd in NFC North W 19 at Washington (90,608) W 16 Caroline (53,623) (07) L 16 Chicago (63,754) L 12 at Buffalo (71,972) W 26 Detroit (63,906) W 31 at Seattle (63,118) L 7 New Enoland (63,819)	13 18 30 10 344 16 10 7 10 16 13 19 17 7 13
12/15 12/25 12/25 12/25 2006 Head Prese: 8/14 8/19 8/25 8/31 8/31 8/31 8/25 9/11 9/17 9/24 10/22 10/20 10/22 10/20 11/5	L 3 at Baltimore (70,246) 23 at Baltimore (70,246) W 34 Chicago (64,023) 306 Coach: Brad Childress ason (2-1-1) L 13 Oakland (63,278) W 17 at Pittsburgh (57,813) W 30 Baltimore (63,257) T 10 at Dallas (60,299) at Ceason (6-10) 37 din NFC North W 19 at Washington (90,608) W 16 Coreitin (52,620) (90)	13 18 30 10 344 16 10 7 10 16 13 19 17 13 13 31
12/16 12/25 12/25 12/25 12/26 12/25 8/14 8/19 8/25 8/31 Regula Finish: 9/11 9/17 9/24 10/1 10/1 10/2 10/2 10/3 11/5 11/1/2	L 3 at Baltimore (70,246) 23 at Baltimore (70,246) W 34 Chicago (64,023) 306 Coach: Brad Childress ason (2-1-1) L 13 Oakland (63,278) W 30 Baltimore (63,277) W 30 Baltimore (63,277) T 0 at Dalas (60,299) ard in NFC North W 19 at Washington (90,608) W 16 Carolina (63,623) (071) L 12 at Buffalo (71,972) W 26 Detroit (63,906) W 31 at Seattle (63,118) L 7 New England (63,819) X 3 at Sartancisco (66,088) L 17 Green Bay (63,924) L 20 at Miam (73,070)	13 18 30 10 344 16 10 7 10 16 13 19 17 13 13 31 9 23 24
12/16 12/25 1/1/06 2006 Head Prese: 8/14 8 /19 8/25 8/31 Regulah: 9/11 9/17 9/21 10/8 10/22 10/30 11/5 11/12 11/12	L 3 at Baltimore (70,246) 23 at Baltimore (70,246) W 34 Chicago (64,023) 306 Coach: Brad Childress ason (2-1-1) L 13 Oakland (63,278) W 7 at Pittsburgh (57,813) W 30 Baltimore (63,257) T 10 at Data (60,299) ar Ceason (6-10) 3rd in NFC North W 19 at Washington (90,608) W 16 Carolina (63,823) (071) L 12 at Buffalo (71,972) W 26 Detroit (63,954) L 2 at Buffalo (71,972) W 31 at Seatt (63,1784) L 3 at San Francisco (68,088) L 17 Green Bay (63,924) L 30 At Mani (73,0770) W 31 Arzona (63,483)	13 18 30 10 344 16 10 7 10 16 13 19 9 23 31 9 23 24 26
12/16 12/25 12/25 12/25 2006 Head Prese: 8/14 8/19 8/25 8/31 Regula Finish: 9/11 9/17 9/24 10/22 10/20 11/5 11/12 11/26 11/20 11/20 11/20 11/20 11/20 11/20 11/20 11/20 11/20 11/20 11/20 11/20 11/20 11/20 11/20 11/20 11/20 11/20 11/20 11/20 11/20 11/20 11/20 11/20 11/20 11/20 11/20 11/20 11/20 11/20 11/20 11/20 11/20 11/20 11/20 11/20 11/20 11/20 11/20 11/20 11/20 11/20 11/20 11/20 11/20 11/20 11/20 11/20 11/20 11/20 11/20 11/20 11/20 11/20 11/20 11/20 11/20 11/20 11/20 11/20 11/20 11/20 11/20 11/20 11/20 11/20 11/20 11/20 11/20 11/20 11/20 11/20 11/20 11/20 11/20 11/20 11/20 11/20 11/20 11/20 11/20 11/20 11/20 11/20 11/20 11/20 11/20 11/20 11/20 11/20 11/20 11/20 11/20 11/20 11/20 11/20 11/20 11/20 11/20 11/20 11/20 11/20 11/20 11/20 11/20 11/20 11/20 11/20 11/20 11/20 11/20 11/20 11/20 11/20 11/20 11/20 11/20 11/20 11/20 11/20 11/20 11/20 11/20 11/20 11/20 11/20 11/20 11/20 11/20 11/20 11/20 11/20 11/20 11/20 11/20 11/20 11/20 11/20 11/20 11/20 11/20 11/20 11/20 11/20 11/20 11/20 11/20 11/20 11/20 11/20 11/20 11/20 11/20 11/20 11/20 11/20 11/20 11/20 11/20 11/20 11/20 11/20 11/20 11/20 11/20 11/20 11/20 11/20 11/20 11/20 11/20 11/20 11/20 11/20 11/20 11/20 11/20 11/20 11/20 11/20 11/20 11/20 11/20 11/20 11/20 11/20 11/20 11/20 11/20 11/20 11/20 11/20 11/20 11/20 11/20 11/20 11/20 11/20 11/20 11/20 11/20 11/20 11/20 11/20 11/20 11/20 11/20 11/20 11/20 11/20 11/20 11/20 11/20 11/20 11/20 11/20 11/20 11/20 11/20 11/20 11/20 11/20 11/20 11/20 11/20 11/20 11/20 11/20 11/20 11/20 11/20 11/20 11/20 11/20 11/20 11/20 11/20 11/20 11/20 11/20 11/20 11/20 11/20 11/20 11/20 11/20 11/20 11/20 11/20 11/20 11/20 11/20 11/20 11/20 11/20 11/20 11/20 11/20 11/20 11/20 11/20 11/20 11/20 11/20 11/20 11/20 11/20 11/20 11/20 11/20 11/20 11/20 11/20 11/20 11/20 11/20 11/20 11/20 11/20 11/20 11/20 11/20 11/20 11/20 11/20 11/20 11/20 11/20 11/20 11/20 11/20 11/20 11/20 11/20 11/20 11/20 11/20 11/20 11/20 11/20 11/20 11/20 11/20 11/20 11/20 11/20 11/20 11/20 11/20 11/20 11/20 11/20 11/20 11/20 11/20 11/20 11/20 11/20 11/20 11/20 11/20	L 3 at Baltimore (70,246) 23 at Baltimore (70,246) W 34 Chicago (64,023) 306 Coach: Brad Childress ason (2-1-1) L 13 Oakland (63,278) W 17 at Pittsburgh (57,813) W 30 Baltimore (63,257) T 10 at Dallas (60,299) at Zesaon (6-10) 3rd in NFC North W 19 at Washington (90,608) W 16 Carolina (63,823) (071) L 12 at Buffal (71,972) W 26 Detroit (63,906) W 31 at Seattle (63,118) L 3 at Sant Francisco (68,088) L 7 Rew England (63,819) L 3 at San Francisco (68,088) L 73 charge (63,074) L 30 dt Sant (73,070) W 31 Arizona (63,483) L 3 at Chicago (62,221)	13 18 300 344 16 10 7 10 16 13 13 19 17 13 13 19 17 7 23 24 26 23
12/16 12/25 1/1/06 2006 Head <i>Prese:</i> 8/14 8/19 8/25 8/31 9/17 9/17 9/24 10/1 10/1 10/2 10/10 10/2 10/10 11/2 11/19 11/26 11/19 11/26 11/19 11/26 11/29 11/29 11/29 11/29 11/29 11/29 11/29 11/29 11/29 11/29 11/29 11/29 11/29 11/29 11/29 11/29 11/29 11/29 11/29 11/29 11/29 11/29 11/29 11/29 11/29 11/29 11/29 11/29 11/29 11/29 11/29 11/29 11/29 11/29 11/29 11/29 11/29 11/29 11/29 11/29 11/29 11/29 11/29 11/29 11/29 11/29 11/29 11/29 11/29 11/29 11/29 11/29 11/29 11/29 11/29 11/29 11/29 11/29 11/29 11/29 11/29 11/29 11/29 11/29 11/29 11/29 11/29 11/29 11/29 11/29 11/29 11/29 11/29 11/29 11/29 11/29 11/29 11/29 11/29 11/29 11/29 11/29 11/29 11/29 11/29 11/29 11/29 11/29 11/29 11/29 11/29 11/29 11/29 11/29 11/29 11/29 11/29 11/29 11/29 11/29 11/29 11/29 11/29 11/29 11/29 11/29 11/29 11/29 11/29 11/29 11/29 11/29 11/29 11/29 11/29 11/29 11/29 11/29 11/29 11/29 11/29 11/29 11/29 11/29 11/29 11/29 11/29 11/29 11/29 11/29 11/29 11/29 11/29 11/29 11/29 11/29 11/29 11/29 11/29 11/29 11/29 11/29 11/29 11/29 11/29 11/29 11/29 11/29 11/29 11/29 11/29 11/29 11/29 11/29 11/29 11/29 11/29 11/29 11/29 11/29 11/29 11/29 11/29 11/29 11/29 11/29 11/29 11/29 11/29 11/29 11/29 11/29 11/29 11/29 11/29 11/29 11/29 11/29 11/29 11/29 11/29 11/29 11/29 11/29 11/29 11/29 11/29 11/29 11/29 11/29 11/29 11/29 11/29 11/29 11/29 11/29 11/29 11/29 11/29 11/29 11/29 11/29 11/29 11/29 11/29 11/29 11/29 11/29 11/29 11/29 11/29 11/29 11/29 11/29 11/29 11/29 11/29 11/29 11/29 11/29 11/29 11/29 11/29 11/29 11/29 11/29 11/29 11/29 11/29 11/29 11/29 11/29 11/29 11/29 11/29 11/29 11/29 11/29 11/29 11/29 11/29 11/29 11/29 11/29 11/29 11/29 11/29 11/29 11/29 11/29 11/29 11/29 11/29 11/29 11/29 11/29 11/29 11/29 11/29 11/29 11/29 11/29 11/29 11/29 11/29 11/29 11/29 11/29 11/29 11/29 11/29 11/29 11/29 11/29 11/29 11/29 11/29 11/29 11/29 11/29 11/29 11/29 11/29 11/29 11/29 11/29 11/29 11/29 11/29 11/29 11/29 11/29 11/29 11/29 11/29 11/29 11/29 11/29 11/29 11/29 11/29 11/29 11/29 11/29 11/29 11/29 11/29 11/29 11/29 11/29 11/29 11/29 11/29 11/29 11/29 11/29	L 3 at Baltimore (70,246) 23 at Baltimore (70,246) W 34 Chicago (64,023) 306 Coach: Brad Childress ason (2-1-1) L 13 Oakland (63,278) W 7 at Pittsburgh (57,813) W 30 Baltimore (63,277) T 10 at Dallas (60,299) ar Season (6-10) 3rd in NFC North W 19 at Washington (90,608) W 16 Carolina (63,623) (071) L 12 at Buffalo (71,972) W 26 Detroit (63,906) W 31 at Seattle (63,116) L 7 Arensizon (63,754) L 12 at Buffalo (71,972) W 26 Detroit (63,906) W 31 at Seattle (63,116) L 7 Arensizon (63,824) L 20 at Maini (73,070) W 31 Arizona (63,483) L 13 at Chicago (62,221) W 30 at Detroit (60,861)	13 18 300 344 16 10 7 10 16 13 19 17 13 13 19 23 24 26 23 20
12/16 12/25 1/1/06 2006 Head 8/14 8/19 8/25 8/31 8/14 8/19 9/17 9/11 9/17 9/24 10/2 10/3 10/2 10/3 10/2 11/5 11/12 11/12 11/12 12/3 12/3	L 3 at Baltimore (70,246) 23 at Baltimore (70,246) W 34 Chicago (64,023) 306 Coach: Brad Childress ason (2-1-1) L 13 Oakland (63,278) W 7 at Pittsburgh (57,813) W 30 Baltimore (63,257) T 10 at Dallas (60,299) ar 6 Season (6-10) 3rd in NFC North W 19 at Washington (90,608) W 16 Carolina (63,623) (0T) L 12 at Bulfalo (71,972) W 26 Detroit (63,966) W 11 at Seattle (63,118) L 7 New England (63,819) L 7 New England (63,819) L 7 New England (63,819) L 7 New England (63,813) L 7 Arens (63,483) L 13 at Chicago (62,221) W 30 at Detroit (60,861) L 13 NY, 2445 (63,577)	13 18 300 10 344 16 10 7 10 16 13 13 13 13 13 13 13 23 24 26 23 20 26
12/16 12/25 1/1/06 2006 Head 8/14 8/19 8/25 8/31 Regula Finish: 9/11 9/17 9/24 10//1 10/22 10/30 11//5 11/12 11/26 12/3 12/10 12/21	L 3 at Baltimore (70,246) 23 at Baltimore (70,246) W 34 Chicago (64,023) 306 Coach: Brad Childress ason (2-1-1) L 13 Oakland (63,278) W 30 Baltimore (63,2778) W 30 Baltimore (63,2778) T at Pittsburgh (57,813) W 30 Baltimore (63,278) T 10 at Dalas (60,299) ard in NFC North W 19 at Washington (90,608) W 16 Carolina (63,623) (071) L 12 at Buffalo (71,972) W 26 Detroit (63,096) W 31 at Seattle (63,118) L 7 New England (63,019) X 31 at Seattle (63,118) L 7 New England (63,019) L 3 at Sattle (63,019) L 3 at Scattle (63,019) L 3 at Scattle (63,019) L 3 at Chicago (62,221) W 30 at Detroit (60,081) L 3 At Chicago (62,221)	13 18 30 10 344 16 10 7 10 16 13 19 17 13 13 19 23 24 26 23 20 26 9 9
12/16 12/25 1/1/06 2006 Head 8/14 8/19 8/25 8/31 Regula Finish: 9/11 9/17 9/24 10//1 10/22 10/30 11//5 11/12 11/26 12/3 12/10 12/21	L 3 at Baltimore (70,246) 23 at Baltimore (70,246) W 34 Chicago (64,023) 306 Coach: Brad Childress ason (2-1-1) L 13 Oakland (63,278) W 7 at Pittsburgh (57,813) W 30 Baltimore (63,257) T 10 at Dallas (60,299) ar 6 Season (6-10) 3rd in NFC North W 19 at Washington (90,608) W 16 Carolina (63,623) (0T) L 12 at Bulfalo (71,972) W 26 Detroit (63,966) W 11 at Seattle (63,118) L 7 New England (63,819) L 7 New England (63,819) L 7 New England (63,819) L 7 New England (63,813) L 7 Arens (63,483) L 13 at Chicago (62,221) W 30 at Detroit (60,861) L 13 NY, 2445 (63,577)	13 18 300 10 344 16 10 7 10 16 13 13 13 13 13 13 13 23 24 26 23 20 26
12/16 12/25 1/1/06 2006 Head Prese: 8/14 8/19 8/25 8/31 8/25 8/31 9/17 9/24 10/1 10/30 11/5 11/12 11/26 12/3 12/10 12/21 12/31	L 3 at Baltimore (70,246) 23 at Baltimore (70,246) W 34 Chicago (64,023) 306 Coach: Brad Childress ason (2-1-1) L 13 Oakland (63,278) W 7 at Pittsburgh (57,813) W 30 Baltimore (63,257) T 10 at Dallas (60,299) at Carolina (63,029) At Carolina (63,029) W 19 at Washington (90,608) W 10 Carolina (63,754) L 2 at Burlafa (71,972) W 26 Detroit (63,754) L 12 at Burlafa (71,972) W 26 Detroit (63,754) L 12 at Burlafa (71,972) W 26 Detroit (63,754) L 13 at Chicago (63,754) L 13 at Chicago (63,754) L 13 at Chicago (63,754) L 13 at Chicago (63,819) L 17 Green Bay (63,924) L 13 at Chicago (63,483) L 13 at Chicago (63,483) L 13 at Chicago (63,483) L 13 at Chicago (63,483) L 13 N.Y. Jets (63,677) L 7 at Green Bay (70,864) L 21 St. Louis (63,557)	13 18 300 10 344 16 10 7 10 16 13 13 13 13 13 24 26 23 20 26 9 9 41
12/16 12/25 1/1/06 Presea 8/14 8/19 8/25 8/31 8/19 8/25 8/31 9/11 10/22 10/30 10/22 10/30 10/22 11/19 11/26 12/21 12/21 12/21 12/21 12/21 12/21 12/21 12/21 12/21 12/21 12/21 12/21 12/21 12/21 12/21 12/21 12/21 12/21 12/21 12/21 12/21 12/21 12/21 12/21 12/21 12/21 12/21 12/21 12/21 12/21 12/21 12/21 12/21 12/21 12/21 12/21 12/21 12/21 12/21 12/21 12/21 12/21 12/21 12/21 12/21 12/21 12/21 12/21 12/21 12/21 12/21 12/21 12/21 12/21 12/21 12/21 12/21 12/21 12/21 12/21 12/21 12/21 12/21 12/21 12/21 12/21 12/21 12/21 12/21 12/21 12/21 12/21 12/21 12/21 12/21 12/21 12/21 12/21 12/21 12/21 12/21 12/21 12/21 12/21 12/21 12/21 12/21 12/21 12/21 12/21 12/21 12/21 12/21 12/21 12/21 12/21 12/21 12/21 12/21 12/21 12/21 12/21 12/21 12/21 12/21 12/21 12/21 12/21 12/21 12/21 12/21 12/21 12/21 12/21 12/21 12/21 12/21 12/21 12/21 12/21 12/21 12/21 12/21 12/21 12/21 12/21 12/21 12/21 12/21 12/21 12/21 12/21 12/21 12/21 12/21 12/21 12/21 12/21 12/21 12/21 12/21 12/21 12/21 12/21 12/21 12/21 12/21 12/21 12/21 12/21 12/21 12/21 12/21 12/21 12/21 12/21 12/21 12/21 12/21 12/21 12/21 12/21 12/21 12/21 12/21 12/21 12/21 12/21 12/21 12/21 12/21 12/21 12/21 12/21 12/21 12/21 12/21 12/21 12/21 12/21 12/21 12/21 12/21 12/21 12/21 12/21 12/21 12/21 12/21 12/21 12/21 12/21 12/21 12/21 12/21 12/21 12/21 12/21 12/21 12/21 12/21 12/21 12/21 12/21 12/21 12/21 12/21 12/21 12/21 12/21 12/21 12/21 12/21 12/21 12/21 12/21 12/21 12/21 12/21 12/21 12/21 12/21 12/21 12/21 12/21 12/21 12/21 12/21 12/21 12/21 12/21 12/21 12/21 12/21 12/21 12/21 12/21 12/21 12/21 12/21 12/21 12/21 12/21 12/21 12/21 12/21 12/21 12/21 12/21 12/21 12/21 12/21 12/21 12/21 12/21 12/21 12/21 12/21 12/21 12/21 12/21 12/21 12/21 12/21 12/21 12/21 12/21 12/21 12/21 12/21 12/21 12/21 12/21 12/21 1	L 3 at Baltimore (70,246) 23 at Baltimore (70,246) W 34 Chicago (64,023) 306 Coach: Brad Childress ason (2-1-1) L 13 Oakland (63,278) W 7 at Pitisburgh (57,813) W 30 Baltimore (63,277) T 0 at Dalas (60,299) ard in NFC North W 19 at Washington (90,608) W 16 Carolina (63,623) (071) L 12 at Buffalo (71,972) W 26 Detroit (63,906) W 31 at Seattle (63,118) L 7 New England (63,819) L 3 at Sar Francisco (68,088) L 17 Green Bay (63,924) L 3 at Darfancisco (62,081) L 7 Atizon (63,483) L 7 Arizona (63,483) L 7 A	13 18 300 10 344 16 10 7 10 16 13 13 13 13 13 24 26 23 20 26 9 9 41
2006 Head Prose: 8/14 8/14 8/14 8/15 8/25 8/25 8/31 8/25 8/31 8/25 9/11 9/17 9/24 10/2 10/1 10/2 10/2 10/2 11/12 11/19 11/26 12/3 11/12 12/17 12/21 12/21 12/21 12/21 12/21 12/21 12/21 12/21 12/21 12/21 12/21 12/21 12/21 12/21 12/21 12/21 12/21 12/21 12/21 12/21 12/21 12/21 12/21 12/21 12/21 12/21 12/21 12/21 12/21 12/21 12/21 12/21 12/21 12/21 12/21 12/21 12/21 12/21 12/21 12/21 12/21 12/21 12/21 12/21 12/21 12/21 12/21 12/21 12/21 12/21 12/21 12/21 12/21 12/21 12/21 12/21 12/21 12/21 12/21 12/21 12/21 12/21 12/21 12/21 12/21 12/21 12/21 12/21 12/21 12/21 12/21 12/21 12/21 12/21 12/21 12/21 12/21 12/21 12/21 12/21 12/21 12/21 12/21 12/21 12/21 12/21 12/21 12/21 12/21 12/21 12/21 12/21 12/21 12/21 12/21 12/21 12/21 12/21 12/21 12/21 12/21 12/21 12/21 12/21 12/21 12/21 12/21 12/21 12/21 12/21 12/21 12/21 12/21 12/21 12/21 12/21 12/21 12/21 12/21 12/21 12/21 12/21 12/21 12/21 12/21 12/21 12/21 12/21 12/21 12/21 12/21 12/21 12/21 12/21 12/21 12/21 12/21 12/21 12/21 12/21 12/21 12/21 12/21 12/21 12/21 12/21 12/21 12/21 12/21 12/21 12/21 12/21 12/21 12/21 12/21 12/21 12/21 12/21 12/21 12/21 12/21 12/21 12/21 12/21 12/21 12/21 12/21 12/21 12/21 12/21 12/21 12/21 12/21 12/21 12/21 12/21 12/21 12/21 12/21 12/21 12/21 12/21 12/21 12/21 12/21 12/21 12/21 12/21 12/21 12/21 12/21 12/21 12/21 12/21 12/21 12/21 12/21 12/21 12/21 12/21 12/21 12/21 12/21 12/21 12/21 12/21 12/21 12/21 12/21 12/21 12/21 12/21 12/21 12/21 12/21 12/21 12/21 12/21 12/21 12/21 12/21 12/21 12/21 12/21 12/21 12/21 12/21 12/21 12/21 12/21 12/21 12/21 12/21 12/21 12/21 12/21 12/21 12/21 12/21 12/21 12/21 12/21 12/21 12/21 12/21 12/21 12/21 12/21 12/21 12/21 12/21 12/21 12/21 12/21 12/21 12/21 12/21 12/21 12/21 12/21 12/21 12/21 12/21 12/21 12/21 12/21 12/21 12/21 12/21 12/21 12/21 12/21 12/21 12/21 12/21 12/21 12/21 12/21 12/21 12/21 12/21 12/21 12/21 12/21 12/21 12/21 12/21 12/21 12/21 12/21 12/21 12/21 12/21 12/21 12/21 12/21 12/21 12/21 12/21 12/21 12/21 12/21 12/21 12/21 12/21 12/21 12/21 12/21 12/21 12/21 12/21 12/21 12/21 12/21 12/21 12/21 12/21 12	L 3 at Baltimore (70,246) W 34 Chicago (64,023) 306 Coach: Brad Childress ason (2-7-1) L 13 Oakland (63,278) W 7 at Pittsburgh (57,813) W 30 Baltimore (63,257) T 10 at Dallas (60,299) ar 26 Sason (6-10) 3rd in NFC North W 19 at Washington (90,608) W 16 Carolina (63,823) (0T) L 12 at Buffal (71,972) W 26 Detroit (63,906) W 11 at Sattle (63,118) L 7 New England (63,319) L 3 at San Francisco (66,088) L 17 Green Bay (62,924) L 20 at Miami (73,070) W 30 at Detroit (60,861) L 13 N.7. Jets (63,677) L 7 at Green Bay (70,864) L 21 St. Louis (63,557) 282 Coach: Brad Childress ason (2-2) L 10 St. Louis (62,666)	13 18 300 10 344 16 10 7 10 16 13 13 13 13 13 24 26 23 20 26 9 9 41
12/16 12/16 12/25 1/1/06 12/27 1/1/06 12/27 12/25 1/1/2 10/22 10/1 10/22 10/21 10/30 11/5 11/12 12/21 12/21 12/21 12/21 12/21 12/21 12/21 12/21 12/21 12/21 12/21 12/21 12/21 12/21 12/21 12/21 12/21 12/21 12/21 12/21 12/21 12/21 12/21 12/21 12/21 12/21 12/21 12/21 12/21 12/21 12/21 12/21 12/21 12/21 12/21 12/21 12/21 12/21 12/21 12/21 12/21 12/21 12/21 12/21 12/21 12/21 12/21 12/21 12/21 12/21 12/21 12/21 12/21 12/21 12/21 12/21 12/21 12/21 12/21 12/21 12/21 12/21 12/21 12/21 12/21 12/21 12/21 12/21 12/21 12/21 12/21 12/21 12/21 12/21 12/21 12/21 12/21 12/21 12/21 12/21 12/21 12/21 12/21 12/21 12/21 12/21 12/21 12/21 12/21 12/21 12/21 12/21 12/21 12/21 12/21 12/21 12/21 12/21 12/21 12/21 12/21 12/21 12/21 12/21 12/21 12/21 12/21 12/21 12/21 12/21 12/21 12/21 12/21 12/21 12/21 12/21 12/21 12/21 12/21 12/21 12/21 12/21 12/21 12/21 12/21 12/21 12/21 12/21 12/21 12/21 12/21 12/21 12/21 12/21 12/21 12/21 12/21 12/21 12/21 12/21 12/21 12/21 12/21 12/21 12/21 12/21 12/21 12/21 12/21 12/21 12/21 12/21 12/21 12/21 12/21 12/21 12/21 12/21 12/21 12/21 12/21 12/21 12/21 12/21 12/21 12/21 12/21 12/21 12/21 12/21 12/21 12/21 12/21 12/21 12/21 12/21 12/21 12/21 12/21 12/21 12/21 12/21 12/21 12/21 12/21 12/21 12/21 12/21 12/21 12/21 12/21 12/21 12/21 12/21 12/21 12/21 12/21 12/21 12/21 12/21 12/21 12/21 12/21 12/21 12/21 12/21 12/21 12/21 12/21 12/21 12/21 12/21 12/21 12/21 12/21 12/21 12/21 12/21 12/21 12/21 12/21 12/21 12/21 12/21 12/21 12/21 12/21 12/21 12/21 12/21 12/21 12/21 12/21 12/21 12/21 12/21 12/21 12/21 12/21 12/21 12/21 12/21 12/21 12/21 12/21 12/21 12/21 12/21 12/21 12/21 12/21 12/21 12/21 12/21 12/21 12/21 12/21 12/21 12/21 12/21 12/21 12/21 12/21 12/21 12/21 12/21 12/21 12/21 12/21 12/21 12/21 12/21 12/21 12/21 12/21 12/21 1/	L 3 at Baltimore (70,246) U 3 at Baltimore (70,246) W 34 Chicago (64,023) 306 Coach: Brad Childress ason (2-1-1) L 13 Oakland (63,278) W 30 Baltimore (63,2778) W 30 Baltimore (63,2778) W 30 Baltimore (63,2778) T 0 at Dalas (60,299) ar Gason (6-10) 3rd in NFC North W 19 at Washington (90,608) W 16 Carolina (63,623) (071) L 16 Chicago (63,754) L 12 at Buffalo (71,972) W 26 Detroit (63,906) W 31 at Seattle (63,118) L 7 New England (63,919) L 3 at Sartinesio (68,068) L 17 Green Bay (63,924) L 20 at Maim (73,070) W 31 Arizona (63,483) L 17 Green Bay (68,024) L 20 at Maim (73,070) W 31 at Seattle (63,577) L 31 st Chicago (62,221) W 30 at Detroit (60,861) L 3 t Actiona (63,483) L 31 at Chicago (62,221) W 30 at Detroit (60,861) L 31 At Louis (63,557) 282 Coach: Brad Childress ason (2-2) L 10 St. Louis (62,666) W 37 at N.Y. Jets (75,851)	13 18 30 10 344 16 10 7 10 16 13 19 17 13 31 9 9 9 41 327 13 20 26 26 9 13 20 20 26 27 27 27 27 27 27 27 27 27 27
12/16 12/25 1/1/06 Presea 8/14 8/19 8/25 8/31 8/19 8/25 8/31 9/11 10/22 10/30 10/22 10/30 10/22 11/19 11/26 12/21 12/21 12/21 12/21 12/21 12/21 12/21 12/21 12/21 12/21 12/21 12/21 12/21 12/21 12/21 12/21 12/21 12/21 12/21 12/21 12/21 12/21 12/21 12/21 12/21 12/21 12/21 12/21 12/21 12/21 12/21 12/21 12/21 12/21 12/21 12/21 12/21 12/21 12/21 12/21 12/21 12/21 12/21 12/21 12/21 12/21 12/21 12/21 12/21 12/21 12/21 12/21 12/21 12/21 12/21 12/21 12/21 12/21 12/21 12/21 12/21 12/21 12/21 12/21 12/21 12/21 12/21 12/21 12/21 12/21 12/21 12/21 12/21 12/21 12/21 12/21 12/21 12/21 12/21 12/21 12/21 12/21 12/21 12/21 12/21 12/21 12/21 12/21 12/21 12/21 12/21 12/21 12/21 12/21 12/21 12/21 12/21 12/21 12/21 12/21 12/21 12/21 12/21 12/21 12/21 12/21 12/21 12/21 12/21 12/21 12/21 12/21 12/21 12/21 12/21 12/21 12/21 12/21 12/21 12/21 12/21 12/21 12/21 12/21 12/21 12/21 12/21 12/21 12/21 12/21 12/21 12/21 12/21 12/21 12/21 12/21 12/21 12/21 12/21 12/21 12/21 12/21 12/21 12/21 12/21 12/21 12/21 12/21 12/21 12/21 12/21 12/21 12/21 12/21 12/21 12/21 12/21 12/21 12/21 12/21 12/21 12/21 12/21 12/21 12/21 12/21 12/21 12/21 12/21 12/21 12/21 12/21 12/21 12/21 12/21 12/21 12/21 12/21 12/21 12/21 12/21 12/21 12/21 12/21 12/21 12/21 12/21 12/21 12/21 12/21 12/21 12/21 12/21 12/21 12/21 12/21 12/21 12/21 12/21 12/21 12/21 12/21 12/21 12/21 12/21 12/21 12/21 12/21 12/21 12/21 12/21 12/21 12/21 12/21 12/21 12/21 12/21 12/21 12/21 12/21 12/21 12/21 12/21 12/21 12/21 12/21 12/21 12/21 12/21 12/21 12/21 12/21 12/21 12/21 12/21 12/21 12/21 12/21 12/21 12/21 12/21 12/21 12/21 12/21 12/21 12/21 12/21 12/21 12/21 12/21 12/21 12/21 12/21 12/21 12/21 12/21 12/21 12/21 12/21 12/21 12/21 12/21 12/21 12/21 12/21 12/21 12/21 12/21 12/21 12/21 12/21 12/21 12/21 12/21 1	L 3 at Baltimore (70,246) W 34 Chicago (64,023) 306 Coach: Brad Childress ason (2-7-1) L 13 Oakland (63,278) W 7 at Pittsburgh (57,813) W 30 Baltimore (63,257) T 10 at Dallas (60,299) ar 26 Sason (6-10) 3rd in NFC North W 19 at Washington (90,608) W 16 Carolina (63,823) (0T) L 12 at Buffal (71,972) W 26 Detroit (63,906) W 11 at Sattle (63,118) L 7 New England (63,319) L 3 at San Francisco (66,088) L 17 Green Bay (62,924) L 20 at Miami (73,070) W 30 at Detroit (60,861) L 13 N.7. Jets (63,677) L 7 at Green Bay (70,864) L 21 St. Louis (63,557) 282 Coach: Brad Childress ason (2-2) L 10 St. Louis (62,666)	13 18 30 10 344 16 10 7 10 16 13 19 17 13 13 24 20 26 9 9 41 327 13

Finish 9/9 9/23 9/30 10/14 10/21 10/28 11/4 11/11 11/18 11/25 12/2 12/9 12/17 12/23 12/30	2nd i W 24 L 17 L 10 L 16 W 34 L 14 L 16 W 34 L 16 W 34 L 16 W 32 W 42 W 27 W 20 L 19 365	n NFC North Atlanta (62,815) at Detroit (61,771) (0T) at Kansas City (78,038) Green Bay (63,779) at Chicago (62,174) at Dalas (63,432) Philadelphia (63,019) San Diego (63,043) at Green Bay (70,945) Oakland (62,960) at N.Y. Giants (78,591) Detroit (62,996) at San Francisco (68,050) Chicago (63,800) Washington (63,634) at Denver (76,084) (0T)	3 20 13 23 31 24 23 17 34 22 17 10 7 13 32 22 22 311
2008 Head	Coach	: Brad Childress	
Prese	ason (1	(-3)	34
8/16 8/23	W 23	Seattle (62,545) at Baltimore (70,585) Pittsburgh (62,625) at Dallas (60,246)	15 12
кеаш	ar sea:	SON (1U-6)	16
Finish 9/8	: NFC I L 19	Vorth Champions at Greem Bay (71,004) Indianapolis (63,585) Carolina (62,628) at Tennessee (69,143) at New Orleans (70,015) Detroit (62,867) at Chicago (62,233) Houston (62,839) Green Bay (63,845) at Jacksonville (65,064) Chicago (63,722) at Detroit (50,444) at Arizona (64,457) at Atlanta (62,889) N.Y. Giants (63,761)	24
9/14 9/21	L 15 W 20	Indianapolis (63,585) Carolina (62,628)	18 10
9/28 10/6	L 17 W 30	at Tennessee (69,143) at New Orleans (70,015)	30 27
10/12 10/19	W 12 L 41	Detroit (62,867) at Chicago (62,235)	10 48
11/2 11/9	W 28 W 28	Houston (62,839) Green Bay (63,845)	21 27
11/16 11/23	L 13 W 30	at Tampa Bay (65,278) at Jacksonville (65,064)	19 12
12/7	W 34 W 20	at Detroit (50,444)	14 16 14
12/14 12/21 12/28	L 17 W 20	at Atlanta (62,889) N.Y. Giants (63,761)	24 19
NFC F	379 irst-Ro	und Playoffs	333
(Metro	domo	Minneenelie MMI)	
1/4/09	L 14	Minneapolis, MN) Philadelphia (61,746)	26
1/4/09	L 14	Philadelphia (61,746)	26
1/4/09	L 14	Philadelphia (61,746)	26
1/4/09	L 14	Minneapons, wwy Philadelphia (61,746)	26
1/4/09	L 14	Minineapois, Min) Philadelphia (61,746)	26
1/4/09	L 14	Minineapons, MNY) Philadelphia (61,746)	26
1/4/09	L 14	Minineapons, Min) Philadelphia (61,746)	26
1/4/09	L 14	Minieapons, MNJ) Philadelphia (61,746)	26
1/4/09	L 14	Miniezpons, MNJ) Philadelphia (61,746)	26
1/4/09	L 14	Minineapons, MN() Philadelphia (61,746)	26
1/4/09	L 14	Miniezpons, MN() Philadelphia (61,746)	26
1/4/09	L 14	Miniezpons, MN() Philadelphia (61,746)	26
1/4/09	L 14	Miniezpons, MN() Philadelphia (61,746)	26
1/4/09	L 14	Miniezpons, MN() Philadelphia (61,746)	26
1/4/09	L 14	Miniezpons, MN() Philadelphia (61,746)	26
1/4/09	L 14	Minineapons, MN() Philadelphia (61,746)	26
1/4/09	L 14	Minineapons, Min) Philadelphia (61,746)	26
1/4/09	L 14	Miniezpons, MN() Philadelphia (61,746)	26
1/4/09	L 14	Miniezpons, MN() Philadelphia (61,746)	26
1/4/09	L 14	Miniezpons, MNJ) Philadelphia (61,746)	26
1/4/09	L 14	Miniezpons, MN() Philadelphia (61,746)	26
1/4/09	L 14	Miniezpons, MN() Philadelphia (61,746)	26

VIKINGS ALL-TIME RECORD

	Won	Lost	Tied	Pct.	Games
Pre-Season (1961-2008)				600	219
Regular Season (1961-2008)		322	9	550	726
Post-Season (1961-2008)			0	419	
All Games (1961-2008)					
NFC Regular Season		251	9	562	
AFC Regular Season	72	71	0	503	143

	Won	Lost	Tied	Pct.	Games
NFC Regular and Post-Season		272	9	5555	
AFC Regular and Post-Season	72	75	0	490	
All Regular and Post-Season	413	347	9	543	

*Vikings faced Dallas in Playoff Bowl on 1/5/69, a post-season exhibition game after being eliminated from playoffs. The game does not count in all-time post-season record and statistics from the game do not count. Total is 989 with Playoff Bowl.

SERIES VS. NFC NORTH

VIKINGS VS. NFC CENTRAL

***1970-2001 Tampa Bay was not in NFC Central in 1976 and moved to NFC South for the 2002 season

Playoff Appearances

22- Minnesota Vikings
11- Chicago Bears
10- Green Bay Packers
7-Detroit Lions
6- Tampa Bay Buccaneers

Division Titles	
16- Minnesota Vikings	
7-Chicago Bears	
5- Green Bay Packers	
5- Detroit Lions	
3- Tampa Bay Buccaneers	

Tean	1T	otal Games	All-Time Series	Titles
Chicago Bears	S		51-43-2	2
Detroit Lion:	S		63-30-2	0
Green Bay Packers	S			4
Minnesota Vikings				1

VIKINGS ALL-TIME RECORDS BY MONTH (REGULAR & POST SEASON)

	Total Games	August W-L-T	September W-L-T	October W-L-T	November W-L-T	December W-L-T	January W-L-T	Totals
Arizona		0-0-0	0-0-0	4-6-0	4-2-0	3-1-0	1-0-0	12-9-0
Atlanta		0-0-0	7-0-0	2-2-0			1-1-0	16-10-0
Baltimore		0-0-0	0-0-0	0-0-0	0-0-0	1-1-0	0-1-0	1-2-0
Buffalo		1-0-0	1-3-0	2-1-0	0-0-0	3-0-0	0-0-0	
			2-2-0					
Chicago		0-0-0	14-13-0	16-16-0		10-8-2	1-1-0	51-43-2
			1-1-0					
Cleveland		0-0-0	2-0-0	1-1-0	4-1-0		1-0-0	10-3-0
			1-4-0					12-14-0
			1-1-0					
Detroit		0-0-0	14-5-0	14-8-0		14-10-0	1-0-0	63-30-2
Green Bay		0-0-0	10-6-0	13-11-0	14-18-1	8-14-0	1-0-0	46-49-1
			0-0-0					2-0-0
			2-4-0					7-15-1
			0-0-0					
			1-2-0					
			2-1-0					4-6-0
			2-0-0					4-6-0
New Orleans		0-0-0	4-2-0					20-7-0
New York Giant	s23	0-0-0	0-2-0	4-3-0		5-1-0	0-2-0	12-11-0
New York Jets.	8	0-0-0	0-0-0	1-2-0	0-3-0	0-2-0	0-0-0	1-7-0
Oakland		0-0-0	1-3-0	0-1-0	3-1-0	0-3-0	0-1-0	4-9-0
			2-3-0					11-12-0
			2-1-0					8-7-0
			0-1-0					5-5-0
San Francisco.						5-8-0		20-22-1
			2-2-1					22-16-2
Seattle						1-1-0		4-6-0
			8-5-0					
			1-1-0					
Washington	19	0-0-0	1-1-0	1-1-0	3-3-0	3-2-0	0-4-0	8-11-0
Totals	769	1-0-0	87-68-2	105-86-1	114-85-4	95-87-2	11-21-0	413-347-9

VIKINGS OVERTIME GAMES

OVERTI	ME RE	CORD		11/2/86	L			44	10/15/95	L		at Tampa Bay	20
Won 17, Lost 17, Tied 2				11/26/87 12/26/87	W	44 24	at Dallas	38 27	11/12/95	W		at Arizona	24 13
(H: 8-8-1.				12/20/07			Washington L.A. Rams	21	1/17/99	W	27	at Oakland *Atlanta	30
9/19/76	T 10		10	12/17/89	1	17	at Cleveland	23	11/14/99	Ŵ	27	at Chicago	24
9/18/77	L 1() Dallas	16	9/30/90	Ĺ	20	Tampa Bay	23	11/6/00	Ľ		at Green Bay	26
10/16/77		2 Chicago	16	10/20/91	L	23	at New England	26	9/15/02	L	39	Buffalo	45
9/11/78	W 12		9	9/6/92	W	23	at Green Bay	20	12/1/02	L	24	Atlanta	30
11/26/78	T 1() at Green Bay	10	10/20/94	W	13	Green Bay	10	10/10/04	W	34	at Houston	28
9/23/79	W 21	7 Green Bay	21	11/13/94	L	20	at New England	26	9/17/06	W	16	Carolina	13
12/2/79	L 2	I at L.A. Rams	27	11/27/94	L	17	Tampa Bay	20	9/16/07	L	17	at Detroit	20
9/18/83	W 19	🤄 at Tampa Bay	16	12/1/94	W	33	Chicago	27	12/30/07	L	19	at Denver	22
10/23/83	W 20) at Green Bay	17	9/17/95	L	17	Dallas	23					
10/12/86	W 2	7 at San Francisco	24	10/8/95	W	23	Houston Oilers	17	*NFC Char	npio	nship	o game	

VIKINGS PRIME TIME/THANKSGIVING RECORD

MONDAY NIGHT RECORD

MUNDAT	INI	um	necond			
Won 25, Lost 24						
(H: 14-7, A	: 11	-17)				
10/26/70	W	13	L.A. Rams	3		
9/20/71	W	16	at Detroit	13		
10/25/71	W	10	Baltimore	3		
9/24/72	L	21	Washington	24		
10/23/72	L	10	at Chicago	13		
11/19/73	L	14	at Atlanta	20		
11/11/74	W	28	at St. Louis	24		
10/27/75	W	13	at Chicago	9		
10/4/76	W	17	Pittsburgh	6		
11/29/76	L	16	at San Francisco	20		
10/24/77	L	3	at L.A. Rams	35		
9/11/78	W	12	Denver (OT)	9		
9/25/78	W	24	at Chicago	20		
10/15/79	L	7	at N.Y. Jets	14		
9/14/81	L	10	Oakland	36		
11/2/81	L	17	at Denver	19		
11/23/81	L	30	at Atlanta	31		
1/3/83	W	31	Dallas	27		
12/5/83	L	2	at Detroit	13		
10/26/87	W	34	Denver	27		
12/19/88	W	28		27		
10/30/89	L	14	at N.Y. Giants	24		
12/25/89	W	29		21		
10/15/90	L	24	at Philadelphia	32		
11/11/91	L	17	Chicago	34		
11/2/92	W	38	at Chicago	10		
10/25/93	W		at Chicago	12		
10/10/94	W		at N.Y. Giants	10		
12/26/94	W	21	San Francisco	14		
10/30/95	L	6	Chicago	14		
12/18/95	L	30	at San Francisco	37		
10/28/96	L	13	Chicago	15		
12/1/97	L	11	Green Bay	27		
10/5/98	W		at Green Bay	24		
11/8/99	W	27	Dallas	17		
12/6/99	L	27	Tampa Bay	24		
12/20/99	W	24	Green Bay	20		

10/9/00 11/6/00 11/19/01 1/7/02 9/20/04 11/8/04 11/21/05 9/11/06 10/30/06 12/17/07	L W W L	28 3 16 28 20 16 7	at Baltimore at Philadelphia at Indianapolis	23 26 19 27 31 17 13 31 13
9/8/08		19		24
10/6/08	W	30		27
THURSD	AY	NIG	HT RECORD	
Won 5,				
(H: 4-3, A:				
10/26/78 9/16/82	W L		at Dallas at Buffalo	10 23
9/10/02			San Francisco	48
11/29/84			Washington	31
9/19/85			Chicago	24
10/15/92	W	31	Detroit	14
10/20/94	W	13	Green Bay (OT) Chicago (OT)	10
12/1/94	W	33	Chicago (OT)	27
11/30/00 12/21/06	W			17
	L		at Green Bay	9
FRIDAY	DAY	/NI	GHT RECORD	
Won 1,	Los	t 2		
(H: 0-1, A:				
9/22/67	L	3		39
12/31/93		14		9
12/24/04		31	Green Bay	34
SATURD	AY	NIG	HT RECORD	
Won 3,	Los	t O		
(H: 1-0, A:				
10/9/65		40		14
9/14/68	W	47	Atlanta	7

12/17/77 W 30 at Detroit

SUNDAY	'NI	GH.	T RECORD	
Won 15,	10	st 1	2	
(H: 9-7. A:			-	
12/6/87	L.	24	Chicago	30
11/13/88	Ŵ	43	at Dallas	3
12/3/89	W	27	Chicago	16
11/4/90	W	27	Denver	22
12/2/90	W	23	Green Bay	7
9/29/91	L		Denver	13
12/8/91	W	26	at Tampa Bay	24
10/31/93	L		Detroit	30
11/21/93		10		23
12/26/93		30		10
9/17/95	L	17	Dallas (OT) at Oakland (OT)	23
11/17/96	W	16	at Oakland (OT)	13
12/8/96			at Detroit	22
9/28/97			Philadelphia	19
12/6/98	W	48	Chicago	22
12/20/98		50		10
12/12/99			at Kansas City	31
10/15/00		28		16
11/25/01 9/29/02	L	00	Chicago at Seattle	13 48
9/29/02			at Green Bav	48
9/14/03	L	22	al Green Bay	20 14
11/2/03	1	24	Chicago Green Bay	30
10/17/04	Ŵ	38	at New Orleans	31
12/25/05				30
12/23/07	Ē	21		32
11/30/08	Ŵ			14
			DAY RECORD	
Won 5, L		1		
(H: 0-0, A:		07	at Datas it	
	W	27 44	at Detroit	0
11/26/87	W		at Dallas (OT) at Detroit	38 0
11/24/88 11/23/95	VV	23	at Detroit	44
11/23/95		30	at Detroit at Dallas	44 36
11/28/98			at Dallas	30 15
11/23/00	vv	21	at Dallas	15

SERIES STANDINGS 1987 (H) Minnesota 24-13

ARIZONA

Wan 12 Loot 0 Tied 0
Won 12, Lost 9, Tied 0
Home 6-4, Away 6-5
1963 (H) St. Louis 56-14
1967 (H) St. Louis 34-24
1969 (A) Minnesota 27-10
1972 (H) St. Louis 19-17
1974 (A) Minnesota 28-24
1974* (H) Minnesota 30-14
1977 (H) St. Louis 27-7
1979 (A) St. Louis 37-7
1981 (A) St. Louis 30-17
1983 (A) St. Louis 41-31
1991 (H) Minnesota 34-7
(A) Minnesota 28-0
1994 (A) Arizona 17-7
1995 (A) Minnesota 30-24 (OT)
1996 (H) Minnesota 41-17
1997 (A) Minnesota 20-19
1998* (H) Minnesota 41-21
2000 (H) Minnesota 31-14
2003 (A) Arizona 18-17
2006 (H) Minnesota 31-26
2008 (A) Minnesota 35-14
*NFC Divisional Playoff Game
ni o binolona i layon danio
ATLANTA
Won 16, Lost 10, Tied 0
Home 10-4. Away 6-6

won no,	LUSI IU, IICU U
Home 10	-4, Away 6-6
1966 (H)	Atlanta 20-13
1967 (A)	Atlanta 21-20
1968 (H)	Minnesota 47-7
1969 (A)	Atlanta 10-3
1970 (A)	Minnesota 37-7
1971 (H)	Minnesota 24-7
1973 (A)	Atlanta 20-14
1974 (H)	Minnesota 23-10
1975 (H)	Minnesota 38-0
1977 (A)	Minnesota 14-7
1980 (H)	Minnesota 24-23
1981 (A)	Atlanta 31-30
1982* (H)	Minnesota 30-24
1984 (H)	Minnesota 27-20
1985 (A)	Atlanta 14-13
. ,	

1989 (H)	Minnesota 43-17
1991 (A)	Minnesota 20-19
1996 (A)	Minnesota 23-17
1998**(H)	Atlanta 30-27 (OT)
1999 (À)	Minnesota 17-14
2002 (H)	Atlanta 30-24 (OT)
2003 (A)	Minnesota 39-26
2005 (A)	Atlanta 30-10
2007 (H)	Minnesota 24-3
2008 (H)	Atlanta 24-17
*Super E	Bowl Tournament
**NFC C	hampionship Game

BALTIMORE
Won 1, Lost 2, Tied 0 Home 0-0, Away 1-2 1998 (A) Minnesota 38-28 2001 (A) Baltimore 19-3 2005 (A) Baltimore 30-23
BUFFALO
Won 7, Lost 4, Tied 0 Home 3-1, Away 4-3 1971 (H) Minnesota 19-0 1975 (A) Minnesota 35-13 1979 (H) Minnesota 10-3 1982 (A) Buffalo 32-22 1985 (A) Minnesota 21-03 1985 (A) Minnesota 34-13 1994 (A) Minnesota 34-13 1994 (A) Minnesota 34-13 1990 (H) Minnesota 34-13 2000 (H) Minnesota 34-17 2000 (H) Minnesota 34-17 2000 (H) Minnesota 17-27 2000 (A) Buffalo 17-12
CAROLINA
Won 5, Lost 3, Tied 0 Home 5-2, Away 0-1 1996 (H) Minnesota 14-12 1997 (H) Minnesota 21-14 2000 (H) Minnesota 31-17

2001 2002 2005 2006 2008	(H)	
CHIC		
Won Home	51, 9 30	Lost 43, Tied 2 -19, Away 21-24-2
(0 1 1	n CI	hampaign, IL)
1961	(H)	Minnesota 37-13
4000		Chicago 52-35
1962	(H)	Chicago 13-0
4000	(A)	Chicago 31-30
1963	(H)	
	(A)	
1964	(H)	Chicago 34-28
	(A)	
1965	(H)	
4000	(A)	
1966	(H)	
	(A)	
1967	(H)	
4000	(A)	
1968	(H)	
4000	(A)	
1969	(A)	Minnesota 31-0
	(H)	
1970	(A)	Minnesota 24-0
4074	(H)	Minnesota 16-13
1971	(H)	Chicago 20-17
1070	(A)	
1972	(A)	
4070	(H)	Minnesota 23-10
1973	(A)	Minnesota 22-13
4074	(H)	
1974	(H)	Minnesota 11-7
1075	(A)	
1975	(H)	
1070		Minnesota 13-9
1976		Minnesota 20-19
1977		Chicago 14-13 Minpagete 22, 16 (OT)
1977		Minnesota 22-16 (OT)
	(A)	Chicago 10-7

21

1978	(A) (H)	Minnesota 24-20 Minnesota 17-14
1979	(A) (H)	Chicago 26-7 Minnesota 30-27
1980	(A)	Minnesota 34-14 Minnesota 13-7
1981	(H) (H) (A)	Minnesota 24-21 Chicago 10-9
1982 1983	(H) (A)	Minnesota 35-7 Minnesota 23-14
1903	(H) (A)	Chicago 19-13 Chicago 16-7
1985	(H) (H)	Chicago 34-3 Chicago 33-24
1986	(A) (A)	Chicago 27-9 Chicago 23-0
1987	(H) (A)	Minnesota 23-7 Chicago 27-7
1988	(H) (A)	Chicago 30-24 Minnesota 31-7
1989	(H) (A)	Minnesota 28-27 Chicago 38-7
1990	(H) (A)	Minnesota 27-16 Chicago 19-16
1991	(H) (A)	Minnesota 41-13 Chicago 10-6
1992	(H) (H)	Chicago 34-17 Minnesota 21-20
1993	(A) (H)	Minnesota 38-10 Minnesota 10-7
1994	(A) (A)	Minnesota 19-12 Minnesota 42-14
	(H)	Minnesota 33-27(0T) Chicago 35-18
1995	(À) (H)	Chicago 31-14 Chicago 14-6
1996	(A) (H)	Minnesota 20-14 Chicago 15-13
1997	(A) (H)	Minnesota 27-24 Minnesota 29-22
1998	(A) (H)	Minnesota 31-28 Minnesota 48-22
1999	(H) (A)	Chicago 24-22 Minnesota 27-24 (OT)
2000	(H) (A)	Minnesota 30-27 Minnesota 28-16

2009 VIKINGS 259 TEAM GUIDE

2001 (A) Chicago 17-10 (H) Chicago 27-23 @ (H) Chicago 27-23 @ (H) Minnesota 25-7 (A) Chicago 13-10 2004 (H) Minnesota 24-13 (A) Chicago 24-14 2005 (A) Chicago 24-34 (H) Minnesota 34-10 2006 (H) Chicago 24-3 (A) Chicago 24-34 (A) Minnesota 34-31 (H) Minnesota 34-31 (H) Minnesota 34-31 (H) Minnesota 34-31 (H) Minnesota 34-34 (H) Chicago 19-16 (H) Chicago 24-34 (H) Minnesota 34-34 (H) Minnesota 34-34 (H) Chicago 24-34 (H) Minnesota 34-34 (H) Minnesota 34-34 (H
Won 5, Lost 5, Tied 0 Home 4-0, Away 1-5 1973 (A) Cincinnati 27-0 1977 (H) Minnesota 42-10 1980 (A) Cincinnati 14-0 1983 (H) Minnesota 20-14 1986 (A) Cincinnati 24-20 1998 (H) Minnesota 42-7 1995 (A) Cincinnati 27-24 1998 (H) Minnesota 24-3 2005 (A) Cincinnati 37-8
CLEVELAND Won 10, Lost 3, Tied 0 Mome 7-1, Away 3-2 1965 (A) Minnesota 27-17 1967 (A) Cleveland 14-10 1969 (H) Minnesota 51-3 1969' (H) Minnesota 27-7 1973 (H) Minnesota 27-3 1973 (H) Minnesota 28-23 1980 (H) Minnesota 27-21 1986 (H) Cleveland 23-17 (0T) 1982 (H) Minnesota 27-11 2005 (H) Minnesota 27-11 2005 (H) Minnesota 24-12 **NFL Championship Game
DALLAS Won 12, Lost 14, Tied 0 Home 5-9, Away 7-5 1961 (A) Dallas 21-7 (H) Dallas 21-7 1966 (A) Dallas 28-0 1986 (H) Dallas 28-17 1970 (H) Minnesota 54-13 1971 (H) Dallas 20-12 1973* (A) Minnesota 27-10 1974 (A) Minnesota 27-10 1977 (H) Dallas 16-10 (0T) 1977* (A) Dallas 23-6 1978 (A) Minnesota 31-27 1983 (H) Dallas 37-20 1995 (H) Dallas 37-20 1995 (H) Dallas 27-17 (0T) 1996 (A) Minnesota 27-17 #(H) Minnesota 27-17 #(H) Minnesota 27-17 993 (H) Dallas 37-20 1994 (A) Minnesota 27-17 995 (H) Dallas 23-17 (0T) 1996 (A) Dallas 23-17 2004 (H) Minnesota 27-17 #(H) Minnesota 27-17 PAIA #(H) Minne
DENVER Won 7, Lost 5, Tied 0 Home 4-2, Away 3-3 1972 (A) Minnesota 23-20 1978 (H) Minnesota 12-9 (OT) 1981 (A) Derver 13-17 1984 (A) Derver 14-17 1987 (H) Minnesota 27-22 1990 (H) Derver 13-6 1993 (A) Minnesota 26-23

1996 1999	(H)	Denver 21-17 Minnesota 23-20
2003 2007	(A) (H)	Minnesota 23-20 Minnesota 28-20 Denver 22-19 (OT)
2007	(A)	Denver 22-19 (OT)
		_
DET	ROI	ſ
Won	63,	Lost 30, Tied 2 -12-1, Away 29-18-1 Detroit 37-10
1961	(H)	-12-1, Away 29-18-1 Detroit 37-10 Detroit 13-7 Detroit 17-6
1962	(A)	Detroit 13-7
	(A)	Detroit 37-23
1963	(A) (H)	Detroit 28-10 Minnesota 34-31
1964	ίΗ)	Detroit 24-20
1965	(A) (H)	Detroit 37-23 Detroit 28-10 Minnesota 34-31 Detroit 24-20 Tie, 23-23 Detroit 31-29
1966	(A)	Minnesota 29-7 Detroit 32-31 Minnesota 28-16 Tie, 10-10 Detroit 14-3 Minnesota 24-10
1900	(H) (A)	Minnesota 28-16
1967	(H)	Tie, 10-10
1968	(A) (H)	Minnesota 24-10
1969	(A)	Minnesota 13-6
	(A)	Minnesota 13-6 Minnesota 24-10 Minnesota 27-0 Minnesota 30-17 Minnesota 24-20
1970	(A) (H)	Minnesota 30-17 Minnesota 24-20
1971	(A)	Minnesota 24-20 Minnesota 24-20 Minnesota 29-10 Minnesota 34-10 Minnesota 34-10 Minnesota 28-9 Minnesota 28-7 Minnesota 7.6
1972	(H) (A)	Minnesota 29-10 Minnesota 34-10
	(H)	Minnesota 16-14
1973		Minnesota 23-9 Minnesota 28-7
1974	(A)	Minnesota 7-6
1975	(H)	Minnesota 25-19
1976	(A)	Minnesota 7-6 Detroit 20-16 Minnesota 25-19 Detroit 17-10 Minnesota 10-9 Minnesota 31-23 Minnesota 14-7 Minnesota 20-21
	(H)	Minnesota 31-23
1977	(H) (A)	Minnesota 14-7 Minnesota 30-21
1978	(H)	Minnesota 31-27 Minnesota 30-21 Minnesota 30-21 Minnesota 17-7 Detroit 45-14 Minnesota 13-10 Minnesota 14-7
1979	(A) (A)	Minnesota 13-10
1980		
	(A) (H)	Minnesota 34-0 Minnesota 26-24 Detroit 45-7 Minnesota 34-31 Minnesota 20-17
1981	(H)	Minnesota 26-24 Detroit 45-7
1982 1983	(A)	Minnesota 34-31
1983	(H) (A)	Detroit 13-2
1984	(A)	Minnesota 29-28
1985	(A) (H) (H) (A) (H)	Detroit 16-14 Minnesota 16-13
1986	(A)	Detroit 41-21 Detroit 13-10
	(A)	
1987	(H) (A) (H) (A) (H)	Minnesota 24-10 Minnesota 34-19 Minnesota 17-14 Minnesota 44-17 Minnesota 23-0 Minnesota 24-17 Minnesota 24-17
1988	(H)	Minnesota 44-17
1989	(A) (H)	Minnesota 23-0 Minnesota 24-17
1990	(Δ)	Minnesota 20-7 Detroit 34-27
	(A) (A)	Minnesota 17-7
1991	(A) (H) (A) (H)	Minnesota 17-7 Detroit 24-20 Detroit 34-14 Detroit 31-17
1992	(A)	Detroit 31-17
1993	(H) (H)	Minnesota 31-14 Detroit 30-27
1994	(A)	Minnesota 13-0 Minnesota 13-0 Minnesota 10-3 Detroit 41-19 Minnesota 20-10
	(A)	Detroit 41-19
1995	(H)	Minnesota 20-10 Detroit 44-38
1996	(H)	Minnesota 17-13 Minnesota 24-22
1997	(A) (A)	Detroit 38-15
	(H) (H)	Derroll 14-13
1998	(Δ)	Minnesota 29-6 Minnesota 34-13
1999	(A)	Detroit 25-23 Minnesota 24-17
2000	(H) (A) (H)	Minnesota 24-17 Minnesota 31-24 Minnesota 24-17 Minnesota 31-26
2001	(H) (H)	Minnesota 24-17 Minnesota 31-26
	(A)	Detroit 27-24
2002	(H) (A)	Minnesota 31-24 Minnesota 38-36 Minnesota 22, 12
2003	(A)	Minnesota 23-13
2004	(A) (H) (H)	Minnesota 23-13 Minnesota 24-14 Minnesota 22-19
	(Δ)	Minnesota 28-27
2005	(H) (A) (H)	Minnesota 27-14 Minnesota 21-16
2006	(H) (A)	Minnesota 26-17 Minnesota 30-20 Detroit 20-17 (OT)
2007	(A) (A)	Detroit 20-17 (OT)

1996 (H) Denver 21-17

2008	(H) (H) (A)	Minnesota 42-10 Minnesota 12-10 Minnesota 20-16
GRE Won Hom	46, e 24	Lost 49, Tied 1 -23, Away 22-26-1 (6
1961	(H)	Green Bay 33-7
	(Δ)	Green Bay 33-7 Green Bay 28-10
1962	(A) (H)	Green Bay 34-7 Green Bay 48-21
1963	(H)	Green Bay 28-7 Green Bay 48-21 Green Bay 37-28 Green Bay 28-7 Minneeth 24 22
1964	(A) (A)	Minnesota 24-23
1965	(A) (H) (H)	Green Bay 28-7 Minnesota 24-23 Green Bay 42-13 Green Bay 38-13 Green Bay 24-19 Minnesota 20-17 Green Bay 28-16 Minnesota 10-7
	(A) (A) (H)	Green Bay 24-19
1966	(A) (H)	Green Bay 28-16
1967	(A)	Green Bay 30-27
1968	(A)	Minnesota 26-13
1969	(H)	Minnesota 14-10 Minnesota 19-7
1970	(A) (A)	Minnesota 9-7
	(n)	Minnesota 10-3 Minnesota 24-13 Minnesota 24-13 Minnesota 3-0 Minnesota 27-13 Green Bay 23-7 Minnesota 11-3 Minnesota 21-7
1971	(A) (H)	Minnesota 24-13 Minnesota 3-0
1972	(H) (A) (H)	Minnesota 27-13 Green Bay 23-7
1973	(H)	Minnesota 11-3
1974	(A) (A)	Minnesota 32-17
1975	(H)	Green Bay 19-7 Minnesota 28-17
	(H)	Minnesota 28-17 Minnesota 24-3 Minnesota 17-10
1976	(A) (H)	Minnesota 17-10 Minnesota 20-9
1977	(H)	Minnesota 19-7
1978		Minnesota 20-9 Minnesota 19-7 Minnesota 13-6 Minnesota 21-7
1979	(A) (H)	Tie, 10-10 (01) Minnesota 27-21 (0T)
1980	(A) (A)	Green Bay 19-7
	(H) (A)	Minnesota 21-7 Tie, 10-10 (OT) Minnesota 27-21 (OT) Green Bay 19-7 Green Bay 16-3 Green Bay 25-13 Minnesota 30-13 Green Bay 26-7 Minnesota 20-17 (OT)
1981	(H)	Green Bay 35-23
1982 1983	(A) (A)	Green Bay 26-7 Minnesota 20-17 (OT)
	(H)	Green Bay 29-21
1984	(A) (H)	Green Bay 26-7 Minnesota 20-17 (OT) Green Bay 29-21 Green Bay 45-17 Green Bay 38-14 Green Bay 20-17 Green Bay 27-17 Minnesota 42-7
1985	(A) (H) (H)	Green Bay 20-17 Green Bay 27-17
1986	(H)	Minnesota 42-7
1987	(A) (H) (A)	Minnesota 42-7 Minnesota 32-6 Green Bay 23-16 Green Bay 16-10 Green Bay 24-14
1988	(A) (H)	Green Bay 16-10 Green Bay 34-14
1989	(A)	Green Bay 34-14 Green Bay 18-6 Minnasota 26-14
	(Δ)	Minnesota 26-14 Green Bay 20-19 Green Bay 24-10 Minnesota 23-7
1990	(A) (H)	Green Bay 24-10 Minnesota 23-7
1991	(A) (H)	Winnesota 35-21
1992	(A)	Minnesota 23-20 (OT)
1993	(H) (H)	Minnesota 27-7 Minnesota 15-13
1994	(H) (H) (A) (A)	Green Bay 27-7 Minnesota 23-20 (OT) Minnesota 27-7 Minnesota 15-13 Minnesota 21-17 Green Bay 16-10 Minnesota 12-10 (OT)
	(H)	Green Bay 16-10 Minnesota 13-10 (OT) Green Bay 38-21 Minnesota 27-24 Minnesota 30-21 Green Bay 38-32 Green Bay 38-32 Green Bay 27-11
1995	(A) (H)	Minnesota 27-24
1996	(H) (H) (A) (A)	Minnesota 30-21 Green Bay 38-10
1997	(A)	Green Bay 38-32
1998	(H) (A)	Green Bay 27-11 Minnesota 37-24
1999	(H)	Minnesota 37-24 Minnesota 28-14 Green Bay 23-20
	(A) (H) (A)	Minnesota 28-14 Green Bay 23-20 Minnesota 24-20 Green Bay 26-20 OT
2000	(A) (H) (H)	Green Bay 26-20 OT Green Bay 33-28
2001	(A)	Green Bay 33-28 Minnesota 35-13 Green Bay 13-24 Minnesota 31-21 Green Bay 26-22
2002	(H) (A) (A)	Minnesota 31-21
2003	(A)	
2004	(H) (A)	Green Bay 30-27 Green Bay 34-31
	(H)	Green Bay 34-31
2005	(H)	
2006	(H) (A) (H)	Minnesota 20-17 Green Bay 23-17
	(A)	Green Bay 9-7

(H) Minnesota 42-10

2007 (H) Green Bay 23-16
	A) Green Bay 34-0
2008	A) Green Bay 24-19
(H) Minnesota 28-27
#NFC	Wild Card Game

HOUSTON

(6-9

Won 2, Lost 0, Tied 0 Home 1-0, Away 1-0 2004 (A) Minnesota 34-28 (OT) 2008 (H) Minnesota 28-21

INDIANAPOLIS

Won 7, L	ost 15, Tied 1
Home 7-	5-1, Away 0-10
1961 (A)	Baltimore 34-13
(H)	Minnesota 28-20
1962 (H)	Baltimore 34-7
(A)	Baltimore 42-14
1963 (H)	Baltimore 37-34
(A)	Baltimore 41-10
1964 (H)	Minnesota 34-24
(A)	Baltimore 17-14
1965 (A)	Baltimore 35-16
(H)	Baltimore 41-21
1966 (H)	Baltimore 38-23
(A)	Baltimore 20-17
1967 (H)	Tie, 20-20
1968 (A)	Baltimore 24-9
1968* (A)	Baltimore 24-14
1969 (H)	Minnesota 52-14
1971 (H)	Minnesota 10-3
1982 (H)	Minnesota 13-10
1988 (H)	
1997 (H)	
2000 (A)	Indianapolis 31-10
2004 (A)	
2008 (H)	
	lestern Conference
Champ	ionship Game
INCKED	NVILLE

JACKSONVILLE

Won 3, Lost 1, Tied 0 Home 2-1, Away 1-0 1998 (H) Minnesota 50-10 2001 (H) Jacksonville 33-3 2004 (H) Minnesota 27-16 2008 (A) Minnesota 30-12

KANSAS CITY

Won 4, Lost 6, Tied 0 Home 3-2, Away 1-3, Neutral 0-1
1969*(N) Kansas City 23-7
1970 (H) Minnesota 27-10
1974 (A) Minnesota 35-15
1981 (H) Kansas City 10-6
1990 (A) Kansas City 24-21
1993 (H) Minnesota 30-10
1996 (H) Kansas City 21-6
1999 (A) Kansas City 31-28
2003 (H) Minnesota 45-20
2007 (A) Kansas City 13-10
*Super Bowl IV, Jan. 11, 1970

MIAMI

Won 4, Lost 6, Tied 0 Home 3-2, Away 1-3, Neutral 0-1 1972 (H) Mami 16-14 1973 (N) Miami 24-7 1976 (A) Minnesota 29-7 1976 (A) Minnesota 29-7 1978 (A) Minnesota 29-7 1982 (A) Miami 22-14 1988 (A) Miami 22-14 1988 (A) Miami 22-14 1984 (H) Minnesota 13-7 2000 (H) Minnesota 13-7 2000 (H) Minnesota 120-17 2006 (A) Miami 24-20 "Super Bowl VIII. Jan. 13, 1974
*Super Bowl VIII, Jan. 13, 1974

NEW ENGLAND Won 4, Lost 6, Tied 0 Home 2-2, Away 2-4 1970 (A) Minnesota 35-14 1974 (H) New England 17-14 1974 (H) New England 17-14 1978 (H) Minnesota 36-6 1988 (H) Minnesota 36-6 1994 (A) New England 26-23 (07) 1997 (H) Minnesota 23-18 2000 (A) Minnesota 23-18 2000 (A) Wew England 24-17 2006 (H) New England 31-7

NEW ORLEANS
Won 20, Lost 7, Tied 0 Home 12-2, Away 8-5
1968 (A) New Orleans 20-17
1971 (A) Minnesota 23-10 1972 (H) Minnesota 23-10 1972 (H) Minnesota 37-6 1974 (H) Minnesota 20-7 1975 (A) Minnesota 20-7 1976 (A) Minnesota 40-9
1974 (H) Minnesota 29-9 1975 (A) Minnesota 20-7
1976 (A) Minnesota 40-9 1978 (A) New Orleans 31-24
1980 (A) Minnesota 23-20 1981 (H) Minnesota 20-10
 (A) Winnessola 4-05 (A) New Orleans 31-24 (A) New Orleans 31-24 (A) Minnessota 23-20 (B) Minnessota 20-10 (B) New Orleans 17-16 (B) New Orleans 30-23 (B) New Orleans 30-23 (B) Minnessota 33-17 (B) 87#(A) Minnessota 34-10
1986 (H) Minnesota 33-17 1987# (A) Minnesota 44-10
1988 (H) Minnesota 45-3 1990 (H) Minnesota 32-3
1986 (H) Minnesota 33-17 1987# (A) Minnesota 44-10 1987# (A) Minnesota 45-3 1990 (H) Minnesota 32-3 1991 (A) New Orleans 26-0 1993 (A) New Orleans 17-14 1994 (H) Minnesota 12-20 1995 (H) Minnesota 43-24 1996 (H) Minnesota 31-24 2000" (H) Minnesota 34-16 2001 (A) New Orleans 28-15 2002 (A) Minnesota 38-31 2004 (A) Minnesota 38-31 2005 (H) Minnesota 33-16
1994 (H) Minnesota 21-20 1995 (H) Minnesota 43-24
1998 (H) Minnesota 31-24 2000* (H) Minnesota 34-16
2001 (A) New Orleans 28-15 2002 (A) Minnesota 32-31
2004 (A) Minnesota 38-31 2005 (H) Minnesota 33-16
2008 (A) Minnesota 30-27 #NEC Wild Card Game
2005 (H) Minnesota 33-16 2005 (H) Minnesota 33-16 2008 (A) Minnesota 30-27 #NFC Wild Card Game *NFC Divisional Playoff Game
NEW YORK GIANTS
Won 13, Lost 10, Tied 0 Home 5-4, Away 8-6 1964 (A) Minnesota 30-21
1964 (A) Minnesota 30-21
1967 (H) Minnesota 27-24 1969 (A) New York 24-23
1971 (A) Minnesota 17-10
1964 (A) 1965 (A) 1965 (H) 1967 (H) 1967 (H) 1967 (H) 1967 (H) 1969 (A) 1969 (A) 1971 (A) 10mesota 21-7 1976 (H) 1976 (H) 1989 (A) 1998 (A) 1998 (A) 1993 (A) 1993 (A) 1993 (A) 1993 (A) 1993 (A) 1993 (A) 1994 (A) 1995 (A) 1996 (A) 1996 (A) 1997 (A) 1996 (A) 10007 (A) 1997 (A) 1998 (A) 10001 (H) 100000 (H)
1989 (A) New York 22-25 1989 (A) New York 24-14
1993# (A) New York 17-10
1996 (A) New York 15-10
1999 (A) Minnesota 23 22 1999 (A) Minnesota 34-17 2000**(A) New York 41-0
2001 (H) Minnesota 28-16 2002 (H) New York 27-20
2003 (H) New York 29-17 2004 (H) New York 34-13
2005 (A) Minnesota 24-21 2005 (A) Minnesota 24-21 2007 (A) Minnesota 21-21 2008 (H) Minnesota 20-19 #NFC Wild Card Game **NFC Championship Game
2008 (H) Minnesota 20-19 #NEC Wild Card Game
**NFC Championship Game
NEW YORK JETS
Won 1, Lost 7, Tied 0 Home 1-3, Away 0-4 1970 (A) New York 20-10 1975 (H) Minnesota 29-21
1970 (A) New York 20-10 1975 (H) Minnesota 29-21
1979 (A) New York 14-7 1982 (H) New York 42-14
1994 (H) New York 31-21 1997 (A) New York 23-21
Home I-3, Away U-4 Hyro (A), New York 20-10 1975 (H) Minnesota 29-21 1979 (A) New York 14-7 1982 (H) New York 42-14 1994 (H) New York 42-14 1997 (A) New York 23-21 2006 (H) New York 26-13
OAKLAND Won 4, Lost 9, Tied 0
Won 4, Lost 9, Tied 0 Home 3-3, Away 1-5, Neutral 0-1 1973 (H) Minnesota 24-16 1976* (N) Oakland 32-14
1976* (N) Oakland 32-14 1977 (A) Oakland 35-13
1978 (A) Oakland 27-20 1981 (H) Oakland 36-10
1984 (A) LOS Angeles 23-20 1987 (H) Minnesota 31-20
1990 (H) LOS Angeles 28-24 1993 (A) Los Angeles 24-7
1996 (A) Minnesota 16-13 (OT) 1999 (H) Oakland 22-17
2007 (H) Minnesota 29-22
*Super Bowl XI, Jan. 9, 1977

PHILADELPHIA Won 11, Lost 12, Tied 0
Won 11, Lost 12, Tied 0 Home 6-4, Away 5-8 1962 (H) Minnesota 31-21 1963 (A) Minnesota 34-13
1963 (A) Minnesota 34-13 1968 (A) Minnesota 24-17
1968 A) Minnesota 24-17 1968 A) Minnesota 24-17 1971 (A) Minnesota 24-17 1973 (A) Minnesota 31-10 1976 (A) Minnesota 31-12 1976 (A) Minnesota 28-27
1976 (A) Minnesota 31-12 1978 (H) Minnesota 28-27
1980 (H) Philadelphia 42-7 1980* (A) Philadelphia 31-16
1981 (H) MINNESOTA 35-23 1984 (A) Philadelphia 10-17
1984 (A) Piniadepina 15-17 1985 (A) Minnesota 28-23 (H) Philadelphia 37-35
1300 (11) WIIIIIGSULA 23-21
 Horney C. /li>
2001 (A) Philadelphia 48-17
2004 (A) Philadelphia 27-16 *(A) Philadelphia 27-16 *(A) Philadelphia 27-14 2007 (H) Philadelphia 23-16 2008 #(H) Philadelphia 26-14 *NFC Divisional Playoff Game #NFC First Round Playoff Game
2008 #(H) Philadelphia 26-14 *NEC Divisional Playoff Game
#NFC First Round Playoff Game
PITTSBURGH
Won 8, Lost 7, Tied 0 Home 5-1, Away 4-4, Neutral 0-1
1962 (A) Pittsburgh 39-31 1964 (H) Minnesota 30-10
1967 (A) Minnesota 41-27 1969 (H) Minnesota 52-14
1972 (A) Pittsburgh 23-10 1974* (N) Pittsburgh 16-6
1976 (H) Minnesota 17-6 1980 (H) Pittsburgh 23-17
1983 (A) Minnesota 17-14 1986 (H) Minnesota 31-7 1989 (A) Pitteburgh 27-14
1905 (A) Pittsburgh 27-14 1992 (A) Minnesota 6-3 1995 (A) Minnesota 44-24
Won 6, Lost 7, Head 0 Home 5-1, Away 4-4, Neutral 0-1 1962 (A) Pittsburgh 39-31 1964 (H) Minnesota 30-10 1967 (A) Minnesota 41-27 1969 (H) Minnesota 41-27 1969 (H) Minnesota 41-27 1974 (N) Pittsburgh 123-10 1974 (N) Pittsburgh 16-6 1976 (H) Minnesota 17-6 1983 (A) Minnesota 31-7 1983 (A) Minnesota 31-7 1989 (A) Pittsburgh 22-17 1992 (A) Minnesota 6-3 1995 (A) Minnesota 6-3 1995 (A) Minnesota 6-3 1995 (A) Minnesota 71-14 1995 (A) Minnesota 71-14 1995 (A) Minnesota 71-74 1995 (A) Mi
*Super Bowl IX, Jan. 12, 1975
Super Bowrix, Jan. 12, 1975
ST. LOUIS
ST. LOUIS Won 22, Lost 16, Tied 2 Home 14-3-2, Away 8-13
ST. LOUIS Won 22, Lost 16, Tied 2 Home 14-3-2, Away 8-13 1961 (A) Los Angeles 31-17
ST. LOUIS Won 22, Lost 16, Tied 2 Home 14-3-2, Away 8-13 1961 (A) Los Angeles 31-17 (H) Minnesota 42-21 1962 (A) Minnesota 38-14
ST. LOUIS Won 22, Lost 16, Tied 2 Home 14-3-2, Away 8-13 1951 (A) Los Angeles 31-17 (H) Minnesota 42-21 1962 (A) Minnesota 38-14 (H) Tie, 24-24 1963 (A) Los Angeles 27-24 (H) Minnesota 22-13
ST. LOUIS Won 22, Lost 16, Tied 2 Home 14-3-2, Away 8-13 1951 (A) Los Angeles 31-17 (H) Minnesota 42-21 1962 (A) Minnesota 38-14 (H) Tie, 24-24 1963 (A) Los Angeles 27-24 (H) Minnesota 22-13
ST. LOUIS Won 22, Lost 16, Tied 2 Home 14-3-2, Away 8-13 1951 (A) Los Angeles 31-17 (H) Minnesota 42-21 1962 (A) Minnesota 38-14 (H) Tie, 24-24 1963 (A) Los Angeles 27-24 (H) Minnesota 22-13
ST. LOUIS Won 22, Lost 16, Tied 2 Home 14-3-2, Away 8-13 1961 (A) Los Angeles 31-17 (H) Minnesota 42-21 1962 (A) Minnesota 38-14 (H) Tic, 24-24 1963 (A) Los Angeles 27-24 (H) Minnesota 34-13 1964 (A) Los Angeles 22-13 (H) Minnesota 34-13 1965 (A) Minnesota 34-35 (H) Minnesota 34-35 (H) Minnesota 35-7 (A) Los Angeles 21-6 (H) Conserver 20-9
ST. LOUIS Won 22, Lost 16, Tied 2 Home 14-3-2, Away 8-13 1961 (A) Los Angeles 31-17 (H) Minnesota 42-21 1962 (A) Minnesota 38-14 (H) Tic, 24-24 1963 (A) Los Angeles 27-24 (H) Minnesota 34-13 1964 (A) Los Angeles 22-13 (H) Minnesota 34-13 1965 (A) Minnesota 34-35 (H) Minnesota 34-35 (H) Minnesota 35-7 (A) Los Angeles 21-6 (H) Conserver 20-9
ST. LOUIS Won 22, Lost 16, Tied 2 Home 14-3-2, Away 8-13 1961 (A) Los Angeles 31-17 (H) Minnesota 42-21 1962 (A) Minnesota 38-14 (H) Tic, 24-24 1963 (A) Los Angeles 27-24 (H) Minnesota 34-13 1964 (A) Los Angeles 22-13 (H) Minnesota 34-13 1965 (A) Minnesota 34-35 (H) Minnesota 34-35 (H) Minnesota 35-7 (A) Los Angeles 21-6 (H) Conserver 20-9
ST. LOUIS Won 22, Lost 16, Tied 2 Home 14-3-2, Away 8-13 1961 (A) Los Angeles 31-17 (H) Minnesota 42-21 (H) Tie, 24-24 1963 (A) Los Angeles 27-13 1964 (A) Los Angeles 27-13 1964 (A) Los Angeles 27-13 1965 (A) Los Angeles 22-13 (H) Minnesota 38-35 (H) Minnesota 38-35 (H) Minnesota 32-13 1986 (H) Los Angeles 21-6 1987 (A) Los Angeles 31-3 1986 (H) Los Angeles 31-3 1987 (H) Minnesota 13-3 1996 (H) Minnesota 13-3 1997 (A) Minnesota 13-3
ST. LOUIS Won 22, Lost 16, Tied 2 Home 14-3-2, Away 8-13 1961 (A) Los Angeles 31-17 (H) Minnesota 42-21 (H) Tie, 24-24 1963 (A) Los Angeles 27-13 1964 (A) Los Angeles 27-13 1964 (A) Los Angeles 27-13 1965 (A) Los Angeles 22-13 (H) Minnesota 38-35 (H) Minnesota 38-35 (H) Minnesota 32-13 1986 (H) Los Angeles 21-6 1987 (A) Los Angeles 31-3 1986 (H) Los Angeles 31-3 1987 (H) Minnesota 13-3 1996 (H) Minnesota 13-3 1997 (A) Minnesota 13-3
ST. LOUIS Won 22, Lost 16, Tied 2 Home 14-3-2, Away 8-13 1961 (A) Los Angeles 31-17 (H) Minnesota 42-21 (H) Tie, 24-24 1963 (A) Los Angeles 27-13 1964 (A) Los Angeles 27-13 1964 (A) Los Angeles 27-13 1965 (A) Los Angeles 22-13 (H) Minnesota 38-35 (H) Minnesota 38-35 (H) Minnesota 32-13 1986 (H) Los Angeles 21-6 1987 (A) Los Angeles 31-3 1986 (H) Los Angeles 31-3 1987 (H) Minnesota 13-3 1996 (H) Minnesota 13-3 1997 (A) Minnesota 13-3
ST. LOUIS Won 22, Lost 16, Tied 2 Home 14-3-2, Awaye 8-13 1961 (A) Los Angeles 31-17 (H) Minnesota 42-21 1962 (A) Los Angeles 31-17 (H) Minnesota 38-14 (H) Tic, 24-24 1963 (A) Los Angeles 27-24 (H) Minnesota 38-35 (H) Minnesota 38-35 (H) Minnesota 32-13 1964 (A) Los Angeles 22-13 (H) Minnesota 34-13 1985 (A) Minnesota 24-13 1996 (H) Los Angeles 31-3 1969 (A) Minnesota 42-13 1969 (A) Minnesota 42-13 1970 (H) Minnesota 42-13 1972 (A) Minnesota 445-41 1973 (H) Minnesota 44-10 1974 "(H) Minnesota 42-17 1974 "(H) Minnesota 42-13 1974 "(H) Minnesota 42-13 1974 "(H) Minnesota 42-13 1976 "(H) Minnesota 42-13 1976 "(H) Minnesota 42-13 1976 "(H) Minnesota 42-13 1977 (A) Los Angeles 35-3 1977 (A) Los Angeles 35-3 1977 (A) Minnesota 42-13 1977 (A) Minnesota 42-13 1977 (A) Minnesota 42-13 1977 (A) Minnesota 42-7
ST. LOUIS Won 22, Lost 16, Tied 2 Home 14-3-2, Away 8-13 1951 (A) Los Angeles 31-17 (H) Minnesota 42-21 1962 (A) Minnesota 38-14 (H) Te, 24-24 1963 (A) Los Angeles 27-24 (H) Minnesota 38-34 (H) Minnesota 38-35 1965 (A) Minnesota 38-35 1966 (H) Minnesota 38-35 1966 (H) Minnesota 38-35 1966 (H) Minnesota 38-37 (A) Los Angeles 27-7 (A) Los Angeles 31-3 1968 (H) Los Angeles 30-3 1968 (H) Minnesota 13-3 1970 (H) Minnesota 13-3 1972 (A) Los Angeles 20-17 1973 (H) Minnesota 14-10 1974 (A) Los Angeles 20-17 1974 (A) Los Angeles 35-3 1977 (H) Minnesota 14-70 1977 (A) Los Angeles 35-3 1977 (A) Los Angeles 35-3 1977 (A) Los Angeles 34-17 1978 (A) Los Angeles 34-17 1978 (A) Los Angeles 34-17 1977 (A) Los Angeles 34-17 1978 (A) Los Angeles 34-17 </td
ST. LOUIS Won 22, Lost 16, Tied 2 Home 14-3-2, Away 8-13 1951 (A) Los Angeles 31-17 (H) Minnesota 42-21 1962 (A) Minnesota 38-14 (H) Te, 24-24 1963 (A) Los Angeles 27-24 (H) Minnesota 21-13 1964 (A) Los Angeles 27-24 (H) Minnesota 21-13 1965 (A) Minnesota 24-13 1965 (A) Minnesota 24-13 1966 (H) Minnesota 38-35 (H) Minnesota 24-13 1966 (H) Minnesota 23-7 (A) Los Angeles 31-3 1969 (A) Minnesota 23-20 1969 (A) Minnesota 23-20 1970 (H) Minnesota 13-3 1972 (L) Minnesota 14-10 1973 (H) Minnesota 14-10 1974 (H) Los Angeles 20-17 1974 (H) Los Angeles 20-17 1977 (A) Los Angeles 20-17 1977 (A) Los Angeles 20-17 1977 (A) Los Angeles 35-3 1977 (A) Los Angeles 35-3 1977 (A) Los Angeles 34-17 1978 (A) Los Angeles 34-17 1978 (A) Los Angeles 34-17 1979 (A) Los Angeles 34-17 1979 (A) Los Angeles 34-17 1978 (A) Los Angeles 34-17
ST. LOUIS Wone 22, Lost 16, Tied 2 Home 14-3-2, Away 8-13 1961 (A) Los Angeles 31-17 (H) Minnesota 42-21 1862 (A) Los Angeles 31-17 (H) Tie, 24-24 (H) Tine, 24-24 (H) Minnesota 38-35 (H) Minnesota 38-35 (H) Minnesota 32-13 1986 (H) Los Angeles 31-3 1986 (H) Los Angeles 31-3 1986 (H) Los Angeles 31-3 1996 (H) Minnesota 12-16 1970 (H) Minnesota 12-32 1970 (H) Minnesota 13-31 1972 (A) Los Angeles 20-13 1973 (H) Minnesota 14-31 1973 (H) Minnesota 14-31 1973 (H) Minnesota 14-31 1974 "(H) Minnesota 14-10 1976 "(H) Minnesota 14-10 1976 (H) Disk Ads 44-13 1977 (A) Los Angeles 34-13 1977 (A) Los Angeles 34-10 1978 (A) Los Angeles 34-10 1979 (A) Los Angele
ST. LOUIS Won 22. Lost 16, Tied 2 Home 14-3-2, Away 8-13 1951 (A) Los Angeles 31-17 (H) Minnesota 42-21 1962 (A) Minnesota 38-14 (H) Tie, 24-24 1933 (A) Los Angeles 27-24 (H) Minnesota 38-35 (H) Minnesota 38-35 (H) Minnesota 38-35 (H) Minnesota 38-35 (H) Minnesota 32-13 1965 (A) Minnesota 32-13 1966 (H) Minnesota 32-13 1967 (A) Los Angeles 21-6 1967 (A) Los Angeles 31-3 1968 (H) Minnesota 42-13 1969 (A) Minnesota 42-13 1970 (H) Minnesota 42-13 1971 (H) Minnesota 42-13 1972 (A) Los Angeles 20-13 1989 (A) Minnesota 42-13 1977 (A) Los Angeles 34-71 1976 * (H) Minnesota 14-7 1976 * (H) Minnesota 14-7 1977 (A) Los Angeles 34-71 1978 (H) Los Angeles 22-116 1988 (H) Minnesota 22-116 1988 (H) Minnesota 22-116 1988 (H) Minnesota 22-116
ST. LOUIS Wone 22, Lost 16, Tied 2 Home 14-3-2, Away 8-13 1961 (A) Los Angeles 31-17 (H) Minnesota 42-21 1962 (A) Los Angeles 31-17 (H) Minnesota 42-21 1962 (A) Los Angeles 27-13 1964 (A) Los Angeles 27-13 1964 (A) Los Angeles 22-13 (H) Minnesota 38-35 (H) Minnesota 38-31 1965 (A) Los Angeles 21-6 1967 (A) Los Angeles 31-3 1966 (H) Minnesota 31-3 1968 (H) Los Angeles 31-3 1969 (H) Minnesota 13-3 1969 (H) Minnesota 13-3 1972 (A) Minnesota 13-3 1973 (H) Minnesota 13-3 1974 (A) Los Angeles 20-17 1977 (A) Minnesota 14-10 1977 (A) Minnesota 14-7 1977 (A) Los Angeles 34-13 1977 (A) Minnesota 14-7 1978 (A) Los Angeles 34-17 1978 (A) Los Angeles 34-17 1978 (A) Los Angeles 34-17 1985 (A) Los Angeles 27-21 (0T) 1985 (A) Los Angeles 27-21 (0T) 1987 (A) Mi
ST. LOUIS Won 22. Lost 16, Tied 2 Home 14-3-2, Away 8-13 1951 (A) Los Angeles 31-17 (H) Minnesota 42-21 1962 (A) Minnesota 38-14 (H) Tie, 24-24 1963 (A) Los Angeles 27-24 (H) Minnesota 38-35 (H) Minnesota 32-13 1965 (A) Minnesota 32-13 1966 (H) Minnesota 32-16 1967 (A) Los Angeles 31-3 1968 (H) Los Angeles 31-3 1969 (A) Minnesota 42-41 1970 (H) Minnesota 42-13 1977 (A) Los Angeles 20-13 1989 (A) Minnesota 42-41 1977 (A) Los Angeles 20-17 1973 (H) Minnesota 14-7 1976 (H) Cos Angeles 34-17 1977 (A) Los Angeles 34-17 1977 (A) Los Angeles 34-17 1977 (A) Los Angeles 34-17 1978 (H) Los Angeles 34-17 1977 (A) Los Angeles 34-17 1978 (H) Los Angeles 34-17
ST. LOUIS Won 22. Lost 16, Tied 2 Home 14-3-2, Away 8-13 1951 (A) Los Angeles 31-17 (H) Minnesota 42-21 1962 (A) Minnesota 38-14 (H) Tie, 24-24 1963 (A) Los Angeles 27-24 (H) Minnesota 38-35 (H) Minnesota 32-13 1965 (A) Minnesota 32-13 1966 (H) Minnesota 32-16 1967 (A) Los Angeles 31-3 1968 (H) Los Angeles 31-3 1969 (A) Minnesota 42-41 1970 (H) Minnesota 42-13 1977 (A) Los Angeles 20-13 1989 (A) Minnesota 42-41 1977 (A) Los Angeles 20-17 1973 (H) Minnesota 14-7 1976 (H) Cos Angeles 34-17 1977 (A) Los Angeles 34-17 1977 (A) Los Angeles 34-17 1977 (A) Los Angeles 34-17 1978 (H) Los Angeles 34-17 1977 (A) Los Angeles 34-17 1978 (H) Los Angeles 34-17
ST. LOUIS Wone 22. Lost 16, Tied 2 Home 14-3-2, Away 8-13 1961 (A) Los Angeles 31-17 (H) Minnesota 42-21 (H) Minnesota 38-14 (H) Tie, 24-24 (H) Minnesota 38-14 1963 (A) Los Angeles 27-13 1964 (A) Los Angeles 27-13 1964 (A) Los Angeles 27-13 1965 (A) Minnesota 38-35 (H) Minnesota 13-3 1996 (H) Minnesota 20-13 1998 (H) Los Angeles 31-3 1998 (H) Los Angeles 31-3 1997 (A) Minnesota 13-3 1977 (A) Minnesota 13-3 1977 (A) Los Angeles 20-17 1974 (H) Tie, 10-10 (OT) 1977 (A) Los Angeles 34-10 1977 (A) Minnesota 21-16 1985 (A) Los Angeles 27-17 (OT) 1985 (A) Los Angeles 27-17 (OT) 1987 (H) Minnesota 23-21 (OT) 1987 (A) Kinnesota 23-21 (OT) 1987 (A) Minnesota 23-21 (OT)
ST. LOUIS Won 22. Lost 16, Tied 2 Home 14-3-2, Away 8-13 1951 (A) Los Angeles 31-17 (H) Minnesota 42-21 1962 (A) Minnesota 38-14 (H) Tie, 24-24 1963 (A) Los Angeles 27-24 (H) Minnesota 38-35 (H) Minnesota 32-13 1965 (A) Minnesota 32-13 1966 (H) Minnesota 32-16 1967 (A) Los Angeles 31-3 1968 (H) Los Angeles 31-3 1969 (A) Minnesota 42-41 1970 (H) Minnesota 42-13 1977 (A) Los Angeles 20-13 1989 (A) Minnesota 42-41 1977 (A) Los Angeles 20-17 1973 (H) Minnesota 14-7 1976 (H) Cos Angeles 34-17 1977 (A) Los Angeles 34-17 1977 (A) Los Angeles 34-17 1977 (A) Los Angeles 34-17 1978 (H) Los Angeles 34-17 1977 (A) Los Angeles 34-17 1978 (H) Los Angeles 34-17

SAN		
Won	5, L	ost 5, Tied 0
Hom 1971	e 4-a (A)	3, Away 1-2 San Diego 30-14 Minnesota 28-13
1975	(Η)	Minnesota 28-13
1978 1981	(H) (H) (A) (H)	San Diego 13-7 Minnesota 33-31
1984	(H)	San Diego 42-13
1985 1993	(H) (H)	Minnesota 21-17 San Diego 30-17
1999	(H) (A) (H)	Minnesota 33-31 San Diego 42-13 Minnesota 21-17 San Diego 30-17 Minnesota 35-27 San Diego 42-28 Minnesota 35-17
2003 2007	(A) (H)	San Diego 42-28 Minnesota 35-17
	()	
SAN		ANCISCO
Won Hom	20,	Lost 22, Tied 1
HOM 1961	e 12 (H)	-9, Away 8-13-1 San Francisco 38-24 San Francisco 38-28 San Francisco 35-12 San Francisco 35-12
	(A)	San Francisco 38-28
1962	(A) (H)	San Francisco 21-7 San Francisco 35-12
1963	(H) (A) (A) (H) (A) (H)	
1964	(H) (A)	Minnesota 27-20 Minnesota 45-14 Minnesota 27-22
	(A) (H) (A) (A) (A) (H) (A) (H)	Minnesota 24-7 Minnesota 42-41
1965	(A) (H)	San Francisco 45-24
1966	(A)	San Francisco 45-24 Tie, 20-20 Minecesto 08-2
1967	(H) (H)	San Francisco 27-21
	(H) (A)	
1969	(H) *(H)	San Francisco 17-14
1971	(H)	San Francisco 13-9
1968 1969 1970 1971 1972 1973 1975 1976 1977 1979 1983 1984	(A) (A)	San Francisco 17-14 San Francisco 13-9 San Francisco 20-17 Minnesota 17-13 Minnesota 27-17
1975	(H)	Minnesota 27-17
1976	(A) (H)	San Francisco 20-16 Minnesota 28-27 Minnesota 28-22
1979	(H)	Minnesota 28-22 San Francisco 48-17
	(n) (A)	San Francisco 48-17 San Francisco 51-7
1985	(A) (H)	Minnesota 28-21
1987	(A)	Minnesota 28-21 Minnesota 27-24 (OT) Minnesota 36-24
1988	(A)	San Francisco 24-21 San Francisco 34-9
1985 1986 1987 1988 1988 1988 1989 1990 1990	* (A)	San Francisco 24-21 San Francisco 34-9 San Francisco 41-13 San Francisco 20-17 Minnesota 17-14
1990 1991	(H) (H)	San Francisco 20-17 Minnesota 17-14
1991 1992	(H) (H) (A) (H)	San Francisco 20-17 San Francisco 38-19
1993 1994	(A) (H)	
1994 1995 1997	(A) (A)	San Francisco 37-30 San Francisco 28-17 San Francisco 28-17 San Francisco 38-22 Minnesota 40-16 Minnesota 35-7
1997	٠XX	San Francisco 38-22
1999 2003	(H)	Minnesota 40-16 Minnesota 25-7
2006	(H) (H) (A)	
2007 *NF	(A) C Di	Minnesota 27-7 visional Playoff Game
	0.0.	noronal r layon danio
SEA	TTL	E ost 6, Tied 0 2, Away 2-4 Minnesota 27-21 Seattle 29-28 Seattle 20-12 Seattle 28-17
Won	4, L	ost 6, Tied 0
Hom 1976	(H)	Away 2-4 Minnesota 27-21
1976 1978 1984	(A)	Minnesota 27-21 Seattle 29-28 Seattle 20-12 Seattle 28-17
1987	(A) (A)	Seattle 28-17
1990 1996	(A) (A)	Minnesota 24-21
2002	(A) (H)	Seattle 42-23 Seattle 48-23
2003 2004	(H) (H)	Minnesota 34-7 Seattle 27-23
2006	(A)	Minnesota 31-13
TAM		
Won Hom	P 18	Lost 20, Tied 0 -7, Away 13-13 Minnesota 9-3
1977 1978	(A)	Minnesota 9-3 Tampa Bay 16-10
	(H) (A) (H)	Minnesota 24-7
1979	(H) (A)	Tampa Bay 12-10 Minnesota 23-22
1980	(H)	Minnesota 23-22 Minnesota 38-30 Minnesota 21-10
1981	(A) (A)	Tampa Bay 21-10
1982	(A) (H) (H)	Tampa Bay 21-13 Minnesota 25-10 Minnesota 17-10
1982	(A)	Minnesota 19-16 (OT)
1984	(A) (H) (A)	Tampa Bay 17-12 Tampa Bay 35-21
1985	<u>\. /</u>	
	(H)	Minnesota 27-24 Minnesota 21 16
	(A) (H)	Minnesota 27-24 Minnesota 31-16 Minnesota 26-7
1985	(A)	Minnesota 19-16 (U1) Tampa Bay 17-12 Tampa Bay 35-21 Minnesota 27-24 Minnesota 31-16 Minnesota 26-7 Minnesota 23-10

1987 (H) 1988 (H) 1988 (H) 1989 (H) 1990 (H) 1990 (H) 1990 (H) 1990 (H) 1990 (H) 1991 (H) 1992 (H) 1993 (H) 1994 (A) 1995 (A) 1996 (A) 1997 (H) 1998 (H) 1999 (H) 1999 (H) 2000 (H) 2008 (A)	Minnesota 26-24 Minnesota 26-20 Minnesota 35-7 Minnesota 15-0 Tampa Bay 23-10 Minnesota 36-13 Tampa Bay 20-17 (0T) Tampa Bay 20-17 (0T) Minnesota 31-17 Tampa Bay 24-13 Minnesota 21-10 Tampa Bay 28-14 Minnesota 31-7 Tampa Bay 27-24 Minnesota 21-14
TENNES	
Won 7, L	ost 4, Tied 0
1300 (A)	Minnesota 51-10 Houston 20-16 Minnesota 34-14 Houston 23-10 Minnesota 38-7 Houston 17-13 Minnesota 28-16 Minnesota 22-317 (OT) Minnesota 42-24 Minnesota 20-3 Tennessee 30-17
WASHIN	IGTON
1972 (H) 1973 (H) 1975 (A) 1975 (A) 1976 (H) 1980 (A) 1980 (A) 1982 (A) 1982 (A) 1982 (A) 1982 (A) 1986 (A) 1987 (H) 1992 (H) 1992 (H) 1992 (H) 1992 (H) 1992 (H) 1992 (H) 1992 (H) 1986 (A) 2004 (A) 2004 (A) 2004 (A) 2006 (A) 2007 (H) 2007 (H) 200	Washington 31-30 Minnesota 35-20 Minnesota 39-14 Washington 21-7 Washington 21-7 Washington 44-38 (OT) Washington 44-38 (OT)

VIKINGS ALUMNI Players must be on active roster for one game to qualify

AAA

AAA	
 Abdullah, Husain, S, Washington St. Abrams, Bobby, LB, Michigan 	2008 1993-94
53 Ache, Steve, LB, SW Missouri	1993-94
72 Adams, Scott, G, Georgia	1991-93
85 Adams, Tom, WB, Minn,-Duluth	1962
7 Adams, Tony, QB, Utah State	1987
68 Addickes, John, C, Baylor 67 Alderman, Grady, T, Detroit	1989 1961-74
63 Alex, Keith, G, Texas A&M	1995
90 Alexander, Derrick, DE, Florida St.	1995-98
82 Alexander, Derrick, WR, Michigan	2002
57 Alexander, Rufus, LB, Oklahoma	2008
53 Alipate, Tuineau, LB, Washington St. 69 Allen, Jared, DE, Idaho State	1995 2008
25 Allen, Nate, DB, Texas Southern	1976-79
21 Allen, Terry, RB, Clemson	1991-94
84 Allison, Aundrae, WR, East Carolina	2007-08
 Andersen, Morten, K, Michigan St. Anderson, Alfred, RB, Baylor 	2004 1984-91
46 Anderson, Alfred, RB, Baylor 1 Anderson, Gary, K, Syracuse	1998-02
56 Anderson, Scott, C, Missouri	1974,1976
86 Angulo, Richard, TE, West. New Mex.	2003-05
53 Anno, Sam, LB, USC	1987-88
2 Araguz, Leo, P, Stephen F. Austin 69 Arbubakrr, Hasson, DE, Texas Tech	2003 1984
69 Arbubakrr, Hasson, DE, Texas Tech 79 Arrobio, Chuck, T, USC	1966
58 Ashley, Walker Lee, LB, Penn St. 19	983-88; '90
45 Athas, Pete, CB, Tennessee	1975
33 Avery, John, RB, Mississippi	2003
49 Ayanbadejo, Obafemi, FB, San Diego St B B B	. 1998-99
74 Badger, Brad, G, Stanford	2000-01
77/60 Baker, Al, DE, Colorado State	1988
 Baker, Rashad, S, Tennesseee Baker, Robert, WR, Auburn 	2006 2003
37 Baldwin, Randy, RB, Mississippi	1991
96 Ball, Jerry, DT, SMU	1997-99
96 Ball, Jerry, DT, SMU 85 Ballman, Gary, TE, Michigan St.	1973
30 Banks, Antonio, S, Virginia Tech	1998-00
92 Barker, Roy, DT, No. Carolina 1 33 Barnes, Bill, RB, Wake Forest	992-95, 00 1965-66
23 Barnes, Tomur, CB, North Texas	1996
23 Barnes, Tomur, CB, North Texas 42 Barnett, Harlon, S, Michigan St.	1995-96
32/38 Bass, Anthony, DB, Bethune-Cookma	
85 Bates, D'Wayne, WR, Northwestern	2002-03 1963
63 Battle, Jim, G, Southern Illinois 52 Bavaro, David, LB, Syracuse	1903
32 Bayless, Rick, RB, Iowa	1989
47 Baylor, Tim, S, Morgan State	1979-80
27 Beamon, Autry, S, East Texas St.	1975-76
87 Beasley, John, TE, California 63 Bebout Nick T Wyoming	1967-73 1980
63 Bebout, Nick, T, Wyoming 86 Bedsole, Hal, TE, USC	1964-66
33 Bell, Rick, RB, St. John's, (Minn.)	1983
78 Bennett, Barry, DE, Concordia	1988
12 Bennett, Barry S., P, Quachita Baptist 2 Bennett, Darren, P, no college	1974
2 Bennett, Darren, P, no college 23 Bennett, Michael, RB, Wisconsin	2004-05 2001-05
56/50 Bercich, Pete, LB, Notre Dame	1995-00
17 Berger, Mitch, P, Colorado	1996-01
87 Berrian, Bernard, WR, Fresno State	2008
17 Berry, Bob, QB, Oregon 1965 50 Berry, Ray, LB, Baylor	i-67; 73-76 1987-92
45/87/44 Berton, Sean, TE, North Carolina S	
21 Bess, Rufus, CB, So. Carolina St.	1982-87
85 Bethea, Ryan, WR, South Carolina	1988
55/54 Biekert, Greg, LB, Colorado 75/78 Birk, Matt, C, Harvard	2002-03 1998-08
73 Bishop, Bill, DT, North Texas St.	
12 Bishop, Keith, QB, Wheaton	1961
21 Blahak, Joe, CB, Nebraska 197	1987
	1987 4-75; 1977
68 Blair, Paul, T, Oklahoma State	1987
59 Blair, Matt, LB, Iowa State 68 Blair, Paul, T, Oklahoma State 18/84 Bland, Tony, WR, Florida A&M	1987 4-75; 1977 1974-85 1990 1996-98
18/84 Bland, Tony, WR, Florida A&M 20 Blue, Greg, S, Georgia	1987 4-75; 1977 1974-85 1990 1996-98 2006
18/84 Bland, Tony, WR, Florida A&M 20 Blue, Greg, S, Georgia 74 Bobo, Orlando, G, NE Louisiana	1987 4-75; 1977 1974-85 1990 1996-98 2006 1997-98
18/84 Bland, Tony, WR, Florida A&M 20 Blue, Greg, S, Georgia 74 Bobo, Orlando, G, NE Louisiana 92/96 Boireau, Michael, DE, Miami (FL)	1987 4-75; 1977 1974-85 1990 1996-98 2006 1997-98 2000
18/84 Bland, Tony, WR, Florida A&M 20 Blue, Greg, S, Georgia 74 Bobo, Orlando, G, NE Louisiana 92/96 Boireau, Michael, DE, Miami (FL) 66 Bolin, Bokie, G, Mississippi 9 Bollinger, Brooks, QB, Wisconsin	1987 4-75; 1977 1974-85 1990 1996-98 2006 1997-98
 Ya Bland, Tony, WR, Florida A&M Blue, Greg, S, Georgia Bobo, Orlando, G, NE Louisiana 92/96 Boireau, Michael, DE, Miami (FL) 66 Bolin, Bookie, G, Mississippi 9 Bollinger, Brooks, OB, Wisconsin 60 Bolston, Conrad, DT, Maryland 	1987 4-75; 1977 1974-85 1990 1996-98 2006 1997-98 2000 1968-69 2006-07 2007
 Biand, Tony, WR, Florida A&M Bluen, Gre, S. Georgia Bue, Gre, S. Georgia Bobo, Orlando, G, NE Louisiana 92/96 Boireau, Michael, DE, Miami (FL) 96 Boilin, Bockie, G, Mississippi 9 Boilinger, Brooks, OB, Wisconsin 60 Bolston, Conrad, DT, Maryland 13 Bono, Steve, OB, UCLA 	1987 4-75; 1977 1974-85 1990 1996-98 2006 1997-98 2000 1968-69 2006-07 2007 1985-86
 Ya Bland, Tony, WR, Florida A&M Blue, Greg, S, Georgia Bobo, Orlando, G, NE Louisiana 92/96 Boireau, Michael, DE, Miami (FL) 66 Bolin, Bookie, G, Mississippi 9 Bollinger, Brooks, OB, Wisconsin 60 Bolston, Conrad, DT, Maryland 	1987 4-75; 1977 1974-85 1990 1996-98 2006 1997-98 2000 1968-69 2006-07 2007

 Booty, John David, QB, USC Bouman, Todd, QB, St, Cloud State 1 	
0 Deumon Tedd OD Ct Olaud Clate 1	2008
8 Bouman, Todd, QB, St. Cloud State 1	997-02
61 Bowie, Larry, G, Purdue	1962-68
62 Boyd, Brent, G, UCLA	1980-86
36 Boyd, Malik, CB, Southern	1994
80 Boylan, Jim, WR, Washington St.	1963
26 Bradford, Ronnie, S, Colorado	2002
50 Brady, Jeff, LB, Kentucky	
	1995-97
61 Bramlett, Don, DT, Carson-Newman	1987
53 Braxton, David, LB, Wake Forest	1989-90
75 Breitenstein, Bob, T, Tulsa	1967
42 Brewer, Jack, S, Minnesota	2002-03
4 Brien, Doug, K, California	2002
43/54 Briggs, Greg, S, Texas Southern 84 Brim, James, WR, Wake Forest	1997-98
84 Brim, James, WR, Wake Forest	1987
44 Brim, Michael, CB, Virginia Union	1989-90
6 Brister, Bubby, QB, NE Louisiana	2000
28 Britt, Charlie, S, Georgia	1964
91 Bromell, Lorenzo, DE, Clemson	2002
30 Brown, Bill, RB, Illinois	
	1962-74
22 Brown, Ivory Lee, RB, Ark Pine Bluf	
80 Brown, Larry, WR, Mankato State	1987
86 Brown, Norris, TE, Georgia 33 Brown, Ralph, CB, Nebraska	1983
33 Brown, Ralph, CB, Nebraska	2004-05
52 Brown, Richard, LB, San Diego St.	1994-96
89 Brown, Robert, TE, Alcorn A&M	1971
23 Brown, Ted, RB, North Carolina St.	1979-86
24 Brown, Terry, S, Oklahoma St.	1972-75
47 Browner, Joey, S, USC	1983-91
82 Bruer, Bob, TE, Mankato State	1980-84
24 Brune, Larry, S, Rice	1980
13 Bruno, Dave, P, Moraine Valley	1987
20 Bryant, Bobby, CB, South Carolina	1967-80
94 Bryant, Tim, LB, So. Mississippi	1987
74 Buetow, Bart, T, Minnesota	1976-77
75 Bundra, Mike, DT, USC	1964
91 Burrough, John, DE, Wyoming	1999-00
71 Burton, Derek, T, Oklahoma St.	1987
81 Burleson, Nate, WR, Nevada	2003-05
22 Butler, Billy, S/RB, TennChattanooga	
31 Butler, Duane, S, Illinois State	1997-98
66 Byers, Ken, G, Cincinnati	1964-66
	1504-00
	1001
53 Caesar, Ivan, LB, Boston College	1991
23 Caleb, Jamie, RB, Grambling	1961
23 Calland, Lee, CB, Louisville	1963-65
55 Campbell, John, LB, Minnesota	1963-64
16 Campbell, Kelly, WR, Georgia Tech	2002-04
17 Cappleman, Bill, QB, Florida St.	1970
65 Carman, Jon, T, Georgia Tech	2002
40 Carpenter, Preston, TE, Arkansas	
36 Carpenter, Ron, S, Miami (Ohio)	1966
	1966 1993
	1993
	1993 1985
81 Carter, Anthony, WR, Michigan	1993 1985 1985-93
81 Carter, Anthony, WR, Michigan	1993 1985 1985-93 1990-01
 81 Carter, Anthony, WR, Michigan 80 Carter, Cris, WR, Ohio State 21 Carter, Dale, CB, Tennessee 	1993 1985 1985-93 1990-01 2001
81 Carter, Anthony, WR, Michigan 80 Carter, Cris, WR, Ohio State 21 Carter, Dale, CB, Tennessee 11 Carter, Jason, WR, Texas A&M	1993 1985 1985-93 1990-01 2001 2006
81 Carter, Anthony, WR, Michigan 80 Carter, Cris, WR, Ohio State 21 Carter, Dale, CB, Tennessee 11 Carter, Jason, WR, Texas A&M 22/37 Carter, Tyrone, S, Minnesota	1993 1985 1985-93 1990-01 2001 2006 2000-01
81 Carter, Anthony, WR, Michigan 80 Carter, Cris, WR, Ohio State 21 Carter, Dale, CB, Tennessee 11 Carter, Jason, WR, Texas A&M 22/37 Carter, Tyrone, S, Minnesota 56 Carson, Malcolm, G, Tenn-Chatt.	1993 1985-93 1985-93 1990-01 2001 2006 2000-01 1984
81 Carter, Anthony, WR, Michigan 80 Carter, Cris, WR, Ohio State 21 Carter, Dale, CB, Tennessee 11 Carter, Jacon, WR, Texas A&M 22/37 Carter, Tyrone, S, Minnesota 56 Carson, Malcolm, G, Tenn-Chatt. 44 Casper, Dave, TE, Notre Dame	1993 1985 1985-93 1990-01 2001 2006 2000-01
81 Carter, Anthony, WR, Michigan 80 Carter, Cris, WR, Ohio State 21 Carter, Dale, CB, Tennessee 11 Carter, Jacon, WR, Texas A&M 22/37 Carter, Tyrone, S, Minnesota 56 Carson, Malcolm, G, Tenn-Chatt. 44 Casper, Dave, TE, Notre Dame	1993 1985-93 1985-93 1990-01 2001 2006 2000-01 1984
81 Carter, Anthony, WR, Michigan 80 Carter, Cris, WR, Ohio State 21 Carter, Dale, CB, Tennessee 11 Carter, Jacon, WR, Texas A&M 22/37 Carter, Tyrone, S, Minnesota 56 Carson, Malcolm, G, Tenn-Chatt. 44 Casper, Dave, TE, Notre Dame	1993 1985 1985-93 1990-01 2001 2006 2000-01 1984 1983 2000-02
81 Carter, Anthony, WR, Michigan 80 Carter, Cris, WR, Ohio State 21 Carter, Daie, CB, Tennessee 21 Carter, Jason, WR, Texas A&M 22/37 Carter, Tyrone, S, Minnesota 56 Carson, Matolm, G, Tenn-Chatt. 44 Casper, Dave, TE, Notre Dame 48/89 Cercone, Matt, TE, Arizona St. 87 Chamberlain, Byron, TE, Wayne St.	1993 1985 1985-93 1990-01 2001 2006 2000-01 1984 1983 2000-02 2001-02
81 Carter, Anthony, WR, Michigan 80 Carter, Cris, WR, Ohio State 21 Carter, Dale, CB, Tennessee 11 Carter, Jason, WR, Texas A&M 22/37 Carter, Tyrone, S, Minnesota 56 Carson, Matolm, G, Tenn-Chatt. 44 Casper, Dave, TE, Notre Dame 48/89 Cercone, Matt, TE, Arizona St. 87 Chamberlain, Byron, TE, Wayne St. 23/34 Chapman, Doug, RB, Marshall	1993 1985 1985-93 1990-01 2006 2000-01 1984 1983 2000-02 2001-02 2001-02 2000-03
81 Carter, Anthony, WR, Michigan 80 Carter, Cris, WR, Ohio State 21 Carter, Dale, CB, Tennessee 11 Carter, Jason, WR, Texas A&M 22/37 Carter, Tyrone, S, Minnesota 56 Carson, Malcolim, G, Tenn-Chatt. 44 Casper, Dave, TE, Notre Dame 48/89 Cercone, Math. TE, Arizona St. 87 Chamberlain, Byron, TE, Wayne St. 23/34 Chapman, Doug, RB, Marshall 25 Charles, John, S, Purdue	1993 1985 1985-93 1990-01 2006 2000-01 1984 1983 2000-02 2001-02 2001-02 2000-03 1970
81 Carter, Anthony, WR, Michigan 80 Carter, Cris, WR, Ohio State 21 Carter, Daie, CB, Tennessee 11 Carter, Jason, WR, Texas A&M 22/37 Carter, Tyrone, S, Minnesota 56 Carson, Matcolm, G, Tenn-Chatt. 44 Casper, Dave, TE, Notre Dame 48/89 Cercone, Matt, TE, Arizona St. 87 Chamberlain, Byron, TE, Wayne St. 23/34 Chapman, Doug, RB, Marshall 25 Charles, John, S, Purdue 21 Chavous, Corey, S/CB, Vanderbilt	1993 1985-93 1990-01 2001 2006 2000-01 1984 1983 2000-02 2000-02 2000-03 1970 2002-05
81 Carter, Anthony, WR, Michigan 80 Carter, Cris, WR, Ohio State 21 Carter, Dake, CB, Tennessee 11 Carter, Jason, WR, Texas A&M 22/37 Carter, Tyrone, S, Minnesota 56 Carson, Matolom, G, Tenn-Chatt. 44 Casper, Dave, TE, Notre Dame 48/89 Cercone, Matt, TE, Arizona St. 87 Chamberlain, Byron, TE, Wayne St. 23/34 Chapman, Doug, RB, Marshall 25 Charles, John, S, Purdue 21 Chavous, Corey, S/CB, Vanderbilt 16 Chealander, Hal, OB, Mississippi St.	1993 1985 1985-93 1990-01 2006 2000-01 1984 1983 2000-02 2001-02 2001-02 2000-03 1970 2002-05 1974
 Carter, Anfhony, WR, Michigan Carter, Cris, WR, Ohio State Carter, Dale, CB, Tennessee Carter, Jasco, WR, Texas A&M 22/37 Carter, Tyrone, S, Minnesota Carter, Jascon, WR, Texas A&M 2800 Carter, Tyrone, S, Minnesota Casper, Dave, TE, Notre Dame 4809 Cercone, Matl. TE, Arizona St. Chamberlain, Byron, TE, Wayne St. 23/34 Chapman, Doug, RB, Marshall Charlous, Corey, SYCB, Vanderbilt Chealander, Hal, QB, Mississippi St. Chinstopherson, Jim, KLB, Concordia 	1993 1985-93 1990-01 2000- 2000-01 1984 1983 2000-02 2001-02 2000-03 1970 2002-05 1974
 Carter, Anthony, WR, Michigan Carter, Cris, WR, Ohio State Carter, Daie, CB, Tennessee Carter, Jae, CB, Tennessee Carter, Jae, CB, Tennessee Carter, Jacke, CB, Tennessee Carson, Malcolin, G, Florn-Chatt. Casper, Dave, TE, Notre Dame 48/89 Cercone, Matt, TE, Arizona SL. Chamberlin, Byron, TE, Wayne SL. Carles, John, S, Purdue Charles, John, S, Purdue Christopherson, Jim, KLB, Concordia Christopherson, Jim, KLP, Concordia Christopherson, Jim, KLP, Concordia Christopherson, Jim, KLP, Concordia Christopherson, Jim, KLP, Concordia Christopherson, Jim, KLB, Concordia 	1993 1985 1985-93 1990-01 2001 2000-01 1984 2000-02 2000-03 2000-03 1970 2002-05 1974 1 1962 1993-99
81 Carter, Anthony, WR, Michigan 80 Carter, Cris, WR, Ohio State 21 Carter, Dale, CB, Tennessee 11 Carter, Jason, WR, Texas A&M 22/37 Carter, Tyrone, S, Minnesota 56 Carson, Matolm, G, Tenn-Chatt. 44 Casper, Dave, TE, Notre Dame 48/89 Oeroone, Matt, TE, Arizona St. 87 Chamberlain, Byron, TE, Wayne St. 23/34 Chapman, Doug, RB, Marshall 25 Charles, John, S, Purdue 21 Chavous, Corcey, S/CB, Vanderbilt 16 Chealander, Hal, OB, Mississippi St. 36 Christopherson, Jim, KLB, Concordis 22 Christy, Jeff, C, Pittsburgh 50 Chukwurah, Patrick, LB/CE, Wyoming	1993 1985 1985-93 1990-01 2000 2000-02 2000-02 2000-02 2000-02 2000-03 1983 1970 2002-05 1974 1962 1993-99 2001-02
81 Carter, Anthony, WR, Michigan 80 Carter, Cris, WR, Ohio State 21 Carter, Dale, CB, Tennessee 21 Carter, Jace, CB, Tennessee 22/37 Carter, Jyrone, S, Minnesota 56 Carson, Malcolm, G, Tenn-Chatt. 44 Casper, Dave, TE, Notre Dame 48/89 Cercone, Matt, TE, Arizona St. 87 Chamberlain, Byron, TE, Wayne St. 23/34 Chapman, Doug, RB, Marshall 25 Charles, John, S, Purdue 21 Chavous, Corey, S/CB, Vanderbilt 16 Chealander, Hal, OB, Mississippi St. 6 Christopherson, Jim, KLB, Concordis 20 Chulwurah, Patrick, LB/DE, Wyoming 50/54 Curciu, Winny, LB, Boston College	1993 1985-33 1990-01 2000 2000-01 1984 1983 2000-02 2000-02 2000-03 1970 2002-05 1974 1962 1993-99 2001-02 2007-08
 81 Carter, Anthony, WR, Michigan 80 Carter, Cris, WR, Ohio State 21 Carter, Daie, CB, Tennessee 21 Carter, Jae, CB, Tennessee 21 Carter, Jae, CB, Tennessee 21 Carter, Jack, CB, Tennessee 21 Carter, Jack, Malcolm, G, Tenn-Chatt. 44 Casper, Dave, TE, Notre Dame 48/89 Cercone, Matt, TE, Arizona St. 23 Charbert, Byton, SP, Wane St. 23 Charbert, Jack, Byton, SP, Wane St. 23 Charbert, Jack, Byton, SP, Wanderbilt 16 Chealander, Hal, OB, Mississippi St. 26 Christopherson, Jim, KLB, Concordia 20 Charboy, Jeff, C, Pittsburgh 50 Chukwurah, Patrick, LB/OE, Wyoming 50 Chail, P, Tennessee 	1993 1985 1985-93 1990-01 2001 2000-01 1984 1983 2000-02 2000-03 1970 2002-05 1974 1982 1993-99 2001-02 2007-02 1993-99 2001-02
 Carter, Anthony, WR, Michigan Carter, Die, KB, Ohio State Carter, Jaeo, CB, Tennessee Carter, Jaeo, WR, Ohio State Carter, Jaeo, WR, Texas A&M Charberlain, Byron, TE, Wayne St. Carlson, Malt, TE, Arizona St. Charberlain, Byron, TE, Wayne St. Carlson, Jon, S, Purdue Chavous, Corey, SCB, Vanderbilt Charlson, Jain, KLB, Concordia Christy, Jeff, C, Pritsburgh Christy, Jeff, C, Pittsburgh Christy, Jeff, C, Pittsburgh Christy, Jeff, C, Pittsburgh Christy, Jeff, C, Pittsburgh Chalvon, Artick, LSOE, Wyoning Schalborn, Christ, J, Byts 	1993 1985 1985-93 1990-01 2006 2000-01 1984 1983 2000-02 2001-02 2000-03 1970 2002-05 1974 1962 1993-99 2001-02 2007-08 1975-77 2003-04
 Carter, Anthony, WR, Michigan Carter, Cris, WR, Ohio State Carter, Dake, CB, Tennessee Carter, Jaek, CB, Tennessee Carter, Jaek, CB, Tennessee Carter, Jaek, CB, Tennessee Carter, Jakolom, G, Fenn-Chatt. Casper, Dave, TE, Notre Dame 48/89 Cercone, Matt, TE, Arizona St. Chamberdin, Byron, FL, Wayne St. 23/34 Chapman, Doug, RB, Marshall Chealander, Hal, OB, Mississippi St. Christopherson, Jim, KLE, Concordis Christopherson, Jim, KLE, Concordis Christopherson, Jim, KLE, Concordis Christopherson, Jim, KLE, Concordis Christopherson, Jim, KLB, Concordis Christopherson, Jim, KLB, Concordis Christopherson, Jim, KLB, Oston College Clabo, Nei, P, Tennessee Clabo, Nei, P, Tennessee Claborne, Chris, LB, USC Clark, Sues, RB, Arkanasa 	1993 1985 1985-93 1990-01 2001 2000-01 1984 1983 2000-02 2000-03 1970 2002-05 1974 1982 1993-99 2001-02 2007-02 1993-99 2001-02
 81 Carter, Anthony, WR, Michigan 80 Carter, Cris, WR, Ohio State 21 Carter, Daie, CB, Tennessee 21 Carter, Jae, CB, Tennessee 21 Carter, Jae, CB, Tennessee 21 Carter, Jae, Minnesota 26 Carson, Matolom, G, Tenn-Chatt. 44 Casper, Dave, TE, Notre Dame 48/89 Cercone, Matt, TE, Arizona St. 87 Chamberlain, Byron, TE, Wayne St. 23/24 Chapman, Doug, RB, Marshall 25 Charles, John, S, Purdue 21 Chavous, Corey, S/CB, Vanderbilt 16 Chealander, Hal, DB, Mississippi St. 26 Christopherson, Jim, KLB, Concordia 26 Choixy, Jeff, C, Pittsburgh 50 Chukwurah, Patrick, LB/0E, Wyoming 50 Claiborme, Chris, LB, USC 31 Clark, Jesse, RB, Arkansas 89 Clark, Kenny, WR, Central Florida 	1993 1985 1985-93 1990-01 2006 2000-01 1984 1983 2000-02 2001-02 2000-03 1970 2002-05 1974 1962 1993-99 2001-02 2007-08 1975-77 2003-04
 Carter, Anthony, WR, Michigan Carter, Cris, WR, Ohio State Carter, Dake, CB, Tennessee Carter, Jaek, CB, Tennessee Carter, Jaek, CB, Tennessee Carter, Jaek, CB, Tennessee Carter, Jakolom, G, Fenn-Chatt. Casper, Dave, TE, Notre Dame 48/89 Cercone, Matt, TE, Arizona St. Chamberdin, Byron, FL, Wayne St. 23/34 Chapman, Doug, RB, Marshall Chealander, Hal, OB, Mississippi St. Christopherson, Jim, KLE, Concordis Christopherson, Jim, KLE, Concordis Christopherson, Jim, KLE, Concordis Christopherson, Jim, KLE, Concordis Christopherson, Jim, KLB, Concordis Christopherson, Jim, KLB, Concordis Christopherson, Jim, KLB, Oston College Clabo, Nei, P, Tennessee Clabo, Nei, P, Tennessee Claborne, Chris, LB, USC Clark, Sues, RB, Arkanasa 	1993 1985 1985-93 1990-01 2000 2000-01 1984 1983 2000-02 2000-03 2000-03 2000-03 1970 2002-05 1974 1962 1993-99 2001-02 2007-08 1975-77 2003-04 1985-90
 Carter, Anthony, WR, Michigan Carter, Die, KB, Ohio State Carter, Die, CB, Tennessee Carter, Jaeo, CB, Tennessee Carter, Jaeo, WR, Pohio State Carter, Jaeo, WR, Texas A&M 22/37 Carter, Tyrone, S, Minnesota Carter, Jaeo, MR, Te, Arizona St. Chamberlain, Byron, TE, Wayne St. 23/34 Chapman, Doug, RB, Marshall Charbon, S, Purdue Chavous, Corey, S/CB, Vanderbilt Chealander, Hal, QB, Mississippi St. Christy Jeff, C, Pittsburgh Christy, Jeff, C, Pittsburgh Clabo, Neil, P, Tennessee Clabo, Neil, Chris, L, BUSC Clark, Kenny, WR, Central Florida Clark, Kenn, DT, Syracuse 	1993 1985 1985-93 1990-01 2006 2000-01 1984 1983 2000-02 2001-02 2000-03 1970 2002-05 1974 1982-99 2001-02 2007-08 1983-99 2001-02 2007-08 1985-99 2001-02 2007-08
 Carter, Anthony, WR, Michigan Carter, Cris, WR, Ohio State Carter, Jake, CB, Tennessee Carter, Jake, CB, Tennessee Carter, Jake, CB, Tennessee Carter, Jakolom, G, Fenn-Chatt. Casper, Dave, TE, Notre Dame 48/89 Cercone, Matt, TE, Arizona St. Chamberdin, Byron, TE, Wayne St. 23/34 Chapman, Doug, RB, Marshall Chamberdin, Byron, TE, Wayne St. Charberdin, Byron, TE, Wayne St. Charberson, Jim, KLE, Concordia Christopherson, Jim, KLE, Concordia Christopherson, Jim, KLE, Concordia Christopherson, Jim, KLB, Rotton College Claborne, Chris, LB, USC Clark, Kenn, WR, Central Florida Clarke, Ken, OT, Syracuse 	1993 1985- 1985-93 1990-01 2001 2000-01 1984 1983 2000-02 2000-03 1970- 2002-05 1974- 1993-99 2001-02 2007-08 1975-77 2003-04 1985-90 2007-08
 81 Carter, Anthony, WR, Michigan 80 Carter, Cris, WR, Ohio State 21 Carter, Jake, CB, Tennessee 21 Carter, Jake, CB, Tennessee 21 Carter, Jake, CB, Tennessee 2137 Carter, Tyrone, S, Minnesota 25 Carson, Matolim, G, Fenn-Chatt. 44 Casper, Dave, TE, Notre Dame 48/89 Cercone, Matt, TE, Arizona St. 87 Chamberlain, Byron, TE, Wayne St. 23/34 Chapman, Doug, RB, Marshall 25 Charles, John, S, Purdue 21 Chavous, Corey, S/CB, Vanderbilt 16 Chealander, Hal, OB, Mississippi St. 26 Christy, Jeff, C, Pittsburgh 20 Clativerson, Jim, KLB, Coolegie 21 Clavous, RB, Marsasa 20 Clark, Kenny, WR, Central Florida 71 Clarke, Ken, DT, Syracuse 21 Clarko, Sura 22 Claton, Nura, CB, Setta 23 Clark, Jesse, RB, Arkanasa 29 Clarke, Ken, DL, Syracuse 21 Clarko, Charl, DLE, California 21 Carkon, Duane, DE, California 21 Carkon, EL, KLSC 	1993 1985 1985-93 1990-01 2000-01 2000-02 2000-02 2000-02 2000-03 1970 2002-05 1993-99 2001-02 2007-08 1993-99 2001-02 2007-08 1993-99 2001-02 2007-08 1993-99 2001-02 2003-04 1989-91 1968-91 1966-39 1996-99
 81 Carter, Anthony, WR, Michigan 80 Carter, Cris, WR, Ohio State 21 Carter, Jake, CB, Tennessee 21 Carter, Jake, CB, Tennessee 21 Carter, Jake, CB, Tennessee 2137 Carter, Tyrone, S, Minnesota 25 Carson, Matolim, G, Fenn-Chatt. 44 Casper, Dave, TE, Notre Dame 48/89 Cercone, Matt, TE, Arizona St. 87 Chamberlain, Byron, TE, Wayne St. 23/34 Chapman, Doug, RB, Marshall 25 Charles, John, S, Purdue 21 Chavous, Corey, S/CB, Vanderbilt 16 Chealander, Hal, OB, Mississippi St. 26 Christy, Jeff, C, Pittsburgh 20 Clativerson, Jim, KLB, Coolegie 21 Clavous, RB, Marsasa 20 Clark, Kenny, WR, Central Florida 71 Clarke, Ken, DT, Syracuse 21 Clarko, Sura 22 Claton, Nura, CB, Setta 23 Clark, Jesse, RB, Arkanasa 29 Clarke, Ken, DL, Syracuse 21 Clarko, Charl, DLE, California 21 Carkon, Duane, DE, California 21 Carkon, EL, KLSC 	1993 1985- 1985-93 1990-01 2001 2000-01 1984 2000-02 2000-02 2000-02 2000-02 2000-03 1970 2002-05 1974 1993-99 2001-02 2007-08 1993-99 2001-02 2007-08 1983-99 2001-02 2003-04 1989-99 1980 1980
 81 Carter, Anthony, WR, Michigan 80 Carter, Cris, WR, Ohio State 21 Carter, Jack, CB, Tennessee 21 Carter, Jack, CB, Tennessee 21 Carter, Jack, CB, Tennessee 2137 Carter, Tyrone, S, Minnesota 26 Carson, Matolomi, G, Tenn-Chatt. 44 Casper, Dave, TE, Notre Dame 48/89 Cercone, Matt, TE, Arizona SI. 87 Chamberlain, Byron, TE, Wayne SI. 23/34 Chapman, Doug, RB, Marshall 25 Charles, John, S, Purdue 21 Chavous, Corey, S/CB, Vanderbilt 16 Chealander, Hal, OB, Mississippi St. 26 Christy, Jeff, C, Pittsburgh 50 Chukwurah, Patrick, L8/0E, Wyoming 50 Claborne, Chris, LB, USC 32 Clark, Jesse, RB, Arkansas 89 Clark, Kenny, UR, Central Florida 11 Clarke, Ken, DT, Syracuse 12 Clabo, Nuan, Daue, DE, California 26 Cobb, Marvin, S, USC 32 Chohen JD, Erass 	1993 1985 1985-93 2006 2000-01 1984 1983 2000-02 2000-02 2000-03 1970 2002-05 1974 1962 1993-99 2001-02 2007-05 1975-77 2003-04 1985-90 2002-05 1989-99 1980 1986
 Carter, Anthony, WR, Michigan Carter, Daie, CB, Tennessee Carter, Jason, WR, Texas A&M Charbertain, Byron, TE, Wayne St. Cartary, Jason, MAI, TE, Arizona St. Charbertain, Byron, TE, Wayne St. Cartary, Jong, S., Byrdheit Charbous, Corey, S/CB, Vanderbilt Charbours, Jim, K/LB, Concordia Christy, Jeff, C, Pritsburgh Chriskurg, Patrick, LB/OE, Wyoming SC Claiborn, Artick, LS/DE, Wyoming Claiborn, Artick, LS/DE, Wyoming Clark, Jesse, RB, Arkansas Clark, Lenn, WR, Cartlar Horida Clarke, Lenn, WR, SC Clemons, Duane, DE, California Cobb, Marvin, S, USC Cobb, Marvin, S, USC Cobb, Marvin, S, USC Cobb, Marvin, S, Markansas St. 	1993 1985-93 1985-93 1990-01 2001 2000-01 1984 1983 2000-02 2001-02 2000-03 1970 2002-05 1970-2002-05 1970-2002-05 1975-77 2003-04 1989-90 2007-08 1975-77 2003-04 1989-91 1963-99 1980 1984 1984
 Carter, Anthony, WR, Michigan Carter, Die, WR, Min State Carter, Die, CB, Tennessee Carter, Jae, CB, Tennessee Carter, Jae, CB, Tennessee Carter, Jae, CB, Tennessee Carter, Jakolom, G, Tenn-Chatt. Caster, Jakolom, G, Tenn-Chatt. Caster, Jakolom, G, Tenn-Chatt. Caster, Jakolom, G, Tenn-Chatt. Charbertain, Byron, TE, Wayne St. Cardon, Matt, TE, Arizona St. Chamberlain, Byron, TE, Wayne St. Charber, John, S, Purdue Charber, John, S, Purdue Charberson, Jim, KLE, Concordis Christy, Jeff, C, Pritsburgh Chukwurah, Patrick, LB/DE, Wyoning Stof-K Unciru, Winny, LB, Boston College Clabo, Neil, P, Tennessee Clabo, Neil, P, Tennessee Clabo, Neil, P, Tennessee Clabo, Neil, P, Central Fordia Clark, Kenn, UNR, Central Fordia Clark, Ken, DT, Syracues Clark, Leon, UWR, USC Cobb, Robert, DE, Evaas Cobb, Robert, DE, Evaas Cobb, Robert, DE, Texas Cole, Clin, DT, Jowa 	1993 1985- 1985-93 1990-01 2001 2000-01 1984 1983 2000-02 2000-03 2000-02 2000-03 2002-05 1974 1993-99 2001-02 2007-08 1975-77 2003-04 1989-90 2003-04 1989-90 1963 1996-99 1980 1984 1984 1984 2003
 Carter, Anthony, WR, Michigan Carter, Dis, WR, Ohio State Carter, Jake, CB, Tennessee Carter, Jake, CB, Tennessee Carter, Jake, CB, Tennessee Carter, Jake, CB, Tennessee Carter, Jakolm, G, Fenn-Chatt. Casper, Dave, TE, Notre Dame 48/89 Cercone, Matt, TE, Arizona St. Chamberlain, Byron, TE, Wayne St. 23/34 Chapman, Doug, RB, Marshall Charberdserson, Jim, KLB, Concordia Christopherson, Jim, KLB, Concordia Clark, Venny, WR, Central Florida Clarke, Ken, DT, Syracuse Clarke, Ken, DL, Syracuse Clarke, Ken, DL, Syracuse Clarkob, Mavin, S, USG Cobb, Robert, DE, California Cobb, Mavin, AJ, CB, Tennessee St. 	1993 1985 1985-93 1990-01 2001 2000-01 1984 1983 2000-02 2000-03 1970 2002-05 1974 1974 1974 1974 1974 1974 1974 1974
 Carter, Anthony, WR, Michigan Carter, Die, WR, Min State Carter, Die, CB, Tennessee Carter, Jae, CB, Tennessee Carter, Jae, CB, Tennessee Carter, Jae, CB, Tennessee Carter, Jakolom, G, Tenn-Chatt. Caster, Jakolom, G, Tenn-Chatt. Caster, Jakolom, G, Tenn-Chatt. Caster, Jakolom, G, Tenn-Chatt. Charbertain, Byron, TE, Wayne St. Cardon, Matt, TE, Arizona St. Chamberlain, Byron, TE, Wayne St. Charber, John, S, Purdue Charber, John, S, Purdue Charberson, Jim, KLE, Concordis Christy, Jeff, C, Pritsburgh Chukwurah, Patrick, LB/DE, Wyoning Stof-K Unciru, Winny, LB, Boston College Clabo, Neil, P, Tennessee Clabo, Neil, P, Tennessee Clabo, Neil, P, Tennessee Clabo, Neil, P, Central Fordia Clark, Kenn, UNR, Central Fordia Clark, Ken, DT, Syracues Clark, Leon, UWR, USC Cobb, Robert, DE, Evaas Cobb, Robert, DE, Evaas Cobb, Robert, DE, Texas Cole, Clin, DT, Jowa 	1993 1985- 1985-93 1990-01 2001 2000-01 1984 1983 2000-02 2000-03 2000-02 2000-03 2002-05 1974 1993-99 2001-02 2007-08 1975-77 2003-04 1989-90 2003-04 1989-90 1963 1996-99 1980 1984 1984 1984 2003

8 Coleman, Greg, P, Florida A&M	1978-87
99/93 Colinet Stalin DF Boston College 199	7-99. '01
65 Collins, Calvin, G, Texas A&M	2001
84 Collins, Dwight, WR, Pittsburgh	1984
59 Collins, Fabray, LB, So. Illinois	1987
43 Colter, Jeff, CB, Kansas	1984
63 Conaty, Billy, C, Virginia Tech	2004
62 Cook, Rvan, T. New Mexico	2006-08
20 Cooks, Kerry, S, Iowa	1998
87 Cooper, Adrian, TE, Oklahoma	1994-95
50 Cooper, Marquis, LB, Washington	2006
63 Cornish, Frank, C, UCLA	1994
1 Cortez, Jose, K, Oregon State	2003-04
95 Council, Keith, DE, Hampton	1999
55 Cowart, Sam, LB, Florida State	2005
14 Cox, Fred, K, Pittsburgh	1963-77
33 Craig, Roger, RB, Nebraska	1992-93
04 Creis Cheve TE Nerthweetern	1974-78
04 Graig, Steve, IE, NOTTIWestern	
84 Craig, Steve, TE, Northwestern 73 Crawford, Brian, T, Western Oregon 52 Crockett, Henri, LB, Florida State	2001
52 Crockett, Henri, LB, Florida State	2002-03
87 Crumpler, Carlester, TE, E. Carolina 77 Culpepper, Brad, DT, Florida	1999
77 Culpepper, Brad, DT, Florida	1992-93
12/11 Culpepper, Daunte, QB, Central Florida	
71 Culpepper, Ed, DT, Alabama	1961
89 Cunningham, Doug, WR, Rice	1979
7 Cunningham, Randall, QB, UNLV 67 Cunningham, Rick, T, Texas A&M	1997-99
67 Cunningham, Rick, T, Texas A&M	1995
15 Cuozzo, Gary, QB, Virginia	1968-71
49 Curtis, Travis, S, West Virginia	1989
<u>D D D</u>	1000
	1002.04
	1992-94
84 Dale, Carroll, WR, Virginia Tech	1973
50 Dalton, Antico, LB, Hampton	1999
63 Daniels, Brian, G, Colorado	2007
69 Daniels, LeShun, G, Ohio State	1997
	1977-83
32/25 Darden, Tony, CB, Texas Tech	1998
82 Daugherty, Ron, WR, Northeastern	1987
02 Daugielly, noil, wh, while asien	
34 Davis, Brian, CB, Nebraska	1994
71 Davis, Doug, T, Kentucky	1966-72
5 Davis, Greg, K, The Citadel	1997
63 Davis, Isaac, G, Arkansas	1998
86 Davis, John, TE, Emporia St.	0000
	2000
	2000
17/86 Davis, Nick, WR, Wisconsin	2002-03
17/86 Davis, Nick, WR, Wisconsin 58/50 Davis, Rod, LB, Southern Miss.	2002-03 2004-06
17/86 Davis, Nick, WR, Wisconsin 58/50 Davis, Rod, LB, Southern Miss. 4 Dawson, Dale, K, E. Kentucky	2002-03 2004-06 1987
17/86 Davis, Nick, WR, Wisconsin 58/50 Davis, Rod, LB, Southern Miss. 4 Dawson, Dale, K, E. Kentucky 86 Dawson, Rhett, WR, Florida St.	2002-03 2004-06
17/86 Davis, Nick, WR, Wisconsin 58/50 Davis, Rod, LB, Southern Miss. 4 Dawson, Dale, K, E. Kentucky	2002-03 2004-06 1987
17/86 Davis, Nick, WR, Wisconsin 58/50 Davis, Rod, LB, Southern Miss. 4 Dawson, Dale, K, E. Kentucky 86 Dawson, Rhett, WR, Horida St. 24 Dean, Ted, S, Wichita	2002-03 2004-06 1987 1973
17/86 Davis, Nick, WR, Wisconsin 58/50 Davis, Rod, LB, Southern Miss. 4 Dawson, Dale, K, E. Kentucky 86 Dawson, Rhett, WR, Florida St. 24 Dean, Ted, S, Wichita 55 Del Rio, Jack, LB, USC	2002-03 2004-06 1987 1973 1964 1992-95
17/86 Davis, Nick, WR, Wisconsin 58/50 Davis, Rod, LB, Southern Miss. 4 Davson, Dale, K. E. Kentucky 86 Davson, Rhett, WR, Florida St. 24 Dean, Ted, S, Wichita 55 Del Rio, Jack, LB, USC 89 Delaney, Jarrod, WR, TCU	2002-03 2004-06 1987 1973 1964 1992-95 1989
17/86 Davis, Nick, WR, Wisconsin 58/50 Davis, Rod, LB, Southern Miss. 4 Dawson, Dale, K, E: Kentucky 86 Dawson, Rhett, WR, Florida St. 24 Dean, Ted, S, Wichita 55 Del Rio, Jack, LB, USC 89 Delaney, Jarrod, WR, TCU 85 DeLong, Greg, TE, North Carolina	2002-03 2004-06 1987 1973 1964 1992-95 1989 1995-98
17/86 Davis, Nick, WR, Wisconsin 58/50 Davis, Rod, LB, Southern Miss. 4 Dawson, Dale, K, E. Kentucky 86 Dawson, Rhett, WR, Florida St. 24 Dean, Ted, S, Wichita 55 Del Rio, Jack, LB, USC 89 Delaney, Jarrod, WR, TCU 85 DeLong, Greg, TE, North Carolina 27 Demery, Calvin, WR, Arizona St.	2002-03 2004-06 1987 1973 1964 1992-95 1989 1995-98 1972
17/86 Davis, Nick, WR, Wisconsin 58/50 Davis, Rod, LB, Southern Miss. 4 Davson, Dale, K, E. Kentucky 86 Dawson, Rhett, WR, Florida St. 24 Dean, Ted, S, Wichita 55 Del Rio, Jack, LB, USC 89 Delaney, Jarrod, WR, TCU 85 DeLong, Greg, TE, North Carolina 27 Demery, Carlyin, WR, Arizona St. 28 Denny, Earl, RB, Missouri	2002-03 2004-06 1987 1973 1964 1992-95 1989 1995-98 1972 1967-68
17/86 Davis, Nick, WR, Wisconsin 58/50 Davis, Rod, LB, Southern Miss. 4 Dawson, Dale, K, E. Kentucky 86 Dawson, Rhett, WR, Florida St. 24 Dean, Ted, S. Wichita 55 Del Rio, Jack, LB, USC 89 Delaney, Jarrod, WR, TCU 85 DeLong, Greg, TE, North Carolina 27 Demery, Calvin, WR, Arizona St. 28 Demry, Earl, RB, Missouri 86 Denson, AI, WR, Florida A&M	2002-03 2004-06 1987 1973 1964 1992-95 1989 1995-98 1972 1967-68 1971
17/86 Davis, Nick, WR, Wisconsin 58/50 Davis, Rod, LB, Southern Miss. 4 Davson, Dale, K, E. Kentucky 86 Dawson, Rhett, WR, Florida St. 24 Dean, Ted, S, Wichita 55 Del Rio, Jack, LB, USC 89 Delaney, Jarrod, WR, TCU 85 DeLong, Greg, TE, North Carolina 27 Demery, Calvin, WR, Arizona St. 28 Denny, Earl, RB, Missouri 86 Denson, AI, WR, Florida A&M 62 Denton, Bob, DE, Pacific	2002-03 2004-06 1987 1973 1964 1992-95 1989 1995-98 1972 1967-68
17/86 Davis, Nick, WR, Wisconsin 58/50 Davis, Rod, LB, Southern Miss. 4 Davson, Dale, K, E. Kentucky 86 Dawson, Rhett, WR, Florida St. 24 Dean, Ted, S, Wichita 55 Del Rio, Jack, LB, USC 89 Delaney, Jarrod, WR, TCU 85 DeLong, Greg, TE, North Carolina 27 Demery, Calvin, WR, Arizona St. 28 Denny, Earl, RB, Missouri 86 Denson, AI, WR, Florida A&M 62 Denton, Bob, DE, Pacific	2002-03 2004-06 1987 1973 1964 1992-95 1989 1995-98 1972 1967-68 1971
17/86 Davis, Nick, WR, Wisconsin 58/50 Davis, Rod, LB, Southern Miss. 4 Davson, Dale, K, E. Kentucky 86 Dawson, Rhett, WR, Florida St. 24 Dean, Ted, S, Wichtia 55 Del Rio, Jack, LB, USC 89 Delaney, Jarrod, WR, TCU 85 Delcong, Greg, TE, North Carolina 27 Demery, Caivin, WR, Arizona St. 28 Demry, Earl, RB, Missouri 86 Denson, AI, WR, Florida A&M 62 Denton, Bob, DE, Pacific 25 Derby, Dean, DB, Washington	2002-03 2004-06 1987 1973 1964 1992-95 1989 1995-98 1972 1967-68 1971 1961-64 1961-62
17/86 Davis, Nick, WR, Wisconsin 58/50 Davis, Rod, LB, Southern Miss. 4 Dawson, Dale, K, E. Kentucky 86 Dawson, Rhett, WR, Florida St. 24 Dean, Ted, S. Wichita 55 Del Rio, Jack, LB, USC 89 Delaney, Jarrod, WR, TCU 85 DeLong, Greg, TE, North Carolina 27 Demery, Calvin, WR, Arizona St. 28 Demry, Earl, RB, Missouri 86 Denson, AJ, WR, Florida A&M 62 Denton, Bob, DE, Pacific 25 Derby, Dean, DB, Washington 27 Devine, Kevin, CB, California	2002-03 2004-06 1987 1973 1964 1992-95 1989 1995-98 1972 1967-68 1971 1961-64 1961-62 1999
17/86 Davis, Nick, WR, Wisconsin 58/50 Davis, Rod, LB, Southern Miss. 4 Davson, Dale, K, E. Kentucky 86 Dawson, Rhett, WR, Florida St. 24 Dean, Ted, S, Wichita 55 Del Rio, Jack, LB, USC 89 Delaney, Jarrod, WR, TCU 85 DeLong, Greg, TE, North Carolina 27 Demery, Calvin, WR, Arizona St. 28 Denny, Earl, RB, Missouri 86 Denson, AI, WR, Florida A&M 62 Denton, Bob, DE, Pacific 25 Derby, Dean, DB, Washington 27 Dervine, Kevin, CB, California 25 Dick, Jim, LB, North Dakota St.	2002-03 2004-06 1987 1973 1964 1992-95 1989 1995-98 1972 1967-68 1971 1961-64 1961-62 1999 1987
17/86 Davis, Nick, WR, Wisconsin 58/50 Davis, Rod, LB, Southern Miss. 4 Davson, Dale, K.E. Kentucky 86 Dawson, Rhett, WR, Florida St. 24 Dean, Ted, S, Wichtia 55 Del Rio, Jack, LB, USC 89 Delaney, Jarrod, WR, TCU 85 Deletong, Greg, TE, North Carolina 27 Demery, Calvin, WR, Artona St. 28 Denny, Earl, RB, Missouri 86 Denson, AI, WR, Florida A&M 62 Denton, Bob, DE, Pacific 25 Derby, Dean, DB, Washington 27 Devine, Kevin, C&, California 52 Dick, Jim, LB, North Dakota St. 76 Dickson, Paul, DT, Baylor	2002-03 2004-06 1987 1973 1964 1992-95 1989 1995-98 1972 1967-68 1971 1961-64 1961-62 1999 1987 1961-70
17/86 Davis, Nick, WR, Wisconsin 58/50 Davis, Rod, LB, Southern Miss. 4 Dawson, Dale, K, E. Kentucky 86 Dawson, Rhett, WR, Florida St. 24 Dean, Ted, S, Wichita 55 Del Rio, Jack, LB, USC 99 Delaney, Jarrod, WR, TCU 85 DeLong, Greg, TE, North Carolina 27 Demery, Catvin, WR, Arizona St. 28 Denny, Earl, RB, Missouri 86 Denson, AI, WR, Florida A&M 62 Denton, Bob, DE, Pacific 25 Derby, Dean, DB, Washington 27 Devine, Kevin, CB, California 52 Dicks, Jim, LB, North Dakota St. 76 Dickson, Paul, DT, Baylor 70 LNI, Soct, T, Memphis	2002-03 2004-06 1987 1973 1964 1992-95 1989 1995-98 1972 1967-68 1971 1961-64 1961-62 1999 1987 1961-70 1996-97
17/86 Davis, Nick, WR, Wisconsin 58/50 Davis, Rod, LB, Southern Miss. 4 Dawson, Dale, K, E. Kentucky 86 Dawson, Rhett, WR, Florida St. 24 Dean, Ted, S, Wichita 55 Del Rio, Jack, LB, USC 89 Delaney, Jarrod, WR, TCU 85 DeLong, Greg, TE, North Carolina 27 Demery, Calvin, WR, Arizona St. 28 Denny, Earl, RB, Missouri 86 Denson, AI, WR, Florida A&M 62 Denton, Bob, DE, Pacific 25 Derby, Dean, DB, Washington 27 Devine, Kevin, CB, California 25 Dick, Jin, LB, North Dakota St. 76 Dickson, Paul, DT, Baylor 76 Dill, Scott, T, Memphis 25 Dillon, Terry, CB, Montana	2002-03 2004-06 1987 1973 1964 1992-95 1985-98 1995-98 1995-98 1972 1967-68 1971 1961-64 1961-62 1999 1987 1961-70 1996-97 1963
17/86 Davis, Nick, WR, Wisconsin 58/50 Davis, Rod, LB, Southern Miss. 4 Dawson, Dale, K, E. Kentucky 86 Dawson, Rhett, WR, Florida St. 24 Dean, Ted, S. Wichta 55 Del Rio, Jack, LB, USC 89 Delaney, Jarrod, WR, TCU 89 Delaney, Greg, TE, North Carolina 27 Demery, Calvin, WR, Arizona St. 28 Denny, Earl, RB, Missouri 86 Denson, AJ, WR, Florida A&M 62 Denton, Bob, DE, Pacific 25 Derby, Dean, DB, Washington 27 Devine, Kevin, CB, California 52 Dick, Jim, LB, North Dakota St. 64 Dick, Jim, LB, North Dakota St. 76 Dickson, Paul, DT, Raylor 76 Dill, Scott, T, Memphis 25 Dillon, Terry, CB, Montana 12 Dils, Steve, QB, Stanford	2002-03 2004-06 1987 1973 1964 1992-95 1989 1995-98 1972 1967-68 1971 1961-64 1961-62 1999 1987 1961-70 19963 1979-84
17/86 Davis, Nick, WR, Wisconsin 58/50 Davis, Rod, LB, Southern Miss. 4 Dawson, Dale, K, E. Kentucky 86 Dawson, Rhett, WR, Florida St. 24 Dean, Ted, S, Wichita 55 Del Rio, Jack, LB, USC 89 Delaney, Jarrod, WR, TCU 85 DeLong, Greg, TE, North Carolina 27 Demery, Calvin, WR, Arizona St. 28 Denny, Earl, RB, Missouri 86 Denson, AI, WR, Florida A&M 62 Denton, Bob, DE, Pacific 25 Derby, Dean, DB, Washington 27 Devine, Kevin, CB, California 25 Dick, Jin, LB, North Dakota St. 76 Dickson, Paul, DT, Baylor 76 Dill, Scott, T, Memphis 25 Dillon, Terry, CB, Montana	2002-03 2004-06 1987 1973 1964 1992-95 1985-98 1995-98 1995-98 1972 1967-68 1971 1961-64 1961-62 1999 1987 1961-70 1996-97 1963
17/86 Davis, Nick, WR, Wisconsin 58/50 Davis, Rod, LB, Southern Miss. 4 Dawson, Dale, K, E. Kentucky 86 Dawson, Rhett, WR, Florida St. 24 Dean, Ted, S, Wichita 55 Del Rio, Jack, LB, USC 89 Delaney, Jarrod, WR, TCU 80 Delong, Greg, TE, North Carolina 27 Demery, Calvin, WR, Arizona St. 28 Denny, Earl, RB, Missouri 86 Denson, AI, WR, Florida A&M 62 Denton, Bob, DE, Pacific 25 Derby, Dean, DB, Washington 27 Devine, Kevin, CB, California 25 Dick, Jim, LB, North Dakota St. 76 Dilk, Sott, T, Memphis 25 Dilon, Terry, CB, Montana 12 Dils, Steve, QB, Stanford 25 Dishman, Cris, CB, Purdue	2002-03 2004-06 1987 1973 1964 1992-95 1989 1995-98 1971 1961-68 1961-62 1999 1987 1961-70 1996-97 1979-84 2000
17/86 Davis, Nick, WR, Wisconsin 58/50 Davis, Rod, LB, Southern Miss. 4 Dawson, Dale, K, E. Kentucky 86 Dawson, Rhett, WR, Florida St. 24 Dean, Ted, S, Wichita 55 Del Rio, Jack, LB, USC 89 Delaney, Jarrod, WR, TCU 85 DeLong, Greg, TE, North Carolina 27 Demery, Calvin, WR, Arizona St. 28 Denny, Earl, RB, Missouri 86 Denson, AI, WR, Florida A&M 62 Denton, Bob, DE, Pacific 25 Derby, Dean, DB, Washington 27 Devine, Kevin, CB, California 25 Dick, Jin, LB, North Dakota St. 76 Dickson, Paul, DT, Baylor 76 Dill, Scott, T, Memphis 25 Dillon, Terry, CB, Montana 12 Dils, Steve, OB, Stanford 25 Dishman, Cris, CB, Purdue 71 Dixon, David, G, Arizona St.	2002-03 2004-06 1987 1973 1964 1992-95 1989 1995-98 1977 1967-68 1971 1961-64 1961-62 1999 1987 1961-70 1996-97 1963 1979-84 2000 1994-04
 17/86 Davis, Nick, WR, Wisconsin 58/50 Davis, Rod, LB, Southern Miss. 4 Dawson, Dale, K, E. Kentucky 86 Dawson, Rhett, WR, Florida St. 42 Dean, Ted, S. Wichita 55 Del Rio, Jack, LB, USC 89 Delaney, Jarod, WR, TCU 80 Delaney, Jarod, WR, TCU 80 Denon, Greg, TE, North Carolina 27 Demery, Calvin, WR, Arizona St. 28 Denton, Bob, DE, Pacific 29 Deton, Bob, DE, Pacific 29 Deton, Bau, DR, Mashington 27 Devine, Kevin, CB, California 52 Dick, Jim, LB, North Dakota St. 76 Dickson, Paul, DT, Baylor 76 Dikis, Oray, DB, Montana 21 Dis, Steve, OB, Stanford 29 Dishman, Cris, DE/LB, Pittsburgh 198 	2002-03 2004-06 1987 1973 1964 1992-95 1989 1995-98 1997-98 1967-68 1971 1961-62 1996-97 1961-70 1996-97 1996-97 1996-97 1996-97 1998-93 1979-84 2000
17/86 Davis, Nick, WR, Wisconsin 58/50 Davis, Rod, LB, Southern Miss. 4 Dawson, Dale, K, E. Kentucky 86 Dawson, Rhett, WR, Florida St. 24 Dean, Ted, S, Wichita 55 Del Rio, Jack, LB, USC 99 Delaney, Jarod, WR, TCU 85 DeLong, Greg, TE, North Carolina 27 Demery, Calvin, WR, Arizona St. 28 Denny, Earl, RB, Missouri 86 Denson, AJ, WR, Florida A&M 62 Denton, Bob, DE, Pacific 25 Derly, Dean, DB, Washington 27 Demire, Kevin, CB, California 52 Dickson, Paul, DT, Baylor 76 Dill, Soct, T, Memphis 25 Dillon, Terry, CB, Montana 12 Dils, Steve, QB, Stanford 25 Dishman, Cris, CB, Purdue 71 Dixon, David, G, Arizona St. 56 Doleman, Chris, DE/LB, Pittsburgh 190	2002-03 2004-06 1987 1973 1964 1992-95 1989 1995-98 1972 1967-68 1971 1961-64 1961-62 1999 1987 1961-70 19963 1979-84 2000 195-93;09 1962
 17/86 Davis, Nick, WR, Wisconsin 58/50 Davis, Rod, LB, Southern Miss. 4 Dawson, Dale, K, E. Kentucky 86 Dawson, Rhett, WR, Florida St. 24 Dean, Ted, S. Wichita 55 Del Rio, Jack, LB, USC 89 Delaney, Jarod, WR, TCU 80 Delaney, Greg, TE, North Carolina 27 Demery, Calvin, WR, Arizona St. 28 Denton, Bob, DE, Pacific 29 Derton, Bob, DE, Pacific 20 Derton, Bob, DE, Pacific 25 Derthy, Dean, DB, Washington 27 Devine, Kevin, CB, California 52 Dick, Jim, LB, North Dakota St. 76 Dickson, Paul, DT, Baylor 76 Dilk, Scott, T, Memphis 25 Dillon, Terry, CB, Purdue 21 Dixon, David, G, Arizona St. 36 Doleman, Chris, DE/LB, Pittsburgh 193 40 Donahue, Oscar, WR, San Jose 	2002-03 2004-06 1987 1973 1964 1992-95 1989 1995-98 1972 1967-68 1971 1961-64 1961-62 1999 1987 1961-70 1996-97 1963 1979-84 2000 1994-04 35-93; 99 1962 2004
17/86 Davis, Nick, WR, Wisconsin 58/50 Davis, Rod, LB, Southern Miss. 4 Dawson, Dale, K, E. Kentucky 86 Dawson, Rhett, WR, Florida St. 24 Dean, Ted, S, Wichita 55 Del Rio, Jack, LB, USC 99 Delaney, Jarrod, WR, TCU 89 Delong, Greg, TE, North Carolina 27 Demery, Calvin, WR, Arizona St. 28 Denny, Earl, RB, Missouri 86 Denson, AJ, WR, Florida A&M 62 Denton, Bob, DE, Pacific 25 Derly, Dean, DB, Washington 27 Devine, Kevin, CB, California 52 Dick, Jim, LB, North Dakota St. 76 Dickson, Paul, T, Memphis 25 Dick, Jim, LB, North Dakota St. 76 Dills, Sotter, QB, Stanford 25 Dishman, Cris, CB, Purdue 71 Dixon, David, G, Arizona St. 56 Doleman, Chris, DELB, Pitsburgh 198 40 Donahue, Oscar, WR, San Jose 65 Dorsey, Nat, T, Georgia Tech 21 Dass.	2002-03 2004-06 1987 1973 1964 1992-95 1985-98 1972 1967-68 1971 1961-64 1961-62 1999 1987 1961-70 1996-39 1979-84 2000 1994-04 35-93; 99 1904-04 2007
 17/86 Davis, Nick, WR, Wisconsin 58/50 Davis, Rod, LB, Southern Miss. 4 Dawson, Dale, K, E. Kentucky 86 Dawson, Rhett, WR, Florida St. 24 Dean, Ted, S, Wichita 55 Del Rio, Jack, LB, USC 89 Delaney, Jarod, WR, TCU 85 DeL Rio, Yack, LB, USC 19 Delaney, Jarod, WR, TCU 85 Del Rio, Yack, LB, USC 100 Denny, Earl, RB, Missouri 86 Densor, LA, WR, Florida A&M 62 Denton, Bob, DE, Pacific 25 Derky, Dean, DB, Washington 27 Dewine, Kewin, CB, California 25 Dickson, Paul, DT, Baylor 76 Dill, Soctt, T, Memphis 25 Dillon, Terry, CB, Montana 112 Dils, Steve, QB, Stanford 25 Dishman, Cris, CB, Purdue 71 Dixon, David, G, Arizona St. 160 Doleman, Chris, De/LB, Pittsburgh 194 Donahue, Oscar, WR, San Jose 195 Dorsey, Mat, T, Georgia Tech 21 Doss, Mike, S, Ohio State 42 Dozier, D.J., RB, Ponn State 	2002-03 2004-06 1987 1973 1964 1992-95 1995-98 1972 1967-68 1971 1961-64 1961-62 1999-91 1987 1961-70 1996-97 1961-70 1996-97 1978-84 2000 1994-04 1952-93; 99 1982 2004 1982-91
 17/86 Davis, Nick, WR, Wisconsin 58/50 Davis, Rod, LB, Southern Miss. 4 Dawson, Dale, K, E. Kentucky 86 Dawson, Rhett, WR, Florida St. 24 Dean, Ted, S. Wichita 55 Del Rio, Jack, LB, USC 89 Delaney, Jarod, WR, TCU 80 Delaney, Greg, TE, North Carolina 27 Demery, Calvin, WR, Arizona St. 28 Denton, Bob, DE, Pacific 29 Derton, Bob, DE, Pacific 20 Derton, Bob, DE, Pacific 25 Derthy, Dean, DB, Washington 27 Devine, Kevin, CB, California 52 Dick, Jim, LB, North Dakota St. 76 Dickson, Paul, DT, Baylor 76 Dill, Scott, T, Memphis 25 Dillon, Terry, CB, Montana 11 Dis, Steve, QB, Stanford 25 Dishman, Cris, CB, Purdue 71 Dixon, David, G, Arizona St. 190 Donahue, Oscar, WR, San Jose 65 Dorsey, Nat, T, Georgia Tech 21 Doss, Mike, S. Ohio State 40 Dozier, UA, RB, Penn State 40 Dozier, UA, RB, Penn State 	2002-03 2004-06 1987 1973 1964 1992-95 1989 1992-95 1989 1992-95 1987-98 1979-95 1967-68 1971 1961-62 1999 1987 1961-70 1996-97 1965-70 1996-97 1996-97 1996-97 1996-97 1996-97 1996-97 1996-97 1996-97 1996-97 1996-97 1996-97 1996-97 1996-97 1996-97 1996-97 1996-97 1996-97 1996-97 1996-97 1996-97 1996-97 1996-97 1996-97 1996-97 1996-97 1996-97 1996-97 1996-97 1996-97 1996-97 1996-97 1996-97 1996-97 1996-97 1996-97 1996-97 1996-97 1996-97 1996-97 1996-97 1996-97 1996-97 1996-97 1996-97 1996-97 1996-97 1996-97 1996-97 1996-97 1996-97 1996-97 1997-97 1997-97 1997-97 1997-97 1997-97 1997-97 1997-97 1997-97 1997-97 1997-97 1997-97 1997-97 1997-97 1997-97 1997-97 1997-97 1997-97 1997-97 1997-97 1997-97 1997-97 1997-97 1997-97 1997-97 1997-97 1997-97 1997-97 1997-97 1997-97 1997-97 1997-97 1997-97 1997-97 1997-97 1997-97 1997-97 1997-97 1997-97 1997-97 1997-97 1997-97 1997-97 1997-97 1997-97 1997-97 1997-97 1997-97 1997-97 1997-97 1997-97 1997-97 1997-97 1997-97 1997-97 1997-97 1997-97 1997-97 1997-97 1997-97 1997-97 1997-97 1997-97 1997-97 1997-97 1997-97 1997-97 1997-97 1997-97 1997-97 1997-97 1997-97 1997-97 1997-97 1997-97 1997-97 1997-97 1997-97 1997-97 1997-97 1997-97 1997-97 1997-97 1997-97 1997-97 1997-97 1997-97 1997-97 1997-97 1997-97 1997-97 1997-97 1997-97 1997-97 1997-97 1997-97 1997-97 1997-97 1997-97 1997-97 1997-97 1997-97 1997-97 1997-97 1997-97 1997-97 1997-97 1997-97 1997-97 1997-97 1997-97 1997-97 1997-97 1997-97 1997-97 1997-97 1997-97 1997-97 1997-97 1997-97 1997-97 1997-97 1997-97 1997-97 1997-97 1997-97 1997-97 1997-97 1997-97 1997-97 1997-97 1997-97 1997-97 1997-97 1997-97 1997-97 1997-97 1997-97 1997-97 1997-97 1997-97 1997-97 1997-97 1997-97 1997-97 1997-97 1997-97 1997-97 1997-97 1997-97 1997-97 1997-97 1997-97 1997-97 1997-97 1997-97 1997-97 1997-97 1997-97 1997-97 1997-97 1997-97 1997-97 1997-97 1997-97 1997-97 1997-97 1997-97 1997-97 1997-97 1997-97 1997-97 1997-97 1997-97 1997-97 1997-97 1997-97 1997-97 1997-97 1997-97 1997-97 1997-97 1997-97 1997-97 1997-97 1997-97 1997-97 1997-97 1997-9
 17/86 Davis, Nick, WR, Wisconsin 58/50 Davis, Rod, LB, Southern Miss. 4 Dawson, Dale, K, E. Kentucky 86 Dawson, Rhett, WR, Florida St. 24 Dean, Ted, S, Wichita 55 Del Rio, Jack, LB, USC 89 Delaney, Jarod, WR, TCU 85 DeL Rio, Yack, LB, USC 19 Delaney, Jarod, WR, TCU 85 Del Rio, Yack, LB, USC 100 Denny, Earl, RB, Missouri 86 Densor, LA, WR, Florida A&M 62 Denton, Bob, DE, Pacific 25 Derky, Dean, DB, Washington 27 Dewine, Kewin, CB, California 25 Dickson, Paul, DT, Baylor 76 Dill, Soctt, T, Memphis 25 Dillon, Terry, CB, Montana 112 Dils, Steve, QB, Stanford 25 Dishman, Cris, CB, Purdue 71 Dixon, David, G, Arizona St. 160 Doleman, Chris, De/LB, Pittsburgh 194 Donahue, Oscar, WR, San Jose 195 Dorsey, Mat, T, Georgia Tech 21 Doss, Mike, S, Ohio State 42 Dozier, D.J., RB, Ponn State 	2002-03 2004-06 1987 1973 1964 1992-95 1995-98 1972 1967-68 1971 1961-64 1961-62 1999-91 1987 1961-70 1996-97 1961-70 1996-97 1978-84 2000 1994-04 1952-93; 99 1982 2004 1982-91
 17/86 Davis, Nick, WR, Wisconsin 58/50 Davis, Rod, LB, Southern Miss. 4 Dawson, Dale, K, E. Kentucky 86 Dawson, Rhett, WR, Florida St. 24 Dean, Ted, S, Wichita 55 Del Rio, Jack, LB, USC 89 Delaney, Jarrod, WR, TCU 80 Delong, Greg, TE, North Carolina 27 Demery, Calvin, WR, Arizona St. 28 Denny, Earl, RB, Missouri 80 Denson, AJ, WR, Florida A&M 82 Denton, Bob, DE, Pacific 25 Derky, Dean, DB, Washington 27 Devine, Kevin, CB, California 52 Dick, Jim, LB, North Dakota St. 76 Dill, Scott, T, Memphis 25 Dilon, Terry, CB, Montana 11 Dils, Steve, OB, Stanford 25 Dishman, Cris, CB, Purdue 71 Dixon, David, G, Arizona St. 198 44 Donahue, Oscar, WR, San Jose 55 Dorsey, Nat, T, Georgia Tech 21 Doss, Mike, S. Onis State 48 Dozier, U.A., Re, Minnesota 56 Dulera, JG, Penn State 48 Dozier, U.A., BM, State 40 Davier, U.G, Patta 	2002-03 2004-06 1987 1973 1964 1992-95 1989 1992-95 1989 1992-95 1987-98 1979-95 1967-68 1971 1961-62 1999 1987 1961-70 1996-97 1965-70 1996-97 1996-97 1996-97 1996-97 1996-97 1996-97 1996-97 1996-97 1996-97 1996-97 1996-97 1996-97 1996-97 1996-97 1996-97 1996-97 1996-97 1996-97 1996-97 1996-97 1996-97 1996-97 1996-97 1996-97 1996-97 1996-97 1996-97 1996-97 1996-97 1996-97 1996-97 1996-97 1996-97 1996-97 1996-97 1996-97 1996-97 1996-97 1996-97 1996-97 1996-97 1996-97 1996-97 1996-97 1996-97 1996-97 1996-97 1996-97 1996-97 1996-97 1996-97 1997-97 1997-97 1997-97 1997-97 1997-97 1997-97 1997-97 1997-97 1997-97 1997-97 1997-97 1997-97 1997-97 1997-97 1997-97 1997-97 1997-97 1997-97 1997-97 1997-97 1997-97 1997-97 1997-97 1997-97 1997-97 1997-97 1997-97 1997-97 1997-97 1997-97 1997-97 1997-97 1997-97 1997-97 1997-97 1997-97 1997-97 1997-97 1997-97 1997-97 1997-97 1997-97 1997-97 1997-97 1997-97 1997-97 1997-97 1997-97 1997-97 1997-97 1997-97 1997-97 1997-97 1997-97 1997-97 1997-97 1997-97 1997-97 1997-97 1997-97 1997-97 1997-97 1997-97 1997-97 1997-97 1997-97 1997-97 1997-97 1997-97 1997-97 1997-97 1997-97 1997-97 1997-97 1997-97 1997-97 1997-97 1997-97 1997-97 1997-97 1997-97 1997-97 1997-97 1997-97 1997-97 1997-97 1997-97 1997-97 1997-97 1997-97 1997-97 1997-97 1997-97 1997-97 1997-97 1997-97 1997-97 1997-97 1997-97 1997-97 1997-97 1997-97 1997-97 1997-97 1997-97 1997-97 1997-97 1997-97 1997-97 1997-97 1997-97 1997-97 1997-97 1997-97 1997-97 1997-97 1997-97 1997-97 1997-97 1997-97 1997-97 1997-97 1997-97 1997-97 1997-97 1997-97 1997-97 1997-97 1997-97 1997-97 1997-97 1997-97 1997-97 1997-97 1997-97 1997-97 1997-97 1997-97 1997-97 1997-97 1997-97 1997-97 1997-97 1997-97 1997-97 1997-97 1997-97 1997-97 1997-97 1997-97 1997-97 1997-97 1997-97 1997-97 1997-97 1997-97 1997-97 1997-97 1997-97 1997-97 1997-97 1997-97 1997-97 1997-97 1997-97 1997-97 1997-97 1997-97 1997-97 1997-97 1997-97 1997-97 1997-97 1997-97 1997-97 1997-97 1997-97 1997-97 1997-97 1997-97 1997-97 1997-97 1997-97 1997-97 1997-97 1997-97 1997-97 1997-9
 17/86 Davis, Nick, WR, Wisconsin 58/50 Davis, Rod, LB, Southern Miss. 4 Dawson, Dale, K, E. Kentucky 86 Dawson, Rhett, WR, Florida St. 24 Dean, Ted, S, Wichita 25 Del Rio, Jack, LB, USC 89 Delaney, Jarrod, WR, TCU 80 Delaney, Greg, TE, North Carolina 27 Demery, Calvin, WR, Arizona St. 28 Denny, Earl, RB, Missouri 16 Denson, AI, WR, Horida A&M 62 Denton, Bob, DE, Pacific 25 Derby, Dean, DB, Washington 27 Devine, Kevin, CB, California 26 Dickson, Paul, DR, Maylor 27 Dickson, Paul, DR, Baylor 26 Dickson, Paul, DR, Baylor 27 Diskon, David, G, Arizona St. 28 Dillon, Terry, CB, Bundrana 21 Dis, Steve, GB, Stanford 25 Dishman, Cris, CB, Purdue 27 Dixon, David, G, Arizona St. 36 Doresy, Mat, T, Georgia Tech 21 Doss, Mike, S. Ohio State 42 Dozier, UA, RB, Minnesota 36 Dozier, Ukee, CB, Minnesota 36 Dozier, Mer, TE, Mayland 	2002-03 2004-06 1987 1973 1964 1992-95 1989-95 1992-95 1992-95 1992-95 1992-95 1992-95 1992-95 1992-95 1992-95 1992-95 1994-97 1996-97 1996-97 1996-97 1996-97 1996-97 1997-91 1957-93 1962 2000 1994-94 2000 1994-94 2007 1987-91 2005 2007 2007 2007 2007 2007 2007 2007
 17/86 Davis, Nick, WR, Wisconsin 58/50 Davis, Rod, LB, Southern Miss. 4 Dawson, Dale, K, E. Kentucky 86 Dawson, Rhett, WR, Florida St. 42 Dean, Ted, S. Wichita 55 Del Rio, Jack, LB, USC 89 Delaney, Jarod, WR, TCU 80 Detong, Greg, TE, North Carolina 27 Demry, Calvin, WR, Arizona St. 28 Denny, Earl, RB, Missouri 80 Denson, AJ, WR, Florida A&M 62 Denton, Bob, DE, Pacific 25 Derby, Dean, DB, Washington 27 Devine, Kevin, CB, California 52 Dick, Jim, LB, North Dakota St. 76 Dickson, Paul, DT, Raylor 76 Dill, Scott, T, Memphis 25 Dilon, Terry, CB, Montana 19 Libs, Steve, OB, Stanford 25 Dishman, Cris, DE-LB, Pittsburgh 19 Bonahue, Oscar, WR, San Jose 65 Dorsey, Mat, T, Georgia Tech 21 Doss, Mike, S. Ohio State 42 Dozier, D.J., RB, Penn State 43 Dozier, Uke, CB, Maryland 54 Diugan, Jeff, TE, Maryland 55 Dugan, Jeff, TE, Maryland 57 Durikon, Dug, C, Nebraska 	2002-03 2004-06 1987 1973 1964 1992-95 1999-95 1992-95 1992-95 1992-95 1992-95 1992-95 1992-97 1967-68 1972 1961-70 1986-97 1961-70 1996-97 1964-70 1996-97 1978-84 2007 1987-91 1967-77 1987-91 1987-91 1987-91 1987-91 1987-91 1987-91 1987-91 1987-91 1987-91 1987-91 1987-91 1987-91 1987-91 1987-91 1987-91 1987-91 1987-91 1987-91 1987-91 1987-91 1987-91 1987-91 1987-91 1987-91 1987-91 1987-91 1987-91 1987-91 1987-91 1987-91 1987-91 1987-91 1987-91 1987-91 1987-91 1987-91 1987-91 1987-91 1987-91 1987-91 1987-91 1987-91 1987-91 1987-91 1987-91 1987-91 1997-95 1997-95 1997-95 1997-95 1997-95 1997-95 1997-95 1997-95 1997-95 1997-95 1997-95 1997-95 1997-95 1997-95 1997-95 1997-95 1997-95 1997-95 1997-95 1997-95 1997-95 1997-95 1997-95 1997-95 1997-95 1997-95 1997-95 1997-95 1997-95 1997-95 1997-95 1997-95 1997-95 1997-95 1997-95 1997-95 1997-95 1997-95 1997-95 1997-95 1997-95 1997-95 1997-95 1997-95 1997-95 1997-95 1997-95 1997-95 1997-95 1997-95 1997-95 1997-95 1997-95 1997-95 1997-95 1997-95 1997-95 1997-95 1997-95 1997-95 1997-95 1997-95 1997-95 1997-95 1997-95 1997-95 1997-95 1997-95 1997-95 1997-95 1997-95 1997-95 1997-95 1997-95 1997-95 1997-95 1997-95 1997-95 1997-95 1997-95 1997-95 1997-95 1997-95 1997-95 1997-95 1997-95 1997-95 1997-95 1997-95 1997-95 1997-95 1997-95 1997-95 1997-95 1997-95 1997-95 1997-95 1997-95 1997-95 1997-95 1997-95 1997-95 1997-95 1997-95 1997-95 1997-95 1997-95 1997-95 1997-95 1997-95 1997-95 1997-95 1997-95 1997-95 1997-95 1997-95 1997-95 1997-95 1997-95 1997-95 1997-95 1997-95 1997-95 1997-95 1997-95 1997-95 1997-95 1997-95 1997-95 1997-95 1997-95 1997-95 1997-95 1997-95 1997-95 1997-95 1997-95 1997-95 1997-95 1997-95 1997-95 1997-95 1997-95 1997-95 1997-95 1997-95 1997-95 1997-95 1997-95 1997-95 1997-95 1997-95 1997-95 1997-95 1997-95 1997-95 1997-95 1997-95 1997-95 1997-95 1997-95 1997-95 1997-95 1997-95 1997-95 1997-95 1997-95 1997-95 1997-95 1997-95 1997-95 1997-95 1997-95 1997-95 1997-95 1997-95 1997-95 1997-95 1997-95 1997-95 1997-95 1997-95 1997-95 1997-95 1997-95 1997-95 1997-
 17/86 Davis, Nick, WR, Wisconsin 58/50 Davis, Rod, LB, Southern Miss. 4 Dawson, Dale, K, E. Kentucky 86 Dawson, Rhett, WR, Florida St. 24 Dean, Ted, S, Wichita 55 Del Rio, Jack, LB, USC 89 Delaney, Jarod, WR, TCU 80 Delong, Greg, TE, North Carolina 27 Demery, Calvin, WR, Arizona St. 28 Denny, Earl, RB, Missouri 86 Denson, AJ, WR, Florida A&M 62 Denton, Bob, DE, Pacific 25 Derky, Dean, DB, Washington 27 Devine, Kevin, CB, California 25 Dick, Jim, LB, North Dakota St. 76 Dilk, Sotti, T, Memphis 25 Dillon, Terry, CB, Montana 12 Diss, Steve, QB, Stanford 25 Distman, Cris, CB, Purdue 71 Dixon, David, G, Arizona St. 48 Donahue, Oscar, WR, San Jose 65 Dorsey, Nat, T, Georgia Tech 21 Doss, Mik, S, Ohio State 48 Dozier, Ukee, CB, Minnesota 39 Dugan, Jeff, TE, Maryland 37 Dumler, Doug, C, Nebraska 39 Dusbabek, Mark, LB, Minnesota 	2002-03 2004-06 1987 1973 1964 1992-95 1989-95 1992-95 1992-95 1992-95 1992-95 1992-95 1992-95 1992-95 1992-95 1992-95 1994-97 1996-97 1996-97 1996-97 1996-97 1996-97 1997-91 1957-93 1962 2000 1994-94 2000 1994-94 2007 1987-91 2005 2007 2007 2007 2007 2007 2007 2007
 17/86 Davis, Nick, WR, Wisconsin 58/50 Davis, Rod, LB, Southern Miss. 4 Dawson, Dale, K, E. Kentucky 86 Dawson, Rhett, WR, Florida St. 24 Dean, Ted, S, Wichita 25 Del Rio, Jack, LB, USC 89 Delaney, Jarod, WR, TCU 80 Detong, Greg, TE, North Carolina 27 Demery, Calvin, WR, Arizona St. 28 Denton, Bob, DE, Pacific 29 Derton, Bob, DE, Pacific 20 Derton, Bob, DE, Pacific 25 Derty, Daan, DB, Washington 27 Devine, Kevin, CB, California 20 Dick, Jim, LB, North Daxota St. 27 Derive, CB, North Daxota St. 28 Derton, Bob, DE, Pacific 29 Derty, Davin, CB, California 20 Dick, Jim, LB, North Daxota St. 310 Dickson, Paul, UT, Baylor 76 Dilk, Soott, T, Memphis 29 Dillon, Terry, CB, Montana 21 Dis, Steve, GB, Stanford 25 Dishman, Cris, CB, Purdue 71 Dixon, David, G, Arizona St. 36 Doresey, Mat, T, Georgia Tech 21 Doss, Mike, S. Ohio State 40 Dozier, Ukee, CB, Minnesota 36 Durier, Jue, HT, Fun State 48 Dozier, Ukee, CB, Minnesota 39 Dusbabek, Mark, LB, Minnesota 	2002-03 2004-06 1987 1973 1987-95 1989-95 1989-95 1992-95 1992-95 1992-95 1972 1967-68 1972 1967-68 1999 1971 1961-70 1996-97 1963-70 1996-97 1962-2004 2004-08 1972-2004 2004-08 1978-91 2005 1984-2004-08 1978-77 1989-92
 17/86 Davis, Nick, WR, Wisconsin 58/50 Davis, Rod, LB, Southern Miss. 4 Dawson, Dale, K, E. Kentucky 86 Dawson, Rhett, WR, Florida St. 24 Dean, Ted, S, Wichita 25 Del Rio, Jack, LB, USC 89 Delaney, Jarrod, WR, TCU 80 Detong, Greg, TE, North Carolina 27 Demry, Calvin, WR, Arizona St. 28 Denny, Earl, RB, Missouri 80 Denson, AJ, WR, Florida A&M 29 Denton, Bob, DE, Pacific 25 Derby, Dean, JB, Washington 27 Devine, Kevin, CB, California 25 Dick, Jim, LB, North Dakota St. 76 Dilks, Orau, DR, Washington 27 Devine, Kevin, CB, California 29 Dick, Jim, LB, North Dakota St. 76 Dilkscott, T, Memphis 25 Dilon, Terry, CB, Montana 19 Dis, Steve, OB, Stantord 25 Dishman, Cris, CB, Purdue 71 Dixon, David, G, Arizona St. 80 Donahue, Oscar, WR, San Jose 65 Dorsey, Nat, T, Georgia Tech 11 Doss, Mike, S. Ohio State 40 Dozier, Ukee, CB, Minnesota 36 Dugan, Jeff, TE, Maryland 37 Dumika, Nichael, G, Nortolk State 41 Dousbabek, Mark, LB, Minnesota 42 Disbabaek, Mark, LB, Minnesota 45 Dusbabek, Mark, LB, Minnesota 46 Douse M, Wark, Jangen 	2002-03 2004-06 1987 1973 1964 1992-95 1989 1995-98 1972 1987-98 1972 1967-80 1991-98 1971 1961-70 1996-97 1964-70 1996-97 1964-70 1996-97 1996-97 1997-94 2000 1994-04 1978-92 2004 1976-77 1987-91 1976-77 1988-92 2002
 17/86 Davis, Nick, WR, Wisconsin 58/50 Davis, Rod, LB, Southern Miss. 4 Dawson, Dale, K, E. Kentucky 86 Dawson, Rhett, WR, Florida St. 24 Dean, Ted, S, Wichita 55 Del Rio, Jack, LB, USC 89 Delaney, Jarod, WR, TCU 80 Delong, Greg, TE, North Carolina 27 Demery, Calvin, WR, Arizona St. 28 Denny, Earl, RB, Missouri 86 Denson, AJ, WR, Florida A&M 62 Denton, Bob, DE, Pacific 25 Derky, Dean, DB, Washington 27 Devine, Kevin, CB, California 25 Dick, Jim, LB, North Dakota St. 76 Dilk, Sott, T, Memphis 25 Dillon, Terry, CB, Montana 12 Diss, Steve, QB, Stanford 25 Distman, Cris, CB, Purdue 71 Dixon, David, G, Arizona St. 56 Doleman, Chris, DFLB, Pittsburgh 198 40 Donahue, Oscar, WR, San Jose 65 Dorsey, Nat, T, Georgia Tech 21 Doss, Mik, S, Ohio State 42 Dozier, Ukee, CB, Minnesota 50 Dusima, Chris, Ort, LB, Minnesota 50 Julis, GP, Penn State 30 Dugan, Jeff, TE, Maryland 51 Dusima, Cris, CB, Penn State 31 Dougan, Jeff, TE, Maryland 52 Dustabek, Mark, LB, Minnesota 35 Dustabek, Mark, LB, Minnesota 36 Dugan, Bill, G, Penn State 38 Dugan, Jeff, TE, Maryland 39 Lossenk, Mark, LB, Minnesota 30 Lossenk, Mark, LB, Minnesota 31 Diss, Kalik, G, Norfol State 31 Duss, Mick, Mark, LB, Minnesota 31 Duss, Mick, Mark, LB, Minnesota 32 Dussenk, Mark, LB, Minnesota 33 Dugan, Jeff, TE, Maryland 34 Duraler, Duga, C, Nebraska 35 Dustabek, Mark, LB, Minnesota 34 Doussenk, Mark, LB, Minnesota 35 Dustabek, Mark, LB, Minnesota 34 Doussen, Mark, LB, Minnesota 35 Dustabek, Mark, LB, Minnesota 	2002-03 2004-06 1987 1973 1973 1973 1973 1973 1973 1973 197
 17/86 Davis, Nick, WR, Wisconsin 58/50 Davis, Rod, LB, Southern Miss. 4 Dawson, Dale, K, E. Kentucky 86 Dawson, Rhett, WR, Florida St. 24 Dean, Ted, S, Wichita 25 Del Rio, Jack, LB, USC 89 Delaney, Jarrod, WR, TCU 80 Detong, Greg, TE, North Carolina 27 Demry, Calvin, WR, Arizona St. 28 Denny, Earl, RB, Missouri 80 Denson, AJ, WR, Florida A&M 29 Denton, Bob, DE, Pacific 25 Derby, Dean, JB, Washington 27 Devine, Kevin, CB, California 25 Dick, Jim, LB, North Dakota St. 76 Dilks, Orau, DR, Washington 27 Devine, Kevin, CB, California 29 Dick, Jim, LB, North Dakota St. 76 Dilkscott, T, Memphis 25 Dilon, Terry, CB, Montana 19 Dis, Steve, OB, Stantord 25 Dishman, Cris, CB, Purdue 71 Dixon, David, G, Arizona St. 80 Donahue, Oscar, WR, San Jose 65 Dorsey, Nat, T, Georgia Tech 11 Doss, Mike, S. Ohio State 40 Dozier, Ukee, CB, Minnesota 36 Dugan, Jeff, TE, Maryland 37 Dumika, Nichael, G, Nortolk State 41 Dousbabek, Mark, LB, Minnesota 42 Disbabaek, Mark, LB, Minnesota 45 Dusbabek, Mark, LB, Minnesota 46 Douse M, Wark, Jangen 	2002-03 2004-06 1987 1973 1964 1992-95 1989 1995-98 1972 1987-98 1972 1967-80 1991-98 1971 1961-70 1996-97 1964-70 1996-97 1964-70 1996-97 1996-97 1964-70 1997-94 2000 1994-04 1978-78 2007 1987-91 1987-91 1987-91 1987-91 1987-91 1987-91 1987-91 1987-91 1987-91 1987-91 1987-91 1987-91 1987-91 1987-91 1987-91 1987-91 1987-91 1987-91 1987-91 1987-91 1987-91 1987-91 1987-91 1987-91 1987-91 1987-91 1987-91 1987-91 1987-91 1987-91 1987-91 1987-91 1987-91 1987-91 1987-91 1987-91 1987-91 1987-91 1987-91 1987-91 1987-91 1987-91 1987-91 1987-91 1987-91 1987-91 1987-91 1987-91 1987-91 1987-91 1987-91 1987-91 1987-91 1987-91 1987-91 1987-91 1987-91 1987-91 1987-91 1987-91 1987-91 1987-91 1987-91 1987-91 1987-91 1987-91 1987-91 1987-91 1987-91 1987-91 1987-91 1987-91 1987-91 1987-91 1987-91 1987-91 1987-91 1987-91 1987-91 1987-91 1987-91 1987-91 1987-91 1987-91 1987-91 1987-91 1987-91 1987-91 1987-91 1987-91 1987-91 1987-91 1987-91 1987-91 1987-91 1987-91 1987-91 1987-91 1987-91 1987-91 1987-91 1987-91 1987-91 1987-91 1987-91 1987-91 1987-91 1987-91 1987-91 1987-91 1987-91 1987-91 1987-91 1987-91 1987-91 1987-91 1987-91 1987-91 1987-91 1987-91 1987-91 1987-91 1987-91 1987-91 1987-91 1987-91 1987-91 1987-91 1987-91 1987-91 1987-91 1987-91 1987-91 1987-91 1987-91 1987-91 1987-91 1987-91 1987-91 1987-91 1987-91 1987-91 1987-91 1987-91 1987-91 1987-91 1987-91 1987-91 1987-91 1987-91 1987-91 1987-91 1987-91 1987-91 1987-91 1987-91 1987-91 1987-91 1987-91 1987-91 1987-91 1987-91 1987-91 1987-91 1987-91 1987-91 1987-91 1987-91 1987-91 1987-91 1987-91 1987-91 1987-91 1987-91 1987-91 1987-91 1987-91 1987-91 1987-91 1987-91 1987-91 1987-91 1987-91 1987-91 1987-91 1987-91 1987-91 1987-91 1987-91 1987-91 1987-91 1987-91 1987-91 1987-91 1987-91 1987-91 1987-91 1987-91 1987-91 1987-91 1987-91 1987-91 1987-91 1987-91 1987-91 1987-91 1987-91 1987-91 1987-91 1987-91 1987-91 1987-91 1987-91 1987-91 1987-91 1987-91 1987-91 1987-91 1987-91 1987-91 1987-91 1987-91 1987-91 1987-91 1987-91 1987-91 1987-91 1987-91 1987-91 1987-91 1987-91 1987-91 1
 17/86 Davis, Nick, WR, Wisconsin 58/50 Davis, Rod, LB, Southern Miss. 4 Dawson, Dale, K, E. Kentucky 86 Dawson, Rhett, WR, Florida St. 24 Dean, Ted, S. Wichita 55 Del Rio, Jack, LB, USC 89 Delaney, Jarod, WR, TCU 80 Delaney, Greg, TE, North Carolina 27 Demery, Calvin, WR, Arizona St. 28 Denton, Bob, DE, Pacific 29 Deton, Bob, DE, Pacific 20 Deton, Bob, DE, Pacific 25 Derby, Dean, DB, Washington 27 Devine, Kevin, CB, California 52 Dick, Jim, LB, North Dakota St. 76 Dickson, Paul, DT, Baylor 76 Dilk, Scott, T, Memphis 25 Dillon, Terry, CB, Montana 11 Dits, Steve, OB, Stanford 25 Disty, Dev, GB, Rundue 71 Dixon, David, G, Arizona St. 56 Doleman, Chris, DE/LB, Pittsburgh 193 26 Dorser, WR, San Jose 27 Devire, Keye, CB, Ninford 28 Disty, LT, Benn State 48 Dozier, Ukee, CB, Minnesota 25 Dugan, Bill, G, Penn State 48 Dozier, Ukee, CB, Minnesota 25 Dugan, Elli, G, Penn State 39 Dusbabek, Mark, LB, Minnesota 25 Dugan, Elli, G, Penn State 39 Leichemandu, Adimchinobe, RB, California 31 Edinger, Paul, A, LM, Minnesota 34 Donalue, OB, Alari, LB, Minnesota 35 Dushabek, Mark, LB, Minnesota 36 Dugan, Bill, G, Penn State 39 Leichemandu, Adimchinobe, RB, California 31 Edinger, Paul, A, Kinchingan St. 	2002-03 2004-06 1987 1973 1973 1973 1973 1973 1973 1973 197
 17/86 Davis, Nick, WR, Wisconsin 58/50 Davis, Rod, LB, Southern Miss. 4 Dawson, Dale, K, E. Kentucky 86 Dawson, Rhett, WR, Florida St. 24 Dean, Ted, S, Wichita 25 Del Rio, Jack, LB, USC 89 Delaney, Jarrod, WR, TCU 80 Delong, Greg, TE, North Carolina 27 Demery, Calvin, WR, Arizona St. 28 Denny, Earl, RB, Missouri 80 Denson, AJ, WR, Florida A&M 29 Denton, Bob, DE, Pacific 25 Derby, Dean, JB, Washington 27 Devine, Kevin, CB, California 25 Dick, Jim, LB, North Dakota St. 76 Dill, Scott, T, Memphis 25 Dilon, Terry, CB, Montana 11 Dis, Steve, OB, Stanford 25 Dishman, Cris, CB, Purdue 71 Dixon, David, G, Arizona St. 50 Doleman, Chris, DieLP, Pittsburgh 198 40 Donahue, Oscar, WR, San Jose 50 Dorsey, Nat, T, Georgia Tech 21 Doss, Mike, S. Onio State 42 Dozier, U.J., RB, Penn State 38 Dozier, U.J., RB, Penn State 39 Dusbabek, Mark, LB, Minnesota 51 EE E 64 Early, Michael, G, Norfolk State 39 Dusbabek, Mark, LB, Minnesota 51 EE E 64 Early, Michael, G, Norfolk State 39 Cushabek, Mark, LB, Minnesota 31 Einger, Paul, K, Michigan St. 31 Edinger, Paul, K, Michigan St. 31 Edinger, Paul, K, Michigan St. 32 C Elwards, Bards, Scutth Carolina 	2002-03 2004-06 1987 1973 1964 1992-95 1989 1995-98 1972 1987-98 1972 1967-58 1997-98 1971 1961-64 1991-92 1987-91 1996-97 1996-97 1996-97 1996-97 1996-97 1997-94 2000 1994-94 2007 1987-91 1987-91 1987-91 1987-91 1987-91 1987-91 1987-91 1987-91 1987-91 1987-91 1987-91 1987-91 1987-91 1987-91 1987-91 1987-91 1987-91 1987-91 1987-91 1987-91 1987-91 1987-91 1987-91 1987-91 1987-91 1987-91 1987-91 1987-91 1987-91 1987-91 1987-91 1987-91 1987-91 1987-91 1987-91 1987-91 1987-91 1987-91 1987-91 1987-91 1987-91 1987-91 1987-91 1987-91 1987-91 1987-91 1987-91 1987-91 1987-91 1987-91 1987-91 1987-91 1987-91 1987-91 1987-91 1987-91 1987-91 1987-91 1987-91 1987-91 1987-91 1987-91 1987-91 1987-91 1987-91 1987-91 1987-91 1987-91 1987-91 1987-91 1987-91 1987-91 1987-91 1987-91 1987-91 1987-91 1987-91 1987-91 1987-91 1987-91 1987-91 1987-91 1987-91 1987-91 1987-91 1987-91 1987-91 1987-91 1987-91 1987-91 1987-91 1987-91 1987-91 1987-91 1987-91 1987-91 1987-91 1987-91 1987-91 1987-91 1987-91 1987-91 1987-91 1987-91 1987-91 1987-91 1987-91 1987-91 1987-91 1987-91 1987-91 1987-91 1987-91 1987-91 1987-91 1987-91 1987-91 1987-91 1987-91 1987-91 1987-91 1987-91 1987-91 1987-91 1987-91 1987-91 1987-91 1987-91 1987-91 1987-91 1987-91 1987-91 1987-91 1987-91 1987-91 1987-91 1987-91 1987-91 1987-91 1987-91 1987-91 1987-91 1987-91 1987-91 1987-91 1987-91 1987-91 1987-91 1987-91 1987-91 1987-91 1987-91 1987-91 1987-91 1987-91 1987-91 1987-91 1987-91 1987-91 1987-91 1987-91 1987-91 1987-91 1987-91 1987-91 1987-91 1987-91 1987-91 1987-91 1987-91 1987-91 1987-91 1987-91 1987-91 1987-91 1987-91 1987-91 1987-91 1987-91 1987-91 1987-91 1987-91 1987-91 1987-91 1987-91 1987-91 1987-91 1987-91 1987-91 1987-91 1987-91 1987-91 1987-91 1987-91 1987-91 1987-91 1987-91 1987-91 1987-91 1987-91 1987-91 1987-91 1987-91 1987-91 1987-91 1987-91 1987-91 1987-91 1987-91 1987-91 1987-91 1987-91 1987-91 1987-91 1987-91 1987-91 1987-91 1987-91 1987-91 1987-91 1987-91 1987-91 1987-91 1987-91 1987-91 1987-91 1987-91 1987-91 1987-91 1987-91 1987-91 1987-91 1987-91 1
 17/86 Davis, Nick, WR, Wisconsin 58/50 Davis, Rod, LB, Southern Miss. 4 Dawson, Dale, K, E. Kentucky 86 Dawson, Rhett, WR, Florida St. 24 Dean, Ted, S, Wichita 25 Del Rio, Jack, LB, USC 89 Delaney, Jarrod, WR, TCU 80 Delaney, Jarrod, WR, TCU 80 Delaney, Greg, TE, North Carolina 27 Demery, Calvin, WR, Arizona St. 28 Denny, Eart, RB, Missouri 60 Denson, Al, WR, Florida A&M 62 Denton, Bob, DE, Pacific 25 Derby, Dean, DB, Washington 27 Devine, Kevin, CB, California 26 Dictos, Dava, DB, Washington 27 Devine, Kevin, CB, California 26 Dictson, Paul, DT, Baylor 76 Dilk, Soott, T, Memphis 25 Dillon, Terry, CB, Montana 12 Dis, Steve, QB, Stanford 25 Disthman, Cris, CB, Purdue 27 Dixon, David, G, Arizona St. 36 Doresy, Mat, T, Georgia Tech 21 Doss, Mike, S. Ohio State 42 Dozier, LJ, RB, Penn State 48 Dozier, Ukee, CB, Minnesota 35 Dugan, BH, G, Penn State 48 Dozier, Ukee, CB, Minnesota 35 Dusbabek, Mark, LB, Minnesota 36 Duspa, BH, TE, Maryland 37 Dumler, Doug, C, Norfolk State 39 Echemandu, Adimchinobe, RB, California 14 Edinger, Paul, K, Michigan St. 30 Edwards, Brad, S, South Carolina 30 Edwards, Dixon, DB, Michigan St. 	2002-03 2004-03 2004-06 1987 1973 1973 1973 1973 1973 1972 1987-98 1972 1987-98 1972 1987-98 1972 1987-98 1996-97 1986-97 1986-97 1986-97 1986-97 1987-91 2000 1984-04 1978-91 2000 1984-04 1978-91 2000 1984-04 1978-97 1988-99 1988-99 1988-89 1986-88
 17/86 Davis, Nick, WR, Wisconsin 58/50 Davis, Rod, LB, Southern Miss. 4 Dawson, Dale, K, E. Kentucky 86 Dawson, Rhett, WR, Florida St. 42 Dean, Ted, S. Wichita 55 Del Rio, Jack, LB, USC 89 Delaney, Jarod, WR, TCU 80 Denong, Greg, TE, North Carolina 27 Demrey, Calvin, WR, Arizona St. 28 Denong, Al, WR, Horida A&M 62 Denton, Bob, DE, Pacific 25 Det/y, Dean, DB, Washington 27 Devine, Kevin, CB, California 52 Dick, Jim, LB, North Dakota St. 76 Dickson, Paul, DT, Baylor 71 Dixon, David, G, Arizona St. 50 Doleman, Chris, De/LB, Pittsburgh 193 54 Donahue, Oscar, WR, San Jose 65 Dorsey, MR, T, Georgia Tech 21 Doss, Mike, S. Ohio State 42 Dozier, DJ., RB, Penn State 43 Dozier, UAL, T, Genyrai Tech 25 Dugan, Jelf, TE, Maryland 57 Duishabek, Mark, LB, Minnesota 58 Diugan, Jelf, TE, Maryland 50 Dusbabek, Mark, LB, Minnesota 51 Dusbabek, Mark, LB, Minnesota 52 Etemandu, Adimchinobe, RB, California 53 Diesman, Chris, De/LB, Pittsburgh 54 Donahue, Oscar, WR, San Jose 55 Dorsey, Nee, CB, Mardina 55 Diesman, Chris, De/LB, Pittsburgh 56 Dorsey, Hart, TE, Maryland 57 Dumiter, Doug, C, Nebraska 59 Dusbabek, Mark, LB, Minnesota 50 Etemandu, Adimchinobe, RB, California 51 California St. 71 Edwards, Dixon, LB, Michigan St. 51 Edwards, Dixon, LB, Michigan St. 51 Edwards, Dixon, LB, Michigan St. 	2002-03 2004-06 1387 1973 1964 1992-95 1989 1995-98 1995-98 1995-98 1997-92 1961-70 1996-97 1961-72 1961-70 1996-97 1964-70 1996-97 1987-91 1978-94 2007 1987-91 1978-92 2005 1988-89 2005-06
 17/86 Davis, Nick, WR, Wisconsin 58/50 Davis, Rod, LB, Southern Miss. 4 Dawson, Dale, K, E. Kentucky 86 Dawson, Rhett, WR, Florida St. 24 Dean, Ted, S, Wichita 25 Del Rio, Jack, LB, USC 89 Delaney, Jarrod, WR, TCU 80 Delong, Greg, TE, North Carolina 27 Demery, Calvin, WR, Arizona St. 28 Denny, Earl, RB, Missouri 80 Denson, AJ, WR, Florida A&M 82 Denton, Bob, DE, Pacific 25 Derby, Dean, JB, Washington 27 Devine, Kevin, CB, California 52 Dick, Jim, LB, North Dakota St. 76 Dill, Scott, T, Memphis 25 Dishman, Cris, CB, Purdue 71 Dixon, David, G, Arizona St. 81 Donahue, Oscar, WR, San Jose 65 Dorsey, Nat, T, Georgia Tech 21 Doss, Mike, S. Onio State 48 Dozier, U.J., RB, Penn State 48 Dozier, U.J., RB, Penn State 39 Dusbabek, Mark, LB, Minnesota 51 Duma, Bill, G, Penn State 39 Dusbabek, Mark, LB, Minnesota 52 Ete E 64 Early, Michael, G, Norfolk State 39 Echemandu, Adimenione, RB, California 31 Edinger, Paul, K, Michigan St. 36 Edwards, Dixon, LB, ME Louisiana 	2002-03 2004-06 1987 1973 1964 1992-95 1989 1995-98 1972 1987-98 1972 1987-98 1995-98 1972 1987-98 1995-98 1995-98 1995-98 1995-98 1996-97 1996-97 1987-91 1987-91 1987-91 1987-91 1987-91 1987-91 1987-91 1987-91 1987-91 1987-91 1987-91 1987-91 1987-91 1987-91 1987-91 1987-91 1987-91 1987-91 1987-91 1987-91 1988-92 2005 2005 2005 2005 2005 2005-06 1999-92 2005-06 1999-92 2005-06 1999-92 2005-06 1999-92 2005-06 1999-92 2005-06 1999-92 2005-06 1999-92 2005-06 1999-92 2005-06 1999-92 2005-06 1999-92 2005-06 1999-92 2005-06 1999-92 2005-06 1999-92 2005-06 1999-92 2005-06 1999-92 2005-06 1999-92 2005-06 1999-92 2005-06 1999-92 2005-06 1999-92 2005-06 1999-92 2005-06 1999-92 2005-06 1999-92 2005-06 1999-92 2005-06 1999-92 2005-06 1999-92 2005-06 1999-92 2005-06 1999-92 2005-06 1999-92 1997-94 1997-94 1997-94 1997-95 1997-95 1997-95 1997-95 1997-95 1997-95 1997-95 1997-95 1997-95 1997-95 1997-95 1997-95 1997-95 1997-95 1997-95 1997-95 1997-95 1997-95 1997-95 1997-95 1997-95 1997-95 1997-95 1997-95 1997-95 1997-95 1997-95 1997-95 1997-95 1997-95 1997-95 1997-95 1997-95 1997-95 1997-95 1997-95 1997-95 1997-95 1997-95 1997-95 1997-95 1997-95 1997-95 1997-95 1997-95 1997-95 1997-95 1997-95 1997-95 1997-95 1997-95 1997-95 1997-95 1997-95 1997-95 1997-95 1997-95 1997-95 1997-95 1997-95 1997-95 1997-95 1997-95 1997-95 1997-95 1997-95 1997-95 1997-95 1997-95 1997-95 1997-95 1997-95 1997-95 1997-95 1997-95 1997-95 1997-95 1997-95 1997-95 1997-95 1997-95 1997-95 1997-95 1997-95 1997-95 1997-95 1997-95 1997-95 1997-95 1997-95 1997-95 1997-95 1997-95 1997-95 1997-95 1997-95 1997-95 1997-95 1997-95 1997-95 1997-95 1997-95 1997-95 1997-95 1997-95 1997-95 1997-95 1997-95 1997-95 1997-95 1997-95 1997-95 1997-95 1997-95 1997-95 1997-95 1997-95 1997-95 1997-95 1997-95 1997-95 1997-95 1997-95 1997-95 1997-95 1997-95 1997-95 1997-95 1997-95 1997-95 1997-95 1997-95 1997-95 1997-95 1997-95 1997-95 1997-95 1997-95 1997-95 1997-95 1997-95 1997-95 1997-95 1997-95 1997-95 1997-95 1997-95 1997-95 1997-95 1997-95 1997-95 1997-95 1997-95 1997-95 19
 17/86 Davis, Nick, WR, Wisconsin 58/50 Davis, Rod, LB, Southern Miss. 4 Dawson, Dale, K, E. Kentucky 86 Dawson, Rhett, WR, Florida St. 42 Dean, Ted, S. Wichita 55 Del Rio, Jack, LB, USC 89 Delaney, Jarod, WR, TCU 80 Denong, Greg, TE, North Carolina 27 Demrey, Calvin, WR, Arizona St. 28 Denong, Al, WR, Horida A&M 62 Denton, Bob, DE, Pacific 25 Det/y, Dean, DB, Washington 27 Devine, Kevin, CB, California 52 Dick, Jim, LB, North Dakota St. 76 Dickson, Paul, DT, Baylor 71 Dixon, David, G, Arizona St. 50 Doleman, Chris, De/LB, Pittsburgh 193 54 Donahue, Oscar, WR, San Jose 65 Dorsey, MR, T, Georgia Tech 21 Doss, Mike, S. Ohio State 42 Dozier, DJ., RB, Penn State 43 Dozier, UAL, T, Genyrai Tech 25 Dugan, Jelf, TE, Maryland 57 Duishabek, Mark, LB, Minnesota 58 Diugan, Jelf, TE, Maryland 50 Dusbabek, Mark, LB, Minnesota 51 Dusbabek, Mark, LB, Minnesota 52 Etemandu, Adimchinobe, RB, California 53 Diesman, Chris, De/LB, Pittsburgh 54 Donahue, Oscar, WR, San Jose 55 Dorsey, Nee, CB, Mardina 55 Diesman, Chris, De/LB, Pittsburgh 56 Dorsey, Hart, TE, Maryland 57 Dumiter, Doug, C, Nebraska 59 Dusbabek, Mark, LB, Minnesota 50 Etemandu, Adimchinobe, RB, California 51 California St. 71 Edwards, Dixon, LB, Michigan St. 51 Edwards, Dixon, LB, Michigan St. 51 Edwards, Dixon, LB, Michigan St. 	2002-03 2004-06 1387 1973 1964 1992-95 1989 1995-98 1995-98 1995-98 1997-92 1961-70 1996-97 1961-72 1961-70 1996-97 1964-70 1996-97 1987-91 1978-94 2007 1987-91 1978-92 2005 1988-89 2005-06

24	Eilers, Pat, S, Notre Dame	1990-91
11		1972-74
86	Eley, Clifton, TE, Mississippi St.	1987
81	Eller, Carl, DE, Minnesota	1964-78
8	Elling, Aaron, K, Wyoming	2003-04
	73 Elshire, Neil, DE, Oregon	1981-86
47	Emmanuel, Charles, S, W. Virginia	1997
6	Epstein, Hayden, K, Michigan	2002
	Evans, Charles, RB, Clark	1993-98
26	Evans, David, CB, Cent. Arkansas	1986-87
90 31		2007-08
EF	Everett, Eric, CB Texas Tech	1992
51	Farber, Hap, LB, Mississippi	1970
		2005-08
35	Fason, Ciatrick, RB, Florida	2005-06
54	Faust, Paul, LB, Minnesota	1967
91	Fears, Willie, DT, Northwestern St.	1990
64	Feasel, Grant, T, Abilene Christian	1984-86
31	Fenney, Rick, RB, Washington	1987-91
35	Ferguson, Bob, RB, Ohio State	1963
84	Ferguson, Charley, WR, Tennessee St. Ferguson, Robert, WR, Texas A&M	1962
89	Ferguson, Robert, WR, Texas A&M	2007-08
11	Fiedler, Jay, QB, Dartmouth	1998
85	Finch, Steve, WR, Elmhurst	1987
72	Fisk, Jason, DT, Stanford	1995-98
29	Fitzgerald, Jamie, CB, Idaho St.	1987
37 85	Fitzgerald, Mike, CB, Iowa St.	1966-67
79	Flatley, Paul, WR, Northwestern Fonoti, Toniu, G, Nebraska	1963-67
62	Foote, Chris, C, USC	2005 1987-91
44	Foreman, Chuck, RB, Miami (Fla.)	1973-79
67	Fowler, Melvin, C, Maryland	2005
50	Fowlkes, Dennis, LB, West Virginia	1983-85
37	Frampton, Eric, S, Washington State	2007-08
40	Frankhauser, Tom, S, Purdue	1962-63
37	Frank, Donald, CB, Winston-Salem	1995
22	Freeman, Steve, S, Mississippi	1987
12	Frerotte, Gus, QB, Tulsa 200	3-04, '08
83	Frerotte, Gus, QB, Tulsa 200 Frisch, David, TE, Colorado State	1996
37	Frye, Phil, RB, Galifornia Lutheran	1987
27	Fuller, Corey, CB, Florida State	1995-98
29	Fullington, Darrell, S, Miami (Fla.)	
~		1988-90
	<u>G G</u>	
32	G G Galbreath, Tony, RB, Missouri	1981-83
32 66	<mark>G G</mark> Galbreath, Tony, RB, Missouri Gallagher, Frank, G, North Carolina	1981-83 1973
32 66 6	G G Galbreath, Tony, RB, Missouri Gallagher, Frank, G, North Carolina Gallery, Jim, K, Minnesota	1981-83 1973 1990
32 66 6 28	G G Galbreath, Tony, RB, Missouri Gallagher, Frank, G, North Carolina Gallery, Jim, K, Minnesota Gallishaw, Laroni, CB, Murray St.	1981-83 1973 1990 2005
32 66 6	Galbreath, Tony, RB, Missouri Gallagher, Frank, G, North Carolina Gallery, Jim, K, Minnesota Gallishaw, Laroni, CB, Murray St. Galvin, John, LB, Boston College	1981-83 1973 1990
32 66 6 28 90	G G Galbreath, Tony, RB, Missouri Gallagher, Frank, G, North Carolina Gallery, Jim, K, Minnesota Gallishaw, Laroni, CB, Murray St.	1981-83 1973 1990 2005 1989
32 66 28 90 16	G G Galbreath, Tony, RB, Missouri Gallagher, Frank, G, North Carolina Gallery, Jim, K, Minnesota Gallishav, Lanoi, CB, Murray St. Galvin, John, LB, Boston College Ganton, Rich, QB, Delaware Garcia, Teddy, K, NE Louisiana	1981-83 1973 1990 2005 1989 1987-92
32 66 28 90 16 2	G G Galbreath, Tony, RB, Missouri Gallagher, Frank, G, North Carolina Gallagher, Frank, G, North Carolina Gallishaw, Laroni, CB, Murray St. Galvin, John, LB, Boston College Gancia, Teddy, K, NE Louisiana Garnett, Norled, LB, Stanford 199 Garnett, Winfield, DT, Ohio State	1981-83 1973 1990 2005 1989 1987-92 1989
32 66 28 90 16 2 54 92 44	G G Gallbreath, Tony, RB, Missouri Gallagher, Frank, G, North Carolina Gallery, Jim, K, Minnesota Gallishav, Lanoni, CB, Murray St. Galvin, John, LB, Boston College Gancon, Rich, QB, Delaware Garcia, Teddy, K, NE Louisiana Garnett, David, LB, Stanford Garnett, Winfield, DT, Ohio State Gauht, Billy, CB, Texas Christian	1981-83 1973 1990 2005 1989 1987-92 1989 3-94; '96 2001 1961
32 66 28 90 16 2 54 92 44 78	G G Galbreath, Tony, RB, Missouri Gallagher, Frank, G, North Carolina Gallagher, Frank, G, North Carolina Gallishaw, Laroni, CB, Murray St. Galvin, John, LB, Boston College Gannon, Rich, OB, Delaware Garcia, Teddy, K, NE Louisiana Garmett, David, LB, Stanford Garmett, Winfield, DT, Ohio State Gault, Billy, CB, Texas Christian Gay, William, DE, USC	1981-83 1973 1990 2005 1989 1987-92 1989 (3-94; '96 2001 1961 1988
32 66 28 90 16 2 54 92 44 78 3	G G Galbreath, Tony, RB, Missouri Gallagher, Frank, G, North Carolina Gallagher, Frank, G, North Carolina Gallashaw, Laroni, CB, Murray St. Galvin, John, LB, Boston College Gannon, Rich, QB, Delaware Garcia, Teddy, K, NE Louisiana Garnett, Unifield, DT, Ohio State Gaunte, JWinfield, DT, Ohio State Gaurte, JWinfield, DT, Ohio State Gautt, Billy, CB, Texas Christian Gay, William, DE, USC George, Jeff, QB, Illinois	1981-83 1973 1990 2005 1989 1987-92 1989 (3-94; '96 2001 1961 1988 1999
32 66 28 90 16 2 54 92 44 78 3 55	G G Gallbreath, Tony, RB, Missouri Gallagher, Frank, G, North Carolina Gallery, Jim, K, Minnesota Gallishav, Laroni, CB, Murray St. Galvin, John, LB, Boston College Ganton, Rich, DB, Delaware Garcia, Teddy, K, NE Louisiana Garrett, David, LB, Stanford Gartett, Winfield, DT, Ohio State Gault, Billy, CB, Texas Christian Gay, William, DE, USC George, AGN, LB, Stanford	1981-83 1973 1990 2005 1989 1987-92 1989 (3-94; '96 2001 1961 1988 1999 1997
32 66 28 90 16 2 54 92 44 78 3 55 46/	G Galbreath, Tony, RB, Missouri Gallbreath, Tony, RB, Missouri Gallagher, Frank, G, North Carolina Gallagher, Frank, G, North Carolina Gallagher, Jim, K, Minnesota Galvin, John, LB, Boston College Gannon, Rich, OB, Delaware Garnet, David, LB, Stanford Garnett, Winfield, DT, Ohio State Gault, Billy, CB, Texas Christian Gay, William, DE, USC George, Jeff, OB, Illinois George, Jeff, OB, Stanford Ge Gerak, John, TE/G, Penn St.	1981-83 1973 1990 2005 1989 1987-92 1989 (3-94; '96 2001 1961 1988 1999 1997 1993-96
32 66 28 90 16 2 54 92 44 78 3 55 46/ 56	G G Galbreath, Tony, RB, Missouri Gallagher, Frank, G, North Carolina Gallery, Jim, K, Minnesota Gallshav, Lanoni, CB, Murray St. Galvin, John, LB, Boston College Gancia, Teddy, K, NE Louisiana Garreit, Ninfield, DT, Ohio State Gault, Billy, CB, Texas Christian Gay, William, DE, USC George, Jefl, OB, Illinois George, Ard, OB, Illinois George, Ard, DB, Illinois Georgak, John, TE/G, Penn St. Gersbach, Carl, LB, West Chester	1981-83 1973 1990 2005 1989 1987-92 1988-92 1988-92 2001 1961 1961 1999 1999 1999 1993-96 1971-72
32 66 6 28 90 16 2 54 92 44 78 3 55 46/ 56 86	G G Galbreath, Tony, RB, Missouri Gallagher, Frank, G, North Carolina Gallagher, Frank, G, North Carolina Gallishaw, Laroni, CB, Murray SL Gario, Teddy, K, NE Louisiana Garcia, Teddy, K, NE Louisiana Garciat, Teddy, K, NE Louisiana Garatett, Winfield, DT, Ohio State Gautt, Billy, CB, Texas Christian Gay, William, DE, USC George, Jeff, UB, Illinois George, AGn, LB, Stanford G6 Gerak, John, TE/G, Penn SL Gersbach, Carl, LB, West Chester Gillespie, Willie, WR, Tenn-Chattanooga	1981-83 1973 1990 2005 1989 1987-92 1989 13-94; '96 2001 1961 1993 1997 1993-96 1971-72 1987
$\begin{array}{cccc} 32 \\ 66 \\ 28 \\ 90 \\ 16 \\ 2 \\ 54 \\ 92 \\ 44 \\ 78 \\ 3 \\ 55 \\ 46 \\ 56 \\ 86 \\ 42 \end{array}$	<u>G</u> G Galbreath, Tony, RB, Missouri Gallagher, Frank, G, North Carolina Gallagher, Frank, G, North Carolina Gallaghaw, Laroni, CB, Murray St. Galvin, John, LB, Boston College Gannon, Rich, OB, Delaware Garrett, Javid, LB, Stanford Garrett, Javid, LB, Stanford Garrett, Winfield, DT, Ohio State Gautt, Billy, CB, Texas Christian Gay, William, DE, USC George, Jeff, OB, Illinois George, Ron, LB, Stanford Ge Gerak, John TEG, Penn St. Gersbach, Carl, LB, West Chester Gilliam, John, WR, South Carolina St.	1981-83 1973 1990 2005 1989 1987-92 1989 (3-94; '96 2001 1961 1988 1999 1997 1993-96 1971-72 1987 1972-75
$\begin{array}{c} 32 \\ 66 \\ 28 \\ 90 \\ 16 \\ 2 \\ 54 \\ 92 \\ 44 \\ 78 \\ 3 \\ 55 \\ 46 \\ 56 \\ 86 \\ 42 \\ 55 \end{array}$	<u>G</u> G Galbreath, Tony, RB, Missouri Gallagher, Frank, G, North Carolina Gallagher, Frank, G, North Carolina Gallaghaw, Laroni, CB, Murray St. Galvin, John, LB, Boston College Gannon, Rich, OB, Delaware Garrett, Javid, LB, Stanford Garrett, Javid, LB, Stanford Garrett, Winfield, DT, Ohio State Gautt, Billy, CB, Texas Christian Gay, William, DE, USC George, Jeff, OB, Illinois George, Ron, LB, Stanford Ge Gerak, John TEG, Penn St. Gersbach, Carl, LB, West Chester Gilliam, John, WR, South Carolina St.	1981-83 1973 1990 2005 1989 1987-92 1989 1987-92 1989 1997 1993-96 1971-72 1987 1972-75 2006
$\begin{array}{cccccccccccccccccccccccccccccccccccc$	G Glorath, Tony, RB, Missouri Gallbreath, Tony, RB, Missouri Gallagher, Frank, G, North Carolina Gallagher, Frank, G, North Carolina Gallishaw, Laroni, CB, Murray SL Garkin, John, LB, Boston College Garnon, Rich, QB, Delaware Garcia, Teddy, K, NE Louisiana Garreit, David, LB, Stanford Garnett, Winfield, DT, Ohio State Gault, Billy, CB, Texas Christian Gault, Billy, CB, Texas Christian Gault, Billy, CB, Texas Christian Gault, Billy, CB, Texas Christian George, Ron, LB, Stanford George, Ang, LB, Stanford George, Ang, LB, Stanford George, Ang, LB, Stanford George, Ron, LB, Stanford George, Ron, LB, Stanford Gliespie, Willie, WR, Tenn-Chattanooga Gilliam, John, WR, South Carolina St. Glenn, Vencie, S, Indiana St.	1981-83 1973 1990 2005 1989 1987-92 2001 1961 1961 1999 1997 1993-96 1971-72 1987 1972-75 2006 1992-94
$\begin{array}{c} 32 \\ 66 \\ 28 \\ 90 \\ 16 \\ 2 \\ 54 \\ 92 \\ 44 \\ 78 \\ 3 \\ 55 \\ 46 \\ 56 \\ 86 \\ 42 \\ 55 \end{array}$	<u>G</u> G Galbreath, Tony, RB, Missouri Gallagher, Frank, G, North Carolina Gallagher, Frank, G, North Carolina Gallagher, Frank, G, North Carolina Gallishaw, Laroni, CB, Murray St. Gavin, John, LB, Boston College Gannon, Rich, OB, Delaware Garcia, Teddy, K, NE Louisiana Garnett, David, LB, Stanford Garnett, Winfield, DT, Ohio State Gault, Billy, CB, Texas Christian Gay, William, DE, USC George, Jeff, OB, Illinois George, Jeff, OB, Illinois George, Jeff, OB, Stanford G Gerak, John, TE/G, Penn St. Gersbach, Card, LB, West Chester Gillespie, Willie, WR, Tenn-Chattanooga Gilliam, John, WR, South Carolina St. Glenn, Jason, LB, Texas A&M Glenn, Vencie, S, Indiana St. Glover, Andrew, TE, Grambling	1981-83 1973 1990 2005 1989 1987-92 1989 1987-92 1989 1997 1993-96 1971-72 1987 1972-75 2006
$\begin{array}{cccccccccccccccccccccccccccccccccccc$	G Glagherth, Tony, RB, Missouri Gallagher, Frank, G, North Carolina Gallerg, Frank, G, North Carolina Gallerg, Jim, K, Minnesota Gallishav, Lanoni, CB, Murray St. Galvin, John, LB, Boston College Gancia, Teddy, K, NE Louisiana Garrett, David, LB, Stanford Garnett, Winfield, DT, Ohio State Gauth, Billy, CB, Texas Christian Gav, William, DE, USC George, Aon, LB, Stanford George, Aon, LB, West Chester Gillespie, Willie, WR, TennChattanooga Gilliam, John, WR, South Carolina St. Glover, Andrew, TE, Grambling Glover, Andrew, TE, Grambling Goff, Robert, DT, Aubum	1981-83 1973 1990 2005 1987-92 1988 3-94; '96 2001 1961 1988 1999 1997 1997-95 1971-72 1987 1972-75 2006 1992-94 1997-99
$\begin{array}{cccccccccccccccccccccccccccccccccccc$	 G. G. Galbreath, Tony, RB, Missouri Gallagher, Frank, G, North Carolina Gallery, Jim, K, Minnesota Gallshav, Lanoni, CB, Murray St. Galvin, John, LB, Boston College Gannon, Rich, QB, Delaware Garcia, Teddy, K, NE Louisiana Garnett, Winfield, DT, Ohio State Gault, Billy, CB, Texas Christian Gay, William, DE, USC George, Jefl, OB, Illinois George, Ron, LB, Stanford Gersbach, Carl, LB, West Chester Gillespie, Willie, WR, Foun-Chattanooga Gilliam, John, TE/G, Penn St. Gersbach, Carl, LB, West Chester Gillespie, Willie, WR, South Carolina St. Glover, Andrey, LB, Wast Chester Gillespie, William, John, WR, South Carolina St. Glover, Andrey, TE, Grambling Goff, Robert, DT, Auburn Goldberg, Adam, G, Wyoming Goodridge, Bob, WR, Vanderbilt 	1981-83 1973 1990 2005 1989 1987-92 2001 1961 1961 1961 1971-72 1993-96 1971-72 1993-96 1971-72 1993-99 1972-75 2006 1992-94 1992-94 1992-99 1996 2004-05
$\begin{array}{cccccccccccccccccccccccccccccccccccc$	G Glorath, Tony, RB, Missouri Gallagher, Frank, G, North Carolina Gallagher, Frank, G, North Carolina Gallagher, Frank, G, North Carolina Gallishaw, Laroni, CB, Murray SL Garioa, Teddy, K, NE Louisiana Garcia, Teddy, K, NE Louisiana Garrett, David, LB, Stanford Garati, Kli, K, NE Louisiana Garnett, Winfield, DT, Ohio State Gauth, Billy, CS, Texas Christian Gav, Statu, Stanford George, Aon, LB, Texas A&M Glenn, Joon, TE/G, Penn SL Gersbach, Carl, LB, West Chester Gillispie, Wille, WR, Tenn-Chattanooga Gillenn, John, WR, South Carolina SL Glover, Andrew, TE, Grambling Godr, Robert, DT, Auburn Goldberg, Adam, G, Wyoming Goodrum, Charles, G, Florida A&M	1981-83 1973 1990 2005 1989 1987-92 2019 1987-92 2001 1961 1993-96 1971-72 1983-96 1971-72 1987-99 1996 2004-05 1968 1972-78
$\begin{array}{cccccccccccccccccccccccccccccccccccc$	<u>G</u> Galbreath, Tony, RB, Missouri Gallagher, Frank, G, North Carolina Gallagher, Frank, G, North Carolina Gallagher, Frank, G, North Carolina Gallishaw, Laroni, CB, Murray St. Garbi, John, LB, Boston College Gannon, Rich, QB, Delaware Garcia, Teddy, K, NE Louisiana Garnett, David, LB, Stanford Garnett, Winfield, DT, Ohio State Gault, Billy, CB, Texas Christian Gault, Billy, CB, Texas Christian Gault, Billy, CB, Texas Christian Gault, Billy, CB, Texas Christian Gay, William, DE, USC George, AO, LB, Stanford Gergera, Ron, LB, Stanford Gellespie, Willie, WF, Tenn-Chatanooga Gilliam, John, WR, South Carolina St. Glenn, Vancie, S, Indiana St. Glover, Andrew, TE, Grambling Goldberg, Adam, G, Wyoming Goodringe, Bob, WR, Vanderbilt Goodrum, Charles, G, Florida A&M as Goodwin, Hunter, TE, Texas A&M 1996:	1981-83 1973 1990 2005 1989 1987-92 1989 1987-92 2001 1961 1988 1999 1997 1993-96 1971-72 1972-75 2006 1992-94 1997-99 1992-94 1997-99 1996 2004-05 1968 1972-78 98,02-03
$\begin{array}{cccccccccccccccccccccccccccccccccccc$	G G Gallbreath, Tony, RB, Missouri Gallagher, Frank, G, North Carolina Gallery, Jim, K, Minnesota Gallishav, Laroni, CB, Murray St. Galvin, John, LB, Boston College Gannon, Rich, QB, Delaware Garcia, Teddy, K, NE Louisiana Garnett, Winfield, DT, Ohio State Gault, Billy, CB, Texas Christian Gay, William, DE, USC George, Jefl, OB, Illinois George, Ron, LB, Stanford Ge Gerska, John, TE/G, Penn St. Gersbach, Carl, LB, West Chester Gillespie, Willie, WR, Tenn-Chattanooga Gilliam, John, WR, South Carolina St. Glover, Andrew, TE, Grambling Godrif, Robert, DT, Auburn Goldberg, Adam, G, Wyoming Goodridg, Bob, WR, Vanderbilt Goodrum, Charles, G, Florida A&M 1996 Gordon, Charles, CB, Yanasa	1981-83 1973 1990 2005 1989 1987-92 2001 1961 1981 1983 1993 1997 1972-75 2006 1992-94 1997-99 1996 2004-05 1968 1972-78 98,02-03
$\begin{array}{cccccccccccccccccccccccccccccccccccc$	G Glibreath, Tony, RB, Missouri Gallagher, Frank, G, North Carolina Gallagher, Frank, G, North Carolina Gallagher, Frank, G, North Carolina Gallishaw, Laroni, CB, Murray SL Garioa, Teddy, K, NE Louisiana Garcia, Teddy, K, NE Louisiana Garreit, David, LB, Stanford Garait, Billy, CK, NE Louisiana Garnett, Winfield, DT, Ohio State Gauth, Billy, CB, Texas Christian Gav, Statu, Stanford George, Aon, LB, Texas A&M Glenn, Joon, TE/G, Penn SL Gersbach, Carl, LB, West Chester Gillispie, Willie, WR, Tenn-Chattanooga Gillespie, Willie, WR, Tenn-Chattanooga Gillenn, Vencie, S, Indiana SL Glover, Andrew, TE, Grambling Goodrum, Charles, G, Florida A&M Soodrum, Charles, G, By Anasea Gordan, Charles, GB, Kansas Graham, Scottie, RB, Qhio SL	1981-83 1973 1990 2005 1989 1987-92 2084,'36 2001 1961-1993-94 1997-92 1993-96 1971-72 2006 1992-94 1997-99 1996 1997-99 1996 1992-98 1996 1992-98 1996 1998-98 1998-98 1998-98 1998-98
$\begin{array}{cccccccccccccccccccccccccccccccccccc$	G. G. Galbreath, Tony, RB, Missouri Gallagher, Frank, G, North Carolina Gallery, Jim, K, Minnesota Gallshav, Lanni, CB, Murray St. Galvin, John, LB, Boston College Gannon, Rich, GB, Delaware Garcia, Teddy, K, NE Louisiana Garnett, Winfield, DT, Ohio State Gautt, Billy, CB, Texas Christian Gay, William, DE, USC George, Jeff, OB, Illinois George, Ale, DB, Illinois George, Ale, Chester Gillespie, Willie, WR, Fenn-Chattanooga, Gilliam, John, LB, Stanford Se, Inden, Jason, LB, Texas A&M Glenn, Vencle, S, Indiana St. Glenn, Jason, LB, Texas A&M Glen, Vencle, Aburn, TE, Grambling Godf, Robert, DT, Auburn Goldberg, Adam, G, Wyoming Goodridge, Bob, WR, Vanderbilt Goodrum, Charles, CB, Kansas A&M 196-Gordon, Charles, CB, Kansas Kan 196-Gordon, Charles, CB, Kansas Kan 1996-Gordon, Charles, CB, Kansas Ka	1981-83 1973 1990 2005 1989 1989-90 2001 1987-92 2001 1987-92 1993-96 1971-72 2006 1971-72 2006 1972-75 2006 1972-75 2006 1972-75 2006 1972-75 2006 1972-75 2006 1972-75 2004-05 1982-94 1972-75 1988 1972-75 1988 1972-75 1988 1972-75 1988 1972-75 1989-84 1972-75 1982-94 1972-75 1982-94 1972-75 1982-94 1972-75 1982-94 1972-75 1982-94 1972-75 1982-94 1972-75 1982-94 1972-75 1982-94 1972-75 1982-94 1972-75 1982-94 1972-75 1982-94 1972-75 1982-94 1972-75 1982-94 1972-75 1982-94 1972-75 1982-94 1972-75 1982-94 1992-94 1992-94 1992-94 1992-94 1992-94 1992-94 1992-94 1992-94 1992-94 1992-94 1992-94 1992-94 1992-94 1992-94 1992-94 1992-94 1992-94 1992-94 1992-94 1992-94 1992-94 1992-94 1992-94 1992-94 1992-94 1992-94 1992-94 1992-94 1992-94 1992-94 1992-94 1992-94 1992-94 1992-94 1992-94 1992-94 1992-94 1992-94 1992-94 1992-94 1992-94 1992-94 1992-94 1992-94 1992-94 1992-94 1992-94 1992-94 1992-94 1992-94 1992-94 1992-94 1992-94 1992-94 1992-94 1992-94 1992-94 1992-94 1992-94 1992-94 1992-94 1992-94 1992-94 1992-94 1992-94 1992-94 1992-94 1992-94 1992-94 1992-94 1992-94 1992-94 1992-94 1992-94 1992-94 1992-94 1992-94 1992-94 1992-94 1992-94 1992-94 1992-94 1993-96 1993-96 1993-96 1993-96 1993-96 1993-96 1993-96 1993-96 1993-96 1993-96 1993-96 1993-96 1993-96 1993-96 1993-96 1993-96 1993-96 1993-96 1993-96 1993-96 1993-96 1993-96 1993-96 1993-96 1993-96 1993-96 1993-96 1993-96 1993-96 1993-96 1993-96 1993-96 1993-96 1993-96 1993-96 1993-96 1993-96 1993-96 1993-96 1993-96 1993-96 1993-96 1993-96 1993-96 1993-96 1993-96 1993-96 1993-96 1993-96 1993-96 1993-96 1993-96 1993-96 1993-96 1993-96 1993-96 1993-96 1993-96 1993-96 1993-96 1993-96 1993-96 1993-96 1993-96 1993-96 1993-96 1993-96 1993-96 1993-96 1993-96 1993-96 1993-96 1993-96 1993-96 1993-96 1993-96 1993-96 1993-96 1993-96 1993-96 1993-96 1993-96 1993-96 1993-96 1993-96 1993-96 1993-96 1993-96 1993-96 1993-96 1993-96 1993-96 1993-96 1993-96 1993-96 1993-96 1993-96 1993-96 1993-96 1993-96 1993-96 1993-96 1993-96 1993-96 1993-96 1993-96 1993-96 1993-96 1993-96 1993-96 1
$\begin{array}{cccccccccccccccccccccccccccccccccccc$	G Glibreath, Tony, RB, Missouri Gallbreath, Tony, RB, Missouri Gallagher, Frank, G, North Carolina Galler, Frank, G, North Carolina Galler, Kank, Minnesota Gallishav, Lanoni, CB, Murray St. Gariota, Teddy, K, NE Louisiana Garnett, David, LB, Stanford Garnett, Ninfleid, DT, Ohio State Gauth, Billy, CB, Texas Christian Gary, Milliam, DE, USC George, Jeff, OB, Illinois George, Ano, LB, Stanford George, Ano, LB, Stanford George, Ano, LB, Stanford George, Ano, LB, Stanford George, Ano, LB, Stanford Gersbach, Carl, LB, Texas Christian Gillismi, John, TE/G, Penn St. Gersbach, Carl, LB, Texas Chester Gillespie, Willie, WR, TennChattanooga Gilliam, John, WR, South Carolina St. Glover, Andrew, TE, Grambling Godri, Robert, DI, Auburn Goldberg, Adam, G, Wyoming Goodrum, Charles, G, Florida A&M Soodwin, Hunter, TE, Texas A&M 1996- Gordon, Charles, CB, Anasas Graham, Scottie, RB, Onio St. Graves, Rory, T, Ohio State Grav, Torrian, S, Virginia Tech	1981-83 1990 2005 1989 1987-92 2005 1989 1989-92 2001 1981-92 1993 1997 1993-96 1992-94 1997-92 1997-92 1996 1992-94 1996 1992-98 1992-98 1992-98 1993-98
$\begin{array}{cccccccccccccccccccccccccccccccccccc$	G Glibreath, Tony, RB, Missouri Gallagher, Frank, G, North Carolina Gallagher, Frank, G, North Carolina Gallagher, Frank, G, North Carolina Galleshaw, Laroni, CB, Murray SL Galvin, John, LB, Boston College Gannon, Rich, QB, Delaware Garcia, Teddy, K, NE Louisiana Garreit, David, LB, Stanford Garnett, Winfield, DT, Ohio State Gauth, Billy, CB, Texas Christian Gauth, Billy, CB, Fexas Christian Gauth, Billy, CB, Fexas Christian Gauth, Billy, CB, Stanford George, Aol, LB, Stanford Gillespie, Willie, WR, Tenn-Chattanooga Gillispie, Willie, WR, Tenn-Chattanooga Gillespie, Willie, WR, Tenn-Chattanooga Gillespie, Willie, WR, Tenn-Chattanooga Gillegn, Vander, S, Indiana SL Glover, Andrew, TE, Grambling Godrif, Robert, DT, Auburn Goldberg, Adam, G, Wyoming Goodrum, Charles, G, Florida A&M Sododwin, Hunter, TE, Texas A&M 1996- Gordann, Charles, G, Borida A&M Sododwin, Hunter, TE, Texas A&M 1996- Gordann, Charles, GB, Mois SL Grawa, Scritti, RB, Ohio SL Grawa, Torrian, S, Virginia Tech Grecni, Dick, LB, Ohio	1981-83 1990 2005 1989 1989 1987-92 2001 1989-92 2001 1987-92 2001 1971-72 1987-95 2004-05 1992-94 1992-94 1992-94 1992-94 1992-95 1992-95 1992-95 1992-96 1993-96 1993-96 1993-96 1993-96 1993-96
$\begin{array}{cccccccccccccccccccccccccccccccccccc$	 G. G. Galbreath, Tony, RB, Missouri Gallagher, Frank, G, North Carolina Gallery, Jim, K, Minnesota Gallshav, Lanoni, CB, Murray St. Galvin, John, LB, Boston College Gannon, Rich, QB, Delaware Garcia, Teddy, K, NE Louisiana Garnett, Winfield, DT, Ohio State Gault, Billy, CB, Texas Christian Gay, William, DE, USC George, Jefl, OB, Illinois George, Ron, LB, Stanford Gersbach, Carl, LB, West Chester Gillespie, Willie, WR, Foun Catalanoga, B, Texas A&M Glenn, Vencie, S, Indiana St. Glover, Andrew, TE, Grambling Gotf, Robert, DT, Abburn Goldberg, Adam, G, Wyoming Goodridge, Bob, WR, Vanderbilt Goodrum, Charles, CB, Horida A&M Si Goodwin, Hunter, TE, Texas A&M 1996-Gordon, Charles, CB, Kansas Graham, Scottle, RB, Ohio State Gray, Torian, S, Virginia Tech Green, Tokk, LB, Weit Chester Graves, Rory, Tohio State Gray, Torian, S, Virginia Tech Green, Tokk, LB, William & Mary 	1981-83 1973 1990 2005 1989 1987-92 2001 1989 1987-92 2001 1993-96 1997-97 1993-96 1997-97 1997-97 2006 2004-05 1997-99 1996 2004-05 1997-99 1996 1997-99 1996 1997-99 1996 1997-99 1996 1997-99 1997-91 1997-91 1997-91 1997-91 1997-91 1997-91 1997-91 1997-91 1997-91 1997-91 1997-91 1997-91 1997-91 1997-91 1997-91 1997-91 1997-91 1997-91 1997-91 1997-91 1997-91 1997-91 1997-91 1997-91 1997-91 1997-91 1997-91 1997-91 1997-91 1997-91 1997-91 1997-91 1997-91 1997-91 1997-91 1997-91 1997-91 1997-91 1997-91 1997-91 1997-91 1997-91 1997-91 1997-91 1997-91 1997-91 1997-91 1997-91 1997-91 1997-91 1997-91 1997-91 1997-91 1997-91 1997-91 1997-91 1997-91 1997-91 1997-91 1997-91 1997-91 1997-91 1997-91 1997-91 1997-91 1997-91 1997-91 1997-91 1997-91 1997-91 1997-91 1997-91 1997-91 1997-91 1997-91 1997-91 1997-91 1997-91 1997-91 1997-91 1997-91 1997-91 1997-91 1997-91 1997-91 1997-91 1997-91 1997-91 1997-91 1997-91 1997-91 1997-91 1997-91 1997-91 1997-91 1997-91 1997-91 1997-91 1997-91 1997-91 1997-91 1997-91 1997-91 1997-91 1997-91 1997-91 1997-91 1997-91 1997-91 1997-91 1997-91 1997-91 1997-91 1997-91 1997-91 1997-91 1997-91 1997-91 1997-91 1997-91 1997-91 1997-91 1997-91 1997-91 1997-91 1997-91 1997-91 1997-91 1997-91 1997-91 1997-91 1997-91 1997-91 1997-91 1997-91 1997-91 1997-91 1997-91 1997-91 1997-91 1997-91 1997-91 1997-91 1997-91 1997-91 1997-91 1997-91 1997-91 1997-91 1997-91 1997-91 1997-91 1997-91 1997-91 1997-91 1997-91 1997-91 1997-91 1997-91 1997-91 1997-91 1997-91 1997-91 1997-91 1997-91 1997-91 1997-91 1997-91 1997-91 1997-91 1997-91 1997-91 1997-91 1997-91 1997-91 1997-91 1997-91 1997-91 1997-91 1997-91 1997-91 1997-91 1997-91 1997-91 1997-91 1997-91 1997-91 1997-91 1997-91 1997-91 1997-91 1997-91 1997-91 1997-91 1997-91 1997-91 1997-91 1997-91 1997-91 1997-91 1997-91 1997-91 1997-91 1997-91 1997-91 1997-91 1997-91 1997-91 1997-91 1997-91 1997-91 1997-91 1997-91 1997-91 1997-91 1997-91 1997-91 1997-91 1997-91 1997-91 1997-91 1997-91 1997-91 1997-91 1997-91 1997-91 1997-91 1997-91 1997-91 1997-91 1997-91 1997-
$\begin{array}{cccccccccccccccccccccccccccccccccccc$	G Glibreath, Tony, RB, Missouri Gallbreath, Tony, RB, Missouri Gallagher, Frank, G, North Carolina Gallery, Jim, K, Minnesota Gallishav, Laroni, CB, Murray St. Galvin, John, LB, Boston College Gancia, Teddy, K, NE Louisiana Garrett, David, LB, Stanford Gardi, Teddy, K, NE Louisiana Garnett, Winfield, DT, Ohio State Gauth, Billy, CB, Texas Christian Gav, William, DE, USC George, Aon, LB, Stanford George, Aon, LB, Texas Acht Glesrbach, Carl, LB, West Chester Gillisapie, Willie, WR, TennChattanooga Gilliam, John, WR, South Carolina St. Glover, Andrew, TE, Grambling Goodrum, Charles, G, Florida A&M Soodwin, Hunter, TE, Texas A&M 1996- Gordon, Charles, CB, Anasas Graham, Scottie, RB, Ohio St. Grava, Torian, S, Virginia Tech Green, Marcellus, CB, Arizona Mary Marcellus, CB, Arizona	1981-83 1973 1990 2005 1989 1987-92 2001 1989 1989-92 2001 1987-92 1997-93 1997-92 1997-99 1996 1997-98 1997-98 1996 1992-98 1993-96 1993-96 1993-98 1993-96 1993-98 1993-98 1997-98 1997-98 1997-98 1997-98 1997-98 1997-98 1997-98 1997-98 1997-98 1997-98 1997-98 1997-98 1997-98 1997-98 1997-98 1997-98 1997-98 1997-98 1997-98 1997-98 1997-98 1997-98 1997-98 1997-98 1997-98 1997-98 1997-98 1997-98 1997-98 1997-98 1997-98 1997-98 1997-98 1997-98 1997-98 1997-98 1997-98 1997-98 1997-98 1997-98 1997-98 1997-98 1997-98 1997-98 1997-98 1997-98 1997-98 1997-98 1997-98 1997-98 1997-98 1997-99 1997-99 1997-99 1997-99 1995-99 1995-99 1997-99 1997-99 1995-99 1997-99 1997-99 1997-99 1995-99 1997-99 1997-99 1997-99 1997-99 1997-99 1997-99 1997-99 1997-99 1997-99 1997-99 1997-99 1997-99 1996-99 1997-99 1997-99 1996-99 1997-99 1996-99 1997-99 1996-99 1997-99 1996-99 1996-99 1996-99 1996-99 1997-99 1996-99 1996-99 1996-99 1996-99 1996-99 1996-99 1996-99 1997-99 1996-99 1997-99 1996-99 1997-99 1997-99 1997-99 1997-99 1997-99 1998-99 1997-99 1997-99 1997-99 1997-99 1997-99 1997-99 1997-99 1997-99 1997-99 1997-99 1997-99 1997-99 1997-99 1997-99 1997-99 1997-99 1997-99 1997-99 1997-99 1997-99 1997-99 1997-99 1997-99 1997-99 1997-99 1997-99 1997-99 1997-99 1997-99 1997-99 1997-99 1997-99 1997-99 1997-99 1997-99 1997-99 1997-99 1997-99 1997-99 1997-99 1997-99 1997-99 1997-99 1997-99 1997-99 1997-99 1997-99 1997-99 1997-99 1997-99 1997-99 1997-99 1997-99 1997-99 1997-99 1997-99 1997-99 1997-99 1997-99 1997-99 1997-99 1997-99 1997-99 1997-99 1997-99 1997-99 1997-99 1997-99 1997-99 1997-99 1997-99 1997-99 1997-99 1997-99 1997-99 1997-99 1997-99 1997-99 1997-99 1997-99 1997-99 1997-99 1997-99 1997-99 1997-99 1997-99 1997-99 1997-99 1997-99 1997-99 1997-99 1997-99 1997-99 1997-99 1997-99 1997-99 1997-99 1997-99 1997-99 1997-99 1997-99 1997-99 1997-99 1997-99 1997-99 1997-99 1997-99 1997-99 1997-99 1997-99 1997-99 1997-99 1997-99 1997-99 1997-99 1997-99 1997-99 1997-99 1997-99 1997-99 1997-99 1997-99 1997-99 1997-99 1997-99 1997-99 1997-99 1
$\begin{array}{cccccccccccccccccccccccccccccccccccc$	G Glibreath, Tony, RB, Missouri Gallbreath, Tony, RB, Missouri Gallagher, Frank, G, North Carolina Gallagher, Frank, G, North Carolina Galleshaw, Laroni, CB, Murray SL Galvin, John, LB, Boston College Gannon, Rich, QB, Delaware Garcia, Teddy, K, NE Louisiana Garreit, David, LB, Stanford Garnett, Winfield, DT, Ohio State Gauth, Billy, CB, Feas Christian Gauth, Billy, CB, Feas Christian Gauth, Billy, CB, Feas Christian Gauth, Billy, CB, Feas Christian George, Ron, LB, Stanford George, Ron, LB, Stanford George, Ale, LB, Stanford George, And, LB, Stanford George, Ron, LB, Stanford Goldberg, Adam, G, Wyoming Gooldberg, Adam, G, Wyoming Goodrum, Charles, G, Horida A&M Sa Goodwin, Hunter, TE, Texas A&M 1996- Gordam, Charles, G, Horida A&M Sa Goodwin, Hunter, TE, Texas A&M 1996- Gordam, Charles, G, Horida A&M Sa Goodwin, Hunter, TE, Texas A&M 1996- Gordam, Charles, G, Horida A&M Sa Goodwin, Hunter, TE, Texas A&M 1996- Gordam, Charles, G, Horida A&M Sa Goodwin, Hunter, TE, Texas A&M 1996- Gordam, Charles, G, Horida A&M Sa Goodwin, Hunter, TE, Texas A&M 1996- Gordam, Charles, G, Horida A&M Sa Goodwin, Hunter, TE, Texas A&M 1996- Gordam, Charles, G, Horida A&M Sa Goodwin, Hunter, TE, Texas A&M 1996- Gordam, Charles, G, Horida A&M Sa Goodwin, Hunter, TE, Texas A&M 1996- Gordam, Charles, G, Horida A&M Sa Goodwin, Hunter, TE, Texas A&M 1996- Granm, Scottik, BR, Ohio St. Granm, Scottik, BR, Ohio St. Granma, Scottik, BR, Ohio St. Green, Noth, A, B, Jowa	1981-83 1990 2005 1989 1989 1987-92 2001 1989-92 2001 1987-92 2001 1971-72 1987-95 2004-05 1992-94 1992-94 1992-94 1992-94 1992-99 1992-94 1992-99 1992-99 1992-99 1992-99 1992-99 1992-99 1993-96 1993-96 1993-96 1993-96 1993-96 1993-96 1993-96 1993-96 1993-96 1993-96 1993-96 1993-96 1993-96 1993-96 1993-96 1993-96 1993-96 1993-96 1993-96 1993-96 1993-96 1993-96 1993-96 1993-96 1993-96 1993-96 1993-96 1993-96 1993-96 1993-96 1993-96 1993-96 1993-96 1993-96 1993-96 1993-96 1993-96 1993-96 1993-96 1993-96 1993-96 1993-96 1993-96 1993-96 1993-96 1993-96 1993-96 1993-96 1993-96 1993-96 1993-96 1993-96 1993-96 1993-96 1993-96 1993-96 1993-96 1993-96 1993-96 1993-96 1993-96 1993-96 1993-96 1993-96 1993-96 1993-96 1993-96 1993-96 1993-96 1993-96 1993-96 1993-96 1993-96 1993-96 1993-96 1993-96 1993-96 1993-96 1993-96 1993-96 1993-96 1993-96 1993-96 1993-96 1993-96 1993-96 1993-96 1993-96 1993-96 1993-96 1993-96 1993-96 1993-96 1993-96 1993-96 1993-96 1993-96 1993-96 1993-96 1993-96 1993-96 1993-96 1993-96 1993-96 1993-96 1993-96 1993-96 1993-96 1993-96 1993-96 1993-96 1993-96 1993-96 1993-96 1993-96 1993-96 1993-96 1993-96 1993-96 1993-96 1993-96 1993-96 1993-96 1993-96 1993-96 1993-96 1993-96 1993-96 1993-96 1993-96 1993-96 1993-96 1993-96 1993-96 1993-96 1993-96 1993-96 1993-96 1993-96 1993-96 1993-96 1993-96 1993-96 1993-96 1993-96 1993-96 1993-96 1993-96 1993-96 1993-96 1993-96 1993-96 1993-96 1993-96 1993-96 1993-96 1993-96 1993-96 1993-96 1993-96 1993-96 1993-96 1993-96 1993-96 1993-96 1993-96 1993-96 1993-96 1993-96 1993-96 1993-96 1993-96 1993-96 1993-96 1993-96 1993-96 1993-96 1993-96 1993-96 1993-96 1993-96 1993-96 1993-96 1993-96 1993-96 1993-96 1993-96 1993-96 1993-96 1993-96 1993-96 1993-96 1993-96 1993-96 1993-96 1993-96 1993-96 1993-96 1993-96 1993-96 1993-96 1993-96 1993-96 1993-96 1993-96 1993-96 1993-96 1993-96 1993-96 1993-96 1993-96 1993-96 1993-96 1993-96 1993-96 1993-96 1993-96 1993-96 1993-96 1993-96 1993-96 1993-96 1993-96 1993-96 1993-96 1993-96 1993-96 1993-96 1993-96 1993-96 1993-96 1993-96 199
$\begin{array}{cccccccccccccccccccccccccccccccccccc$	 G. G. Galbreath, Tony, RB, Missouri Gallagher, Frank, G, North Carolina Gallery, Jim, K, Minnesota Gallshav, Lanoni, CB, Murray St. Galvin, John, LB, Boston College Gannon, Rich, QB, Delavare Garcia, Teddy, K, NE Louisiana Garnett, Winfield, DT, Ohio State Gault, Billy, CB, Texas Christian Gay, William, DE, USC George, Jefl, OB, Illinois George, Ron, LB, Stanford Gersbach, Carl, LB, West Chester Gillespie, Willie, WR, Fenn -Chattanooga Gilliam, John, WR, South Carolina St. Glover, Andrey, LB, Watth Carolina St. Glover, Andrey, LB, West Chester Gillespie, Wille, WR, Fenn -Chattanooga Gilliam, John, WR, South Carolina St. Glover, Andrey, TE, Grambling Goff, Robert, DT, Auburn Goldberg, Adam, G, Wyonning Goording, Bob, WR, Vanderbilt Goordrum, Charles, GF, Horida A&M 1996. Gordon, Charles, CB, Kansas Graham, Scottie, RB, Ohio State Grave, Rory, Tohio State Grave, Torian, S, Virginia Tech Green, Ibck, LB, William & Mary Greene, Marcellus, CB, Arizona Greinwa, Chad, LB, Iowa Griffin, Cedinc, CB, Texas 	1981-83 1973 1990 2005 1989 1987-92 2001 1989 1989-92 2001 1987-92 1997-92 1997-92 1997-92 1996 1997-98 1996 1972-78 48,020-03 1998 49,020-03 1998 1997-98 1997-98 1997-98 1997-98 1997-98 1997-98 1997-98 1997-98 1997-98 1997-98 1997-98 1997-98 1997-98 1997-98 1997-98 1997-98 1997-98 1997-98 1997-98 1997-98 1997-98 1997-98 1997-98 1997-98 1997-98 1997-98 1997-98 1997-98 1997-98 1997-98 1997-98 1997-98 1997-98 1997-98 1997-98 1997-98 1997-98 1997-98 1997-98 1997-98 1997-98 1997-98 1997-98 1997-98 1997-98 1997-98 1997-98 1997-98 1997-98 1997-98 1997-98 1997-98 1997-98 1997-98 1997-99 1997-99 1997-99 1997-99 1995-99 1995-99 1997-99 1995-99 1997-99 1995-99 1997-99 1995-99 1997-99 1995-99 1997-99 1995-99 1997-99 1995-99 1997-99 1995-99 1997-99 1995-99 1995-99 1995-99 1997-99 1995-99 1995-99 1995-99 1995-99 1995-99 1995-99 1995-99 1995-99 1995-99 1995-99 1995-99 1995-99 1995-99 1995-99 1995-99 1995-99 1995-99 1995-99 1995-99 1995-99 1995-99 1995-99 1995-99 1995-99 1995-99 1995-99 1995-99 1995-99 1995-99 1995-99 1995-99 1995-99 1995-99 1995-99 1995-99 1995-99 1995-99 1995-99 1995-99 1995-99 1995-99 1995-99 1995-99 1995-99 1995-99 1995-99 1995-99 1995-99 1995-99 1995-99 1995-99 1995-99 1995-99 1995-99 1995-99 1995-99 1995-99 1995-99 1995-99 1995-99 1995-99 1995-99 1995-99 1995-99 1995-99 1995-99 1995-99 1995-99 1995-99 1995-99 1995-99 1995-99 1995-99 1995-99 1995-99 1995-99 1995-99 1995-99 1995-99 1995-99 1995-99 1995-99 1995-99 1995-99 1995-99 1995-99 1995-99 1995-99 1995-99 1995-99 1995-99 1995-99 1995-99 1995-99 1995-99 1995-99 1995-99 1995-99 1995-99 1995-99 1995-99 1995-99 1995-99 1995-99 1995-99 1995-99 1995-99 1995-99 1995-99 1995-99 1995-99 1995-99 1995-99 1995-99 1995-99 1995-99 1995-99 1995-99 1995-99 1995-99 1995-99 1995-99 1995-99 1995-99 1995-99 1995-99 1995-99 1995-99 1995-99 1995-99 1995-99 1995-99 1995-99 1995-99 1995-99 1995-99 1995-99 1995-99 1995-99 1995-99 1995-99 1995-99 1995-99 1995-99 1995-99 1995-99 1995-99 1995-99 1995-99 1995-99 1995-99 1995-99 1995-99 1995-99 1995-99 1995-99 1995-99 1995-99 199
$\begin{array}{cccccccccccccccccccccccccccccccccccc$	G Glibreath, Tony, RB, Missouri Gallagher, Frank, G, North Carolina Gallagher, Frank, G, North Carolina Gallagher, Frank, G, North Carolina Gallagher, Frank, G, North Carolina Gallishaw, Laroni, CB, Murray SL Gardia, Teddy, K, NE Louisiana Garreit, David, LB, Stanford Garnett, Unifield, DT, Ohio State Gauth, Billy, CS, Texas Christian Gav, Stath, K, NE Louisiana Garnett, Unifield, DT, Ohio State George, Aon, LB, Stanford George, Aon, LB, Texas A&M Glenn, Jaon, LB, Texas A&M Glenn, Vencie, S, Indiana SL Glover, Andrew, TE, Grambling Goodrum, Charles, G, Florida A&M Soodrum, Charles, G, Florida A&M Soodrum, Charles, G, By Kansas Graham, Scottie, RB, Ohio St, Grava, Cottie, RB, Ohio St, Grave, Notti, RB, Wiliam & Mary Greene, Marclus, CB, Kansas Grahen, Scottie, RB, Ohio St, Grave, North, RB, William & Mary Greene, Marclus, CB, Kansas Greene, Marclus, CB, Kansa Greene, Marclus, CB, Ariona Greene, Marclus, CB, Ariona Greene, Marclus, CB, San Diego SL.	1981-83 1990 2005 1989 1987-92 2005 1989 1987-92 2001 1981-92 1999 1997 1993-96 1997-91 1997-92 1997-92 1997-92 1997-92 1997-98 80:02-03 1997-98 1997-98 1997-98 1997-98 1997-98 1997-98 1997-98 1997-98 1997-98 1997-98 1997-98 1997-98 1997-98 1997-98 1997-98 1997-98 1997-98 1997-98 1997-98 1997-98 1997-98 1997-98 1997-98 1997-98 1997-98 1997-98 1997-98 1997-98 1997-98 1997-98 1997-98 1997-98 1997-98 1997-98 1997-98 1997-98 1997-98 1997-98 1997-98 1997-98 1997-98 1997-98 1997-98 1997-98 1997-98 1997-98 1997-98 1997-98 1997-98 1997-98 1997-98 1997-98 1997-99 1997-98 1997-99 1997-98 1997-99 1997-99 1997-99 1997-99 1997-99 1997-99 1997-99 1997-99 1997-99 1997-99 1997-99 1997-99 1997-99 1997-99 1997-99 1997-99 1997-99 1997-99 1997-99 1997-99 1997-99 1997-99 1997-99 1997-99 1997-99 1997-99 1997-99 1997-99 1997-99 1997-99 1997-99 1997-99 1997-99 1997-99 1997-99 1997-99 1997-99 1997-99 1997-99 1997-99 1997-99 1997-99 1997-99 1997-99 1997-99 1997-99 1997-99 1997-99 1997-99 1997-99 1997-99 1997-99 1997-99 1997-99 1997-99 1997-99 1997-99 1997-99 1997-99 1997-99 1997-99 1997-99 1997-99 1997-99 1997-99 1997-99 1997-99 1997-99 1997-99 1997-99 1997-99 1997-99 1997-99 1997-99 1997-99 1997-99 1997-99 1997-99 1997-99 1997-99 1997-99 1997-99 1997-90 1997-90 1997-90 1997-90 1997-90 1997-90 1997-90 1997-90 1997-90 1997-90 1997-90 1997-90 1997-90 1997-90 1997-90 1997-90 1997-90 1997-90 1997-90 1997-90 1997-90 1997-90 1997-90 1997-90 1997-90 1997-90 1997-90 1997-90 1997-90 1997-90 1997-90 1997-90 1997-90 1997-90 1997-90 1997-90 1997-90 1997-90 1997-90 1997-90 1997-90 1997-90 1997-90 1997-90 1997-90 1997-90 1997-90 1997-90 1997-90 1997-90 1997-90 1997-90 1997-90 1997-90 1997-90 1997-90 1997-90 1997-90 1997-90 1997-90 1997-90 1997-90 1997-90 1997-90 1997-90 1997-90 1997-90 1997-90 1997-90 1997-90 1997-90 1997-90 1997-90 1997-90 1997-90 1997-90 1997-90 1997-90 1997-90 1997-90 1997-90 1997-90 1997-90 1997-90 1997-90 1997-90 1997-90 1997-90 1997-90 1997-90 1997-90 1997-90 1997-90 1997-90 1997-90 1997-90 1997-90 1997-90 1997-90 1997-90 1997-
$\begin{array}{cccccccccccccccccccccccccccccccccccc$	G Glibrauth, Tony, RB, Missouri Gallagher, Frank, G, North Carolina Gallagher, Frank, G, North Carolina Gallagher, Frank, G, North Carolina Gallashau, Laroni, CB, Murray SL. Galvin, John, LB, Boston College Gancia, Teddy, K, NE Louisiana Garnett, David, LB, Stanford Gardit, Bill, K, NE Louisiana Garnett, David, LB, Stanford Gardit, Bill, St. Fexas Christian Gard, El, B, Exas Christian Gardit, Bill, SL, Fexas Christian Gard, El, Stanford George, Aon, LB, Stanford George, Aon, LB, Stanford Georsbach, Carl, LB, West Chester Gillespie, Willie, WR, TennChattanooga Gilliam, John, TE/G, Penn SL Gersbach, Carl, LB, Texas A&M Glenn, Jason, LB, Texas A&M Glenn, Yacon, LB, Texas A&M Glenn, Ason, LB, Texas A&M Gordrun, Charles, G, Florida A&M Soodrin, Parker, CB, Kansas Graham, Scottie, RB, Ohio SL Grave, Tonker, RB, William & Mary Greene, Macrellus, CB, Arizona Greene, Macrelus, CB, Arizona Greene, Macrelus, CB, Arizona Greene, Macrelus, CB, Arizona Greene, Macrelus, CB, Indian & Mary Greene, Macrelus, CB, Arizona Greene, Macrelus, CB, Arizona Greene, Macrelus, CB, Arizona Greene, Macrelus, CB, Arizona Greene, Mu, WR, Oregon SL 1967-7 Grim, Bodvin, WR, Oregon SL 1967-7 Grim, Bodvin, WR, Oregon SL 1967-7 1967-9 1967-9 1967-9 1967-9 1967-9 1967-9 1967-9 1967-9 1967-9 1967-9 1967-9 1967-9 1967-9 1967-9 1967-9 1967-9 1967-9 1967-9 1967-9 1967-9 1967-9 1967-9 1967-9 1967-9 1967-9 1967-9 1967-9 1967-9 1967-9 1967-9 1967-9 1967-9 1967-9 1967-9 1967-9 1967-9 1967-9 1967-9 1967-9 1967-9 1967-9 1967-9 1967-9 1967-9 1967-9 1967-9 1967-9 1967-9 1967-9 1967-9 1967-9 1967-	1981-83 1990 2005 1989 1987-92 2005 1989 1987-92 2001 1981-92 2001 1997-92 1997-92 1997-92 1997-92 1997-92 1992-94 1997-92 1996 1992-94 1997-98 1992-94 1997-98 1993-96 1993-96 1997-98 1997-98 1997-98 1997-98 1997-98 1997-98 1997-98 1997-98 1997-98 1997-98 1997-98 1997-98 1997-98 1997-98 1997-98 1997-98 1997-98 1997-98 1997-98 1997-98 1997-98 1997-98 1997-98 1997-98 1997-98 1997-98 1997-98 1997-98 1997-98 1997-98 1997-98 1997-98 1997-98 1997-98 1997-98 1997-98 1997-98 1997-98 1997-98 1997-98 1997-98 1997-98 1997-98 1997-98 1997-98 1997-98 1997-98 1997-98 1997-98 1997-98 1997-98 1997-98 1997-99 1997-97 1997-97 1997-97 1997-97 1997-97 1997-97 1997-97 1997-97 1997-97 1997-97 1997-97 1997-97 1997-97 1997-97 1997-97 1997-97 1997-97 1997-97 1997-97 1997-97 1997-97 1997-97 1997-97 1997-97 1997-97 1997-97 1997-97 1997-97 1997-97 1997-97 1997-97 1997-97 1997-97 1997-97 1997-97 1997-97 1997-97 1997-97 1997-97 1997-97 1997-97 1997-97 1997-97 1997-97 1997-97 1997-97 1997-97 1997-97 1997-97 1997-97 1997-97 1997-97 1997-97 1997-97 1997-97 1997-97 1997-97 1997-97 1997-97 1997-97 1997-97 1997-97 1997-97 1997-97 1997-97 1997-97 1997-97 1997-97 1997-97 1997-97 1997-97 1997-97 1997-97 1997-97 1997-97 1997-97 1997-97 1997-97 1997-97 1997-97 1997-97 1997-97 1997-97 1997-97 1997-97 1997-97 1997-97 1997-97 1997-97 1997-97 1997-97 1997-97 1997-97 1997-97 1997-97 1997-97 1997-97 1997-97 1997-97 1997-97 1997-97 1997-97 1997-97 1997-97 1997-97 1997-97 1997-97 1997-97 1997-97 1997-97 1997-97 1997-97 1997-97 1997-97 1997-97 1997-97 1997-97 1997-97 1997-97 1997-97 1997-97 1997-97 1997-97 1997-97 1997-97 1997-97 1997-97 1997-97 1997-97 1997-97 1997-97 1997-97 1997-97 1997-97 1997-97 1997-97 1997-97 1997-97 1997-97 1997-97 1997-97 1997-97 1997-97 1997-97 1997-97 1997-97 1997-97 1997-97 1997-97 1997-97 1997-97 1997-97 1997-97 1997-97 1997-97 1997-97 1997-97 1997-97 1997-97 1997-97 1997-97 1997-97 1997-97 1997-97 1997-97 1997-97 1997-97 1997-97 1997-97 1997-97 1997-97 1997-97 1997-97 1997-97 1997-97 1997-97 1997-97 1997-97 1997-97 1997-97 1997-9
$\begin{array}{cccccccccccccccccccccccccccccccccccc$	G Glibreath, Tony, RB, Missouri Gallagher, Frank, G, North Carolina Gallagher, Frank, G, North Carolina Gallagher, Frank, G, North Carolina Gallagher, Frank, G, North Carolina Gallishaw, Laroni, CB, Murray SL Garia, Teddy, K, NE Louisiana Garreit, David, LB, Stanford Garcia, Teddy, K, NE Louisiana Garreit, David, LB, Stanford Garnett, Winfield, DT, Ohio State Gauth, Billy, CB, Texas Christian Gav, William, DE, USC George, Aon, LB, Stanford George, Aon, LB, Stanford George, Aon, LB, Stanford George, Aon, LB, Stanford George, Aon, LB, West Chester Gillespie, Willie, WR, Tenn-Chattanooga Gillespie, Willie, WR, Tenn-Chattanooga Gillespie, Willie, WR, Tenn-Chattanooga Gillespie, Willie, WR, Tenn-Chattanooga Gillespie, Willie, WR, Tenn-Chattanooga Gillen, John, Te/G, Penn St. Glover, Andrew, TE, Grambling Godri, Robert, DI, Abuum Goldberg, Adam, G, Wyoming Goodrun, Charles, G, Florida A&M B3 Goodwin, Hunter, TE, Texas A&M 1996- Gordan, Charles, CB, Kansas Graham, Scottie, RB, Ohio St. Gravan, Scottie, RB, Ohio St. Gravan, Scottie, RB, Ohio St. Gravan, Scottie, RB, Ohio St. Gravan, Scottie, RB, Ohio St. Graven, Rohert, RB, William & Mary Green, Marcellus, CB, Arizona Greent, Bob, WR, Neurolos L Groce, Ron, RB, Macalester Marcellus Fr	1981-83 1973 1990 2005 1989 1987-92 2001 1989 2001 1987-92 1997-92 1997-92 1997-92 1997-92 1997-99 1996 2004-05 1997-99 1996 1997-99 1996 1997-99 1996 1997-99 1996 1997-99 1997-91 1997-99 1997-91 1997-91 1997-91 1997-91 1997-91 2006-08 1997-92 2006-08 1994-91 1997-92 2006-08 1994-91 2006-08 1994-91 2006-08 1994-91 2006-08 1994-91 2006-08 1994-91 2006-08 1994-91 2006-08 1994-91 2006-08 1994-91 2006-08 1994-91 2006-08 1994-91 2006-08 1994-91 2006-08 1994-91 2006-08 2007-08 2007-08
$\begin{array}{c} 32 \\ 66 \\ 6 \\ 8 \\ 90 \\ 12 \\ 5 \\ 92 \\ 4 \\ 7 \\ 3 \\ 5 \\ 5 \\ 6 \\ 6 \\ 8 \\ 4 \\ 5 \\ 5 \\ 5 \\ 2 \\ 8 \\ 2 \\ 7 \\ 3 \\ 2 \\ 6 \\ 8 \\ 7 \\ 1 \\ 3 \\ 2 \\ 3 \\ 2 \\ 5 \\ 2 \\ 2 \\ 2 \\ 2 \\ 2 \\ 2 \\ 2 \\ 2$	G Glibreath, Tony, RB, Missouri Gallbreath, Tony, RB, Missouri Gallagher, Frank, G, North Carolina Gallery, Jim, K, Minnesota Gallshav, Lanni, CB, Murray SL. Gallshav, Lanni, CB, Murray SL. Garicai, Teddy, K, NE Louisiana Garnett, Winfield, DT, Ohio State Garut, BJ, CB, Texas Christian Gary, Milliam, DE, USC George, Jefl, OB, Illinois George, Ale, OB, Illinois George, Ale, OB, Illinois George, Ale, OB, Illinois George, Ale, OB, Illinois George, Jefl, OB, Illinois George, Ale, John, TE/G, Penn SL. Gersbach, Cari, LB, West Chester Gilleam, Jaonn, WR, South Carolina SL Glover, Andrew, TE, Grambling Goff, Robert, DT, Auburn Goldverg, Adam, G, Wyoming Goodridge, Bob, WR, Vanderbilt Goordon, Charles, CB, Kansas Grahas, CB, Kansas Grahas, CB, Kansas Grahes, CB, Arizona Green, Nbert, RB, William & Mary Greene, Marcellus, CB, Arizona Greenway, Chad, LB, Jowa Griffin, Cedirc, CB, Texas Griffin, Cedira, CB, Texas Griff	1981-83 1973 1990 2005 1989 1987-92 2001 1987-92 1989 1997 1993-96 1997-91 1997-92 1997-92 1997-92 1997-92 1997-92 1997-92 1997-92 1997-93 82006-08 1997-99 1997-98 82006-08 1997-99 1997-98 1997-98 2006-08 1997-98 1997-98 1997-98 1997-98 1997-98 1997-98 1997-98 1997-98 1997-98 1997-98 1997-98 1997-98 1997-98 1997-98 1997-98 1997-98 1997-98 1997-98 1997-98 1997-98 1997-98 1997-98 1997-98 1997-98 1997-98 1997-98 1997-98 1997-98 1997-98 1997-98 1997-98 1997-98 1997-98 1997-98 1997-98 1997-98 1997-98 1997-98 1997-98 1997-98 1997-98 1997-98 1997-98 1997-98 1997-98 1997-98 1997-99 1997-98 1997-99 1997-98 1997-99 1997-99 1997-98 1997-99 1997-98 1997-99 1997-98 1997-99 1997-99 1997-98 1997-99 1997-99 1997-99 1997-99 1997-99 1997-99 1997-99 1997-99 1997-99 1997-99 1997-99 1997-99 1997-99 1997-99 1997-99 1997-99 1997-99 1997-99 1997-99 1997-99 1997-99 1997-99 1997-99 1997-99 1997-99 1997-99 1997-99 1997-99 1997-99 1997-99 1997-99 1997-99 1997-99 1997-99 1997-99 1997-99 1997-99 1997-99 1997-99 1997-99 1997-99 1997-99 1997-99 1997-99 1997-99 1997-99 1997-99 1997-99 1997-99 1997-99 1997-99 1997-99 1997-99 1997-99 1997-99 1997-99 1997-99 1997-99 1997-99 1997-99 1997-99 1997-99 1997-99 1997-99 1997-99 1997-99 1997-99 1997-99 1997-99 1997-99 1997-99 1997-99 1997-99 1997-99 1997-99 1997-99 1997-99 1997-99 1997-99 1997-99 1997-99 1997-99 1997-99 1997-99 1997-99 1997-99 1997-99 1997-99 1997-99 1997-99 1997-99 1997-99 1997-99 1997-99 1997-99 1997-99 1997-99 1997-99 1997-99 1997-99 1997-99 1997-99 1997-99 1997-99 1997-99 1997-99 1997-99 1997-99 1997-99 1997-99 1997-99 1997-99 1997-99 1997-99 1997-99 1997-99 1997-99 1997-99 1997-99 1997-99 1997-99 1997-99 1997-99 1997-99 1997-99 1997-99 1997-99 1997-99 1997-99 1997-99 1997-99 1997-99 1997-99 1997-99 1997-99 1997-99 1997-99 1997-99 1997-99 1997-99 1997-99 1997-99 1997-99 1997-99 1997-99 1997-99 1997-99 1997-99 1997-99 1997-99 1997-99 1997-99 1997-99 1997-99 1997-99 1997-99 1997-99 1997-99 1997-99 1997-99 1997-99 1997-99 1997-99 1997-99 1997-99 1997-99 1997-99 1997-99 1997-99 1997-99 1
$\begin{array}{c} 32 \\ 66 \\ 6 \\ 89 \\ 90 \\ 12 \\ 59 \\ 24 \\ 73 \\ 55 \\ 66 \\ 68 \\ 45 \\ 52 \\ 82 \\ 97 \\ 82 \\ 68 \\ 71 \\ 13 \\ 73 \\ 25 \\ 25 \\ 23 \\ 47 \\ 71 \\ 98 \\ \end{array}$	G G Galbreath, Tony, RB, Missouri Gallagher, Frank, G, North Carolina Gallery, Jim, K, Minnesota Gallishav, Laroni, CB, Murray St. Galvin, John, LB, Boston College Gannon, Rich, QB, Delaware Garcia, Teddy, K, NE Louisiana Garnett, David, LB, Stanford 199 Garnett, Winfield, DT, Ohio State Gauth, Billy, CB, Texas Christian Gay, William, DE, USC George, Jeff, QB, Illinois Georga, Fon, LB, Stanford Georsbach, Carl, LB, West Chester Gillespie, Willie, WR, TennChattanooga Gilliam, John, THG, Penn St. Glover, Andrew, LB, Texas AAM Glenn, Vencie, S, Indiana St. Glover, Andrew, TE, Grambling Godrif, Robert, DT, Auburn Goldberg, Adam, G, Wyoming Goodrig, Bob, WR, Vanderbilt Goodrum, Charles, CB, Kansas Graham, Scottie, RB, Ohio St. Graves, Rory, T, Ohio State Grave, Torian, S, Virginia Tech Greeni, Dick, LB, Ohio State Grave, Torian, S, Virginia Tech Green, Marcellus, CB, Arizona Greenway, Chad, LB, Iowa Griffin, Cedric, CB, Faxas Griffith, Robert, S, San Diego St. Grigsor, Nan, S, Warciona St. Graves, Ron, R, Maclester Gugegemos, Neal, DB, Iowa Griffith, Robert, S, San Diego St. Grigsby, Otis, DE, Kentucky ZG Grim, Bob, WR, Nandeslitt Gooders, Neal, AB, Nitzona Greenway, Chad, LB, Iowa Griffith, Robert, S, San Diego St. Grigsby, Otis, DE, Kentucky ZG Grim, Bob, WR, Nandeslitt Guogemos, Neal, DB, St. Thomas Guion, Letry, DE, Horida State	1981-83 1973 1990 2005 1989 1987-92 2005 1989 1987-92 1997 1993-96 2004-05 1997-92 1997-92 1996 1997-99 1996 88,02-03 1997-99 1996 88,02-03 1997-98 1972-78 89,02-03 1997-98 1997-98 1997-98 1997-98 1997-98 1997-98 1997-98 1997-98 1997-98 1997-98 1997-98 1997-98 1997-98 1997-98 1997-98 1997-98 1997-98 1997-98 1997-98 1997-98 1997-98 1997-98 1997-98 1997-98 1997-98 1997-98 1997-98 1997-98 1997-98 1997-98 1997-98 1997-98 1997-98 1997-98 1997-98 1997-98 1997-98 1997-98 1997-98 1997-98 1997-98 1997-98 1997-98 1997-98 1997-98 1997-98 1997-98 1997-98 1997-98 1997-99 1997-99 1997-99 1997-99 1997-99 1997-99 1997-99 1997-99 1997-99 1997-99 1997-99 1997-99 1997-99 1997-99 1997-99 1997-99 1997-99 1997-99 1997-99 1997-99 1997-99 1997-99 1997-99 1997-99 1997-99 1997-99 1997-99 1997-99 1997-99 1997-99 1997-99 1997-99 1997-99 1997-99 1997-99 1997-99 1997-99 1997-99 1997-99 1997-99 1997-99 1997-99 1997-99 1997-99 1997-99 1997-99 1997-99 1997-99 1997-99 1997-99 1997-99 1997-99 1997-99 1997-99 1997-99 1997-99 1997-99 1997-99 1997-99 1997-99 1997-99 1997-99 1997-99 1997-99 1997-99 1997-99 1997-99 1997-99 1997-99 1997-99 1997-99 1997-99 1997-99 1997-99 1997-99 1997-99 1997-99 1997-99 1997-99 1997-99 1997-99 1997-99 1997-99 1997-99 1997-99 1997-99 1997-99 1997-99 1997-99 1997-99 1997-99 1997-99 1997-99 1997-99 1997-99 1997-99 1997-99 1997-99 1997-99 1997-99 1997-99 1997-99 1997-99 1997-99 1997-99 1997-99 1997-99 1997-99 1997-99 1997-99 1997-99 1997-99 1997-99 1997-99 1997-99 1997-99 1997-99 1997-99 1997-99 1997-99 1997-99 1997-99 1997-99 1997-99 1997-99 1997-99 1997-99 1997-99 1997-99 1997-99 1997-99 1997-99 1997-99 1997-99 1997-99 1997-99 1997-99 1997-99 1997-99 1997-99 1997-99 1997-99 1997-99 1997-99 1997-99 1997-99 1997-99 1997-99 1997-99 1997-99 1997-99 1997-99 1997-99 1997-99 1997-99 1997-99 1997-99 1997-99 1997-99 1997-99 1997-99 1997-99 1997-99 1997-99 1997-99 1997-99 1997-99 1997-99 1997-99 1997-99 1997-99 1997-99 1997-99 1997-99 1997-99 1997-99 1997-99 1997-99 1997-99 1997-99 1997-99 1997-99 1997-99 1997-99 1997-99 1997-99 1
$\begin{array}{c} 32 \\ 66 \\ 6 \\ 8 \\ 90 \\ 12 \\ 5 \\ 94 \\ 7 \\ 3 \\ 5 \\ 5 \\ 6 \\ 6 \\ 6 \\ 6 \\ 6 \\ 2 \\ 5 \\ 2 \\ 5 \\ 2 \\ 5 \\ 2 \\ 5 \\ 2 \\ 5 \\ 2 \\ 2$	G Glibreath, Tony, RB, Missouri Gallagher, Frank, G, North Carolina Gallagher, Frank, G, North Carolina Gallagher, Frank, G, North Carolina Gallagher, Frank, G, North Carolina Gallishaw, Laroni, CB, Murray SL Garina, Teddy, K, NE Louisiana Garneit, David, LB, Stanford Garnia, Teddy, K, NE Louisiana Garnett, David, LB, Stanford Garnett, Winfield, DT, Ohio State Gauth, Billy, CB, Texas Christian Gav, William, DE, USC George, Aon, LB, Stanford George, Aon, LB, West Chester Gillespie, Willie, WR, Tenn-Chattanooga Gillagni, John, WR, South Carolina St. Glover, Andrew, TE, Grambling Godrif, Robert, DI, Abbum Goldberg, Adam, G, Wyoming Goodrun, Charles, G, Florida A&M B3 Goodwin, Hunter, TE, Texas A&M 1996- Gordan, Charles, GB, Kansas Graham, Scottie, RB, Ohio St. Gray, Torrian, S, Virginia Tech Green, Marclus, CB, Arizona Greent, Marclus, SL, Thomas Guliord, Frie, WR, Arizona State Marclus State	1981-83 1973 1990 2005 1989 1989 1987-92 2001 1981-92 2001 1981-92 2001 1992-94 1997-97 1992-95 1992-94 1997-97 1992-94 1997-98 98,02-03 1992-94 1997-98 98,02-03 1997-98 1993-96 1993-96 1993-96 1994-01 2007-08 1994-01 2007-08 1994-01 2007-08 1994-01 2007-08 1994-01 2007-08 1994-01 2007-08 1994-01 2007-08 1994-01 2007-08 1994-01 2007-08 1994-01 2007-08 1994-01 2007-08 1994-01 2007-08 1994-01 2007-08 1994-01 2007-08 1994-01 2007-08 1994-01 2007-08 1994-01 2007-08 1994-01 2007-08 1994-01 2007-08 1994-01 2007-08 1994-01 2007-08 1994-01 2007-08 1994-01 2007-08 1994-01 2007-08 1994-01 2007-08 1994-01 2007-08 1994-01 2007-08 1994-01 2007-08 1994-01 2007-08 1994-01 2007-08 1994-08 2007-08 1995-08 1997-08 1997-08 1997-08 1997-08 1997-08 1997-08 1997-08 1997-08 1997-08 1997-08 1997-08 1997-08 1997-08 1997-08 1997-08 1997-08 1997-08 1997-08 1997-08 1997-08 1997-08 1997-08 1997-08 1997-08 1997-08 1997-08 1997-08 1997-08 1997-08 1997-08 1997-08 1997-08 1997-08 1997-08 1997-08 1997-08 1997-08 1997-08 1997-08 1997-08 1997-08 1997-08 1997-08 1997-08 1997-08 1997-08 1997-08 1997-08 1997-08 1997-08 1997-08 1997-08 1997-08 1997-08 1997-08 1997-08 1997-08 1997-08 1997-08 1997-08 1997-08 1997-08 1997-08 1997-08 1997-08 1997-08 1997-08 1997-08 1997-08 1997-08 1997-08 1997-08 1997-08 1997-08 1997-08 1997-08 1997-08 1997-08 1997-08 1997-08 1997-08 1997-08 1997-08 1997-08 1997-08 1997-08 1997-08 1997-08 1997-08 1997-08 1997-08 1997-08 1997-08 1997-08 1997-08 1997-08 1997-08 1997-08 1997-08 1997-08 1997-08 1997-08 1997-08 1997-08 1997-08 1997-08 1997-08 1997-08 1997-08 1997-08 1997-08 1997-08 1997-08 1997-08 1997-08 1997-08 1997-08 1997-08 1997-08 1997-08 1997-08 1997-08 1997-08 1997-08 1997-08 1997-08 1997-08 1997-08 1997-08 1997-08 1997-08 1997-08 1997-08 1997-08 1997-08 1997-08 1997-08 1997-08 1997-08 1997-08 1997-08 1997-08 1997-08 1997-08 1997-08 1997-08 1997-08 1997-08 1997-08 1997-08 1997-08 1997-08 1997-08 1997-08 1997-08 1997-08 1997-08 1997-08 1997-08 1997-08 1997-08 1997-08 1997-08 1997-08 1997-08 1997-08 1997-08 1997-08 1997
$\begin{array}{c} 32 \\ 66 \\ 6 \\ 8 \\ 90 \\ 12 \\ 5 \\ 94 \\ 7 \\ 3 \\ 5 \\ 5 \\ 6 \\ 6 \\ 6 \\ 6 \\ 6 \\ 2 \\ 5 \\ 2 \\ 5 \\ 2 \\ 5 \\ 2 \\ 5 \\ 2 \\ 5 \\ 2 \\ 2$	G G Galbreath, Tony, RB, Missouri Gallagher, Frank, G, North Carolina Gallery, Jim, K, Minnesota Gallishav, Laroni, CB, Murray St. Galvin, John, LB, Boston College Gannon, Rich, QB, Delaware Garcia, Teddy, K, NE Louisiana Garnett, David, LB, Stanford 199 Garnett, Winfield, DT, Ohio State Gauth, Billy, CB, Texas Christian Gay, William, DE, USC George, Jeff, QB, Illinois Georga, Fon, LB, Stanford Georsbach, Carl, LB, West Chester Gillespie, Willie, WR, TennChattanooga Gilliam, John, THG, Penn St. Glover, Andrew, LB, Texas AAM Glenn, Vencie, S, Indiana St. Glover, Andrew, TE, Grambling Godrif, Robert, DT, Auburn Goldberg, Adam, G, Wyoming Goodrig, Bob, WR, Vanderbilt Goodrum, Charles, CB, Kansas Graham, Scottie, RB, Ohio St. Graves, Rory, T, Ohio State Grave, Torian, S, Virginia Tech Greeni, Dick, LB, Ohio State Grave, Torian, S, Virginia Tech Green, Marcellus, CB, Arizona Greenway, Chad, LB, Iowa Griffin, Cedric, CB, Faxas Griffith, Robert, S, San Diego St. Grigsor, Nan, S, Warciona St. Graves, Ron, R, Maclester Gugegemos, Neal, DB, Iowa Griffith, Robert, S, San Diego St. Grigsby, Otis, DE, Kentucky ZG Grim, Bob, WR, Nandeslitt Gooders, Neal, AB, Nitzona Greenway, Chad, LB, Iowa Griffith, Robert, S, San Diego St. Grigsby, Otis, DE, Kentucky ZG Grim, Bob, WR, Nandeslitt Guogemos, Neal, DB, St. Thomas Guion, Letry, DE, Horida State	1981-83 1973 1990 2005 1989 1987-92 2005 1989 1987-92 1997 1993-96 2004-05 1997-92 1997-92 1996 1997-99 1996 88,02-03 1997-99 1996 88,02-03 1997-98 1972-78 89,02-03 1997-98 1997-98 1997-98 1997-98 1997-98 1997-98 1997-98 1997-98 1997-98 1997-98 1997-98 1997-98 1997-98 1997-98 1997-98 1997-98 1997-98 1997-98 1997-98 1997-98 1997-98 1997-98 1997-98 1997-98 1997-98 1997-98 1997-98 1997-98 1997-98 1997-98 1997-98 1997-98 1997-98 1997-98 1997-98 1997-98 1997-98 1997-98 1997-98 1997-98 1997-98 1997-98 1997-98 1997-98 1997-98 1997-98 1997-98 1997-98 1997-98 1997-99 1997-99 1997-99 1997-99 1997-99 1997-99 1997-99 1997-99 1997-99 1997-99 1997-99 1997-99 1997-99 1997-99 1997-99 1997-99 1997-99 1997-99 1997-99 1997-99 1997-99 1997-99 1997-99 1997-99 1997-99 1997-99 1997-99 1997-99 1997-99 1997-99 1997-99 1997-99 1997-99 1997-99 1997-99 1997-99 1997-99 1997-99 1997-99 1997-99 1997-99 1997-99 1997-99 1997-99 1997-99 1997-99 1997-99 1997-99 1997-99 1997-99 1997-99 1997-99 1997-99 1997-99 1997-99 1997-99 1997-99 1997-99 1997-99 1997-99 1997-99 1997-99 1997-99 1997-99 1997-99 1997-99 1997-99 1997-99 1997-99 1997-99 1997-99 1997-99 1997-99 1997-99 1997-99 1997-99 1997-99 1997-99 1997-99 1997-99 1997-99 1997-99 1997-99 1997-99 1997-99 1997-99 1997-99 1997-99 1997-99 1997-99 1997-99 1997-99 1997-99 1997-99 1997-99 1997-99 1997-99 1997-99 1997-99 1997-99 1997-99 1997-99 1997-99 1997-99 1997-99 1997-99 1997-99 1997-99 1997-99 1997-99 1997-99 1997-99 1997-99 1997-99 1997-99 1997-99 1997-99 1997-99 1997-99 1997-99 1997-99 1997-99 1997-99 1997-99 1997-99 1997-99 1997-99 1997-99 1997-99 1997-99 1997-99 1997-99 1997-99 1997-99 1997-99 1997-99 1997-99 1997-99 1997-99 1997-99 1997-99 1997-99 1997-99 1997-99 1997-99 1997-99 1997-99 1997-99 1997-99 1997-99 1997-99 1997-99 1997-99 1997-99 1997-99 1997-99 1997-99 1997-99 1997-99 1997-99 1997-99 1997-99 1997-99 1997-99 1997-99 1997-99 1997-99 1997-99 1997-99 1997-99 1997-99 1997-99 1997-99 1997-99 1997-99 1997-99 1997-99 1997-99 1997-99 1997-99 1997-99 1997-99 1997-99 1997-99 1997-99 1997-99 1

HHH 72 Haayer, Adam, T, Minnesota	2002, '04
91/74 Habib, Brian, G, Washington	1988-92
49 Hackbart, Dale, S, Wisconsin 90 Haines, John, DT, Texas	1966-70
28 Haley, Dick, WR, Pittsburgh	1984 1961
55 Hall, Lemanski, LB, Alabama	2000-02
23 Hall, Steven, S, Kentucky	1996
86/28 Hall, Tom, WR, Minnesota 1964- 40 Hall, Windlan, S, Arizona St.	66; 68-69 1976-77
61 Hamilton, Wes, G, Tulsa	1976-85
23 Hammonds, Shelly, CB, Penn St.	1995
 Hampton, Alonzo, CB, Pittsburgh Hanks, Ben, LB, Florida 	1990 1996
51 Hanks, Ben, LB, Florida 45 Hannon, Tom, S, Michigan St.	1990
55 Hansen, Don, LB, Illinois	1966-67
63 Hanson, Mark, G, Mankato St.	1987
50 Hargrove, Jim, LB, Howard Payne 36 Harrell, Sam, RB, E. Carolina 19	1967-70 180-82; 87
35 Harris, Bill, RB, Colorado	1969-70
32 Harris, Darryl, RB, Arizona St.	1988
99 Harris, James, DE, Temple 52 Harris, Joe, LB, Georgia Tech	1993-95 1979
52 Harris, Joe, LB, Georgia Tech 44 Harris, John, S, Arizona St.	1985-86
58/99Harris, Napoleon, LB, Northwestern 20	
57 Harris, Paul, LB, USC	1978
90 Harris, Robert, DE, Southern 32 Harris, Steve, RB, Northern Iowa	1992-94 1987
95/91 Harrison, Martin, DE, Washington 19	
48 Harrison, Todd, TE, North Carolina St.	1993
78 Hartenstine, Mike, DT, Penn State	1987
86 Hartwig, Keith, WR, Arizona87 Haslerig, Clint, WR, Michigan	1977 1975
88 Hasselbeck, Don, TE, Colorado	1984
89/19 Hatchette, Matthew, WR, Langston	1997-00
37 Hawkins, Mike, CB, Oklahoma	2006
58 Hawkins, Rip, LB, North Carolina 44 Hayden, Leo, RB, Ohio State	1961-65 1971
32 Hayes, Ray, RB, Cent. Oklahoma	1961
90 Hazuga, Jeff, DE, Wisconsin-Stout	2001
56 Henderson, E.J., LB, Maryland	2003-08
50 Henderson, Erin, LB, Maryland 80 Henderson, John, WR, Michigan	2008 1968-72
80 Henderson, John, WR, Michigan 30 Henderson, Keith, RB, Georgia	1992
24 Henderson, Wymon, CB, UNLV	1987-88
60 Hernandez, Matt, T, Purdue 67/64 Herrera, Anthony, G, Tennessee	1984 2004-08
58 Herron, David, LB, Michigan State	2007-08
79 Hicks, Artis, G, Memphis	2006-08
43 Hicks, Maurice, RB, North Carolina A&T	2008
58 Hilgenberg, Wally, LB, Iowa 43 Hill, Gary, S, USC	1968-79 1965
10 Hill, King, P-QB, Rice	1968
12/13 Hill, Shaun, QB, Maryland	2002-05
 Hillary, Ira, WR, South Carolina Hilton, Carl, TE, Houston 	1990 1986-89
85 Hilton, John, TE, Richmond	1900-09
98 Hinkle, George, DT, Arizona	1992
75/78 Hinton, Chris, T, Northwestern	1994-95
37 Hitchcock, Jimmy, CB, North Carolina18 Hoag, Ryan, WR, Gustavus Adolphus	1998-99 2004
44 Hoard, Leroy, RB, Michigan	1996-99
13 Holcomb, Kelly, QB, Middle Tenn. St.	2007
93 Holland, Darius, DT, Colorado	2002
85 Holland, John, WR, Tennessee St.75 Holloway, Randy, DE, Pittsburgh	1974 1978-84
51 Holmberg, Rob, LB, Penn State	1999
54 Holmes, Bruce, LB, Minnesota	1993
30 Holt, Issiac, CB, Alcorn State	1985-89
 Horan, Mike, P, Long Beach St. Hough, Jim, G, Utah State 	1986 1978-86
55 Houston, Bobby, LB, North Carolina St.	1998
99 Hovan, Chris, DT, Boston College	2000-04
24 Howard, Bryan, S, Tennessee St. 51/99 Howard, David, LB, Long Beach St.	1982 1985-89
91 Howard, Willie, DL, Stanford	2001-02
92 Howell, Leroy, DT, Appalachian St.	1986
82 Howry, Keenan, WR, Oregon	2003-05
56/72 Huffman, David, G/T, Notre Dame1979 83 Hultz Don DE Southern Miss	-83; 85-90 1963
83 Hultz, Don, DE, Southern Miss. 25/31 Hunter, Will, S, Syracuse	2005-06
67 Humphrey, Jay, T, Texas	1999
76 Hutchinson, Steve, G, Michigan	2006-08
65 Huth, Gary, G, Wake Forest	1961-63
4 Igwebuike, Donald, K, Clemson	1990



David Huffman

86 Ingram, Darryl, TE, California	
	1989
22 Irvin, Ken, CB/S, Memphis	2003-05
76 Irwin, Tim, T, Tennessee	1981-93
82 Ismail, Qadry, WR, Syracuse	1993-96
37 Israel, Ron, DB, Notre Dame	2003
JJJ	2000
25 Jackson, Alfred, CB, San Diego St.	1995-96
89 Jackson, Harold, WR, Colorado	1982
76 Jackson, Joe, DT, New Mexico St.	1977
7 Jackson, Tarvaris, QB, Alabama St.	2006-08
83 Jacquet, Nate, WR, San Diego St.	2000-01
89/13 James, Cedric, WR, TCU	2002
47 James, Dick, RB, Oregon	1965
99 James, Erasmus, DE, Wisconsin	2005-07
52 Jenke, Noel, LB, Minnesota	1971
51 Jenkins, Carlos, LB, Michigan St.	1991-94
28 Jenkins, Izel, CB, North Carolina St.	1993
57 Jobko, Bill, LB, Ohio State	1963-65
81 Johnson, Bethel, WR, Texas A&M	2006
14 Johnson, Brad, QB, Florida St. 1992-9	
	1982-84
75 Johnson, Chase, T, Wyoming	2007
35 Johnson, Chris, S, San Diego St.	1996
52 Johnson, Dennis, LB, USC	1980-85
4 Johnson, Eddie, P, Idaho State	2003
41 Johnson, Gene, S, Cincinnati	1961
53 Johnson, Henry, LB, Georgia Tech	1980-83
89 Johnson, Joe, WR, Notre Dame	1992
22 Johnson, Ken, S, Florida A&M	1989-90
12 Johnson, Lee, P, BYU	2001
72 Johnson, Marcus, T, Mississippi	2005-08
55 Johnson, Olrick, LB, Florida A&M	1999
48 Johnson, Sammy, RB, North Carolina	1976-78
97 Johnson, Spencer, DT, Auburn	2004-07
25 Johnson, Tyrell, S, Arkansas State	2008
51 Johnstone, Lance, DE, Temple	2001-05
15 Jones, Chris, WR, Jackson St.	
	2005
26 Jones, Clinton, RB, Michigan St.	1967-72
84 Jones, Hassan, WR, Florida St.	1967-72 1986-92
 84 Jones, Hassan, WR, Florida St. 21 Jones, Henry, S, Illinois 	1967-72 1986-92 2001
 84 Jones, Hassan, WR, Florida St. 21 Jones, Henry, S, Illinois 	1967-72 1986-92 2001
 Jones, Hassan, WR, Florida St. Jones, Henry, S, Illinois Jones, Mike A., WR, Tennessee St. 1983 Jones, Mike L., TE, Texas A&M 	1967-72 1986-92 2001
 84 Jones, Hassan, WR, Florida St. 21 Jones, Henry, S, Illinois 82 Jones, Mike A., WR, Tennessee St. 1983 	1967-72 1986-92 2001 -85
 Jones, Hassan, WR, Florida St. Jones, Henry, S, Illinois Jones, Mike A., WR, Tennessee St. 1983 Jones, Mike L., TE, Texas A&M Jones, Rushen, CB, Vanderbilt 	1967-72 1986-92 2001 -85 1990-91
84 Jones, Hassan, WR, Florida St. 21 Jones, Henry, S, Illinois 82 Jones, Mike A., WR, Tennessee St. 1983 89 Jones, Mike L., TE, Texas A&M 31 Jones, Rushen, CB, Vanderbilt 32 Jones, Shawn, S, Georgia Tech	1967-72 1986-92 2001 -85 1990-91 2003-04 1993
84 Jones, Hassan, WR, Florida St. 21 Jones, Henry, S, Illinois 29 Jones, Mike A, WR, Tennessee St. 1983 99 Jones, Mike L., TE, Texas A&M 31 Jones, Rushen, CB, Vanderbilt 32 Jones, Shawn, S, Georgia Tech 69 Jones, Wayne, T, Utah	1967-72 1986-92 2001 -85 1990-91 2003-04 1993 1987
84 Jones, Hassan, WR, Florida St. 21 Jones, Henry, S, Illinois 82 Jones, Mike A., WR, Tennessee St. 1983 89 Jones, Mike L., TE, Texas A&M 31 Jones, Rushen, CB, Vanderbilt 32 Jones, Shawn, S, Georgia Tech 69 Jones, Wayne, T, Utah 55/43/83/89 Jordan, Andrew, TE, Western	1967-72 1986-92 2001 -85 1990-91 2003-04 1993 1987 Carolina
84 Jones, Hassan, WR, Florida St. 21 Jones, Henry, S, Illinois 82 Jones, Mike A., WR, Tennessee St. 1983 89 Jones, Mike L., TE, Texas A&M 31 Jones, Rushen, CB, Vanderbilt 32 Jones, Shawn, S, Georgia Tech 69 Jones, Wayne, T, Utah 85/43/83/89 Jordan, Andrew, TE, Western 1994-	1967-72 1986-92 2001 -85 1990-91 2003-04 1993 1987 Carolina 97; '99-01
84 Jones, Hassan, WR, Florida St. 21 Jones, Henry, S, Illinois 82 Jones, Mike A., WR, Tennessee St. 1983 89 Jones, Mike L., TE, Texas A&M 31 Jones, Rushen, CB, Vanderbilt 32 Jones, Shawn, S, Georgia Tech 69 Jones, Wayne, T, Utah 85/43/83/89 Jordan, Andrew, TE, Western 1994 22 Jordan, Jeff, S, Tulsa	1967-72 1986-92 2001 -85 1990-91 2003-04 1993 1987 Carolina 97; '99-01 1965-67
84 Jones, Hassan, WR, Florida St. 21 Jones, Henry, S, Illinois 82 Jones, Mike A, WR, Fennessee St. 1983 89 Jones, Mike L, TE, Texas A&M 31 Jones, Rushen, CB, Vanderbilt 32 Jones, Sushen, CB, Vanderbilt 32 Jones, Wayne, T, Utah 85/43/83/89 Jordan, Andrew, TE, Western 1994- 22 Jordan, Jeff, S, Tulsa 33 Jordan, Steve, TE, Brown	1967-72 1986-92 2001 -85 1990-91 2003-04 1993 1987 Carolina 97; '99-01 1965-67 1982-94
84 Jones, Hassan, WR, Florida St. 21 Jones, Henry, S, Illinois 82 Jones, Mike L., TE, Texas A&M 31 Jones, Rushen, CB, Vanderbilt 32 Jones, Shawn, S, Georgia Tech 69 Jones, Wayne, T, Utah 85/43/83/89 Jordan, Andrew, TE, Western 1994- 22 Jordan, Jeff, S, Tulsa 83 Jordan, Steve, TE, Brown 83 Joyce, Dn, DE, Tulane	1967-72 1986-92 2001 -85 1990-91 2003-04 1993 1987 Carolina 97; '99-01 1965-67
84 Jones, Hassan, WR, Florida St. 21 Jones, Henry, S, Illinois 82 Jones, Mike A., WR, Tennessee St. 1983 89 Jones, Mike A., TE, Texas A&M 31 Jones, Rushen, OB, Vanderbilt 29 Jones, Shawn, S, Georgia Tech 69 Jones, Wayne, T, Utah 85/43/83/89 Jordan, Andrew, TE, Western 1994- 22 Jordan, Jeff, S, Tulsa 83 Joyce, Don, DE, Tulane KKKK	1967-72 1986-92 2001
84 Jones, Hassan, WR, Florida St. 21 Jones, Henry, S, Illinois 82 Jones, Mike L, WR, Tennessee St. 1983 89 Jones, Mike L, TE, Texas A&M 31 Jones, Rushen, CB, Vanderbilt 32 Jones, Shawn, S, Georgia Tech 69 Jones, Wayne, T, Utah 85/43/83/89 Jordan, Andrew, TE, Western 1994- 22 Jordan, Jeff, S, Tulsa 33 Jordan, Steve, TE, Brown 83 Jordan, Steve, TE, Brown 83 Jordan, Steve, TE, Brown 83 Jordan, Steve, TC, Brown 84 Jordan, Steve, TC, Brown 85 Jordan, G, Arizona State	1967-72 1986-92 2001 -85 1990-91 2003-04 1993 1987 Carolina 97; '99-01 1965-67 1982-94 1961
84 Jones, Hassan, WR, Florida St. 21 Jones, Henry, S, Illinois 82 Jones, Mike L., TE, Texas A&M 31 Jones, Rushen, CB, Vanderbilt 32 Jones, Shawn, S, Georgia Tech 69 Jones, Wayne, T, Utah 85/43/83/89 Jordan, Andrew, TE, Western 1994- 22 Jordan, Jeff, S, Tulsa 83 Jordan, Steve, TE, Brown 83 Joyce, Den, DE, Tulane KK 69 Kalis, Todd, G, Arizona State 11 Kapp, Jøe, QB, California	1967-72 1986-92 2001 -85 1990-91 2003-04 1993 1987 Carolina 97; '99-01 1965-67 1982-94 1961 1988-93 1967-69
84 Jones, Hassan, WR, Florida St. 21 Jones, Henry, S, Illinois 82 Jones, Mike L, WR, Fennessee St. 1983 89 Jones, Mike L, TE, Texas A&M 31 Jones, Rushen, CB, Vanderbilt 32 Jones, Sushen, CB, Vanderbilt 32 Jones, Wayne, T, Utah 55/43/83/89 Jordan, Andrew, TE, Western 1994- 23 Jordan, Jeff, S, Tulsa 33 Jordan, Steve, TE, Brown 83 Jordan, Steve, TE, Brown 84 Jordan, Steve, TE, Brown 83 Jordan, Steve, TE, Brown 84 Jordan, Steve, TE, Brown 83 Jordan, Steve, TE, Brown 83 Jordan, Steve, TE, Brown 84 Jordan, Steve, TE, Brown 84 Jordan, Steve, TE, Brown 85 Jordan, Jordan, Steve, TE, Brown 85 Jordan, Steve, TE, Brown 85 Jordan, Steve, TE, Brown 85 Jordan, Steve, Steve	1967-72 1986-92 2001 *85 1990-91 2003-04 1993 1987 Carolina 97; '99-01 1965-67 1982-94 1961 1988-93 1967-69 1989
84 Jones, Hassan, WR, Florida St. 21 Jones, Henry, S, Illinois 82 Jones, Mike L., TE, Texas A&M 31 Jones, Rushen, CB, Vanderbilt 32 Jones, Shawn, S, Georgia Tech 69 Jones, Wayne, T, Utah 85/43/83/89 Jordan, Andrew, TE, Western 1994- 22 Jordan, Jeff, S, Tulsa 33 Jordan, Jeff, S, Tulsa 34 Jordan, Jeff, S, Tulsa 45 Jordan, Jetev, TE, Brown 83 Joyce, Don, DE, Tulane KKK 69 Kalis, Todd, G, Arizona State 11 Kapp, Joe, OB, California 3 Karlis, Rich, K, Cincinnati 29 Kassuike, Karl, DB, Drake	1967-72 1986-92 2001 -85 1990-91 2003-04 1993 1987 Carolina 97; '99-01 1965-67 1982-94 1982-94 1986-93 1967-69 1989 1963-72
 B4 Jones, Hassan, WR, Florida St. 21 Jones, Henry, S, Illinois 82 Jones, Mike L., TE, Texas A&M 31 Jones, Rushen, CB, Vanderbilt 32 Jones, Shawn, S, Georgia Tech 69 Jones, Wayne, T, Utah 85/43/83/89 Jordan, Andrew, TE, Western 1994- 22 Jordan, Jeff, S, Tulsa 83 Joyca, Dave, Te, Brown 83 Joyca, Dave, De, California 3 Karlis, Rich, K, Cincinnati 29 Kassulke, Karl, DB, Drake 39 Kellar, Mark, RB, No. Illinois 	1967-72 1986-92 2001 *85 1990-91 2003-04 1993 1987 Carolina 97; '99-01 1965-67 1982-94 1961 1988-93 1967-69 1989 1989 1963-72 1976-78
84 Jones, Hassan, WR, Florida St. 21 Jones, Henry, S, Illinois 82 Jones, Mike L, TE, Texas A&M 31 Jones, Rushen, CB, Vanderbilt 32 Jones, Sushen, CB, Vanderbilt 32 Jones, Sushen, CB, Vanderbilt 32 Jones, Wayne, T, Utah 85/43/83/89 Jordan, Andrew, TE, Western 1994- 22 Jordan, Jeff, S, Tulsa 33 Jordan, Steve, TE, Brown 83 Jordan, Steve, TE, Brown 84 Jordan, Steve, TE, Brown 85 Jordan, Steve, TE, Steve, TE, Steve, Stev	1967-72 1986-92 2001 85 1990-91 2003-04 1987 Carolina 97; '99-01 1985-67 1985-67 1982-94 1988-93 1967-69 1988-93 1967-78 1976-78 2001-03
84 Jones, Hassan, WR, Florida St. 21 Jones, Henry, S, Illinois 82 Jones, Mike L., TE, Texas A&M 31 Jones, Rushen, CB, Vanderbilt 32 Jones, Shawn, S, Georgia Tech 69 Jones, Wayne, T, Utah 85/43/83/89 Jordan, Andrew, TE, Western 1994- 22 Jordan, Jeff, S, Tulsa 33 Jordan, Jeff, S, Tulsa 33 Jordan, Steve, TE, Brown 83 Jordan, Steve, TE, Brown 83 Jorda, G, Arizona State 11 Kapp, Joe, OB, California 3 Karlis, Rich, K, Gincinnati 29 Kassuike, Karl, DB, Drake 39 Kellar, Mark, RB, No. Illinois 25 Kelly, Eric, CB, Kentucky 51 Kelly, Lewis, T/G, South Carolina St.	1967-72 1986-92 2001 85 1990-91 2003-04 1993 1987 Carolina 97; '99-01 1965-67 1982-94 1986-93 1967-69 1989 1963-72 1976-78 2001-03 2001-03
 B4 Jones, Hassan, WR, Florida St. 21 Jones, Henry, S, Illinois B2 Jones, Mike L, WR, Fennessee St. 1983 89 Jones, Mike L, WR, Fennessee St. 1983 31 Jones, Rushen, CB, Vanderbilt 32 Jones, Sushen, CB, Vanderbilt 32 Jones, Wayne, T, Utah 85/43/83/89 Jordan, Andrew, TE, Western 1994- 22 Jordan, Jeff, S, Tulsa 33 Jordan, Steve, TE, Brown 83 Jordan, GE, California 3 Karlis, Rich, K, Cincinnati 29 Kassulke, Karl, DB, Drake 39 Kellar, Mark, RB, No. Illinois 25 Kelly, Eric, CB, Kentucky 61 Kelly, Lewis, TrG, South Carolina St. 71 Kennedy, Jimmy, DT, Penn State 	1967-72 1986-92 2001 -85 1990-91 2003-04 1993 1987 Carolina 97; '99-01 1965-67 1982-94 1961 1988-93 1967-69 1989 1963-72 1976-78 2001-03 2001-03 2001-03 2008
 B4 Jones, Hassan, WR, Florida St. 21 Jones, Henry, S, Illinois 82 Jones, Mike L, TE, Texas A&M 31 Jones, Rushen, CB, Vanderbilt 32 Jones, Shawn, S, Georgia Tech 69 Jones, Wayne, T, Utah 85/43/83/89 Jordan, Andrew, TE, Western 1994- 22 Jordan, Jeff, S, Tulsa 33 Jordan, Steve, TE, Brown 83 Jordan, Steve, TB, Brown 83 Jordan, Steve, TE, Brown 84 Kust, Kord, K, Clainfornia 84 Kett, Kork, Charlottacky 84 Kett, Lewis, T/G, South Carolina St. 71 Kennedy, Jimmy, DT, Penn State 84 Kett, Kov, WR, Tennessee 	1967-72 1986-92 2001 -85 1990-91 2003-04 1993 1987 Carolina 97; '99-01 1965-67 1982-94 1965-87 1988-93 1967-69 1989 1963-72 1976-78 2001-03 2001-03 2001-03 2008 2008
 B4 Jones, Hassan, WR, Florida St. 21 Jones, Henry, S, Illinois B2 Jones, Mike L, WR, Fennessee St. 1983 89 Jones, Mike L, WR, Fennessee St. 1983 31 Jones, Rushen, CB, Vanderbilt 32 Jones, Sushen, CB, Vanderbilt 32 Jones, Wayne, T, Utah 85/43/83/89 Jordan, Andrew, TE, Western 1994- 22 Jordan, Jeff, S, Tulsa 33 Jordan, Steve, TE, Brown 83 Jordan, GE, California 3 Karlis, Rich, K, Cincinnati 29 Kassulke, Karl, DB, Drake 39 Kellar, Mark, RB, No. Illinois 25 Kelly, Eric, CB, Kentucky 61 Kelly, Lewis, TrG, South Carolina St. 71 Kennedy, Jimmy, DT, Penn State 	1967-72 1986-92 2001 -85 1990-91 2003-04 1993 1987 Carolina 97; '99-01 1965-67 1982-94 1961 1988-93 1967-69 1989 1963-72 1976-78 2001-03 2001-03 2001-03 2008

80 Kidd, Keith, WR, Arkansas 1987 95 Killings, Cedric, DT, Carson-Newman 2002-03 King, Phil, RB, Vanderbilt 24 1965-66 89 Kingsriter, Doug, TE, Minnesota 1973-75 36 Kirby, John, LB, Nebraska 1964-68 52 Kirksey, William, LB, Southern Miss. 1990 40/85 Kleinsasser, Jim, TE/FB, No. Dakota 1999-08 5 Kluwe, Chris, P. UCLA 2005-08 25 Knoff, Kurt, S, Kansas 1979-82 68 Koch, Greg, G, Arkansas 1987 96 Kolodziej, Ross, Wisconsin 2006 26 Kosens, Terry, S, Hofstra 1963 89 Kramer, Kent, TE, Minnesota 1969-70 9 Kramer, Tommy, QB, Rice 1977-89 22 Krause, Paul, S, Iowa 1968-79 Krueger, Todd, QB, Northern Michigan 5 1987 LLL 59 Lacey, Bob, C, North Carolina 1964 63 Lacina, Corbin, G, Augustana 1999-02 1962-63 21 Lamson, Chuck, S. Wvoming 58 Langer, Jim, C, South Dakota St. 1980-81 52 Lapham, Bill, C. Jowa 1961 77 Larsen, Gary, DT, Concordia 1965-74 82 Lash, Jim, WR, Northwestern 1973-76 65 Lawson, Steve, G, Kansas 1973-75 51 Leber, Ben, LB, Kansas State 2006-08 80 LeCount, Terry, WR, Florida 1979-83: '87 32 Lee, Amp, RB, Florida State 1994-96 19 Lee, Bob, QB/P, Pacific 1969-72 '75-78 39 Lee, Carl, CB, Marshall 1983-93 59 Leo, Jim, DE, Cincinnati 1961-62 31 Lester, Darrell, RB, McNeese St. 1964 49 Lewis, Dave, RB, Northern Iowa 1987 87 Lewis, Leo, WR, Missouri 1981-91 43 Liddiard, Brody, TE/LS, Colorado 2001-03 73 Linden, Errol, T, Houston 1962-65 61/62 Lindsay, Everett, OL, Mississippi 1993-98: 2001-03 21 Lindsey, Jim, RB, Arkansas 1966-72 76 Lingenfelter, Bob, T, Nebraska 1978 55 Livingston, Cliff, LB, UCLA 1962 13 Livingston, Mike, QB, SMU 1980 76 Liwienski, Chris, T/G, Indiana 1998-05 46 Loeffler, Cullen, LS, Texas 2004-08 38 Louallen, Fletcher, S, Livingston 1987 8 Longwell, Ryan, K, California 2006-08 23 Love, Terry, S, Murray State 1987 63 Lowdermilk, Kirk, C, Ohio State 1985-92 25 Lowe, Omare, S, Washington 2004 Luce, Derrel, LB, Baylor 1979-80 57 75 Lurtsema, Bob, DE, West. Michigan 1971-76 1986 27 Lush, Mike, S, East Stroudsburg 35 Lynch, James, FB, Maryland 2003 96 Lyon, Billy, DL, Marshall 2003 MMM 71 MacDonald, Mark, G, Boston Coll. 1985-88 46 Mackbee, Earsell, CB, Utah St. 1965-69 69 Malano, Mike, G, San Diego St. 2002 75 Manley, James, DT, Vanderbilt 1996-97 17 Mann, Maurice, WR, Washington 2006 Manning, Archie, QB, Mississippi 1983-84 91 Manusky, Greg, LB, Colgate 1991-93 49 Marinaro, Ed, RB, Cornell 1972-75 70 Marshall, Jim, DE, Ohio State 1961-79 48 Marshall, Larry, S, Maryland 1974 55 Martin, Amos, LB, Louisville 1972-76 1968 89 Martin, Billy, TE, Georgia Tech 56/94/98/57 Martin, Chris, LB, Auburn 1984-88 1980-89 79 Martin, Doug, DE, Washington 90 Martin, Steve, DT, Missouri 2004 20 Mason, Tommy, RB, Tulane 1961-66 66 Maurer, Andy, G, Oregon 1974-75 5 May, Chad, QB, Kansas State 1995 88 May, Marc, TE, Purdue 1987 35 Mayberry, Doug, RB, Utah St. 1961-62 1991 23 Mayes, Mike, CB, LSU 53 Mays, Kivuusama, LB, North Carolina 1998-99 73 Mays, Stafford, DT, Washington 1987-88 31/21 McCauley, Marcus, CB, Fresno St. 2007-08 33 McClanahan, Brent, RB, Arizona St. 1973-80 96 McClendon, Skip, DE, Arizona St. 1992 15 McCormick, John, QB/P, Massachusetts 1962 84/80 McCullum, Sam, WR, Montana St. 1974-75; 82-83 74 McCurry, Mike, G, Indiana 1987 58 McDaniel, Ed, LB, Clemson 1992-01

1988-99 64 McDaniel, Randall, G, Arizona St. 88 McDole, Mardve, WR, Mississippi St. 1981-83 34 McDonald, Ramos, CB, New Mexico 1998-99 39 McElhenny, Hugh, RB, Washington 1961-62 60 McElroy, Reggie, T, West Texas St. 1994 55 McGill, Mike, LB, Notre Dame 1968-70 37 McGriggs, Lamar, S, West. Illinois 1993-94 86 McKeever, Marlin, TE, USC 1967 74 McKinnie, Bryant, T, Miami (Fla.) 2002-08 9 McMahon, Jim, QB, BYU 1993 26 McMillian Audray CB Houston 1989-93 12 McMullen, Billy, WR, Virginia 2006 12 McNeil, Tom, P, Stephen F. Austin 1970 54 McNeill, Fred, LB, UCLA 1974-85 60 McQuaid, Dan, T, UNLV 1988 32 McWatters, Bill, RB, North Texas 1964 87 McWilliams, Johnny, TE, USC 2000 53 Meamber, Tim, LB, Washington 1985 18 Mercer, Mike, K. Arizona St. 1961-62 57 Merriweather, Mike, LB, Pacific 1989-92 56 Meylan, Wayne, LB, Nebraska 1970 98 Micech, Phil, DE, Wis.-Platteville 1987 21 Michel, Tom, RB, East Carolina 1964 84 Middleton, Dave, WR, Auburn 1961 75 Millard, Keith, DT, Washington St. 1985-91 55/59 Miller, Corey, LB, South Carolina 1999 87 Miller, Kevin, WR, Louisville 1978-80 5 Miller, Larry, QB, Northern Iowa 1987 35 Miller, Robert, RB, Kansas 1975-80 14 Miller, Romaro, QB, Mississippi 2001 64 Million, Ted, G, Duke 1987 45 Mills, Garrett, TE, Tulsa 2007-08 45 Mills, John Henry, FB, Wake Forest 1999 21 Mincy, Charles, S, Washington 1995 92 Mitchell, Jayme, DE, Mississippi 2006-08 68 Mitchell, Mel, G, Tennessee St. 1980 Mitrione, Matt, DT, Purdue 2005 71 79 Mixon, Kenny, DE, LSU 2002-04 90 Molden, Fred, DT, Jackson State 1987 94 Monty, Pete, LB, Wisconsin 2001 1 Moon, Warren, QB, Washington 1994-96 45 Moore, Leonard, RB, Jackson St. 1987 36 Moore, Manfred, RB, USC 1977 30 Moore, Mewelde, RB, Tulane 2004-07 31 Morgan, Don, S, Nevada-Reno 1999-01 35 Morrell, Kyle, S, BYU 1985-86 40 Morris, Jack, CB, Oregon 1961 68 Morris, Mike, C, NE Missouri St. 1991-99 33 Morrow, Harold, RB, Auburn 1996-02 96 Mosley, C.J., Missouri 2005 79 Moss, Eric, OL, Ohio State 1997 84 Moss, Randy, WR, Marshall 1998-04 24 Mostardi, Rich, S, Kent State 1961 86 Mularkey, Mike, TE, Florida 1983-88 77 Mullaney, Mark, DE, Colorado St. 1975-87 31 Munsey, Nelson, CB, Wyoming 1978 88 Murphy, Fred, TE, Georgia Tech 1961 19 Murphy, Yo, WR, Idaho 1999 3 Murray, Eddie, K, Tulane 1997 74 Myers, Frank, T, Texas A&M 1978-80 NNN 51/59 Naiarian, Pete, LB, Minnesota 1987 15 Nance, Martin, WR, Miami (OH) 2006 59 Nattiel, Mike, LB, Florida 2003-04 28 Ned, Larry, RB, San Diego St. 2003-04 17 Nelson, Ben, WR, Saint Cloud St. 2004 1 Nelson, Chuck, K, Washington 1986-88 20 Nelson, Darrin, RB, Stanford 1982-89;91-92 1984 32 Nelson, David, RB, Heidelberg 56 Nelson, Jim, LB, Penn St. 2000-02 38 Nelson, Rhett, CB, Colorado St. 2003-04 53 Newbill, Richard, LB, Miami (Fla.) 1990 52 Newman, Keith, LB, North Carolina 2004-05 86 Newman, Pat, WR, Utah State 1990 18 Newsome, Harry, P, Wake Forest 1990-93 96 Newton, Tim, DT, Florida 1985-89 71 Niehaus, Steve, DT, Notre Dame 1979 79 Nix, Roosevelt, DT, Cental St. 1994 99 Noga, Al, DE, Hawaii 1988-92 49 Nord, Keith, S. St. Cloud St. 1979-85 97 Norman, Tony, DE, Iowa State 1987 2000 Northern, Gabe, DE/LB, LSU 85 Novoselsky, Brent, TE, Pennsylvania 1989-94 000 89 Obee, Terry, WR, Oregon 1991 74 O'Brien, Dave, G, Boston Coll. 1963-64

	0.0	O'Neal, Andre, LB, Marshall	2001
	90	O'Rullivan IT UC Davia	
3		O'Sullivan, J.T., UC-Davis	2005
)	24	Offord, Willie, S, South Carolina	2002-05
	69	Ori, Frank, G, Northern Iowa	1987
ł	31	Osborne, Clancy, LB, Arizona St.	1961-62
)	41	Osborn, Dave, RB, North Dakota	1965-75
ł		49/45 Owens, Richard, TE, Louisville	
	PF		2004 00
}			1007 70
	88	Page, Alan, DT, Notre Dame	1967-78
		Palmer, David, WR/RB, Alabama	1994-00
3	51	Palmer, Mitch, LS, Colorado St.	2000
5	27	Parker, Anthony, CB, Arizona St.	1992-94
)		Parks, Rickey, WR, ArkPine Bluff	1987
	40	Paschal, Doug, RB, North Carolina	1980-81
	70	Patton Jorny DT Nobracka	
)		Patton, Jerry, DT, Nebraska	1971
ŀ	95	Paup, Bryce, DE, Northern Iowa	2000
)	31	Payton, Eddie, RB, Jackson St.	1980-82
i	24	Pearson, Jayice, S, Washington	1993
		Pentecost, John, G, UCLA	1967
,	68	Perreault, Pete, G, Long Beach St.	1971
	31	Derny Jacon C North Carolina Ct	2002
		Pesonen, Dick, CB, MinnDuluth	1961
ŀ	28	Peterson, Adrian, RB, Oklahoma	2007-08
	66	Peterson, Ken, C, Utah	1961
		Phillips, Anthony, CB, Texas A&M-King	sville 1998
)		Phillips, Bobby, RB, Virginia Union	
Ì			1965-67
	02	Phillips, Jim, WR, Auburn	
7		79/91 Phillips, Joe, DT, SMU	1986; '99
)	22	Pinner, Artose, RB, Kentucky	2006
	63	Ploeger, Kurt, DT, Gustavus Adolphus	1987
	86	Poage, Ray, TE, Texas Poltl, Randy, S, Stanford Porter, Ron, LB, Idaho	1963
3	20	Polti Bandy S Stanford	1974
j	£0	Porter Dep I P Idebe	1973
	52	PUILEI, NUII, LD, IUdilu	
)		Powell, Art, WR, San Jose St.	1968
3	83	Powers, John, TE, Notre Dame	1966
)	30	Prentice, Travis, RB, Miami (Ohio)	2001
5	79	Prestel, Jim, DT, Idaho	1961-65
; ; ;		Prior, Anthony, CB, Washington St.	1996-97
	20	Provoct Tod CR Obio State	1970
		Provost, Ted, CB, Ohio State	
		Pyle, Palmer, G, Michigan St.	1964
)	<u>Q</u> (
7	92	Quinn, Kelly, LB, Michigan St.	
			1987
,			1987
, ,	RF	<u>IR</u>	
	R F 64	Rabold, Mike, G. Indiana	1961-62
	R 64 60	Rabold, Mike, G, Indiana Radovich, Drew, T, USC	1961-62 2008
	64 60 93	Rabold, Mike, G, Indiana Radovich, Drew, T, USC Randle, John, DT, Texas A&I	1961-62 2008 1990-00
6	64 60 93 34	Rabold, Mike, G, Indiana Radovich, Drew, T, USC Randle, John, DT, Texas A&I Randolph, AI, CB, Iowa	1961-62 2008 1990-00 1973
5	64 60 93 34	Rabold, Mike, G, Indiana Radovich, Drew, T, USC Randle, John, DT, Texas A&I	1961-62 2008 1990-00
5	84 60 93 34 28 52	3.R Raboid, Mike, G, Indiana Radovich, Drew, T, USC Randle, John, DT, Texas A&I Randolph, AI, CB, Iowa Rashad, Ahmad, WR, Oregon Rasmussen, Randy, G, Minnesota	1961-62 2008 1990-00 1973
5	84 60 93 34 28 52	3.R Raboid, Mike, G, Indiana Radovich, Drew, T, USC Randle, John, DT, Texas A&I Randolph, AI, CB, Iowa Rashad, Ahmad, WR, Oregon Rasmussen, Randy, G, Minnesota	1961-62 2008 1990-00 1973 1976-82 1987-89
5	R 64 60 93 34 28 52 11	LR Rabold, Mike, G, Indiana Radovich, Drew, T, USC Randle, John, DT, Texas A&I Randolph, AI, CB, Iowa Rashad, Ahmad, WR, Oregon Rasmussen, Randy, G, Minnesota Reaves, John, OB, Florida	1961-62 2008 1990-00 1973 1976-82 1987-89 1979
	R 64 60 93 34 28 52 11 22	3.8 Rabold, Mike, G, Indiana Radovich, Drew, T, USC Randle, John, DT, Texas A&I Randolph, AJ, CB, Iowa Rashad, Ahmad, WR, Oregon Rasmussen, Randy, G, Minnesota Reaves, John, OB, Horida Reavies, John, OB, Horida	1961-62 2008 1990-00 1973 1976-82 1987-89 1979 1981-83
5	R 64 60 93 34 28 52 11 22 27	3.8 Rabold, Mike, G, Indiana Radovich, Drew, T, USC Randle, John, DT, Texas A&I Randolph, AI, CB, Iowa Rashad, Ahmad, WR, Oregon Rasmussen, Randy, G, Minnesota Reaves, John, OB, Florida Redwine, Jarvis, RB, Nebraska Red, Bob, RB, Pacific	1961-62 2008 1990-00 1973 1976-82 1987-89 1979 1981-83 1962-63
 	8 64 60 93 34 28 52 11 22 27 86	1 R Rabold, Mike, G, Indiana Radovich, Drew, T, USC Randle, John, DT, Texas A&I Randolph, AJ, CB, Iova Rashussen, Randy, G, Minnesota Reaves, John, OB, Florida Redwine, Jarvis, RB, Nebraska Reed, Jake, WR, Grambling	1961-62 2008 1990-00 1973 1976-82 1987-89 1979 1981-83 1962-63 1991-99,'01
 	8 64 60 93 34 28 52 11 22 27 86	3.8 Rabold, Mike, G, Indiana Radovich, Drew, T, USC Randle, John, DT, Texas A&I Randolph, AI, CB, Iowa Rashad, Ahmad, WR, Oregon Rasmussen, Randy, G, Minnesota Reaves, John, OB, Florida Redwine, Jarvis, RB, Nebraska Red, Bob, RB, Pacific	1961-62 2008 1990-00 1973 1976-82 1987-89 1979 1981-83 1962-63
))))))	R F 64 60 93 34 28 52 11 22 27 86 32 73	3.8 Rabold, Mike, G, Indiana Radovich, Drew, T, USC Randle, John, DT, Texas A&I Randolph, AI, CB, Iowa Rashad, Ahmad, WR, Oregon Rasmussen, Randy, G, Minnesota Reaves, John, OB, Florida Redwine, Jarvis, RB, Nebraska Reed, Bob, RB, Pacific Reed, Jake, WR, Grambling Reed, Oscar, RB, Colorado St. Rehder, Tom, G, Notre Dame	1961-62 2008 1990-00 1973 1976-82 1987-89 1979 1981-83 1962-63 1991-99,'01
))))))	64 64 60 93 34 28 52 11 22 27 86 32 73 89	3.8 Rabold, Mike, G, Indiana Radovich, Drew, T, USC Randle, John, DT, Texas A&I Randolph, AJ, CB, Iowa Rashad, Ahmad, WR, Oregon Rasmussen, Randy, G, Minnesota Reaves, John, OB, Horida Redwine, Jarvis, RB, Nebraska Reed, Bob, RB, Pacific Reed, Jake, WR, Grambling Reed, Oscar, RB, Colorado SL Rehdw, Tom, G, Notre Dame Beichnw. Jercy WB, Iowa	1961-62 2008 1990-00 1973 1976-82 1987-89 1979 1981-83 1962-63 1991-99,'01 1968-74 1992
 	64 64 60 93 34 28 52 11 22 27 86 32 73 89	3.8 Rabold, Mike, G, Indiana Radovich, Drew, T, USC Randle, John, DT, Texas A&I Randolph, AJ, CB, Iowa Rashad, Ahmad, WR, Oregon Rasmussen, Randy, G, Minnesota Reaves, John, OB, Horida Redwine, Jarvis, RB, Nebraska Reed, Bob, RB, Pacific Reed, Jake, WR, Grambling Reed, Oscar, RB, Colorado SL Rehdw, Tom, G, Notre Dame Beichnw. Jercy WB, Iowa	1961-62 2008 1990-00 1973 1976-82 1987-89 1979 1981-83 1992-63 1991-99,'01 1968-74 1992 1961-64
	R 6 64 60 93 34 28 52 11 22 27 86 32 73 89 56	3.8 Rabold, Mike, G, Indiana Radovich, Drew, T, USC Randle, John, DT, Texas A&I Randolph, AJ, CB, Iowa Rasmussen, Randy, G, Minnesota Reaves, John, QB, Horida Redwine, Jarvis, RB, Nebraska Reed, Bob, RB, Pacific Reed, Jake, WR, Grambling Reed, Oscar, RB, Colorado SL Rehder, Tom, G, Notre Dame Reichow, Jerry, WR, Iowa Reit, Mike, LB, Iowa	1961-62 2008 1990-00 1973 1976-82 1987-89 1981-83 1992-63 1991-99,'01 1968-74 1992 1961-64 1969
 	B 6 64 60 93 34 28 52 11 22 27 86 32 73 89 56 14	3.8 Rabold, Mike, G, Indiana Radovich, Drew, T, USC Randle, John, DT, Texas A&I Randolph, AI, CB, Iowa Rashad, Ahmad, WR, Oregon Rasmussen, Randy, G, Minnesota Reaves, John, QB, Florida Redvine, Javis, RB, Nebraska Reed, Bob, RB, Pacific Reed, Jake, WR, Grambling Reed, Oscar, RB, Colorado SI. Rehder, Tom, G, Notre Dame Reichow, Jerry, WR, Iowa Reilly, Mike, LB, Iowa Rentroe, Gilbert, QB, Tennessee SL.	1961-62 2008 1990-00 1973 1976-82 1987-89 1979 1981-83 1992-99,'01 1968-74 1992 1961-64 1969 1990
 	B 6 64 60 93 34 28 52 11 22 27 86 32 73 89 56 14 19	18 Rabold, Mike, G, Indiana Radovich, Drew, T, USC Randle, John, DT, Texas A&I Randolph, AJ, CB, Iowa Rashat, Ahmad, WR, Oregon Rasmussen, Randy, G, Minnesota Reaves, John, OB, Florida Redwine, Jarvis, RB, Nebraska Reed, Bob, RP, Pacific Reed, Jake, WR, Grambling Reed, Oscar, RB, Colorado St. Rehder, Tom, G, Notre Dame Reithw, Jerry, WR, Iowa Reilly, Mike, LB, Iowa Rentroe, Gilbert, OB, Tennessee St. Rentzel, Lance, WR, Okahoma	1961-62 2008 1990-00 1973 1976-82 1987-89 1979-99 1981-83 1991-99,'01 1968-74 1992 1961-64 1969 1990 1990 1995-66
 	B 64 60 93 34 28 52 11 22 27 86 32 73 89 56 14 19 7	3.8 Rabold, Mike, G, Indiana Radovich, Drew, T, USC Randle, John, DT, Texas A&I Randolph, AJ, CB, Jowa Rashad, Ahmad, WR, Oregon Rasmussen, Randy, G, Minnesota Reavies, John, OB, Florida Redwine, Janvis, RB, Nebraska Reed, Bob, RB, Pacific Reed, Jake, WR, Grambling Reed, Oscar, RG, Colorado St. Rehder, Tom, G, Notre Dame Reichow, Jerry, WR, Jowa Reithow, Jerry, WR, Jowa Rentroe, Gilbert, OB, Tennessee St. Rentzel, Lance, WR, Oklahoma Reveiz, Land, K. Tennessee	1961-62 2008 1990-00 1973 1976-82 1987-89 1979 1987-83 1962-63 1991-99,01 1968-74 1992 1961-64 1990 1956-66 1990-95
 	B 64 60 93 34 28 52 11 22 27 86 32 73 89 56 14 19 7	3.8 Rabold, Mike, G, Indiana Radovich, Drew, T, USC Randle, John, DT, Texas A&I Randolph, AJ, CB, Jowa Rashad, Ahmad, WR, Oregon Rasmussen, Randy, G, Minnesota Reavies, John, OB, Florida Redwine, Janvis, RB, Nebraska Reed, Bob, RB, Pacific Reed, Jake, WR, Grambling Reed, Oscar, RG, Colorado St. Rehder, Tom, G, Notre Dame Reichow, Jerry, WR, Jowa Reithow, Jerry, WR, Jowa Rentroe, Gilbert, OB, Tennessee St. Rentzel, Lance, WR, Oklahoma Reveiz, Land, K. Tennessee	1961-62 2008 1990-00 1973 1976-82 1987-89 1979 1987-83 1962-63 1991-99,01 1968-74 1992 1961-64 1990 1956-66 1990-95
 5 5 7 8 8 7 8 1 8 7 8 7 8 7 8 7 8	B 64 60 93 34 28 52 11 22 27 86 32 73 89 56 14 19 7	3.8 Rabold, Mike, G, Indiana Radovich, Drew, T, USC Randle, John, DT, Texas A&I Randolph, AJ, CB, Jowa Rashad, Ahmad, WR, Oregon Rasmussen, Randy, G, Minnesota Reavies, John, OB, Florida Redwine, Janvis, RB, Nebraska Reed, Bob, RB, Pacific Reed, Jake, WR, Grambling Reed, Oscar, RG, Colorado St. Rehder, Tom, G, Notre Dame Reichow, Jerry, WR, Jowa Reithow, Jerry, WR, Jowa Rentroe, Gilbert, OB, Tennessee St. Rentzel, Lance, WR, Oklahoma Reveiz, Land, K. Tennessee	1961-62 2008 1990-00 1973 1976-82 1987-89 1979 1987-83 1962-63 1991-99,01 1968-74 1992 1961-64 1990 1956-66 1990-95
 5 5 7 8 8 7 8 1 8 7 8 7 8 7 8 7 8	B 64 60 93 34 28 52 11 22 27 86 32 73 89 56 14 19 7	3.8 Rabold, Mike, G, Indiana Radovich, Drew, T, USC Randle, John, DT, Texas A&I Randolph, AJ, CB, Jowa Rashad, Ahmad, WR, Oregon Rasmussen, Randy, G, Minnesota Reavies, John, OB, Florida Redwine, Janvis, RB, Nebraska Reed, Bob, RB, Pacific Reed, Jake, WR, Grambling Reed, Oscar, RG, Colorado St. Rehder, Tom, G, Notre Dame Reichow, Jerry, WR, Jowa Reithow, Jerry, WR, Jowa Rentroe, Gilbert, OB, Tennessee St. Rentzel, Lance, WR, Oklahoma Reveiz, Land, K. Tennessee	1961-62 2008 1990-00 1973 1976-82 1987-89 1979 1987-83 1962-63 1991-99,01 1968-74 1992 1961-64 1990 1956-66 1990-95
 	RE 64 60 93 34 28 52 11 22 27 86 32 73 89 56 14 19 7 82 88 1	3.8 Rabold, Mike, G, Indiana Radovich, Drew, T, USC Randle, John, DT, Texas A&I Randolph, AJ, CB, Jowa Rashad, Ahmad, WR, Oregon Rasmussen, Randy, G, Minnesota Reaves, John, OB, Florida Redwine, Javis, RB, Nebraska Reed, Bob, RB, Pacific Reed, Jake, WR, Grambling Reed, Oscar, RB, Colorado St. Rehder, Tom, G, Notre Dame Reichow, Jerry, WR, Iowa Reifro, Gilbert, OB, Tennessee St. Rentzel, Lance, WR, Nest Virginia Rhymes, Buster, WR, Okahoma Rizardo, Benny, K, San Diego St.	1961-62 2008 1990-00 1973 1976-82 1987-89 1979-99 1981-83 1992-99,'01 1968-74 1969- 1990 1965-66 1990-95 2008 1980-95 2008 1985-74 1983
 5 5 7 8 8 7 8 1 8 7 8 7 8 7 8 7 8	R 64 64 60 93 34 28 52 11 22 27 86 32 73 89 56 14 19 7 82 88 1 36	1 R Rabold, Mike, G, Indiana Radovich, Drew, T, USC Randle, John, DT, Texas A&I Randolpi, AJ, CB, Iova Rashussen, Randy, G, Minnesota Reaves, John, OB, Florida Redwine, Jarvis, RB, Nebraska Reed, Jake, WR, Grambling Reed, Jake, WR, Grambling Reed, Jake, WR, Grambling Reed, Jake, WR, Grambling Reichow, Jerry, WR, Iowa Reiltow, Jerry, WR, Iowa Reitow, Jerry, WR, Iowa Reitow, Jerry, WR, Josa Virginia Rhymes, Buster, WR, Oklahoma Ricardo, Benny, K, San Diego St. Rice, Allen, RB, Baylor	1961-62 2008 1990-00 1973 1976-82 1987-89 1979-89 1979-89 1992-63 1991-99,'01 1968-63 1991-99,'01 1969-65 1990-95 2008 1955-66 1990-95 2008 1955-87 1983-87 1983-87 1984-90
 	R 64 64 60 93 34 28 52 11 22 73 86 32 73 89 56 14 19 7 82 88 1 36 18	3.8 Rabold, Mike, G, Indiana Radovich, Drew, T, USC Randle, John, DT, Texas A&I Randolph, AJ, CB, Iowa Rashad, Ahmad, WR, Oregon Rasmussen, Randy, G, Minnesota Reaves, John, OB, Florida Redwine, Jarvis, RB, Nebraska Reed, Jake, WR, Grambling Reed, Jake, WR, Grambling Reed, Jake, WR, Grambling Reed, Jake, WR, Grambling Reed, Jake, WR, Grambling Reichow, Jerry, WR, Iowa Reilty, Mike, LB, Iowa Reithow, Jerry, WR, Iowa Reilty, Mike, LB, Iowa Rentro, Gilbert, DB, Tennessee St. Rentzel, Lance, WR, Oktahoma Ricardo, Benny, K, San Diego St. Rice, Sidney, WR, South Carolina	1961-62 2008 1990-00 1973 1976-82 1987-89 1981-83 1991-99.01 1968-74 1992-99.01 1965-66 1990-95 2008 1985-87 1983 1984-90 2007-08
 	R 64 64 60 93 34 28 52 11 22 73 86 32 73 89 56 14 19 7 82 88 1 36 18 89	1 R Rabold, Mike, G, Indiana Radovich, Drew, T, USC Randle, John, DT, Texas A&I Randolp, AJ, CB, Iova Rashad, Ahmad, WR, Oregon Rasmussen, Randy, G, Minnesota Reaves, John, OB, Florida Redwine, Jarvis, RB, Nebraska Reed, Bob, RB, Pacific Reed, Jake, WR, Grambling Reed, Jake, WR, Grambling Reed, Jake, WR, Grambling Reed, Jake, WR, Grambling Reed, Jake, WR, Grambling Reithow, Jerry, WR, Iouva Reily, Mike, LB, Iouva Reily, Mike, LB, Iowa Reily, Mike, LB, Iowa Reily, Mike, LB, Iowa Reveiz, Fuad, K, Tennessee St, Rentzel, Lance, WR, Oktahoma Reveiz, Fuad, K, San Diego SL Ricardo, Benry, K, San Diego SL Rice, Allen, RB, Baylor Richardson, Greg, WR, Abama	1961-62 2008 1990-00 1973 1976-82 1987-89 1979-99,01 1962-63 1991-99,01 1968-74 1968-74 1990-95 2008 1995-66 1990-95 2008 1985-83 1984-90 2007-08 1987-88
 	R 64 64 60 93 34 28 52 11 22 27 86 32 73 89 56 14 19 7 82 88 1 36 18 89 5	18 Rabold, Mike, G, Indiana Radovich, Drew, T, USC Randle, John, DT, Texas A&I Randolph, AJ, CB, Iowa Rashat, Ahmad, WR, Oregon Rasmussen, Randy, G, Minnesota Reaves, John, QB, Florida Redwine, Jarvis, RB, Nebraska Reed, Bob, RB, Pacific Reed, Jake, WR, Grambling Reed, Oscar, RB, Colorado St. Rehder, Tom, G, Notre Dame Reichow, Jerry, WR, Iowa Reilly, Mike, LB, Iowa Rentroe, Gilbert, QB, Tennessee St. Rentzle, Lance, WR, Oklahoma Rivark, Santo, K, San Diego St. Ricc, Allen, RB, Baylor Rice, Sidney, WR, South Carolina Richardson, Grey, WR, South Carolina Richardson, Grey, WR, Nabama Richardson, Grey, WR, Nabama Richardson, Grey, WR, Nabama Richardson, Grey, WR, Alabama Richardson, Chey, WR, South Carolina Richardson, Vie, P, Arkaasa St.	1961-62 2008 1990-00 1973 1976-82 1987-89 1979-199.01 1968-74 1992 1961-94.01 1969-66 1990-95 2008 1985-87 1983 1985-87 1983 1984-90 2007-08 1987-88 2002
 	R 64 64 60 93 34 28 52 11 22 27 86 32 73 89 56 14 19 7 82 88 1 36 18 89 5	18 Rabold, Mike, G, Indiana Radovich, Drew, T, USC Randle, John, DT, Texas A&I Randolph, AJ, CB, Iowa Rashat, Ahmad, WR, Oregon Rasmussen, Randy, G, Minnesota Reaves, John, QB, Florida Redwine, Jarvis, RB, Nebraska Reed, Bob, RB, Pacific Reed, Jake, WR, Grambling Reed, Oscar, RB, Colorado St. Rehder, Tom, G, Notre Dame Reichow, Jerry, WR, Iowa Reilly, Mike, LB, Iowa Rentroe, Gilbert, QB, Tennessee St. Rentzle, Lance, WR, Oklahoma Rivark, Santo, K, San Diego St. Ricc, Allen, RB, Baylor Rice, Sidney, WR, South Carolina Richardson, Grey, WR, South Carolina Richardson, Grey, WR, Nabama Richardson, Grey, WR, Nabama Richardson, Grey, WR, Nabama Richardson, Grey, WR, Alabama Richardson, Chey, WR, South Carolina Richardson, Vie, P, Arkaasa St.	1961-62 2008 1990-00 1973 1976-82 1987-89 1979-199.01 1968-74 1992 1961-94.01 1969-66 1990-95 2008 1985-87 1983 1985-87 1983 1984-90 2007-08 1987-88 2002
 	R 64 64 60 93 34 28 52 11 22 27 86 32 73 89 56 14 19 7 82 88 1 36 18 89 5	18 Rabold, Mike, G, Indiana Radovich, Drew, T, USC Randle, John, DT, Texas A&I Randolph, AJ, CB, Iowa Rashat, Ahmad, WR, Oregon Rasmussen, Randy, G, Minnesota Reaves, John, QB, Florida Redwine, Jarvis, RB, Nebraska Reed, Bob, RB, Pacific Reed, Jake, WR, Grambling Reed, Oscar, RB, Colorado St. Rehder, Tom, G, Notre Dame Reichow, Jerry, WR, Iowa Reilly, Mike, LB, Iowa Rentroe, Gilbert, QB, Tennessee St. Rentzle, Lance, WR, Oklahoma Rivark, Santo, K, San Diego St. Ricc, Allen, RB, Baylor Rice, Sidney, WR, South Carolina Richardson, Grey, WR, South Carolina Richardson, Grey, WR, Nabama Richardson, Grey, WR, Nabama Richardson, Grey, WR, Nabama Richardson, Grey, WR, Alabama Richardson, Chey, WR, South Carolina Richardson, Vie, P, Arkaasa St.	1961-62 2008 1990-00 1973 1976-82 1987-89 1991-93 1991-99,01 1988-74 1961-64 1990-95 2008 1990-95 2008 1995-66 1990-95 2008 1985-87 1983 1984-90 2007-08
5 9 5 1 5 1 5 1 5 1 1 5 1 1 5 5 1 5 5 5 5 5 5 5 5 5 5	B 64 60 93 34 28 52 11 22 27 86 32 73 89 56 14 19 7 88 1 366 18 89 5 49 78	1 R Rabold, Mike, G, Indiana Radovich, Drew, T, USC Randle, John, DT, Texas A&I Randolp, AJ, CB, Iova Rashussen, Randy, G, Minnesota Reaves, John, OB, Florida Redwine, Jarvis, RB, Nebraska Reed, Bob, RB, Pacific Reed, Jake, WR, Grambling Reed, Jake, WR, Grambling Reed, Jake, WR, Grambling Reed, Jake, WR, Grambling Reed, Jake, WR, Grambling Reit, Mike, LB, Iowa Reilly, Mike, LB, Iowa Reity, Alarus, WR, West Virginia Rhymes, Buster, WR, Oklahoma Richardson, Ford, PA, Aubum Richardson, Tory, FB, Aubum Riley, Steve, T, USC	1961-62 2008 1990-00 1973 1976-82 1987-89 1979-10 1968-74 1992 1961-64 1969-00 1965-66 1990-95 2008 1985-87 1995-87 1985-87 1985-87 2008 2007-08 1987-88 2002 2006-07 1974-84
	R f 64 60 93 34 28 52 11 22 27 86 32 73 89 56 14 19 7 7 82 88 8 1 36 18 89 5 49 78 98	18 Rabold, Mike, G, Indiana Radovich, Drew, T, USC Randle, John, DT, Texas A&I Randolph, AJ, CB, Iowa Rashat, Ahmad, WR, Oregon Rasmussen, Randy, G, Minnesota Reaves, John, QB, Florida Redwine, Jarvis, RB, Nebraska Reed, Bob, RB, Pacific Reed, Jake, WR, Grambling Reed, Oscar, RB, Colorado St. Rehder, Tom, G, Notre Dame Reichow, Jerry, WR, Iowa Reilly, Mike, LB, Iowa Rentroe, Gilbert, QB, Tennessee St. Rentzel, Lance, WR, Oklahoma Rivaris, Baylor Rice, Alen, WR, Net Virginia Rivmes, Buster, WR, Okahoma Ricardo, Benny, K, San Diego St. Ricc, Allen, RB, Baylor Rice, Sidney, WR, South Carolina Richardison, Greg, WR, Alabama Richardison, Orng, WR, Alabama Richardison, Orng, WR, Alabama Riley, Stever, T, USC	1961-62 2008 1990-00 1973 1976-82 1987-89 1979 1981-83 1962-63 1991-99.01 1995-86 1991-99.01 1965-66 1990-95 2008 1985-87 1983 1985-87 1983 1984-90 2007-08 1987-88 2000-2077-08
	64 60 93 34 28 52 11 22 73 86 32 73 89 56 14 19 7 82 88 1 36 18 9 5 49 78 95 88 95	3.1 Rabold, Mike, G, Indiana Radovich, Drew, T, USC Randle, John, DT, Texas A&I Radovich, Drew, T, USC Randle, John, DT, Texas A&I Randolph, AJ, CB, Iowa Rasmussen, Randy, G, Minnesota Reaves, John, QB, Florida Redwine, Jarvis, RB, Nebraska Reed, Jake, WR, Grambling Reed, Jaker, RB, Colorado St. Rehder, Tom, G, Notre Dame Reichow, Jerry, WR, Iowa Reilly, Mike, LB, Iowa Reitor, Gilbert, QB, Tennessee St. Rentzel, Lance, WR, Oktahoma Reveiz, Fuad, K, Tennessee Reymaud, Darius, WR, West Virginia Rindragon, Kyle, P, Arkabama Richardson, Greg, WR, Alabama Richardson, Kyle, P, Arkabama St. Richardson, Tom, Fe, Alabuma Riley, Steve, T, USC Robbins, Fred, DT, Wake Forest Robinson, Gerald, DE, Aubum	1961-62 2008 1990-00 1973 1976-82 1987-89 1991-93 1991-99,01 1968-74 1969-44 1969 1990-95 2008 1990-95 2008 1990-95 2008 1985-87 1983 1984-90 2007-08 1987-88 2006-07 1974-84 2006-07
	64 60 93 34 28 52 11 22 27 86 32 73 89 56 14 19 7 7 82 88 1 36 18 89 5 49 78 89 5 89 5 18 89 5 18	1 R Rabold, Mike, G, Indiana Radovich, Drew, T, USC Randle, John, DT, Texas A&I Randopi, AJ, CB, Iova Rashussen, Randy, G, Minnesota Reaves, John, OB, Florida Redwine, Jarvis, RB, Nebraska Reed, Bob, RB, Pacific Red, Jake, WR, Grambling Reed, Jake, WR, Grambling Reed, Jake, WR, Grambling Reed, Jake, WR, Grambling Reichow, Jerry, WR, Iowa Reilty, Mike, LB, Iowa Reithow, Jerry, WR, Jowa Reithow, Jerry, WR, Jowa Reithow, Jerry, WR, South Carolina Richardson, Greg, WR, Alabama Richardson, Greg, WR, Mabama Richardson, Greg, WR, Mabama Richardson, Greg, WR, Mabama Richardson, Greg, JD, Alabum Riley, Steve, T, USC Robbins, Fred, DT, Wake Forest Robinson, Gerad, DE, Auburn	1961-62 2008 1990-00 1973 1976-82 1987-89 1979-90 1968-74 1992-93 1991-99, 01 1968-74 1969-74 1969-74 1969-75 2008 1985-87 1983-87 1983-88 1984-90 2007-08 1987-88 2002 2006-07 1974-84 2000-03 1986-87
	64 60 93 34 28 52 11 22 27 86 32 73 89 56 14 19 7 7 82 88 1 36 18 89 5 49 78 89 5 89 5 18 89 5 18	1 R Rabold, Mike, G, Indiana Radovich, Drew, T, USC Randle, John, DT, Texas A&I Randopi, AJ, CB, Iova Rashussen, Randy, G, Minnesota Reaves, John, OB, Florida Redwine, Jarvis, RB, Nebraska Reed, Bob, RB, Pacific Red, Jake, WR, Grambling Reed, Jake, WR, Grambling Reed, Jake, WR, Grambling Reed, Jake, WR, Grambling Reichow, Jerry, WR, Iowa Reilty, Mike, LB, Iowa Reithow, Jerry, WR, Jowa Reithow, Jerry, WR, Jowa Reithow, Jerry, WR, South Carolina Richardson, Greg, WR, Alabama Richardson, Greg, WR, Mabama Richardson, Greg, WR, Mabama Richardson, Greg, WR, Mabama Richardson, Greg, JD, Alabum Riley, Steve, T, USC Robbins, Fred, DT, Wake Forest Robinson, Gerad, DE, Auburn	1961-62 2008 1990-00 1973 1976-82 1987-89 1991-93 1991-99,01 1968-74 1969-44 1969 1990-95 2008 1990-95 2008 1990-95 2008 1985-87 1983 1984-90 2007-08 1987-88 2006-07 1974-84 2006-07
	B 64 64 60 93 34 28 52 27 38 52 27 38 95 66 32 73 89 56 14 19 7 82 88 81 36 89 5 49 78 89 5 88 95 18 89 55 88 89 55 88 89 55 88 89 55 88 89 55 88 89 55 88 89 55 88 89 55 80 80 80 80 80 80 80 80 80 80 80 80 80	1 R Rabold, Mike, G, Indiana Radovich, Drew, T, USC Randle, John, DT, Texas A&I Randolp, AJ, CB, Iova Rashad, Ahmad, WR, Oregon Rasmussen, Randy, G, Minnesota Reaves, John, DB, Florida Redwine, Jarvis, RB, Nebraska Reed, Jake, WR, Grambling Reed, Jake, WR, Grambling Reith, Jack, Jake,	1961-62 2008 1990-00 1973 1976-82 1987-89 1979-90 1968-74 1992-93 1991-99, 01 1968-74 1969-74 1969-74 1969-75 2008 1985-87 1983-87 1983-88 1984-90 2007-08 1987-88 2002 2006-07 1974-84 2000-03 1986-87
	B 64 64 60 93 34 28 52 27 38 52 27 38 95 66 32 73 89 56 14 19 7 82 88 81 36 89 5 49 78 89 5 88 95 18 89 55 88 89 55 88 89 55 88 89 55 88 89 55 88 89 55 88 89 55 88 89 55 80 80 80 80 80 80 80 80 80 80 80 80 80	1 R Rabold, Mike, G, Indiana Radovich, Drew, T, USC Randle, John, DT, Texas A&I Randolp, AJ, CB, Iova Rashad, Ahmad, WR, Oregon Rasmussen, Randy, G, Minnesota Reaves, John, DB, Florida Redwine, Jarvis, RB, Nebraska Reed, Jake, WR, Grambling Reed, Jake, WR, Grambling Reith, Jack, Jake,	1961-62 2008 1990-00 1973 1976-82 1987-89 1979-90 1968-74 1992 1961-64 1969- 1965-66 1990-95 2008 1985-87 1985-87 1985-87 1985-87 1984-90 2007-08 1984-90 2007-08 1987-88 2006-07 1974-84 2000-03 1974-84 2005-2005 2004-06 2007-08
	B 64 64 60 93 34 28 52 27 86 32 73 89 56 14 19 7 82 88 81 36 89 5 49 78 88 95 18 89 58 89 58 89 58 89 58 88 95 88 89 56 88 89 56 88 89 56 88 89 56 88 89 56 88 89 56 88 89 56 88 89 56 80 80 80 80 80 80 80 80 80 80 80 80 80	1 R Abold, Mike, G, Indiana Radovich, Drew, T, USC Randle, John, DT, Texas A&I Randojh, AI, CB, Iowa Rashad, Ahmad, WR, Oregon Rasmussen, Randy, G, Minnesota Reaves, John, OB, Forida Redwine, Jarvis, RB, Nebraska Reed, Bob, RP, Pacific Red, Jake, WR, Grambling Reed, Joscar, RB, Colorado SI. Rehder, Tom, G, Notre Dame Reichow, Jerry, WR, Iowa Reithy, Mike, LB, Iowa Renfroe, Gilbert, OB, Tannessee St. Rentzel, Lance, WR, Oklahoma Reveiz, Fuad, K, Tennessee Reynaud, Darius, WR, West Virginia Rinzako, Benny, K, San Diego SI. Rice, Allen, RB, Baylor Rice, Allen, RB, Baylor Richardson, Greg, WR, Alabama Richardson, Greg, WR, Alabama Richardson, Fred, DT, Wake Forest Robinson, Kerat, USC Robbins, Frad, DT, Wake, Carolina Robison, Marcus, WR, So. Carolina Robison, Marcus, WR, So. Carolina Robison, Mark, C, Illinois St.	1961-62 2008 1990-00 1973 1976-82 1987-89 1979 1981-83 1962-63 1991-99.01 1965-66 1990-95 2008 1985-87 1983 1985-87 1983 1985-87 1983 1984-90 2007-08 1987-88 2002 2006-07 1974-84 2000-03 1986-87 2004-06 2007-08
	B 64 60 93 34 28 52 11 22 27 86 32 27 86 32 27 89 56 14 19 7 82 88 1 36 18 89 5 5 14 19 7 88 89 56 14 19 7 88 89 56 14 19 7 88 88 57 10 10 10 10 10 10 10 10 10 10	1.1. All Mike, G, Indiana Radovich, Drew, T, USC Randle, John, DT, Texas A&I Radovich, Drew, T, USC Randle, John, DT, Texas A&I Randolph, AJ, CB, Iowa Rasina, Ahmad, WR, Oregon Rasmussen, Randy, G, Minnesota Reaves, John, OB, Florida Redwine, Jarvis, RB, Nebraska Reed, Bob, RB, Pacific Reed, Jake, WR, Grambling Reed, Oscar, RB, Colorado St. Rehder, Tom, G, Notre Dame Reichow, Jerry, WR, Iowa Reilly, Mike, LB, Iowa Reilly, Mike, LB, Iowa Reilly, Mike, LB, Iowa Rentroe, Gilbert, OB, Tennessee St. Rentzel, Lance, WR, Oklahoma Reveiz, Fuad, K, Tennessee Reymaud, Darius, WR, West Virginia Riymes, Buster, WR, Oktahoma Ricardlo, Benny, K, San Diego St. Ricca, Allen, RB, Baylor Rice, Sidney, WR, South Carolina Richardson, Greg, WR, Alabama Richardson, Greg, WR, Alabama Richardson, Kuren, WR, Mes Forest Robinson, Grand, DE, Auburn Robinson, Grand, DE, Texas Rodenhauser, Mark, C, Illinois St. Rogers, Chris, CB, Howard	1961-62 2008 1990-00 1973 1976-82 1987-89 1979-82 1991-99,01 1965-66 1990-95 2008 1985-66 1990-95 2008 1985-87 1983 1984-90 2007-08 1987-88 2002 2006-07 1974-84 2002 2006-07 1974-84 2005 2005 2004-06 2007-08 1989 1999
	B 64 60 93 34 28 52 11 22 27 86 32 27 86 32 27 86 32 27 89 56 14 19 7 88 89 56 14 19 7 88 88 1 36 18 89 56 18 89 56 14 19 7 88 88 56 14 19 7 88 88 56 14 19 7 88 88 56 14 19 7 88 88 56 14 19 7 88 88 56 14 19 7 88 88 56 14 19 7 88 88 56 14 88 89 56 14 88 89 56 18 89 56 18 89 56 18 89 56 18 89 56 18 89 56 18 89 56 18 89 56 18 89 56 18 89 56 18 89 56 18 89 56 18 89 57 88 88 89 56 14 19 56 10 10 10 10 10 10 10 10 10 10	1 R Abold, Mike, G, Indiana Radovich, Drew, T, USC Randle, John, DT, Texas A&I Randolp, AJ, CB, Iova Rashussen, Randy, G, Minnesota Reaves, John, OB, Florida Retwine, Jarvis, RB, Nebraska Reed, Jake, WR, Grambling Reed, Jake, WR, Grambling Reithow, Jerry, WR, Iouva Reilly, Mike, LB, Iowa Rentroe, Gilbert, OB, Tennessee Reichow, Jerry, WR, West Virginia Rhymes, Buster, WR, Oklahoma Richardson, Teng, WR, Ababama Richardson, Teng, WR, Ababama Richardson, Kyle, P, Arkansas St, Richardson, Tony, FB, Aubum Riby, Steve, T, USC Robbins, Fred, DT, Wake Forest Robinson, Koren, WR, N. C. State Robinson, Kard, DE, Faxas Rodenhauser, Mark, C, Illinois St, Rogers, Nick, LB, Georgia Tech	1961-62 2008 1990-00 1973 1976-82 1987-89 1979-1981-83 1991-99,01 1965-66 1990-95 2008 1985-87 1995-86 1990-95 2008 1985-87 1985-87 2008 2006-07 1978-84 2002 2006-07 1974-84 2005 2004-06 2007-08 1988-87 2005 2004-06 2007-08 1989-9 2005 2004-06 2007-08 2005 2004-06 2007-08 2005 2004-06 2007-08 2005 2004-06 2007-08 2005 2004-06 2007-08 2005 2004-06 2007-08 2005 2004-06 2007-08 2005 2004-06 2007-08 2005 2004-06 2007-08 2005 2004-06 2007-08 2005 2004-06 2007-08 2005 2005 2005 2005 2005 2005 2005 20
	B 64 60 93 428 52 11 22 73 89 56 14 19 7 82 88 1 36 6 14 9 5 49 5 49 78 89 5 49 78 88 1 89 5 49 78 89 56 18 19 56 18 19 57 10 10 10 10 10 10 10 10 10 10	1 Rabold, Mike, G, Indiana Rabold, Mike, G, Indiana Radovich, Drew, T, USC Randle, John, DT, Texas A&I Randolph, AI, CB, Iowa Rashad, Ahmad, WR, Oregon Rasmussen, Randy, G, Minnesota Reeves, John, OB, Florida Redwine, Jarvis, RB, Nebraska Reed, Bob, RP, Pacific Red, Jake, WR, Grambling Reed, Jake, WR, Grambling Reed, Jake, WR, Grambling Reed, Jake, WR, Grambling Reidow, Jery, WR, Iowa Reilfw, Mike, LB, Iowa Reithow, Jery, WR, Iowa Reithow, Jery, WR, Iowa Reithow, Gibert, OB, Tennessee Stentzel, Lance, WR, Oklahoma Reveiz, Fuad, K, Tennessee Rentzel, Lance, WR, Oklahoma Ricatrol, Benny, K, San Diego St. Rice, Allen, RB, Baylor Rice, Allen, RB, Baylor Richardson, Greg, WR, Alabama Richardson, Greg, WR, Alabama Richardson, Grei, UK, Wake Forest Robinson, Koren, WR, Ko. State Robinson, Marcus, WR, So. Carolina Robison, Marcus, WR, So. Carolina Robison, Mark, C, Illinois St. Rogers, Nick, LB, Georgia Tech Roler, Dave, DT, Kentucky	1961-62 2008 1990-00 1973 1976-82 1987-89 1979-99.01 1991-99.01 1991-99.01 1991-99.01 1995-66 1990-95 2008 1985-87 1983 1985-87 1983 1985-87 1983 1984-90 2007-08 1985-87 2008 1985-87 1974-84 2000-03 1986-87 2006-07 1974-84 2000-03 1986-87 2004-06 2007-08 1989-9 2002-03 1989 1999 2002-03
	B 64 60 93 428 52 11 227 86 32 73 89 56 32 73 89 56 14 19 7 82 88 1 36 18 89 5 49 5 49 5 89 5 49 5 4 89 5 4 89 5 4 89 5 4 89 5 4 89 5 4 89 5 4 89 5 4 89 5 4 89 5 4 89 5 4 89 5 4 89 5 4 89 5 4 89 5 4 89 5 4 89 5 4 89 5 4 89 5 4 89 5 4 89 5 4 89 5 4 9 5 4 9 5 4 9 5 8 9 5 4 9 5 8 8 9 5 4 9 5 8 8 9 5 8 8 9 5 8 8 9 5 8 8 9 5 8 8 9 5 8 8 8 9 5 8 8 8 9 5 8 8 8 8 8 9 5 5 8 8 8 9 5 5 8 8 8 8 9 5 5 8 8 8 8 8 9 5 5 8 8 8 8 8 9 5 5 8 8 8 8 8 7 8 8 8 8 9 5 8 8 8 7 8 8 8 7 8 8 8 7 8 8 8 8 7 8 8 8 8 7 8 8 8 8 7 8 8 8 8 7 8 8 8 7 8 8 8 7 8 8 8 7 8 8 8 7 8 8 8 7 8 8 8 7 8 8 8 7 8 7 8 8 8 7 8 7 8 7 8 8 8 7 8 7 8 8 8 7 8 8 7 8 8 8 7 7 8 8 8 7 8 8 8 7 8 8 8 7 8 8 8 7 8 8 8 8 8 8 8 7 8 8 8 8 8 8 8 8 8 8 8 8 7 8 8 8 8 8 8 8 8 8 7 8 8 8 8 8 7 7 8 8 8 8 8 8 8 8 8 8 8 8 8	1 R Abold, Mike, G, Indiana Radovich, Drew, T, USC Randle, John, DT, Texas A&I Randolp, AJ, CB, Iova Rashad, Ahmad, WR, Oregon Rasmussen, Randy, G, Minnesota Reaves, John, DB, Florida Retwine, Jarvis, RB, Nebraska Reed, Jake, WR, Grambling Reed, Jake, WR, Grambling Reithow, Jerry, WR, Iouva Reilly, Mike, LB, Iowa Reithow, Jerry, WR, Iouva Reithow, Jerry, WR, Notamo Reithow, Jerry, WR, West Virginia Rhymes, Buster, WR, Oklahoma Richardson, Tong, B, Abama Richardson, Koren, WR, NC. State Robinson, Kared, DE, Auburn Robinson, Marcus, WR, So. Carolina Robison, Marcus, WR, NC. State Robison, Rand, DE, Faxas Rodenhauser, Mark, C, Illinois St. Rogers, Nick, LB, Georgia Tech Roller, Dave, DT, Kentucky Rose, George, CB, Auburn	1961-62 2008 1990-00 1973 1976-82 1987-89 1979-1981-83 1991-99,01 1965-66 1990-95 2008 1985-87 1995-86 1990-95 2008 1985-87 1985-87 2008 2006-07 1978-84 2002 2006-07 1974-84 2005 2004-06 2007-08 1988-87 2005 2004-06 2007-08 1989-9 2005 2004-06 2007-08 2005 2004-06 2007-08 2005 2004-06 2007-08 2005 2004-06 2007-08 2005 2004-06 2007-08 2005 2004-06 2007-08 2005 2004-06 2007-08 2005 2004-06 2007-08 2005 2004-06 2007-08 2005 2004-06 2007-08 2005 2004-06 2007-08 2005 2005 2005 2005 2005 2005 2005 20
	B 64 60 93 428 52 11 227 86 32 73 89 56 32 73 89 56 14 19 7 82 88 1 36 18 89 5 49 5 49 5 89 5 49 5 4 89 5 4 89 5 4 89 5 4 89 5 4 89 5 4 89 5 4 89 5 4 89 5 4 89 5 4 89 5 4 89 5 4 89 5 4 89 5 4 89 5 4 89 5 4 89 5 4 89 5 4 89 5 4 89 5 4 89 5 4 89 5 4 9 5 4 9 5 4 9 5 8 9 5 4 9 5 8 8 9 5 4 9 5 8 8 9 5 8 8 9 5 8 8 9 5 8 8 9 5 8 8 9 5 8 8 8 9 5 8 8 8 9 5 8 8 8 8 8 9 5 5 8 8 8 9 5 5 8 8 8 8 9 5 5 8 8 8 8 8 9 5 5 8 8 8 8 8 9 5 5 8 8 8 8 8 7 8 8 8 8 9 5 8 8 8 7 8 8 8 7 8 8 8 7 8 8 8 8 7 8 8 8 8 7 8 8 8 8 7 8 8 8 8 7 8 8 8 7 8 8 8 7 8 8 8 7 8 8 8 7 8 8 8 7 8 8 8 7 8 8 8 7 8 7 8 8 8 7 8 7 8 7 8 8 8 7 8 7 8 8 8 7 8 8 7 8 8 8 7 7 8 8 8 7 8 8 8 7 8 8 8 7 8 8 8 7 8 8 8 8 8 8 8 7 8 8 8 8 8 8 8 8 8 8 8 8 7 8 8 8 8 8 8 8 8 8 7 8 8 8 8 8 7 7 8 8 8 8 8 8 8 8 8 8 8 8 8	1 R Abold, Mike, G, Indiana Radovich, Drew, T, USC Randle, John, DT, Texas A&I Randolp, AJ, CB, Iova Rashad, Ahmad, WR, Oregon Rasmussen, Randy, G, Minnesota Reaves, John, DB, Florida Retwine, Jarvis, RB, Nebraska Reed, Jake, WR, Grambling Reed, Jake, WR, Grambling Reithow, Jerry, WR, Iouva Reilly, Mike, LB, Iowa Reithow, Jerry, WR, Iouva Reithow, Jerry, WR, Notamo Reithow, Jerry, WR, West Virginia Rhymes, Buster, WR, Oklahoma Richardson, Tong, B, Abama Richardson, Koren, WR, NC. State Robinson, Kared, DE, Auburn Robinson, Marcus, WR, So. Carolina Robison, Marcus, WR, NC. State Robison, Rand, DE, Faxas Rodenhauser, Mark, C, Illinois St. Rogers, Nick, LB, Georgia Tech Roller, Dave, DT, Kentucky Rose, George, CB, Auburn	1961-62 2008 1990-00 1973 1976-82 1987-89 1979-99.01 1991-99.01 1991-99.01 1995-66 1990-95 2008 1985-87 1983 1985-87 1983 1985-87 1983 1984-90 2007-08 1985-87 2008 1985-87 1983 2002 2006-07 1974-84 2000-03 1986-87 2004-06 2007-08 1989-87 2005 2004-06 2007-08 1989-87 2005 2004-06 2007-08 1989-87 2005 2004-06 2007-08 1989-87 2005 2004-06 2007-08 1989-87 2005 2004-06 2007-08 1989-87 2005 2004-06 2007-08 1989-87 2005 2004-06 2007-08 1989-87 2005 2004-06 2007-08 1989-87 2005 2004-06 2007-08 1989-87 2005 2004-06 2007-08 1989-87 2005 2004-06 2007-08 1989-87 2005 2004-06 2007-08 1989-87 2005 2006-07 1975-87 2005 2006-07 1975-87 2005 2006-07 1975-87 2005 2006-07 1975-87 2005 2006-07 1975-87 2005 2005 2005 2005 2005 2005 2005 200
	$\begin{array}{c} \textbf{R} \\ \textbf{6} \\ 64 \\ 60 \\ 93 \\ 428 \\ 52 \\ 11 \\ 227 \\ 86 \\ 32 \\ 73 \\ 89 \\ 56 \\ 14 \\ 19 \\ 7 \\ 82 \\ 88 \\ 136 \\ 18 \\ 89 \\ 5 \\ 18 \\ 89 \\ 5 \\ 18 \\ 89 \\ 5 \\ 18 \\ 89 \\ 5 \\ 18 \\ 89 \\ 5 \\ 18 \\ 89 \\ 5 \\ 18 \\ 89 \\ 5 \\ 18 \\ 89 \\ 5 \\ 18 \\ 89 \\ 5 \\ 18 \\ 89 \\ 5 \\ 18 \\ 89 \\ 5 \\ 18 \\ 89 \\ 5 \\ 18 \\ 89 \\ 5 \\ 18 \\ 89 \\ 5 \\ 18 \\ 89 \\ 5 \\ 18 \\ 89 \\ 5 \\ 18 \\ 89 \\ 5 \\ 18 \\ 89 \\ 5 \\ 18 \\ 89 \\ 5 \\ 18 \\ 89 \\ 5 \\ 18 \\ 18 \\ 89 \\ 5 \\ 18 \\ 18 \\ 89 \\ 5 \\ 18 \\ 18 \\ 89 \\ 5 \\ 18 \\ 18 \\ 89 \\ 5 \\ 18 \\ 18 \\ 18 \\ 18 \\ 18 \\ 18 \\ 18 $	1 R Abold, Mike, G, Indiana Radovich, Drew, T, USC Randle, John, DT, Texas A&I Randopi, AI, CB, Iova Rashussen, Randy, G, Minnesota Reaves, John, OB, Florida Redwine, Jarvis, RB, Nebraska Reed, Jako, WB, Grambling Reed, Jako, WB, Grambling Reed, Jako, WB, Grambling Reed, Jako, WB, Grambling Reed, Jako, WB, Grambling Reichow, Jerry, WR, Iolva Reithow, Jerry, WR, Iolva Reithow, Jerry, WR, Iolva Reithow, Jerry, WR, Iowa Reily, Mike, LB, Iowa Renfroe, Gilbert, OB, Tannessee St. Rentzel, Lance, WR, Oklahoma Ricardo, Benny, K, San Diego St. Rice, Ailen, RB, Baylor Rice, Aidney, WR, South Carolina Richardson, Tory, FB, Auburn Rice, Ailen, RB, Baylor Rice, Sidney, WR, South Carolina Richardson, Greg, WR, Ababama Richardson, Greg, WR, No. Carolina Robinson, Karen, WR, NC, State Robinson, Marcus, WR, So. Carolina Robinson, Marcus, WR, So. Carolina Robinson, Marcus, UR, So. Carolina Robinson, Marcus, WR, So. Carolina Robinson, Chere, WA, K, Georgia Tech Roler, Dave, DT, Kentucky Rose, George, CB, Auburn Rise, Stiete, T, Notre Dame	1961-62 2008 1990-00 1973 1976-82 1987-89 1979-90 1991-99,101 1968-74 1992 1991-99,101 1968-74 1992 1991-99,101 1965-66 1990-95 2008 1985-87 1983 1985-87 1983 1985-87 1983 1984-90 2007-08 1987-88 2002 2006-07 1974-84 2002 2006-07 1974-84 2000-03 1986-87 2004-06 2007-08 1989 1999 2020-03 1979-80 1967-80 1979-80 1967-80 1979-80
	B 64 60 93 34 28 52 11 227 86 322 73 85 61 4 19 7 7 88 1 36 18 89 5 49 78 88 136 89 5 49 78 88 89 5 49 78 88 89 5 49 78 88 89 5 49 78 88 89 5 49 78 88 89 5 49 78 88 89 5 49 78 88 89 5 49 78 88 89 5 49 78 88 89 5 49 78 88 89 5 49 78 88 89 5 49 78 88 89 5 5 49 78 88 89 5 5 49 78 88 89 5 5 49 78 88 89 5 5 49 78 88 89 5 5 88 78 89 5 5 88 78 89 5 5 88 78 89 5 78 88 78 89 5 5 78 88 78 89 78 88 78 89 5 78 88 78 89 78 88 78 78 88 78 78 89 78 88 78 78 89 78 78 88 78 78 89 78 78 88 78 78 78 78 78 78 78	1 A Rabold, Mike, G, Indiana Radovich, Drew, T, USC Randle, John, DT, Texas A&I Randolph, AI, CB, Iowa Rashad, Ahmad, WR, Oregon Rasmussen, Randy, G, Minnesota Reaves, John, QB, Forirda Redwine, Jarvis, RB, Nebraska Reed, Bob, RB, Pacific Reed, Jake, WR, Grambling Reed, Oscar, RB, Colorado SI. Rehder, Tom, G, Notre Dame Reichow, Jerry, WR, Iowa Reilly, Mike, LB, Iowa Rentroe, Gilbert, QB, Tennessee SI. Rentzel, Lance, WR, Oklahoma Reveiz, Fuad, K, Tennessee SL. Rentzel, Lance, WR, Oklahoma Ricardo, Benny, K, San Diego SI. Ricc, Allen, RB, Baylor Rice, Sidney, WR, South Carolina Richardson, Greg, WR, Alabama Richardson, Greg, WR, Alabama Richardson, Greg, WR, Alabama Richardson, Greg, WR, Alabama Richardson, Greg, WR, South Carolina Robinson, Koread, DE, Raburn Robinson, Koread, DE, Raburn Robinson, Marcus, WR, So. Carolina Robinson, Marcus, MR, Cullinois St. Rogers, Chris, CB, Howard St.	1961-62 2008 1990-00 1973 1976-82 1987-89 1979-99:01 1968-74 1969-91 1969-61 1969-62 1961-64 1969-95 2008 1985-87 1983 1984-90 2007-08 1985-87 1983 1984-90 2007-08 1985-87 2006-07 1974-84 2000-03 1986-87 2006-07 1974-84 2000-03 1986-87 2005-2004-06 2007-08 1989 1999 2002-03 1989-10 1964-66 2003-06 1985, 87
	B 64 60 93 428 52 11 227 86 32 27 86 32 27 86 32 27 86 32 27 86 32 27 86 32 27 86 32 27 86 32 27 86 34 14 19 7 88 89 56 14 19 7 88 88 1 36 89 5 49 78 88 89 5 49 78 88 89 5 49 78 88 89 5 49 78 88 89 5 49 78 88 89 5 49 78 88 89 5 49 78 88 89 5 49 78 88 89 5 49 78 88 89 5 49 78 88 89 5 49 78 88 89 5 49 78 88 87 78 88 87 78 89 5 49 58 78 87 89 58 78 89 58 78 89 58 78 89 58 78 87 78 88 87 78 88 87 78 88 8	1 R Abold, Mike, G, Indiana Radovich, Drew, T, USC Randle, John, DT, Texas A&I Randolp, AJ, CB, Iova Rashad, Ahmad, WR, Oregon Rasmussen, Randy, G, Minnesota Reaves, John, DB, Florida Redwine, Jarvis, RB, Nebraska Reed, Bob, RB, Pacific Reed, Jake, WR, Grambling Reed, Jake, WR, Grambling Reither, Tom, G, Notre Dame Reichow, Jerry, WR, Iouva Reilly, Mike, LB, Iowa Reveiz, Fuad, K, Tennessee Reynaud, Darius, WR, West Virginia Rhymes, Buster, WR, Oklahoma Richardson, Teng, WR, Abahama Richardson, Teng, WR, Abahama Richardson, Teng, WR, South Carolina Richardson, Teng, WR, Sou Carolina Robinson, Karen, UK, So. Carolina Robinson, Karao, WR, No. Carolina Robinson, Karao, WR, No. Carolina Robinson, Karao, WR, No. Carolina Robinson, Karao, WR, No. Carolina Robinson, Marcus, WR, No. Carolina Robinson, Marcus, WR, No. Carolina Robinson, Karao, KA, Ca, Hunori Stanger, Chris, CB, Howard Roger, Chris, CB, Howard Roger, Chris, CB, Howard Rosenthal, Mike, T, Notre Dame Rossagle, Ted, S, Portland SL Ross, Derek, CB, Ohio SL	1961-62 2008 1990-00 1973 1976-82 1987-89 1979-90 1962-63 1991-99,01 1968-74 1992 1961-64 1969 1965-66 1990-95 2008 1985-87 2008 1985-87 2008 2007-08 1987-88 2002 2006-07 1974-84 2005 2004-06 2007-08 1989-88 2005 2004-06 2007-08 1989-87 2005 2004-06 2007-08 1989-87 2005 2004-06 2007-08 1989-87 2005 2004-06 2007-08 1989-87 2005 2004-06 2007-08 1989-87 2005 2004-06 2007-08 1989-87 2005 2004-06 2007-08 1989-87 2005 2004-06 2007-08 1989-87 2005 2004-06 2007-08 1989-87 2005 2004-06 2007-08 1989-87 2005 2004-06 2007-08 1989-87 2005 2004-06 2007-08 1989-87 2005 2004-06 2007-08 1989-87 2005 2005 2005 2005 2005 2005 2005 200
	B 644 60 9334 28 52 11 22 27 86 32 27 89 56 14 19 7 82 88 1 36 89 56 14 19 7 82 88 10 2 27 89 56 14 19 7 89 56 14 19 7 89 56 10 2 2 7 89 56 10 2 2 7 89 56 10 10 10 10 10 10 10 10 10 10	1 Readoute, Marke, G., Indiana Radoute, Drew, T., USC Randle, John, DT, Texas A&I Randopi, A., IC& Iova Rashussen, Randy, G., Minnesota Reaves, John, OB, Florida Redwine, Jarvis, RB, Nebraska Reed, Bob, RB, Pacific Red, Jake, WK, Grambling Reed, Jake, WK, Grambling Reed, Jake, WK, Grambling Reed, Jake, WK, Grambling Reichow, Jerry, WR, Iowa Reilty, Mike, LB, Iowa Reitow, Jerry, WR, Iowa Reilty, Mike, LB, Iowa Renfroe, Gilbert, OB, Tannesse St. Rentzel, Lance, WR, Oklahoma Reveiz, Fuad, K, Tennessee Reynaud, Darius, WR, West Virginia Rhymes, Buster, WR, Oklahoma Riccardo, Benny, K, San Diego St. Ricc, Alien, RB, Baylor Rice, Alery, WR, South Carolina Richardson, Greg, WR, Ababama Richardson, Greg, WR, Ababama Richardson, Marcu, WR, So. Carolina Robison, Marous, WR, So. Carolina Robison, Marous, WR, So. Carolina Robison, Marous, WR, So. Carolina Robison, Marous, WR, So. Carolina Robison, Brian, DE, Texas Rogers, Nick, LB, Georgia Tech Roller, Dave, DT, Kentucky Rose, George, CB, Auburn Ross, Derek, CB, Ohio St. Ross, Derek, CB, Ohio St. Ross, Derek, CB, Ohio St. Ross, Derek, CB, Ohio St. Ross, Derek, CB, Ohio St.	1961-62 2008 1990-00 1973 1976-82 1987-89 1979-90 1991-99.01 1968-74 1992 1991-99.01 1965-66 1990-95 2008 1985-87 1985-87 1985-87 1985-87 1985-87 2008 1985-87 2006-07 1974-84 2000-03 1986-87 2004-06 2007-08 1987-80 2004-06 2007-08 1989-9 2004-06 2007-08 1989-9 2004-06 2007-08 1989-9 1999-9 2002-03 1979-80 1997-80 1997-80 1997-80 1997-80 1995-87 2004
	$\begin{array}{c} \textbf{R} \\ \textbf{6} \\ 64 \\ 60 \\ 93 \\ 34 \\ 28 \\ 52 \\ 11 \\ 22 \\ 27 \\ 86 \\ 32 \\ 37 \\ 89 \\ 56 \\ 14 \\ 19 \\ 7 \\ 82 \\ 88 \\ 89 \\ 5 \\ 49 \\ 78 \\ 98 \\ 5 \\ 49 \\ 78 \\ 98 \\ 5 \\ 18 \\ 87 \\ 96 \\ 60 \\ 29 \\ 58 \\ 76 \\ 89 \\ 51 \\ 87 \\ 75 \\ 28 \\ 37 \\ 76 \\ 89 \\ 89 \\ 51 \\ 87 \\ 75 \\ 28 \\ 37 \\ 68 \\ 89 \\ 89 \\ 51 \\ 89 \\ 51 \\ 89 \\ 51 \\ 89 \\ 51 \\ 80 \\ 89 \\ 51 \\ 80 \\ 80 \\ 89 \\ 51 \\ 80 \\ 80 \\ 80 \\ 80 \\ 80 \\ 80 \\ 80 \\ 8$	3.1 Rabold, Mike, G, Indiana Radwich, Drew, T, USC Randle, John, DT, Texas A&I Randolph, AJ, CB, Iowa Rashat, Ahmad, WR, Oregon Rasmussen, Randy, G, Minnesota Reaves, John, QB, Florida Redwine, Jarvis, RB, Nebraska Reed, Bob, RB, Pacific Reed, Jake, WR, Grambling Reed, Oscar, RB, Colorado St. Rehder, Tom, G, Notre Dame Reichow, Jerry, WR, Iowa Reilly, Mike, LB, Iowa Rentroe, Gilbert, OB, Tennessee St. Rentzle, Lance, WR, Oklahoma Reveiz, Fuad, K, Tennessee Reymaud, Darius, WR, West Virginia Riymes, Buster, WR, Okahoma Reveiz, Fuad, K, Tennessee St. Rentzle, Lance, WR, Oklahoma Ricardo, Benny, K, San Diego St. Ricc, Allen, RB, Baylor Rice, Sidney, WR, South Carolina Richardison, Greg, WR, Alabama Richardison, Greg, WR, Alabama Robinson, Geraid, DE, Auburn Robinson, Grian, DE, Texas Rodenhauser, Mark, C, Illinois St. Rogers, Chris, CB, Howard Rogers, Nick, LB, Georgia Tech Robies, Nick, CB, Gorngia Tech Rosmaple, Ted, S, Portland St. Ross, Derek, CB, Ohios, Ha, Te, San Diego State	1961-62 2008 1990-00 1973 1976-82 1987-89 1979-99:01 1968-74 1969-91 1969-95 1990-95 2008 1985-87 1983-80 1985-87 1983-90 2007-08 1985-87 2008 1985-87 1983-90 2007-08 1985-87 2006-07 1974-84 2000-03 1986-87 2006-07 1974-84 2000-03 1986-87 2005 2004-06 2007-08 1989 1999 2002-03 1989-86 1989 1999 2002-03 1984-86 2003-06 2007-08 1989 1999 2002-03 1984-86 2003-06 2003-06 2003-06 2003-06 2003-06 2003-06 2003-06 2003-06 2003-06 2003-06 2003-06 2003-06 2003-06 2003-06 2003-06 2003-06 2003-06 2003-06 2003-06 2003-06 2003-06 2003-06 2003-06 2003-06 2003-06 2003-06 2003-06 2003-06 2003-06 2003-06 2003-06 2003-06 2003-06 2003-06 2003-06 2003-06 2003-06 2003-06 2003-06 2003-06 2003-06 2003-06 2003-06 2003-06 2003-06 2003-06 2003-06 2003-06 2003-06 2003-06 2003-06 2003-06 2003-06 2003-06 2003-06 2003-06 2003-06 2003-06 2003-06 2003-06 2003-06 2003-06 2003-06 2003-06 2003-06 2003-06 2003-06 2003-06 2003-06 2003-06 2003-06 2003-06 2003-06 2003-06 2003-06 2003-06 2003-06 2003-06 2003-06 2003-06 2003-06 2003-06 2003-06 2003-06 2003-06 2003-06 2003-06 2003-06 2003-06 2003-06 2003-06 2003-06 2003-06 2003-06 2003-06 2003-06 2003-06 2003-06 2003-06 2003-06 2003-06 2003-06 2003-06 2003-06 2003-06 2003-06 2003-06 2003-06 2003-06 2003-06 2003-06 2003-06 2003-06 2003-06 2003-06 2003-06 2003-06 2003-06 2003-06 2003-06 2003-06 2003-06 2003-06 2003-06 2003-06 2003-06 2003-06 2003-06 2003-06 2003-06 2003-06 2003-06 2003-06 2003-06 2003-06 2003-06 2003-06 2003-06 2003-06 2003-06 2003-06 2003-06 2003-06 2003-06 2003-06 2003-06 2003-06 2003-06 2003-06 2003-06 2003-06 2003-06 2003-06 2003-06 2003-06 2003-06 2003-06 2003-06 2003-06 2003-06 2003-06 2003-06 2003-06 2003-06 2003-06 2003-06 2003-06 2003-06 2003-06 2003-06 2003-06 2003-06 2003-06 2003-06 2003-06 2003-06 2003-06 2003-06 2003-06 2003-06 2003-06 2003-06 2003-06 2003-06 2003-06 2003-06 2003-06 2003-06 2003-06 2003-06 2003-06 2003-06 2003-06 2003-06 2003-06 2003-06 2003-06 2003-06 2003-06 2003-06 2003-06 2003-06 2003-06 2003-06 2003-06 2003-06 2003-06 2003-06 2003-06 2003-06 2003-06 2000
	$\begin{array}{c} \textbf{R} \\ \textbf{6} \\ 64 \\ 60 \\ 93 \\ 34 \\ 28 \\ 52 \\ 11 \\ 22 \\ 27 \\ 86 \\ 32 \\ 27 \\ 88 \\ 19 \\ 7 \\ 82 \\ 88 \\ 19 \\ 7 \\ 82 \\ 88 \\ 95 \\ 54 \\ 91 \\ 88 \\ 95 \\ 88 \\ 95 \\ 88 \\ 76 \\ 47 \\ 75 \\ 28 \\ 37 \\ 68 \\ 89 \\ 54 \\ 76 \\ 47 \\ 75 \\ 88 \\ 89 \\ 54 \\ 88 \\ 76 \\ 47 \\ 75 \\ 88 \\ 89 \\ 56 \\ 47 \\ 75 \\ 88 \\ 89 \\ 56 \\ 47 \\ 75 \\ 88 \\ 89 \\ 56 \\ 47 \\ 75 \\ 88 \\ 89 \\ 56 \\ 47 \\ 75 \\ 88 \\ 89 \\ 56 \\ 47 \\ 75 \\ 88 \\ 89 \\ 56 \\ 47 \\ 75 \\ 88 \\ 89 \\ 56 \\ 47 \\ 75 \\ 88 \\ 89 \\ 56 \\ 47 \\ 75 \\ 88 \\ 89 \\ 56 \\ 47 \\ 75 \\ 88 \\ 89 \\ 56 \\ 47 \\ 75 \\ 88 \\ 89 \\ 56 \\ 47 \\ 75 \\ 88 \\ 89 \\ 56 \\ 47 \\ 75 \\ 88 \\ 89 \\ 56 \\ 47 \\ 75 \\ 88 \\ 89 \\ 56 \\ 47 \\ 75 \\ 88 \\ 89 \\ 56 \\ 47 \\ 75 \\ 88 \\ 89 \\ 56 \\ 47 \\ 75 \\ 88 \\ 89 \\ 56 \\ 47 \\ 75 \\ 88 \\ 89 \\ 56 \\ 47 \\ 75 \\ 88 \\ 89 \\ 56 \\ 47 \\ 75 \\ 88 \\ 89 \\ 56 \\ 47 \\ 75 \\ 88 \\ 89 \\ 56 \\ 47 \\ 75 \\ 88 \\ 89 \\ 56 \\ 47 \\ 75 \\ 88 \\ 89 \\ 56 \\ 47 \\ 75 \\ 88 \\ 89 \\ 56 \\ 47 \\ 75 \\ 88 \\ 89 \\ 56 \\ 47 \\ 75 \\ 88 \\ 89 \\ 56 \\ 47 \\ 75 \\ 88 \\ 89 \\ 56 \\ 47 \\ 75 \\ 88 \\ 89 \\ 88 \\ 89 \\ 56 \\ 80 \\ 89 \\ 80 \\ 80 \\ 80 \\ 80 \\ 80 \\ 80$	1 R Abold, Mike, G, Indiana Radovich, Drew, T, USC Randle, John, DT, Texas A&I Randolp, AJ, CB, Iova Rashussen, Randy, G, Minnesota Reaves, John, OB, Florida Retwine, Jarvis, RB, Nebraska Reed, Bob, RB, Pacific Reed, Jake, WR, Grambling Reed, Jake, WR, Grambling Reith, Jance, WR, Gladhoma Reith, Mike, LB, Iowa Rentroe, Gilbert, OB, Tennessee Repratud, Darius, WR, West Virginia Rhymes, Buster, WR, Oklahoma Richardson, Teng, WR, Ababama Richardson, Feng, WR, Ababama Richardson, Greg, WR, Nabama Richardson, Greg, WR, Nabama Richardson, Greg, WR, Nabama Richardson, Greg, UR, Ababama Richardson, Marcus, WR, So. Carolina Robinson, Karen, WR, M. C. State Robinson, Karen, WR, N. C. State Robinson, Karen, WR, M.	1961-62 2008 1990-00 1973 1976-82 1987-89 1979 1981-83 1991-99, 101 1968-74 1992 1961-64 1969 1990 1965-66 1990-95 2008 1985-87 1983 1984-90 2007-08 1985-87 2005 2004-06 2007-08 1987-88 2002 2006-07 1974-84 2005 2004-06 2007-08 1987-80 2005 2004-06 2007-08 1989-80 2005 2004-06 2007-08 1989-80 2005 2004-06 2007-08 1989-80 2005 2004-06 2007-08 1989-80 1989-80 1985-87 2005 2004-06 2007-08 1989-80 1989-80 1982-86 1994 1982-86 1994 1981-85 1994 1981-85 1994 1981-85 1994 1981-85 1994 1981-85 1994 1981-85 1994 1981-85 1994 1981-85 1994 1981-85 1994 1981-85 1994 1981-85 1994 1981-85 1994 1981-85 1994 1982-86 1994 1994 1994 1994 1994 1994 1994 199
	$\begin{array}{c} \textbf{R} \\ \textbf{6} \\ 64 \\ 60 \\ 93 \\ 34 \\ 28 \\ 52 \\ 11 \\ 22 \\ 27 \\ 86 \\ 32 \\ 27 \\ 88 \\ 19 \\ 7 \\ 82 \\ 88 \\ 19 \\ 7 \\ 82 \\ 88 \\ 95 \\ 54 \\ 91 \\ 88 \\ 95 \\ 88 \\ 95 \\ 88 \\ 76 \\ 47 \\ 75 \\ 28 \\ 37 \\ 68 \\ 89 \\ 54 \\ 76 \\ 47 \\ 75 \\ 88 \\ 89 \\ 54 \\ 88 \\ 76 \\ 47 \\ 75 \\ 88 \\ 89 \\ 56 \\ 47 \\ 75 \\ 88 \\ 89 \\ 56 \\ 47 \\ 75 \\ 88 \\ 89 \\ 56 \\ 47 \\ 75 \\ 88 \\ 89 \\ 56 \\ 47 \\ 75 \\ 88 \\ 89 \\ 56 \\ 47 \\ 75 \\ 88 \\ 89 \\ 56 \\ 47 \\ 75 \\ 88 \\ 89 \\ 56 \\ 47 \\ 75 \\ 88 \\ 89 \\ 56 \\ 47 \\ 75 \\ 88 \\ 89 \\ 56 \\ 47 \\ 75 \\ 88 \\ 89 \\ 56 \\ 47 \\ 75 \\ 88 \\ 89 \\ 56 \\ 47 \\ 75 \\ 88 \\ 89 \\ 56 \\ 47 \\ 75 \\ 88 \\ 89 \\ 56 \\ 47 \\ 75 \\ 88 \\ 89 \\ 56 \\ 47 \\ 75 \\ 88 \\ 89 \\ 56 \\ 47 \\ 75 \\ 88 \\ 89 \\ 56 \\ 47 \\ 75 \\ 88 \\ 89 \\ 56 \\ 47 \\ 75 \\ 88 \\ 89 \\ 56 \\ 47 \\ 75 \\ 88 \\ 89 \\ 56 \\ 47 \\ 75 \\ 88 \\ 89 \\ 56 \\ 47 \\ 75 \\ 88 \\ 89 \\ 56 \\ 47 \\ 75 \\ 88 \\ 89 \\ 56 \\ 47 \\ 75 \\ 88 \\ 89 \\ 56 \\ 47 \\ 75 \\ 88 \\ 89 \\ 56 \\ 47 \\ 75 \\ 88 \\ 89 \\ 56 \\ 47 \\ 75 \\ 88 \\ 89 \\ 56 \\ 47 \\ 75 \\ 88 \\ 89 \\ 56 \\ 47 \\ 75 \\ 88 \\ 89 \\ 88 \\ 89 \\ 56 \\ 80 \\ 89 \\ 80 \\ 80 \\ 80 \\ 80 \\ 80 \\ 80$	3.1 Rabold, Mike, G, Indiana Radwich, Drew, T, USC Randle, John, DT, Texas A&I Randolph, AJ, CB, Iowa Rashat, Ahmad, WR, Oregon Rasmussen, Randy, G, Minnesota Reaves, John, QB, Florida Redwine, Jarvis, RB, Nebraska Reed, Bob, RB, Pacific Reed, Jake, WR, Grambling Reed, Oscar, RB, Colorado St. Rehder, Tom, G, Notre Dame Reichow, Jerry, WR, Iowa Reilly, Mike, LB, Iowa Rentroe, Gilbert, OB, Tennessee St. Rentzle, Lance, WR, Oklahoma Reveiz, Fuad, K, Tennessee Reymaud, Darius, WR, West Virginia Riymes, Buster, WR, Okahoma Reveiz, Fuad, K, Tennessee St. Rentzle, Lance, WR, Oklahoma Ricardo, Benny, K, San Diego St. Ricc, Allen, RB, Baylor Rice, Sidney, WR, South Carolina Richardison, Greg, WR, Alabama Richardison, Greg, WR, Alabama Robinson, Geraid, DE, Auburn Robinson, Grian, DE, Texas Rodenhauser, Mark, C, Illinois St. Rogers, Chris, CB, Howard Rogers, Nick, LB, Georgia Tech Robies, Jew, CB, Auburn Rosental, Mike, T, Notre Dame Rosmaple, Ted, S, Portland St. Ross, Derek, CB, Ohios, Han, K, San Diego State	1961-62 2008 1990-00 1973 1976-82 1987-89 1979-99:01 1968-74 1969-91 1969-95 1990-95 2008 1985-87 1983-80 1985-87 1983-90 2007-08 1985-87 2008 1985-87 1983-90 2007-08 1985-87 2006-07 1974-84 2000-03 1986-87 2006-07 1974-84 2000-03 1986-87 2005 2004-06 2007-08 1989 1999 2002-03 1989-86 1989 1999 2002-03 1984-86 2003-06 2007-08 1989 1999 2002-03 1984-86 2003-06 2003-06 2003-06 2003-06 2003-06 2003-06 2003-06 2003-06 2003-06 2003-06 2003-06 2003-06 2003-06 2003-06 2003-06 2003-06 2003-06 2003-06 2003-06 2003-06 2003-06 2003-06 2003-06 2003-06 2003-06 2003-06 2003-06 2003-06 2003-06 2003-06 2003-06 2003-06 2003-06 2003-06 2003-06 2003-06 2003-06 2003-06 2003-06 2003-06 2003-06 2003-06 2003-06 2003-06 2003-06 2003-06 2003-06 2003-06 2003-06 2003-06 2003-06 2003-06 2003-06 2003-06 2003-06 2003-06 2003-06 2003-06 2003-06 2003-06 2003-06 2003-06 2003-06 2003-06 2003-06 2003-06 2003-06 2003-06 2003-06 2003-06 2003-06 2003-06 2003-06 2003-06 2003-06 2003-06 2003-06 2003-06 2003-06 2003-06 2003-06 2003-06 2003-06 2003-06 2003-06 2003-06 2003-06 2003-06 2003-06 2003-06 2003-06 2003-06 2003-06 2003-06 2003-06 2003-06 2003-06 2003-06 2003-06 2003-06 2003-06 2003-06 2003-06 2003-06 2003-06 2003-06 2003-06 2003-06 2003-06 2003-06 2003-06 2003-06 2003-06 2003-06 2003-06 2003-06 2003-06 2003-06 2003-06 2003-06 2003-06 2003-06 2003-06 2003-06 2003-06 2003-06 2003-06 2003-06 2003-06 2003-06 2003-06 2003-06 2003-06 2003-06 2003-06 2003-06 2003-06 2003-06 2003-06 2003-06 2003-06 2003-06 2003-06 2003-06 2003-06 2003-06 2003-06 2003-06 2003-06 2003-06 2003-06 2003-06 2003-06 2003-06 2003-06 2003-06 2003-06 2003-06 2003-06 2003-06 2003-06 2003-06 2003-06 2003-06 2003-06 2003-06 2003-06 2003-06 2003-06 2003-06 2003-06 2003-06 2003-06 2003-06 2003-06 2003-06 2003-06 2003-06 2003-06 2003-06 2003-06 2003-06 2003-06 2003-06 2003-06 2003-06 2003-06 2003-06 2003-06 2003-06 2003-06 2003-06 2003-06 2003-06 2003-06 2003-06 2003-06 2003-06 2003-06 2003-06 2003-06 2003-06 2003-06 2003-06 2003-06 2003-06 2003-06 2003-06 2003-06 2003-06 2003-06 2000

57 Rudd, Dwayne, LB, Alabama 1997-00 65 Ruether, Mike, C, Texas 1994 75 Russ, Pat, DT, Purdue 1963 Russell, Brian, S, San Diego St. 27 2002-04 48 Rutland, Reggie, CB, Georgia Tech 1987-92 <u>S S S</u> 12 Salisbury, Sean, QB, USC 1990-94 72 Sams, Ron, C, Pittsburgh 1984 89 Sanders, Ken, DE, Howard Payne 1980-81 22 Sapp, Benny, CB, Northern Iowa 2008 Sapp, Bob, G, Washington 1997-98 78 59 Sauer, Craig, LB, Minnesota 2000 97 Sawyer, Talance, DE, UNLV 1999-03 4 Saxon, Mike, P, San Diego St. 1994-95 78 Scardina, John, T, Lincoln 1987 89 Schenk, Ed, TE, Central Florida 1987 68 Schmidt, Roy, G, Long Beach St. 1971 Schmitz, Bob, LB, Montana 54 1966 85 Schnelker, Bob, TE, Bowling Green 1961 60 Schreiber, Adam, C, Texas 1990-93 53 Schuh, Jeff, LB, Minnesota 1986 Scott, Carey, CB, Kentucky St. 2002 41 2004-07 98 Scott, Darrion, DE, Ohio St. Scott, Randy, LB, Alabama 50 1987 38 Scott, Todd, S, SW Louisiana 1991-94 13 Scribner, Bucky, P, Kansas 1987-89 60 Selesky, Ron, C, North Central 1987 57 Sendlein Rohin I.B. Texas 1981-84 81 Senser, Joe, TE, West Chester St. 1979-84 Serwanga, Wasswa, CB, UCLA 2000-01 29 Sharockman, Ed, CB, Pittsburgh 45 1962-72 42 Sharper, Darren, S, William & Mary 2005-08 14 Shaw, George, QB, Oregon 1961 25 Shaw, Terrance, CB, S.F. Austin 2004 73 Shay, Jerry, DT, Purdue 1966-67 59 Sheppard, Ashley, LB, Clemson 1993-95 Sherman, Will, WR, St. Mary's 43 1961 81 Shiancoe, Visanthe, TE, Morgan St. 2007-08 Shields, Lebron, DE, Tennessee 77 1961 50 Siemon, Jeff, LB, Stanford 1972-82 69 Simkus, Arnold, DT, Michigan 1967 75 Simpson, Howard, T, Auburn 1964 57 Sims, William, LB, SW Louisiana 1994 1996 9 Sisson, Scott, K, Georgia Tech Slaton, Mark, S, South Dakota 1987 35 Smiley, Larry, DE, Texas So. 74 1973 30 Smith, Cedric, RB, Florida 1990 25 Smith, Daryl, CB, North Alabama 1989 24 Smith, Dwight, S. Akron 2006-07 95/92 Smith, Fernando, DE, Jackson St. 1994-97, 00 87 Smith, Gordon, TE, Missouri 1961-65 Smith, Greg, DT, Kansas 91 1984 43 Smith, Jim, RB, Elon 1987 90 Smith, Khreem, DE, Oklahoma St. 2006 79 Smith, Lyman, DT, Duke 1978 32 Smith, Onterrio, RB, Oregon 2003-04 57 Smith, Raonall, LB, Washington St. 2002-05 26/20 Smith Robert BB Obio St 1993-00 74 Smith, Robert, DE, Grambling 1985 47 Smith, Rod, CB, Notre Dame 1996 74 Smith, Steve, DE, Michigan 1968-70 40 Smith, Wayne, CB, Purdue 1987 27/21 Smoot, Fred, CB, Mississippi St. 2005-06 16 Snead, Norm, QB, Wake Forest 1971 44 Snider, Matt, FB, Richmond 2001 69 Solomon, Ariel, G, Colorado 1996 Solomon, Jesse, LB, Florida St. 1986-89 54 31 Spencer, Willie, RB, no college 1976 44/45 Stackhouse, Charles, FB, Mississippi 2003 34 Starks, Tim, CB, Kent State 1987 82 Steele, Robert, WR, No. Alabama 1979 52 Stein, Bob, LB, Minnesota 1975 3 Stenerud, Jan, K, Montana St 1984-85 Stensrud, Mike, DT, Iowa State 74 1986 73 Stepanek, Joe, DT, Minnesota 1987 95 Stephens, Mac, LB, Minnesota 1991 73 Steussie, Todd, T, California 1994-00 28 Stewart, James, RB, Miami (Fla.) 1995 95 Stewart, Mark, LB, Washington 1983-84 27 Stills, Ken, S, Wisconsin 1990 82 Stonebreaker, Steve, LB/TE, Detroit 1962-63 94 Strauthers, Thomas, DE, Jackson St. 1989-91 53 Strickland, Fred, LB, Purdue 1993 Stringer, Korey, T, Ohio State 1995-00 77 55 Studwell, Scott, LB, Illinois 1977-90

	ivan, John, C, Notre Dame	2008
26 Sur	nner, Charlie, CB, Wm. & Mary	1961-62
64 Sur	de, Milt, G, Minnesota	1964-74
69 Sut	herland, Doug, DT, Superior St.	1971-81
72 Sut	ton, Archie, T, Illinois	1965-67
94 Sve	rchek, Paul, DT, Cal-Poly SLO	1984
52 Swa	ain, Bill, LB, Oregon	1964
29 Swa	ain, John, CB, Miami	1981-84
67 Swi	Iley, Dennis, C, Texas A&M 197	7-83; 85-87
III		
38 Tah	i, Naufahu, FB, BYU	2006-08
55 Tall	ey, Darryl, LB, West Virginia	1996
44 Tap	eh, Thomas, FB, Minnesota	2008
10 Tarl	enton, Fran, QB, Georgia 196	61-66; 72-78
28/83 T	ate, Robert, CB/WR, Cincinnati	1997-01
33 Tat	nan, Pete, RB, Nebraska	1967
66 Tau	sch, Terry, G, Texas	1982-88
29 Tay	lor, Chester, RB, Toledo	2006-08
90 Tay	lor, Eric, DE, Memphis	2005
89 Tay	lor, Travis, WR, Florida	2005-06
37 Tea	I, Willie, CB, LSU	1980-86
67 Tee	ter, Mike, DT, Michigan	1991
46 Ten	nell, Derek, TE, UCLA	1992-93
27 Thi	oodeaux, Keith, CB, Northwestern S	t. 1999-01
35 Tho	mas, Andre, RB, Mississippi	1987
51 Tho	mas, Broderick, LB, Nebraska	1995
54/55TI	iomas, Dontarrious, LB, Auburn	2004-08
97 Tho	mas, Henry, DT, LSU	1987-94
42/43 T	homas, Orlando, S. SW Louisiana	1995-01



Orlando Thomas

94 Thornton, John, DT, Cincinnati	1993
87/83 Tice, Mike, TE, Maryland	1992-93; 95
74 Tilleman, Mike, DT, Montana	1966
53 Tingelhoff, Mick, C, Nebraska	1962-78
51 Tobey, Dave, LB, Oregon	1966-67
13 Torretta, Gino, QB, Miami	1993
33 Triplett, Mel, RB, Toledo	1961-62
32 Truelove, Tony, RB, Livingston	1987
89 Truitt, Olanda, WR, Mississippi St.	1993
98/95 Tuaolo, Esera, DT, Oregon St.	1992-96
38 Tucker, Bob, TE, Bloomsburg St.	1977-80
27 Turner, John, S, Miami	1978-83;85;87
24 Turner, Maurice, RB, Utah St.	1984-85
61 Turner, Mike, T, Louisiana St.	1987
<u>U U U</u>	
95 Udeze, Kenechi, DE, USC	2004-08
53 Ulmer, Artie, LB, Valdosta St.	1997
<u>v v v</u>	
15 VanderKelen, Ron, QB, Wisconsin	
37 Vanhorse, Sean, CB, Howard	1996
25 Vargo, Larry, S, Detroit	1964-65
69 Vaughn, Ruben, DT, Colorado	1984
71 Vella, John, T, USC	1980
63 Vellone, Jim, G, USC	1966-70
83 Voigt, Stu, TE, Wisconsin	1970-80
<u>w w w</u>	
88 Waddy, Bill, WR, Colorado	1984
19 Wade, Bobby, WR, Arizona	2007-08
31 Wagoner, Dan, S, Kansas	1984
54 Waiters, Van, LB, Indiana	1992
39 Walden, Bobby, P, Georgia	1964-67
49 Walker, Adam, RB, Carthage	1987
26 Walker, Denard, CB, LSU	2003
34 Walker, Herschel, RB, Georgia	1989-91
6 Walker, Jay, QB, Howard	1996-97
93 Walker, Jimmy, DT, Arkansas	1987

25 Wallace, Jackie, CB, Arizona	1973-74
	1994-02
82 Walters, Troy, WR, Stanford	2000-01
72 Ward, John, G/DT, Oklahoma St.	1970-75
59 Warwick, Lonnie, LB, Tenn. Tech	1965-72
20 Washington, Dewayne, CB, North C	
20 Washington, Dewayne, OD, North O	
	1994-97
84 Washington, Gene, WR, Michigan St.	1967-72
80 Washington, Harry, WR, Colorado S	it. 1978
96 Washington, Keith, DE, UNLV	1995
68 Webster, Kevin, C, Northern Iowa	1987
32 Welborne, Tripp, S, Michigan	1992
15 Wells, Mike, QB, Illinois	1973-74
40 West, Charlie, S, UTEP	1968-73
35 West, Ronnie, WR, Pittsburgh St.	1992
92 Westbrooks, David, DE, Howard	1990
37 Wheeler, Leonard, CB, Troy St.	1997
82 Whitaker, Danta, TE, Miss. Valley St	. 1992
27 Whitaker, Ronyell, CB, Virginia Tech	
CO White Dred DT Terresson	
62 White, Brad, DT, Tennessee	1987
62 White, Ed, G, California	1969-77
72 White, James, DT, Oklahoma St.	1976-83
97 White, Jose, DT, Howard	1995
95 White Commy WD Crombling	1076.06
85 White, Sammy, WR, Grambling 65 Whittle, Jason, C, SW Missouri St.	1976-86
65 Whittle, Jason, C, SW Missouri St.	2006
85 Wiggins, Jermaine, TE, Georgia	2004-06
41 Wilcots, Solomon, S, Colorado	1991
94 Wiley, Chuck, DE, LSU	2002-04
82 Williams, A.D., WR, Pacific	1961
98 Williams, Ben, DE, Minnesota	1998
29 Williams, Brian, CB, North Carolina St	2002-05
23 Williams, Jeff, RB, Oklahoma St.	1966
	1990-91
58 Williams, Jimmy, LB, Nebraska	
93 Williams, Kevin, DT, Oklahoma St.	2003-08
20 Williams, Madieu, S, Maryland	2008
21/20 Williams, Moe, RB, Kentucky	1996-00, '02-05
04 Williams Pat DT Tayas A&M	2005-08
94 Williams, Pat, DT, Texas A&M	
25 Williams, Tank, S, Stanford	2006-07
94 Williams, Tony, DT, Memphis	1997-00
44 Williams, Walt, CB, New Mexico St.	1981-82
19/82 Williamson, Troy, WR, So. Caroli	
80 Willis, Leonard, WR, Ohio State	
ou willis, Leulialu, wh, ullu state	1976
59/54 Wilson, Antonio, LB, TX A&M-Comr	1976 n. 2000-02
59/54 Wilson, Antonio, LB, TX A&M-Comr 27 Wilson, Brett, RB, Illinois	1976
59/54 Wilson, Antonio, LB, TX A&M-Comr 27 Wilson, Brett, RB, Illinois	1976 n. 2000-02 1987
59/54 Wilson, Antonio, LB, TX A&M-Comr 27 Wilson, Brett, RB, Illinois 24 Wilson, David, S, California	1976 n. 2000-02 1987 1992
59/54 Wilson, Antonio, LB, TX A&M-Comr 27 Wilson, Brett, RB, Illinois 24 Wilson, David, S, California 24 Wilson, Tom, RB, no college	1976 n. 2000-02 1987 1992 1963
59/54 Wilson, Antonio, LB, TX A&M-Comr 27 Wilson, Brett, RB, Illinois 24 Wilson, David, S, California 24 Wilson, Torm, RB, no college 11 Wilson, Wade, QB, East Texas St.	1976 n. 2000-02 1987 1992 1963 1981-91
59/54 Wilson, Antonio, LB, TX A&M-Comr 27 Wilson, Brett, RB, Illinois 24 Wilson, David, S, California 24 Wilson, Tom, RB, no college 11 Wilson, Wade, QB, East Texas St. 45 Wilson, Wayne, RB, Shepherd	1976 n. 2000-02 1987 1992 1963
59/54 Wilson, Antonio, LB, TX A&M-Comr 27 Wilson, Brett, RB, Illinois 24 Wilson, David, S, California 24 Wilson, Tom, RB, no college 11 Wilson, Wade, QB, East Texas St. 45 Wilson, Wayne, RB, Shepherd	1976 n. 2000-02 1987 1992 1963 1981-91
59/54 Wilson, Antonio, LB, TX A&M-Comr 27 Wilson, Brett, RB, Illinois 24 Wilson, David, S, California 24 Wilson, Tom, RB, no college 11 Wilson, Wade, QB, East Texas St. 45 Wilson, Wayne, RB, Shepherd 26 Winfield, Antoine, CB, Ohio St.	1976 n. 2000-02 1987 1992 1963 1981-91 1986 2004-08
59/54 Wilson, Antonio, LB, TX A&M-Comi 27 Wilson, Partt, BR, Illioo 24 Wilson, David, S, California 24 Wilson, Torm, RB, no college 11 Wilson, Wade, DB, East Yexas St. 45 Wilson, Wayne, RB, Shepherd 26 Winfield, Antoine, CB, Ohio St. 36 Winfrey, Carl, LB, Wisconsin	1976 n. 2000-02 1987 1992 1963 1981-91 1986 2004-08 1971
59/54 Wilson, Antonio, LB, TX A&M-Comi 27 Wilson, Brett, RB, Illinois 24 Wilson, David, S, California 24 Wilson, Tom, RB, no college 11 Wilson, Wade, QB, East Texas St. 45 Wilson, Wayne, RB, Shepherd 26 Winfield, Antonie, CB, Ohio St. 36 Winfrey, Carl, LB, Wisconsin 60 Winston, Roy, LB, LSU	1976 n. 2000-02 1987 1992 1963 1981-91 1986 2004-08 1971 1962-76
59/54 Wilson, Antonio, LB, TX A&M-Comi 27 Wilson, Brett, RB, Illinois 24 Wilson, David, S, California 24 Wilson, Tom, RB, no college 11 Wilson, Wade, OB, East Texas St. 45 Wilson, Wayne, RB, Shepherd 26 Winfield, Antoine, CB, Ohio St. 36 Winfrey, Carl, LB, Wisconsin 60 Winston, Roy, LB, LSU 29 Wise, Phil, S, Nebraska-Omaha	1976 n. 2000-02 1987 1992 1963 1981-91 1986 2004-08 1971 1962-76 1977-79
59/54 Wilson, Antonio, LB, TX A&M-Comi 27 Wilson, Brett, RB, Illinois 24 Wilson, David, S, California 24 Wilson, Torm, RB, no college 11 Wilson, Wade, DB, East Preas St. 45 Wilson, Wayne, RB, Shepherd 26 Winfley, Carl, LB, Wisconsin 60 Winston, Roy, LB, LSU 29 Wise, Phil, S, Nebraska-Omaha 79 Wisne, Jerry, T, Notre Dame	1976 n. 2000-02 1987 1992 1963 1981-91 1986 2004-08 1971 1962-76 1977-79 2001
59/54 Wilson, Antonio, LB, TX A&M-Comi 27 Wilson, Brett, RB, Illinois 24 Wilson, David, S, California 24 Wilson, Torm, RB, no college 11 Wilson, Wade, DB, East Preas St. 45 Wilson, Wayne, RB, Shepherd 26 Winfley, Carl, LB, Wisconsin 60 Winston, Roy, LB, LSU 29 Wise, Phil, S, Nebraska-Omaha 79 Wisne, Jerry, T, Notre Dame	1976 n. 2000-02 1987 1992 1963 1981-91 1986 2004-08 1971 1962-76 1977-79 2001
 B9/54 Wilson, Antonio, LB, TX A&M-Comi TWilson, Bratt, RB, Illinois Wilson, David, S, California Wilson, Torm, RB, no college Wilson, Wayne, RB, Shepherd Winfled, Antonie, CB, Ohio SL. Winfled, Antonie, CB, Ohio SL. Winfled, Carl, LB, Wisconsin Winston, Roy, LB, LSU Winston, Bery, T, Notre Dame Withrow, Cory, C, Washington SL. Withrow, Cary, C, Washington SL. 	1976 n. 2000-02 1987 1992 1963 1981-91 1986 2004-08 1971 1962-76 1977-79 2001 1999-05 2002
 B9/54 Wilson, Antonio, LB, TX A&M-Comi TWilson, Bratt, RB, Illinois Wilson, David, S, California Wilson, Torm, RB, no college Wilson, Wayne, RB, Shepherd Winfled, Antonie, CB, Ohio SL. Winfled, Antonie, CB, Ohio SL. Winfled, Carl, LB, Wisconsin Winston, Roy, LB, LSU Winston, Bery, T, Notre Dame Withrow, Cory, C, Washington SL. Withrow, Cary, C, Washington SL. 	1976 n. 2000-02 1987 1992 1963 1981-91 1986 2004-08 1971 1962-76 1977-79 2001 1999-05 2002
 B9/54 Wilson, Antonio, LB, TX A&M-Comi TWilson, Bratt, RB, Illinois Wilson, David, S, California Wilson, Torm, RB, no college Wilson, Wayne, RB, Shepherd Winfled, Antonie, CB, Ohio SL. Winfled, Antonie, CB, Ohio SL. Winfled, Carl, LB, Wisconsin Winston, Roy, LB, LSU Winston, Bery, T, Notre Dame Withrow, Cory, C, Washington SL. Withrow, Cary, C, Washington SL. 	1976 n. 2000-02 1987 1992 1963 1981-91 1986 2004-08 1971 1962-76 1977-79 2001 1999-05 2002
 B9/54 Wilson, Antonio, LB, TX A&M-Comi TWilson, Bratt, RB, Illinois Wilson, David, S, California Wilson, Torm, RB, no college Wilson, Wayne, RB, Shepherd Winfled, Antonie, CB, Ohio SL. Winfled, Antonie, CB, Ohio SL. Winfled, Carl, LB, Wisconsin Winston, Roy, LB, LSU Winston, Bery, T, Notre Dame Withrow, Cory, C, Washington SL. Withrow, Cary, C, Washington SL. 	1976 n. 2000-02 1987 1992 1963 1981-91 1986 2004-08 1971 1962-76 1977-79 2001 1999-05 2002
 B9/54 Wilson, Antonio, LB, TX A&M-Comi 27 Wilson, Partt, RB, Illinois 24 Wilson, David, S, California 24 Wilson, Torm, RB, no college 11 Wilson, Wade, OB, East Yexas St. 45 Wilson, Wayne, RB, Shepherd 26 Winfleid, Antoine, CB, Ohio St. 36 Winfley, Carl, LB, Wilsconsin 60 Winston, Roy, LB, LSU 29 Wise, Phil, S, Nebraska-Omaha 79 Wisne, Jerry, T, Notre Dame 60 Withrow, Cory, C, Washington St. 41 Wolford, James, RB, Memphis St. 52 Wong, Kallee, LB, Stanford 	1976 n. 2000-02 1987 1992 1963 1981-91 1986 2004-08 1971 1962-76 1977-79 2001 1999-05 2002
 B9/54 Wilson, Antonio, LB, TX A&M-Comi 27 Wilson, Partt, RB, Illinois 24 Wilson, David, S, California 24 Wilson, Torm, RB, no college 11 Wilson, Wade, OB, East Yexas St. 45 Wilson, Wayne, RB, Shepherd 26 Winfleid, Antoine, CB, Ohio St. 36 Winfley, Carl, LB, Wilsconsin 60 Winston, Roy, LB, LSU 29 Wise, Phil, S, Nebraska-Omaha 79 Wisne, Jerry, T, Notre Dame 60 Withrow, Cory, C, Washington St. 41 Wolford, James, RB, Memphis St. 52 Wong, Kallee, LB, Stanford 	1976 n. 2000-02 1987 1992 1963 1981-91 1986 2004-08 1971 1962-76 1977-79 2001 1999-05 2002
 59/54 Wilson, Antonio, LB, TX A&M-Comi 27 Wilson, Brett, RB, Illinois 24 Wilson, David, S, California 24 Wilson, Torm, RB, no college 11 Wilson, Wayne, RB, Shepherd 26 Winfey, Carl, LB, Wisconsin 27 Winse, Phil, S, Nebraska-Omaha 28 Wintey, Carl, LB, Wisconsin 29 Wise, Phil, S, Nebraska-Omaha 29 Wise, Pril, S, Nebraska-Omaha 29 Wise, Pary, T, Notre Dame 60 Wintrow, Cory, C, Washington St. 44 Wofford, James, RB, UNLV 23 Wolfacy, Craig, G, Syracuse 23 Womack, Jeff, RB, Memphis St. 25 Wong, Kailee, LB, Stanford 54 Wong, Kailee, LB, Stanford 	1976 n. 2000-02 1987 1992 1963 1981-91 1986 2004-08 1971 1982-76 1977-79 2001 1999-05 2002 1990-91 1987 1987 1987 1987
 59/54 Wilson, Antonio, LB, TX A&M-Comi 27 Wilson, Brett, RB, Illinois 24 Wilson, David, S, California 24 Wilson, Tom, RB, no college 11 Wilson, Wayle, RB, Shepherd 26 Winfield, Antoine, CB, Ohio SL. 36 Winfley, Carl, LB, Wisconsin 36 Winfley, Carl, LB, Wisconsin 36 Winsen, Phil, S, Nebraska-Omaha 79 Wisse, Phil, S, Nebraska-Omaha 79 Wisse, Phil, S, Nebraska-Omaha 79 Wisse, Pary, T, Notre Dame 60 Winthow, Cory, C, Washington St. 44 Wofford, James, RB, UNLV 73 Wolfley, Craig, G, Syracuse 33 Womack, Jeff, RB, Memphis St. 52 Wong, Kailee, LB, Stanford 53 Wond, Mike, P, Missouri State 23 Word, Mike, Pr, Missouri State 	1976 n. 2000-02 1987 1992 1963 1981-91 1986 2004-08 1971 1962-76 1977-79 2001 1999-05 2002 1990-91 1987 1998-01 1978-10 1998-01
 99/54 Wilson, Antonio, LB, TX A&M-Comi 97 Wilson, Bratt, RB, Illinois 24 Wilson, David, S, California 24 Wilson, Torm, RB, no college 11 Wilson, Wade, DB, East Yexas St. 45 Wilson, Wayne, RB, Shepherd 26 Winfley, Carl, LB, Wisconsin 60 Winston, Roy, LB, LSU 29 Wisse, Phil, S, Nebraska-Omaha 79 Wisne, Jury, T, Notre Dame 60 Withrow, Cory, C, Washington St. 73 Wolfley, Craig, G, Syracuse 73 Wonack, Jeff, RB, Memphis St. 20 Wond, Mike, P, Missouri State 28 Word, Barry, RB, Virginia 29 Word, Barry, RB, Virginia 29 Word, Shawn, DT, TCU 	1976 n. 2000-02 1987 1982 1983 1981-91 1986 2004-08 2004-08 2004-08 1977-19 2001 1999-05 2002 1999-91 1987 1998-01 1998-11 1998-31 2001
 59/54 Wilson, Antonio, LB, TX A&M-Comi 27 Wilson, Brett, RB, Illinois 24 Wilson, David, S, California 24 Wilson, Torm, RB, no college 11 Wilson, Wade, OB, East Yexas St. 45 Wilson, Wayne, RB, Shepherd 26 Winfrey, Carl, LB, Wisconsin 60 Winston, Roy, LB, LSU 29 Wise, Phil, S, Nebraska-Omaha 79 Wisne, Jerry, T, Notre Dame 60 Withrow, Cory, C, Washington St. 44 Wofford, James, RB, UNLV 37 Wolfae, Left, B, Memphis St. 52 Wong, Kailee, LB, Stanford 53 Wond, Mike, P, Missouri State 23 Worthen, Shawn, DT, TCU 54 Wrothen, Jawn, DT, TCU 54 Wrothe, Shawn, DT, TCU 54 Wrothe, Shawn, DT, TCU 	1976 n. 2000-02 1987 1982 1963 1981-91 1986 2004-08 1971 1962-76 1977-79 2001 1999-05 2002 1990-91 1998-01 1987 1998-01 1978 1993 2001 2001
 59/54 Wilson, Antonio, LB, TX A&M-Comi 27 Wilson, Brett, RB, Illinois 24 Wilson, David, S, California 24 Wilson, Torm, RB, no college 11 Wilson, Wade, OB, East Yexas St. 45 Wilson, Wayne, RB, Shepherd 26 Winfrey, Carl, LB, Wisconsin 60 Winston, Roy, LB, LSU 29 Wise, Phil, S, Nebraska-Omaha 79 Wisne, Jerry, T, Notre Dame 60 Withrow, Cory, C, Washington St. 44 Wofford, James, RB, UNLV 37 Wolfae, Left, B, Memphis St. 52 Wong, Kailee, LB, Stanford 53 Wond, Mike, P, Missouri State 23 Worthen, Shawn, DT, TCU 54 Wrothen, Jawn, DT, TCU 54 Wrothe, Shawn, DT, TCU 54 Wrothe, Shawn, DT, TCU 	1976 n. 2000-02 1987 1982 1983 1981-91 1986 2004-08 2004-08 2004-08 1977-19 2001 1999-05 2002 1999-91 1987 1998-01 1998-11 1998-31 2001
 99/54 Wilson, Antonio, LB, TX A&M-Comi 27 Wilson, Brett, RB, Illinois 24 Wilson, David, S, California 24 Wilson, Torm, RB, no college 11 Wilson, Wayne, RB, Shepherd 26 Winfield, Antonie, CB, Ohio SL. 27 Winse, Phil, S, Nebraska-Omaha 28 Winfer, Cart, LB, Wisconsin 29 Wise, Phil, S, Nebraska-Omaha 29 Wise, Phil, S, Nebraska-Omaha 20 Wintrey, Carti, G, Syracuse 33 Womack, Jeff, RB, Memphis St. 25 Wood, Xailee, LB, Stanford 27 Word, Sharey, Taku Statiset, Stanford 28 Word, Barry, RB, Virginia 29 Worthen, Shawn, DT, TCU 29 Wright, Felix, S, Darke 20 Winght, Felix, S, Darke 	1976 n. 2000-02 1987 1992 1983 1981-91 1986-02 2004-08 1997-79 2001 1997-79 2002 1990-91 1998-01 1998-01 1998-01 1998-01 1993 2001 2001 2001 2001 2001 2001 2001 200
 99/54 Wilson, Antonio, LB, TX A&M-Comi 27 Wilson, Brett, RB, Illinois 24 Wilson, David, S, California 24 Wilson, Torm, RB, no college 11 Wilson, Wayne, RB, Shepherd 26 Winfield, Antonie, CB, Ohio SL. 27 Winse, Phil, S, Nebraska-Omaha 28 Winfer, Cart, LB, Wisconsin 29 Wise, Phil, S, Nebraska-Omaha 29 Wise, Phil, S, Nebraska-Omaha 20 Wintrey, Carti, G, Syracuse 33 Womack, Jeff, RB, Memphis St. 25 Wood, Xailee, LB, Stanford 27 Word, Sharey, Taku Statiset, Stanford 28 Word, Barry, RB, Virginia 29 Worthen, Shawn, DT, TCU 29 Wright, Felix, S, Darke 20 Winght, Felix, S, Darke 	1976 n. 2000-02 1987 1992 1983 1981-91 1986-02 2004-08 1997-79 2001 1997-79 2002 1990-91 1998-01 1998-01 1998-01 1998-01 1993 2001 2001 2001 2001 2001 2001 2001 200
 99/54 Wilson, Antonio, LB, TX A&M-Comi 27 Wilson, Brett, RB, Illinois 24 Wilson, David, S, California 24 Wilson, Torm, RB, no college 11 Wilson, Wade, OB, East Yexas St. 25 Winfey, Carl, LB, Wisconsin 26 Winfey, Carl, LB, Wisconsin 27 Winse, Pury, T. Notre Dame 28 Wintrey, Craig, G, Syracuse 29 Wona, Zarig, Carl, BB, Menphils St. 29 Word, James, RB, UNLV 21 Wifford, James, RB, UNLV 21 Wording, Carla, G, Syracuse 23 Worda, Jeff, RB, Memphils St. 25 Wong, Kailee, LB, Stanford 25 Word, Mike, P, Missouri State 25 Word, Barry, RB, Virglinia 25 Wordhen, Shawn, DT, TCU 29 Wright, Felix, S, Drake 23 Wright, Kenny, CB, Northwestern S1 20 Wright, Kenny, CB, Northwestern S1 	1976 n. 2000-02 1987 1992 1983 1981-91 1986 2004-08 2004-08 2004-08 2004-08 2004-08 2004-08 2001 1997-79 1999-91 1999-01 1999-01 1999-01 1993 2001 2001 1991-92 2001 2001 2001 1991-92 1971-78 1999-92
 99/54 Wilson, Antonio, LB, TX A&M-Comi 27 Wilson, Rett, RB, Illinois 24 Wilson, David, S, California 24 Wilson, Torm, RB, no college 11 Wilson, Wade, QB, East Yexas St. 45 Wilson, Wayne, RB, Shepherd 26 Winfield, Antoine, CB, Ohio St. 36 Winfrey, Carl, LB, Wisconsin 60 Winston, Roy, LB, LSU 29 Wise, Phil, S, Nebraska-Omaha 79 Wisne, Jerry, T, Notre Dame 60 Withrow, Cory, C, Washington St. 21 Wonde, LJ, Shebaska-Omaha 79 Wisne, Jerry, T, Notre Dame 60 Withrow, Cory, C, Washington St. 32 Wong, Kallee, LB, Stanford 32 Wond, James, RB, Memphis St. 32 Wond, Bary, RB, Krignia 39 Worthen, Shawn, DT, TCU 30 Wright, Fearon, LB, Rhode Island 20 Wright, Kenty, CB, Northwestern S1 30 Wright, Kenty, CB, Northwestern S1 30 Wright, Kenty, CB, Northwestern S1 	1976 n. 2000-02 1987 1992 1983 1981-91 1986 2004-08 2004-08 2004-08 2004-08 2004-08 1977-78 2000 1990-91 1997-07 1999-05 1999-05 1999-01 1999-01 1999-01 1999-01 1999-01 1999-01 1999-01 1999-01 1999-01 1999-01 1999-01 1999-01 1999-01 1999-01 1999-01 1999-01 1997-18 2001 2001 2001 2001 2001 2001 2001 20
 B9/54 Wilson, Antonio, LB, TX A&M-Comi Wilson, Bratt, RB, Illinois Wilson, David, S, California Wilson, Torm, RB, no college Wilson, Wade, OB, East Yexas St. Winfeld, Antonie, CB, Ohio St. Winfeld, Antonie, CB, Ohio St. Winfeld, Carl, LB, Wisconsin Winston, Roy, LB, LSU Wisse, Phil, S, Nebraska-Omaha Winston, Coy, C, Washington St. Winferd, Zames, RB, UNLV Wifterdy, Craig, G, Syracuse Womack, Jeff, RB, Memphis St. Wond, Kiae, LB, Stanford Word, Kaine, LB, Stanford Word, Mike, P, Missouri State Word, Mike, P, Missouri State Word, Mike, P, Missouri State Word, Karry, RB, Virglinia Word, Karry, RB, Virglinia Word, Farry, RB, Crake Word, Karry, RB, Crake Word, Karry, RB, Crake Word, Karry, RB, Chade Island Wright, Fearon, LB, Rhode Island Wright, Kenny, CB, Northwestern St 	1976 n. 2000-02 1987 1992 1983 1981-91 1986 2004-08 2004-08 2004-08 2004-08 2004-08 2004-08 2001 1997-79 1999-91 1999-01 1999-01 1999-01 1993 2001 2001 1991-92 2001 2001 2001 1991-92 1971-78 1999-92
 99/54 Wilson, Antonio, LB, TX A&M-Comi 27 Wilson, Brett, RB, Illinois 24 Wilson, David, S, California 24 Wilson, Torm, RB, no college 11 Wilson, Wade, QB, East Yexas St. 45 Wilson, Wayne, RB, Shepherd 26 Winfield, Antoine, CB, Ohio St. 36 Winfrey, Carl, LB, Wisconsin 60 Winston, Roy, LB, LSU 29 Wise, Phil, S, Nebraska-Omaha 79 Wisne, Jerry, T, Notre Dame 60 Withrow, Cory, C, Washington St. 21 Wolfley, Craig, G, Syracuse 33 Wonack, Jeff, RB, Memphis St. 22 Wond, Barry, RB, Virginia 39 Word, Barry, RB, Virginia 39 Word, Barry, RB, Virginia 32 Word, Barry, RB, Kinginia 22 Wright, Feixo, J. Dake 23 Wright, Jeff, S, Nornaseta 20 Wright, Kenny, CB, Northwestern S1 34 Wright, Kent, Ke, Ro, Northwestern S1 34 Wright, Kenny, CB, Northwestern S1 	1976 n. 2000-02 1987 1992 1983 1981-91 1986 2004-08 2004-08 2004-08 2004-08 2004-08 1977-78 2000 1990-91 1997-07 1999-05 1999-05 1999-01 1999-01 1999-01 1999-01 1999-01 1999-01 1999-01 1999-01 1999-01 1999-01 1999-01 1999-01 1999-01 1999-01 1999-01 1999-01 1997-18 2001 2001 2001 2001 2001 2001 2001 20
 99/54 Wilson, Antonio, LB, TX A&M-Comi 27 Wilson, Brett, RB, Illinois 24 Wilson, David, S, California 24 Wilson, Torm, RB, no college 11 Wilson, Wayne, RB, Shepherd 26 Winfey, Carl, LB, Wisconsin 27 Winse, Phil, S, Nebraska-Omaha 28 Winfey, Carl, LB, Wisconsin 29 Wise, Phil, S, Nebraska-Omaha 29 Wise, Pril, S, Nebraska-Omaha 29 Wise, Pril, S, Nebraska-Omaha 20 Winfey, Carl, LB, Wisconsin 20 Winfey, Craig, G, Syracuse 23 Womack, Jeff, RB, Memphis St. 24 Word, James, RB, UNLV 25 Wood, Kallee, LB, Stanford 25 Wood, Kallee, LB, Stanford 25 Wood, Kallee, LB, Stanford 25 Wordhen, Shawn, DT, TCU 39 Wright, Fearon, LB, Rhode Island 22 Wright, Felix, S, Drake 23 Wright, Nate, CB, San Diego St. 24 Wright, Kenny, CB, Northwestern SI 34 Wright, Nate, CB, San Diego St. 37 Wright, Nate, CB, San Diego St. 37 Wright, Sergon, QB, SW Texas St. 	1976 n. 2000-02 1987 1992 1963 1981-91 1986 2004-08 1977 1986-07 1997-79 2001 1997-97 2001 1997-91 2002 1990-91 1987 1987 1993 2001 1991-92 1997-10 2012 2001 2001 2001 2001 2001 2001 2
 99/54 Wilson, Antonio, LB, TX A&M-Comi 97 Wilson, Brett, RB, Illinois 24 Wilson, David, S, California 24 Wilson, Torm, RB, no college 11 Wilson, Wade, DB, East Yexas St. 45 Wilson, Wayne, RB, Shepherd 26 Winfrey, Carl, LB, Wisconsin 60 Winston, Roy, LB, LSU 29 Wise, Phil, S, Nebraska-Omaha 79 Wisne, Jerry, T, Notre Dame 60 Withrow, Cory, C, Washington St. 71 Wilson, James, RB, UNLV 73 Wolfley, Craig, G, Syracuse 73 Womack, Jeff, RB, Memphis St. 74 Word, Barry, RB, Virginia 75 Wood, Mike, P, Missouri State 23 Word, Barry, RB, Virginia 75 Word, Barry, RB, Virginia 76 Wright, Featon, LB, Rhode Island 22 Wirght, Jeff, S, Mimesota 20 Wright, Jeff, S, Mimesota 21 Wright, Jeff, S, Mimesota 23 Wright, Jeff, S, Mimesota 24 Wright, Jeff, S, Mimesota 25 Wright, Jeff, S, Mimesota 25 Wright, Jeff, S, Mimesota 26 Wright, Jeff, S, Mimesota 27 Wright, Jeff, S, Mimesota 28 Wright, Jeff, S, Mimesota 29 Wright, Jeff, S, Wirekas St, YY, NY, NY 	1976 n. 2000-02 1987 1992 1983 1981-91 1986-20 1997-199 2001 1997-79 2001 1999-05 2002 1990-91 1987-10 1998-01 1998-01 1998-01 1998-01 1998-01 1999-01 1999-01 1999-01 1999-01 1999-01 1999-01 1999-01 1999-01 2001 2001 2008 2008 2001
 B9/54 Wilson, Antonio, LB, TX A&M-Comi 27 Wilson, Brett, RB, Illinois 24 Wilson, David, S, California 24 Wilson, Torm, RB, no college 11 Wilson, Wade, OB, East Preas St. 25 Winfeld, Antonie, CB, Ohio St. 26 Winfey, Carl, LB, Wisconsin 29 Wise, Phil, S, Nebraska-Omaha 29 Wise, Pril, S, Nebraska-Omaha 29 Wise, Pary, T, Norte Dame 60 Winton, Cory, C, Washington St. 44 Wofford, James, RB, UNLU 29 Wise, Park, T, Norte Dame 60 Withrow, Cory, C, Washington St. 44 Wofford, James, RB, UNLU 21 Wolfard, James, RB, UNLU 23 Wolfar, Craig, G, Syracuse 23 Womack, Jeff, RB, Memphis St. 24 Word, Karry, RB, Virglinia 25 Worthen, Shawn, DT, TCU 29 Wright, Fearon, LB, Rhode Island 20 Wright, Kenny, CB, Northwestern SI 33 Wright, Kuef, SA, Sinzelos 23 Wright, Kenny, CB, Northwestern SI 34 Wright, Klein, CB, San Diego St. 37 Wyng, Stills, DT, Mississipi St. 33 Wynn, Spergon, OB, SW Texas St. YYY 91 Yakavonis, Ray, DT, E. Stroudsburg 	1976 n. 2000-02 19937 1992 19933 1981-91 1986-02 2004-08 1977-79 2001 1977-79 2001 1990-91 1999-01 1999-01 1977-78 1993-01 1977-8 2001 2001 1991-92 1971-78 2001 1991-92 2001 2001 1997-80 2008 2001
 99/54 Wilson, Antonio, LB, TX A&M-Comi 99/54 Wilson, Antonio, LB, TX A&M-Comi 24 Wilson, David, S, California 24 Wilson, David, S, California 24 Wilson, Torm, RB, no college 11 Wilson, Wade, DB, East Yexas St. 45 Winfield, Antoine, CB, Ohio St. 36 Winfrey, Carl, LB, Wisconsin 60 Winston, Roy, LB, LSU 92 Wise, Phil, S, Nebraska-Omaha 79 Wisne, Jerry, T, Notre Dame 60 Withrow, Cory, C, Washington St. 41 Wolford, James, RB, UNLV 73 Wolfley, Craig, G, Syracuse 33 Womack, Jeff, RB, Memphis St. 52 Wong, Kallee, LB, Stanford 50 Wood, Mike, P, Missouri State 23 Worthen, Shawn, DT, TCU 59 Worthen, Shawn, DT, TCU 59 Worthen, Shawn, DT, TCU 50 Worthy, Lefix, S, Drake 20 Wright, Kany, CB, Northwestern Si 20 Wright, Kany, CB, Northwestern Si 31 Wirds, Ray, DT, F. Stroudsburg 73 Yary, Ron, T, USC 	1976 n. 2000-02 1987 1992 1983 1981-91 1986 2004-08 2004-08 2004-08 2004-08 2001 1997-79 2001 1999-91 1987-79 2002 1999-91 1988-01 1997-80 2001 1997-80 2001 1991-92 1971-78 2008 2001 1997-80 2008 2001 1997-80 2008 2001 1990-83 1996-81
 99/54 Wilson, Antonio, LB, TX A&M-Comi 27 Wilson, Bratt, RB, Illinois 24 Wilson, David, S, California 24 Wilson, Torm, RB, no college 11 Wilson, Wade, DB, East Yexas St. 45 Wilson, Wayne, RB, Shepherd 26 Winfley, Carl, LB, Wisconsin 60 Winston, Roy, LB, LSU 29 Wisse, Phil, S, Nebraska-Omaha 79 Wisne, Lerry, T, Notre Dame 60 Withrow, Cory, C, Washington St. 44 Wofford, James, RB, UNLV 47 Wofford, James, RB, UNLV 48 Wofford, James, RB, UNLV 49 Winston, Stane, LB, Kanford 50 Wonte, Shawn, DT, TCU 59 Worthen, Shawn, DT, TCU 59 Worthen, Shawn, DT, TCU 59 Wright, Fearon, LB, Rhode Island 20 Wright, Jeff, S, Minnesota 20 Wright, Jeff, S, Minnesota 20 Wright, Jeff, S, Minnesota 30 Wright, Jeff, S, Minnesota 30 Wright, Jeff, S, Minnesota 31 Wright, Kate, CS, Ran Diego St. 31 Wright, Kake, CS, Man Diego St. 31 Wright, Maka, CB, Marshall 	1976 n. 2000-02 1987 1992 1983 1981-91 1996 2004-08 1971 1986 204-08 2004-08 1977 1999-05 2002 1999-91 1987 1998-01 1997-8 2001 1999-01 1997-8 2001 1999-01 1997-8 2001 1991-1 1971-8 2001 1991-01 1971-8 2008 2001 1980-83 1968-81 2003-04 2003-04 2003-04 2003-04 2003-04 2003-04 2004-04 2005-04 2005-04 2005-04 2005-04 2005-04 2005-04 2005-04 2005-04 2005-04 2005-04 2005-04 2005-04 2005-04 2005-04 2005-04 2005-04 2005-04 2005-04 2005-04 2005-04 2005-04 2005-04 2005-04 2005-04 2005-04 2005-04 2005-04 2005-04 2005-04 2005-04 2005-04 2005-04 2005-04 2005-04 2005-04 2005-04 2005-04 2005-04 2005-04 2005-04 2005-04 2005-04 2005-04 2005-04 2005-04 2005-04 2005-04 2005-04 2005-04 2005-04 2005-04 2005-04 2005-04 2005-04 2005-04 2005-04 2005-04 2005-04 2005-04 2005-04 2005-04 2005-04 2005-04 2005-04 2005-04 2005-04 2005-04 2005-04 2005-04 2005-04 2005-04 2005-04 2005-04 2005-04 2005-04 2005-04 2005-04 2005-04 2005-04 2005-04 2005-04 2005-04 2005-04 2005-04 2005-04 2005-04 2005-04 2005-04 2005-04 2005-04 2005-04 2005-04 2005-04 2005-04 2005-04 2005-04 2005-04 2005-04 2005-04 2005-04 2005-04 2005-04 2005-04 2005-04 2005-04 2005-04 2005-04 2005-04 2005-04 2005-04 2005-04 2005-04 2005-04 2005-04 2005-04 2005-04 2005-04 2005-04 2005-04 2005-04 2005-04 2005-04 2005-04 2005-04 2005-04 2005-04 2005-04 2005-04 2005-04 2005-04 2005-04 2005-04 2005-04 2005-04 2005-04 2005-04 2005-04 2005-04 2005-04 2005-04 2005-04 2005-04 2005-04 2005-04 2005-04 2005-04 2005-04 2005-04 2005-04 2005-04 2005-04 2005-04 2005-04 2005-04 2005-04 2005-04 2005-04 2005-04 2005-04 2005-04 2005-04 2005-04 2005-04 2005-04 2005-04 2005-04 2005-04 2005-04 2005-04 2005-04 2005-04 2005-04 2005-04 2005-04 2005-04 2005-04 2005-04 2005-04 2005-04 2005-04 2005-04 2005-04 2005-04 2005-04 2005-04 2005-04 2005-04 2005-04 2005-04 2005-04 2005-04 2005-04 2005-04 2005-04 2005-04 2005-04 2005-04 2005-04 2005-04 2005-04 2005-04 2005-04 2005-04 2005-04 2005-04 2005-04 2005-04 2005-04 2005-04 2005-04 2005-04 2005-04 2005-04 2005-04 2005-04 2005-04 2005-04 2005-04 2005-04 2005-04 20
 99/54 Wilson, Antonio, LB, TX A&M-Comi 27 Wilson, Bratt, RB, Illinois 24 Wilson, David, S, California 24 Wilson, Torm, RB, no college 11 Wilson, Wade, DB, East Yexas St. 45 Wilson, Wayne, RB, Shepherd 26 Winfley, Carl, LB, Wisconsin 60 Winston, Roy, LB, LSU 29 Wisse, Phil, S, Nebraska-Omaha 79 Wisne, Lerry, T, Notre Dame 60 Withrow, Cory, C, Washington St. 44 Wofford, James, RB, UNLV 47 Wofford, James, RB, UNLV 48 Wofford, James, RB, UNLV 49 Winston, Stane, LB, Kanford 50 Wonte, Shawn, DT, TCU 59 Worthen, Shawn, DT, TCU 59 Worthen, Shawn, DT, TCU 59 Wright, Fearon, LB, Rhode Island 20 Wright, Jeff, S, Minnesota 20 Wright, Jeff, S, Minnesota 20 Wright, Jeff, S, Minnesota 30 Wright, Jeff, S, Minnesota 30 Wright, Jeff, S, Minnesota 31 Wright, Kate, CS, Ran Diego St. 31 Wright, Kake, CS, Man Diego St. 31 Wright, Maka, CB, Marshall 	1976 n. 2000-02 1987 1992 1983 1981-91 1996 2004-08 1971 1986 204-08 2004-08 1977 1999-05 2002 1999-91 1987 1998-01 1997-8 2001 1999-01 1997-8 2001 1999-01 1997-8 2001 1991-1 1971-8 2001 1991-01 1971-8 2008 2001 1980-83 1968-81 2003-04 2003-04 2003-04 2003-04 2003-04 2003-04 2004-04 2005-04 2005-04 2005-04 2005-04 2005-04 2005-04 2005-04 2005-04 2005-04 2005-04 2005-04 2005-04 2005-04 2005-04 2005-04 2005-04 2005-04 2005-04 2005-04 2005-04 2005-04 2005-04 2005-04 2005-04 2005-04 2005-04 2005-04 2005-04 2005-04 2005-04 2005-04 2005-04 2005-04 2005-04 2005-04 2005-04 2005-04 2005-04 2005-04 2005-04 2005-04 2005-04 2005-04 2005-04 2005-04 2005-04 2005-04 2005-04 2005-04 2005-04 2005-04 2005-04 2005-04 2005-04 2005-04 2005-04 2005-04 2005-04 2005-04 2005-04 2005-04 2005-04 2005-04 2005-04 2005-04 2005-04 2005-04 2005-04 2005-04 2005-04 2005-04 2005-04 2005-04 2005-04 2005-04 2005-04 2005-04 2005-04 2005-04 2005-04 2005-04 2005-04 2005-04 2005-04 2005-04 2005-04 2005-04 2005-04 2005-04 2005-04 2005-04 2005-04 2005-04 2005-04 2005-04 2005-04 2005-04 2005-04 2005-04 2005-04 2005-04 2005-04 2005-04 2005-04 2005-04 2005-04 2005-04 2005-04 2005-04 2005-04 2005-04 2005-04 2005-04 2005-04 2005-04 2005-04 2005-04 2005-04 2005-04 2005-04 2005-04 2005-04 2005-04 2005-04 2005-04 2005-04 2005-04 2005-04 2005-04 2005-04 2005-04 2005-04 2005-04 2005-04 2005-04 2005-04 2005-04 2005-04 2005-04 2005-04 2005-04 2005-04 2005-04 2005-04 2005-04 2005-04 2005-04 2005-04 2005-04 2005-04 2005-04 2005-04 2005-04 2005-04 2005-04 2005-04 2005-04 2005-04 2005-04 2005-04 2005-04 2005-04 2005-04 2005-04 2005-04 2005-04 2005-04 2005-04 2005-04 2005-04 2005-04 2005-04 2005-04 2005-04 2005-04 2005-04 2005-04 2005-04 2005-04 2005-04 2005-04 2005-04 2005-04 2005-04 2005-04 2005-04 2005-04 2005-04 2005-04 2005-04 2005-04 2005-04 2005-04 2005-04 2005-04 2005-04 2005-04 2005-04 2005-04 2005-04 2005-04 2005-04 2005-04 2005-04 2005-04 2005-04 2005-04 2005-04 2005-04 2005-04 2005-04 2005-04 2005-04 2005-04 2005-04 2005-04 2005-04 2005-04 2005-04 2005-04 20
 99/54 Wilson, Antonio, LB, TX A&M-Comi 27 Wilson, Brett, RB, Illinois 24 Wilson, David, S, California 24 Wilson, Torm, RB, no college 11 Wilson, Wade, OB, East Texas St. 45 Wilson, Wayne, RB, Shepherd 26 Winfey, Carl, LB, Wisconsin 60 Winston, Roy, LB, LSU 29 Wise, Phil, S, Nebraska-Omaha 79 Wisne, Jerry, T, Notre Dame 60 Winthout, Carl, LB, Kusconsin 70 Wisne, Vary, T, Notre Dame 60 Withrow, Cory, C, Washington St. 44 Wofford, James, RB, UNLV 73 Wolfley, Craig, G, Syracuse 33 Womack, Jeff, RB, Memphis St. 24 Wond, Kalee, LB, Stanford 54 Word, Kalee, LB, Stanford 54 Word, Kaley, LB, Kirglina 54 Word, Kaley, EB, Stanford 54 Word, Kaley, EB, Stanford 54 Word, Kaley, EB, Stanford 54 Word, Kaley, CB, Sorake 20 Wright, Fearon, LB, Rhode Island 20 Wright, Kenny, CB, Northwestern SI 33 Wright, Klet, CB, San Diego St. 34 Wright, Kate, OS, San Diego St. 34 Wright, Kate, OS, San Diego St. 34 Wright, Kate, OS, Northwestern SI 34 Wright, Kate, Navonis, Ray, DT, E. Stroudsburg 73 Yary, Ron, T, USC 50 Yates, Max, LB, Marshall 34 Young, Jim, RB, Queens Ontario 	1976 n. 2000-02 1987 1992 1983 1981-91 1986-204-08 1971-79 2001 1977-79 2002 1990-91 1977-79 2002 1990-91 1998-01 1998-01 1993 2001 2001 1991-92 1991-92 1991-92 2001 1991-92 2001 1997-78 2001 1997-78 2001 1997-78 2001 1997-78 2001 1997-78 2001 1997-78 2001 1997-78 2001 1997-79 2001 1997-79 2001 1997-79 2001 1997-79 2001 1997-79 2001 1997-79 2001 1997-79 2001 1997-79 2001 1997-79 2001 1997-79 2001 1997-79 2001 1997-79 2001 1997-79 2001 1997-79 2001 1997-79 2001 1997-79 2001 1997-79 2001 1997-79 2001 1997-79 2001 1997-79 2001 1997-79 2001 1997-79 2001 1997-79 2001 1997-79 2001 1997-79 2001 1997-79 2001 1997-79 2001 1997-79 2001 1997-79 2001 1997-79 2001 1997-79 2001 1997-79 2001 1997-79 2001 1997-79 2001 1997-79 2001 1997-79 2001 1997-79 2001 1997-79 2001 1997-79 2001 1997-79 2001 1997-79 2001 1997-79 2001 1997-79 2001 1997-79 2001 1997-79 2001 1997-79 2001 1997-79 2001 1997-79 2001 1997-79 2001 2001 2001 1997-79 2001 2001 2001 2001 2001 2001 2001 200
 99/54 Wilson, Antonio, LB, TX A&M-Comi 99/54 Wilson, Antonio, LB, TX A&M-Comi 27 Wilson, David, S, California 24 Wilson, Torm, RB, no college 11 Wilson, Yuade, DB, East Yexas St. 45 Wilson, Wayne, RB, Shepherd 26 Winfleid, Antoine, CB, Ohio S1. 36 Winfley, Carl, LB, Wilsconsin 60 Winston, Roy, LB, LSU 99 Wise, Phil, S, Nebraska-Omaha 79 Wisne, Jerry, T, Notre Dame 60 Withrow, Cory, C, Washington St. 41 Wolford, James, RB, UNLV 73 Wolfley, Craig, G, Syracuse 33 Womack, Jeff, RB, Memphis St. 52 Wong, Kallee, LB, Stanford 50 Wood, Mike, P, Missouri State 23 Word, Barry, RB, Virginia 99 Worthen, Shawn, DT, TCU 59 Worthen, Shawn, DT, TCU 50 Word, Karey, RB, Virginia 20 Wirght, Left, S, Drake 21 Wirght, Jeff, S, Minnesota 20 Wirght, Marc, CB, Ronthwestern SI 31 Wight, Jeff, S, Minnesota 20 Wirght, Kenny, CB, Northwestern SI 31 Wight, Jeff, S, Minnesota 20 Wirght, Kenny, CB, Northwestern SI 31 Wight, Jeff, S, Minnesota 20 Wirght, Kenny, CB, Northwestern SI 31 Wight, Jeff, S, Minnesota 20 Wirght, Kenny, CB, Northwestern SI 31 Wight, Jeff, S, Minnesota 20 Yates, May, LB, Marshall 34 Young, Jinke, RB, Auerson Intario 34 Young, Jinke, RB, Auerson Intario 	1976 n. 2000-02 1987 1992 1963 1981-91 1986 2004-08 2004-08 1977 1996-26 1977-79 2001 1990-91 1997-05 2002 1990-91 1998-01 1997 1998-01 1997 1998-01 1997 2001 2001 1997-80 2001 2001 1997-80 2003-04 1968-81 2003-04 1968-83 2003-04 1968-83 2003-04 1968-83 2003-04 1968-83 2003-04 1968-83 2003-04 1968-83 2003-04 1968-83 2003-04 1968-83 2003-04 1968-83 2003-04 1968-83 2003-04 1968-83 2003-04 1968-83 2003-04 1968-83 2003-04 1968-83 2003-04 1968-83 2003-04 1968-83 2003-04 1968-83 2003-04 1968-83 2003-04 1968-83 2003-04 1968-83 2003-04 1968-83 2003-04 1968-83 2003-04 2003-04 2003-04 2003-04 2003-04 2003-04 2003-04 2003-04 2003-04 2003-04 2003-04 2003-04 2003-04 2003-04 2003-04 2003-04 2003-04 2003-04 2003-04 2003-04 2003-04 2003-04 2003-04 2003-04 2003-04 2003-04 2003-04 2003-04 2003-04 2003-04 2003-04 2003-04 2003-04 2003-04 2003-04 2003-04 2003-04 2003-04 2003-04 2003-04 2003-04 2003-04 2003-04 2003-04 2003-04 2003-04 2003-04 2003-04 2003-04 2003-04 2003-04 2003-04 2003-04 2003-04 2003-04 2003-04 2003-04 2003-04 2003-04 2003-04 2003-04 2003-04 2003-04 2003-04 2003-04 2003-04 2003-04 2003-04 2003-04 2003-04 2003-04 2003-04 2003-04 2003-04 2003-04 2003-04 2003-04 2003-04 2003-04 2003-04 2003-04 2003-04 2003-04 2003-04 2003-04 2003-04 2003-04 2003-04 2003-04 2003-04 2003-04 2003-04 2003-04 2003-04 2003-04 2003-04 2003-04 2003-04 2003-04 2003-04 2003-04 2003-04 2003-04 2003-04 2003-04 2003-04 2003-04 2003-04 2003-04 2003-04 2003-04 2003-04 2003-04 2003-04 2003-04 2003-04 2003-04 2003-04 2003-04 2003-04 2003-04 2003-04 2003-04 2003-04 2003-04 2003-04 2003-04 2003-04 2003-04 2003-04 2003-04 2003-04 2003-04 2003-04 2003-04 2003-04 2003-04 2003-04 2003-04 2003-04 2003-04 2003-04 2003-04 2003-04 2003-04 2003-04 2003-04 2003-04 2003-04 2003-04 2003-04 2003-04 2003-04 2003-04 2003-04 2003-04 2003-04 2003-04 2003-04 2003-04 2003-04 2003-04 2003-04 2003-04 2003-04 2003-04 2003-04 2003-04 2003-04 2003-04 2003-04 2003-04 2003-04 2003-04 2003-04 2003-04 2003-04 2003-04 2003-04 2003-04 2003-04 2003-04 200-04 2003-04 2003-04 2003-04 2
 B9i64 Wilson, Antonio, LB, TX A&M-Comi 27 Wilson, Bratt, RB, Illinois 24 Wilson, David, S, California 24 Wilson, Torm, RB, no college 11 Wilson, Wade, DB, East Texas St. 45 Wilson, Wayne, RB, Shepherd 26 Winfley, Carl, LB, Wisconsin 60 Winston, Roy, LB, LSU 29 Wise, Phil, S, Nebraska-Omaha 79 Wisne, Lerry, T, Notre Dame 60 Withrow, Cory, C, Washington St. 44 Wolfford, James, RB, UNLY 79 Wisne, Vailee, LB, Stanford 50 Wonfley, Craig, G, Syracuse 30 Wonack, Jeff, RB, Memphis St. 29 Word, Barry, RB, Virglai 20 Word, Stalee, LB, Stanford 51 Word, Kallee, LB, Stanford 51 Word, Starry, BL, Virglai 20 Word, Kallee, LB, Stanford 51 Word, Barry, RB, Uriglinia 23 Wright, Jeff, S, Minnesota 20 Wright, Kenny, CB, Northwestern SJ 33 Wright, Jeff, S, Minnesota 30 Wright, Jeff, S, Minnesota 31 Wright, Nate, CB, San Diego St. 31 Wright, Jeff, S, Minnesota 32 Wright, Jeff, S, Marshall 34 Young, Jinkey, RB, Queens Ontario 34 Young, Rickey, RB, Jackson St. 34 Young, Rickey, RB, Jackson St. 34 Young, Kicky, RB, Jackson St. 	1976 n. 2000-02 1987 1992 1983 1981-91 1986-204-08 1971-79 2001 1977-79 2002 1990-91 1977-79 2002 1990-91 1998-01 1998-01 1993 2001 2001 1991-92 1991-92 1991-92 2001 1991-92 2001 1997-78 2001 1997-78 2001 1997-78 2001 1997-78 2001 1997-78 2001 1997-78 2001 1997-78 2001 1997-79 2001 1997-79 2001 1997-79 2001 1997-79 2001 1997-79 2001 1997-79 2001 1997-79 2001 1997-79 2001 1997-79 2001 1997-79 2001 1997-79 2001 1997-79 2001 1997-79 2001 1997-79 2001 1997-79 2001 1997-79 2001 1997-79 2001 1997-79 2001 1997-79 2001 1997-79 2001 1997-79 2001 1997-79 2001 1997-79 2001 1997-79 2001 1997-79 2001 1997-79 2001 1997-79 2001 1997-79 2001 1997-79 2001 1997-79 2001 1997-79 2001 1997-79 2001 1997-79 2001 1997-79 2001 1997-79 2001 1997-79 2001 1997-79 2001 1997-79 2001 1997-79 2001 1997-79 2001 1997-79 2001 1997-79 2001 1997-79 2001 1997-79 2001 1997-79 2001 1997-79 2001 1997-79 2001 1997-79 2001 1997-79 2001 2001 2001 1997-79 2001 2001 2001 2001 2001 2001 2001 200
 99/54 Wilson, Antonio, LB, TX A&M-Comi 99/54 Wilson, Antonio, LB, TX A&M-Comi 27 Wilson, Partt, RB, Illinois 24 Wilson, David, S, California 24 Wilson, Torm, RB, no college 11 Wilson, Wade, DB, East Yexas St. 45 Winfield, Antoine, CB, Ohio St. 36 Winfrey, Carl, LB, Wisconsin 60 Winston, Roy, LB, LSU 99 Wise, Phil, S, Nebraska-Omaha 79 Wisne, Jerry, T, Notre Dame 60 Winthrow, Cory, C, Washington St. 41 Wolford, James, RB, UNLV 73 Wolfley, Craig, G, Syracuse 33 Womack, Jeff, RB, Memphis St. 25 Wong, Kallee, LB, Stantord 50 Worthen, Shawn, DT, TCU 59 Wright, Fearon, LB, Rhode Island 20 Wright, Kenny, CB, Northwestem St. 31 Wyrds, Telix, S, Drake 20 Wright, Nate, CB, Son Diego St. 97 Wyrms, Ellis, DT, Hsissispipi St. 31 Wyrn, Ray, Ron, T, USC 50 Yates, May, LB, Marshall 41 Young, Rickey, RB, Jackson St. 72 Youso, Frank, T, Minnesota 	1976 n. 2000-02 1987 1992 1983 1981-91 1986 2004-08 2004-08 1997-19 2001 1999-05 2002 1990-91 1997-05 2002 1999-91 1998-01 1997-1998-01 1997-1998-01 1997-1998-01 1997-10 2001 1991-92 1977-78 2008 2001 1997-92 1997-10 1997-10 2008 2001 1997-80 2008 2001 1997-80 2008 2001 1997-80 2008 2001 1997-80 2008 2001 1997-80 2008 2001 1997-80 2008 2001 1997-80 2008 2001 1997-80 2008 2001 1997-80 2008 2001 1997-80 2008 2001 1997-80 2008 2001 1997-90 2008 2001 1997-90 2008 2001 1997-90 2008 2001 1997-90 2008 2001 1997-90 2008 2001 1997-90 2007 1998-01 1997-10 2007 1998-01 1997-10 2007 1998-01 1997-10 2007 1998-01 1997-10 2007 1998-01 1997-10 2007 1998-01 1997-10 2007 1998-01 1997-10 2007 1998-01 1997-10 2007 1998-01 1997-10 2007 1998-01 1997-10 2007 1998-01 1997-10 2007 1998-01 1997-10 2007 1998-01 1997-10 2007 1998-01 1997-10 2007 1998-01 1997-10 2007 1997-10 2007 1997-10 2007 1997-10 2007 1997-10 2007 1997-10 2007 1997-10 2007 1997-10 2007 1997-10 2007 1997-10 2007 1997-10 2007 1997-10 2007 1997-10 2008 2007 1997-10 2008 2007 1997-10 2008 2007 1997-10 2008 2007 1997-10 2008 2007 1997-10 2008 2007 1997-10 2008 2001 1997-10 2008 2001 1997-10 2008 2001 1997-10 2008 2001 1997-10 2008 2001 1997-10 2008 2001 1997-10 2008 2001 1997-10 2008 2001 1997-10 2008 2001 1997-10 2008 2001 1997-10 1997-10 1997-10 1997-10 1997-10 1997-10 1997-10 1997-10 1997-10 1997-10 1997-10 1997-10 1997-10 1997-10 1997-10 1997-10 1997-10 1997-10 1997-10 1997-10 1997-10 1997-10 1997-10 1997-10 1997-10 1997-10 1997-10 1997-10 1997-10 1997-10 1997-10 1997-10 1997-10 1997-10 1997-10 1997-10 1997-10 1997-10 1997-10 1997-10 1997-10 1997-10 1997-10 1997-10 1997-10 1997-10 1997-10 1997-10 1997-10 1997-10 1997-10 1997-10 1997-10 1997-10 1997-10 1997-10 1997-10 1997-10 1997-10 1997-10 1997-10 1997-10 1997-10 1997-10 1997-10 1997-10 1997-10 1997-10 1997-10 1997-10 1997-10 1997-10 1997-10 1997-10 1997-10 1997-10 1997-10 1997-10 1997-10 1997-10 1997-10 1997-10 1997-10 1997-10 1997-10 1997-10 1997-10 1997-10 1997-10 1997-10 1997-10 1997-10 1997-10 1997-10 1997-10 1997
 Börők Wilson, Antonio, LB, TX A&M-Comi 27 Wilson, Brett, RB, Illinois Wilson, David, S, California Wilson, Torm, RB, no college Wilson, Wayne, RB, Shepherd Winfield, Antoline, CB, Ohio SL. Winfley, Carl, LB, Wisconsin Winston, Roy, LB, LSU Winston, Roy, LB, LSU Winston, Cory, C, Washington SL. Winfley, Craig, G, Syracuse Womack, Jeff, RB, Memphils SL. Wond, James, RB, UNLV Wond, James, RB, Memphils SL. Wong, Yang, RB, Yandroff, Stanford Wond, James, RB, Memphils SL. Wond, Killer, LB, Stanford Wond, James, RB, Memphils SL. Wond, Kaller, LB, Stanford Word, Barry, RB, Virginia Word, Barry, RB, Virginia Word, Barry, RB, Virginia Winght, Jeff, S, Mimesota Wright, Jeff, S, Mimesota Wright, Jeff, S, Mimesota Wryms, Ellis, DT, Missispip SL. Wynn, Spergon, QB, SW Texas St. Yyy Y Yakavonis, Ray, DT, E. Stroudsburg Yary, Ron, T, USC Vate, Max, LB, Marshall Young, Jim, RB, Queens Ontario Youso, Frank, T, Minnesota ZZZ Sti Zaunbrecher, Godfrey, C, LSU 	1976 n. 2000-02 1987 1992 1963 1981-91 1986 2004-08 2004-08 1977 1996-26 1977-79 2001 1990-91 1997-05 2002 1990-91 1998-01 1997 1998-01 1997 1998-01 1997 2001 2001 1997-80 2001 2001 1997-80 2003-04 1968-81 2003-04 1968-83 2003-04 1968-83 2003-04 1968-83 2003-04 1968-83 2003-04 1968-83 2003-04 1968-83 2003-04 1968-83 2003-04 1968-83 2003-04 1968-83 2003-04 1968-83 2003-04 1968-83 2003-04 1968-83 2003-04 1968-83 2003-04 1968-83 2003-04 1968-83 2003-04 1968-83 2003-04 1968-83 2003-04 1968-83 2003-04 1968-83 2003-04 1968-83 2003-04 1968-83 2003-04 1968-83 2003-04 2003-04 2003-04 2003-04 2003-04 2003-04 2003-04 2003-04 2003-04 2003-04 2003-04 2003-04 2003-04 2003-04 2003-04 2003-04 2003-04 2003-04 2003-04 2003-04 2003-04 2003-04 2003-04 2003-04 2003-04 2003-04 2003-04 2003-04 2003-04 2003-04 2003-04 2003-04 2003-04 2003-04 2003-04 2003-04 2003-04 2003-04 2003-04 2003-04 2003-04 2003-04 2003-04 2003-04 2003-04 2003-04 2003-04 2003-04 2003-04 2003-04 2003-04 2003-04 2003-04 2003-04 2003-04 2003-04 2003-04 2003-04 2003-04 2003-04 2003-04 2003-04 2003-04 2003-04 2003-04 2003-04 2003-04 2003-04 2003-04 2003-04 2003-04 2003-04 2003-04 2003-04 2003-04 2003-04 2003-04 2003-04 2003-04 2003-04 2003-04 2003-04 2003-04 2003-04 2003-04 2003-04 2003-04 2003-04 2003-04 2003-04 2003-04 2003-04 2003-04 2003-04 2003-04 2003-04 2003-04 2003-04 2003-04 2003-04 2003-04 2003-04 2003-04 2003-04 2003-04 2003-04 2003-04 2003-04 2003-04 2003-04 2003-04 2003-04 2003-04 2003-04 2003-04 2003-04 2003-04 2003-04 2003-04 2003-04 2003-04 2003-04 2003-04 2003-04 2003-04 2003-04 2003-04 2003-04 2003-04 2003-04 2003-04 2003-04 2003-04 2003-04 2003-04 2003-04 2003-04 2003-04 2003-04 2003-04 2003-04 2003-04 2003-04 2003-04 2003-04 2003-04 2003-04 2003-04 2003-04 2003-04 2003-04 2003-04 2003-04 2003-04 2003-04 2003-04 2003-04 2003-04 2003-04 2003-04 2003-04 2003-04 2003-04 2003-04 2003-04 2003-04 2003-04 2003-04 2003-04 2003-04 2003-04 2003-04 2003-04 2003-04 2003-04 2003-04 2003-04 2003-04 2003-04 2003-04 2003-04 2003-04 200-04 2003-04 2003-04 2003-04 2
 99/54 Wilson, Antonio, LB, TX A&M-Comi 99/54 Wilson, Antonio, LB, TX A&M-Comi 27 Wilson, Partt, RB, Illinois 24 Wilson, David, S, California 24 Wilson, Torm, RB, no college 11 Wilson, Wade, DB, East Yexas St. 45 Winfield, Antoine, CB, Ohio St. 36 Winfrey, Carl, LB, Wisconsin 60 Winston, Roy, LB, LSU 99 Wise, Phil, S, Nebraska-Omaha 79 Wisne, Jerry, T, Notre Dame 60 Winthrow, Cory, C, Washington St. 41 Wolford, James, RB, UNLV 73 Wolfley, Craig, G, Syracuse 33 Womack, Jeff, RB, Memphis St. 25 Wong, Kallee, LB, Stantord 50 Worthen, Shawn, DT, TCU 59 Wright, Fearon, LB, Rhode Island 20 Wright, Kenny, CB, Northwestem St. 31 Wyrds, Telix, S, Drake 20 Wright, Nate, CB, Son Diego St. 97 Wyrms, Ellis, DT, Hsissispipi St. 31 Wyrn, Ray, Ron, T, USC 50 Yates, May, LB, Marshall 41 Young, Rickey, RB, Jackson St. 72 Youso, Frank, T, Minnesota 	1976 n. 2000-02 1987 1992 1983 1981-91 1986 2004-08 2004-08 1997-19 2001 1999-05 2002 1990-91 1997-05 2002 1999-91 1998-01 1997-1998-01 1997-1998-01 1997-1998-01 1997-10 2001 1991-92 1977-78 2008 2001 1997-92 1997-10 1997-10 2008 2001 1997-80 2008 2001 1997-80 2008 2001 1997-80 2008 2001 1997-80 2008 2001 1997-80 2008 2001 1997-80 2008 2001 1997-80 2008 2001 1997-80 2008 2001 1997-80 2008 2001 1997-80 2008 2001 1997-80 2008 2001 1997-90 2008 2001 1997-90 2008 2001 1997-90 2008 2001 1997-90 2008 2001 1997-90 2008 2001 1997-90 2007 1998-01 1997-10 2007 1998-01 1997-10 2007 1998-01 1997-10 2007 1998-01 1997-10 2007 1998-01 1997-10 2007 1998-01 1997-10 2007 1998-01 1997-10 2007 1998-01 1997-10 2007 1998-01 1997-10 2007 1998-01 1997-10 2007 1998-01 1997-10 2007 1998-01 1997-10 2007 1998-01 1997-10 2007 1998-01 1997-10 2007 1998-01 1997-10 2007 1997-10 2007 1997-10 2007 1997-10 2007 1997-10 2007 1997-10 2007 1997-10 2007 1997-10 2007 1997-10 2007 1997-10 2007 1997-10 2007 1997-10 2007 1997-10 2008 2007 1997-10 2008 2007 1997-10 2008 2007 1997-10 2008 2007 1997-10 2008 2007 1997-10 2008 2007 1997-10 2008 2001 1997-10 2008 2001 1997-10 2008 2001 1997-10 2008 2001 1997-10 2008 2001 1997-10 2008 2001 1997-10 2008 2001 1997-10 2008 2001 1997-10 2008 2001 1997-10 2008 2001 1997-10 1997-10 1997-10 1997-10 1997-10 1997-10 1997-10 1997-10 1997-10 1997-10 1997-10 1997-10 1997-10 1997-10 1997-10 1997-10 1997-10 1997-10 1997-10 1997-10 1997-10 1997-10 1997-10 1997-10 1997-10 1997-10 1997-10 1997-10 1997-10 1997-10 1997-10 1997-10 1997-10 1997-10 1997-10 1997-10 1997-10 1997-10 1997-10 1997-10 1997-10 1997-10 1997-10 1997-10 1997-10 1997-10 1997-10 1997-10 1997-10 1997-10 1997-10 1997-10 1997-10 1997-10 1997-10 1997-10 1997-10 1997-10 1997-10 1997-10 1997-10 1997-10 1997-10 1997-10 1997-10 1997-10 1997-10 1997-10 1997-10 1997-10 1997-10 1997-10 1997-10 1997-10 1997-10 1997-10 1997-10 1997-10 1997-10 1997-10 1997-10 1997-10 1997-10 1997-10 1997-10 1997-10 1997-10 1997-10 1997-10 1997-10 1997-10 1997-10 1997-10 1997-10 1997-10 1997
 Börők Wilson, Antonio, LB, TX A&M-Comi 27 Wilson, Brett, RB, Illinois Wilson, David, S, California Wilson, Torm, RB, no college Wilson, Wayne, RB, Shepherd Winfield, Antoline, CB, Ohio SL. Winfley, Carl, LB, Wisconsin Winston, Roy, LB, LSU Winston, Roy, LB, LSU Winston, Cory, C, Washington SL. Winfley, Craig, G, Syracuse Womack, Jeff, RB, Memphils SL. Wond, James, RB, UNLV Wond, James, RB, Memphils SL. Wong, Yang, RB, Yandroff, Stanford Wond, James, RB, Memphils SL. Wond, Killer, LB, Stanford Wond, James, RB, Memphils SL. Wond, Kaller, LB, Stanford Word, Barry, RB, Virginia Word, Barry, RB, Virginia Word, Barry, RB, Virginia Winght, Jeff, S, Mimesota Wright, Jeff, S, Mimesota Wright, Jeff, S, Mimesota Wryms, Ellis, DT, Missispip SL. Wynn, Spergon, QB, SW Texas St. Yyy Y Yakavonis, Ray, DT, E. Stroudsburg Yary, Ron, T, USC Vate, Max, LB, Marshall Young, Jim, RB, Queens Ontario Youso, Frank, T, Minnesota ZZZ Sti Zaunbrecher, Godfrey, C, LSU 	1976 n. 2000-02 1987 1992 1983 1981-91 1986 2004-08 2004-08 2004-08 2004-08 2004-08 2001 1997-77 2001 1997-77 1998-01 1977-78 2001 2001 1997-77 1998-01 1997-82 2001 2001 1997-82 1997-17-78
 Börők Wilson, Antonio, LB, TX A&M-Comi 27 Wilson, Brett, RB, Illinois Wilson, David, S, California Wilson, Torm, RB, no college Wilson, Wayne, RB, Shepherd Winfield, Antoline, CB, Ohio SL. Winfley, Carl, LB, Wisconsin Winston, Roy, LB, LSU Winston, Roy, LB, LSU Winston, Cory, C, Washington SL. Winfley, Craig, G, Syracuse Womack, Jeff, RB, Memphils SL. Wond, James, RB, UNLV Wond, James, RB, Memphils SL. Wong, Yang, RB, Yandroff, Stanford Wond, James, RB, Memphils SL. Wond, Killer, LB, Stanford Wond, James, RB, Memphils SL. Wond, Kaller, LB, Stanford Word, Barry, RB, Virginia Word, Barry, RB, Virginia Word, Barry, RB, Virginia Winght, Jeff, S, Mimesota Wright, Jeff, S, Mimesota Wright, Jeff, S, Mimesota Wryms, Ellis, DT, Missispip SL. Wynn, Spergon, QB, SW Texas St. Yyy Y Yakavonis, Ray, DT, E. Stroudsburg Yary, Ron, T, USC Vate, Max, LB, Marshall Young, Jim, RB, Queens Ontario Youso, Frank, T, Minnesota ZZZ Sti Zaunbrecher, Godfrey, C, LSU 	1976 n. 2000-02 1987 1992 1983 1981-91 1986 2004-08 2004-08 2004-08 2004-08 2004-08 2001 1997-77 2001 1997-77 1998-01 1977-78 2001 2001 1997-77 1998-01 1997-82 2001 2001 1997-82 1997-17-78
 Börők Wilson, Antonio, LB, TX A&M-Comi 27 Wilson, Brett, RB, Illinois Wilson, David, S, California Wilson, Torm, RB, no college Wilson, Wayne, RB, Shepherd Winfield, Antoline, CB, Ohio SL. Winfley, Carl, LB, Wisconsin Winston, Roy, LB, LSU Winston, Roy, LB, LSU Winston, Cory, C, Washington SL. Winfley, Craig, G, Syracuse Womack, Jeff, RB, Memphils SL. Wond, James, RB, UNLV Wond, James, RB, Memphils SL. Wong, Yang, RB, Yandroff, Stanford Wond, James, RB, Memphils SL. Wond, Killer, LB, Stanford Wond, James, RB, Memphils SL. Wond, Kaller, LB, Stanford Word, Barry, RB, Virginia Word, Barry, RB, Virginia Word, Barry, RB, Virginia Winght, Jeff, S, Mimesota Wright, Jeff, S, Mimesota Wright, Jeff, S, Mimesota Wryms, Ellis, DT, Missispip SL. Wynn, Spergon, QB, SW Texas St. Yyy Y Yakavonis, Ray, DT, E. Stroudsburg Yary, Ron, T, USC Vate, Max, LB, Marshall Young, Jim, RB, Queens Ontario Youso, Frank, T, Minnesota ZZZ Sti Zaunbrecher, Godfrey, C, LSU 	1976 n. 2000-02 1987 1992 1983 1981-91 1986 2004-08 2004-08 2004-08 2004-08 2004-08 2004-08 2001 1997-77 1998-01 1997-71 1998-01 1997-77 1998-01 1997-77 1999-01 2001 2001 2001 2001 2001 2001 2001 2

VIKINGS ALL-TIME GAMES PLAYED/STARTED

			Regular Season Games
Plaver	Pos.	Years	
Jim Marshall	.DE	.1961-79	Played/Started
Mick Tingelhoff	. C	.1962-78	
Fred Cox	.K	1963-77	
Carl Eller	. DE	.1964-78	
Scott Studwell	.LB	.1977-90	
Ron Yary	.T	.1968-81	
Grady Alderman	.T	.1961-74	
Randall McDaniel	.G	.1988-99	
Rov Winston	.LB	.1962-76	
Tim Irwin	.T	.1981-93	
Cris Carter	.WR	.1990-01	
Bill Brown	.RB	.1962-74	
Fran Tarkenton	.QB	.1961-66, '72	2-78177/171
Carl Lee	.CB	. 1983-93	
Alan Page	.DT	.1967-78	
Matt Blair	.LB	. 1974-85	
Bobby Bryant	.CB	.1968-80	
			9154/142
David Dixon	.G	. 1994-04	
Leo Lewis	.WR	.1981-91	
Dennis Swilley	C	.1977-83, '8	5-87139/101
Steve Riley	.T	. 1974-84	
Gary Larsen	.DT	.1965-74	
Doug Sutherland	.DT	.1971-80	
			1134/83
Karl Kassulke	.s		

o		1070.00	
		1970-80	
Greg Coleman	P	1878-87	
		1982-89, '91-92	
		1961-70	
		1976-86	
		1977-89	
		1979-83, '85-90	
		1980-89	
Nate Wright	CB	1971-80	
Ed McDaniel	LB	1992-01	125/110
Ed White	G	1969-77	
Wes Hamilton	G	1976-85	
Robert Griffith	S	1994-01	
Henry Thomas	DT	1987-94	118/117
Tommy Hannon	S	1977-84	
Moe Williams	RB	1996-00. '02-05	
		1976-83	
		1994-00	
		1984-91	
		1993-98. '01-03	
Ted Brown	RR	1979-86	103/73
John Turner	DR	1978-83, '85, '87	103/70
Bandy Holloway	DF	1978-84	103/31
Jeff Christy	C	1993-99	101/92
Bryant McKinnie	T	2002-08	100/00
		1986-92	
		1996-02	
		1976-82	
		1995-01	
		1993-00	
		1973-79	
		1973-80	
		1973-79	
Karay Christer	nd	1995-00	
Chris Liwispeld		1995-00	
		1998-05	
Larry BOWIE	U	1962-68 1965-72	
Brenit Novoselsky	IE	1989-94	

VIKINGS ALL-TIME GAMES STARTED BY ROOKIES

Diever		Veer	Assuring	Chauda
Player Gary Zimmerman	POS.	1096		Starts
Todd Steussie	I T	1004	FA (USFL) D1o (10)	16
Dewayne Washington				
Kevin Williams	UD	1994	Dia (10)	10
Anthony Carter	UE	1005	DI (9)	10
Randall McDaniel				
Korey Stringer				
Korey Stringer	I	1990	DID (24)	10
Mick Tingelhoff				
Paul Flatley		1002	FA	
Carl Eller				
Sammy White				
Alfred Anderson	WK	19/0	D2 (04)	
Tim Neuten	KB	1984		
Tim Newton	DI	1985	D0 (104)	
Jackie Wallace				
Chris Doleman				
Chris Hovan				
Michael Bennett				
Henry Thomas				
Everett Lindsay	UL	1993	D5 (133)	
Andrew Jordan	IE	1994	D6 (179)	
Derrick Alexander	DE	1995	Dia (11)	
Kenny Wright				
Rip Hawkins				
Joe Kapp				
Alan Page				
Frank Myers	[1978	FA	
Orlando Thomas		1995	D2a (42)	
Randy Moss				
Eric Kelly				
Nick Rogers	LB	2002	D6 (177)	
Chuck Foreman				
Corey Fuller				
Doug Davis				
Ted Brown				
Brent Boyd				
Nate Burleson				
Erasmus James				
Adrian Peterson				
Marcus McCauley	CB	2007	D3 (72)	9
Fran Tarkenton	QB	1961	D3 (29)	8

Chuck Lamson	S	1962	D4 (43)	8
Lee Calland	CB	1963	È.FÁ	8
Hal Bedsole	TE	1964	D2 (19)	8
Jeff Siemon	LB	1972	D1 (10)	8
Wymon Henderson	CB	1987	FA	8
Marcus Johnson				
Ray Poage				
Bryant McKinnie	. T	2002	D1 (7)	.7
Brian Williams	CB	2002	D4a (105)	7
Nat Dorsey	T	2004	D4a (115)	7
Spencer Johnson				
Cedric Griffin	. CB	2006	D2a (48)	.7
Tyrell Johnson				
Gordon Smith				
Jim Vellone				
Ed Marinaro	RB	1972	D2 (50)	6
Matt Blair	LB	1974	D2b (51)	6
Hassan Jones	WR	1986	D5 (120)	6
Brad Edwards	S	1988	D2 (54)	6
Hunter Goodwin				
Jim Kleinsasser	. FB	1999	D2 (44)	. 6
Tyrone Carter	S	2000	. D4b (118)	6
Willie Offord	S	2002	D3 (70)	6
Karl Kassulke				
Keith Millard	DT	1984	D1 (13)	5
Dontarrious Thomas	LB	2004	D2 (48)	5
Brian Robison	. DE	2007	D4 (102)	. 5

BOLD denotes players currently on the roster

VIKINGS ALL-TIME DRAFTS

1961 (Drafted 1st)

- TOMMY MASON (1st overall), RB, Tulane 1
- RIP HAWKINS (15), LB, North Carolina 2
- FRAN TARKENTON (29), QB, Georgia 3.
- CHUCK LAMSON (43), DB, Wyoming 4
- ED SHAROCKMAN (57), DB, Pittsburgh GERALD BURCH (71), WR, Georgia 5.
- 6.
- 8
- ALLEN FERRE (85), WR, Wagner PAUL LINDQUIST (99), T, New Hampshire DAN SHEEHAN (113), T, Tenn-Chattanoga DOUG MAYBERRY (127), RB, Utah JERRY MAYS (141), T, SMU 9
- 10.
- STEVE STONEBREAKER (155), LB, Detroit 12. RAYMOND HAYES (169), RB, Cent. Oklahoma
- 13. 14.
- 15.
- KEN PETERSON (183), T, Utah MIKE MERCER (197), K, Arizona State TED KARPOWICZ (211), RB, Detroit 16.
- 17
- 18
- WILLIE JONES (225), RB, Purdue BOB VOIGHT (239), T, Los Angeles State BILL HILL (253), RB, Presbyterian 19
- 20. MIKE McFARLAND (267), QB, Western Illinois

1962 (Drafted 2nd)

- 1. NO CHOICE, traded to New York for George Shaw. 2. NO CHOICE, traded, along with 11th rounder, to Cleveland for Jim Prestel, Jim Marshall, Dick Grecni, Jamie Caleb, Billy Gault and Paul Dickson.
- BILL MILLER (30), WR, Miami
 ROY WINSTON (45), LB, LSU
- NO CHOICE, traded to New York for Mel Triplett, Bob 5
- Schnelker, and B. Schmidt. LARRY BOWIE (73), G, Purdue 6
- NO CHOICE, traded to Philadelphia in Jerry Reichow 7 trade.
- PAUL WHITE (101), RB, Buffalo 8
- PAUL WHITE (101), np, burnard
 MARSHALL SHIRK (114), T, UCLA
 NO CHOICE, traded to Cleveland for Bob Denton.
 NO CHOICE, traded to Cleveland along with 2nd
- rounder in 1962
- GARY FALLON (157), RB, Syracuse
 ROGER VAN CLEEF (170), T, SW Oklahoma

- PAT RUSS (185), T, Purdue
 LARRY GUILFORD (198), RB, Pacific
- JOHN CONTOULIS (213), T, Connecticut RON STALEY (226), WR, Wisconsin 16
- 17
- JUNIOR HAWTHORNE (241), T, Kentucky TOMMY MINTER (254), RB, Baylor 18
- 19
- 20 TERRY CAGAANEN (269), RB, Utah State

1963 (Drafted 3rd)

- 1 JIM DUNAWAY (3), DT, Mississippi State
- 2 BOBBY BELL (16), LB, Minnesota
- 3. RAY POAGE (31), WR, Texas
- 4. PAUL FLATLEY (44), WR, Northwestern
- 5 GARY KALTENBACH (59), G. Pittsburgh 6 NO CHOICE, traded to Cleveland for T. Franckhauser,
- F. Cox, C. Ferguson and E. Linden.
- 7 NO CHOICE, traded to New York for Jim Leo.
- JIM O'MAHONEY (100), LB, Miami 8
- BOB HOOVER (115), RB, Florida q
- 10 TERRY KOSENS (128), RB, Hofstra
- JOHN CAMPBELL (143), LB, Minnesota 11.
- JOHN SKLOPAN (156), RB, Southern Miss
- DAVE O'BRIEN (171), G, Boston College 13.
- RALPH FERRISI (184), RB, So. Conn. St. 14
- 15
- JOHN MURIO (199), WR, Whitworth REX MIRICH (212), T, Arizona. St.-Flagstaff 16
- TOM MUNSEY (227), RB, Concordia TOM McINTYRE (240), T, St. John's 18
- FRANK HORVATH (255), RB, Youngstown 19
- MAILON KENT (268), QB, Auburn 20

1964 (Drafted 6th)

- 1
- 2.
- 3.
- CARL ELLER (6), DE, Minnesota HAL BEDSOLE (19), TE, USC GEORGE ROSE (34), DB, Auburn (A) NO CHOICE, traded to Chicago for Bill Brown. 4.
- 4. (B) TOM KEATING (53), T, Michigan, from N.Y. Giants
- as part of Hugh McElhenny trade.
- JOHN KIRBY (62), LB, Nebraska BOB LACEY (75), WR, North Carolina 5.
- 6.
- WES BRYANT (90), T, Arkansas
- 8. BILL McWATTERS (103), RB, North Texas St.
- DARRELL LESTER (118), RB, McNeese 9.
- NO CHOICE, traded to L.A. Rams for Tom Wilson. 10.
- H.O. ESTES (146), G, East Central Okla. 11. WALTER SANDS (159), WR, Texas 12.
- 13. RUSS VOLLMER (174), DB, Memphis St
- TOM MICHEL (187), RB, East Carolina 14.
- MONTE KIFFIN (202), T, Nebraska 15.

- CARLTON OATES (215), DE, Florida A&M 17 JERRY McCLURG (230), DE, Colorado
- 18. CARL ROBINSON (243), DT, Prairie View
- 19. DICK SCHOTT (258), DE, Louisville
- 20. MILT SUNDE (271), G, Minnesota

1965 (Drafted 8th)

- 1. JACK SNOW (8), WR, Notre Dame
- 2. (A) ARCHIE SUTTON (15), T. Illinois, from N.Y. Giants as part of the Hugh McElhenny trade.

16. GENE BEARD (400), DB, Virginia Union

as part of Tarkenton trade.

Dallas for Lance Rentzel.

1968 (Drafted 6th)

C110770

Breitenstein

7

9.

10.

11.

16

17

2

2

3

5

5

13

14.

15

16

1.

2

3

Δ

5

6.

7.

8

9

10.

11.

12.

14

15

16

1.

2

5.

6.

9

10.

1971 (Drafted 24th)

Snead trade.

1970 (Drafted 25th)

17. DICK WAGONER (427), DB, Bowling Green

2. CHARLIE WEST (33), DB, Texas-El Paso

MIKE FREEMAN (89), DB, Fresno State

NO CHOICE, traded to Washington for Bob

BOB GOODRIDGE (144), WR, Vanderbilt

(B) LENNY SNOW (171), RB, Georgia Tech

HÁNK URBANOWICZ (198), DT, Miami

MIKE DONOHUE (225), TE, San Francisco

from Atlanta for Ron VanderKelen.

TOM SAKAL (250), DB, Minnesota

12. HOWIE SMALL (308), C, Rhode Island

DICK WHEREY (333), WR, Northern St.
 DICK WHEREY (333), WR, Northern St.
 DON EVANS (360), T, Arkansas AM&N
 JIM HAYNIE (387), QB, West Chester St.

LARRY KUHARICH (414), DB, Boston Coll.

(B) BILL HULL (445), G, Tennessee Tech, Choice

NO CHOICE, traded to New Orleans for Gary Cuozzo.
 (A) ED WHITE (39), G, California. Choice from N.Y.

Giants as a part of Tarkenton trade. (B) VOLLY MURPHY (43), WR, UTEP NO CHOICE, traded to Philadelphia for Phil King.

(A) JIM BARNES (106), G, Arkansas. Choice from Atlanta for Ron VanderKelen.

(B) MIKE O'SHEA (112), WR, Utah State. Choice from

NO CHOICE, traded to Washington along with Marlin

NO CHOICE, traded to Detroit for 17th choice in 1968.

NO CHOICE, traded to New Orleans for Kent Kramer.

NO CHOICE, traded to Pittsburgh for Tony Jeter.

4. MIKE McCAFFREY (95), LB, California

Pittsburgh for Bobby Walden.

McKeever for Paul Krause.

12. NOEL JENKE (303), LB, Minnesota

C) CORNY DAVIS (121), RB, Kansas St.
 MARION BATES (148), DB, Tex. Southern

HARRISON WOOD (199), WR, Washington
 TOM FINK (225), G, Minnesota
 TOM McCAULEY (253), WR, Wisconsin
 BRIAN DOWLING (277), OB, Yale

JIM MOYLAN (329), DT. Texas Tech

TOMMY HEAD (355), C. S.W. Texas St.

EUGENE MOSLEY (381), TE, Jackson St.

17. WENDELL HOUSLEY (433), DB. Texas A&M

JOHN WARD (25), T, Oklahoma State

BILL CAPPLEMAN (51), QB, Florida St

CHUCK BURGOON (77), LB, North Park

GREG JONES (129), RB, UCLA

HAP FARBER (181), LB, Mississippi

GEORGE MORROW (233), DE, Mississippi

STU VOIGT (260), TE, Wisconsin GODFREY ZAUNBRECHER (286), C, LSU

JAMES HOLLAND (311), DB, Jackson St.

ROBERT PEARCE (337), DB, S.F. Austin

TOM SPINKS (363), WR, Louisiana Tech

BENNIE FRANCIS (388), DE, Chadron BRUCE CERONE (417), WR, Emporia St.

HISTORY

17. BRIAN HEALY (441), DB, Michigan

LEO HAYDEN (24), RB, Ohio State

EDDIE HACKETT (76), WR, Alcorn A&M

GENE MACK (180), LB, Texas-El Paso

JOHN FARLEY (208), DE, J.C. Smith

TIM SULLIVAN (232), RB, Iowa

CHRIS MORRIS (258), G, Indiana

11. MIKE WALKER (284), LB, Tulane

VINCE CLEMENTS (102), RB, Connecticut NO CHOICE, Choice traded to Pittsburgh for Kent Nix.

NO CHOICE, traded to Philadelphia as part of Norm

NO CHOICE, traded to Philadelphia for Norm Snead.

MIKE CARROLL (206), G, Missouri

BILL HAAS (279), WR, Omaha

17. (A) BOB LEE (441), QB, Pacific

from Detroit.

1969 (Drafted 17th)

1. (A) RON YARY (1), T. USC, Choice from N.Y. Giants

(B) NO CHOICE, traded to New Orleans for Garv

(A) NO CHOICE, traded to Pittsburgh for Brady Keys.

(B) MIKE McGILL (76), LB, Notre Dame, Choice from

(A) OSCAR REED (167), RB, Colorado State, Choice

- (B) LANCE RENTZEL (23), RB, Oklahoma
- NO CHOICE, traded to Pittsburgh for Bob Ferguson.
- 4 (A) JIM WHALEN (51), WR, Boston Coll.
- 4 (B) JIM HARRIS (55), DT, Utah State, from Cleveland for Mike Bundra.
- NO CHOICE, traded to Detroit for Tom Hall and Bruce Zellmer.
- JIM GRISHAM (79), RB, Oklahoma
- NO CHOICE, traded to Detroit for Mike Bundra and Larry Vargo
- (A) JOHN HANKINSON (100), QB, Minnesota, from San Francisco for Roy Williams.
- (B) JEFF JORDAN (107), DB, Tulsa
- FRANK McCLENDON (120), DT, Alabama
- JERRY SCHWEIGER (135), T, Superior St.

PAUL LABINSKI (219), DT, St. John's

VERAN SMITH (232), LB, Utah State

RICHARD KOTITE (247), WR, Wagner

20. COSMO IACAVAZZI (275), RB, Princeton

1. JERRY SHAY (7), DT, Purdue 2. JIM LINDSEY (27), RB, Arkansas

DON HANSEN (42), LB, Illinois RON ACKS (57), DB, Illinois (A) DOUG DAVIS (72), T, Kentucky

7. BOB MEERS (106), WR, Massachusetts NO CHOICE, traded to Baltimore for the rights to

RON GREEN (134), WR, North Dakota

BOB PETRELLA (181), DB, Tennessee

HOWARD TWILLEY (209), WR, Tulsa

DALE GRECO (270), T. Illinois

1967 (Drafted Alternately 8th and 7th)

round draft choice in 1967

NO CHOICE, traded to LA Rams.

KEN LAST (115), WR, Minnesota

EARL DENNY (61), RB, Missouri ALVIN COLEMAN (87), DB, Tenn. A&I

JUHN BEASLET (197), FL, CalliUTINA, Child Washington, 19, B, Holy Cross
 PETE TATMAN (244), RB, Nebraska
 DP ETR YGSTAD (271), DT, Washington SL.
 FRED CREMER (266), DT, SL. John's
 CHARLES HARDT (232), DB, TUSa
 HARGROVE (348), LB, Howard Payne

JAMES SHEA (375), DB, E. New Mexico

2009 VIKINGS 267 TEAM GUIDE

LARRY MARTIN (195), T. San Diego St.

HUGH WRIGHT (223), RB, Adams State JIM WILLIAMS (237), DB, Arkansas

MONROE BEARD (256), WR. Virginia Union

JESSE STOKES (284), DB, Corpus Christi

Giants as part of the Tarkenton trade.

NO CHOICE, traded to Philadelphia for Billy Ray

1. (A) CLINTON JONES (2), RB, Michigan State, from NY

(B) GENE WASHINGTON (8), WR, Michigan State

(C) ALAN PAGE (15), DT, Notre Dame Choice from

2. BOB GRIM (28), WR, Oregon State. Choice from N.Y.

NO CHOICE, traded to Pittsburgh for Phil King.

BOBBY BRYANT (167), DB, South Carolina NO CHOICE, traded to Pittsburgh for Dave Tobey.

JOHN BEASLEY (197), TE, California, Choice from

L.A. Rams for Hal Bedsole, Tommy Mason and 2nd

NO CHOICE, traded to Detroit for Gary Lowe.

STAN QUINTANA (162), DB, New Mexico

(B) BOB HALL (76), DB, Brown, from Chicago for

(A) WIBER AYLOR (83), T, S.W. Texas St., from N.Y.

(B) NO CHOICE, traded to Detroit for Mike Bundra and

ELLIS JOHNSON (260), RB, SE Louisiana

- JOHN THOMAS (148), WR, USC 11.
- MIKE TILLEMAN (163), DT, Montana 12 13 DAVE OSBORN (176), RB, North Dakota MAX LEETZOW (191), DE, Idaho PHIL MORGAN (204), RB, East Tenn

14 15

16

17

18

19

3

Λ

5

6

6

8 Larry Kramer

g

10.

11.

12

13.

14

15.

16

17

18

19

20

1

1.

2

3

Δ

6.

7.

8

8.

15.

Barnes

Giants

1966 (Drafted 7th)

Palmer Pyle.

Larry Vargo

Giants for Bill Swain.

- 12. REGGIE HOLMES (310), DB, Stout State
- BENNY FRY (336), C, Houston
 JIM GALLAGHER (362), LB, Yale

- JEFF WRIGHT (388), DB, Minnesota
 GREG EDMONDS (413), WR, Penn State
- 17. KEN DUNCAN (439), P, Tulsa

1972 (Drafted 24th)

- 1 (A) JEFF SIEMON (10), LB, Stanford. Choice from New England for Joe Kapp
- 1 (B) NO CHOICE, traded to NY Giants as a part of Tarkenton trade.
- 2 ED MARINARO (50), RB, Cornell
- 3. (A) BART BUETOW (59), T, Minnesota, Choice from Green Bay for the rights to Z. Bratkowski.
- (B) NO CHOICE, traded to Philadelphia as part of the Norm Snead trade.
- 4. NO C HOICE, traded to Denver for AI Denson. NO CHOICE, traded to LA Rams for Ted Provost. 5
- 6. AMOS MARTIN (154), LB, Louisville
- BILL SLATER (181), DE, Western Michigan
- 8. CALVIN DEMERY (206), WR, Arizona St.
- CHARLES GOODRUM (232), G, Florida A&M 9
- 10. WILLIE ALDRIDGE (258), RB, South Carolina St.
- WILLIE McKELTON (284), DB, Southern 11
- 12. BOB BANAUGH (310), DB, Montana St.
- FRANKLIN ROBERTS (336), RB, Alcorn A&M 13
- MARV OWENS (361), RB, San Diego St. 14
- 15 MIKE SIVERT (388), G, East Tennessee St.
- 16. NEIL GRAFF (414), QB, Wisconsin
- 17. DICK SCHMALZ (440), WR, Auburn

1973 (Drafted Alternately 12th, 13th, 14th)

- 1. CHUCK FOREMAN (12), RB, Miami (A) JACKIE WALLACE (34), DB, Arizona, Choice from 2.
- St. Louis in John Gilliam for Gary Cuozzo trade. (B) NO CHOICE, Traded to NY Giants as a part of 2
- Tarkenton trade. JIM LASH (65), WR, Northwestern 3.
- (A) MIKE WELLS (80), QB, Illinois, Choice from 4.
- Philadelphia in Bill Cappleman trade. 4. (B) NO CHOICE, traded to Kansas City for Mike Fischeid
- 5. BRENT McCLANAHAN (118), RB, Arizona St.
- (A) DOUG KINGSRITER (139), TE, Minnesota, Choice 6.
- from New Orleans along with 1974 4th choice for Bob Brown. (B) FRED ABBOTT (143), LB, Florida 6.
- JOSH BROWN (168), RB, S.W. Texas St.
- 8.
- CRAIG DARLING (196), T, Iowa LARRY DIBBLES (221), DE, New Mexico (A) RANDY LEE (236), P, Tulane, Choice from 10. Philadelphia for Bill Cody.
- 10. (B) DAVE MASON (246), DB, Nebraska
- GEARY MURDOCK (274), T, Iowa State 11. 12.
- ALAN SPENCER (299), WR, Pittsburg St. 13
- RON JUST (324), G, Minot State
- 14. EDDIE BISHOP (352), DB, Southern
- 15. TONY CHANDLER (377), RB, Missouri Valley
- 16. LARRY SMILEY (402), DE, Texas Southern
- 17. DAVE WINFIELD (429), TE, Minnesota

1974 (Drafted 25th)

- 1. (A) FRED MCNEILL (17), LB, UCLA, Choice from Atlanta along with Bob Berry for Bob Lee and Lonnie Warwick
- (B) STEVE RILEY (25), T, USC (A) JOHN HOLLAND (29), WR, Tennessee State. 2 Choice from San Diego along with 3rd choice for C. Jones and C. Gersbach.
- (B) MATT BLAIR (51), LB, Iowa State 2
- (A) STEVE CRAIG (64), TE, Northwestern. Choice 3
- from San Diego 3.
- 4
- (A) MIKE TOWNSEND (86), DB, Notre Dame. Choice from New Orleans as part of Bob Brown trade. (B) NO CHOICE, traded to Cincinnati for Steve Lawson. Δ
- (A) JAMES FERGUSON (120), DB, Stanford, Choice 5.
- from Denver along with Rod Sherman for Gene Washington.
- (B) NO CHOICE. Choice from Los Angeles for Charles 5. Stukes. Choice traded to Philadelphia for Ron Porter. 5. (C) Choice traded to Baltimore for Charles Stukes in
- 6. MARK KELLAR (155), RB, No. Illinois FRED TABRON (181), RB, S.W. Missouri 7
- BERL SIMMONS (207), K, TCU 8
- SAM McCULLUM (232), WR, Montana St.
 BARRY REED (259), RB, Peru State
- 10.
- 11. DAVID BOONE (285), DE, E. Michigan
- 12. RANDY POLTL (311), DB, Stanford
- 13. GARY KELLER (337), DT, Utah

- ALAN DIXON (363), RB, Harding
 KURT WACHTLER (389), DT, St. John's
 JOHN GOEBEL (415), RB, St. Thomas
- 17. EARL GARRETT (441), DB, Boston State

1975 (Drafted 25th)

- 1 MARK MULLANEY (25), DE, Colorado St.
- ART RILEY (52), DT, USC
- 3 NO CHOICE, traded to New Orleans for Andy Maurer
- 4 (A) HAROLD HENSON (89), RB, Ohio St. Choice from Detroit for Charlie West.

1980 (Drafted Alternately 9th, 10th, 11th)

1. DOUG MARTIN (9), DT, Washington

rounder in 1980.

rounder in 1980.

Steve Niehaus,

Orleans in Steve Riley trade

Orleans in Steve Riley trade

4. DENNIS JOHNSON (92), LB, USC

(A) WILLIE TEAL (30), CB, LSU, Choice from San

(A) NO CHOICE, traded to San Francisco for 2nd

(B) BRENT BOYD (68), G/C, UCLA, Choice from New

Francisco for 2nd and 3rd choice in 1980. (B) NO CHOICE, traded to San Francisco for 2nd

5. (A) DOUG PASCHAL (121), RB, North Carolina

HENRY JOHNSON (174), LB, Georgia Tech

DENNIS MOSLEY (232), RB/WR, Iowa

10. KEN BROWN (258), WR/RS, Nebraska

12. THOMAS LANE (315), S. Florida A&M

1981 (Drafted Alternately 18th, 17th, 16th)

from Baltimore for 1st choice in 1981.

JOHN SWAIN (101), DB, Miami (Fla.)

5th round choice in 1981

from Baltimore.

Baltimore

trade.

11. SAM HARRELL (288), RB, East Carolina

(B) PAUL JONES (122), RB, California, from New

RAY YAKAVONIS (148), DE, East Stroudsburg St.

NO CHOICE, traded along with Carl Eller to Seattle for

NO CHOICE, traded to Baltimore for two 2nd and a

(A) MARDYE McDOLE (39), WR, Mississippi, Choice

(B) ROBIN SENDLEIN (45), LB, Texas (C) JARVIS REDWINE (52), RB, Nebraska. Choice

NO CHOICE, to New Orleans in Steve Riley trade. TIM IRWIN (74), T, Tennessee, Choice from New England for Chuck Foreman.

WENDELL RAY (123), DE, Missouri. Choice from

NO CHOICE, traded to New Orleans in Steve Riley

NO CHOICE, traded to Miami for Jim Langer.

WADE WILSON (210), QB/P, East Texas St.

NO CHOICE, traded to Seattle for Nick Bebout.

DON SHAVER (184), RB, Kutztown St.

JAMES MURPHY (266), WR, Utah State

11. WILLIAM STEPHANOS (293), T, Boston Coll.

12. BRIAN WILLIAMS (320), TE, Southern

1982 (Drafted Alternately 7, 11, 10, 9, 8, 7)

DARRIN NELSON (7), RB, Stanford TERRY TAUSCH (39), T, Texas

JIM FAHNHORST (92), LB, Minnesota

NO CHOICE, traded to Miami for Langer.

GREG STORR (147), LB, Boston College

BRYAN HOWARD (233), S, Tennessee St,

STEVE JORDAN (179), TE, Brown

KIRK HARMON (206), LB, Pacific

10. GERALD LUCEAR (260), WR, Temple

11. CURTIS ROUSE (286), G, Chattanooga

12. HOBSON MILNER (318), RB, Cincinnati

1983 (Drafted Alternately 19, 18, 17, 16, 15)

3. WALKER LEE ASHLEY (73), LB, Penn St.

MARK RUSH (100), RB, Miami (Fla.)

MARK STEWART (127), LB, Washington

MIKE JONES (159), WR, Tennessee St.

(A) MELVIN BROWN (255), DB, Mississippi, Choice from L.A. Rams for Ron Yary. (B) WALTER TATE (266), C, Tennessee St.

NO CHOICE, traded to Houston for Archie Manning.

NO CHOICE, traded to Houston for Dave Casper.

ALLEN RICE (140), RB, Baylor, Choice from L.A.

(B) LOYD LEWIS (196), G, Texas A & I, Choice from

NO CHOICE, traded to LA Raiders for 5th, 7th, and

NORRIS BROWN (213), TE, Georgia

BRIAN BUTCHER (298), G, Clemson

12. MAURICE TURNER (325), RB, Utah St,

1984 (Drafted Alternately 13, 12, 11, 15, 14)

3. ALFRED ANDERSON (67), RB, Baylor

11th choices in 1984

1. KEITH MILLARD (13), DE, Washington St

6. DWIGHT COLLINS (154), WR, Pittsburgh

7. (A) JOHN HAINES (180), DT, Texas

ROD ACHTER (239), WR, Toledo

CARL LEE (186), DB, Marshall

NO CHOICE, traded to Philadelphia for Charlie

JOEY BROWNER (19), DB, USC

NO CHOICE, traded to New Orleans for Tony

2

8

1.

2.

2.

2.

3

Δ

5.

6

8.

9

10.

1.

2.

3

5

7.

8

9.

1

2

5

6

7

8.

g

2

4

5

Rams

A Baiders

Johnson

Galbreath.

- (B) BRUCE ADAMS (103), WR, Kansas 5
- ROBERT MILLER (129), RB, Kansas 6. BUBBA BROUSSARD (155), LB, Houston
- HENRY GREENE (181), RB, Southern
- 8. JOE HOLLIMON (207), DB, Arkansas St.
- JOHN PASSANANTI (233), G, W. Illinois
- 10. NEIL CLABO (258), P, Tennessee
- IKE SPENCER (285), RB, Utah 11.
- 12. AUTRY BEAMON (311), DB, East Texas St.
- 13. MIKE HURD (336), WR, Michigan State
- MIKE STRICKLAND (363), RB, E. Michigan 14.
- OLLIE BAKKEN (388), LB, Minnesota 15
- TOM GOEDJEN (414), K, Iowa State 16
- 17 ADOLPH BELLIZEARE (441), RB, Penn St.

1976 (Drafted Alternately 25th and 26th)

- 1. JAMES WHITE (25), DT, Oklahoma State
- SAMMY WHITE (54), WR, Grambling 2.
- 3.
- 4.
- WES HAMILTON (85), G, Tulsa LEONARD WILLIS (118), WR, Ohio State (A) STEVE WAGNER (133), DB, Wisconsin. Choice from Atlanta for Oscar Reed.
- (B) KEITH BARNETTE (150), RB, Boston Coll. TERRY EGERDAHL (180), WR/DB, Minnesota-Duluth 6.
- LARRY BRUNE (206), DB, Rice 7.
- NO CHOICE, traded to New England along with 6th 8.

10.

11.

12.

13.

14.

15.

16.

17.

1.

2.

3.

4.

5

6.

8

9.

10.

11

12

3

á.

6

8.

11.

12

1.

2.

4.

6.

9

10.

Forfeited

1977 (Drafted 27th)

choice in 1977 for Doug Dumler. ISAAC HAGINS (262), WR/RS, Southern BILL SALMON (289), QB, Northern Iowa 9 STEVE KRACHER (318), RB, Montana St.

ROBERT SPARKS (345), DB, San Francisco St. GARY PAULSON (372), DE, Colorado St. JEFF STAPLETON (401), T, Purdue

RON GROCE (428), RB, Macalester

TOMMY KRAMER (27), QB, Rice

Lurtsema for Ahmad Rashad.

CLINT STROZIER (222), S, USC

DAN BEAVER (278), K, Illinois

SCOTT STUDWELL (250), LB, Illinois

KEITH HERTWIG (306), WR, Arizona

JIM KELLEHER (335), RB, Colorado

1978 (Drafted Alternately 21, 20, 24, 23, 22)

1. RANDY HOLLOWAY (21), DE, Pittsburgh

WHIP WALTON (75), LB, San Diego St. JIM HOUGH (100), C, Utah State

NO CHOICE, traded to the NY Giants for Bob Tucker.

NO CHOICE, traded to San Francisco for Nate Allen. NO CHOICE, traded to Philadelphia for Bill Bradley.

MIKE WOOD (204), K, S.E. Missouri. Choice from

NO CHOICE, traded to NY Jets for Phil Wise in 1977.

Seattle for Amos Martin and Autry Beamon.

MIKE DEUTSCH (240), P, Colorado St. HUGHIE SHAW (272), RB, Texas A&I

RON HARRIS (299), RB, Colorado St.

JEFF MORROW (326), T. Minnesota

TED BROWN (16), RB, North Carolina St.

JOE SENSER (152), TE, West Chester St. BOB WINKEL (181), DT, Kentucky

BILLY DIGGS (236), WR, Winston-Salem NO CHOICE, traded to NY Jets for Phil Wise.

NO CHOICE, traded to Baltimore for Frank Myers.

2009 VIKINGS 268 TEAM GUIDE

DAVE HUFFMAN (43), C, Notre Dame

STEVE DILS (97), QB, Stanford JERRY METER (129), LB, Michigan

11. BRIAN NELSON (291), WR, Texas Tech

12. DAVID STEPHENS (317), LB, Kentucky

1979 (Drafted Alternately 16th and 17th)

JOHN TURNER (48), CB, Miami

DENNIS SWILLEY (55), G, Texas A&M TOM HANNON (83), S, Michigan State

KEN MOORE (138), TE, Northern Illinois

NO CHOICE, traded to Seattle along with Bob

NO CHOICE, traded to New England for Doug Dumler.

NO CHOICE, traded to Cincinnati for Orlando Nelson.

RANDY HICKEL (457), DB, Montana St

DICK LUKOWSKI (484), DT, West Virginia

- 8. PAUL SVERCHECK (208), DT, Cal Poly-SLO
- KEITH KIDD (235), WR, Arkansas
 JAMES SPENCER (268), LB, Oklahoma St.
- (A) EDGAR PICKETT (295), LB, Clemson 11
- (B) LAWRENCE THOMPSON (308), WR, Miami (Fla.), 11 Choice from LA Raiders.
- 12. MIKE A. JONES (321), RB, No. Carolina A&T

1985 (Drafted Alternately 2nd, 3rd)

- (A) NO CHOICE, traded to Atlanta for 1st and 3rd choice in 1985
- (B) CHRIS DOLEMAN (4), LB, Pittsburgh. Choice from Atlanta
- 2. ISSIAC HOLT (30), CB, Alcorn St.
- (A) KIRK LOWDERMILK (59), C, Ohio St. 3.
- 3 (B) TIM MEAMBER (60), LB, Washington. Choice from Atlanta 3
- (C) TIM LONG (66), T, Memphis State, Choice from San Diego for John Turner.
- (A) GEORGE "Buster" RHYMES (85), WR, Oklahoma 4 4 (B) KYLE MORRELL (106), S, BYU, Choice from LA Rams for Steve Dils.
- 5. MARK MacDONALD (115), G, Boston Coll.
- (A) STEVE BONO (142), QB, UCLA
 (B) TIM NEWTON (164), NT, Florida. Choice from L.A. Raiders for Brad Van Pelt.
- 7 NO CHOICE, traded to Green Bay for Jan Stenerud.
- NIKITA BLAIR (198), LB, Texas El Paso 8
- JAIME COVINGTON (227), RB, Syracuse ۵
- 10 JUAN JOHNSON (254), WR, Langston
- 11 TIM WILLIAMS (283), DB, North Carolina A&T
- 12. BYRON JONES (310), DT, Tulsa

1986 (Drafted Alternately 9, 8, 7, 11, 10)

- 1 (A) GERALD ROBINSON (14), DE, Auburn. Choice from San Diego
- (B) NO CHOICE, traded to San Diego for San Diego's 1 1st and 3rd choice in 1986.
- 2. (A) NO CHOICE, traded to N.Y. Giants for Gary **Zimmerman**
- 2 (B) NO CHOICE, traded to Miami for Anthony Carter. (C) Choice from L.A. Raiders for Brad Van Pelt trade 2.
- to NY Giants for Gary Zimmerman. 3 NO CHOICE, traded to San Diego.
- JOE PHILLIPS (93), DT, SMU 4.
- 5. HASSAN JONES (120), WR, Florida St.
- THOMAS ROOKS (147), RB, Illinois 6.
- CARL HILTON (179), TE, Houston
- 8 GARY SCHIPPANG (206), T, West Chester St.
- MIKE SLATON (232), DB, South Dakota 9
- JOE CORMIER (259), TE/WR, USC 10.
- JOHN ARMSTRONG (286), WR, Richmond 11.
- 12. JESSE SOLOMON (318), LB, Florida St.

1987 (Drafted 16th)

- 1. (A) D.J. DOZIER (14), RB, Penn State. Choice from Miami for 1st and 5th choices in 1987.
- (B) NO CHOICE, traded to Miami.
- RAY BERRY (44), LB, Baylor 2.
- 3. HENRY THOMAS (72), NT, LSU
- REGGIE RUTLAND (100), S, Georgia Tech 4
- 5 NO CHOICE, traded to Miami,
- 6. GREG RICHARDSON (156), WR/KR, Alabama
- 7 NO CHOICE, traded to Seattle for John Harris.
- RICK FENNEY (211), RB, Washington 8
- LEONARD JONES (239), S, Texas Tech Q
- 10
- ROBERT RILEY (267), T Indiana BRENT PEASE (295), QB, Montana
- 12. KEITH WILLIAMS (323), DT, Florida

1988 (Drafted Alternately 19, 15, 16, 17, 18)

- 1. RANDALL McDANIEL (19), G, Arizona St. (A) NO CHOICE, to Denver for Denver's 2nd, 4th, and 2. 6th choices in 1988.
- 2. (B) BRAD EDWARDS (54), S. South Carolina, Choice from Denver.
- AL NOGA (71), DT, Hawaii 3
- (A) NO CHOICE, to New England along with 11th 4
- choice in Rich Gannon trade. (B) TODD KALIS (108), G. Arizona State, Choice from 4.
- Denver.
- 5. DARRELL FULLINGTON (124), S, Miami
- (A) NO CHOICE, traded to Miami for Greg Koch. 6
- (B) DERRICK WHITE (164), CB, Oklahoma. Choice 6 from Denver
- 7 BRAD BECKMAN (183), TE, Neb.-Omaha
- JOE CAIN (210), LB, Oregon Tech PAUL McGOWAN (237), LB, Florida State 8
- 0
- 10. BRIAN HABIB (264), DT, Washington
- 11 NORMAN FLOYD (296), S, South Carolina. Choice from New England for 9th rounder in 1989.
- 11. NO CHOICE, traded to New England in

- Rich Gannon trade
- 12. NO CHOICE, traded to NY Giants.

1989 (Drafted 24th)

- NO CHOICE, traded to Pittsburgh for Mike 1 Merriweather.
- 2 DAVID BRAXTON (52), LB, Wake Forest
- JOHN HUNTER (80), T, BYU Á.
- DARRYL INGRAM (108), TE, California 5 Exercised in 1988 Supplemental Draft for Ryan Bethea, WR, South Carolina.

7. GINO TORRETTA (192), QB, Miami

1994 (Drafted Alternately 19, 18, 17, 16, 20)

(B) TODD STEUSSIE (19), T, California

from Atlanta in Chris Doleman trade. (B) NO CHOICE. Compensation choice to Atlanta in

Chris Doleman trade.

choices in 1994.

2.

4

6

1

2.

4.

4.

5.

6

7.

1

2.

3

Δ

4

5.

5

6.

1

2

3

Â.

5

6.

7.

3

7

Selection.

draft picks.

draft picks

trade

trade

trade.

Henderson

8. NO CHOICE, traded to San Francisco for Keith

1. (A) DEWAYNE WASHINGTON (18), CB, North Carolina

St. Choice from Denver in Gary Zimmerman trade.

(A) DAVID PALMER (40), WR/RB, Alabama. Choice

(C) NO CHOICE. To LA Raiders for 2nd and 4th

from L.A. Raiders in exchange of draft picks.

4. (A) NO CHOICE. To Houston in Warren Moon

5. (A) SHELLY HAMMONDS (134), CB, Penn State.

Choice from Washington in Rich Gannon trade.

Choice from Denver in Gary Zimmerman trade.

(B) NO CHOICE. To Kansas City in Barry Word trade. (A) ANDREW JORDAN (179), TE, Western Carolina.

(B) NO CHOICE. To Pittsburgh in Adrian Cooper trade.

(A) DERRICK ALEXANDER (11), DE, Florida State.

1. (B) KOREY STRINGER (24), T, Ohio State 2. (A) ORLANDO THOMAS (42), S, SW Louisiana.

Denver for 4th and 6th choices in 1995.

(B) NO CHOICE, traded to Denver.

(A) NO CHOICE, traded to Denver.

(A) JOSE WHITE (232), DT, Howard

1996 (Drafted Alternately 16, 15, 14, 17)

NY Giants in Vencie Glenn trade.

7. JON MERRILL (223), OL, Duke.

1997 (Drafted Alternately 20, 19, 18, 17, 21)

DWAYNE RUDD (20), LB, Alabama

TORRIAN GRAY (49), S, Virginia Tech

ROBERT TATE (183), WR, Cincinnati

1998 (Drafted Alternately 21, 20, 19, 18, 21)

RAMOS McDONALD (80), DB, New Mexico

(A) CHESTER BURNETT (208), LB, Arizona

(B) TONY DARDEN (225), CB, Texas Tech.

1. (A) DAUNTE CULPEPPER (11), QB, Central Florida.

Choice from Washington in Brad Johnson trade.

1. (B) DIMITRIUS UNDERWOOD (29), DE, Michigan St.

4. KIVUUSAMA MAYS (110), LB, North Carolina

1. RANDY MOSS (21), WR, Marshall

2. KAILEE WONG (51), LB, Stanford

5. KERRY COOKS (144), SS, Iowa 6. MATT BIRK (173), OT, Harvard

Compensatory Selection.

1999 (Drafted 29th)

Compensatory Selection.

STALIN COLINET (78), DE, Boston College ANTONIO BANKS (113), CB, Virginia Tech TONY WILLIAMS (151), DT, Memphis

(A) ARTIE ULMER (220), LB, Valdosta St.

(B) MATTHEW HATCHETTE (235), WR, Langston.

HISTORY

DUANE CLEMONS (16), LB, California

JAMES MANLEY (45), DT, Vanderbilt MOE WILLIAMS (75), RB, Kentucky

(A) HUNTER GOODWIN (97), TE, Texas A&M.

Choice from Arizona in exchange of draft picks.

(B) NO CHOICE. Traded to Arizona in exchange of

(B) NO CHOICE. Traded to Arizona in exchange of

NO CHOICE. Traded to NY Giants in Vencie Glenn

(A) SEAN BOYD (137), S, North Carolina. Choice from

JAMES STEWART (157), RB, Miami

Choice from Denver in Gary Zimmerman trade.

(B) COREY FULLER (55), CB, Florida State NO CHOICE. To Houston in Warren Moon trade.

(A) CHAD MAY (121), QB, Kansas St. Choice from

(B) JOHN SOLOMON (196), LB, Sam Houston State.

(B) JASON FISK (243), DT, Stanford. Compensatory

Choice from NY Giants in Vencie Glenn trade.

Choice from Denver through Atlanta in Chris Doleman

Raiders in exchange of draft picks.

7. PETE BERCICH (211), LB, Notre Dame

1995 (Drafted Alternately 24th, 23rd, 25th)

NO CHOICE. To Pittsburgh in Adrian Cooper trade.

(B) MIKE WELLS (125), DT, Iowa. Choice from LA

(D) FERNANDO SMITH (55), DE, Jackson St, Choice

- JEFF MICKEL (163), T, E. Washington
- BENJI ROLAND (191), NT, Auburn
- 8. ALEX STEWART (219), DE, Cal. State-Fullerton
- NO CHOICE, traded to New England for 11th choice in 1988.
- 10 NO CHOICE, traded to Miami for Greg Koch.
- BRAD BAXTER (303), RB, Alabama State 11.
- (A) SHAWN WOODSON (331), LB, James Madison (B) EVERETT ROSS (335), WR/KR, Ohio State, Choice 12 from LA Raiders for 11th choice in 1990.

1990 (Drafted Alternately 23, 22, 21)

- NO CHOICE, traded to Dallas in Herschel Walker trade. NO CHOICE, traded to Dallas in Herschel Walker trade.
- (A) MIKE JONES (54), TE, Texas A&M, Choice from 3. Dallas in Herschel Walker trade.
- (B) MARION HOBBY (74), DE, Tennessee
- 4.
- ALONZO HAMPTON (104), CB, Pittsburgh (A) REGGIE THORNTON (116), WR, Bowling Green, Choice from San Diego through Dallas in Herschel
- Walker trade.
- (B) CEDRIC SMITH (131), RB Florida 5. NO CHOICE, traded to Dallas in Herschel Walker trade.
- JOHN LEVELIS (188), LB, C.W. Post CRAIG SCHLICHTING (214), DE, Wyoming 8
- TERRY ALLEN (241), RB, Clemson Q
- (A) PAT NEWMAN (249), WR, Utah St., Choice from 10 Dallas in Herschel Walker trade.
- (B) DONALD SMITH (271), CB, Liberty 10. 11. NO CHOICE, traded to LA Raiders for 12th choice in
- 1989 12. RON GOETZ (324), LB, Minnesota

3

3

Δ

6

6.

7.

8

q

10

2

3

á.

5.

6.

7.

8.

9

9

10

1.

2.

3

4.

5.

6.

Raiders

from LA Raiders

1991 (Drafted Alternately 12, 11,10, 9, 8, 7)

Dallas in Herschel Walker trade.

NO CHOICE, traded to L.A. Raiders.

NO CHOICE, traded to Dallas in Herschel Walker trade. (B) JAKE REED (68), WR, Grambling, Choice from

TODD SCOTT (163), S, SW Louisiana, Choice from LA

(B) TRIPP WELBORNE (180), S, Michigan. Choice

2 NO CHOICE, traded to Dallas in Herschel Walker trade. (A) CARLOS JENKINS (65), LB, Michigan St.

RANDY BALDWIN (92), RB, Mississippi CHRIS THOME (119), C/G, Minnesota

(A) SCOTT REAGAN (179), DT, Humboldt

REGGIE JOHNSON (206), DE, Arizona GERALD HUDSON (232), RB, Oklahoma St.

12. DARREN HUGHES (313), WR, Carson-Newman

NO CHOICE, to Dallas in Herschel Walker trade.

NO CHOICE, to Dallas in Herschel Walker trade.

NO CHOICE, to Dallas in Herschel Walker trade.

(A) BRAD JOHNSON (227), QB, Florida St., Choice

ROY BARKER (98), DT, North Carolina

ED McDANIEL (125), LB, Clemson MIKE GADDIS (152), RB, Oklahoma

DAVID WILSON (183), S, California

LUKE FISHER (210), TE, East Carolina

BRAD CULPEPPER (264), DT, Florida

1993 (Drafted Alternately 21,24,23,22,21,20)

ROBERT SMITH (21), RB, Ohio St. OADRY ISMAIL (52), WB, Syracuse

EVERETT LINDSAY (133), T, Mississippi

Seattle in Keith Millard trade. (B) GILBERT BROWN (79), DT, Kansas ASHLEY SHEPPARD (106), LB, Clemson

and Joe Johnson.

(A) JOHN GERAK (57), G, Penn St., Choice from

NO CHOICE, traded to Washington for George Hinkle

2009 VIKINGS 269 TEAM GUIDE

11. CHARLES EVANS (295), RB, Clark

12. JOE RANDOLPH (322), WR, Elon

from Tampa Bay in Jimmy Williams trade.

(B) RONNIE WEST (237), WR, Pittsburg St

ROBERT HARRIS (39), DE, Southern. Choice from

BRADY PIERCE (259), T, Wisconsin

11. IVAN CAESAR (286), LB, Boston College

1992 (Drafted Alternately 13, 12, 15, 14,)

Seattle in Keith Millard trade.

- 2. (A) JIM KLEINSASSER (44), TE, North Dakota. Choice
- from Pittsburgh in exchange of draft picks. (B) NO CHOICE, Traded to Pittsburgh in exchange of draft nicks
- (A) NO CHOICE. Traded to Pittsburgh in exchange of 2 draft nicks
- 3. (B) NO CHOICE. Traded to New England for Jimmy Hitchcock in 1998
- 4. (A) KENNY WRIGHT (120), DB, Northwestern St. Choice from Miami for Hunter Goodwin.
- (B) JAY HUMPHREY (125), T. Texas 4
- (A) NO CHOICE. Traded to Pittsburgh.
- 5 (B) CHRIS JONES (169), LB, Clemson. Compensatory Selection
- 6 (A) TALANCE SAWYER (185), DL, UNLV, Choice from Tampa Bay through Baltimore for Everett Lindsav
- (B) ANTICO DALTON (199), LB, Hampton 6
- 7. NOEL SCARLETT (236), DL. Langston

2000 (Drafted 26th)

- 1. CHRIS HOVAN (26), DT, Boston College (A) FRED ROBBINS (55), DT, Wake Forest. Choice 2 from Washington in Brad Johnson trade.
- (B) MICHAEL BOIREAU (56), DE, Miami (Fla.) 2
- 3 DOUG CHAPMAN (88), RB, Marshall
- (A) ANTONIO WILSON (106), LB, Texas A&M-4 Commerce. Choice from Baltimore for Everett Lindsay.
- 4. (B) TYRONE CARTER (118), DB, Minnesota 5
- (A) NO CHOICE. Traded to Washington in Brad Johnson trade
- 5. (B) TROY WALTERS (165), WR, Stanford
- 6 NO CHOICE. Traded to Baltimore for Everett Lindsay. 7. (A) NO CHOICE. Traded to Cleveland with Stalin
- Colinet for Jerry Ball in 1999. Compensatory Selection.
- 7. (B) MIKE MALÁNO (240), C, San Diego St. Compensatory Selection
- (C) GILES COLE (244), TE, Texas A&M-Kingsville. 7. Compensatory Selection.
- 7. (D) LEWIS KELLY (248), OL, South Carolina St. Compensatory Selection.

2001 (Drafted 27th)

- 1. MICHAEL BENNETT (27), RB, Wisconsin
- WILLIE HOWARD (57), DT, Stanford 2.
- (A) ERIC KELLY (69), CB, Kentucky. Choice from New 3. England in exchange of draft picks.
- (B) NO CHOICE. Traded to New England in exchange of draft picks.
- 4. (A) NO CHOICE. Traded to New England in exchange of draft picks.
- (B) SHAWN WORTHEN (130), DT, TCU.
- (C) CEDRIC JAMES (131), WR, TCU. 4.
- 5. PATRICK CHUKWURAH (157), LB, Wyoming
- CAREY SCOTT (189), CB, Kentucky State
- 7. BRIAN CRAWFORD (225), T, Western Oregon

2002 (Drafted 7th)

- 1. BRYANT McKINNIE (7), T, Miami (Fla.)
- 2. RAONALL SMITH (38), LB, Washington St.
- 3. WILLIE OFFORD (70), DB, South Carolina
- 4. (A) BRIAN WILLIAMS (105), DB, North Carolina State
- Δ (B) ED TA'AMU (132), G, Utah
- 5. NO CHOICE. Traded to Cleveland for Travis Prentice
- and Spergon Wynn. 6. NICK ROGERS (177), LB, Georgia Tech
- 7. CHAD BEASLEY (218), DT, Virginia Tech

2003 (Drafted 7th)

- 1. KEVIN WILLIAMS (9), DT, Oklahoma State
- 2. E.J. HENDERSON (40), LB, Maryland
- 3. NATE BURLESON (71), WR, Nevada-Reno
- 4. ONTERRIO SMITH (105), RB, Oregon
- NO CHOICE. Traded to Cleveland for Everett Lindsay and Stalin Colinet.
- 6 (A) EDDIE JOHNSON (180), P. Idaho State
- (B) MICHAEL NATTIEL (190), LB, Florida. Choice 6 from New Orleans for Todd Bouman.
- 7. KEENAN HOWRY (221), WR, Oregon

2004 (Drafted 19th)

- 1. (A) NO CHOICE. Traded to Miami in exchange of draft nicks
- 1. (B) KENECHI UDEZE (20), DE, USC. Choice from Miami in exchange of draft picks.
- (A) DONTARRIOUS THOMAS (48), LB. Auburn. 2 Choice from New Orleans.
- (B) NO CHOICE. Traded to New Orleans for 2a (A) NO CHOICE. To Baltimore for 2a. 2
- DARRION SCOTT (88), DE, Ohio State, Choice 3 obtained from Baltimore
- 4. (A) NAT DORSEY(115), T, Georgia Tech

4. (B) MEWELDE MOORE (119), RB, Tulane, Choice

2009 (Drafted 22nd)

Rosenfels.

5

PERCY HARVIN (22), WR, Florida

3. ASHER ALLEN (86), CB, Georgia

Choice from Washington.

traded back for 5a.

Philadelphia for Kelly Holcomb.

PHIL LOADHOLT (54), T. Oklahoma

4. NO CHOICE. Traded to Houston for QB Sage

(A) JASPER BRINKLEY (150), LB, South Carolina.

(B) NO CHOICE. Traded to Washington for 5a.

NO CHOICE. Pick from Washington traded to

7. (A) Choice from Washington for Erasmus James

7. (B) JAMARCA SANFORD (231), S. Mississippi

BOLD denotes players who made the Vikings

active roster at some point in their career.

- obtained from Miami in exchange of draft picks. ROD DAVIS (155), LB. Southern Mississippi, Choice obtained from Baltimore
- 6. DEANDRE' EILAND (184), DB, South Carolina
- 7. JEFF DUGAN (220), TE, Marvland

2005 (Drafted 18th)

- (A) TROY WILLIAMSON (7), WR, South Carolina. 1 Choice from Oakland in Randy Moss trade.
- (B) ERASMUS JAMES (18), DE, Wisconsin
- MÁRCUS JOHNSON (49), G, Mississippi 2
- DUSTIN FOX (80), S, Ohio State
- 4. (A) CIATRICK FASON (112), RB, Florida. Choice from Washingon in exchange of picks.
- (B) NO CHOICE. To Washington for 4a. NO CHOICE. Traded to Washington in exchange of draft picks.
- C.J. MOSLEY (191), DT. Missouri 6 (A) ADRIAN WARD (219), CB, Texas-El Paso. Choice
- from Oakland in Randy Moss trade 7. (B) NO CHOICE. Traded to NY Jets in Sam Cowart

trade 2006 (Drafted 17th)

- 1. CHAD GREENWAY (17), LB, Iowa
- (A) CEDRIC GRIFFIN (48), CB, Texas
 (B) RYAN COOK (51), C, New Mexico. Choice from Miami in Daunte Culpepper trade
- (C) TARVARIS JACKSON (64), QB, Alabama State. Choice from Pittsburgh in exchange of picks
- (A) NO CHOICE. Compensatory selection traded to Pittsburgh in exchange of picks
- (B) NO CHOICE. Traded to Pittsburgh in exchange of picks.
- (A) Traded to Philadelphia for 4b and G Artis Hicks. 4. (B) RAY EDWARDS (127), DE, Purdue. Choice from
- Philadelphia in exchange of draft picks. 5. GREG BLUE (149), S, Georgia
- NO CHOICE. Traded to Philadelphia for Artis Hicks NO CHOICE. Traded to San Diego for G Toniu Fonoti.

2007 (Drafted 7th)

- 1. ADRIAN PETERSON (7), RB, Oklahoma
- (A) NO CHOICE. Pick to Atlanta for 2b and Denver Broncos 4
- (B) SIDNEY RICE (44), WR, South Carolina. Choice from Atlanta in exchange of draft picks. MARCUS McCAULEY (72), CB, Fresno State
- (A) BRIAN ROBISON (102), DE, Texas. Choice from 4. Tampa Bay in exchange of draft picks
- (B) NO CHOICE. Traded to Tampa Bay for 4a.
- (C) NO CHOICE. Pick from Denver traded back to Δ Denver for 3 choices in 2008.
- AUNDRAE ALLISON (146), WR, East Carolina. 5
- (A) RUFUS ALEXANDER (176), LB, Oklahoma. Choice 6. from Denver in exchange of draft picks
- (B) NO CHOICE. Traded to Tampa Bay for 4a.
- (A) TYLER THIGPEN (217), QB, Coastal Carolina.
- (B) CHANDLER WILLIAMS (233), WR, Florida International. Choice from Denver in exchange of draft nicks

2008 (Drafted 17th)

3

3

4

5

6

6

Àllen

Àllen

draft picks

and 6b.

1. NO CHOICE. Traded to Kansas City for DE Jared Allen. 2 (A) TYRELL JOHNSON (43), S, Arkansas State.

(B) NO CHOICE. Traded to Kansas City for DE Jared

NO CHOICE. Traded to Philadelphia in exchange of

5. (A) JOHN DAVID BOOTY (137), QB, USC. Choice from

(C) LETROY GUION (152), DT. Florida State, Choice

Green Bay in exchange of draft picks.

(B) NO CHOICE. Traded to Green Bay for 5a

from Philadelphia in exchange of draft picks. (A) NO CHOICE. Traded to Kansas City for Jared Allen

6. (B) JOHN SULLIVAN (187), C, Notre Dame. Choice

(C) JAYMAR JOHNSON (193), WR, Jackson State.

Choice from Jacksonville in Troy Williamson trade.

from Kansas City in exchange of draft picks

(A) Pick from St. Louis traded to Green Bay in

2009 VIKINGS 270 TEAM GUIDE

7. (B) NO CHOICE. Traded to N.Y. Jets in Brooks

exchange of draft picks.

Bollinger trade.

Choice from Carolina in exchange of draft picks. (B) NO CHOICE. Traded to Philadelphia for 2a, 5c. (A) NO CHOICE. Traded to Kansas City for DE Jared

PRO FOOTBALL HALL OF FAME ENSHRINEES





RANDALL McDANIEL

Guard..6' 3" 287 lbs...Arizona State...14 seasons: Minnesota Vikings (1988-99), Tampa Bay Buccaneers (2000-01)...Started 12 consecutive Pro Bowls (1989-2000), setting an NFL record...Started 202 consecutive games in his career...Blocked for five 1,000-yard rushers in his career and four 3,000-yard passers...Earned spot on Pro Football Hall of Fame's Team of the Decade for the 1990s...His 190 games played as a Viking is tied for 7th in team history with offensive tackle Grady Alderman...Selected with the 19th overall pick in the 1988 NFL Draft...Born December 19, 1964, in Phoenix, AZ...Inducted into the Vikings Ring of Honor on December 17, 2006...Inducted in August 8, 2009...Presented by 0.K. Fulton...Other induction class members: Bob Hayes, Bruce Smith, Derrick Thomas, Ralph Wilson Jr. and Rod Woodson.

GARY ZIMMERMAN

Tackle...6' 6" 294 lbs...Oregon...14 seasons: LA Express (1984-85), Minnesota Vikings (1986-92), Denver Broncos (1993-97)...Played and started 108 games for the Vikings...Played in 184 career NFL games...Aamed All-Pro 8 times, including 3 with Minnesota in 1988, '89 and '92...Selected to 7 Pro Bowls, including 1987-89, '92 with the Vikings...Originally selected in the 1st round of the 1984 Supplemental Draft by NY Giants and in 1984 USFL Draft by LA Express where he spent 1984 and '85 seasons... Vikings acquired his rights via trade with NY Giants in 1986...Helped Vikings to 1987 NFC Championship game...Traded to Denver in 1993 preseason...Won Super Bowl XXXII with Denver...Named to NFL All-Decade teams for 1980s and 1990s...Born December 13, 1961, in Fullerton, CA...Inducted August 2, 2008...Presented by Pat Bowlen...Other induction class members: Fred Dean, Darrell Green, Art Monk, Emmitt Thomas, Andre Tippett.





CARL ELLER

Defensive End...6' 5" 250 lbs...Minnesota...16 seasons: Minnesota Vikings (1964-1978), Seattle Seahawks (1979)...Played in 209 and started 201 games as a Viking, joining Jim Marshall and Mick Tingelhoff as the only players in team history to start 200+ games...Played in 225 career NFL games...Named All-Pro 5 times, including 4 straight from 1968-71...Played in 6 Pro Bowls, 1968-71, 73-4... Started at left defensive end in four Super Bowls (IV, VIII, IX, XI)...Vikings won the NFC Central in 10 of his final 11 seasons with the team...Vikings career record holder with 130.0 sacks...Holds team record with a sack in 8 straight games and is the only Viking to post 15+ sacks in a season multiple times...Saleeted with the 6th overall pick in the NFL Draft in 1964...Born February 25, 1942, in Winston-Salem, NC...Inducted August 8, 2004...Presented by Regis Eller ...Other induction class members: Bob Brown, John Elway, Barry Sanders.

RON YARY

Tackle...6' 5" 255 lbs...Southern California...15 seasons: Minnesota Vikings (1968-1981), Los Angeles Rams (1982)...Drafted by Minnesota with the 1st overall pick in 1968....Took over the Vikings right tackle spot midway through the 1969 season and was a fixture there for the rest of his career...Was named All-Pro 6 consecutive times...Was All-NFC 8 straight seasons...Played in 7 Pro Bowls...Started at right tackle in Super Bowls N, VII, IX, XI...Missed only 2 games in his career with injuries due to a broken ankle in 1980 but came back to play with the injury for the rest of the season...His blend of size, speed and strength was unique at the time and ushered in a new era of offensive line play...Born July 16, 1946, in Chicago, IL... Inducted into the Hall of Fame August 4, 2001....Presented by John Michels...Other induction class members: Nick Buoniconti, Marv Levy, Mike Munchak, Jackie Slater, Lynn Swann, Jack Youngblood.





PAUL KRAUSE

Safety...6' 3" 200 lbs...lova...16 seasons: Washington Redskins (1964-1967) and Minnesota Vikings (1968-1979)...Second-round pick by Washington Redskins, 1964...Led NFL in interceptions with 12 as a rookie and was named 1st-team All Pro...In his 1st season as a Viking he intercepted passes in 6 consecutive games...Still the all-time NFL leader in interceptions with 81...Also ranks 3rd all-time with 1,185 career yards on interception returns...His 10 interceptions in 1975 remains a club record...Played in 8 Pro Bowls...Started at safety in 4 Super Bowls (IV, VIII, IX, X)...Voted All-NFL 4 times and All-INFC 5 times...Born February 19, 1942, in Flint, MI...Inducted into the Pro Football Hall of Fame August 1, 1998.... Presented by Jerry Burns...Other induction class members: Tommy McDonald, Anthony Munoz, Mike Singletary, Dwight Stephenson.



BUD GRANT

Head Coach...Minnesota...18 seasons: Minnesota Vikings (1967-1983, 1985)...NFL regular season coaching record 158-96-5...Had 10-12 mark in postseason play...Led Vikings to 11 MFC/NFL divisional championships, claiming titles in 1968-71, 1973-78, 1980...Led team to 1969 NFL title... National Football Conference Champions 1973, 1974, 1976...His Vikings teams played in Super Bowls IV, VIII, IX, XI...First person to be elected to both the Pro Football Hall of Fame and the Canadian Football League Hall of Fame (May 13, 1983)...In 28 seasons as a head coach, won a total of 290 football games...1969 NFL Coach of the Year...Came to the Vikings after a 10-year tenure (102-56-2) with the Winnipeg Blue Bombers in the Canadian Football League...Led Blue Bombers to 6 Western Conference championships...Grant brought the Bombers to 6 Grey Cups, winning the CFL Championship 4 times 1958, 1959, 1961 and 1962...Played 6 years of professional football y with Philadelphia Eagles (1951-52) and 4 with the Winnipeg Blue Bombers (1953-1956)...Holds pro football record for most interceptions in a game with 5 vs. Saskatchewan (10/28/53)...Played 2 seasons with the NBA's Minneapolis Lakers (1950-1951)...Born May 20, 1927, in Superior, WI... Inducted into the Pro Football Hall of Fame July 30, 1994...Presented by Sid Hartman...Other induction class members: Tony Dorsett, Jimmy Johnson, Leroy Kelly, Jackie Smith, Randy White.

JIM FINKS

Administrator...Tulsa...22 seasons: Minnesota Vikings (1964-1973), Chicago Bears (1974-1982), New Orleans Saints (1986-1993)...Served as Vikings general manager and vice-president...Hired Bud Grant in 1967 from the CFL...Finks helped the Vikings win 5 NFC central Division crowns...Vikings appeared in Super Bowls IV and VIII under Finks' guidance...Developed Vikings, Bears and Saints, all teams with losing records, into winners...Vikings posted a 42-14 record during his 4 seasons as team general manager/ vice president...1973 NFL Executive of the Year..Long-time member of the NFL competition committee... Played DB/QB for the Pittsburgh Steelers (1949-1955)...Born August 31, 1927, in St. Louis, MO...Died May 8, 1994...Inducted into the Hall of Fame July 29, 1995...Inducted posthumously, represented by his son, Jim Finks, Jr..., Presented by Edward W. McCaskey...Other induction class members: Henry Jordan, Steve Largent, Lee Roy Selmon, Kellen Winslow.





ALAN PAGE

Defensive Tackle...6' 4" 225 lbs...Notre Dame... 15 seasons: Minnesota Vikings (1967-1978), Chicago Bears (1978-1981)...Consensus All-America, 1966...First-round pick, 1967...Played in 236 straight games, including 4 Super Bowls (IV, VIII, IX, XI)...Named NFL Most Valuable Player 1971...Four-time NFC Defensive Player of the Year...All NFL/NFC 9 years...Played in 9 Pro Bowls...Career marks: 23 opponent fumble recoveries...Blocked 28 kicks...Recorded 148.5 sacks...Currently serves on the Minnesota Supreme Court... Remains active in the Twin Cities community through the Page Education Foundation...Born August 7, 1945, in Canton, OH...Inducted into the Hall of Fame July 30, 1988...Presented by Minneapolis public schools principal Willarene Beasley...Other HOF induction class members: Fred Biletnikoff, Mike Ditka, Jack Ham.

FRAN TARKENTON

Quarterback...6[°] 0" 185 lbs...Georgia...18 seasons: Minnesota Vikings (1961-66, 1972-78) New York Giants (1967-1971)...Third-round pick, 1961...An instant star with 4 TD passes coming off the bench to beat the Bears 37-13 in the 1st game in franchise history vs. Chicago (9/17/61)...Dealt to New York Giants in 1967 and back to the Vikings in 1972 in stunning trades...At retirement, led lifetime NFL passers in attempts (6,467), completions (3,686), passing yards (47,003), TD passes (342)...1975 NFL Most Valuable Player...Rushed for 3,674 yards, 32 touchdowns...Led Vikings to 3 Super Bowls (VIII, IX, XI)...A 4-time All-NFL selection...Played in 9 Pro Bowls...Born February 3, 1940, in Richmond, VA...Inducted into Hall of Fame August 2, 1986...Presented by Max Winter...Other induction class members: Paul Hornung, Ken Houston, Willie Lanier, Doak Walker.



OTHERS WHO PLAYED OR COACHED FOR THE VIKINGS IN THE HALL OF FAME

Player, Position, w/Vikings Hugh McElhenny, Halfback, 1961-62 Norm Van Brocklin, Head Coach, 1961-66 Jim Langer, Center, 1980-81 Jan Stenerud, Kicker, 1984-85 Dave Casper, Tight End, 1983 Warren Moon, Quarterback, 1994-96



MINNESOTA VIKINGS RING OF HONOR

The Ring of Honor recognizes Vikings legends for their contributions to the success of the team on and off the field. Members of the Ring of Honor are recognized with a banner on the facade of the Metrodome's upper deck, forever living in Vikings lore.





Fran Tarkenton

Quarterback...6' 0" 185 lbs...Georgia...18 seasons: Minnesota Vikings (1961-66, 1972-78) New York Giants (1967-1971)...Third-round pick, 1961...An instant star with 4 TD passes coming off the bench to beat the Bears 37-13 in the 1st game in franchise history vs. Chicago (9/17/61)...Dealt to New York Giants in 1967 and back to the Vikings in 1972 in stunning trades...At retirement, led lifetime NFL passers in attempts (6,467), completions (3,686), passing yards (47,003), TD passes (342)...1975 NFL Most Valuable Player... Rushed for 3,674 yards, 32 touchdowns...Led Vikings to 3 Super Bowls (VIII, IX, XI)...A 4-time All-NFL selection...Played in 9 Pro Bowls...Born February 3, 1940, in Richmond, VA...Inducted into the Vikings Ring of Honor on September 9, 1998.



Alan Page

Defensive Tackle...6' 4" 225 lbs...Notre Dame...15 seasons: Minnesota Vikings (1967-1978), Chicago Bears (1978-1981)...First-round pick, 1967, 15th overall player selected...Played in 236 straight games, including 4 Super Bowls (IV, VIII, IX, XI)...Mamed NFL Most Valuable Player by Associated Press in 1971, the 1st defensive player to ever win the award and joins only Fran Tarkenton and Randall Cunningham as the only Vikings to earn the honor...A 4-time NFC Defensive Player of the Year...All NFL/NFC 9 years...Played in nine Pro Bowls...Carere marks: 23 opponent fumble recoveries...Blocked 28 kicks...Recorded 148.5 sacks...Ranks 4th in Vikings history and leads all defensive linemen with 1,120 career tackles...Currently serves on the Minnesota Supreme Court...Active in the Twin Cities community through the Page Education Foundation...Born August 7, 1945, in Canton, OH...Inducted into the Vikings Ring of Honor on September 20, 1998.



Jim Finks

Administrator...Tulsa...22 seasons: Minnesota Vikings (1964-1973), Chicago Bears (1974-1982), New Orleans Saints (1986-1993)...Served as Vikings general manager and vice-president...Hired Bud Grant in 1967 from the CFL...Finks helped the Vikings win 5 NFC Central Division crowns...Vikings appeared in Super Bowls IV and VIII under Finks guidance...Developed Vikings, Bears and Saints, all teams with losing records, into winners...Vikings posted a 42-14 record during his 4 seasons as team general manager/vice president...1973 NFL Executive of the Year...Long time member of the NFL competition committee...Played DB/QB for the Pittsburgh Steelers (1949-1955)...Born August 31, 1927, in St. Louis, MO...Died May 8, 1994...Inducted into Vikings Ring of Honor on October 18, 1998.



Bud Grant

Head Coach...Minnesota...18 seasons: Minnesota Vikings (1967-1983, 1985)...NEL regular season coaching record 158-96-5...Had 10-12 mark in post-season play...Led Vikings to 11 divisional championships in 1968-71, 1973-78, 1980...Led team to 1969 NFL Title...National Football Conference Champions 1973, 1974, 1976...His Vikings teams played in Super Bowls IV, VIII, IX, XI...First person to be elected to both the Pro Football Hall of Fame and the Canadian Football League Hall of Fame (May 13, 1983)...In 28 seasons as a head coach, won a total of 290 football games...1969 NFL Coach of the Year...Came to the Vikings after 10-year tenure (102-56-2) with the Winnipeg Blue Bombers of the CFL...Played 2 seasons for NBA's Minneapolis Lakers...Born May 20, 1927, in Superior, WI...Inducted into the Vikings Ring of Honor on November 8, 1998.



Paul Krause

Safety...6' 3" 200 lbs...lowa...16 seasons: Washington Redskins (1964-1967) and Minnesota Vikings (1968-1979)...Second-round pick Redskins, 1964...Led NFL in interceptions with 12 as a rookie and was named 1st-team All Pro...In his first season as a Viking he intercepted passes in 6 consecutive games...Still the all-time NFL leader in interceptions with 81...Also ranks 3rd all-time with 1,185 career yards on interception returns...His 10 interceptions in 1975 remains a club record...Played in 8 Pro Bowls...Started at safety in 4 Super Bowls (IV, VIII, IX, XI)...Voted All-NFL 4 times and All-NFC 5 times...Born February 19, 1942, in Flint, M...Inducted into the Vikings Ring of Honor on November 15, 1998.

Fred Zamberletti



Athletic Trainer...lowa...43 seasons: Minnesota Vikings (1961-2003)...The first athletic trainer the Vikings had and continues working with the team as a consultant and team historian...Has never missed a Vikings pre-season, regular season or all-star game, a streak of 989 consecutive contests...Did not miss a day of work in 43 seasons with the team...Has won numerous awards in his field, including being named the Professional Athletic Trainer of the Year in 1986 and in 1996 the Vikings staff was honored as the NFL Athletic Training Staff of the Year..Born May 28, 1932 in Melchior, IA...Inducted into the Vikings Ring of Honor on December 20, 1998.



Jim Marshall

Defensive End...6' 4" 248 lbs...Ohio State...20 seasons: Cleveland Browns (1960) and Minnesota Vikings (1961-1979)...Ranks 1st in NFL history with 282 consecutive games played and started, 270 of those coming with the Vikings...Ranks 2nd in Vikings history with 127 sacks...Played in 2 Pro Bowls, following the 1968 and '69 seasons...Led or tied for team lead in sacks in each of the Vikings first 6 seasons (1961-66)...Holds NFL and Vikings record with 29 career fumble recoveries..Ranks 9th in Vikings history with 988 career tackles, ranking behind only Alan Page among defensive linemen...Joined fellow linemen Carl Eller, Gary Larsen and Alan Page to form the vaunted Purple People Eaters, one of the top defensive units of their era in the NFL...Started at DE in 4 Super Bowls (IV, VIII, IX, XI)...Originally a 4th-round draft pick by Cleveland in 1960...Born December 30, 1937 in Danville, KY...Inducted into the Vikings Ring of Honor on November 28, 1999.



Ron Yary

Tackle...6' 5" 255 Ibs...Southern California...15 seasons: Minnesota Vikings (1968-1981), Los Angeles Rams (1982)...Drafted by Minnesota with the 1st overall pick in 1968...The first OL to be drafted #1 overall in League history....Took over the Vikings RT spot midway through the 1969 season and was a fixture there for the rest of his career...Was named All-Pro 6 consecutive times...Was All-NFC 8 straight seasons...Played in 7 Pro Bowls...Started in Super Bowls IV, VII, IX, XI...Missed only 2 games in his career with injuries due to a broken ankle in 1980...His blend of size, speed and strength was unique when he entered the League and ushered in a new era of offensive line play...Born July 16, 1946, in Chicago, IL...Inducted into the Vikings Ring of Honor September 9, 2001.



Korey Stringer

Tackle...6' 5" 335 lbs...Ohio State...6 seasons: Minnesota Vikings (1995-2000)...Drafted by Minnesota with the 24th pick of the 1995 Draft....Took over the Vikings right tackle spot in the 2nd game of his rookie year and never relinquished the spot...Started 91 of the 93 games he played in the NFL and all 9 playoff games... Selected to the Pro Bowl following the 2000 season...Named a 2nd-Team All-Pro by College and Pro Football Newsweekly following the 1998 season...Named to the All-Rookie team team by College and Pro Football Newsweekly not Football News after starting 15 of 16 games as a rookie..Born May 8, 1974, in Warren, OH... Died August 1, 2001...Inducted into the Vikings Ring of Honor November 19, 2001.



Mick Tingelhoff

Center...6' 2" 237 lbs...Nebraska...17 seasons: Minnesota Vikings (1962-1978)...Played in and started 240 consecutive games, never missing a start in his 17 seasons...Named All-Pro 7 consecutive years...Played in 6 straight Pro Bowls...Named to the 1,000-Yard Club in 1969, honoring the NFL's top blocker...Started at center in four Super Bowls (IV, VIII, IX, XI)...Signed with the Vikings as a free agent in 1962, taking over starting duties at C in the 2nd preseason game and never relinquishing them until his retirement following the 1978 season...Born May 22, 1940 in Lexington, NE...Inducted into the Vikings Ring of Honor November 25, 2001.



Carl Eller

Defensive End...6' 5" 250 lbs...Minnesota...16 seasons: Minnesota Vikings (1964-1978), Seattle Seahawks (1979)...Played in 209 and started 201 games as a Viking, joining Jim Marshall and Mick Tingelhoff as the only players in team history to start 2004 games...Played in 225 career NFL games...Named All-Pro 5 times, including 4 straight from 1968-71...Played in 6 Pro Bowls, 1968-71, 73-74...Started at left defensive end in four Super Bowls (IV, VIII, IX, XI)...Vikings won the NFC Central in 10 of his final 11 seasons with the team...Vikings career record holder with 130.0 sacks...Holds team record with a sack in 8 straight games and is the only Viking to post 15+ sacks in a season multiple times...Selected with the 6th overall pick in the NFL Draft in 1964...Born February 25, 1942 in Winston-Salem, NC...Inducted into the Vikings Ring of Honor November 10, 2002.

Cris Carter



Wide Receiver...6' 3" 210 lbs...Ohio State...16 seasons: Philadelphia Eagles (1987-1989), Minnesota Vikings (1990-01), Miami Dolphins (2002)...Played in 188 and started 177 games as a Viking, a record among Vikings WRs...Played in 234 career NFL games...Named All-Pro 4 times...Played in 8 straight Pro Bowls, 1993-00...Caught a pass in Vikings-record 111 straight games...Holds Vikings records for catches (1,004), receiving TDs (110) and receiving yards (12,383)...Holds Vikings record with 40 career 100-yard receiving games...Named to NFL's Team of the Decade for the 1990s...Recipient of the Byron "Whizzer" White Award by the NFL Players Association and the NFL Walter Payton Man of the Year Award in 1999...Claimed by Vikings off waivers from Philadelphia in 1990...Selected by Philadelphia in 4th round of 1987 supplemental draft...Born November 25, 1965 in Troy, OH...Inducted into the Vikings Ring of Honor September 14, 2003.

Bill Brown

Running Back...5' 11" 230 lbs...Illinois...14 seasons: Chicago Bears (1961), Minnesota Vikings (1962-74)... Vikings career leader in rushing attempts with 1,627...Tied with Chuck Foreman for team record with 52 career rushing ITDs...Ranks 3rd in Vikings history with 5,757 career rushing yards...Ranks 3rd in team history for career combined net yards with 9,237...Selected to 4 Pro Bowls, 1964, '65, '67, '68...Played in Super Bowl IV, VIII and IX...Final game of career was Super Bowl IX vs. Pittsburgh...Led Vikings in rushing 4 times, 1964-66, '68...Led team in receiving in 1964...Tied for 3rd in team history with 8 career 100-yard games... Ranks 12th in Vikings history with 180 career games played and 111 games started...Played in most games by a Vikings RB...Drafted in 2nd-round by Chicago in 1961...Obtained by Vikings via trade in 1962... Son-in-law is former NFL MVP Rich Gannon...During playing career, spent a 6-week tour visiting troops in Vietnam...Born June 29, 1938 in Mendota, IL...Inducted into the Vikings Ring of Honor September 26, 2004.



Jerry Burns

Head Coach/Offensive Coordinator...Michigan...24 seasons: Minnesota Vikings (1968-85 Offensive Coordinator, 1986-91 Head Coach)...NFL regular season coaching record 52-43...Had 3-3 mark in postseason play...Served as Vikings' Offensive Coordinator for 18 seasons (1968-85)...Led Vikings to NFC Championship in 1987, earning upset wins over New Orleans and San Francisco along the way...First coach in Vikings history to have a winning record in his first season (9-7 in '86)...As offensive coordinator, helped Vikings to Super Bowl appearances and 11 Central Division titles..Was part of 15 playoff teams during his 24 seasons with Minnesota...Coached in Super Bowl I and II with the Green Bay Packers as their defensive backs coach (1966-67)...Head coach at University of Iowa from 1961-65...Played QB for Michigan on the 1950 Rose Bowl team...Born January 27, 1927, in Detroit, MI...Inducted into the Vikings Ring of Honor on November 6, 2005.



Randall McDaniel

Guard..6' 3" 287 lbs...Arizona State...14 seasons: Minnesota Vikings (1988-99), Tampa Bay Buccaneers (2000-01)...Started 12 consecutive Pro Bowls (1989-2000), setting an NFL record...Started 202 consecutive games in his career...Blocked for five 1,000-yard rushers in his career and four 3,000-yard passers... Earned spot on Pro Football Hall of Fame's Team of the Decade for the 1990s...His 190 games played as a Viking is tied for 7th in team history with offensive tackle Grady Alderman...Selected with the 19th overall pick in the 1988 NFL Draft...Born December 19, 1964, in Phoenix, AZ...Inducted into the Vikings Ring of Honor on December 17, 2006.



Chuck Foreman

Running Back...6' 2" 210 lbs.../liami (Fla.)..8 seasons: Minnesota Vikings (1973-79), New England Patriots (1980)...Named to 5 straight Pro Bowls (1973-77)...Team's 2nd-leading all-time rushen with 5,879 yards and tied for team record with 52 rushing TDs...Named NFC Rookie of the Year in 1973...Integral part in the Vikings' appearance in 3 Super Bowls...Posted 17 career 100-yard games...Selected with the 12th overall pick in the 1973 NFL Draft...Born October 26, 1950, in Frederick, MD...Inducted into the Vikings Ring of Honor on September 30, 2007.



John Randle

Defensive Tackle...6' 1" 283 lbs...Texas A&I...14 seasons: Minnesota Vikings (1990-2000), Seattle Seahawks (2001-03)...Started 6-straight Pro Bowls for the NFC (1993-98) and went to the Pro Bowl with the Seahawks in 2001...Named to NFL Team of the Decade for the 1990s...Led or tied for the team lead 9 times in his in 11 Vikings seasons and had 10+ sacks in 8 straight seasons from 1993-2000...Started 150 of the 176 games he played for the Vikings...His 114.0 sacks ranks 3rd in Vikings history and most by DT...Signed as an undrafted free agent in 1990...Inducted into College Football Hall of Fame for his Texas A&I career... Born December 12, 1967, in Hearne, TX...Inducted into the Vikings Ring of Honor on November 30, 2008.

MINNESOTA VIKINGS RING OF HONOR







VIKINGS RETIRED JERSEY NUMBERS

#10 - QB Fran Tarkenton- Retired October 7, 1979 #88 - DT Alan Page- Retired September 25, 1988 #70 - DE Jim Marshall- Retired November 28, 1999



Fran Tarkenton




Alan Page



Korey Stringer



Mick Tingelhoff



#77 - T Korey Stringer- Retired November 19, 2001

#53 - C Mick Tingelhoff- Retired November 25, 2001

Jim Marshall



Cris Carter

KOREY STRINGER GOOD GUY AWARD

In 2001 the Twin Cities chapter of the Pro Football Writers of America awarded the first Korey Stringer Good Guy Award in honor of the late Vikings lineman. The award is voted on annually by members of the Twin Cities media and presented to the Vikings player who is the most cooperative and has the best attitude with the media.

2001	Byron Chamberlain
2002	Matt Birk
2003	Daunte Culpepper
2004	Daunte Culpepper

2005	
2006	
2007	
2008	

Koren Robinson **Antoine Winfield** Ben Leber **Bobby Wade**



VIKINGS ALL-TIME NFC PLAYERS OF THE WEEK

HONOR

• • • • •	
YEAR	PLAYER
1984	Jan Stenerud, K
1985	Rufus Bess, CB
1986	Tommy Kramer, QB
1986	Gerald Robinson, DE
1986	Wade Wilson, QB
1987	Wade Wilson, QB
1987	Chris Doleman, DE
1988 1988	Wade Wilson, QB
1900	Carl Lee, CB/ Jesse Solomon, LB
1989	Keith Millard, DT
1989	Mike Merriweather, LB
1989	Rich Karlis, K
1989	Chris Doleman, DE
1989	Chris Doleman, DE
1990	Al Noga, DE
1991	Anthony Carter, WR
1991	Chris Doleman, DE
1991	Terry Allen, RB
1992	Chris Doleman, DE
1992	Rich Gannon, QB
1992	Jack Del Rio, LB
1992 1992	Mike Merriweather, LB Audray McMillian, CB
1992	Vencie Glenn, S
1993	John Randle, DT
1994	Warren Moon, QB
1994	Fuad Reveiz, K
1994	Warren Moon, QB
1994	Cris Carter, WR
1994	Jack Del Rio, LB
1994	John Randle, DT
1995	Fuad Reveiz, K
1995	Orlando Thomas, S
1995 1996	Jeff Brady, LB
1996	Jeff Brady, LB Brad Johnson, QB
1996	John Randle, DT
1996	Brad Johnson, QB
1996	Fernando Smith, DE
1997	Eddie Murray, K
1998	Gary Anderson, K
1998	Randall Cunningham, QB
1998 1998	Randall Cunningham, QB
1998	Robert Smith, RB Mitch Berger, P
1998	Mitch Berger, P
1998	Randy Moss, WR
1998	Randy Moss, WR
1998	Randall Cunningham, QB
1998	Gary Anderson, K
1999	John Randle, DT
1999 1999	Jeff George, QB
1999	Cris Carter, WR Randy Moss, WR
1999	Cris Carter, WR
1999	Mitch Berger, P
1999	Moe Williams, RB
1999	John Randle, DT
2000	Daunte Culpepper, QB
2000	Gary Anderson, K
2000	Daunte Culpepper, QB
2000	Mitch Berger, P
2001 2001	Randy Moss, WR
2001	Todd Bouman, QB Michael Bennett, RB
2002	Daunte Culpepper, QB
2002	Gary Anderson, K
2003	Corey Chavous, S
2003	Lance Johnstone, DE
2003	Brian Williams, CB

OPPONENT

Off @ Detroit 9/23 Def vs. San Francisco, 9/8 Off vs. Green Bav. 9/28 Def vs. Chicago, 10/19 Off vs. New Orleans, 10/20 Off @ LA Rams, 9/20 Def vs. LA Raiders, 11/8 Off @ Tampa Bay, 10/23 Def. vs. New Orleans, 12/4 Def vs. New Orleans, 12/4 Def vs. Detroit, 10/8 Def @ Detroit 10/22 Off vs. LA Rams, 11/5 Def vs. Atlanta. 12/10 Def vs. Cincinnati, 12/25 Def vs. Green Bav. 12/2 Off vs. San Francisco, 9/15 Def. vs. Phoenix. 10/13 Off vs. Tampa Bay, 11/3 Def @ Green Bav, 9/6 Off @ Cincinnati, 9/27 Def @ Chicago, 11/2 Def @ Tampa Bay, 11/8 Def. vs. Cleveland, 11/22 Def vs. Green Bay, 12/27 Def @ Chicago, 10/25 Off vs Miami 9/25 S.T. @ Tampa Bay, 10/30 New Orleans, 11/6 Off. Off vs. Chicago, 12/1 @ Buffalo, 12/10 Def Def vs. San Francisco, 12/26 S.T. vs. Detroit. 9/10 @ Pittsburgh, 9/24 Def Def vs. Green Bay, 11/5 Def vs Detroit 9/1 Off @ Atlanta, 9/8 Def. vs. Green Bay, 9/22 Off vs. Arizona, 12/1 Def. @ Detroit. 12/8 ST @ Arizona 10/5 ST vs. Detroit. 9/20 Off @ Chicago, 9/27 Off. @ Green Bay, 10/5 Off Detroit, 10/25 S.T. vs. Cincinnati. 11/15 ST vs. Green Bav. 11/22 Off. Green Bay, 11/22 Off @ Dallas, 11/26 Off. Chicago 12/6 ST @ Baltimore, 12/13 Def Tampa Bay, 10/3 Off San Fran., 10/24 Off. @ Denver, 10/31 Off. @ Chicago, 11/14 Off. San Diego, 11/28 Green Bay, 12/20 ST S.T. @ NY Giants, 12/26 Def. Detroit. 1/2/00 Off vs. Tampa Bay, 10/9 S.T. vs. Buffalo. 10/22 Off vs. Carolina, 11/19 S.T. vs. Detroit, 11/30 Off NY Giants, 11/19 Off. Tennessee 12/9 Off Green Bay, 11/17 Off @ New Orleans, 12/15 Miami, 12/21 ST Def @ Green Bav, 9/7 Def. Denver, 10/19 Def Detroit. 11/23

PERFORMANCE

5/5 FGs. 2/2 PAT. 17 pts 10 tackles, 3 FF, FR, INT 16-of-25, 241 yds, 6 TD 6 tackles, 2.5 sacks 24-of-39, 361 vds, 3 TD 17-of-38, 285 vds, 3 TD 3 tackles, 2 sacks, 2 FF, PD 22-of-30, 335 yds, 3 TD 3 tackles, INT (TD), 5 PD 5 tackles, sack, INT (TD), PD 7 tackles, 3 sacks, INT, PD 6 tackles, 2 sacks, INT, FF, FR 7/7 FGs. 21 pts 5 tackles, 4 sacks, 2 FF, PD 5 tackles, 3.5 sacks, FR 3 tackles, sack, FF, FR (TD) 3 rec. 71 vds. TD. 46t la 8 tackles, 2 sacks, 2 FF, FR 14 att, 127 yds, 2 TD, 55t lg 7 tackles, 2 sacks, 3 FF, FR 25-of-32, 318 vds, 4 TD 7 tackles, 2 INT (83t), 2 PD, FF 12 tackles 5 tackles, 3 INT (25t), 3 PD 2 tackles, 3 INT, 3 PD 7 tackles, 3.5 sacks 26-of-37, 326 yds, 3 TD, 44 lg 5/5 FG, 3/3 PAT, 48 lg, 18 pts 33-of-57, 420 yds, 3 TD, 59 lg 9 rec, 124 yds, 2TD (65t in OT) 5 tackles, sack, INT 2 tackles, 2 sacks, FF, FR 2/2 FG. 2/2 PAT. 8 pts 8 tackles, 2 INT (45t), 2 PD 6 tackles, sack, INT, 2 PD 4 tackles, 2 INT, 3 PD 15-of-26, 275 yds, 2 TD, 71 lg 3 tackles, 2 sacks, 2 FF 19-of-26, 238 vds, 4 TD 3 tackles, 2 sacks 2/2 FG, 2/2 PAT, 49 lg, 10 pts 5/5 FG, 2/2 PAT, 42 lg, 17 pts 16-of-25, 275 vds, 4 TD, 67t la 20-of-32, 442 yds, 4 TD, 56t lg 19 att, 134 yds, TD, 57t lg 4 punts, 55.8 avg, 2 in20, 66 lg, 4 KO TB 3 punts, 54.3 avg, 1 in20, 56 lg, 5 KO TB 8 rec, 153 yds, TD, 49t lg 3 rec, 163 yds, 3 TD, 56t lg 21-of-31, 349 yds, 4 TD, 64 lg 6/6 FG, 2/2 PAT, 46 lg, 20 pts 4 tackles, 2 sacks, FF, FR, PD 15-of-28, 250 yds, 3 TD, 80t lg 8 rec, 144 yds, 2 TD, 37t lg 12 rec, 204 yds, 44lg 11 rec, 136 yds, 2 TD, 34t lg 6 punts, 46.8 avg, 2 in20, 57 lg, 2 TB 1 KR. 85 vds. 85t la 3 tackles, 2 sacks, FF 15-of-19, 231 yds, 2TD, 7 att, 35 yds, TD 3/3 FG, 2/2 PAT, 38 lg, 11 pts 22-of-29, 357 yds, 3TD, 53t lg 5 punts, 49.2 avg, 60 lg, 1 in20, 1 KO TB 10 rec, 171 yds, 3 TD, 57t lg 21-of-31, 348 yds, 4 TD, 73t lg, 131.5 PR 20 att, 130 yds, 62 lg, 26-of-36, 312 yds, 2 TD, 7att, 73 yds, 2 TD, 2pt. run 2/2 FG, 2/2 PAT, 53 lg, 8 pts 7 tackles, 2 INT, 2 PD 3 tackles, 1.5 sacks, INT (TD), 2 PD 4 tackles, 3 INT (1 TD), 3 PD

2004 2004	Daunte Culpepper, QB Daunte Culpepper, QB	Off. Off.	Dallas, 9/12 Chicago, 9/26	17-of-23, 242 yds, 5 TD, 63t lg, 147.1 PR 19-of-30, 360 yds, 2 TD, 63 lg, 127.1 PR 5 att, 13 yds, 1 TD
2004	Daunte Culpepper, QB	Off.	@ New Orleans, 10/17	26-of-37, 425 yds, 5 TD, 46 lg, 125.6 PR
2004	Kevin Williams, DT	Def.	Jacksonville, 11/28	6 tackles, 1 sack, FR (TD)
2004	Daunte Culpepper, QB	Off.	@ Detroit, 12/19	25-of-35, 404 yds, 3 TD, 82t lg, 126.4 PR
2005	Daunte Culpepper, QB	Off.	vs. Green Bay, 10/23	23-of-31, 280 yds, 2 TD, 29 lg, 123.1 PR
2005	Darren Sharper, S	Def.	@ N.Y. Giants, 11/13	4 tackles, 3 INT, 5 PD, 1 TD
2006	Ryan Longwell, K	S.T.	vs. Carolina, 9/17	16-yard TD pass, 3/4 FG, 10 pts
2006	Cedric Griffin, CB	Def.	@ Detroit, 12/10	3 tackles, FF, FR, INT, PD
2007	Adrian Peterson, RB	Off.	@ Chicago, 10/14	20 att., 224 yds, 3 TD, 73t long
2007	Adrian Peterson, RB	Off.	vs. San Diego, 11/4	30 att., 296 yds, 3 TD, 64t long
2007	Dwight Smith, S	Def.	@ N.Y. Giants, 11/25	6 tackles, 2 INT (1 TD), 2 PD
2007	Aundrae Allison, WR	S.T.	vs. Detroit, 12/2	3 KR, 144 yds, 104t long, 1 TD
2008	Antoine Winfield, CB	Def.	at New Orleans, 10/6	8 tackles, 4 TFL, 1 sack, 1FF, 1 FR, returned blocked FG for TD
2008	Adrian Peterson, RB	Off.	vs. Green Bay, 11/9	30 att., 192 yds, 1 TD, 29t long
2008	Jared Allen, DE	Def.	vs. Chicago, 11/30	9 tackles, 2.5 sacks, 2 QB hurries
2008	Tarvaris Jackson, QB	Off.	at Arizona, 12/14	11-of-17, 163 yds, 4 TD, 0 INT, 135.5 rating
2008	Ryan Longwell, K	S.T.	vs. N.Y. Giants, 12/28	2-for-2 FG, 50-yd game-winner, 2-2 PAT

VIKINGS ALL-TIME NFC PLAYERS OF THE MONTH

YEAR	PLAYER
1986	Doug Martin, DE
1989	Keith Millard, DT
1992	Chris Doleman, DE
1993	Chris Doleman, DE
1994	Jack Del Rio, LB
1994	Anthony Parker, CB
1994	John Randle, DT
1994	Fuad Reveiz, K
1995	Warren Moon, QB
1996	John Randle, DT
1997	Jake Reed, WR
1997	John Randle, DT
1998	Randall Cunningham, QB
1998	Mitch Berger, P
1998	John Randle, DT
1999	Mitch Berger, P
1999	Cris Carter, WR
1999	John Randle, DT
2000	Robert Smith, RB
2000	Mitch Berger, P
2003	Daunte Culpepper, QB
2004	Daunte Culpepper, QB
2005	Chris Kluwe, P
2005	Darren Sharper, S

HONOR Defense Defense Defense Defense Defense Defense Defense Special Teams Offense Defense Offense Defense Offense Special Teams Defense Special Teams Offense Defense Offense Special Teams Offense Offense Special Teams Defense

MONTH September October December Dec./Jan. September October December December November September September October October November December September November December November December September October September November

VIKINGS ALL-TIME NFL ROOKIES OF THE MONTH

YEAR PLAYER

 1997
 Dwayne Rudd, LB

 1998
 Randy Moss, WR

 2003
 Kevin Williams, DT

 2007
 Adrian Peterson, RB

 2007
 Adrian Peterson, RB

HONOR

Defense Offense Defense Offense Offense

MONTH

December November December September October

VIKINGS ALL-TIME NFL PLAYOFF PLAYERS OF THE WEEK

YEAR PLAYER

1997	Eddie Murray, K
1998	Robert Griffith, S
1999	Robert Smith, RB
2000	Daunte Culpepper, QB
2004	Antoine Winfield, CB

HONOR

Special Teams Defense Offense Offense Defense

ROUND Wild Card Divisional Wild Card Divisional Wild Card

OPPONENT/PERFORMANCE

@ NY Giants; 3-3 FG, 2-2 XP, 11 points vs. Arizona; 6 tackles, 2 interceptions vs. Dallas; 28 att., 140 yds., 3 rec., 58 yds, 1 TD vs. New Orleans; 17-31-302 yds., 3 TDs @ Green Bay; 13 tackles, 1 INT, 1 PD

VIKINGS ALL-TIME HONORS

NEL MVP

- 1971-Alan Page, DT (AP) 1975-Fran Tarkenton, QB (AP, NEA, PFW, TSN, Maxwell Club)
- 1998-Randall Cunningham, QB (Miller Lite, Maxwell Club)
- 2008-Adrian Peterson, RB (Maxwell Club)

ALL-PRO

- 1963-Tommy Mason, HB (AP, UPI, NEA)
- 1964-Mick Tingelhoff, C (AP, UPI)
- 1965-Mick Tingelhoff, C (AP, UPI, NEA)
- 1966-Mick Tingelhoff, C (AP, UPI, NEA)
- 1967-Mick Tingelhoff, C (UPI)
- 1968-Mick Tingelhoff, C (AP, UPI, NEA); Carl Eller, DE (AP, UPI, NEA)
- 1969-Mick Tingelhoff, C (AP, UPI, NEA); Carl Eller, DE (AP, UPI, NEA); Alan Page, DT (UPI)
- 1970-Alan Page, DT (AP, NEA, PFWA); Carl Eller, DE (AP, NEA, PFWA); Mick Tingelhoff, C (PFWA)
- 1971-Alan Page, DT (AP, NEA, PFW); Carl Eller DE, (AP, NEA, PFW); Ron Yary, T (AP, NEA, PFW); Paul Krause, DB (NEA) 1972-Ron Yarv, T (AP)
- 1973-Carl Eller, DE (PFWA, AP, NEA); John Gilliam, WR (NEA); Alan Page, DT (AP, PFWA); Fran Tarkenton, QB (NEA); Ron Yary, T (AP, PFWA, NEA)
- 1974-Alan Page, DT (PFWA, NEA, AP, PFW); Ed White, G (NEA); Ron Yary, T (PFWA, NEA, AP, PFW)
- 1975-Chuck Foreman, BB (AP, NEA, PFWA): Paul Krause, S (AP, PFWA); Alan Page, DT (AP, PFWA); Fran Tarkenton, QB (AP, NEA, PFWA); Ed White, G (NEA); Ron Yarv, T (AP, NEA, PFWA)
- 1976-Ron Yary, T (AP, NEA, PFWA); Chuck Foreman, RB (NEA)
- 1980-Matt Blair, LB (AP)
- 1982-Doug Martin, DE (PFW)
- 1987-Joey Browner, S (AP, NEA, PFW, PFWA): Garv Zimmerman, T (AP, NEA, PFW, PFWA); Chris Doleman, DE (NEA)
- 1988-Joey Browner, S (AP, PFWA, PFW, CPFN, TSN, SI); Carl Lee, CB (AP, PFWA, PFW, CPFN, TSN); Keith Millard, DT (AP, PFWA, CPFN, TSN); Gary Zimmerman, T (AP, PFW, CPFN)
- 1989-Chris Doleman, DE (AP, CPFN, TSN, PFW); Keith Millard, DT (AP, TSN, SI, PFW); Joey Browner, S (CPFN); Randall McDaniel, G (CPFN)
- 1990-Joey Browner, S (AP, CPFN, TSN, PFW, PFW, FD, NEA); Randall McDaniel, G (AP, CPFN); Chris Doleman, DE (SI)
- 1991-Bandall McDaniel, G (AP, NEA, TSN, PFW)
- 1992-Chris Doleman, DE (AP, FD, FN, PFW, TSN, UPI): Randall McDaniel, G (AP, CPFN, FD, FN, PFW, NEA, TSN); Audray McMillian, CB (AP, CPFN, FD, PFW, UPI); Gary Zimmerman, T (FN, NEA, UPI); Todd Scott, S (FD, FN, UPI); Harry Newsome, P (FN)
- 1993-Randall McDaniel, G (AP, CPFN, PFW, TSN, SI); John Randle, DT (AP, PFW, FD)
- 1994-Cris Carter, WR (AP, PFW, PFWA, CPFN, FD, TSN, SI, USA); Randall McDaniel, G (AP, PFW, PFWA, CPFN, FD, TSN, USA); John Randle, DT (AP, PFW, PFWA, CPFN, FD, TSN, USA); Fuad Reveiz, K (PFW, PFWA, FD, SI)
- 1995-Randall McDaniel, G (AP, CPFN, PFW, PFWA); John Randle, DT (AP, CPFN, PFW, PFWA, TSN)
- 1996-Cris Carter, WR (SI); Randall McDaniel, G (AP, CPFN, FD, PFWA, PFW, TSN, USA); John Randle, DT (AP, FD, PFW, PFWA, TSN, USA)
- 1997-Cris Carter, WR (USA); Randall McDaniel, G (TSN, USA); John Randle, DT (AP, PFW, CPFW, TSN): Todd Steussie, T (FD)
- 1998-Gary Anderson, K (AP, SI, PFW, CPFN, TSN, FD, USA); Jeff Christy, C (SI); Randall Cunningham, QB (AP, SI, PFW, FD, CPFN); Robert Griffith, S (TSN, CPFN); Jimmy Hitchcock, CB (CPFN); Randall McDaniel, G (AP, SI, PFW, CPFN, TSN, FD, USA); Randy Moss, WR (AP, SI, PFW, CPFN, TSN, FD, USA); John Randle, DT (AP, PFW, CPFN, TSN, FD, USA); Todd Steussie, T (SI)



Matt Blair

- 1999-Mitch Berger, P (PFW, CPFN, TSN); Cris Carter, WR (AP, FD, PFW, SI); Jeff Christy, C (PFW); Randall McDaniel, G (USA); Randy Moss, WR (USA); John Randle, DT (USA)
- 2000-Daunte Culpepper, QB (USA); Randy Moss, WR (AP, SI, PFW, CPFN, TSN, FD, USA)
- 2003-Matt Birk, C (TSN); Randy Moss, WR (AP, ED PEW)
- 2004-Kevin Williams, DT (AP, PFW, TSN)
- 2005-Darren Sharper, S (PFW, SI, TSN)
- 2006-Steve Hutchinson, G (PFW, TSN), Kevin
- Williams, DT (AP, PFW, TSN)
- 2007-Steve Hutchinson, G (AP, PFW, TSN), Adrian Peterson, RB (TSN), Kevin Williams, DT (AP, PFW, TSN)
- 2008-Jared Allen, DE (AP), Steve Hutchinson, G (AP, TSN, PFW), Adrian Peterson RB (AP, TSN, PFW), Kevin Williams DT (AP)

ALL-NEC

- 1970-Mick Tingelhoff, C (AP); Carl Eller, DE (AP, UPI); Alan Page, DT (AP, UPI); Paul Krause, S (UPI)
- 1971-Carl Eller, DE (AP, UPI, TSN); Alan Page, DT (AP, UPI, TSN); Ron Yary, T (AP, UPI, TSN); Bob Grim, WR (UPI, TSN); Paul Krause, DB (UPI, TSN)
- 1972-Carl Eller, DE (TSN, AP); Paul Krause, DB (UPI, AP, TSN); Alan Page, DT (UPI, AP, TSN); Fran Tarkenton, QB (UPI, TSN); Ron Yary, T (UPI, AP. TSN)
- 1973-Carl Eller, DE (PFWA, AP, UPI, TSN); John Gilliam, WR (UPI, TSN); Paul Krause, S (UPI TSN, AP, PFWA); Alan Page, DT (PFWA, AP, UPI, TSN); Ron Yary, T (AP, PFWA, TSN, UPI); Bobby Bryant, DB (PFWA)
- 1974-Chuck Foreman, RB (AP, UPI, TSN, PFW); Alan Page, DT (AP, UPI, TSN, PFW); Nate Wright, DB (PFW); Ron Yary, T (AP, UPI, TSN, PFW)
- 1975-Carl Eller, DE (AP, UPI); Chuck Foreman, RB (AP. UPI): Paul Krause, S (AP. UPI): Alan Page, DT (AP, UPI); Fran Tarkenton, QB (AP, UPI); Ed White, G (AP, UPI); Ron Yary, T (AP, UPI)
- 1976-Sammy White, WR (UPI); Ron Yary, T (AP UPI); Ed White, G (UPI); Fran Tarkenton, QB (UPI); Chuck Foreman, RB (AP, UPI); Alan Page, DT (AP, UPI)
- 1977-Matt Blair, LB (TSN); Chuck Foreman, RB (PFW, TSN); Alan Page, DT (UPI); Sammy White, WR (PFW); Ron Yary, T (UPI, PFW, TSN)
- 1978-Matt Blair, LB (UPI, PFW); Sammy White, WR (UPI)
- 1979-Ahmad Rashad, WR (UPI, PFW, SN); Matt Blair, LB (PFW)
- 1980-Matt Blair, LB (UPI); Ahmad Rashad, WR (UPI) 1981-Joe Senser, TE (UPI)
- 1982-Doug Martin, DE (UPI, PFW)

1986-Tommy Kramer, QB (UPI)

- 1987–Joey Browner, S (UPI, PFW, FN); Chris Doleman, DE (UPI, PFW, FN); Gary Zimmerman, T (UPI, PFW, FN); Steve Jordan, TE (UPI); Anthony Carter, WR (FN)
- 1988-Joey Browner, S (UPI); Carl Lee, CB (UPI); Gary Zimmerman, T (UPI)
- 1989-Chris Doleman, DE (UPI, PFW); Keith Millard, DT (UPI, PFW); Randall McDaniel, G (PFW); Joey Browner, S (PFW)
- 1990-Joey Browner, S (UPI, FN); Randall McDaniel, G (UPI): Carl Lee, CB (FN): Henry Thomas, DT (FN)
- 1993-Randall McDaniel, G (UPI, FN); John Randle, DT (UPI, FN); Chris Doleman, DE (UPI)
- 1994-Cris Carter, WR (FN, UPI); Randall McDaniel, G (FN, UPI); John Randle, DT (FN, UPI); Fuad Reveiz, K (FN, UPI); Jack Del Rio, LB (FN)
- 1995-Randall McDaniel, G (FN, UPI), David Palmer, PR (FN), John Randle, DT (FN, UPI) 1996-Randall McDaniel, G (UPI, FN); John Randle,
- DT (UPI) 1997-Cris Carter, WR (FN); Randall McDaniel, G (PFW,
- FN); David Palmer, PR (PFW); John Randle, DT (PFW, FN, USA); Todd Steussie, T (PFW, FN)
- 1998-Gary Anderson, K (FN, PFW); Jeff Christy, C (FN, PFW); Randall Cunningham, QB (FN, PFW); Randall McDaniel, G (FN, PFW); Randy Moss, WR (FN, PFW); John Randle, DT (FN, PFW); Dwayne Rudd, LB (FN); Todd Steussie, T (PFW)
- 1999-Mitch Berger, P (PFW); Cris Carter, WR (PFW); Jeff Christy, C (PFW)
- 2000-Matt Birk, C (PFW, FN): Daunte Culpepper, QB (PFN); Randy Moss, WR (CPFW,FN); Robert Smith, RB (PFW, FN)
- 2002-Randy Moss, WR (PFW)
- 2003-Matt Birk, C (PFW); Randy Moss, WR (PFW)
- 2004-Daunte Culpepper, QB (PFW); Kevin Williams, DT (PFW)
- 2005-Koren Robinson, KR (PFW); Darren Sharper, S (PFW)
- 2006-Steve Hutchinson, G (PFW), Pat Williams, DT (PFW)
- 2007-Matt Birk, C (PFW), Steve Hutchinson, G (PFW), Adrian Peterson, RB (PFW), Darren Sharper, S (PFW), Kevin Williams, DT (PFW), Pat Williams, DT (PFW)
- 2008-Steve Hutchinson, G (PFW), Adrian Peterson, RB (PFW), Kevin Williams, DT (PFW), Antoine Winfield, CB (PFW)

NFL COACH OF THE YEAR

1969-Bud Grant (PFW, TSN)

1992-Dennis Green (Washington Touchdown Club) 1998-Dennis Green (SI, Maxwell Club)

NFC COACH OF THE YEAR

1992-Dennis Green, (UPI, CPFN)

NFL OFFENSIVE PLAYER OF THE YEAR

1975–Fran Tarkenton, QB (PFW) 1998-Randall Cunningham, QB (CPFW)

NFL DEFENSIVE PLAYER OF THE YEAR

1971-Alan Page, DT (PFW) 1973-Alan Page, DT (PFW) 1989-Keith Millard, DT (AP, PFW)

NFC PLAYER OF THE YEAR

1974-Chuck Foreman (TSN) 1975-Fran Tarkenton (TSN) 1998-Randall Cunningham, QB (FN)

NFC DEFENSIVE PLAYER OF THE YEAR

1992-Chris Doleman, DE (UPI)

NFL LINEMAN OF THE YEAR

1973–Alan Page, DT (PFWA)

- HISTORY

NFL COMEBACK PLAYER OF THE YEAR

1986-Tommy Kramer, QB (PFW)

NFL ROOKIE OF THE YEAR

1963-Paul Flatley, WR (AP, UPI, NEA, TSN) 1973-Chuck Foreman, RB (PFWA) 1976-Sammy White, WR (PFWA) 1998-Randy Moss, WR (TSN, FN, PFW, SI) 2007-Adrian Peterson, RB (TSN, PFW, SI)

NEL OFFENSIVE BOOKIE OF THE YEAR

1973-Chuck Foreman, RB, (PFW) 1976-Sammy White, WR, (PFW, PD) 1998-Randy Moss, WR (AP, FD, CPFW) 2007-Adrian Peterson, RB (AP, PFW)

NFL DEFENSIVE ROOKIE OF THE YEAR

1994-Dewayne Washington, CB (PFN)

WAI TER PAYTON AWARD-NFL MAN OF THE YEAR

1999-Cris Carter

NFL ALUMNI PLAYERS OF THE YEAR

1988-Anthony Carter (WR), Joey Browner (DB) 1992-Randall McDaniel (OL) 1994-Cris Carter (WR) 1998-Gary Anderson (ST), Randall Cunningham (QB), Randy Moss (WR), John Randle (DL) 2000-Cris Carter (WR), Daunte Culpepper (QB) 2006-Steve Hutchinson (OL) 2008-Adrian Peterson (RB)

NFL ALUMNI CAREER ACHIEVEMENT AWARD 1995-Alan Page

NFC ROOKIE OF THE YEAR

1973-Chuck Foreman, RB (Wheaties, TSN) 1976-Sammy White, WR (UPI, TSN, NEA) 1998-Randy Moss, WR (PFWA)

NFC OFFENSIVE ROOKIE OF THE YEAR

1998-Randy Moss, WR (PFWA)

1.000 YARD CLUB

(For the outstanding blocker in the NFL) 1969-Mick Tingelhoff, C 1975-Ron Yary, OL

PRO BOWL PLAYERS

- 1961-Huah McElhenny, HB: Jerry Reichow, E
- 1962-Tommy Mason, HB
- 1963-Tommy Mason, HB; Grady Alderman, T; Rip Hawkins, LB
- 1964-Tommy Mason, HB; Grady Alderman, T; Mick Tingelhoff, C: Fran Tarkenton, QB, Bill Brown, RB 1965–Grady Alderman, T; Bill Brown,FB; Fran
- Tarkenton, QB; Mick Tingelhoff, C
- 1966-Paul Flatley, E; Grady Alderman, T; Milt Sunde, G: Mick Tingelhoff, C

VIKINGS PRO BOWL HONOREES

MOST PRO BOWL SEASONS

11	Randall McDaniel, G	1989-99
9	Alan Page, DT	1968-76
8	Cris Carter, WR	1993-00
7	Ron Yary, T	1971-77
6	Joey Browner, S	1985-90
6	Matt Blair, LB	1977-82
6	Chris Doleman, DE	1987-90, '92-93
6	Carl Eller, DE	1968-71, '73-74
6	Paul Krause, S	1969, '71-75
6	Steve Jordan, TE	1986-91
6	John Randle, DT	1993-98
6	Mick Tingelhoff, C	1964-69
6	Matt Birk, C	2000-01, '03-04, '06-07



Jeff Christy

1967-Mick Tingelhoff, C: Grady Alderman, T: Bill Brown, FB

- 1968-Mick Tingelhoff, C; Bill Brown, FB; Carl Eller, DE; Jim Marshall, DE; Alan Page, DT
- 1969-Carl Eller, DE: Joe Kapp, QB: Paul Krause, S: Gary Larsen, DT; Jim Marshall, DE; Alan Page, DT; Gene Washington, WR; Mick Tingelhoff, C
- 1970-Fred Cox, K; Carl Eller, DE; Karl Kassulke, S; Gary Larsen, DT: Dave Osborn, HB: Alan Page. DT; Gene Washington, WR
- 1971-Carl Eller, DE; Alan Page, DT; Paul Krause, DB; Ron Yary, T; Bob Grim, WR
- 1972-John Gilliam, WR: Paul Krause, DB: Alan Page, DT: Ron Yarv. T
- 1973-Chuck Foreman, RB; John Gilliam, WR; Paul Krause, S; Alan Page, DT; Jeff Siemon, LB; Ron Yary, T; *Carl Eller, DE
- 1974-Carl Eller, DE; Chuck Foreman, RB; John Gilliam, WR; Paul Krause, S; Alan Page, DT; *Fran Tarkenton, QB: Ron Yarv, T
- 1975-Bobby Bryant, DB; Chuck Foreman, RB; John Gilliam, WR; Paul Krause, S; Alan Page, DT; Jeff Siemon, LB; *Fran Tarkenton, QB; Ed White. G; Ron Yary, T
- 1976-Jeff Siemon, LB: Ed White, G: Ron Yarv, T: Sammy White, WR: *Chuck Foreman, RB: *Fran Tarkenton, QB; *Alan Page, DT
- 1977-Matt Blair, LB; Chuck Foreman, RB; Jeff Siemon, LB; Ed White, G; Sammy White, WR; Ron Yarv T
- 1979-Matt Blair, LB; Ahmad Rashad, WR 1980-Matt Blair, LB; Ahmad Rashad, WR
- 1981-Matt Blair, LB; Ahmad Rashad, WR; *Joe Senser TF
- 1982-Matt Blair. LB
- 1984–Jan Stenerud, K
- 1985–Joey Browner, special teams
- 1986-Tommy Kramer, QB; Joey Browner, S; Steve Jordan TF

- 1987-Joey Browner, S; Chris Doleman, DE; Scott Studwell, LB: Anthony Carter, WR: Steve Jordan. TE: Gary 7immerman T
- 1988-Joey Browner, S; Chris Doleman, DE; Carl Lee, CB; Keith Millard, DT; Scott Studwell, LB; Anthony Carter, WR; Steve Jordan, TE; Wade Wilson, QB; Gary Zimmerman, T
- 1989-Joey Browner, S; Chris Doleman, DE; Carl Lee, CB; Keith Millard, DT; Steve Jordan, TE; Randall McDaniel, G; Gary Zimmerman, T
- 1990-Joey Browner, S; Chris Doleman, DE; Carl Lee, CB; Steve Jordan, TE; Randall McDaniel, G
- 1991-Steve Jordan, TE: Randall McDaniel, G: Henry Thomas NT
- 1992-Chris Doleman, DE; Randall McDaniel, G; *Audray McMillian, CB; Todd Scott, S; Henry Thomas, DT; Gary Zimmerman, T
- 1993-Cris Carter, WR; Chris Doleman, DE; Randall McDaniel, G; John Randle, DT
- 1994-Cris Carter, WR: Jack Del Rio, LB: Randall McDaniel, G; Warren Moon, QB; John Randle, DT; Fuad Reveiz, K
- 1995-Cris Carter, WR: Randall McDaniel, G: Warren Moon QB: John Randle, DT
- 1996-Cris Carter, WR; Randall McDaniel, G; John Randle, DT
- 1997-Cris Carter, WR: Randall McDaniel, G: John Randle, DT; Todd Steussie, T
- 1998-Gary Anderson, K; Cris Carter, WR; Jeff Christy, C; Randall Cunningham, QB; *Ed McDaniel, LB; Randall McDaniel, G; Randy Moss, WR; John Randle, DT: Robert Smith, RB: Todd Steussie, T
- 1999-Mitch Berger, P; Cris Carter, WR; Jeff Christy, C; Randall McDaniel, G; Randy Moss, WR
- 2000-Matt Birk, C; Cris Carter, WR; Daunte Culpepper, QB; Robert Griffith, S; *Randy Moss, WR; *Robert Smith, RB; Korey Stringer, T
- 2001-*Matt Birk, C; Byron Chamberlain, TE
- 2002-Michael Bennett, RB; *Randy Moss, WR
- 2003-Matt Birk, C; Corey Chavous, S;
- Daunte Culpepper, QB; *Randy Moss, WR 2004-Matt Birk, C; Daunte Culpepper, QB; Kevin Williams, DT
- 2005-Koren Robinson, KR; Darren Sharper, S
- 2006-Matt Birk, C; Steve Hutchinson, G; Kevin Williams, DT; Pat Williams, DT
- 2007-Matt Birk, C; Steve Hutchinson, G; Adrian Peterson, RB: Tony Richardson, FB: Darren Sharper, S; Kevin Williams, DT; Pat Williams. DT
- 2008-Jared Allen, DE; Steve Hutchinson, G; Adrian Peterson, RB; Kevin Williams, DT; Pat Williams, DT; Antoine Winfield, CB
- Rold Starter
- *Did not play

AP-Associated Press: CPFN-College & Pro Football Newsweekly; FD-Football Digest; FN-Football News; NEA-Newspaper Enterprise Assoc.; PFW-Pro Football Weekly: PFWA-Pro Football Writers of America: SI-Sports Illustrated; TSN-The Sporting News; UPI-United Press International: USA-USA Today

MOST PRO BOWL STARTS

- Bandall McDaniel G 11
- 7 Alan Page, DT
- 7 Ron Yary, T
- John Randle, DT 6
- Chris Doleman, DE 5

1020-00 1968-71, '73-75 1971-77 1993-98 1987-90, '92

1978-Matt Blair, LB; Ahmad Rashad, WR

COACH: BRAD CHILDRESS

				6	

						AUT	. DIME
9/11 W 9/17 W 9/24 L 10/1 L 10/8 W 10/22 W 10/30 L 11/15 L 11/12 L 11/12 L 11/12 K 11/12 L 11/26 W 12/13 L 12/10 W 12/17 L 12/21 L 12/21 L	16-1 1 1 2 2 3 3 1 1 3 1 1 3 1 1 3	9-16 3 OT 6-19 2-17 6-17 1-13 7-23 0-24 1-26 3-23 0-20 3-26 7-9 1-41	@ Ca Ch @ De @ @ Gr @ Gr @ Ar @ 0 NY @ St	90,608 63,623 63,754 71,972 63,906 68,118 63,819 68,088 63,924 73,070 63,483 62,221 60,861 63,677 70,864 63,557			
Total First Downs Rushing Passing Penalty 3rd Down: Pet the Down: Pet the Down: Pet Possession Avg. Total Net Yards Avg. Per Game Total Rushes Net Yards Rushing Avg. Per Game Total Rushes Net Yards Passing Avg. Per Game Total Rushes Net Yards Passing Net Puntig Aveg. Penalties/Ratil Lost Touchdowns Rushing Passing Returns	p/Att. pst ssing s			16 2 77/22 71 31:3 15/2 71 31:3 308 102 4 494 40 3102 195 43/27 34(3) 61 2 94/35 123/90 31/1 2 2 94/42 94/35	12 1750 1553 10.0 11.4 17 13.9 15.8 10.8 12 13.2 19 12 12.5 10.1 1.5 13	3 59 75 75	0pp. 272 53 192 4/215 34.4 4/215 34.4 4803 300.2 985 61.6 3348 3818 238.6 0/197 44015 593 348 3818 238.6 0/197 4405 593 348 328.6 0/197 4405 593 348 3818 282.5 348 348 3818 282.5 348 348 348 348 348 348 348 348 348 348
Score by Periods Vikings Opponents		1 6 7	2 49 129	3 54 73	4 110 68	OT 3 0	T 282 327
Scoring Longwell C. Taylor Robinson McMullen Pinner T. Taylor Moore Dugan Fason Henderson Jackson Br. Johnson Leber Owens Smoot Wiggins K. Williams Winfield VIKINGS OPPONENTS	Ru Re 6 0 0 4 0 2 3 0 0 1 0 0 1 0 0 1 0 0 1 0 0 0 0 1 0 0 0 1 0 0 0 1 0 0 12 13 9 15	Rt 0 0 1 0 0 1 0 0 1 0 0 1 0 1 0 1 7 8	1 pt. 27/28 	2 pt. -	FG 21/25 	S 	T 90 36 24 18 18 18 18 6 6 6 6 6 6 6 6 6 6 6 6 6 6
Field Goals Longwell VIKINGS OPPONENTS Longwell: (46G, 54 (26G, 20G) (33G, (46G, 54 (49N) () () Opponents: (27G, 2 28G) (33G) (42G, 2 (21G, 50G, 41N) (; 44G) (42G, 53G)	N, 31G) (2 6N) () (21						
Passing B. Johnson Jackson	Att. 439 81		np. 270 47	Yards 2750 475	Pct 61.5 58.0		./Att. 6.3 5.9

Passing	Att.	Cmp.	Yards	Pct	Yd./Att.	TD	TD%	Int.	Int%	Lg	Sack/Lost	Rating
B. Johnson	439	270	2750	61.5	6.3	9	2.1	15	3.4	46	29/200	72.Õ
Jackson	81	47	475	58.0	5.9	2	2.5	4	4.9	50	8/37	62.5
Bollinger	18	13	146	72.2	8.1	0	0.0	1	5.6	50	6/42	72.9
Longwell	1	1	16	100.0	16.0	1	100.0	0	0.0	16t	0/0	158.3
Moore	1	1	15	100.0	15.0	1	100.0	0	0.0	15t	0/0	158.3
VIKINGS	540	332	3402	61.5	6.3	13	2.4	20	3.7	50	43/279	72.2
OPPONENTS	599	355	4015	59.3	6.7	15	2.5	21	3.5	82t	30/197	73.1

HILDRESS			RI NI	COR	D: 6-10						
USUAL STARTE OFFENSE WR Travis Taylo LT Bryant McKin LG Steve Hutchi C Matt Birk (16) RG Artis Hicks (RT Marcus John TE Jim Kleinsass WR Troy William OB Brad Johnso RB Chester Tayl FB Tony Richard bold/purple= Prr	r (16) inie (16) nson (16) 14) ison (10) ser (12) ison (11) n (14) or (15) ison (7)	i) I	ES STARTED DEFENSE DE Darrion Scott (13) DT Kevin Williams (16) DT Fat Williams (16) DE Kenechi Udeze (15) LB Ben Leber (11) LB LJ. Henderson (16) CB Antoine Winfield (16) CB Faed Smoot (10) SS Darren Sharper (16) FS Dwight Smith (14)								
				_							
Rushing C. Taylor Pinner Moore Fason Br. Johnson Jackson Be. Johnson T. Taylor VIKINGS OPPONENTS		Att. 303 43 24 18 29 15 5 4 1 442 348	Yds. 1216 190 131 99 82 77 12 8 5 1820 985	Avg. 4.0 4.6 5.5 5.5 2.8 5.1 2.4 2.0 5.0 4.1 2.8	Long 95t 21 15 10 13 3 5 5 95t 59t	TD 6 3 0 1 1 1 0 0 0 12 9					
Receiving T. Taylor Moore Wiggins C. Taylor Williamson Robinson Robinson Bichardson Be. Johnson Dugan Be. Johnson Dugan Ovens Vance Fason Pinner VIKINGS OPPONENTS		No. 57 46 42 37 29 23 13 9 8 7 6 4 3 2 332 3355	Yds. 651 468 386 288 455 381 307 111 156 40 47 45 319 15 3402 4015	Avg. 11.4 10.2 8.4 6.9 12.3 13.1 13.3 8.5 17.3 5.0 6.7 7.5 8.3 6.3 7.5 10.2 11.3	Long 36 50 24 24 40 40t 25 40 10 14 16t 12 28 50 82t	TD 3 1 1 0 4 2 0 0 1 0 1 0 0 1 3 15					
Punt Returns Moore Gordon Smith VIKINGS OPPONENTS	No. 36 1 38 50	FC 9 0 9 21	Yds 365 1 8 374 485	Avg 10.1 1.0 8.0 9.7 9.7	Long 71t 1 8 71t 45t	TD 1 0 1 1					
Kickoff Returns Be. Johnson Williamson Pinner Moore Owens Rosenthal VIKINGS OPPONENTS		No. 45 14 1 1 66 59	Yds 1054 324 76 25 0 13 1492 1369	Avg 23.4 23.1 19.0 25.0 0.0 13.0 22.6 23.2	Long 65 44 24 25 0 13 65 99t	TD 0 0 0 0 0 0 1					
Punting Kluwe Longwell	No. 93 1 94	Yds 3934 27 3961	Avg 42.3 27.0 42.1	Net 35.6 27.0 35.5	7 28 0 1	LG BK 68 0 27 0 68 0					

Tackies - Henderson (142), Smith (98), Harris (96), Sharper (93), Winfield (88) Sacks - Scott (5.5), K. Williams (5.0), Edwards (3.0), Henderson (3.0), Leber (3.0), Mitchell (3.0), Harris (2.5), Sharper (1.0), Smith (1.0), Thomas (1.0), P. Williams (1.0), Team (1.0).
Interceptions, TDs - Smith (4), Winfield (4.1), Sharper (4), Harris (3), Henderson (0.1), Orifield (3.1), Sever (1.1), Leber (1.1), Alex (1.1), Starper (4), Harris (3), Henderson

(2,1), Griffin (2), Smoot (1,1), Leber (1).

COACH: BRAD CHILDRESS 62 915

RECORD: 8-8

	2007					CUA	CH:	BRAD (HILDF	1522				K	CORD:	
9/9 W 24-3 9/16 L 17-20 0T 9/23 L 10-13 9/30 L 16-23 10/14 W 34-31 10/21 L 14-24 10/28 L 16-23 11/14 W 35-17 11/11 L 0-34 11/25 W 42-10 11/25 W 42-10 12/2 L 1-32 12/2 L 2-32 12/20 L </td <td colspan="3">Atlanta @ Detroit @ Kansas City Green Bay @ Chicago @ Dallas Philadelphia San Diego @ Green Bay Qakland @ N.Y. Giants Detroit @ San Francisco Chicago Washington @ Derver</td> <td colspan="3">T @ Detroit 61,771 3 @ Kansas City 78,038 3 Green Bay 63,779 1 @ Chicago 62,174 4 @ Dallas 63,019 7 San Diego 63,043 4 @ Dallas 63,043 4 @ Green Bay 70,945 2 Oakland 62,996 7 @ N.Y. Giants 78,591 0 Detroit 62,996 7 @ San Francisco 68,050 3 Chicago 63,800 2 Washington 63,800</td> <td>'8,038 33,779 32,174 33,432 33,019 33,043 '0,945 32,960 '8,591 32,996 38,050 33,800 33,634</td> <td>OF Wi LT LG CI RG RT TE TE Wi QB RB FB</td> <td>FENSE R Bobb Bryant Steve Matt Bi Antho Ryan (Visanti Jim Ki R Robe Tarvar Adriar Tony F</td> <td>y Wade McKinn Hutchin</td> <td>(12) ie (16) son (16 coe (19 coe (19 r (10) son (12) on (12) on (12) on (3)</td> <td>6)) 5)</td> <td colspan="2">ED DEFENSE DE Kenechi DT Kevin V DT Pat Wil DE Ray Edv LB Ben Leb LB E.J. Hen LB Chad Gi CB Antoine CB Cedric C SS Darren FS Dwight</td>			Atlanta @ Detroit @ Kansas City Green Bay @ Chicago @ Dallas Philadelphia San Diego @ Green Bay Qakland @ N.Y. Giants Detroit @ San Francisco Chicago Washington @ Derver			T @ Detroit 61,771 3 @ Kansas City 78,038 3 Green Bay 63,779 1 @ Chicago 62,174 4 @ Dallas 63,019 7 San Diego 63,043 4 @ Dallas 63,043 4 @ Green Bay 70,945 2 Oakland 62,996 7 @ N.Y. Giants 78,591 0 Detroit 62,996 7 @ San Francisco 68,050 3 Chicago 63,800 2 Washington 63,800			'8,038 33,779 32,174 33,432 33,019 33,043 '0,945 32,960 '8,591 32,996 38,050 33,800 33,634	OF Wi LT LG CI RG RT TE TE Wi QB RB FB	FENSE R Bobb Bryant Steve Matt Bi Antho Ryan (Visanti Jim Ki R Robe Tarvar Adriar Tony F	y Wade McKinn Hutchin	(12) ie (16) son (16 coe (19 coe (19 r (10) son (12) on (12) on (12) on (3)	6)) 5)	ED DEFENSE DE Kenechi DT Kevin V DT Pat Wil DE Ray Edv LB Ben Leb LB E.J. Hen LB Chad Gi CB Antoine CB Cedric C SS Darren FS Dwight	
	Total First Downs Rushing Passing Penalty 3rd Down: Made/A 3rd Down: Pct 4th Down: Made/A 4th Down: Pct. Possession Avg. Total Net Yards Avg. Per Game Total Plays Avg. Per Play Net Yards Rushing				Minr 29 13 2 69/20 34. 7/1 53. 29:2 537 336. 96 5. 263	4 1 9 4 0 5 3 8 2 9 2 4 6 4	ç	Opp. 305 67 222 16 94/234 40.2 7/18 38.9 30:38 5410 338.1 1063 5.1 1185		son on e mson ger rdson 1 1 GS NENTS			Att. 238 157 54 20 2 5 6 7 2 2 2 1 494 379	Yds. 1341 844 260 113 29 18 15 13 7 3 9 2634 1185	5.4 4.8 5.7 14.5 3.6 2.5 1.9 3.5 1.5 -9.0 5.3 3.1	
	Avg. Per Game Total Rushes Net Yards Passing Avg. Per Game Sacked/Yards Los Gross Yards Passi Att./Completions Completion Perceu Had Intercepted Punts/Average Net Punting Avg. Penatlies/Yards Fumbles/Ball Lost Touchdowns Rushing Passing Returns	ing			164. 49 274 171. 38/19 2933 432/24 57. 1 81/44. 81/37. 86/66 27/1 4 2 2/1 4 2 1	6 4 5 6 3 8 9 6 4 7 0 2 6 3 2	64 8 8	74.1 379 4225 264.1 88/275 4500 16/415 64.2 15 2/46.1 2/40.5 10/763 37/16 32 7 22 3	Recei Wade Fergu: Rice Taylor Shianu Peters Willian Richan Alliso Dugar Moore Kleins Mills Tahi VIKIN OPPO	son coe con mson rdson 1 asser			No. 54 32 31 29 27 19 18 11 8 7 6 4 2 249 415	Yds. 647 391 396 281 323 268 240 89 122 57 48 433 266 7 2938 4500	12.8 9.7 12.0 14.1 13.3 8.1 15.3 8.1 15.3 8.0 10.8 13.0 7.0 11.8	
	Score by Periods VIKINGS OPPONENTS		1 82 63	2 107 110	3 66 60	4 110 72	0 0 6	T 365 311	Wade Moore VIKIN	GS		No. 16 13 29	FC 11 8 19	Yds 112 130 242	7.0 10.0 8.3	
	Scoring Longwell Peterson Taylor Rice Jackson Wade K. Williams Allison Edwards Ferguson Greenway Griefin	7 0 3 0 0 0 0 0 0 0	1 0 0 0 4 0 0 0 3 0 0 2 0 1 0 1 1 0 0 1 0 1	1 pt. 39/40 -	2 pt. 2 	FG 20/24 	S 	T 99 78 42 24 22 18 12 6 6 6 6 6	Kicko Alliso Villia Peters Gordo Dugar Grigst Moore Shian VIKIN	mson ion in i i i i i i i i i i i i i i i	15	43	6 No. 20 17 16 2 1 1 1 59 65	440 Yds 574 387 412 48 18 20 0 1461 1441	Avg 28.7 22.8 25.8 24.0 18.0 2.0 20.0 0.0 24.8	
	Kleinsasser Sharper Shiancoe Smith Williamson Winfield		1 0 0 1 1 0 0 1 1 0 0 1		 			6 6 6 6 6	Puntin Kluwe VIKIN OPPOI	GS		No. 81 81 82	Yds 3621 3621 3780	Avg 44.7 44.7 46.1	Net 37.0 37.0 40.5	
	Bollinger	0 22 1 7 2	00 29	39/40 31/31	1 3/3 0/1	20/24 28/32	 1 2	2 365 311	Tackle (80),		derson (1				er (88), Gri Henderson	
	Field Goals Longwell VIKINGS OPPONENTS Longwell: (49G), (32C 32G, 48G), (57N), (), (53N), (22G) Opponents: (44N, 45C 45G), (20G, 59N, 27G, (37G), (29G, 47G), (26	(30G, 3	38G), ((46G, 26G),	(), (48G,	46G), (42	G, 480	i),	Grigst Interc	oy (1.0), eptions,	James (1	.0), Mitc 1ith (4,1)	chell (1.0), Sharp	0). ver (4,1),	Henderson (2.0), TEAN K. Williams	
	(37G), (29G, 47G), (26 Passing Jackson	ŀ	G, 30G Att. 194) Cmp. 171	Yards 1911	P (58	ct	Yd./Att.	TD 9	TD%	Int. 12	Int%	6	Lg 71	Sack/Lost	

USUAL STARTE OFFENSE WR Bobby Wadd LT Bryant McKin LG Steve Hutchi C Matt Birk (16) RG Anthony Her RT Ryan Cook (TE Visanthe Shia TE Jim Kleinasa: WR Robert Ferg QB Tarvaris Jack RB Adrian Pete FB Tony Richart bold/purple= Pn	e (12) inie (16) inson (16) rera (12) 16) ancoe (15 ser (10) uson (12) (son (12) (son (9) ison (3)	i) 5)	STARTED DEFENSE DE Kenechi Udeze (15) DT Kevin Williams (16) DE Ray Edwards (11) LB Ben Leber (10) LB Chad Greenway (16) CB Antoine Winfield (10) CB Cedric Griffin (16) SS Darren Sharper (16) FS Dwight Smith (13)							
Rushing Peterson Taylor Jackson Moore Williamson Bollinger Tahi Richardson Dugan Allison Wade VIKINGS OPPONENTS		Att. 238 157 54 20 2 5 6 7 2 2 1 494 379	Yds. 1341 844 260 113 29 18 15 13 7 3 -9 2634 1185	Avg. 5.6 5.4 4.8 5.7 14.5 3.6 2.5 1.9 3.5 1.5 -9.0 5.3 3.1	Long 73t 32 17 26 10 6 4 4 3 -9 84t 30t	TD 12 7 3 0 0 0 0 0 0 0 0 0 0 22 7				
Receiving Wade Ferguson Rice Taylor Shianoo Peterson Williamson Richardson Alison Dugan Moore Kleinasaser Mills Tahi VIKINGS OPPONENTS		No. 54 32 31 29 27 19 18 11 8 7 6 4 2 249 415	Yds. 647 391 396 281 323 268 240 89 122 57 48 43 26 7 2938 4500	Avg. 12.0 12.2 12.8 9.7 12.0 14.1 13.3 8.1 15.3 8.1 8.0 10.8 13.0 7.0 11.8 10.8	Long 40 71 60t 79 60t 12 35 27 20 26 18 7 79 81t	TD 3 1 4 0 1 1 1 0 0 0 1 0 0 12 22				
Punt Returns Wade Moore VIKINGS OPPONENTS	No. 16 13 29 43	FC 11 8 19 6	Yds 112 130 242 440	Avg 7.0 10.0 8.3 10.2	Long 17 42 42 89t	TD 0 0 1				
Kickoff Returns Allison Williamson Peterson Gordon Dugan Grigsby Moore Shiancoe VIKINGS OPPONENTS		No. 20 17 16 2 1 1 1 59 65	Yds 574 387 412 48 18 2 20 0 1461 1441	Avg 28.7 22.8 25.8 24.0 18.0 2.0 20.0 0.0 24.8 22.2	Long 104t 56 53 27 18 2 20 0 104t 55	TD 1 0 0 0 0 0 0 0 1 1 0				
Punting Kluwe VIKINGS OPPONENTS	No. 81 81 82	Yds 3621 3621 3780	Avg 44.7 44.7 46.1	Net 37.0 37.0 40.5	9 34 7	G BK 10 0 10 0 19 0				
Defensive Leaders:										

enderson (155), Greenway (130), Leber (88), Griffin (81), Sharper

vards (5.0), Leber (5.0), Udeze (5.0), Henderson (4.5), Robison (4.5), (3.0), K. Williams (3.0), P. Williams (2.0), TEAM (2.0), Evans (1.0),), James (1.0), Mitchell (1.0). **s., TDs** - Smith (4.1), Sharper (4.1), K. Williams (2.2), Greenway eld (1.1), Gordon (1), Leber (1).

Passing	Att.	Cmp.	Yards	Pct	Yd./Att.	TD	TD%	Int.	Int%	Lg	Sack/Lost	Rating
Jackson	294	171	1911	58.2	6.5	9	3.1	12	4.1	71	19/70	70.8
Holcomb	83	42	515	50.6	6.2	2	2.4	1	1.2	40	12/87	73.1
Bollinger	50	33	391	66.0	7.8	1	2.0	1	2.0	50	7/36	88.0
Rice	2	2	94	100.0	47.0	0	0.0	0	0.0	79	0/0	118.8
Kluwe	1	1	27	100.0	27.0	0	0.0	0	0.0	27	0/0	118.8
Moore	1	0	0	0.0	0.0	0	0.0	0	0.0	0	0/0	39.6
Taylor	1	0	0	0.0	0.0	0	0.0	0	0.0	0	0/0	39.6
VIKINGS	432	249	2938	57.6	6.8	12	2.8	14	3.2	79	38/193	74.2
OPPONENTS	646	415	4500	64.2	7.0	22	3.4	15	2.3	81t	38/275	86.3

2008

COACH: BRAD CHILDRESS

RECO	RD: 1	10-6
------	-------	------

2008 COACH: BRAD CHILDRESS RECORD: 10-0											
9/14 L 11 9/21 W 21 9/28 L 31 10/6 W 31 10/12 W 11 10/19 L 41 11/2 W 21 11/19 W 21 11/16 L 1: 11/23 W 31 11/30 W 33 12/71 W 21 12/14 W 33 12/21 L 1: 12/28 W 31	8-15 Indiai 0-10 Carol 0-17 at Ter 0-27 at Ne 2-10 Detron 1-48 at Ch 8-27 Green 3-19 at Jac 0-12 at Jac 0-14 Chica 0-15 at Jac 5-14 at Aria 7-24 Attan	nnessee w Orleans it ton ton Bay mpa Bay cksonville tgo troit zona	$\begin{array}{c} 71,004\\ 63,585\\ 62,628\\ 69,143\\ 70,015\\ 62,867\\ 62,235\\ 62,839\\ 63,845\\ 65,278\\ 65,278\\ 65,064\\ 63,722\\ 50,444\\ 64,457\\ 62,889\\ 63,761\end{array}$	(S0) (S0) (S0) (S0) (S0) (S0) (S0) (S0)	USUAL S OFFENSE WR Bobb TE Visant LG Steve C Matt Bi RG Antho RT Ryan TE Jim KI WR Bern: QB Gus F RB Adria bold/purg	DEFENSE DE Jared Allen (16) DT Kevin Williams (16) DT Pat Williams (14) DE Ray Edwards (15) LB Chad Greenways (15) LB Napoleon Harris (5) CB Antoine Winfield (16) CB Cedric Griffin (15) SS Darren Sharper (16) FS Madieu Williams (9)					
PLAYOFFS 1/4/09 L 14	4-26 Phila	delphia	61,746	(S0)							
Passing Penalty 3rd Down: Made// 3rd Down Pct 4th Down Pct Possession Avg. Total Net Yards Avg. Per Game Total Plays Avg. Per Game. Met Yards Rushing Avg. Per Game.	Att	119 150 23 86/218 39.4 9/18 50.0 31:19 5294 330.9 1014 5.2 2338 146 1			Receiving Wade Berrian Taylor Shiancoe Peterson Tahi Rice Allison Keinsasser Mills Ferguson Dugan Tapeh VIKINGS OPPONENTS		No. 53 48 45 42 21 16 15 10 6 5 3 2 1 267 324	Yds. 645 964 399 596 125 37 141 109 92 65 25 25 12 7 3217 3753	Avg. 12.2 20.1 8.9 14.2 6.0 2.3 9.4 10.9 15.3 13.0 8.3 6.0 7.0 12.0 11.6	Long 59t 99t 47t 40 166 7 23t 21 34 23 9 9 7 99 7 7 99t 75	TD 2 7 2 7 0 0 4 0 0 0 0 0 0 0 222 15
Completion Pct Had Intercepted Punts/Average Net Punting Avg Penalties/Yards Fumbles/Ball Lost Tourebdowns	tions			3753 530/324 530/324 61.1 12 .80/43.5 39.1 09/1002 34/13 36	Interceptions Leber Sapp Winfield M. Williams Sharper Gordon Johnson Griffin VIKINGS OPPONENTS		No. 2 2 2 1 1 1 1 1 2 7	Yds. 29 13 5 -1 12 0 -2 56 329	Avg. 14.5 6.5 2.5 -0.5 12.0 0.0 0.0 -2.0 4.7 19.4	Long 28 14 4 0 12 0 0 -2 28 59t	TD 0 0 0 0 0 0 0 0 0 0 0 2
Rushing Passing Returns VIKINGS OPPONENTS Scoring F Longwell	1 94 78 Ru Re Rt 0 0 0		4 OT 110 0 66 0 FG S 29/34	10 15 11 	Opp. Fumble Re Leber Winfield Sharper Harris Johnson E.J. Henderson Thomas P. Williams VIKINGS	PC.	No. 2 2 1 1 1 1 1 1 1 3	Yds 10 28 20 27 7 0 0 0 92	Avg 2.5 14.0 10.0 27.0 7.0 0.0 0.0 0.0 7.1	Long 10 19t 20 27t 7 0 0 0 27t 27t	TD 0 1 0 1 0 0 0 0 0 2
Berrian Shiancoe Taylor Rice Wade Winfield	$\begin{array}{cccccccccccccccccccccccccccccccccccc$		-	- 60 - 48 - 42 - 36 - 24 - 12 - 12	OPPONENTS Punting Kluwe VIKINGS OPPONENTS	No. 73 73 80	10 Yds 3473 3473 3481	10 Avg 47.6 46.9 43.5	1.0 Net 35.0 35.0 39.1	13 23	1 62 1 62 1 66 0
Frerotte Harris Allen VIKINGS 1 OPPONENTS 1	$\begin{array}{cccccccccccccccccccccccccccccccccccc$	40/40 0/1 35/35 1/1	29/34 26/36	- 6 - 6 2 4 3 379 1 333	Punt Returns Berrian Gordon Allison Wade VIKINGS	No. 7 15 9 3 34	FC 5 11 4 23	Yds 114 66 58 35 273	Avg 16.3 4.4 6.4 11.7 8.0	Long 82t 20 27 20 82t	TD 1 0 0 1
Field Goals Longwell VIKINGS OPPONENTS Longwell: (37, 27) (45, : (42, 23) (54, 47WR) (45 Opponents: (42, 33B) (5 48), (47, 40, 52WR) (35 (51, 30, 42, 20, 48WR)	1-19 0/0 0/0 27, 53, 46, 28, 4 3, 37) (54, 32, 2 30N, 47) (43) (2 9, 26, 29, 26, 46	10/10 7/9 10/10 7/9	40-49 6/9 9/15 RU) (53, 33, 34B) (29) (48 3, 46WL) (41 VL) (25, 23, 3	50+ 6/6 2/3 30) (38B, 26) 3, 50) 0) (26, 42B, 39) (-) (22)	OPPONENTS Kickoff Returns M. Hicks Taylor Reynaud Allison Gordon Kleinsasser	42	8 29 10 8 6 2 3	624 Yds 690 234 201 100 61 36	14.9 Avg 23.8 23.4 25.1 16.7 30.5 12.0	76t Long 38 37 49 22 42 14	4 TD 0 0 0 0 0 0
Rushing Peterson Taylor Jackson Berrian Frerotte Dugan Allison Kluwe VIKINGS OPPONENTS	At 36 10 2	t. Yds. Avg 33 1760 4.1 39 4.0 1 11 399 4.0 126 1.45 5.5 19 7 0.4 19 7 0.4 1 1 1.8 1 1 1.7 19 2338 4.5	Lg 67t 21t 621t 629 514 532 14 5 2 1 -7 567t	TD 10 4 0 1 0 0 0 15 10	Tahi Peterson VIKINGS OPPONENTS Defensive Leadi Tackles - Greenw Sacks - Allen (14 Interceptions, TD	ay (150), Griffin .5), K. Williams	(8.5), Gree	nway (5.5)	, Edward	s (5.0)	0 0 0 0
Passing Frerotte Jackson Taylor Rice VIKINGS OPPONENTS	1 452 2	np. Yards 178 2157 88 1056 1 4 0 0 267 3217 324 3753	Pct 59.1 59.1 100.0 0.0 59.1 61.1	Yd./Att. 7.17 7.09 4.00 0.0 7.12 7.08	TD TD% 12 4.0 9 6.0 1 100.0 0 0.0 22 4.9 15 2.8	Int. Int ^e 15 5. 2 1. 0 0. 0 0. 17 3. 12 2.	0 99 3 59 0 4	it It D It	ck/Lost 29/164 14/97 0/0 0/0 43/261 45/304	Ratin 73. 95. 122. 39. 81. 82.	7 4 9 5

HOMES OF THE VIKINGS





The Vikings played their home games for 21 seasons (1961-81) at Metropolitan Stadium. The team has played its games for the last 27 seasons (1982-2008) at the Hubert H. Humphrey Metrodome. Funded initially through the sale of 30-year bonds, the Metrodome's debt was retired 14 years ahead of schedule.

The Vikings have called two stadiums "home" in their 49-year history. Metropolitan Stadium in Bloomington, Minnesota, and the Hubert H. Humphrey Metrodome in Minneapolis, Minnesota. On September 10, 1961, the Vikings played their first-ever home game, a 21-17 preseason loss to the LA Rams at Metropolitan Stadium. Over 21 seasons the Vikings compiled a 97-59-4 record, including playoffs, at Met Stadium and possessed one of the most dominant home field advantages in professional football. December 20, 1981, marked the last game ever played at the Met, a 10-6 loss to the Kansas City Chiefs. Capacity of the Met was 48,446 in the stadium's final year.


The Vikings moved indoors in 1982 to the Metrodome in downtown Minneapolis. Seating capacity for the Metrodome is 64,121. It also features two Sony Jumbotron replay screens, 115 private suites owned and operated by the Vikings. In 27 seasons at the Metrodome the Vikings have a 143-79 record, which includes a 6-5 mark in NFL playoff action. The 2009 season marks the Vikings' Staft campaign playing their home games in the Metrodome, 7 seasons longer than the Vikings played at Metropolitan Stadium. Construction of the Metrodome was financed through a successful partnership of public and private interests. Funded initially through the sale of 30-year bonds, the facility's debt was retired 14 years ahead of schedule. The Minnesota Vikings were largely responsible for the tenant-generated portion of the funding that retired that debt. The Metrodome has been host to many marquee sporting events, including Super Bowl XXVI, the 1987 and 1991 World Series, the 1985 Major League Baseball All-Star Game, the 1992 NCAA Final Four basketball tournament and the 1998 NFC Championship Game. The Metrodome hosted an NCAA Men's Basketball Regional in 2000, 2003, and 2005 and the 2001 NCAA Men's Final Four.

Metropolitan Stadium

First Vikings Regular Season Game: vs. Chicago (9/17/61), 37-13 Vikings win Total Vikings Home Record at Met Stadium: 97-59-4 (.606), 160 games (regular season/playoffs)

Hubert H. Humphrey Metrodome

First Vikings Regular Season Game: vs. Tampa Bay (9/12/82), 17-10 Vikings win Total Vikings Home Record at Metrodome: 143-79-0 (.644), 222 games (regular season/playoffs)





EXTRA POINTS

2009 VERIZON WIRELESS VIKINGS TRAINING CAMP

In 2009, the Minnesota Vikings will call Mankato their summer home for the Verizon Wireless Vikings Training Camp for the 44th-straight season. More than 50,000 fans attended the 2008 Verizon Wireless Vikings Training Camp to observe daily practices and take part in all the fun and fanfare in the Vikings Villace.

Players report for camp in late July on the campus of Minnesota State University, Mankato.

The team typically practices twice daily and the Northland Ford Autograph Zone will return in 2009 where fans can get their favorite players' autographs following selected practices. On the afternoon of opening day, July 31, the

Vikings will hold a team introduction in Blakeslee Stadium. Verizon Wireless Vikings Training Camp will conclude on Wednesday, August 12 with Fan Appreciation Day including a full-team autograph session following the morning practice.

For a full schedule of practice dates and times, event listings and more information, visit www.vikings.com.

Training Camp Facts

Location: Mankato is located 90 miles south of the Twin Cities off of Highway 169.

Headquarters: Verizone Wireless Vikings Training Camp headquarters is at Gage Hall on the campus of Minnesota State University, Mankato.

Media: All media should report to the Verizon Wireless Vikings Training Camp media headquarters in Pennington Hall on the campus of MSU, Mankato. Credentials and parking information will be distributed at Pennington Hall.



Minnesota State University, Mankato's Blakeslee Stadium has played host to Vikings training camps since 1966. From 1961-65 the Vikings held training camp on the campus of Bemidji State University.

VIKINGS TV PROGRAMMING KEEPS FANS IN THE GAME

Vikings Weekly is a 52 week feature oriented show that takes you inside the lives of your favorite Vikings players. Emmy Award winning host Ann Carroll gives you exclusive access to the Purple all year long. Vikings Weekly initially airs in-season on KMSP Fox 9 and during the offseason on FS North. All re-airs are on FS North.

Vikings GamePlan is an in-season football X's and 0's show hosted by the radio play-by-play voice of the Vikings - Paul Allen. PA takes you thru the upcoming matchup with exclusive film sessions with head coach Brad Childress, player interviews and much more. Vikings GamePlan initially airs in-season on KMSP Fox 9 with re-airs on FS North.





2009 VIKINGS PRESEASON TELEVISION



Ari Wolfe





Mike Mayock

The 2009 Vikings Preseason TV broadcasts return veteran voices Ari Wolfe and Mike Mayock to the booth for the 3rd season. The crew will bring Vikings fans 3 games in the preseason- August 14 at Indianapolis, August 21 vs. Kansas City and September 4 vs. Dallas. The excitement and competition of preseason football will come to life as players fight for a roster spot with the Vikings and chase their dreams of playing in the NFL.

Wolfe joined the Vikings in 2007 after establishing himself as a fast-rising and versatile broadcasting voice in professional and college sports. Wolfe works as the football and basketball voice of the University of Louisville Cardinals and handles the coaches shows. In 2005 Wolfe's work was recognized with an Emmy Award for Outstanding Achievement in Play-by-Play for his work with Louisville.

Wolfe has more than a decade of experience in pro sports as a play-by-play man in the Arena Football League and is the voice of the Philadelphia Soul. He has been a sideline reporter for the AFL championship game, the ArenaBowl. Wolfe has served as a sideline reporter for NFL football, called NFL Europa games on Fox and NFL Network and in 2005 handled preseason TV for the Philadelphia Eagles. Wolfe is a native of Madison, WI and earned his bachelor's degree at Emory University. He went on to finish a master's degree at Southern California where he handled play-by-play and color for USC football, basketball and baseball as a student at KSCR radio in Los Angeles.

Mayock brings the unique perspective of a former NFL player and seasoned broadcaster to the Vikings booth again in 2009. Mayock is a fixture on NFL Network and has established himself as an expert voice on the NFL Draft. Mayock has climbed the ranks in the broadcasting business starting in the early 1990s at ESPN covering college and Canadian Football League action. He moved to CBS to work on college football and basketball coverage for the network from 1996-99. Mayock called college football games on Fox Sports Net in 2000 and moved to ABC Sports as a college football analyst in 2001.

Mayock brings the knowledge of the game and perspective from the field he gained as an NFL DB with the NY Giants from 1982-83 and a standout at Boston College where he was inducted to the Eagles Hall of Fame. As a Giant, Mayock played under the legendary Bill Parcells in his 1st season with the club in '83. Mayock entered the NFL as a 10th-round draft pick by the Pittsburgh Steelers and head coach Chuck Noll in 1981. Mayock's father, Mike, was a 1955 draft pick of the Steelers as an end out of Villanova.



MINNESOTA VIKINGS RADIO NETWORK VOICES OF THE VIKINGS

Entering his 8th season in 2009 as the Vikings radio play-by-play voice is KFAN-AM radio mid-day personality Paul Allen. Joining Allen as the color commentator is former Vikings LB and coach Pete Bercich.

Allen served as the Vikings Internet web cast play-by-play voice during the 2000 season and called one Vikings game during the 2001 season.

Bercich returns for his 3rd season with the broadcasts in 2009 and brings a decade of NFL experience from the field and sideline. A 7th-round draft pick by the Vikings in 1994, Bercich overcame the odds and played for the team from 1995-2000. A standout special teamer, Bercich parlayed his knowledge of the game into a job coaching with the team from 2002-05.

Joining Allen and Bercich from the sidelines and co-hosting the pre-game show will be former Vikings punter Greg Coleman. Coleman punted for the Vikings from 1978-87 and is the team's all-time leader in punts (721), punting yards (29,391), punts inside the 20 (154) and ranks 4th in career average (40.8 yards per punt).



Pete Bercich, Paul Allen and Greg Coleman



KFAN-AM (1130) and KTLK (100.3 FM) serve as the flagship stations for the Minnesota Vikings Radio Network, which includes outlets in six states.

Malling

MINNESOTA

MARKET	STATION	FREQUENCY
Twin Cities	KFAN-AM	
Twin Cities	KTLK-FM	
Aitkin	KKIN-FM	
Alexandria	. KIKV-FM	
Bemidii	KBUN-AM	
Bemidji	. KBHP-FM	101.1
Benson		
Blue Earth	.KBEW-FM	
Brainerd		
Crookston		
Dassel		
Detroit Lakes		
Detroit Lakes	. KBOT-FM	104.1
Duluth		
Duluth	. KQDS-AM	1490
Ely	. WELY-FM	94.5
Elý	. WELY-AM	1450
Fergus Falls	. KBRF-AM	1250
Grand Rapids	. KMFY-FM	96.9
Grand Rapids Hibbing	. WMNT-AM	650
Hutchinson	. KARP-FM	
International Falls		
Jackson		
Mankato	. KHRS-FM	
Mankato		
Mankato		
Marshall	KARL-FM	
Morris		
New Ulm		
Park Rapids	. KPRM-AM	
Park Rapids		
Pine City	WCIVIP-FIVI	100.9
Rochester	. KRCH-FM	
Rochester	. KWEB-AIVI	
Roseau		
St. Cloud	WJON-AM	
Spring Grove	KQYB-FIVI	
Staples	KSKK-FIVI	
Thief River Falls	KIKF-AM	
Wadena	KSKK-FM	
Wadena		
Walker	. KUKK-FIVI	

IOWA		
Winona	KWNO-AM	.1230
Waseca	KOWZ-AM	.1170
walker	KAKK-AIVI	.1570

1570

Cedar Rapids	KMJM-AM	.1360
Des Moines	KXNO-AM	.1460
Mason City	KGLO-AM	.1300
Sioux City	KMNS-AM	620
Spencer	KICD-AM	.1240

MONTANA

NORTH DAKOTA

SOUTH DAKOTA

Aberdeen	KSDN-AM	930
Milbank	KMSD-AM	1510
Mobridge	KMLO-FM	100.7
Pierre	KPLO-FM	94.5
Sioux Falls	KWSN-AM	1230
Sisseton	KBWS-FM	102.9
Watertown	KWAT-AM	950

WISCONSIN

Balsam Lake/Amery	WLMX-FM	104.9
Eau Claire/Menomonie	WMEQ-AM	880
Hayward	WHSM-FA	101.0
LaČrosse	KYQB-FM	98.3
Rice Lake	WKFX-FM	99.1

2009 NATIONAL FOOTBALL LEAGUE SCHEDULE

PRESEASON WEEK 1

THURSDAY, AUGUST 13	
New England at Philadelphia6:30	
Washington at Baltimore6:30	
Arizona at Pittsburgh7:00	
Dallas at Oakland9:00	
FRIDAY, AUGUST 14	
St. Louis at NY Jets6:00	
Minnesota at Indianapolis6:30	
Cincinnati at New Orleans7:00	
Denver at San Francisco9:00	
SATURDAY, AUGUST 15	
Atlanta at Detroit	
Chicago at Buffalo6:00	
Cleveland at Green Bay7:00	
Tampa Bay at Tennessee7:00	
Houston at Kansas City	
Seattle at San Diego9:00	
MONDAY, AUGUST 17	

Jacksonville at Miami7:30	
Carolina at NY Giants7:15	

PRESEASON WEEK 2

THURSDAY, AUGUST 20	
Cincinnati at New England6:30)
Philadelphia at Indianapolis7:00)
FRIDAY, AUGUST 21	
Tennessee at Dallas7:00)
Atlanta at St. Louis7:00)
Kansas City at Minnesota7:00	J
SATURDAY, AUGUST 22	
Detroit at Cleveland6:30)
Carolina at Miami6:30)
Pittsburgh at Washington6:30)
Tampa Bay at Jacksonville)
New Orleans at Houston7:00)
Buffalo at Green Bay7:00)
NY Giants at Chicago7:00)
Oakland at San Francisco7:15	j
San Diego at Arizona9:00)
Denver at Seattle)
MONDAY, AUGUST 24	
NY Jets at Baltimore7:00)

PRESEASON WEEK 3

PRESEASON WEEK 3 THURSDAY. AUGUST 27

THURSDAT, AUGUST 21	
Jacksonville at Philadelphia	6:00
St. Louis at Cincinnati	6:30
Miami at Tampa Bay	7:00
FRIDAY, AUGUST 28	
New England at Washington	
Green Bay at Arizona	9:00
SATURDAY, AUGUST 29	
Indianapolis at Detroit	Noon
New Orleans at Oakland	3:00
Tennessee at Cleveland	6:30
Buffalo at Pittsburgh	6:30
Baltimore at Carolina	7:00
San Francisco at Dallas	7:00
San Diego at Atlanta	7:00
NY Jets at NY Giants	
Seattle at Kansas City	
SUNDAY, AUGUST 30	
Chicago at Denver	7:00
MONDAY, AUGUST 31	
Minnesota at Houston	7.00

PRESEASON WEEK 4 THURSDAY, SEPTEMBER 3 Detroit at Buffalo......5:30

Philadelphia at NY Jets	6:00
Washington at Jacksonville	6:30
NY Giants at New England	6:30
Indianapolis at Cincinnati	6:30
Baltimore at Atlanta	6:30
Cleveland at Chicago	7:00
Miami at New Orleans	7:00
Green Bay at Tennessee	7:00
Kansas City at St. Louis	7:00
Pittsburgh at Carolina	
Arizona at Denver	. 9:00 PM
Oakland at Seattle	9:00
FRIDAY, SEPTEMBER 4	
Houston at Tampa Bay	6:00
Dallas at Minnesota	7:00
San Francisco at San Diego	9:00

REGULAR SEASON (KICKOFF WEEKEND)

(KICKOFF WEEKEND)	
THURSDAY, SEPTEMBER 10	
Tennessee at Pittsburgh	7:30
SUNDAY, SEPTEMBER 13	
Miami at Atlanta	
Denver at Cincinnati	Noon
Minnesota at Cleveland	Noon
Jacksonville at Indianapolis	Noon
Detroit at New Orleans	Noon
Dallas at Tampa Bay	Noon
Philadelphia at Carolina	Noon
Kansas City at Baltimore	Noon
NY Jets at Houston	Noon
Washington at NY Giants	3:15
San Francisco at Arizona	
St. Louis at Seattle	3:15
Chicago at Green Bay	7:20
MONDAY, SEPTEMBER 14	
Buffalo at New England	6:00
San Diego at Oakland	9:15

SUNDAY, SEPTEMBER 20 (2ND WEEKEND)

Carolina at Atlanta	NOON
Minnesota at Detroit	NOON
Cincinnati at Green Bay	NOON
Houston at Tennessee	NOON
Oakland at Kansas City	NOON
New England at NY Jets	NOON
New Orleans at Philadelphia	NOON
St. Louis at Washington	NOON
Arizona at Jacksonville	NOON
Tampa Bay at Buffalo	3:05
Seattle at San Francisco	3:05
Pittsburgh at Chicago	
Baltimore at San Diego	3:15
Cleveland at Denver	3:15
NY Giants at Dallas	7:20
MONDAY, SEPTEMBER 21	

Indianapolis at Miami.....7:30

SUNDAY, SEPTEMBER 27 (3RD WEEKEND)

(ond meenend)	
Washington at Detroit	NOON
Green Bay at St. Louis	NOON
San Francisco at Minnesota	NOON
Atlanta at New England	NOON
Tennessee at NY Jets	NOON
Kansas City at Philadelphia	NOON
NY Giants at Tampa Bay	NOON
Cleveland at Baltimore	NOON
Jacksonville at Houston	NOON
New Orleans at Buffalo	
Chicago at Seattle	3:05
Miami at San Diego	
Pittsburgh at Cincinnati	3:15
Denver at Oakland	
Indianapolis at Arizona	7:20

MONDAY, SEPTEMBER 28

Carolina	at	Dallas	 	 	 	 	 	.7	:30)

SUNDAY, OCTOBER 4 (ATH WEEKEND) (OPEN DATES: Arizona, Atlanta, Carolina, Philadelphia) Detroit at Chicago......NOON

Cincinnati at Cleveland	NOON
Seattle at Indianapolis	NOON
NY Giants at Kansas City	NOON
Baltimore at New England	NOON
Tampa Bay at Washington	NOON
Tennessee at Jacksonville	NOON
Oakland at Houston	NOON
NY Jets at New Orleans	3:05
Buffalo at Miami	3:05
St. Louis at San Francisco	3:15
Dallas at Denver	3:15
San Diego at Pittsburgh	7:20
MONDAY, OCTOBER 5	
Green Bay at Minnesota	7:30

SUNDAY, OCTOBER 11 (5TH WEEKEND)

(OPEN DATES: Chicago, Green Bay,	New
Orleans, San Diego)	
Cleveland at Buffalo	NOON

Dallas at Kansas City	NOON
Minnesota at St. Louis	NOON
Oakland at NY Giants	NOON
Tampa Bay at Philadelphia	NOON
Pittsburgh at Detroit	NOON
Washington at Carolina	NOON
Cincinnati at Baltimore	NOON
Atlanta at San Francisco	3:05
Jacksonville at Seattle	3:15
Houston at Arizona	3:15
New England at Denver	3:15
Indianapolis at Tennessee	7:20
MONDAY, OCTOBER 12	
NY Jets at Miami	7:30

SUNDAY, OCTOBER 18 (6TH WEEKEND)

(OPEN	DATES:	Dallas,	Indianapolis,
Miami,	San Fra	ancisco))

Houston at Cincinnati	NOON
Detroit at Green Bay	NOON
Baltimore at Minnesota	NOON
NY Giants at New Orleans	NOON
Cleveland at Pittsburgh	NOON
Carolina at Tampa Bay	NOON
Kansas City at Washington	
St. Louis at Jacksonville	
Arizona at Seattle	
Philadelphia at Oakland	
Tennessee at New England	
Buffalo at NY Jets	
Chicago at Atlanta	
MONDAY. OCTOBER 19	
	=
Denver at San Diego	7:30

SUNDAY, OCTOBER 25 (7TH WEEKEND) (OPEN DATES: Baltimore, Denver, Detroit, Jacksonville, Seattle,

Tennessee)

Chicago at Cincinnati	NOON
Green Bay at Cleveland	NOON
San Diego at Kansas City	NOON
Indianapolis at St. Louis	NOON
San Francisco at Houston	NOON
Minnesota at Pittsburgh	NOON
New England at Tampa Bay	NOON

Buffalo at Carolina	3:05
NY Jets at Oakland	3:05
New Orleans at Miami	3:15
Atlanta at Dallas	3:15
Arizona at NY Giants	7:20
MONDAY, OCTOBER 26	
Philadelphia at Washington	7:30

SUNDAY, NOVEMBER 1 (8TH WEEKEND) OPEN DATES: Cincinnati, Kansas City, New England, Pittsburgh, Tampa Bay,

Washington)	
Houston at Buffalo	NOON
Cleveland at Chicago	NOON
Seattle at Dallas	NOON
St. Louis at Detroit	NOON
Minnesota at Green Bay	NOON
San Francisco at Indianapolis	NOON
Miami at NY Jets	
Denver at Baltimore	NOON
Oakland at San Diego	3:05
Jacksonville at Tennessee	3:05
NY Giants at Philadelphia	3:15
Carolina at Arizona	3:15
MONDAY, NOVEMBER 2	
Atlanta at New Orleans	7:30

SUNDAY, NOVEMBER 8 (9TH WEEKEND) (OPEN DATES: Buffalo, Cleveland,

Minnesota, N.Y. Jets, Oakland, St. Loui	s)
Washington at AtlantaNOO	N
Arizona at ChicagoNOO	Ν
Baltimore at CincinnatiNOO	Ν
Houston at IndianapolisNOO	Ν
Miami at New England NOO	Ν
Green Bay at Tampa BayNOO	Ν
Kansas City at JacksonvilleNOO	Ν
Detroit at Seattle)5
Carolina at New Orleans3:0)5
San Diego at NY Giants3:1	5
Tennessee at San Francisco3:1	5
Dallas at Philadelphia7:2	20
MONDAY, NOVEMBER 9	
Pittsburgh at Denver	60

THURSDAY, NOVEMBER 12 (10TH WEEKEND) (OPEN DATES: Houston N.V. Giante)

THURSDAY, NOVEMBER 19 (11TH WEEKEND)

Miami at Carolina	7:20
SUNDAY, NOVEMBER 22	TIME (ET)
Washington at Dallas	NOON
Cleveland at Detroit	NOON
San Francisco at Green Bay	NOON
Pittsburgh at Kansas City	NOON
Atlanta at NY Giants	NOON
New Orleans at Tampa Bay	NOON

Buffalo at Jacksonville	NOON
Indianapolis at Baltimore	NOON
Seattle at Minnesota	NOON
Arizona at St. Louis	3:05
NY Jets at New England	3:15
Cincinnati at Oakland	3:15
San Diego at Denver	3:15
Philadelphia at Chicago	7:20
MONDAY, NOVEMBER 23	
Tennessee at Houston	7:30

THURSDAY, NOVEMBER 26 (12TH WEEKEND)

(ILIII WEEKEND)	
Green Bay at Detroit	
Oakland at Dallas	3:15
NY Giants at Denver	7:20
SUNDAY, NOVEMBER 29	
Tampa Bay at Atlanta	NOON
Miami at Buffalo	NOON
Cleveland at Cincinnati	NOON
Arizona at Tennessee	NOON
Seattle at St. Louis	NOON
Chicago at Minnesota	NOON
Carolina at NY Jets	NOON
Washington at Philadelphia	NOON
Indianapolis at Houston	NOON
Kansas City at San Diego	3:05
Jacksonville at San Francisco	3:05
Pittsburgh at Baltimore	7:20
MONDAY, NOVEMBER 30	
New England at New Orleans	7:30

THURSDAY, DECEMBER 3 (13TH WEEKEND) NY Jets at Buffalo7:20 SUNDAY, DECEMBER 6

CONDIT, DECEMPENTO	
Philadelphia at Atlanta	NOON
St. Louis at Chicago	NOON
Detroit at Cincinnati	NOON
Tennessee at Indianapolis	NOON
Denver at Kansas City	NOON
New Orleans at Washington	NOON
Tampa Bay at Carolina	NOON
Houston at Jacksonville	NOON
Oakland at Pittsburgh	NOON
San Diego at Cleveland	3:05
San Francisco at Seattle	
Dallas at NY Giants	3:15
Minnesota at Arizona	3:15
New England at Miami	7:20
MONDAY, DECEMBER 7	
Baltimore at Green Bay	7:30

Baltimore at Green Bay7:30

THURSDAY, DECEMBER 10 (14TH WEEKEND)

Pittsburgh at Cleveland	7:20
SUNDAY, DECEMBER 13	
New Orleans at Atlanta	NOON
Green Bay at Chicago	NOON
St. Louis at Tennessee	NOON
Denver at Indianapolis	NOON
Buffalo at Kansas City	NOON
NY Jets at Tampa Bay	NOON
Miami at Jacksonville	NOON
Detroit at Baltimore	NOON
Seattle at Houston	NOON
Cincinnati at Minnesota	NOON
Carolina at New England	NOON
Washington at Oakland	3:05
San Diego at Dallas	3:15
Philadelphia at NY Giants	7:20
MONDAY, DECEMBER 14	
Animana at Can Engeniesa	7.00

Arizona at San Francisco.....7:30

THURSDAY, DECEMBER 17 (15TH WEEKEND)

(15TH WEEKEND)	
Indianapolis at Jacksonville	7:20
SATURDAY, DECEMBER 19	
Dallas at New Orleans	7:20
SUNDAY, DECEMBER 20	
New England at Buffalo	NOON
Arizona at Detroit	NOON
Miami at Tennessee	NOON
Cleveland at Kansas City	NOON
Houston at St. Louis	NOON
Atlanta at NY Jets	NOON
San Francisco at Philadelphia	NOON
Green Bay at Pittsburgh	NOON
Chicago at Baltimore	NOON
Cincinnati at San Diego	3:05
Oakland at Denver	3:05
Tampa Bay at Seattle	3:15
Minnesota at Carolina	7:20
MONDAY, DECEMBER 21	
NY Giants at Washington	7:30

FRIDAY, DECEMBER 25 (16TH WEEVEND)

(10TH WEEKEND)	
San Diego at Tennessee7:	30 PM
SUNDAY, DECEMBER 27	
Buffalo at Atlanta	
Kansas City at Cincinnati	NOON
Oakland at Cleveland	.NOON
Seattle at Green Bay	NOON
Baltimore at Pittsburgh	NOON
Houston at Miami	NOON
Jacksonville at New England	NOON
Tampa Bay at New Orleans	
Carolina at NY Giants	NOON
Denver at Philadelphia	NOON
St. Louis at Arizona	3:05
Detroit at San Francisco	3:05
NY Jets at Indianapolis	3:15
Dallas at Washington	
MONDAY, DECEMBER 28	
Minnesota at Chicago	7:30

SUNDAY, JANUARY 3 (17TH WEEKEND)

(*Note: Sunday night game to be determined)

mmcu)	
Indianapolis at Buffalo	NOON
Jacksonville at Cleveland	NOON
Philadelphia at Dallas	NOON
Chicago at Detroit	NOON
Atlanta at Tampa Bay	NOON
New Orleans at Carolina	NOON
New England at Houston	NOON
San Francisco at St. Louis	NOON
Pittsburgh at Miami	NOON
NY Giants at MInnesota	NOON
Cincinnati at NY Jets	NOON
Green Bay at Arizona	3:15
Washington at San Diego	3:15
Tennessee at Seattle	3:15
Baltimore at Oakland	
Kansas City at Denver	3:15

NOTES					

KICKOFF EXECUTIVES COACHES STAFF PLAYERS ROOKIES 2008 SEASON RECORDS PLAYOFF RECORDS HISTORY **EXTRA POINTS**

Minnesota Vikings 2009 Schedule

Pre Season						
Fri.	Aug.	14	at Indianapolis Colts	6:30 p.m.	KSTP	KFAN/KTLK
Fri.	Aug.	21	KANSAS CITY CHIEFS	7:00 p.m.	KSTP	KFAN/KTLK
Mon.	Aug.	31	at Houston Texans	7:00 p.m.	ESPN	KFAN/KTLK
Fri.	Sept.	4	DALLAS COWBOYS	7:00 p.m.	KSTP	KFAN/KTLK
			Regula	ar Season		
Sun.	Sept.	13	at Cleveland Browns	Noon	FOX	KFAN/KTLK
Sun.	Sept.	20	at Detroit Lions	Noon	FOX	KFAN/KTLK
Sun.	Sept.	27	SAN FRANCISCO 49ERS	Noon	FOX	KFAN/KTLK
Mon.	Oct.	5	GREEN BAY PACKERS	7:30 p.m.	ESPN	KFAN/KTLK
Sun.	Oct.	11	at St. Louis Rams	Noon	FOX	KFAN/KTLK
Sun.	Oct.	18	BALTIMORE RAVENS	Noon	CBS	KFAN/KTLK
Sun.	Oct.	25	at Pittsburgh Steelers	Noon	FOX	KFAN/KTLK
Sun.	Nov.	1	at Green Bay Packers	Noon	FOX	KFAN/KTLK
Sun.	Nov.	8	BYE			
Sun.	Nov.	15	DETROIT LIONS*	Noon	FOX	KFAN/KTLK
Sun.	Nov.	22	SEATTLE SEAHAWKS*	Noon	FOX	KFAN/KTLK
Sun.	Nov.	29	CHICAGO BEARS*	Noon	FOX	KFAN/KTLK
Sun.	Dec.	6	at Arizona Cardinals*	3:15 p.m.	FOX	KFAN/KTLK
Sun.	Dec.	13	CINCINNATI BENGALS*	Noon	CBS	KFAN/KTLK
Sun.	Dec.	20	at Carolina Panthers*	7:20 p.m.	NBC	KFAN/KTLK
Mon.	Dec.	28	at Chicago Bears	7:30 p.m.	ESPN	KFAN/KTLK
Sun.	Jan.	3	NEW YORK GIANTS*	Noon	FOX	KFAN/KTLK

Wild Card Playoffs, January 9-10, 2010 Divisional Playoffs, January 16-17, 2010 Conference Championship Games, January 24, 2010 AFC-NFC Pro Bowl, Dolphin Stadium, South Florida, January 31, 2010 Super Bowl XLIV, Dolphin Stadium, South Florida, February 7, 2010

* Time Subject to Change



GAMES/STARTS (regular season, playoffs) 1991 (2/0-k1L), 1992 (15/13-GB), 1993 (16/16, 2/2-GB), 1994 (16/16, 2/2-GB), 1995 (16/16, 3/3-GB), 1998 (16/16, 3/3-GB), 1997 (16/16, 3/3-GB), 1998 (16/16, 1/1-GB), 1999 (16/16-GB), 2000 (16/16-GB), 2001 (16/16, 2/2-GB), 2002 (16/16, 1/1-GB), 2003 (16/16, 2/2-GB), 2004 (16/16, 1/1-GB), 2005 (16/16-GB), 2006 (16/16-GB), 2007 (16/16, 2/2-GB), 2008 (16/16-HS), D005 (16/16-GB), 2007 (16/16, 2/2-GB), 2008 (16/16-HS), D015 (16/16-GB), 2027 (2/0-At1; 255/253, 22/22-GB; 16/16-HVJ).

 \bullet Named MVP of the NFL 3 straight seasons (1995-97) and selected to 10 Pro Bowls.

 Started 269 consecutive games (291 including playoffs), for Green Bay and NY Jets, the longest stretch ever by an NFL QB and 2nd-longest streak, behind only former Minnesota Viking Jim Marshall (270) in NFL lore.

 Holds every significant NFL career passing record and is the League's all-time leader in TD passes (464), completions (5,720), attempts (9,280), yards (65,127) and victories as a starting QB (169).

• First NFL completion was to himself, snaring his own deflected pass for minus-7 yards at Tampa Bay (9/13/92).

OFF THE FIELD Married long-time girlfriend Deanna Types on 7/14/96, after a 12-year courtship...The couple has daughters, Brittany, 20, and Breleigh, 10 ... Established the 'Brett Favre Fourward Foundation' in 1996; in conjunction with his annual golf tournament, celebrity softball game and fund raising dinners, foundation has donated more than \$3 million to charities in his home state of Mississippi as well as to those in Wisconsin...Favre Fourward Foundation in 2005 took on an additional cause as a supporter of Hurricane Katrina relief; the effort raised approximately \$1 million to assist in the state of Mississippi's three Gulf Coast counties: Hancock. Harrison and Jackson...Also in 2005, his wife founded a charity, the Deanna Favre Hope Foundation to benefit uninsured and under insured breast cancer patients; Deanna underwent successful treatment in 2004 for the disease ... "A Night of Faith," a dinner and concert featuring Grammy-winning artist Faith Hill was held March 12, 2005, in Biloxi, Miss.; the evening raised more than \$400,000 for her foundation, with proceeds used to endow assistance programs at Memorial Hospital in Gulfport, Miss., and Forrest General Hospital in Hattiesburg, Miss...His high school, Hancock North Central (Kiln, MS), honored him in May 2004 by renaming its field, 'Brett Favre Field,' and unveiling a life-sized statue of the quarterback at the stadium's entrance. The school previously had retired his jersey (#10) in 1993...Named 2008 PFWA 'Good Guy Award' winner as "player who best helped the media do its job.". Was inducted into the Southern Miss Sports Hall of Fame in April of 1997 and was named to the Southern Mississippi Football Team of the Century in 2001...Father pitched for Southern Mississippi baseball varsity...Older brother. Scott. played quarterback for Mississippi State and younger brother, Jeff, was a free safety on Southern Mississippi football team...Sister, Brandi, is a former 'Miss Teen Mississippi'...Grew up idolizing a pair of Southern QBs, the Saints' Archie Manning and the Cowboys' Roger Staubach...Held 8 editions (2000-07) of the 'Brett Favre Celebrity Softball Game' at Fox Cities Stadium in Grand Chute, WI...Majored in special education at Southern Miss.

HONORS Named to the Pro Bowl 10 times (1993-94, 1996-99, 2002-04, 2008-09)...AFC Offensive Player of the Week vs. Arizona (9/28/08)...2007 FedEx Express NFL Player of the



Year...Sports Illustrated 2007 Sportsman of the Year...2002 Sports Illustrated Player of the Year...1997 Associated Press NFL Co-MVP...1997 PFW/PFWA All-Pro, Associated Press NFL All-NFL Team and Football News All-NFC Team...1996 PFWA MVP, Associated Press MVP, *The Sporting News* Player of the Year, *Orotoball Weekly MVP, Football Digest* Player of the Year, *College and Pro Football Newsweekly* Offensive Player of the Year, UPI NFC Offensive Player of the Year, *Football News* NFC Player of the Year, Newspaper Enterprise Player of the Year, Miller Lite Player of the Year and Footaction NFL Quarterback of the Year...1996 PFW/PFWA All-Pro, Associated Press All-Pro, All-NFL Team and UPI All-NFC Team...1995 PFWA MVP, Associated Press MVP and Offensive Player of the Year, *VPI* NFC Offensive Player of the Year, *The Sporting News* Player of the Year, *Pro Football Weekly* MVP and Offensive Player of the Year, *Por* *Illustrated* Player of the Year and Maxwell Club Bert Bell Trophy winner...1996 PFW/PFWA All-Pro, Associated Press All-Pro, All-NFL Team and UPI All-NFC Team...Named NFC Offensive Player of the Week 11 times while with the Packers: at N.Y. Giants (9/16/07); at Minnesota (9/30/07); at Detroit (9/24/06); at Minnesota (11/14/04); at Oakland (12/22/03); at Chicago (10/7/02); vs. Baltimore (10/14/01); at New England (10/27/97); at Tampa Bay (9/1/96); vs. Minnesota (12/22/96); and at Minnesota (11/5/95)... NFC Player of the Month for November, 2004; December 2003; September, 1999; September, 1996; December, 1995.

PRO Matched Johnny Unitas for most Pro Bowl honors by a QB when he was selected to his 10th for his 2008 performance with the NY Jets...Has played in 271 straight games (293 including playoffs) and started 269 in a row (291 including playoffs), the NFL's record among QBs and the 2nd-longest recorded streak in NFL history. Only Minnesota's Jim Marshall (270, 1961-79) has been documented to have started more games in consecutive fashion...Surpassed Dan Marino's NFL record of 420 TD passes against Minnesota in 2007 and now has 464 career TD passes... Surpassed Marino's NFL record for attempts (8,358) against Minnesota and now has 9,280 for his career...Topped Marino's record of 61,361 career passing yards, currently has 65,127 career vards...Threw his 200th TD pass at Lambeau Field in Week 10 of 2007 to extend the league's single-stadium record and now has 209 career TD passes at the Packers' home field...Needs 106 passing yards at Lambeau Field to surpass John Elway (27,889 at Mile High Stadium) for the single-stadium record. Favre has 27,784 at Lambeau...Has 41 career game-winning comebacks (4th quarter deficit or tie)...Has 55 career 300-yard passing games...Extended 2 of his own NFL records in 2008 with his 17th consecutive season and 17th overall season with 3.000 vards passing or more...Has surpassed the 4,000-yard passing mark 5 times during his career.

2008 Voted to his 10th Pro Bowl...Was honored as AFC Offensive Player of the Week for 2 games in the opening month of the season, vs. San Diego (9/22) and vs. Arizona (9/28)...Threw a career-high 6 TD passes vs. Arizona (9/28), tying Joe Namath's Jets record...Opened the season against Miami (9/7), going 15-of-22 passes for 194 yards and 2 TDs for a 125.9 rating...Had a 27-yard run vs. Buffalo (12/14) that marked his longest rush since a 35-yard jaunt nearly 10 years earlier against Tennessee (12/20/98)...Rushed for first score of the season at San Francisco (12/7) with 7:17 remaining in the 2nd guarter, his 1st since 10/29/06 vs. Arizona...Threw his 500th career TD pass (including postseason) with 9:01 remaining in the 1st guarter, a 10-yard completion to RB Thomas Jones at Tennessee (11/23) and his win at LP Field marks the most stadiums (32) in which a starting QB has won...Connected on 5 consecutive passes (5-6) for 56 yards in OT at New England (11/13) to set up K Jay Feely to nail the game-winning 34-yard FG...Connected with TE Dustin Keller on a 1-yard TD pass vs. St. Louis (11/9) with :28 remaining in the 1st half to give Jets the 2nd-most scored points in a half in franchise history (40 points) and tying the for the largest halftime lead in NFL history...Orchestrated the 41st 4th-quarter comeback of his career vs. Kansas City (10/26) with 1:05 remaining in the final guarter, connecting with WR Laveranues Coles on a 15-yard TD for a 28-24 lead...His 6 TD passes vs. Arizona (9/28) in a single game eclipsed his previous career-high 5 TDs (last time, 9/27/98 at Carolina), as well as tied a franchise record set by Joe Namath in on 9/24/72 at Baltimore Colts...Connected with Coles on 3 TDs, marking the 9th time in his career he has thrown 3 TD passes to 1 receiver, and 1st time since 9/26/04 to WR Javon Walker.

2007 Named Sports Illustrated 'Sportsman of the Year' in his 17th season and earned a 9th career selection to the Pro Bowl and Associated Press All-Pro 2nd-Team honors...Also named FedEx Air Player of the Year...Selected 2007 NFC Offensive Player of the Year by the Kansas City Committee of 101, a national committee of 101 sportswirters and sportscasters who cover the NFL...Finished 4th in the NFL in passing yards, completions and completion percentage...Ranked 6th in attempts, and tied for 6th in TD passes...Extended 2 of his own NFL records with at least 3,000 passing yards for a 16th consecutive season and 16th overall season...Surpassed the 4,000 yards passing mark for the 5th time in his career...Set new career high in completion percentage passing games (7), the latter matching his total of 300-yard games in 1995...Connected on career-high 8 TD passes of 40+ vards... Extended his own NFL mark with 3 more TD passes of 75+ yards, giving him 14 in his career; also tied and broke the NFL record with his 8th and 9th TD passes of 80+ yards ... For the 1st time in his career, threw for 300+ yards in 3 consecutive games, accomplishing the feat twice (Weeks 3-5; 8-10)...Directed 4 game-winning comebacks (4th-quarter deficit or tie), increasing his career total to 40...Attempted at least 40 passes in 4 games without throwing an INT ... Named NFC Offensive Player of the Week for his performance at the NY Giants (9/16), becoming the winningest guarterback of all time by passing John Elway (148 victories) ... Named NFC Offensive Player of the Week and FedEx Air Player of the Week for his performance against the Vikings in the Metrodome (9/30), going 32-of-45 for 344 yards and 2 TDs, including his NFL-record 421st TD pass, a 16-yard strike to Jennings in the 1st quarter...Threw a game-winning, 82-yard scoring toss to Jennings on the first play in OT at Denver (10/29)...Threw a 79-yard TD pass in the game and became the 1st player in Packers history to throw 2 TD passes of 75-plus yards in a game ... Won FedEx Air Player of the Week for his outing vs. Minnesota (11/11), connecting on 33-of-46 passes for 351 yards and 3 TDs, including his 200th at Lambeau Field Earned FOX's Galloping Gobbler award and FedEx Air Player of the Week at Detroit on Thanksgiving Day (11/22), hitting on 31-of-41 passes for 381 yards and 3 TDs, for a passer rating of 128.2 and completing a team-record 20 straight passes, breaking the previous Packers mark of 18 set by both Lynn Dickey and Don Majkowski...Was 5-of-14 for 56 yards with 2 INTs before leaving the game with elbow and shoulder injuries at Dallas (11/29)...Despite the injuries, started his 250th consecutive contest vs. Oakland (12/9) and went 15-of-23 for 266 yards and 2 TDs. for a 115.5 passer rating...Passed Marino at St. Louis (12/16) on the all-time passing yards list in the 4th quarter, hitting Donald Driver for a 7-yard gain, surpassing the former Dolphin's NFL record of 61,361 passing yards...Started both playoff contests for the Packers...Completed 18-of-23 passes for 173 yards and 3 TDs against Seattle on (1/13/08) in the NFC Divisional Playoff Game, good for a 137.6 passer rating, a personal playoff best...Became the 2nd QB in NFL history to throw for 5,000+ career postseason yards when he completed an 11-yard pass to Jennings in the 2nd guarter...In the NFC Championship Game vs. the NY Giants (1/20/08), went 19-of-35 for 236 yards, with 2 TDs and 2 INTs...On the 1st play of a 2nd-quarter drive, hit Driver for a 90-yard TD for the 4th-longest pass play in a postseason game in NFL history ... It marked his 18th consecutive postseason game with a TD pass, extending his NFL record.

2006 Played all 16 games for a 14th straight year...With a career-high 613 pass attempts, led the league for a 2nd straight year, joining George Blanda (1963-65) as 1 of 2 passers to pace the NFL multiple times after their 36th birthdays...Became the NFL's all-time leader in pass completions, in addition to extending his league marks for consecutive and overall 3.000-vard seasons... Named FedEx Air Player of the Week 3 times; after wins in Week 3 at Detroit. Week 10 at Minnesota and Week 17 at Chicago...Made his 14th career start in a season opener, vs. Chicago (9/10), which marked the 1st time his team had been shut out in 222 starts. the most in NFL history ... Hit Greg Jennings for a 75-yard TD in a 31-24 win at Detroit (9/24), the 400th TD pass of his career and earned NFC Offensive Player of the Week, FedEx Air Player of the Week...Lost his first start at Lambeau where he didn't throw an interception against St. Louis (10/8)...Was 39-0 (43-0 including playoffs) at Lambeau when not throwing an INT entering the Rams contest...Surpassed 25,000 Lambeau Field passing yards in 31-14 triumph vs. Arizona (10/29), joining only John Elway in throwing for more than 25,000 yards in a single stadium...In 17-9 win vs. Detroit (12/17), with a 21-yard pass to Carlyle Holiday late in the first half, became the NFL's all-time leader in pass completions, surpassing Marino (4,967)...Threw for 285 yards in 9-7 win against Minnesota (12/21) and on his last pass of the night, became the 1st in NFL history to reach 5,000 completions.

2005 Started all 16 games, completed a career-high and leagueleading 372 passes, and also led the NFL with 607 attempts... Led the NFC with 3,881 yards...Had 62 rushing yards (on 18 attempts), more than the 51 he had in the previous 2 seasons combined...Learned 8/30/05 that Hurricane Katrina had wiped out

his childhood home in Kiln, MS, along with many of his personal trophies and awards, but more importantly didn't claim the lives of any of his numerous family members on the Gulf Coast ... Reached his mother, Bonita, with the help of a Houston TV station the day after the storm...Worked with fellow-Mississippian Steve McNair to gather supplies for victims; had his donations flown on the Packers' team charter to Nashville for preseason finale (9/1). then trucked them to Mississippi...Lost 2 of his top 3 WRs, 2 of his top 3 TEs, all 3 of his RBs (as well as a 4th) and his starting center to injury and threw a league-leading and career-high 29 INTs and finished with a career-low 70.9 passer rating...Completed passes to 18 players, 2 more than his previous career high (16 in 1998) and 1 shy of the team record...With a completion to Ahman Green vs. Cleveland (9/18), became the 3rd QB ever to reach 50,000 career passing yards, joining Marino (61,361) and Elway (51,475) and with a last-second TD pass to RB Tony Fisher, broke Elway's single-stadium record with his 181st TD pass at Lambeau Field (Elway threw 180 at Mile High Stadium)...Set NFL record with 14th-consecutive season reaching 3,000 yards passing in Sunday night win against Detroit (12/11), with an early completion to Robert Ferguson...In season-ending, 23-17 win vs. Seattle (1/1/06), hooked up with Antonio Chatman for a 9-yard TD, giving Favre at least 20 TD passes in 12 straight seasons, extending his NFL record.

2004 Led the League's 3rd-ranked offense in his 13th season in Green Bay ... Threw for more than 4,000 vards for a 4th time as a professional (and the 1st time since 1999), ranking 5th in the NFL...Named NFC Offensive Player of the Month in November... Had 8 games with a passer rating above 100...Opened the season by leading Green Bay to a 24-14 win against defending NFC champion Carolina on Monday Night Football (9/13)...Broke NFL record held since 1970 merger in the home opener against Chicago (9/19), for most consecutive games with a TD pass vs. a single opponent by throwing for a score in a 25th straight game against the Bears (Marino had a TD toss in 24 straight vs. the NY Jets) ... Sustained a concussion in the 3rd quarter vs. the NY Giants (10/3) after the Giants' William Joseph and Keith Washington fell on him. then returned 2 plays later to throw a 28-yard TD strike to Javon Walker for the Packers' only score of the game ... Returned the following week to launch an unprecedented long-distance streak, completing a pass of at least 44 yards in 6 consecutive games (10/11-11/21), the longest stretch of his career...Established a pair of milestones in victory at Detroit (1017), passing Bart Starr (196) for No. 1 on the franchise's all-time games-played list with 197, and also moved ahead of former Viking Fran Tarkenton (47,003) and into 4th place in career passing yards ... Played in his 200th NFL game (including the 1991 season with Atlanta), while also making his 100th career home start, in victory over Dallas (10/24)...Took his team down the field for a walk-off FG vs. Minnesota (11/14) after Minnesota rallied from a 14-point deficit to tie the game at 31 with 1:20 remaining to earn NFC Offensive Player of the Week ... Trailing 13-3 against Houston (11/21), he passed for 201 yards in the final period to bring Green Bay back to victory from a deficit of 10-or-more points in the 4th quarter on the road for the first time in 14 years...In his 200th consecutive NFL start, threw for 3 TDs in Monday night victory over St. Louis (11/29).

2003 Played in all 16 games despite fracturing the thumb on his right (throwing) hand early in the team's 7th game, at St. Louis (10/19)...Selected to his 8th career Pro Bowl...Helped the Packers to 442 points, the 2nd-highest total in franchise history, behind only the 456 scored by the 1996 Super Bowl champions... Finished 2nd in the NFC in passer rating (90.4)...Had 6 games with a passer rating of 100 or better...The Packers' offense became the NFL's 1st unit to: rush for at least 2,500 yards, pass for at least 3,300 yards, complete at least 65% of passes, rush for at least 18 TDs and pass for at least 32 TDs...Started the club's 2 postseason games, completing 41-of-66 passes for 499 yards and 3 TDs with 1 INT...Rallied from a 4th-quarter deficit or tie to win on 4 occasions (11/2 at Minnesota, 11/16 at Tampa Bay, 12/14 at San Diego and 1/4/04 vs. Seattle in the playoffs)...Captured NFC Offensive Player of the Month for December...Turned in one of the most memorable performances of his career, and in the history of Monday Night Football, in 41-7 victory at Oakland (12/22), playing with a heavy heart one day after the sudden death of his father (Irvin), he completed 22-of-30 passes (73.3 percent) for 399 yards

and 4 TDs, without an INT, against the Raiders, for a team-record 154.9 passer rating, earning NFC Offensive Player of the Week... His performance in the contest earned the ESPN ESPYS 2004 Best Moment...Posted a 104.7 passer rating in loss at St. Louis (10/19) despite playing almost the entire game with a broken thumb on his throwing hand, injuring his right thumb on the 1st series of Rams contest when he hit the shoulder pad of guard Mike Wahle while following through on his 2nd pass attempt of the game... Chose to forego a recommendation of surgery to place pins in his thumb that would have sidelined him 4-6 weeks to properly heat he bone...Returned after the Packers' bye week to play in Sunday night game at Minnesota (11/2) and threw for 3 TDs, in leading Green Bay to a 30-27 win...Led Packers to win in Wild Card game and advanced to NFC Divisional Playoffs.

2002 Led Green Bay to its 4th division title and 8th playoff berth in his opening 11 seasons with Green Bay...Chosen NFL Player of the Year by Sports Illustrated...Was voted to the Pro Bowl (as a starter) for the 7th time, though he later was forced to withdraw due to the foot, ankle and knee injuries sustained during the season...For the 2nd year in a row, was the leading vote-getter in fan balloting for the Pro Bowl, picking up 930,270 votes...Named 2nd-Team All-Pro selection by AP...Led the NFC in passing attempts (551) and completions (341); he also tied for the NFC lead (with the Saints' Aaron Brooks) in TD passes (27)...Played with a knee brace and came back to lead Green Bay to a 24-10 Monday night win against Miami (11/4)...Threw for a score in his 13th consecutive postseason contest to tie Dan Marino's NFL record in Wild Card game vs. Atlanta.

2001 Earned 6th Pro Bowl berth and named 2nd-Team All-Pro...Named to the All-Madden Team...Completed 314-of-510 pass attempts for 3,921 yards (2nd in the NFC) and 32 TDs (tied with 49ers' Jeff Garcia for 2nd in the league)...His 15 INTs was the lowest in a season since he threw only 13 in 1996...Finished 3rd in the NFC (and 4th in the NFL) with a 94.1 passer rating...Named NFC Oftensive Player of the Week and national Miller Lite Player of the Week for his performance against the defending Super Bowl champion Baltimore Ravens (10/14) and led TD drives of 59, 74, 80 and 82 yards.

2000 Became the 2nd-fastest player in NFL history to reach 250 career TD passes, doing so in the 141st game of his pro career; only Dan Marino, who did so in 128 games, had reached that plateau quicker...Led 4 game-winning comeback efforts inside Lambeau Field: vs. Philadelphia, San Francisco, Minnesota and Tampa Bay...Passed for 2 TDs, including the game-winning 43-yard loft to Antonio Freeman in OT in 26-20 win vs. Minnesota (11/6) on Monday Night Football.

1999 Started all 16 games, playing most of the year with a sprained thumb on his throwing hand, an injury initially incurred in a preseason vs. Denver (8/23), when he struck the Broncos' John Mobley on his follow-through...Named NFC Offensive Player of the Month for September...Reached 30,000 yards passing in his 126th pro game, vs. Carolina (12/12), to become the (then) 3rdfastest in league history to ascend to that plateau, only Dan Marino (114) and Warren Moon (125) having done so quicker ... Enjoyed his 3rd career 4,000-yard passing season (also 1995 and '98)... Drove Green Bay 82 yards to the winning score in 1:40 vs. Oakland (9/12), finishing his emotional, opening-day heroics with a 1-yard TD pass to TE Jeff Thomason with :11 remaining in 28-24 win and completed 28-of-47 passes for 333 yards and a season-best 4 TDs in Raiders contest, despite playing much of the 2nd half with a badly sprained thumb on his throwing hand, having hit it on the helmet of Oakland's Russell Maryland and aggravating an injury originally suffered during the preseason...Threw a 23-yard TD pass on 4th-and-1 with :12 remaining to cap a 23-20 win against Minnesota (9/26)...Orchestrated his 3rd come-from-behind win in 4 games on his 30th birthday, driving his team 73 yards in just 40 seconds to defeat Tampa Bay (10/10) and threw a looping, 21-yard TD pass to Antonio Freeman with 1:05 remaining in Bucs contest to give Green Bay its final, 26-23 margin of victory...Surpassed Ron Jaworski's all-time QB durability mark by starting in his 117th consecutive game vs. Chicago (11/7).

1998 Led the NFL in both passing yards (4,212) and comple-

tions (347)...Led the Packers to a come-from-behind, 37-30 victory with a signature performance at Carolina (9/27) with 5 TD passes while throwing for a season-best 388 yards (then the 4th-highest total of his pro career), earning national Miller Lite **Player of the Week** honors in the process...Led Packers to Wild Card playoff game at San Francisco.

1997 Led Green Bay to 2nd straight Super Bowl berth, facing Denver in Super Bowl XXXII...Named the NFL MVP and 1st-Team All-Pro by Associated Press...Named NFC starter in the Pro Bowl for the 3rd straight season...Led the Packers to their 3rd straight NFC Central Division title ... Finished 3rd in the NFC with a 92.6 passer rating...Led the NFC in completions (304) and passing yards (3,867), finishing 2nd in the NFL in yards...Eclipsed Bart Starr's team record for TD passes of 152, set over a 16-year career in the 4th game of just his 6th season (vs. Minnesota, 9/21) ... Became the 2nd-fastest player in NFL history to get to 150 career TD passes, reaching that milestone in his 84th career game, a rate bettered only by Dan Marino (62 games), and (then) the 2ndfastest to throw for 20,000 career yards when he accomplished the feat in 86 games...In the Packers' 16 regular-season games, he threw at least 2 TD passes in 11 contests and 3-or-more in 6 others...Had an NFL-high 37 completions of 25 yards...Was the only player in the league to have thrown every one of his team's passes until the regular-season finale vs. Buffalo (12/20), when he gave way to Steve Bono after leading the Packers to a 21-0 halftime advantage...Tied the team record and his own career high when he threw 5 TD passes in leading the Packers to 38-32 win vs. Minnesota (9/21), earning Miller Lite Player of the Week honors in the process...His 5 scoring throws represented the single-game high by an NFC quarterback during the 1997 season ... Earned NFC Offensive Player of the Week at New England (10/27)... Completed 15-of-28 passes for 190 yards and a TD, with 2 INTs, in leading Green Bay past Tampa Bay, 21-7, in the Divisional playoff game (1/4/98)...Favre hit on 16-of-27 attempts for 222 yards and a TD without an INT in leading Green Bay to a 23-10 victory over the 49ers in the NFC Championship Game at San Francisco (1/11/98), triggering the Packers' return to the Super Bowl...Threw 3 TD passes against Denver in SB XXXII at San Diego's Qualcomm Stadium (1/25/98), tying his own postseason best, but it wasn't enough to carry the day against the Broncos, who prevailed 31-24.

1996 Led Packers to Super Bowl title for the 1st time in 29 years with win over New England in Super Bowl XXXI...Named as the starting QB for the NFC in the Pro Bowl for the 2nd straight year ... Voted as the NFL's MVP by AP for the 2nd year in a row ... Earned Player of the Year honors from TSN, Football Digest, Miller Lite, the Maxwell Club, the Touchdown Club of Columbus and the Victor Awards...Selected as Pro Football Performer of the Year by ESPN's ESPY Awards...Named NFL Offensive Player of the Year by PFW, College & Pro Football Newsweekly and the Newspaper Enterprise Association...Selected NFC Player of the Year by Football News...Also chosen NFC Offensive Player of the Year by United Press International and the Kansas City Committee of 101...Garnered 1st-Team All-Pro honors from AP, College & Pro Football Newsweekly, Football Digest, PFW/PFWA, TSN, SI and USA Today...Earned All-NFC honors from Football News and UPI...Named Newsmaker of the Year by the Wisconsin Newspaper Association, an inaugural award given out to honor someone whose "spirit of service is demonstrated through acts which reflect positively on Wisconsin"...In throwing for 39 TDs, 1 more than he had in 1995, set (then) NFC and Green Bay records for most TD passes in a season for the 2nd straight year...Ranked at the time as the 3rd-highest single-season total in NFL history (behind Marino's 48 in 1984 and 44 in '86)...Led the NFL in TD passes for the 2nd year in a row, thus becoming only the 3rd Packer (Isbell in 1941-42 and Tobin Rote in 1955-56) and 10th player in NFL annals to lead the league in TD passes in consecutive seasons...Threw for an NFC-best 3,899 yards...Was named NFC Offensive Player of the Week for his 4-TD performance in season opener at Tampa Bay (9/1)...Named NFC Offensive Player of the Month for September, passing for 16 TDs in leading the Packers to a 4-1 record during the month...Led Packers on 3 scoring drives in 2nd half of Niners contest that ended with FGs in the 4th quarter and OT; completed 28 of a team-record 61 passes, including a 59-yard TD throw to Don Beebe...Rounded out the regular season by capturing NFC Offensive Player of the Week honors for the 2nd time in '96 as he threw for 3 TDs against Minnesota (12/22)...Set or tied no fewer than 4 club records during the playoffs while completing 44-of-71 passes, a 62.0 percentage, for 617 yards and 5 TDs with only 1 INT for a passer rating of 107.5...Engineered 35-14 Divisional Playoff win over San Francisco (1/4/97), when he completed 11-of-15 passes for 79 yards and a TD...Under frigid conditions, he threw for 292 yards on 19-of-29 passing in the NFC Championship Game at Lambeau Field a week later (1/12/96), with TD tosses to Dorsey Levens (29 yards) and Freeman (6 yards)...In Super Bowl XXXI, he launched the scoring with a 54-yard TD pass to WR Andre Rison on his 1st throw of the game, coming on a called audible, and later found Freeman with a then-Super Bowl-record, 81-yard TD, threw for 246 yards, completing 14-of-27 passes without an INT, in a 35-21 win in Super Bowl XXXI at the Louisiana Superdome in New Orleans, returning the Lombardi Trophy to Green Bay.

1995 Earned NFL Most Valuable Player awards from AP, PFWA, PFW and SI...Selected to start in the Pro Bowl for the initial time after 2 appearances as a reserve...Named Player of the Year by TSN, Football Digest, Miller Lite, the Maxwell Club and the Touchdown Club of Columbus...Selected as Pro Football Performer of the Year by ESPN's ESPY Awards...Named NFL Offensive Player of the Year by AP, PFW and College & Pro Football Newsweekly...Selected NFC Player of the Year by Football News and the Touchdown Club of Columbus...Named NFC Offensive Player of the Year by UPI and the Kansas City Committee of 101...Received 1st-Team All-Pro honors from AP, College & Pro Football Newsweekly, Football Digest, PFW/PFWA, TSN, SI and USA Today...Garnered All-NFC honors from Football News and UPI... Presented NFL QB of the Year honors by the National Quarterback Club...Lauded as Wisconsin Sports Person of the Year by Wisconsin Sports Authority/Milwaukee Pen & Mike Club...Became only the 3rd 4,000-yard passer in team history ... Finished the season with an NFL-best 4,413 passing yards, the 2nd-highest total in team history and only 45 yards shy of Dickey's team record 4,458 (1983)...Became the 1st player in team history to post 4 3,000-yard passing seasons, achieved in 4 consecutive seasons...Earned his 1st-ever NFC Offensive Player of the Week honor with an outstanding performance in initial game against Minnesota (10/22), tying a then-career high with 4 TD passes in leading the Packers to a 38-21 win, going 22-of-43 for 295 yards without an INT against the Vikings...Saluted as NFL's recipient of the Extra Effort Award for the month of October ... Suffered a severely sprained left ankle late in 2nd quarter of rematch at Minnesota (11/5), an injury which later would require offseason surgery (2/27/96) to remove several bone chips and 1 large spur... Left Vikings game for the remainder of the 1st half, then played 3 series in the 2nd half before the injury hindered his play and he gave way to Detmer ... Had arguably his best performance as a professional the following week in a rematch with Chicago (11/12) when, not knowing until late in the week if he was even going to play due to the severely sprained ankle, he threw for a careerhigh and team-record tying 5 TD passes to lead the Packers to a key 35-28 victory over the Bears and was named NFC Offensive Player of the Week (for the 2nd time in 4 weeks) after completing 25-of-33 passes for 336 yards with no INTs against Chicago, giving him a (then) career-high single-game passer rating of 147.2...Named NFC Offensive Player of the Month for December, passing for 1,233 yards on 102 completions in 151 attempts with 10 TDs and only 2 INTs (109.0 passer rating) in directing Green Bay to 3 victories during the month...Led Packers to a 37-20 NFC Wild Card victory over Atlanta in Lambeau Field (12/31), presiding over scoring drives of 85, 78 and 70 yards...Was even more precise in a Divisional playoff at San Francisco (1/6/96), hitting on 21-of-28 passes (for a team postseason record completion percentage of 75.0) for 299 vards and 2 TDs, with no INTs in directing the Packers to a 27-17 triumph over the favored 49ers, the defending Super Bowl champions...Named NFL Offensive Player of the Week for his performance vs. the 49ers...Completed 21-of-39 attempts for 307 yards and 3 TDs, with 2 INTs, in the NFC Championship Game at Dallas (1/14/96), the Packers' first such appearance since 1967.

1994 Finished 2nd in the NFL (behind only Steve Young of San Francisco's Super Bowl champion 49ers) with a passer rating of 90.7...Ranked 3rd in the NFC in passing yards with 3,882... Ended season 2nd in the NFL with 33 TD passes, which also represented a Green Bay record at the time, surpassing the 32 of Dickey in 1983...Produced the Packers' biggest play of the year in the 2nd-to-last game of the regular season with Green Bay needing a victory to keep its playoff hopes alive, he engineered a come-from-behind, 67-yard drive in the final 1:58 against Atlanta (12/18), capping the march with his diving, 9-yard TD run into the right corner of the end zone with only :14 remaining in the game to give the Packers a 21-17 win in the Packers' final game at Milwaukee County Stadium ... Played one of the finest games of his early career in 30-3 win over Tampa Bay (9/25), earning Miller Lite Player of the Week honors as he completed 30-of-39 passes for 306 vards and 3 TDs, with no INTs...Threw a TD pass in 9 straight games, the final 3 regular-season contests of '93 plus the 1st 6 games of '94, until the streak was broken at Minnesota (10/20) when he left the game after the 1st guarter with a severely bruised left hip, the 1st time since he became the starting QB early in 1992 that he had been forced to leave due to injury ... Plaved a key role in the Packers' 16-12 NFC Wild Card victory over Detroit at Lambeau Field (12/31)...Hit on 18-of-35 attempts for 211 yards, with 1 INT, in Divisional playoff loss at Dallas (1/8/95).

1993 Played in the **Pro Bowl** as a reserve when the Giants' Phil Simms could not take part due to a shoulder problem ... Started all 16 games, 1 of only 7 NFL QBs to do so ... His 3,303 passing yards were 2nd in the NFC to Young (6th in the NFL)...Threw for 402 yards at Chicago (12/5) - the 3rd most in team history (behind Dickey's 418 vs. Tampa Bay in 1980 and Don Horn's 410 vs. the Cardinals in 1969) and also represented the 1st 300- and 400-vard passing games of Favre's career...Pulled off one of the most spectacular plays in team history in NFC Wild Card playoff at Detroit (1/8/94)...With the Packers trailing 24-21 in the final minute, he scrambled out of the pocket to his left, found an open Sterling Sharpe in the open and unleashed an across-the-body throw from extreme left to extreme right; Sharpe ran under the ball in the end zone with :55 left in the game and the Packers became 28-24 winners...Threw 2 more TD passes in losing effort (27-17) in Divisional playoff at Dallas the following week (1/16/94).

1992 Named as the 3rd QB for the NFC Pro Bowl squad after finishing 5th among conference passers with an 85.3 overall rating...At the time, was the youngest quarterback ever to play in AFC-NFC Pro Bowl (since 1971) at 23 years, 3 months, 28 days of age...Acquired from Atlanta by then-Packers General Manager Ron Wolf for a 1st-round draft selection in an offseason trade (2/10)...Helped Green Bay to its 2nd-best record in 20 years (9-7), soaring from designated backup to Pro Bowler in just 3 months... Beginning the 1992 season as the understudy to incumbent Don Majkowski, he was hastily summoned from the bench to replace an injured Majkowski (ankle) in the 1st quarter of Game 3 vs. Cincinnati (9/20) and led the Packers to a come-from-behind, 24-23 victory over the Bengals, forged by way of a 35-yard scoring pass to WR Kitrick Taylor with only 13 seconds remaining in the game ... He went on to compile an 8-5 record as a starter ... His 302 completions tied him with Troy Aikman of Super Bowl champion Dallas for 1st-place honors in NFC ... Ranked 2nd in the conference (to Steve Young) with his 64.12 passing percentage, which broke Starr's Green Bay single-season record of 63.74, set in 1968...Became only the 4th Packers QB to pass for over 3,000 yards in a season...Did not play vs. Minnesota in regular-season opener (9/6), but saw action in 2nd-half relief role the next week at Tampa Bay (9/13), completing 8-of-14 passes for 73 yards... Engineered 2 TD drives in last 8:00 of the game to pull out 24-23 victory over Cincinnati (9/20) after relieving injured Majkowski in opening quarter, he threw for a season-high 289 yards and had 2 TDs against Bengals on 22-of-39 passing, throwing 1st career TD pass to Sharpe for a 5-yard score...Made 1st NFL start vs. Pittsburgh (9/27) and responded by completing 14-of-19 passes for 210 yards and 2 TDs, including a 76-yarder to Sharpe, with no INTs...Staged an inspired performance vs. Philadelphia (11/15), leading the Packers to a 27-24, come-from-behind victory despite suffering a 1st-degree separation of his left (non throwing) shoulder early in the game.

1991 Was a 2nd-round draft selection by the Falcons (33rd overall and 3rd QB, after Dan McGwire and Todd Marinovich)... Completed 14-of-32 passes for 160 yards and 2 TDs with 1 INT, in the preseason...Active for 3 games during the regular season.

he played in 2 vs. LA Rams (10/27) and at Washington (11/10), officially attempting 4 incomplete passes in Redskins contest... After the 2004 season, Elias Sports Bureau changed Favre's official passing attempts for that Washington game; in researching Favre's early career, viewing a tape of the CBS broadcast, Elias determined that Favre actually threw 4 passes in the game (the RFK Stadium press box had mistakenly credited him with 5 attempts in handwritten statistics).

COLLEGE Led his Southern Mississippi team to 29 victories, including 2 bowl wins, during 4 varsity seasons (1987-90), and climaxed his collegiate career by earning a Most Valuable Player award in the East-West Shrine game ... Set school records for passing vards (8,193), pass attempts (1,234), completions (656), passing percentage (53.0) and TDs (55), with only 35 INTs.. Overcame injuries in a serious summer car accident prior to his senior year to lead his team to an 8-3 record and just 8 points from an undefeated season...Suffered internal injuries in the accident on 7/14/90, he subsequently had 30 inches of his intestines surgically removed 24 days later (8/7/90)...Shocked his coaches and teammates by returning to the starting lineup a month later (9/8/90) and escorting the Golden Eagles to an upset over Alabama...Was MVP of All-American Bowl at conclusion of senior year...Became starter at Southern Miss in 3rd game of his freshman season ... Had the No. 4 jersey he had worn at Southern Mississippi retired in September of 1993.

PREP Earned 5 letters in baseball (he led team in batting all 5 seasons) and 3 in football at Hancock North Central High School in Kiln, where his late father, Irvin, was his coach...Played QB and SS, also serving as P and PK...Played in Mississippi High School All Star game following senior season.

FAVRE'S CAREER STATISTICS

TAVIL 5 CALLER STATIST	100									
Year GP/GS	Att.	Comp.	Pct.	Yards	Yds/Att	TD	INT	LG	Sk/Yds	Rating
1991 (Atl)2 /0	4	0	0.0	0	0.0	0	2	-	1/11	0.0
1992 (GB) 15/13	471	302	64.1	3227	6.9	18	13	76t	34/208	85.3
1993 (GB) 16/16	522	318	60.9	3303	6.3	19	24	66t	30/199	72.2
Playoffs 2/2	71	43	60.6	535	7.5	5	3	48	2/4	89.8
1994 (GB) 16/16	582	363	62.4	3882	6.7	33	14	49	31/188	90.7
Playoffs 2/2	73	41	56.2	473	6.5	0	1	59	2/15	70.2
1995 (GB) 16 /16	570	359	63.0	4413	7.7	38	13	99t	33 /217	99.5
Playoffs 3/3	102	66	64.7	805	7.9	8	2	73t	6/41	106.9
1996 (GB) 16 /16	543	325	59.9	3899	7.2	39	13	80t	40 /241	95.8
Playoffs 3/3	71	44	62.0	617	8.7	5	1	81t	7/60	107.5
1997 (GB) 16 /16	513	304	59.3	3867	7.5	35	16	74	25 /176	92.6
Playoffs 3/3	97	56	57.7	668	6.9	5	3	40	6/23	83.2
1998 (GB) 16 /16	551	347	63.0	4212	7.6	31	23	84t	38 /223	87.8
Playoffs 1/1	35	20	57.1	292	8.3	2	2	47	1/10	79.7
1999 (GB) 16 /16	595	341	57.3	4091	6.9	22	23	74t	35 /223	74.7
2000 (GB) 16 /16	580	338	58.3	3812	6.6	20	16	67t	33 /236	78.0
2001 (GB) 16 /16	510	314	61.6	3921	7.7	32	15	67t	22 /151	94.1
Playoffs 2/2	73	48	65.8	550	7.5	4	7	51	3/23	67.0
2002 (GB) 16 /16	551	341	61.9	3658	6.6	27	16	85t	26 /188	85.6
Playoffs 1/1	42	20	47.6	247	5.9	1	2	37	2/14	54.4
2003 (GB) 16 /16	471	308	65.4	3361	7.1	32	21	66t	19 /137	90.4
Playoffs 2/2	66	41	62.1	499	7.6	3	1	44	1/9	94.2
2004 (GB) 16 /16	540	346	64.1	4088	7.6	30	17	79t	12 /93	92.4
Playoffs 1/1	33	22	66.7	216	6.5	1	4	28	2/15	55.4
2005 (GB) 16 /16	607	372	61.3	3881	6.4	20	29	59	24 /170	70.9
2006 (GB) 16 /16	613	343	56.0	3885	6.3	18	18	82t	21 /134	72.7
2007 (GB) 16 /16	535	356	66.5	4155	7.8	28	15	82t	15 /93	95.7
Playoffs 2/2	58	37	63.8	409	7.1	5	2	90t	1/0	99.0
2008 (NYJ) 16 /16	522	343	65.7	3472	6.7	22	22	56t	30 /213	81.0
Total 273 /269	9280	5720	61.6	65127	7.0	464	310	99t	469 /3101	85.4
Playoffs 22/22	721	438	60.8	5,311	7.4	39	28	90t	33/214	<i>85.2</i>

Record as Starter (regular/playoffs): 169-100/12-10; 8-5 in 1992, 9-7/1-1 in 1993, 9-7/1-1 in 1994, 11-5/2-1 in 1995, 13-3/3-0 in 1996, 13-3/2-1 in 1997, 11-5/0-1 in 1998, 8-8 in 1999, 9-7 in 2000, 12-4/1-1 in 2001, 12-4/0-1 in 2002, 10-6/1-1 in 2003, 10-6/0-1 in 2004, 4-12 in 2005, 8-8 in 2006, 13-3/1-1 in 2007, 9-7 in 2008.

RUSHING						
Year Att.	Yards	Avg.	LG	TD		
199247	198	4.2	19	1		
199358	216	3.7	27	1		
199442	202	4.8	36t	2		
199539	181	4.6	40	3		
199649	136	2.8	23	2		
199758	187	3.2	16	1		
199840	133	3.3	35	1		
199928	142	5.1	20	0		
200027	108	4.0	18	0		
2001	56	1.5	14	1		
200225	73	2.9	17	0		
200318	15	0.8	7	0		
200416	36	2.3	17	0		
200518	62	3.4	20	0		
200623	29	1.3	14	1		
200729	12	0.4	21	0		
200821	43	2.0	27	1		
Totals576	1829	3.2	40	14		

KICKOFF EXECUTIVES COACHES STAFF **PLAYERS** ROOKIES 2008 SEASON RECORDS PLAYOFF RECORDS HISTORY EXTRA POINTS

WINNER'S CIRCLE

Brett Favre has won more games as a starting OB than any player in NFL history. With Favre at the helm in 17 seasons as a starter, he has led teams to the playoffs 11 times and has only endured 1 losing season.

WINS BY STARTING QBs IN NFL HISTORY

PLAYER, TEAM	W-L
Brett Favre, Green Bay & NY Jets	169-100
John Elway, Denver	148-82
Dan Marino, Miami	147-93
Fran Tarkenton, Minnesota & NY Giants	125-109
Johnny Unitas, Baltimore & San Diego	119-63
Joe Montana, San Francisco & Kansas City	117-47
Peyton Manning, Indianapolis	117-59

YEAR-BY-YEAR RECORDS WITH FAVRE STARTING AT QB

TEAM, SEASON	W-L (PLAYOFFS)
Green Bay, 1992#	
Green Bay, 1993	
Green Bay, 1994	
Green Bay, 1995*	11-5 (NFC Championship Game)
Green Bay, 1996* 13	-3 (Super Bowl XXXI Champions)
Green Bay, 1998	
Green Bay, 2001	
Green Bay, 2002*	
Green Bay, 2003*	10-6 (Divisional Playoffs)
Green Bay, 2004*	
Green Bay, 2005	
	8-8
Green Bay, 2007*	. 13-3 (NFC Championship Game)
NY Jets, 2008	

*NFC Central/North titles # Favre 8-5 as starter

LEAGUE OF HIS OW

Brett Favre holds the NFL record in every significant passing category, eclipsing the career TD passes record against the Vikings at the Metrodome in 2007.

NFL CAREER TD PASSES

PLAYER	TDs
Brett Favre	464
Dan Marino	420
Fran Tarkenton	
Peyton Manning	333
John Elway	
NFL CAREER PASSING YARDS	
PLAYER	YARDS
Brett Favre	65,127
Brett Favre Dan Marino	
	61,361
Dan Marino John Elway	61,361 51,475
Dan Marino	61,361 51,475 49,325

NFL CAREER PASSING TOTALS

PLAYER	COMP/ATT/PCT.
Brett Favre	5,720/9,280/61.6%
Dan Marino	4,967/8,358/59.4%
John Elway	4,123/7,250/56.9%
Warren Moon	
Drew Bledsoe	
Peyton Manning	

EXCLUSIVE COMPANY

Brett Favre and fellow QB Peyton Manning are the only players in NFL history to receive the Associated Press NFL MVP award 3 times during their careers. Favre accomplished the feat 3 consecutive seasons- 1995, 1996 and 1997.

MULTIPLE ASSOCIATED PRESS NFL	MVP AWARD WINNERS
PLAYER, TEAM	HONORS; SEASONS
Brett Favre, Green Bay	3; 1995-97
Peyton Manning, Indianapolis	
Jim Brown, Cleveland	
Johnny Unitas, Baltimore	
Joe Montana, San Francisco	
Steve Young, San Francisco	
Kurt Warner, St. Louis	2; 2003-04
VIKINGS ASSOCIATED PRESS NFL M	IVP AWARD WINNERS
PLAYER	SEASON

PLAYER SE	ASON
Alan Page	1971
Fran Tarkenton	1975

MEASURE UP THE YARDS

Brett Favre enters 2009 with a streak of 17 consecutive seasons throwing for 3,000+ yards, breaking the plateau each season dating back to 1992.

MOST CONSECUTIVE 3,000-YARD PASSING SEASONS
PLAYER SEASONS
Brett Favre, Green Bay & NY Jets 17; 1992-2008
Peyton Manning, Indianapolis11; 1998-2008
Dan Marino, Miami9; 1984-92
MOST OVERALL 3,000-YARD PASSING SEASONS

PLAYER	SEASONS
Brett Favre, Green Bay & NY J	ets 17; 1992-2008
Dan Marino, Miami	13; 1983-92, '94-95, '97-98
John Elway, Denver	
Peyton Manning, Indianapolis	11; 1998-2008

BEST OF THE BEST

Brett Favre ranks among the NFL's all-time greatest QBs in the single season and career passing charts. His consistency over his 17 seasons as a starting QB has put him in elite company. His stalwart presence in the pocket is legendary and he is closing in on former Vikings ironman Jim Marshall for the most consecutive games suited up for by a position player.

MOST SEASONS LEADING LEAGUE IN PAS	SSING
PLAYER	SEASONS
Johnny Unitas	4; 1957-60
Len Dawson	; 1962-63, '65-66
Steve Young	4; 1992-94, '98
Brett Favre	4; 1995-97, 2003
MOST GAMES, 4+ TD PASS GAMES IN A	CAREERPLAYER
	TD PASS GAMES
Dan Marino	
Brett Favre	20
Johnny Unitas	17
MOST CONSECUTIVE GAMES PLAYED IN	A CAREER
PLAYER	GAMES
Jeff Feagles, P	336*
Jim Marshall, D	
Brett Favre, QB	271*

*streak is active entering 2009 season

SINGLE-GAME CAREER HIGHS

Attempts	61	vs. San Francisco (10/14/96)
Completions		at Chicago (12/5/93)
Passing Yards	402	at Chicago (12/5/93)
TD Passes	6	vs. Arizona (9/28/08)
Long Pass	99t	vs. Chicago 9/11/95
Highest QB Rating	154.9	at Oakland (12/22/03)
Rushing Attempts	7	@ Oakland, 11/4/07
Rushing Yards		at Chicago, 10/31/94
Long Rush	40	vs. Jacksonville, 9/24/95
Rushing TDs	2	vs. Dallas, 10/8/95

SINGLE GAME PASS ATTEMPTS

61	vs. San Francisco (10/14/96)
58	at Chicago (12/4/05)
55	vs. New Orleans (9/17/06)
54	at Chicago (12/5/93)
51	vs. Miami (9/11/94)
51	vs. St. Louis (9/3/95)
51	at Carolina (12/25/05)

SINGLE GAME PASS COMPLETIONS

36	at Chicago (12/5/93)
33	at Atlanta (10/4/92)
33	at Houston (11/21/04)
33	vs. Minnesota (11/11/07)
32	vs. Cleveland (9/18/05)
32	at Minnesota (9/30/07)

SINGLE GAME PASSING YARDS

402	at Chicago (12/5/93)
399	at Oakland (12/22/03)
395	vs. San Francisco (10/14/96)
390	vs. Tampa Bay (10/10/99)
388	at Carolina (9/27/98)

SINGLE GAME TOUCHDOWN PASSES

6	vs. Arizona (9/28/08)
5	vs. Chicago (11/12/95)
5	vs. Minnesota (9/21/97)
5	at Carolina (9/27/98)

SINGLE GAME PASSER RATING

154.9	at Oakland (12/22/03)
147.2	vs. Chicago (11/12/95)
143.6	vs. Tampa Bay (11/26/95)
142.8	at New Orleans (12/16/95)
142.6	vs. Tennessee (12/20/98)

LONGEST PASSES

99tat Chicago (9/22/95)to Robert Brooks
90t vs. NY Giants (1/20/08)*to Donald Driver
85tat Chicago (10/7/02)to Donald Driver
84tvs. Detroit (9/6/98)to Antonio Freeman
84t at Minnesota (11/17/02)to Donald Driver
82t at Minnesota (11/12/06)to Donald Driver
82t at Denver (10/29/07)to Greg Jennings
*playoffs

Brett Favre has thrown TD passes to 50 different players over his career- 44 with Green Bay and 6 with the NY Jets. His 1st career TD pass was vs. Cincinnati (9/20/92) when he connected with Sterling Sharpe on a 5-yard score. The following list is for regular season games only.

TDs

PLAYERS CATCH	IING TD P	ASSES FROM	FAVRE
PLAYER			
Antonio Eroomou	,		

(ENTER	103
Antonio Freeman	
Sterling Sharpe	
Donald Driver	36
Robert Brooks	32
Bubba Franks	29
Bill Schroeder	19
Javon Walker	19
Mark Chmura	
Dorsey Levens	
Ahman Green	
Greg Jennings	
William Henderson	
Tyrone Davis	
Robert Ferguson	
Keith Jackson	
Edgar Bennett	
David Martin	
Donald Lee	
Anthony Morgan	8
Corey Bradford	
Laveranues Coles	
Jackie Harris	
Antonio Chatman	
Jerricho Cotchery	5
Tony Fisher	5
Derrick Mayes	5
Don Beebe	
Ruvell Martin	
Mark Clayton	
Mark Ingram	
Dustin Keller	
Terry Mickens	
Chansi Stuckey	
Terry Glenn	
Noah Herron	
James Jones	
Charles Jordan	
Jeff Thomason	
Leon Washington	
Ed West	
Reggie Cobb	
Samkon Gado	
Charles Lee	
Andre Rison	
Koren Robinson	1
Harry Sydney	1
Kitrick Taylor	1
Darrell Thompson	
Wesley Walls	

	ER GAME-BY-GAN										11/6	Detroit	36	24	237	66.7	3	1			1
	ATLANTA		Cmp	Yds	Pct	TD		Lg	Sk	Rtg	11/13	N.Y. Jets	28	20	183	71.4	2	0		1	
10/27	L.A. Rams	0	0	0	0.0	0	0	0	0	0.0	11/20	@ Buffalo	40	22	214	55.0	3	1		1	
11/10	@ Washington	4	0	0	0.0	0	2	0	1	0.0	11/24	@ Dallas	40	27	257	67.5	4	0		2	
TOTAL	_S	4	0	0	0.0	0	2	0	1	0.0	12/4	@ Detroit	43	29	366	67.4	3	2		1	
1002	GREEN BAY	٨	Cmn	Vde	Pct	тп	INT	L.a.	er,	Dia	12/11	Chicago	31	19	250	61.3	3	1	35	2	
		Att		Yds			INT	Lg	Sk	Rtg	12/18	Atlanta	44	29	321	65.9	2	1	40	2	
9/13	@Tampa Bay Oinningeti	14	8	73	57.1	0	1	20	4	41.7	12/24	@ Tampa Bay	36	24	291	66.7	3	1	49	1	
9/20 0/27	Cincinnati	39 19	22 14	289	56.4	2	0 0	42 76t	5 2	97.1	TOTAL		582	3633	,882	62.4	33	14	49	31	
9/27	Pittsburgh			210	73.7					144.6	PLAYO	FFS									
10/4	@ Atlanta @ Claveland	43	33	276	76.7	1	1	24	2	90.8	12/31	Detroit	38	23	262	60.5	0	0	33	1	
10/18	@ Cleveland	33	20	223	60.6	0	0	21 45	2	80.7	1/8/95	@ Dallas	35	18	211	51.4	0	1	59	1	
10/25	Chicago	37	20	214	54.1	1	1	45	4	69.0	TOTAL	S	73	41	473	56.2	0	1	59	2	
11/1	@ Detroit	37	22	212	59.5	2	0	30t	2	93.5	1005 0	DEEN DAY		0	V-1-	P-4	TP	INT	1.	01	
11/7	@ N.Y. Giants	44	27	279	61.4	0	3	43	1	51.2		REEN BAY	Att		Yds	Pct		INT		Sk	
11/15	Philadelphia	33	23	275	69.7	2	2	34	2	89.8	9/3	St. Louis	51	29	299	56.9	2	3		4	
11/22	@ Chicago	24	16	209	66.7	1	0	49t	1	107.8	9/11	@ Chicago	37	21	312	56.8	3	1		2	
11/29	Tampa Bay	41	26	223	63.4	1	0	27	1	85.7	9/17	N.Y. Giants	25	14	141	56.0	2		19t	4	
12/6	Detroit	19	15	214	78.9	3	0	65t	1	153.2	9/24	@ Jacksonville		20	202	66.7	2	1		2	
12/13	@ Houston	30	19	155	63.3	1	1	21	3	73.6	10/8	@ Dallas	41	21	295	51.2	1	1	30	0	
12/20	L.A. Rams	23	14	188	60.9	2	1	43	3	97.7	10/15/	Detroit	34	23	342	67.6	2	0		2	
12/27	@ Minnesota	35	23	187	65.7	0	3	29	1	43.4	10/22	Minnesota	43	22	295	51.2	4	0		3	
TOTAL	.8	471	3023	3,227	64.1	18	13	76t	34	85.3	10/29	@ Detroit	43	26	304	60.5	1	3		1	
1993	GREEN BAY	Att	Cmp	Yds	Pct	TD	INT	Lq	Sk	Rtg	11/5	@ Minnesota	30	17	177	56.7	0	2		4	
9/5	L.A. Rams	29	19	264	65.5	2	1	Ly 50t	3	103.2	11/12	Chicago	33	25	336	75.8	5	0		3	
9/12	Philadelphia	23	12	111	50.0	2	2	28	1	56.1	11/19	@ Cleveland	28	23	210	82.1	3	0		2	
9/26	@ Minnesota	31	20	150	64.5	0	2	16	0	49.1	11/26	Tampa Bay	24	16	267	66.7	3	0		1	
9/20 10/3	@ Dallas	37	20	174	56.8	0	2	20	1	49.1 69.0	12/3	Cincinnati	43	31	339	72.1	3	1		1	
10/3	Denver	32	21	235	62.5	1	3	20 66t	0	56.1	12/10	@ Tampa Bay	46	27	285	58.7	1	1		0	
10/10	@ Tampa Bay	32 35	20	235	62.5 57.1	4	3 1	51	2	107.8	12/16	@ New Orlean		21	308	70.0	4	0		2	
10/24		35 24	20 15	208 136	57.1 62.5	4	1	51 21t	2	74.3	12/24	Pittsburgh	32	23	301	71.9	2	0		2	
11/8	Chicago @ Kansas City	24 34	20	213	62.5 58.8	1	3	211 35t	4	74.3 50.2	TOTAL		570	3594	,413	63.0	38	13	99t	33	
11/8	@ Kansas City @ New Orleans		20 18	150	56.3	1	3 0	35t 54	4	50.2 78.9	PLAYO										
	@ New Orleans Detroit	32 33	18 24	259	72.7	0	2	54 36	ь 1		12/31	Atlanta	35	24	199	68.6	3	0		1	
11/21 11/28		33 36	24 23	259 159	63.9	1	2	36 28	2	70.1 83.0		@ San Francis		21	299	75.0	2	0		1	
12/5	Tampa Bay @ Chicago	36 54	23 36	402	66.7	2	0 3	28 34	2	83.0 77.9		5 @ Dallas	39	21	307	53.8	3	2		4	
12/5	@ Chicago @ San Diego	54 23	30 13	402 146	56.5	2	3 1	34 25	2	77.9 57.5	TOTAL	S	102	66	805	64.7	8	2	73t	6	
	•						1		2		1996 6	REEN BAY	Att	Cmp	Yds	Pct	TD	INT	Lq	Sk	
12/19	Minnesota	33	20	256	60.6	2	1	42	1	92.5 83.9	9/1	@ Tampa Bay	27	20	247	74.1	4	0			
12/26	L.A. Raiders	28 37	14	190	50.0	1	4	26	2	83.9 44.7	9/9	S Tampa bay Philadelphia	31	17	261	54.8	3	0		1	
1/2/94			23	190	62.2			39t			9/15	San Diego	33	22	231	66.7	3	1		2	
TOTAL		522	5183	3,303	60.9	19	24	66t	30	72.2	9/22	@ Minnesota	27	14	198	51.9	2	1		7	
		00	45	004	E7 7	~		101	0	105.0	9/29	@ Seattle	34	20	209	58.8	4	0		2	
1/8/94		26		204	57.7	3	1	40t	0	105.3	10/6	@ Chicago	27	18	205	66.7	4	1		2	
	04 @ Dallas	45	28	331	62.2	2	2	48	2	80.9	10/0	San Francisco		28	240 395	45.9	4		50t	2	
TOTAL	.0	71	43	535	60.6	5	3	48	2	89.8	10/14	Tampa Bay	31	19	178	61.3	0	1		2	
1994	GREEN BAY	Att	Cmp	Yds	Pct	TD	INT	Lg	Sk	Rtg	11/3	Detroit	35	24	281	68.6	4	1		4	
9/4	Minnesota	36	22	185	61.1	1	0	Ly 24	3	83.7	11/3	@ Kansas City		24 27	201 314	55.1	4	1		4	
9/11	Miami	51	31	362	60.8	2	1	35	4	87.2		-		27			2			4	
9/18	@ Philadelphia		24	280	53.3	1	2	35 48	4 6	61.3	11/18	@ Dallas @ St. Louis	37		194	56.8		0			
9/18 9/25	Tampa Bay	45 39	24 30		55.5 76.9	3	2	40 36		124.5	11/24	@ St. Louis	38			65.8	2	2		1	
9/25 10/2	@ New England		30 25	306 294	76.9 53.2	3 1	2	36 38	4	124.5 61.8	12/1	Chicago	27		231	70.4	1	0		2	
10/2	-	1 47 41	25 25		53.2 61.0	1	2	38 26	4	61.8 73.4	12/8	Denver	38		280	52.6	4		51t	1	
	L.A. Rams										12/15	@ Detroit	25	16	240	64.0	1	1		3	
10/20	@ Minnesota @ Chicago	10	6	32	60.0	0	1	7 22	1	25.8	12/22	Minnesota	23	15		65.2	3	0		2	
10/31	@ Chicago	15	6	82	40.0	1	0	22	0	80.4	TOTAL	8	543	3253	,899	59.9	39	13	80t	40	

PLAYOFFS										10/17	@ Denver	23	7	120	30.4	0	3	54	1	9.6
1/4/97 San Francisco	15	11	79	73.3	1	0	18	1	107.4	10/24	@ San Diego	22	12	173	54.5	3	1	35	1	100.9
1/12/97 Carolina	29	19	292	65.5	2	1	66	1	107.3	11/1	Seattle	35	14	180	40.0	1	4	74t	3	26.8
1/26/97 New England	27	14	246	51.9	2	0	81t	5	107.9	11/7	Chicago	40	27	267	67.5	1	1	29	3	84.1
TOTALS	71	44	617	62.0	5	1	81t	7	107.5	11/14	@ Dallas	50	26	260	52.0	1	2	28t	3	57.1
	_									11/21	Detroit	40	26	309	65.0	1	0	53	1	96.8
1997 GREEN BAY		Cmp	Yds	Pct		INT	Lg	Sk	Rtg	11/29	@ San Francis	co35	24	236	68.6	2	0	27	1	106.4
9/1 Chicago	22	15	226	68.2	2	1	44	2	113.1	12/5	@ Chicago	24	17	155	70.8	1	2	33	2	67.2
9/7 @ Philadelphi		19	279	46.3	0	1	30	1	58.9	12/12	Carolina	38	26	302	68.4	2	1	26	2	98.8
9/14 Miami	37	24	253	64.9	2	0	48	1	102.6	12/20	@ Minnesota	39	22	229	56.4	0	2	22	4	52.2
9/21 Minnesota	31	18	266	58.1	5	2	28t	2	98.9	12/26	@ Tampa Bay	48	25	234	52.1	1	2	27	1	55.4
9/28 @ Detroit	43	22	295	51.2	1	3	45	2	52.0	1/2/20	0 Arizona	34	21	311	61.8	2	1	46	2	99.0
10/5 Tampa Bay	31	21	191	67.7	2	0	31t		105.7	TOTAI	.S	595	3414	1,091	57.3	22	23	74t	35	74.7
10/12 @ Chicago 10/27 @ New Engla	35 od 24	19 23	177 239	54.3 67.6	3 3	1 0	18 32t	0 1	85.1 117.2	2000	GREEN BAY	Att	Cmn	Yds	Pct	тп	імт	L.a	Sk	Rtg
10/27 @ New Englar 11/2 Detroit	10 34 28	15	181	53.6	1	1	28	2	70.7	9/3		ац 34	Cmp 14	152			INT 1	Lg 48	ок 1	-
11/2 Detroit 11/9 St. Louis	20	18	306	48.6	1	2	20 45	2	63.6	9/3 9/10	N.Y. Jets @ Buffalo	34 35	25	269	41.2 71.4	1	0	40 49	4	52.6 112.7
11/16 @ Indiana	25	18	363	72.0	3	2	45 74	2	120.4	9/10	Philadelphia	33	18	189	54.5	2	3	49 26	4 5	33.5
11/23 Dallas	35	22	203	62.9	4	1	36		104.8	9/24	@ Arizona	31	17	277	54.8	1	0	20 55t	1	95.8
12/1 @ Minnesota	29	15	196	51.7	1	0	31	1	84.8	10/1	Chicago	48	31	333	64.6	3	1	32	2	97.0
12/7 @ Tampa Bay	33	25	280	75.8	2	1	43t	0	108.1	10/8	@ Detroit	43	27	293	62.8	2	3	38	4	69.2
12/14 @ Carolina	34	18	256	52.9	3	1	58t	3	94.7	10/15	San Francisco	27	20	266	74.1	1	0	67t	2	117.2
12/20 Buffalo	18	12	156	66.7	2	0	38	0	130.8	10/29	@ Miami	34	21	194	61.8	0	1	21	2	65.1
TOTALS	513		3,867	59.3	35	16	74	25	92.6	11/6	Minnesota	36	17	235	47.2	2	0	43t	2	87.2
PLAYOFFS			,							11/12	@ Tampa Bay	25	14	117	56.0	0	0	17	1	68.3
1/4/98 Tampa Bay	28	15	190	53.6	1	2	26	4	57.1	11/19		36	23	301	63.9	2	1	32	2	97.1
1/11/98 @ San Francis	sco27	16	222	59.3	1	0	40	1	98.1	11/27	@ Carolina	51	31	267	60.8	1	3	32t	3	56.6
1/25/98 @ Denver	42	25	256	59.5	3	1	27	1	91.0	12/3	@ Chicago	31	19	225	61.3	1	0	38	0	94.2
TOTALS	97	56	668	57.7	5	3	40	6	83.2	12/10	Detroit	36	15	208	41.7	1	1	45	2	58.6
										12/17	@ Minnesota	38	26	290	68.4	3	0	41	1	117.2
1998 GREEN BAY		Cmp	Yds	Pct		INT	Lg	Sk	Rtg	12/24	Tampa Bay	42	20	196	47.6	0	2	20	1	41.4
9/6 Detroit	32	24	277	75.0	2	0	84t		121.5	TOTAI	.S	580	3383	8,812	58.3	20	16	67t	33	78.0
9/13 Tampa Bay	33	22	237	66.7	2	0	38t	4	107.8	0004						-				
9/20 @ Cincinnati	35	23	274	65.7	1	1	28	3	87.1		GREEN BAY	Att	Cmp	Yds		TD		Lg	Sk	Rtg
9/27 @ Carolina 10/5 Minnesota	45 23	27 13	388 114	60.0 56.5	5 0	3 3	33t 17	2	97.3 30.3	9/9 9/24	Detroit Washington	28 31	22 20	260 236	78.6 64.5	2	1	35 41t	3 1	129.2
10/5 Minnesota 10/15 @ Detroit	43	22	300	51.2	2	3	67t	2	60.2	9/24	Washington @ Carolina	39	20	308	64.1	3	2	21	0	106.4 92.7
10/25 Baltimore	43	22	260	53.7	2	2	44	1	69.2	9/30 10/7	@ Tampa Bay	39	20	258	57.1	1	2	67t	1	92.7 54.2
11/1 San Francisco		15	279	53.6	3	3	44 80t	2	84.4	10/14	Baltimore	34	20	337	79.4	3	0	47	2	137.4
11/9 @ Pittsburgh	39	22	234	56.4	0	1	26	3	63.4	10/14	@ Minnesota	35	21	169	60.0	2	1	26	1	79.3
11/15 @ N.Y. Giants	33	21	267	63.6	2	0	60t	1		11/4	Tampa Bay	27	16	180	59.3	1	2	23	1	60.7
11/22 @ Minnesota	39	31	303	79.5	2	1	19	3	105.4	11/11	@ Chicago	32	19	268	59.4	2	1	41t	1	94.3
11/29 Philadelphia	33	20	321	60.6	2	2	46	0	88.1	11/18	Atlanta	29	16	262	55.2	2	3	56	2	69.1
12/7 @ Tampa Bay	41	29		70.7	2	0	22		103.9	11/22	@ Detroit	26	18	252	69.2	2	0	35t		125.8
12/13 Chicago	42	26	290	61.9	2	2	23	3	78.5	12/3	@ Jacksonville	42	24	362	57.1	3	0	63	1	109.4
12/20 Tennessee	22		253		3	0	68t		142.6	12/9	Chicago	27	15		55.6	1	1	38	2	77.2
12/27 @ Chicago	22	16	153	72.7	1	2	23	0	68.9	12/16	-	38	20	199	52.6	2	1	29	2	74.3
TOTALS	551	3474	1,212	63.0	31	23	84t	38	87.8	12/23	Cleveland	28	18	139	64.3	3	0	16t	0	112.1
PLAYOFFS										12/30	Minnesota	29	18	169	62.1	0	0	20	2	78.1
1/3/99 @ San Francis	sco35	20	292	57.1	2	2	47	1	79.7	1/6/02	@ N.Y. Giants	30	15	315	50.0	2	0	54t	1	109.7
					_					TOTAI	S	510	3143	8,921	61.6	32	15	67t	22	94.1
1999 GREEN BAY		Cmp					-		is Rtg	PLAY	OFFS									
9/12 Oakland	47	28		59.6	4	3	51	3	83.0	1/13/0	2 San Francisco	29	22	269	75.9	2	1	51	1	112.6
9/19 @ Detroit	41			48.8	0	1	50	1	61.8	1/20/0	2 @ St. Louis	44	26	281	59.1	2	6	27	2	53.5
9/26 Minnesota	39		304		1	0	37	2	94.4	TOTAI	.S	73	48	550	65.8	4	7	51	3	67.0
10/10 Tampa Bay	40	22	390	55.0	2	0	51	5	105.2											

2002 G	REEN BAY	Att	Cmp	Yds	Pct	TD	INT	Lg	Sk	Rtg	11/29	St. Louis	27	18	215	66.7	3	0	29	0	127.9
9/8	Atlanta	36	25	284	69.4	2	0	42	2	111.3	12/5	@ Philadelphia	29	14	131	48.3	0	2	31	3	32.4
9/15	@ New Orleans	44	29	270	65.9	2	1	27	1	88.3	12/12	Detroit	36	19	188	52.8	1	0	39	1	77.1
9/22	@ Detroit	47	31	357	66.0	3	1	37	1	101.1	12/19	Jacksonville	44	30	367	68.2	2	3	32t	2	80.4
9/29	Carolina	32	18	200	56.3	1	1	22t	4	72.4	12/24	@ Minnesota	43	30	365	69.8	3	1	34	1	109.2
10/7	@ Chicago	33	22	359	66.7	3	0	85t	3	133.3	1/2/02	@ Chicago	13	9	196	69.2	2	0	48	0	151.4
10/13	@ New England	27	17	147	63.0	3	0	29	1	114.3	TOTAL	S	540	3464	.088	64.1	30	17	79t	12	92.4
10/20	Washington	14	11	89	78.6	0	0	15	1	93.2	PLAYO				,						
11/4	Miami	25	16	187	64.0	1	1	30	2	83.3	-	Minnesota	33	22	216	66.7	1	4	28	2	55.4
11/10	Detroit	39	26	351	66.7	2	0	46	2	112.2	., .,	miniooota			2.10				20	-	00.1
11/17	@ Minnesota	43	24	296	55.8	2	3	84t	0	63.7	2005 G	REEN BAY	Att	Cmp	Yds	Pct	TD	INT	Lg	Sk	Rtg
11/24	@ Tampa Bay	38	24	196	52.6	1	4	30	3	36.6	9/11	@ Detroit	44	27	201	61.4	0	2	20	4	53.3
12/1		42	20	221	57.1	2	1	42	1	77.6	9/18	Cleveland	44	32	342	72.7	3	2	42t	1	98.9
	Chicago					2			1	95.1	9/25	Tampa Bay	24	14	195	58.3	2	3	37t	2	72.7
12/8	Minnesota	32	22	214	68.8		1	40t			10/3	@ Carolina	47	28	303	59.6	4	1	32	1	98.1
12/15	@ San Francisc		25	201	75.8	1	0	23	1	100.7	10/9	New Orleans	27	19	215	70.4	3	0	51	0	130.9
12/22	Buffalo	33	15	114	45.5	1	2	20	2	39.2	10/23	@ Minnesota	36	28	315	77.8	2	0	44		121.6
12/29	@ N.Y. Jets	33	16	172	48.5	1	1	23	1	61.7	10/20	@ Cincinnati	39	26	279	66.7	1	5	28	1	56.4
TOTAL		551	3413	,658	61.9	27	16	85t	26	85.6	11/6	Pittsburgh	39	20	219	57.1	0	1	20 25	1	63.3
PLAYO											11/13	@ Atlanta	35 39	20 26	214	66.7	1	1	25 21	1	63.3 82.4
1/4/03	Atlanta	42	20	247	47.6	1	2	37	2	54.4		@ Atlanta Minnesota	39 33				2	2		2	82.4 76.2
2002.0	DEEN DAV	Λ	C	Vela	Det	то	імт	1.5	QL.	Dia	11/21			20	227	60.6			53t		
	REEN BAY			Yds		TD		Lg	Sk	Rtg	11/27	@ Philadelphia		15	171	45.5	1	2	23	1	46.4
9/7	Minnesota	41	25	248	61.0	1	4	24t	1	46.6	12/4	@ Chicago	58	31	277	53.4	0	2	27	2	52.2
9/14	Detroit	28	15	132	53.6	2	1	19	0	75.3	12/11	Detroit	31	21	170	67.7	0	1	19	3	67.9
9/21	@ Arizona	33	23	245	69.7	1	1	34	0	88.6	12/19	@ Baltimore	29	14	144	48.3	0	2	31	0	34.3
9/29	@ Chicago	29	21	179	72.4	3	1	24	0	108.3	12/25	Chicago	51	30	317	58.8	0	4	56	2	44.3
10/5	Seattle	25	19	185	76.0	2	0	34t	1	122.9	.,.,		37	21	259	56.8	1	1	59	3	76.3
10/12	Kansas City	36	25	272	69.4	2	1	36	3	98.4	TOTAL	S	607	3723	,881	61.3	20	29	59	24	70.9
10/19	@ St. Louis	32	23	268	71.9	2	1	26	1	104.7	2006.0	DEEN DAV	A++	C	Vde	Det	тп	шт	1.0	01	Dia
11/2	@ Minnesota	28	18	194	64.3	3	1	27	1	105.4		REEN BAY	Att	1.1	Yds	Pct		INT	Lg	Sk	Rtg
11/10	Philadelphia	22	14	109	63.6	1	1	24t	4	72.0	9/10	Chicago Navy Orlange	29	15	170	51.7	0	2	25	3	40.9
11/16	@ Tampa Bay	28	13	92	46.4	1	1	23	0	51.5	9/17	New Orleans	55	31	340	56.4	3	1	48	2	85.4
11/23	San Francisco	5	10	138	66.7	2	3	66t	1	96.0	9/24	@ Detroit	36	25	340	69.4	3	0	75t	0	127.1
11/27	@ Detroit	37	23	296	62.2	2	3	45t	4	71.5	10/2	@ Philadelphia		22	205	50.0	0	2	30	0	44.2
12/7	Chicago	33	22	210	66.7	1	1	22t	0	81.6	10/8	St. Louis	39	22	220	56.4	1	0	46t	2	81.1
12/14	@ San Diego	33	23	278	69.7	4	1	40t	0	122.2	10/22	@ Miami	35	19	206	54.3	2	0	34t	2	90.9
12/22	@ Oakland	30	22	399	73.3	4	0	47	1	154.9	10/29	Arizona	25	17	180	68.0	1	0	23	0	102.1
12/2	Denver	21	12	116	57.1	1	1	20	2	68.8	11/5	@ Buffalo	47	28	287	59.6	1	2	25	2	66.5
TOTAL	S	471	3083	,361	65.4	32	21	66t	19	90.4	11/12	@ Minnesota	42	24	347	57.1	2	0	82t	0	100.0
PLAYO	FFS										11/19	New England	15	5	73	33.3	0	0	38	2	50.1
	Seattle	38	26	319	68.4	1	0	44	0	102.9	11/27	@ Seattle	36	22	266	61.1	1	3	48t	1	58.3
	4 @ Philadelphia	28	15	180	53.6	2	1	44	1	82.4	12/3	N.Y. Jets	47	24	214	51.1	1	2	20t	2	53.0
TOTAL		66	41		62.1	3	1	44	1	94.2	12/10	@ San Francisc	o 34	22	293	64.7	2	0	68t	1	111.5
	-					Ŭ	1		1		12/17	Detroit	37	20	174	54.1	0	3	21	1	32.9
2004 G	REEN BAY	Att	Cmp	Yds	Pct	TD	INT	Lg	Sk	Rtg	12/21	Minnesota	50	26	285	52.0	0	2	36	1	52.5
0/10	@ Carolina	22	15	143	68.2	1	0	24	2	101.1	12/31	@ Chicago	42	21	285	50.0	1	1	35	2	70.0
1/13	Chicago	42	24	252		1	2	44	0	62.8	TOTAL	-	613	3433			18	18	82t	21	72.7
		44	30	360	68.2	4		79t		123.3											
9/13 9/1 9/26	@ Indianapolis						1		0	78.5	2007 G	REEN BAY	Att	Cmp	Yds	Pct	TD	INT	Lg	Sk	Rtg
9/1 9/26	@ Indianapolis		12	110	66.7			-0.			9/9	Philadelphia	42	23	206	54.8	0	1	22	4	58.2
9/1 9/26 10/3	@ Indianapolis N.Y Giants	18		110 338		1	3	57	Λ	66.3						00	0		22		
9/1 9/26 10/3 10/11	@ Indianapolis N.Y Giants Tennessee	18 44	24	338	54.5	2	3 0	57 50	0	66.3 102.6	9/16	@ N.Y. Giants	38	29	286	76.3	3	1	46		112.4
9/1 9/26 10/3 10/11 10/17	@ IndianapolisN.Y GiantsTennessee@ Detroit	18 44 38	24 25	338 257	54.5 65.8	2 2	0	50	0	102.6	9/16 9/23	@ N.Y. Giants San Diego	38 45	29 28	286 369					1	
9/1 9/26 10/3 10/11 10/17 10/24	@ IndianapolisN.Y GiantsTennessee@ DetroitDallas	18 44 38 29	24 25 23	338 257 258	54.5 65.8 79.3	2 2 2	0 0	50 44	0 1	102.6 126.7						76.3	3	1	46	1 2	112.4
9/1 9/26 10/3 10/11 10/17 10/24 10/31	 @ Indianapolis N.Y Giants Tennessee @ Detroit Dallas @ Washington 	18 44 38 29 32	24 25 23 20	338 257 258 289	54.5 65.8 79.3 62.5	2 2 2 1	0 0 3	50 44 48	0 1 1	102.6 126.7 63.2	9/23 9/30	San Diego @ Minnesota	45 45	28 32	369 344	76.3 62.2 71.1	3 3	1 0	46 57t	1 2	112.4 110.3 108.0
9/1 9/26 10/3 10/11 10/17 10/24	@ IndianapolisN.Y GiantsTennessee@ DetroitDallas	18 44 38 29	24 25 23	338 257 258	54.5 65.8 79.3	2 2 2	0 0	50 44	0 1	102.6 126.7	9/23	San Diego	45	28	369 344	76.3 62.2	3 3 2	1 0 0	46 57t 36	1 2 1	112.4 110.3

11/4	@ Kansas City	34	24	360	70.6	2	2	60t	1	100.1
11/11	Minnesota	46	33	351	71.7	3	0	37	0	115.4
11/18	Carolina	30	22	218	73.3	3	0	47	1	126.8
11/22	@ Detroit	41	31	381	75.6	3	0	43	0	128.2
11/29	@ Dallas	14	5	56	35.7	0	2	19	0	8.9
12/9	Oakland	23	15	266	65.2	2	1	80t	0	115.5
12/16	@ St. Louis	30	19	225	63.3	2	2	44t	0	80.6
12/23	@ Chicago	32	17	153	53.1	0	2	20	1	40.2
12/30	Detroit	11	9	99	81.8	2	0	24	0	143.8
TOTALS		535	3564	,461	66.3	30	15	82t	15	95.9
PLAYOFFS										
1/12/08	3 Seattle	23	18	173	78.3	3	0	31	1	137.6
1/20/08	3 N.Y. Giants	35	19	236	54.3	2	2	90t	0	70.7
TOTAL	8	58	37	409	63.8	5	2	90t	1	99.0
2008 NY JETS Att Cmp Yds Pct TD INT La Sk Rta										
			Cmp	Yds	Pct		INT	Lg	Sk	Rtg
9/7	@ Miami	22	15	194	68.2	2	0	56t	3	125.9
9/14	New England	26	18	181	69.2	1	1	54	2	85.6
9/22	@ San Diego	42	30	271	71.4	3	2	41	3	92.5
9/28	Arizona	34	24	289	70.6	6	1	40t	2	123.7
10/12	Cincinnati	33	25	189	75.8	1	2	29	2	73.9
10/19	@ Oakland	38	21	197	55.3	0	2	31	3	47.8
10/26	Kansas City	40	28	290	70.0	2	3	24	1	76.0
11/2	@ Buffalo	28	19	201	67.9	0	1	40	0	73.7
11/9	St. Louis	19	14	167	73.7	1	0	54	0	117.7
11/13	@ New Englan		26	258	78.8	2	0	46	3	119.4
11/23	@ Tennessee	32	25	224	78.1	2	1	25	2	103.6
11/30	Denver	43	23	247	53.5	0	1	34	2	60.9
12/7 @ San Francisco		o 31	20	137	64.5	0	1	24	3	60.8
12/14	Buffalo	30	17	207	56.7	1	2	26	0	61.4
12/21	@ Seattle	31	18	187	58.1	0	2	30	4	48.7
12/28	Miami	40	20	233	50.0	1	3	27	0	45.1
TOTALS		522	3433,472		65.7	22	22	56t	30	81.0





THE TOP WEB DESTINATION FOR VIKINGS FANS IS NOW EVEN BETTER WITH MORE VIDEOS AND MORE ACTION UNIQUE ACCESS, EXCLUSIVE CONTENT AND EXTENSIVE TEAM COVERAGE

0.0

APPLY NOW

for the Minnesota Vikings Extra Points[™] MasterCard[®] credit card and earn points and rewards!

Tickets

LEXTRA

- Vikings Autographed Merchandise
- VIP Vikings Experiences

NO ANNUAL FEE and a LOW APR⁺



As a special FREE* reward, receive a FREE* Bernard Berrian Signed Mini Helmet After qualifying use(s) of your new account! Call 1-800-545-7899

and mention the priority code FACNUE

For more information and to apply for a Minnesota Vikings Extra Points™ MasterCard[®] credit card, visit www.VikingsExtraPoints.com.

For information about rates, fees, other costs and benefits associated with the use of this credit card, or to apply, visit vikingsextrapoints com or you may contact FIA Card Services, NA, by calling 1-800-545-7899 or writing to PO. Box 15020, Wilmington, DE 19850.

The National Football League Extra Points Program and its terms are subject to change and/or termination and are void where prohibited by law. This credit card progra is issued and administered by PIAC ard Services, N.A. Master Card is a registered trademark of Master Card International Incorporated and is used by the issuer pursuant to license. Platimum Plus is a registered Indemark of HAC and Services, N.A. PL, and related logose trathermarks of the National Football League. "Munesota Vikings," "Vikings," and related logos are trademarks of the Minnesota Vikings, LLC. Extra Points is a registered trademark of the National Football League."



To qualify for a Bernard Bernian signed mini helmet, respond to this offer for the Minnesota Vikings Extra Points⁷⁴⁴ MasterCard⁶ credit card, mention the correct priority code and use the account to make any combination of purchase, balance transfer or cash advance transactions totaling at least \$2000(0) excludes transactions fees; if any), All qualifying transactions must occur within 90 days of the credit card account opening. Stopply is limited: one (1) per new account. Please allow 8-12 weeks for delivery. Offer sponsored by PAC and Services, NA: we may substitute an item of equal or greater value and we are not responsible for lost, advance threads the relations of the stopped section of the stopped sections and the section of the stopped
Bank of America, N.A. Member FDIC. ©2008 Bank of America Corporation