
ZO15 MINNESOTA VIKINGS











MINNESOTA VIKINGS MISSION STATEMENT

The focus of the Minnesota Vikings is to win World Championships and to create a world class organization that competes and operates consistently with core values in mind.

Integral to those core values is that everyone profoundly understands and appreciates that each and every member of the organization is critical to our success. The bar is set high and there is great respect for wanting to create a sports, entertainment and business product that our fans take great pride in and enjoy; and is admired throughout sports. In order to accomplish this mission, it is essential that we have people of good character and high integrity and who aspire to be the best in their unique roles:

"Winning with Integrity"

MINNESOTA VIKINGS AT A GLANCE

Founded	January 28, 1960
First Season	
Team Facility	Winter Park
· · · · · · · · · · · · · · · · · · ·	
Stadium	TFC Bank Stadium, University of Minnesota
Capacity	52 000
Playing Surface	Field Turf
Super Bowl Appearances	Super Bowl IV, VIII, IX, XI
Division Championships (18)	1968, 1969, 1970, 1971, 1973, 1974, 1975, 1976, 1977, 1978,
Playoff Appearances (27) 	994, 1996, 1997, 1998, 1999, 2000, 2004, 2008, 2009, 2012

2015 MINNESOTA VIKINGS

OFFICIAL TEAM GUIDE

Kickoff 2015

U.S. Bank Stadium	
Vikings Children's Fund	9
Vikings Community Relations	10-13
Vikings Youth Football	14
Executives	
Zygi Wilf	16
Mark Wilf, Leonard Wilf	17-18
Ownership Partners	19
Rick Spielman	20
Chief Operating Officer	21
Vikings Executive Vice Presidents	22-25
Coaching Staff	
Head Coach Mike Zimmer	
Assistant Coaches and Staff	
Vikings Personnel/Scouting Staff	
George Paton	56
Ryan Monnens/Jamaal Stephenson	57
Vikings Scouting and Personnel Staff	58-64
Support Staff	65-76
Players	
Veterans	80-174
Rookies and Free Agents	
Vikings Numerical Roster	
2014 Season Review	
Regular Season Statistics	
Regular Season Defensive Statistics	
Participation Chart	
Game-By-Game Starters	191
The Last Time	
2014 NFL Standings	
NFL Teams of the Decades	
Records	
Attendance Records	196
All-Time Leaders	197-204
Individual Records	205-211
Rookie Records	212-213
Vikings Big Days Rushing/	
Passing/Receiving	214-216
All-Time Scoring	216-219
All-Time Starting QB	
All-Time Passing/Receiving/Rushing	
Touchdowns by Season	
Team Records	224-227
Opening Day Results/Highs	228
Final NFL Offensive/Defensive Rankings	229

Playoff Records

	220
All-Time Playoff Leaders	
Big Days/Playoffs	
Individual Playoff Records	
Team Playoff Records	232-233
History	
Vikings Lore	237-240
Vikings Coaching History	241-242
Results: Year-by-Year	243-249
Vikings All-Time Records	
Overtime Games	
Primetime/Thanksgiving Games	
Series Standings	
Vikings Alumni	
Vikings All-Time Games Played/Started	
Vikings All-Time Drafts	
Pro Football Hall of Fame	
Vikings Ring of Honor	
Retired Jersey Numbers	
Korey Stringer Good Guy Award	
Ed Block Courage Award	
All-Time Players/Week/Month	
Vikings All-Time Honors	
Pro Bowl Honorees	
Year-by-Year	
Super Bowl Results	
Homes of the Vikings	
Extra Points	
2015 Vikings Training Camp	280
Vikings Preseason Television	
Vikings Radio Network	
Vikings Media Policy	
2015 NFL Schedule	
Vikings Schedule	
vikiligs schedule	

The Minnesota Vikings 2015 Official Team Guide is a production of the Minnesota Vikings Public Relations Department. Cover and inside page design by Erin Swartz, Alicia Dryer and Taylar Jacobson. Printing and layout by Bolger Vision Beyond Print, Minneapolis, MN. Design and Technical Support - Bill Doll, De Schara, Monica Smith and the Bolger staff. Inside photography by Steve Smith, Rick Kolodziej, Brad Madson, Steve Lucas, Andy Kenutis and Craig Odegard. Editor - Tom West. Editorial Assistants - Bob Hagan, Jeff Anderson, Jon Ekstrom, Sam Newton, Travis Langer, Zach Royse, Craig Peters, Mike Wobschall, Daniel Ricci and Keith Grinde.

U.S. BANK PARTNERS FOR STADIUM NAMING RIGHTS

On June 15, 2015, U.S. Bank, the fifth-largest commercial bank in the United States, and the Minnesota Vikings announced a 20-year partnership and introduced "U.S. Bank Stadium". The announcement highlighted two prominent and storied Minnesota institutions coming together with a focus on strengthening the economic and social well-being of the state and surrounding communities.

"The Minnesota Vikings are a treasure for all citizens of Minnesota and our surrounding states to embrace, enjoy and enthusiastically support." said Richard Davis, chairman, president and CEO, U.S. Bank. "As Minnesota's hometown bank, U.S. Bank has been investing in the financial futures of individuals, families, small businesses and large enterprises for more than 150 years. Today, it is our privilege to make this new investment in the Vikings and the entire state of Minnesota. We look forward to U.S. Bank Stadium being a place that will drive economic vitality in Minneapolis-St. Paul, as well as a place where friends and families will create lasting memories celebrating civic pride and the competitive accomplishments of the Minnesota Vikings.

"On behalf of the entire Minnesota Vikings organization, we would like to thank Richard and the 67,000 U.S. Bank employees for their belief in, and support of, the Vikings and this new stadium and for the commitment they make in the economic and social well-being of Minnesota and its citizens every day," said Vikings Owner/President Mark Wilf. "We are proud to partner with a storied and respected Minnesota institution to introduce both U.S. Bank Stadium and the Places to Play program, both of which will serve as assets for the entire Minnesota community."

us bank stadium

"Securing a prominent Minnesota company with a long history in the state as the naming rights partner for this stadium continues the effort of promoting and supporting Minnesota businesses and individuals with this project," said Minnesota Sports Facilities Authority Chair Michele Kelm Helgen. "With its hundreds of events annually, U.S. Bank Stadium will be an asset to Minneapolis-St. Paul and the entire state."

Reinforcing both U.S. Bank's and the Vikings commitment to youth and the community, the partners also announced a \$1,000,000 investment into locations across the state where Minnesota children will play through the "Places to Play" program. The Places to Play program is a state-wide, grant-making initiative focused on investments in community facilities that contribute to the quality of life including parks, playgrounds, trails and athletic facilities. For the next several years, U.S. Bank and the Vikings will make grants totaling \$250,000 annually to improve and enhance public venues across the state of Minnesota. Communities can apply for the grants beginning in September 2015 and winners will be selected by the Places to Play avoisory committee.

Davis added: "At U.S. Bank, we believe that we are only as strong and vibrant as the communities we serve and we are deeply committed to helping Minnesotans reach their full potential financially and in their quality of life. The recreational and play spaces across the 87 counties in Minnesota are simply one example of catalysts for turning potential into promise and promise into exceptional achievement. Joining forces with the Vikings as the naming partner for U.S. Bank Stadium gives us the platform and the responsibility to make great things happen for the youth of Minnesota. We are excited for the kickoff of the Places to Play initiative, as well as the kickoff of the Vikings 2016 season. Skol, Vikings!"

Wilf added: "The Vikings have never wavered in our commitment to the physical well-being of Minnesota's children. The partnership with U.S. Bank is a natural fit as both the Vikings and U.S. Bank are strong community advocates who care about similar charitable causes throughout the state of Minnesota, particularly as it relates to children. The Places to Play initiative is the next step in that continued commitment, and we look forward to launching the program later this year."



U.S. BANK STADIUM SET TO OPEN IN JULY 2016



Following the passage of stadium legislation in both the Minnesota House and Senate on May 10, 2012, the Vikings and the Minnesota Sports Facilities Authority (MSFA) immediately began the design and construction process in order to achieve a 2016 stadium opening. Through a public RFP process, the two parties jointly selected HKS Sports & Entertainment as the stadium architect and Minnesota-based Mortenson Construction as the construction manager. Both have extensive experience in their respective areas with professional sports facilities, with HKS having designed Cowboys Stadium and Lucas Oil Stadium, and Mortenson having built Target Field, TCE Bank Stadium, Xcel Energy Center and Target Center.

With the architect and builder on board, the Vikings and the MSFA unveiled the new stadium design on May 13, 2013, a fitting celebration almost exactly one year after Governor Mark Dayton signed the stadium bill into law on May 14, 2012. The bold, iconic design received high marks from the general public and state leaders for its progressive look and its openness to the surrounding neighborhoods.

Vikings fans also raved about the new design and the stadium's unique features, including the largest transparent ethylene tetraflouroethylene (ETFE) roof in the nation and five of the largest glass pivoting doors in the world that will open to the downtown skyline. With the stadium's openness, fans will experience an outdoor feel in a climate-controlled environment. Vikings fans will also be closer to the action than any NFL stadium in the country, with the closest fans sitting just 41.5 feet from the sideline. Seven levels, including two general admission concourses with 360-degree circulation and various views into the bowl, will be connected with escalators, elevators, stairs and a continuous ramp. Two of the largest and highest-quality HD video boards in the NFL will be located in both the east and west end zones, and approximately 2,000 HD flat screen televisions will be distributed throughout the concourses.

Groundbreaking for the new 66,000+-seat stadium took place on December 3, 2013, followed by the demolition of Mall of America Field in the spring of 2014.

Since stadium legislation passed, the Vikings/Wilfs have increased the team/private investment by nearly \$100 million and are now closing in on \$600 million committed to the project.

Stadium Site:

- * Downtown East Minneapolis, MN.
- * Access from I-35W and Hwy I-94.
- Light Rail Transit access.
- * 33-acres.
- * Access points to city and stadium on all four sides.
- * Two-plus acre plaza opening to downtown Minneapolis.
- * Parking ramps with skyways connected to downtown core.
- * Expanded tailgating zone in Minneapolis.

Stadium Exterior:

- * Bold, iconic design unique to Minnesota.
- Fixed roof with largest span of transparent ethylenetetraflouroethylene (ETFE) in country.
- * Lightest and most efficient roof structure in nation.
- Five of the largest pivoting glass doors in the world that will open to the fan plaza.
- * Zinc metal panels, glass and glazed curtain wall.

Stadium Interior:

- 66,200 seats, expandable to 70,000 for Super Bowl.
- 131 suites and 8,200 club seats, including field-level suites.
 Some of the closest seats and suites to the game action in
- any NFL stadium.
- * Seven levels connected by stairs, ramp, escalators and elevators.
- * Two concourses with 360-degree circulation and various views into the bowl.
- Highest quality HD video boards located in both east and west end zones; approximately 118x50 feet.
- * Over 2,000 HD flat screen TVs located throughout.
- Large public gathering spaces inside and outside of stadium.
 Transparent, open structure connecting fans to outdoors
- in climate-controlled environment.
- * Concourses twice as wide as Metrodome/Mall of America Field.
- More than twice as many restrooms.
 Increased and enhanced concessions.
- Increased and enhanced concessions.
- Accessibility for people with disabilities.
- Ample space for pre-game events/activities.
- Vikings team store and Hall of Legends.

PLAYERS

ETFE Q&A

What is ETFE?

ETFE is a co-polymer resin that is extruded into a thin film. Originally created by the space industry, the plastic-like material is transparent but can be treated to be translucent, is extremely light-weight, very durable and resistant to corrosion.

What is the life/longevity of ETFE?

ETFE does not degrade with exposure to UV light, atmospheric pollution, harsh chemicals or extreme temperatures. The material has withstood extensive testing wither extreme environments and is expected to have a 30-50 year life expectancy while requiring minimal maintenance.

How does ETFE handle weight/pressure?

Despite its weight (1/100 the weight of glass), ETFE handles snow/wind loads very well. In sheet form, it can stretch three times its length without losing elasticity.

How do you clean ETFE?

ETFE systems are extremely low maintenance. The surface of the foil is non-stick and non-porous, which allows the natural action of rain to clean the surface. Deposits of dirt, dust and debris remain unattached and are washed away with moisture, meaning ETFE effectively self-cleans with virtually no need to clean externally.

NEW STADIUM ETFE FACTS

- * Largest translucent ETFE roof in North America, spanning more than 240,000 square feet.
- * Only stadium in the nation with clear ETFE roof.
- * ETFE will comprise 60% of the entire roof.
- * ETFE material will cover 60% of the field but angle of roof will allow sunlight over entire field.

FOR THE LATEST STADIUM INFORMATION, VISIT USBANKSTADIUM.COM.

U.S. BANK STADIUM TIMELINE

<u>2012</u>

- May 10 Stadium legislation passes.
- May 14 Governor Mark Dayton signs stadium bill.
- May 25 Minneapolis City Council provides local approval.
- June Minnesota Sports Facilities Authority is established: Michele Kelm-Helgen, Chair
 - John Griffith, Target Corporation
 - Duane Benson, former NFL player and state legislator Barbara Butts-Williams. Capella University
- Bill McCarthy, Minneapolis Regional Labor Federation September 28 - HKS Sports & Entertainment Group is selected
- as stadium architect. October - Vikings & MSFA host series of public listening sessions throughout Minnesota on new stadium design.

2013

- February 15 Mortenson Construction is selected as construction manager.
- May 13 Vikings, MSFA and HKS unveil new stadium design.
- Fall Stadium Guaranteed Maximum Price is established.
- Fall Minneapolis Super Bowl Committee is formed.
- December 3 Stadium groundbreaking occurs and construction begins.
- December 29 Final game played at Mall of America Field.

2014

January 18 - Metrodome's power is turned off for final time. February-April - Metrodome is demolished.

- March Vikings Stadium Preview Center opens.
- May 20 Super Bowl LII (Feb. 2018) is awarded to Minnesota.
- August 8 Vikings kick off first season at TCF Bank Stadium.
- November 14 2019 Men's Basketball Final Four is awarded to Minnesota.

2015

- June 15 U.S. Bank and Vikings announce stadium naming rights partnership.
- August 15 Vikings kickoff second season at TCF Bank Stadium. November - Stadium is fully enclosed.

2016

July - New stadium opens.

August - Vikings kick off opening season in new stadium.



HISTORY

KICKOFF

RECORDS

PLAYOFF RECORDS

U.S. BANK STADIUM SET TO OPEN IN JULY 2016



level suites. • Closest seats & suites to the game action of any NFL stadium.

 Seven levels connected by stairs, ramp, escalators & elevators.
 Two concourses with 360-degree circulation & various views into the bowl.
 Highest quality HD

video boards located in both east 6 west end zones. • 2,000 HD flat screen TVs. • Transparent, open structure connecting fans to outdoors in climate-controlled environment. • Increased & enhanced concessions, wide concourses & ample

restrooms. • Accessibility for people with disabilities. • Large public gathering spaces & ample space for pre-game events/ activities. • Vikings Hall of Legends

STADIUMS BY THE NUMBERS

MALL OF AMERICA FIELD	FACTS	U.S. BANK STADIUM*
1982	Year Opened	2016
\$55 million	Cost to Build	\$1.082 billion
900,000	Stadium Square Footage	1,750,000
3	Seating/Club/Suite Levels	6
64,000	Total Seating Capacity	66,200 (expandable to 70,000)
243	Club Seats	8,200
1	Club Lounges	7
87	Suites	131
190	Wheelchair & Companion Seats	690
0	Vikings Hall of Legends	1
0	Team Retail Stores	2
0	Restaurant	1
24 feet avg.	Concourse Width	32-50 feet
435	Restroom Fixtures	979
313 (231 fixed)	General Concession Points of Sale	430 (336 fixed)
2/646	Videoboards/Total Square Footage	2/12,560
280	Hi-Definition TVs	2,000
No	LED Lighting	Yes
No	Wireless Internet	Yes
3	Elevators	11
0	Escalators	33
0	Interior Pedestrian Ramp	1
546	Premium Parking Spaces	2,500

* Numbers based on the current stadium design.

us bank stadium

RECORDS

COACHES

PLAYOFF RECORDS

EXTRA POINTS

VIKINGS RETURN TO THE ELEMENTS

In May 2013, the University of Minnesota and the Vikings agreed to terms on a Facility Use Agreement that allows the Vikings to use TCF Bank Stadium for the 2014 and 2015 NFL seasons.

The use agreement stipulated that the Vikings reimburse the University for the \$6.6 million in stadium capital improvements, as well as all game-day operational expenses. In addition, the Vikings will pay the University a per-game rent of \$250,000 for the 2014 and 2015 seasons, with minimal increases if additional seasons were to be required. The team will also share \$50,000 per game in concessions, advertising and sponsorship revenue. In total, the Vikings will pay the University \$300,000 per game, with a maximum of \$3 million for each NFL season.

The agreement also included the creation of a Minnesota Vikings Good Neighbor Partnership Fund, which was established and administered through the existing University Good Neighbor Fund. The Vikings will contribute \$125,000 per NFL season, a combination of cash and in-kind contributions, to the Partnership Fund, which will be used to implement tangible and visible projects to the nearby neighborhoods and businesses during the years the Vikings play at TCF Bank Stadium.

The Facility Use Agreement stipulates the following:

Lease Duration/Scheduling Restrictions

- The Vikings are expected to play at TCF Bank Stadium for the 2014 and 2015 seasons, but the agreement allows for use through the 2017 season with proper notification.
- A standard NFL season includes 10 football games (two preseason and eight regular season games), plus any home playoff games.
- TCF Bank Stadium will be available for Sunday games as well as for Saturday games when there is not a conflict with a scheduled Gopher football home game. The Vikings may play one weeknight game per season when University classes are not in session and on a date approved by the University.
- The Vikings will work with the NFL to minimize conflicts with the University's academic calendar, intercollegiate athletic activities and other campus events.

Compensation

- Along with reimbursing the University for all Vikings game day expenses, the team will provide \$3 million annually in compensation:
 \$250,000 rent per game.
- \$50,000 share of concessions, advertising and sponsorship revenue per game.

Capital Improvements

- · Certain improvements to TCF Bank Stadium are necessary for winter stadium operation and to meet specific NFL mandates, including:
- Installation of new turf and an appropriate heating element for the playing surface to be determined by Vikings and University officials.
- Installation of heat trace pipe to ensure cold weather plumbing functionality.
- Installation of 1,800 temporary seats in the western end zone plaza.
- Modification of existing video platform to meet NFL broadcast requirements.
- Installation of additional insulation in various locations around TCF Bank Stadium.
- Built-out storage space within TCF Bank Stadium.

Alcohol Sales

 Alcohol sales and consumption is allowed in TCF Bank Stadium on Vikings game days, subject to Board of Regents policies and restrictions.

Tailgating

Tailgating is allowed in parking lots designated by the University under the same rules in effect for University football game days.



U.S. BANK STADIUM AWARDED MAJOR EVENTS

Prior to opening its doors, U.S. Bank Stadium has already been awarded two major events - Super Bowl LII in 2018 and the 2019 NCAA Men's Final Four - and is strongly in the running for a third, the College Football Playoff in 2020.

After being selected as one of three finalists to host Super Bowl LII In February 2018, the Minnesota Super Bowl Bid Committee delivered a successful presentation to all 32 NFL owners during the NFL's Spring League Meetings in Atlanta and was awarded the game on May 20, 2014. Centered on the theme, "Built for the Bold," the presentation highlighted the new, iconic and bold stadium as a centerpiece and included the many bold moves Minnesotans have made in creating a destination that is ready to host the world's biggest game.

"We are thrilled to bring the Super Bowl back to Minnesota," said Richard Davis, chief executive officer of U.S. Bank and bid committee co-chair. "We succeeded in making the best case to the NFL owners by pointing out the many strengths our region offers – a

tremendous entertainment and hospitality industry, 19 Fortune 500 companies, great airport and strong connectivity with both our light rail and skyway systems, and perhaps most important, a new, iconic stadium that will be among the best in the country."

"We appreciate the collaborative effort from Minnesota's business and community leadership in putting together this winning bid," said Vikings Owner/President Mark Wilf. "It was evident to me and my brother Zygi that the other NFL owners were extremely impressed with everything Minnesota has to offer, and we have no doubt they will be even more excited with what the community will deliver in February 2018."

"The Super Bowl is the most-watched annual event in the world," said Doug Baker, chief executive officer of Ecolab and bid committee co-chair. "This unprecedented audience, along with the 100,000 people who come to experience it in person, will see this vibrant, engaged community that celebrates all that winter can be when we showcase everything from outdoor activities on Nicollet Mall's Super Bowl Boulevard to an ice palace at the St. Paul Winter Carnival. We plan to set the bar high for all northern destinations that host the Super Bowl."

"I'm most excited by the opportunity to show the world our community's remarkable legacy project that will enhance the lives of Minnesota's children and set a precedent for the future of the game with a \$2 million commitment," said Marilyn Carlson-



Nelson, former chair and chief executive officer of Carlson Companies and bid committee co-chair. "It's also a joy to know that the 29,000 hospitality workers in Minneapolis and many more throughout the region will be able to welcome the world to our state once again in 2018. The innovation, hospitality and boldness that are Minnesota will leave a mark on the NFL and the Super Bowl for many years to come."

In addition to Super Bowl LII, the NCAA awarded the new stadium the 2019 Men's Final Four on November 14, 2015. This will mark the third time that the NCAA Final Four has taken place in the state of Minnesota with the Hubert H. Humphrey Metrodome hosting the event in 1992 and 2001.

"Strong public-private collaboration, along with an outstanding stadium design, has allowed Minnesota to already secure two of the world's largest sporting events, both of which will offer unique opportunities to showcase this region on a national and international stage," said Vikings Owner/President Mark Wilf.

Minnesota has submitted a bid to host the College Football Playoff in 2020. A decision on that game's location will be made in November 2015.



COACHES

PLAYOFF RECORDS

VIKINGS CHILDREN'S FUND

There have been many changes on and off the field for the Minnesota Vikings since the team's inception, but the organization's steadfast commitment to children has always remained the same.

In light of the organization's commitment to community, the Vikings Children's Fund (VCF) was established in 1978 and has since raised over \$10 million to give back to those in need. The VCF is a means for Vikings players, coaches, alumni, cheerleaders, staff and their families to focus their community support to help children.



The VCF distributes grants to health, education and family services organizations benefiting children.

In 2014 the VCF provided nearly 80 grants to nonprofit organizations and has donated more than \$5 million to support the University of Minnesota Department of Pediatrics, which boasts highly-skilled pediatricians and excels in break-through research.

To learn more about the VCF - or to make a donation - please call Patrick Leopold at (952) 828-6500. If your charitable organization is interested in applying for a VCF grant, log on to Vikings.com/community to download a grant application form. Grant applications need to be mailed by the end of March each year for fall awards.

VIKINGS CHILDREN'S FUND FACTS AND FIGURES

The University of Minnesota Department of Pediatrics has been awarded over \$5 million to support research fighting childhood diseases.

The Vikings Children's Fund supported nearly 80 organizations in 2014.

• The Vikings Children's Fund has supported over 300 child-related organizations across Vikings country since the inception in 1978.



The Vikings have a long-standing tradition of cooperation and progress in the areas of child and family health with the University of Minnesota. Players visit the UofM Masonic Children's Hospital and sponsor special events for patients.

KICKOFF

THE MINNESOTA VIKINGS "ON THE FIELD AND IN THE COMMUNITY - YOUR SPECIAL TEAM"

The Minnesota Vikings are more than a football team. The coaches, players, alumni and staff are your neighbors. Their wives or husbands may be your co-workers. Their children attend school with your children. The Vikings are a part of our community. Many schools, hospital charities and civic groups have been impacted by player involvement, staff participation and family volunteerism.

The Vikings organization is your neighbor too, as a corporate citizen actively involved in policy and service to Minnesota. The Vikings community relations department and Vikings Children's Fund handle a broad range of requests including player appearances, in-kind donations, partnering with non-profit groups on fundraisers, the production of public service announcements and team philanthropy. Since its inception in 1978, the VCF has donated more than \$5 million to the University of Minnesota Department of Pediatrics. The VCF has maintained a commitment to youth and families by distributing funds toward youth development, family services and education support- a total of more than \$10 million given back to our community.

VIKINGS IN THE COMMUNITY

CLOCKWISE: Vikings WR Jarius Wright joined teammates to support Brian Robison's Shop with a Jock program for young people from the Harold Mezile North Community YMCA Teen and Enrichment Center in Minneapolis...Vikings WR Adam Thielen and teammates promote healthy eating and lifestyle to elementary school students through several Play 60 events that encourage kids to be active for 60 minutes a day. Thielen and teammates visited the United Way Hometown Huddle at Richard R. Green Central School to promote fitness and literacy. A true Minnesota Viking, Thielen is a native of Detroit Lakes, MN and is a graduate of Minnesota State University. He is active with several community initiatives in his hometown and the Twin Cities...Harrison Smith tried his skills as a pitcher when he welcomed Big Brothers Big Sisters of the Greater Twin Cities to the Vikings Winter Park facility for the debut of his Kickball Classic. Smith has been a regular supporter of Vikings Children's Fund events such as the Arctic Blast Snowmobile Ride and the VCF Golf Tournament.





COACHES

KICKOFF



VIKINGS IN THE COMMUNITY

CLOCKWISE: Vikings CB Marcus Sherels and tearmmates visited the Shriners Hospital for Children-Twin Cities as part of a Play 60 for All Kids event. The Vikings visitors learned firsthand the difficulties and challenges kids face when they wore prosthetic arms for various competitions...The Vikings welcomed youngsters to the Winter Park facility for a day of teaching and competing in football skills as part of the MiNi Vikings Kids Club Mini Combine in 2015...Kyle Rudolph helped spread some holiday cheer and connected with youth through the Mall of America's Gift A Day Giveaway in 2014. Rudolph is active in the Twin Cities community through the Muscular Dystrophy Association's Muscle Team and he has teamed with Starkey Hearing Foundation to give the gift of hearing to those in need.







VIKINGS IN THE COMMUNITY

CLOCKWISE: Vikings C John Sullivan is one of the most respected players in the Twin Cities community and active through several of his own and team initiatives supporting children's health, veterans affairs and fighting animal abuse. Sullivan made his regularly scheduled KFAN radio appearance on the Vikings flagship station at the Mall of America during the 2014 holiday season to help bring attention to the Toys For Tots drive...The Vikings 2014 Man of the Year and NFLPA Whizzer White Award winner was LB Chad Greenway. He is only the 2nd Vikings player to earn the prestigious NFLPA award but his outreach efforts in the Twin Cities are well known. Greenway and teammates annually adopt families during the holidays and welcome them to a practice to share the holiday spirit ... Current and alumni Vikings players joined breast cancer survivors for the American Cancer Society's Crucial Catch-Making Strides luncheon at Wildfire Restaurant in Eden Prairie to help raise awareness of the disease and promote early detection.







VIKINGS IN THE COMMUNITY

CLOCKWISE: The Vikings marched into the Minnesota Veteran's Admistration Medical Center near Veteran's Day to thank the residents for their service, visit with vets and share stories...Phil Loadholt is instantly recognizable for his large stature but equally as impressive is his large heart when it comes to giving back to the Twin Cities. Loadholt has been active with the Vikings Children's Fund since his rookie season and hosts the annual Bowl with the Vikings fundraiser. Loadholt also took part in the VCF's Artic Blast Snowmobile Rally and takes part in U of M Masonic Children's Hospital events...The Vikings held their 10th annual Playground Build in June 2015 while partnering with KaBoom! and Toro. The playground was built in Falcon Heights to benefit the local school and community. Despite rainy weather interrupting the building activities, the entire Vikings team, coaches and staff took part in the day, visiting Falcon Heights Elementary to encourage students to focus on learning and exercise throughout the year.





HISTORY

KICKOFF

EXECUTIVES

COACHES

STAFF

PLAYERS

ROOKIES

2010 SEASON

RECORDS

PLAYOFF RECORDS

VIKINGS YOUTH FOOTBALL

The Vikings Youth Football mission statement is to grow, support and promote youth football through fair play, health/ safety and academics. Innovative programs reach youngsters through the High School Player Development 7-on-7 Tournament, Youth Football Camps, USA Football Coaching School, equipment and field grants, the Vikings All-State Football Team, Minnesota Mr. Football, the High School Coach of the Week Program and the High School Coach of the Year. The Vikings are on the forefront of the USA Football Heads Up camps that teach youth players, parents and coaches the proper technique to make football safe and fun. MINNESOTA VIKINGS HIGH SCHOOL COACH OF THE WEEK:

The Minnesota Vikings and WCCO-TV teamed up to select top Minnesota high school football coaches to honor through the "Vikings High School Coach of the Week" program. The coaches were selected based on their outstanding leadership both on and off the field. Eden Prairie High School coach Mike Grant was chosen from a pool of coaches nationwide in 2013 to win the Don Shula NFL High School Coach of the Year, an award he was presented by Roger Goodell during Super Bowl XLVIII festivities in New York.





CLOCKWISE: The Vikings welcomed mothers of youth football players to Winter Park for a Heads Up Football seminar to raise awareness of safety in the game...Supporting youth football teams throughout the state, former Vikings LB and new Youth Football Manager E.J. Henderson works with coaches and players to help them learn the game the right way...The Vikings played a key role securing a new field grant for Minneapolis Edison High School's Pete Guzy Field through the NFL's Grassroots Program.



VIKINGS TEAM GUIDE | 14

PLAYERS

HISTORY

EXTRA POINTS

EXECUTIVES

ZYGI WILF



OWNER/CHAIRMAN

Zygi Wilf enters into his 11th season as an owner of the Minnesota Vikings. The Wilf family has transformed the organization since the onset of purchasing the club in 2005. Zygi and his brother Mark's continued focus has been on creating a world class organization that can consistently win and sustain success while providing fans the best fan engagement experiences in the NFL and making a positive impact on the Minneapolis/St. Paul community and the State of Minnesota.

One of the most significant developments in their history is the new state-of-the-art stadium that will be completed and opened in 2016. As the largest construction project in state history, the new stadium will also create thousands of jobs and have a significant economic impact on the region, both during construction and as a multi-use facility capable of hosting more events than any stadium in the country. Under Zygi's stewardship, the franchise delivered a historic public-private partnership to build the multi-use stadium that will serve as the centerpiece of an economic development package for the state and region and a transformation of East Downtown. Since passing legislation in 2012 that included a \$477 team/private contribution, the Wilfs have since guaranteed an additional \$74 million toward the project as they remain committed to investing in the state's economy and dedicated to providing a world-class showcase for Minnesota's sporting future.

Another of their most compelling achievements came on the heels of the December 2013 new stadium ground breaking, as Minnesota defeated New Orleans and Indianapolis in a bid to bring Super Bowl LII to the new stadium in February 2018. Wilf served as Honorary Co-Chair of the Minnesota Super Bowl Bid Committee and led a determined campaign focusing on conversations with NFL Commissioner Roger Goodell and other NFL owners and creating terrific collaboration with Minneapolis business and civic leaders in their efforts. The result was Minnesota being named host of Super Bowl LII on February 4, 2018 over the other finalists – New Orleans and Indianapolis. Minnesota will host the event for the second time, the previous being Super Bowl XXVI on January 26, 1992, and Wilf will continue to serve as Honorary Co-Chair of the Minnesota Super Bowl Host Committee. Over the last eight years, the team has continued to pave a path critical to their core values, enhancing their already strong reputation as an NFL leader in community relations activities. Zygi and the Vikings fully embrace what the Vikings mean to the fabric of the Minneapolis/St. Paul region and are heavily involved in business and civic endeavors and have a particular dedication to children's health issues. This past February, Zygi and his brother Mark donated 55 million to the University of Minnesota to create the Wilf Family Center. The Center, designed to be the intellectual center of children's health care in the Midwest, will have an impact extending far beyond the region's borders.

In addition, Mark and Zygi and the Wilf Family Foundation have provided significant grants and donations to numerous charitable causes throughout the state of Minnesota and have also made a positive impact through their donations around the world.

Zygi and Mark lead an ownership group that closely mirrors the structure by which they have led their business ventures with Garden Homes Development, a nationwide leader in retail, commercial and private residential development. Joining Zygi in the Vikings venture are his brother, Mark, cousin, Leonard, son, Jonathan, and nephew, Jeffrey, along with associates from outside the family.

The journey for Wilf from avid New York Giants fan sitting in the bleachers of Yankee Stadium in the 1960s to taking over the leadership of one of the NFL's proudest franchises has been marked by bold and well-founded business decisions, commitment to family and employees, and dedication to community. Wilf was recognized in 2013 with the Fritz Pollard Alliance's Tank Younger Award in honor of his commitment to hiring and promoting minority candidates on the football and business side of the Vikings franchise.

Wilf, the son of Joseph and Elizabeth Wilf, emigrated with his parents from Europe to the United States in the early 1950s and settled in New Jersey. He attended nearby Fairleigh Dickinson University, earning a bachelor's degree in economics and later graduated from New York Law School in Manhattan. Wilf, and wife, Audrey, have four children.



Zygi Wilf presented Head Coach Mike Zimmer with the game ball for his 1st career win in the 2014 opener at St. Louis. The Vikings posted the most improved defense in the NFL in 2014 and have a core of talented young players to build on in 2015.

EXECUTIVES

EXTRA POINTS

RECORDS

EXTRA POINTS

MARK WILF



OWNER/PRESIDENT

Heading into his 11th season of ownership, Vikings Owner/ President Mark Wilf has led a transformation of the Minnesota Vikings organization. Wilf, along with his brother Zygi, oversees the management and strategic planning of every department within the Vikings. Most recently, Wilf led two of the most significant initiatives in the team's history with the stadium development project and the successful bid to bring Super Bowl Ll1 to Minnesota, both creating a significant impact on the community and state.

The Wilfs have dedicated their focus to three primary areas since taking ownership of the Vikings in 2005; building a winning football team and bringing a Championship to Minnesota, providing the best game day experience possible for Vikings fans, and positively impacting the Minneapolis-St. Paul community and the entire state of Minnesota. The Vikings have made strides in all facets, including establishing what will be one of the best game day experiences in the NEL following the construction of a state-of-the art, multi-use stadium in downtown Minneapolis. The stadium, which gained state approval in May 2012, is set to open in 2016 and will give Vikings fans one of the most premiere stadiums in the country in which they can continue the proud tradition of an imposing homefield advantage.

As the largest construction project in state history, the new stadium is also creating thousands of jobs and having a significant economic impact on the region, both during construction and as a multi-use facility capable of hosting more events than any stadium in the country.

Prior to the stadium's opening, the facility has already secured two of the world's marquee sporting events - the Super Bowl and the NCAA Final Four. Wilf served as Honorary Co-Chair of the Minnesota Super Bowl Bid Committee and spearheaded conversations with NFL Commissioner Roger Goodell and other NFL owners which led to Minnesota being named host of Super Bowl LII in February 2018. Minnesota will host the event for only the second time, the previous being Super Bowl XXVI on January 26, 1992. Wilf now serves as Honorary Co-Chair of the Minnesota Super Bowl Host Committee.

Wilf embraces his role as a steward of the franchise and understands that the Vikings have been a valuable part of the fabric of life in the region since 1961. Philanthropy has been ingrained in the Wilf family for generations and Mark and Zygi have brought that same commitment and involvement to Minnesota, with a particular dedication to children's health, most notably with their recent 55 million donation to the University of Minnesota Masonic Children's Hospital to create the Wilf Family Center. The Center is designed to be the intellectual center of children's health care in the Midwest, with impact extending far beyond the region's borders.

In addition, Mark and Zygi and the Wilf Family Foundation have provided significant and impactful grants and donations to numerous charitable causes throughout the state of Minnesota. Under the Wilfs, the Vikings have implemented multiple community initiatives, including the Annual Playground Build in a neighborhood of need and the Second Harvest Heartland Summer Lunch Program, which has helped supply more than two million meals to under served children during the summer months. Mark created the Annual Playground Build and it has become a tremendous Vikings tradition. The Wilfs have actively encouraged every player on the roster to take part in team community service events and in nine of the 10 previous seasons, all 53 players have participated in Vikings

A longtime supporter of the Jewish community, Mark and his family are among the Jargest financial supporters of Yad Vashem, the Holocaust memorial museum in Israel. Mark has previously served as the National Campaign Chairman for the Jewish Federations of North America (JFNA) and is currently vice chair of their board of trustees and was recently appointed by JFNA to lead a new initiative that addresses the needs of impoverished Holocaust survivors living in the United States.

Throughout their professional lives, the Wilfs have worked tirelessly to treat everyone associated with their businesses as members of the family. That structure has led to national prominence in their business ventures with Garden Homes Development, a nationwide leader in retail, commercial and private residential development, and has been prominent in their ownership of the Vikings.

Mark earned his bachelor's degree from Princeton University, where he served as the radio voice of Princeton Tigers football and basketball. He later graduated from the New York University School of Law before becoming a principal in the family business. Mark currently serves on several boards, including the NYU School of Law and Princeton Varsity Club. He also serves on the NFL's Business Ventures Committee.

Mark and his wife Jane, who is also heavily involved in philanthropic activities, have four children.



Mark Wilf and Vikings Stadium & Real Estate Development Consultant Don Becker showed their appreciation for the men and women building the future home of the Vikings with a holiday lunch and gifts at the stadium construction site in the fall of 2014.

LEONARD WILF



OWNER/VICE CHAIRMAN

Leonard Wilf joins cousins Zygi and Mark Wilf with the Vikings ownership group as Vice Chairman of the team for the 11th season in 2015. Away from the Vikings, Wilf also serves as President of family-owned Garden Homes Development, a nationwide leader in retail, commercial and private residential development based in New Jersey and New York. Garden Homes celebrated their 60th year of business in 2014.

Wilf earned his bachelor's degree, Cum Laude, from Boston University. Following his undergraduate work, Wilf graduated with a law degree from Georgetown University.

During his tenure at Georgetown, Wilf was editor of the Georgetown Law Review. Wilf went on to receive a Master of Law in Taxation from New York University.

In 2012, Wilf was recognized for his progressive work with charities and named to the board of the NFL Foundation. Active with several professional and civic groups, Wilf is Vice Chairman on the Board of Trustees of NYU and the NYU Law School. Wilf serves as Chairman of the American Society of Yad Vashem, a Board Member of New York Presbyterian Hospital. He is an involved member of the International Council of Shopping Centers, New York Athletic Club, Friars Club and Wilf was appointed a national trustee of The First Tee Program. Wilf is also active in veterans causes, having started Haven From the Storm, a charity focused on veterans transitioning back to daily life and has produced The Lincoln Awards show which aired on the Public Broadcasting System.

An avid sportsman, Wilf enjoys skiing, golf, and deep sea fishing. His interest in NFL football was developed with his cousins from his youth.

Wilf and his wife, Beth, have four children and are active members of the community through the Metropolitan Museum of Art, Central Park Conservancy and Metropolitan Opera. Wilf was appointed by President Clinton to the U.S. Holocaust Memorial Council in January 1997 and spearheaded the construction of the Metrowest Campus of UJA-Federation in East Hanover, NJ. He and his family reside in New York City.



The Wilf Family Ownership Group enters the 11th season as stewards of the Minnesota Vikings in 2015. The club is poised to enter a state-of-the-art home stadium in 2016 and will welcome the world to the Minnesota for Super Bowl LII in February 2018.

KICKOFF



ALAN LANDIS

OWNERSHIP PARTNER

Alan Landis has achieved acclaim in the business world and the philanthropic community through his visionary thinking in each area. As founder and chairman of The Landis Group, he has put his stamp on the land development industry with a pair of landmarks, the Princeton Landmark Camegie Center and Tower Center Office and Hotel Complex. A graduate of New York University, Landis holds a bachelor's degree in accounting. He is active in causes ranging from the National Prevent Child Abuse organization to the Foundation for Fighting Blindness. Alan and wife, Linda, have a son, Scott, and daughter, Dana. The couple resides in Florida.



DAVID MANDELBAUM

OWNERSHIP PARTNER

David Mandelbaum has served as General Partner of Interstate Properties since 1968, a trustee of Vornado Realty since 1979 and Director of Alexander's, Inc. since 1995. Mandelbaum has been a member of the law firm Mandelbaum & Mandelbaum, P.A. since 1967 and holds a law degree from Harvard. He earned his undergraduate degree at Princeton University. Mandelbaum and wife, Karen, have been married for more than 50 years. The couple has four sons, Richard, Michael, Jeffrey and Jonathan and resides in Livingston, NJ.



The opening of U.S. Bank Stadium in 2016 will mark a new era in the Minnesota Vikings history and be a centerpiece to sports and events in the Upper Midwest. The stadium project has helped roughly 250 sub-contractors, 90% of which are Minnesotabased companies.

EXTRA POINTS

RICK SPIELMAN

GENERAL MANAGER

Rick Spielman enters his 4th season as General Manager of the club and 10th overall with the Vikings in 2015, the 25th season he has worked in the NFL.

The 2015 Vikings will be building on the foundation set in 2014 under new Head Coach Mike Zimmer. The emergence of QB Teddy Bridgewater late in the season and a core of young, talented players puts the future of the franchise a solid footing.

Spielman joined the Vikings as Vice President of Player Personnel on May 30, 2006 and directed scouting, free agency and draft preparations for the club before taking on General Manager duties for 2012. Spielman has climbed the ranks of NFL personnel departments with Detroit, Chicago and Miami prior to joining the Vikings. Spielman's tenure with all 3 franchises has been highlighted by drafting impact players throughout the seven rounds and making key trades and free agency acquisitions. Spielman's teams have won 5 divisional titles and advanced to the playoffs 9 times.

The Vikings have drafted players who have made immediate impacts on the club under Spielman's direction. The team has used 11 picks in the 1st round since Spielman joined the club to select Adrian Peterson (2007), Percy Harvin (2009), Christian Ponder (2011), Matt Kalil (2012), Harrison Smith (2012), Sharrif Floyd (2013), Xavier Rhodes (2013), Cordarrelle Patterson (2013), Anthony Barr (2014), Bridgewater (2014) and Trae Waynes (2015). Of those drafted from 2007-14, all 10 were starters in their rookie seasons, 7 were All-Rookie selections, 4 were Pro Bowlers as rookies. Peterson and Harvin were each named Associated Press Offensive Rookie of the Year and Patterson was a 1st-Team Associated Press All-Pro, only the 2nd rookie position player in team history to achieve the honor, joining Randy Moss in 1998. Rookie K Blair Walsh in 2012 joined Moss and Patterson as the only rookie All-Pro selections in team history. Under Spielman's drafting, a total of 10 Vikings have earned All-Rookie honors

Since Spielman began directing the Vikings drafts and personnel from 2007-14, the Vikings drafted 7 players (Peterson, Rice, Harvin, Rudolph, Walsh, Kalil, Patterson), signed 2 as free agents (Brett Favre, Jerome Felton) and acquired 1 in trade (Jared Allen) who have gone on to earn Pro Bowl honors.

The Vikings have had multiple 1st-round picks in 2012, '13 and '14, the 1st time in team history to achieve the feat and the Vikings 7 selections in the 1st round is the most in the NFL over that 3-year span, ahead of Cleveland and St. Louis with 5 each. In 2013, the Vikings had 3 picks in the 1st round for only the 2nd time in team history, joining the 1967 Vikings draft class, and became the 1st NFL team with 3 picks in the 1st round since 2001.

The 2014 Vikings had impact performances from new starters and rookies, having players honored by the NFL for Player of the Week and Player of the Month who joined the team as everything from 1st-round draft picks to rookie free agents. Rookie 1st-rounders Barr and Bridgewater both earned Player of the Week accolades and Bridgewater was named the QB of the All-Rookie team by PFWA and voted by fans as the Pepsi Rookie of the Year. The club retained 5th-year DE Everson Griffen as a free agent and elevated him to be the starter at RDE despite only starting 1 game in his opening 4 seasons. Griffen responded by leading the team with 12.0 sacks and earning NFC Defensive Player of the Month honors in September. In his 1st season on the 53-man roster, former practice squad WR Adam Thielen was a key special teams contributor and emerged on offense late in the season. Thielen was named NFC Special Teams Player of the Week against Carolina after blocking a punt and returning it for a TD. Barr was tabbed as NFC Defensive Player of the Week at Tampa Bay when he returned a FR for a TD on the 1st play of OT for the win. Bridgewater twice earned Pepsi Rookie of the Week, vs. Atlanta in his 1st career start and vs. Carolina.

In 2013, Patterson re-wrote the Vikings and NFL record books and showcased his unique play-making ability. He tied an NFL record for the longest play in league history and notched the longest KO return in NFL history with a 109-yard score vs. Green Bay (10/27/13).

The 2012 Vikings relied heavily on contributions from the rookie class and newly-acquired free agents. The Vikings rookies set a team record when 5 (Kalil, Smith, Robinson, Ellison, Wright) started vs. Chicago (12/9/12). Rookie 6th-rounder Blair Walsh kicked his way into the club and NFL record books en route to All-Pro, Pro Bowl and All-Rookie honors, setting an NFL record by hitting 10 FGs of 50+ yards and broke the Vikings rookie scoring record with 141 points. Peterson had a season for the ages as he ran for 2,097 yards to finish 9 yards short of the NFL single-season record.

In 2008 the Vikings engineered a pre-draft trade to land Allen from Kansas City, who has earned All-Pro and Pro Bowl honors in 2008 and 2009. The club signed Favre as a free agent entering 2009 and the veteran QB directed one of the most exciting seasons in team history and set career-bests in several offensive categories. The 2009 Vikings boasted an NFL-best 10 players who earned Pro Bowl honors.

Spielman began his NFL career as a scout with Detroit in 1990 and worked with the club in college scouting for 5 seasons before adding pro scouting duties in 1995 and '96. He moved to Director of Pro Personnel for the Bears from 1997-99 before joining the Dolphins in 2000 as Vice President of Player Personnel. He was promoted in 2002 to Senior Vice President-Football Operations/Player Personnel and eventually General Manager in 2004. Spielman left the Dolphins during the 2005 off-season and worked with ESPN as an NFL analyst before joining the Vikings. While with Miami for 5 seasons, the team had a winning record 4 times, won the AFC East in 2000 and went to the playoffs in 2000 and 2001 but missed the playoffs in 2002 and 2003 despite 9-7 and 10-6 records respectively.

Spielman got his first taste of NFL personnel analysis as a college scout with Detroit from 1990-94 and added pro scouting responsibilities for his final 2 seasons (1995-96) in the Motor City. The Lions enjoyed one of the finest stretches in franchise history in the early 1990s, winning a pair of NFC Central titles in 1991 and 1993 and the team advanced to the playoffs in 1991, '93, '94 and '95. The trio of consecutive post-season berths was a first for the team. The 1991 team set a franchise record with a 12-4 regular season mark, hosted and won a playoff game for the first time since 1957 and advanced to the NFC Championship Game against Washington, losing out on the chance to play in Super Bowl XXVI at the Metrodome.

Following Spielman's playing career at Southern Illinois from 1983-86 he was invited to training camp with the San Diego Chargers (1987) and Lions (1988). As a collegiate player, Spielman was a 1st-Team All-Cateway Conference honoree as a junior and part of the 1983 NCAA Division I-AA national championship team as a redshirt freshman. His younger brother, Chris, was a Pro Bowl LB who played 11 NFL seasons with Detroit (1988-95) and Buffalo (1996-98).

Spielman has a bachelor's degree from Southern Illinois and a master's from Ohio State. He and his wife, Michele, have been active with children's charities. The couple has adopted six children, Juan, Luis, Ronnie, J.D., Omie and Whitney.

EXECUTIVES

ROOKIES

RECORDS

EXTRA POINTS

KEVIN WARREN



CHIEF OPERATING OFFICER

Kevin Warren was named Chief Operating Officer of the Minnesota Vikings on February 12, 2015. Warren's extensive experience in all business facets of the organization create the perfect foundation for him to lead the business operations of the organization. Warren will create strategic efforts for all departments and along with Mark Wilf and Zygi Wilf, set the vision for the business component of the organization.

Mark Wilf reiterated Warren's acumen and the Wilf family dedication to the community and the fans when he elevated him to the position of COO. "Kevin is well-versed in numerous facets of our organization and he has proven himself an outstanding leader not only over the last 10 years with the Vikings but also during his 17 years in the NFL. Kevin is the perfect individual to lead us in those areas and in our business operations."

Warren is the highest-ranking African-American executive working on the business side for a team in the NFL and is the first African-American COO in the NFL. In September of 2013, Warren's reputation and NFL experience were recognized when he was named a member of the NFL Committee on Workplace Diversity, which is committed to enhancing and promoting diversity at every level of the NFL.

In 2015, Warren enters his 17th NFL season and 11th with the Vikings. Before being named COO, he served as the club's Executive VP- Legal Affairs and Chief Administrative Officer.

Prior to joining the Vikings Warren worked with the international law firm of Greenberg Traurig from 2003-05. He spent 2001-03 with the Detroit Lions as Senior Vice President of Business Operations & General Counsel, where he was named to the Crain's Detroit Business "40 Under 40" list, recognizing the top 40 Detroit business leaders under the age of 40.

Before joining the NFC North, Warren worked from 1997-2001 with the St. Louis Rams and was with the organization when they won Super Bowl XXXIV. During his tenure with St. Louis, Warren served as Vice President of Football Administration in 2001 after working as Vice President of Player Programs & Football Legal Counsel from 1997-2000.

Warren's first exposure to sports law came after he graduated from Notre Dame Law school. He worked with iconic Southeastern Conference Commissioner Mike Slive and sports attorney Mike Glazier at a law firm that specialized in representing universities charged with NCAA violations. Warren also later worked as a sports and entertainment attorney/agent, representing various professional athletes, entertainers and broadcasters as the founder of Kevin Warren and Associates.

Warren always had a passion for athletics whether as a participant or a spectator and had an accomplished career throughout college. As a freshman on the University of Pennsylvania basketball team, Warren was a member of the Quakers' Ivy League championship team in 1982. A native of Tempe, AZ, Warren subsequently enrolled at Grand Canyon University in Phoenix, where he earned his undergraduate degree. While at Grand Canyon, he excelled both in the classroom and on the basketball court. Warren scored 1,118 points during his career at Grand Canyon and earned GTE/CoSida Academic All-America as a senior along with NAIA Academic All-America honors and NAIA District 7 Basketball Team honors as both a junior and senior. In March 2012, Warren was inducted into the Grand Canyon University Athletics Hall of Fame, the 16th individual inducted and only the 5th basketball player to earn the prestigious honor in the University's history.

Warren earned his bachelor's in business administration from Grand Canyon University in 1986, his MBA from Arizona State University in 1988, and his Juris Doctorate degree from the University of Notre Dame School of Law in 1990. Warren is licensed with the State Bar of Kansas, Michigan, Minnesota (House Counsel-Rule 10), and the District of Columbia.

Several members of Warren's family have helped fuel his

life-long passion for sports, including his father, the late Dr. Morrison Warren, Sr., who played professional football for the Brooklyn Dodgers in 1948 during the era of the All-American Football Conference, before the league was merged with the NFL. The senior Warren would go on to be the first African-American President of a major college bowl game when he was named President of the 1982 Fiesta Bowl Board of Directors. Warren's oldest brother, Morrison, Jr., was one of the first African-American scholarship athletes at Stanford, playing football for the Cardinal in the early 1960s, before a severe knee injury cut short his promising athletic career.

Philanthropy is an integral part of Warren's life and he and his wife Greta are active members of the Minneapolis-St. Paul community. In December 2014, Kevin and Greta created Carolyn's Comforts in conjunction with the University of Minnesota Masonic Children's Hospital and are donating \$1 million to honor the legacy of his sister Carolyn Elaine Warren-Knox who passed away of brain cancer in October of 2014. It is a children's cancer emergency assistance fund designed to help families manage the difficulties that come with the diagnosis of cancer. At the time of establishing Carolyn's Comforts, Warren said "A diagnosis of cancer is extremely difficult to accept and work through, especially when it involves children. Families should be able to focus entirely on the health and well-being of their child and ideally, not be burdened with the additional stress of financial issues. My sister often talked of the struggles facing cancer patients, especially children and their families, and how she wished she could help; as a family we hope this fund can make a positive impact.'

In 2012, the Warren family "adopted" Lucy Craft Laney Community School, which is predominantly African-American and has 98% of its student population coming from underserved communities. Over the past three years, the family has donated approximately 2,300 backpacks filled with school supplies for the entire school year to every student. In addition to the backpacks and school supplies, the family has also purchased basketball uniforms for both the boys and girls basketball teams, school unforms for some individual students and has agreed to design and fund the cost for an on-site portable computer lab at Lucy Laney that will be dedicated in 2015. In 2015, Kevin and Greta Warren will expand their school supply donations to the students to include eyeglasses for children in need.

In June 2015, Warren was elected to the General Board of the YMCA of the Greater Twin Cities, served on the United Way Board of Directors from 2007-10, has served on the Page Education Foundation Board of Directors since 2006, and the University of Minnesota's Medical Foundation Board of Directors since 2010. Warren was recognized in 2015 by Twin Cities Business Journal with the Corporate Counsel Award in the category of Private Company-Large. Since 2012, Warren has been a member of the Notre Dame Law School Advisory Council, the Benilde-St. Margaret High School Board of Directors and the Grand Canyon Education, Inc. (NASDAQ: LOPE) Board of Directors. He has also served on the University of Minnesota's Medicine and Health Board of Overseers since 2013. Warren was recognized by Twin Cities Business Journal in 2006 as a Minority Business Leader, and he is a Life Member of the Fiesta Bowl Board of Directors. Additionally, following the 2008, 2009, and 2012 NFL seasons. Warren was a recipient of the Fritz Pollard Alliance "Salute to Excellence" Award. Warren is also Of Counsel at Norton Rose Fulbright, a 3,800 lawyer international law firm with 54 offices on 6 continents.

Warren and his wife, Greta, who holds a bachelor's degree from Kansas State University, have a daughter, Peri, and a son, Powers. The Warren family resides in Chanhassen, MN.

LESTER BAGLEY



EXECUTIVE VICE PRESIDENT - PUBLIC AFFAIRS AND STADIUM DEVELOPMENT

Lester Bagley brings nearly three decades of public affairs and communications experience to his role as the Vikings Executive Vice President of Public Affairs and Stadium Development. Currently in his 11th year with the Vikings, Bagley oversees the team's public relations, public affairs, community relations and charitable giving initiatives.

In May, 2012, Bagley led the organization to its biggest victory off the field when he helped secure financing for a new publiclyowned and operated stadium for the State of Minnesota and the Vikings. In an extremely difficult political environment and economy, Bagley led the public discussion and advocacy effort on behalf of the Vikings. With Bagley's guidance, a coalition of elected officials, Vikings fans and business, labor and community leaders organized to advance the stadium issue at the Minnesota State Capitol. On May 10, 2012, the House and Senate passed legislation to construct a \$975 million multi-purpose stadium in Minneapolis. Four days later, Governor Mark Dayton signed the bill into law. Since passage of the stadium legislation, the Vikings/private investment in the stadium has increased by more than \$100 million. For his significant role on the stadium effort, Bagley was honored alongside Governor Dayton and stadium bill authors Senator Julie Rosen and Representative Morrie Lanning with the "Public Policy Achievement (Sports)" award as part of Minnesota's Leaders in Public Policy 2012.

In 2014, Bagley led the Vikings involvement in securing Super Bowl LII (52) to be played in February, 2018 in Minnesota. Bagley worked with Vikings ownership and management, and Minnesota corporate and civic leaders to create the Super Bowl bid and secure the support of the NFL for this marquee event to be held in U.S. Bank Stadium. Bagley currently serves on the Super Bowl Executive Board with Richard Davis/U.S. Bank, Doug Baker/Ecolab, Marilyn Carlson Nelson/Carlson, Michael Langley/ GreaterMSP, and Maureen Bausch, CEO of the Minnesota Super Bowl Host Committee.

As part of the Vikings stadium development team, Bagley works with Vikings leadership, the Minnesota Sports Facilities Authority, the City of Minneapolis, the State of Minnesota and other key stakeholders to ensure that a world-class, multipurpose facility is constructed. Before it has even opened, the new Vikings stadium has been a catalyst for significant investment in Downtown East Minneapolis, has generated tremendous job creation and economic development, and has secured national events like the NCAA Final Four in 2019, in addition to the Super Bowl in 2018.

U.S. Bank Stadium promises to be an elite stadium in the NFL. The design features for which the Vikings fought include the most fan-friendly and most technologically-advanced stadium in the League. It will provide an indoor-outdoor experience that is ideal for the Greater Minneapolis/St. Paul market. The progressive architectural design will be a signature element on the Minneapolis skyline.

Bagley serves on the Vikings management team and works closely with Zygi, Mark and Lenny Wilf. He oversees Vikings Community Relations, Youth Football Programs and the Vikings charitable arm, the Vikings Children's Fund. The Minnesota Vikings are one of the most active and community-engaged teams in the NFL, a key tenant of the organization.

Before joining the Vikings, Bagley operated Bagley Public Affairs from 1999-2005. The Minneapolis firm specialized in issues management, public relations and public affairs. From 1993-99, Bagley served as associate director and helped lead the Minnesota Business Partnership, the public policy organization comprised off the chief executive officers of 100 of Minnesota's largest companies. He also spent five years working in public affairs and public relations in Washington D.C.

A native of Barron, WI, Bagley began college at the University of Minnesota before graduating from the University of California at Los Angeles (UCLA) with a bachelor's degree in political science. He served as a White House intern and studied at the University of Oxford during his undergraduate days.

Bagley currently sits on the Executive Board of the Minnesota Super Bowl Host Committee, the Downtown East Commons Implementation Committee and serves on the boards of the Public Affairs Council, the Minneapolis Regional Chamber of Commerce, and the Vikings Children's Fund.

Bagley and his wife Wendy, who has a bachelor's degree from the College of St. Catherine, reside in Minneapolis with their sons Michael and Charlie.

THE EVOLVING SYMBOL OF THE NFL

The NFL shield, one of the most recognizable symbols in the sports world, underwent a stylistic upgrade during the 2008 offseason. The new font and design changes pay homage to the history of the League and the logo while turning an eye forward on the future. As the NFL enters its 96th season in 2015 the new shield symbolizes the progress of the league over those decades and the excellence that has laid the foundation for the modern NFL.

Adjustments to the logo include 8 stars representing the 8 Divisions in the NFL and the design of the football reflects the design of the football atop the Vince Lombardi Trophy. The blue color is darker and bolder than past shields and the shape has been refined over past versions.









EXECUTIVES

PLAYOFF RECORDS

EXECUTIVES

RECORDS

EXTRA POINTS

ROB BRZEZINSKI



EXECUTIVE VICE PRESIDENT - FOOTBALL OPERATIONS

Rob Brzezinski enters his 23rd season in the NFL and 17th with the Minnesota Vikings in 2015. Brzezinski provides the Vikings broad-based management expertise and the value of being one of the most experienced NFL executives in the modern (post 1992) Collective Bargaining Agreement era.

Brzezinski has been with teams that have finished .500 or better in 15 of his 22 NFL seasons and 10 playoff seasons.

The Vikings benefit from Brzezinski's extensive knowledge and strategic salary cap management and a philosophy that has aided in the retention of core players, the addition of key free agents and the overall talent and depth of the team. Brzezinski's role as lead negotiator on high-profile contracts during his career includes more than 20 first-round draft picks and landmark deals for such players as Randy Moss, Daunte Culpepper, Antoine Winfield, Steve Hutchinson, Kevin Williams, Jared Allen, Brett Favre, and Adrian Peterson. Brzezinski has negotiated contracts during his career totaling more than 51 billion.

Brzezinski joined the Vikings in 1999 as Director of Football Administration and was promoted to Vice President of Football Administration in 2001. He was elevated to his current position as Executive Vice President of Football Operations in 2014.

Prior to joining the Vikings, Brzezinski spent 6 seasons (1993-98) with Miami where he rose to Staff Counsel/Salary Cap.

Brzezinski was actively involved in the Vikings 2014 Head Coaching search and works closely with General Manager Rick Spielman and Head Coach Mike Zimmer on all football-related matters and strategic planning. Brzezinski's key responsibilities include salary cap management, negotiation of player contracts, football operations/administration and CBA compliance. Brzezinski also oversees the Vikings' Information Technology Department and has represented the Vikings at NFL meetings.

Brzezinski has extensive NFL management experience, has worked as the top football executive, and has experience in managing the business operations of an NFL franchise and, while in Minnesota, transformed a substantial salary cap deficit into a long-term competitive advantage. Brzezinski has had the privilege of working for some of the most successful and decorated head coaches in NFL history, including Don Shula, Jimmy Johnson and Dennis Green.

In 2004 Brzezinski was invited to participate in the NFL-Stanford Program for Managers at the Stanford Graduate School of Business, an NFL program to promote development of leaders within the Leaque.

In Miami, Brzezinski assisted in managing business affairs, salary cap administration, player contract negotiations, operations and legal affairs. In his tenure, the Dolphins compiled a 55-41 regular-season record and made the playoffs four times.

Brzezinski earned degrees from Nova Southeastern University in Fort Lauderdale, a Juris Doctorate in 1995 and a Bachelor of Science in education in 1992. In addition, Brzezinski is a member of the Florida Bar. Brzezinski and his wife, Leah, who has earned a doctoral degree in education, have 5 children: Ki, Grace, Jae, Anna and Rose. The Brzezinski family, who reside in Edina, founded a school in 2014 in Minnesota dedicated to educating students who are twice exceptional and are very active in the community raising money and awareness for adoptionrelated causes.



STEVE LACROIX

EXECUTIVE VICE PRESIDENT & CHIEF MARKETING OFFICER

In his 15th season with the Vikings, Steve LaCroix serves as the team's Executive Vice President & Chief Marketing Officer, a role in which he oversees all aspects of Vikings-generated revenues. He also leads the team's radio and television programming, websites, digital and social media initiatives, merchandise and e-commerce operations, community and special events, marketing partnerships, advertising, branding, promotions, graphic design, fan relations and game day activities. LaCroix's sales and marketing team was responsible for the transition of fans, corporate partners and the Vikings game-day experience to TCF Bank Stadium located on the University of Minnesota campus over the two years prior to the new stadium's opening.

Following the passage of stadium legislation in 2012, LaCroix immediately began a significant role on the Vikings stadium team, assisting with the design and construction process. He is also directing all sales, marketing and revenue-generating initiatives for the new facility set to open in 2016, including Naming Rights, Founding Partnerships, technology solutions and brand integration opportunities as well as overseeing multiple new offerings related to season tickets, premium seating, club seats and suites located in the stadium.

As the lead negotiator for Naming Rights, LaCroix and the Vikings joined U.S. Bank to announce a 20-year partnership and

introduce "U.S. Bank Stadium" on June 15, 2015. The announcement highlighted a natural partnership between two prominent and storied Minnesota institutions that have extensive histories within the state and long traditions of being significant community advocates for Minnesota. With the goal of securing a prominent, first-class Minnesota-based company, the Vikings targeted and ultimately only engaged with U.S. Bank in this endeavor. The partnership also includes a \$1,000,000 "Places to Play" program, a statewide, grant-making initiative focused on investments in the community facilities that contribute to the quality of life, including parks, playgrounds, trails and athletic facilities.

In 2014, together with Van Wagner Sports & Entertainment, the third party assisting the Vikings in the sales process, LaCroix developed and managed the opening of the New Stadium Preview Center and its adjacent downtown offices. The Preview Center, a 7,500 square-foot interactive space designed to give Vikings fans their first detailed look at the new stadium and the future game experience, is the largest ever built by an NFL team. Overlooking the stadium site, the Preview Center has hosted over 9,000 visits since its opening. LaCroix and the Vikings continue to explore all avenues to ensure the new stadium provides the premier fan experience for Vikings fans. In his Minnesota tenure, LaCroix has led a variety of additional new initiatives, including the team's introduction of an enhanced Norseman logo and new uniforms in 2013, the second uniform change under LaCroix's leadership. The club has also brought radio and television broadcast rights in-house and started year-round weekly television and radio programming. The Vikings have had multiple full re-designs of vikings.com and opened Vikings Locker Room official retail stores across the Twin Cities. Fans have been treated to the introduction of Viktor the Viking, the official team mascot, and the Skol Line drum line. Under LaCroix, he Vikings sellout streak reached 144 games at Mall of America Field.

Also included in LaCroix's accomplishments is the launch of the Vikings Entertainment Network (VEN) in 2009. LaCroix helped take VEN to the next level with a first-class production studio at Winter Park, which was unveiled during the 2010 season and plays host to weekly TV and radio shows throughout the year. The studio is the home for Vikings-exclusive content creation for vikings.com.

LaCroix has served on the NFL Club Business Working Group comprised of eight club executives to help shape strategies for implementing league and club initiatives. LaCroix has also served for several years on the Steering Committee of the National Sports Forum, the sports industry's leading annual conference.

LaCroix's charitable involvement includes serving as Treasurer of the Vikings Children's Fund, which has raised and distributed over \$10 million since 1978. LaCroix also serves on the Local Advisory Board of Clear Channel, as well as the Board of Directors of Hunger Related Events/Taste of the NFL, a national hunger relief organization and the recently launched Minnesota chapter of Positive Coaching Alliance, a national non-profit working to transform the culture of youth sports with a mission to develop "Better Athletes, Better People" across the state.

Prior to joining the Vikings, LaCroix worked as the Director of Sponsorship Sales for Pacers Sports and Entertainment in Indianapolis, IN, from 1999-00. His main responsibilities included overseeing the corporate sales efforts for the National Basketball Association's Indiana Pacers, the WNBA's Indiana Fever and other sports and entertainment events held at Conseco Fieldhouse, for which he negotiated the naming rights deal. Conseco Fieldhouse (recently renamed Bankers Life Fieldhouse) is widely considered one of the premier venues in the NBA and elevated the Pacers into the top third of the league in local revenue, despite being the NBA's fifth-smallest market. LaCroix's tenure with Pacers Sports & Entertainment began in 1991 as an intern in ticket sales.

LaCroix earned his bachelor's degree at the University of lowa and his master's at Western Illinois University. Steve and his wife, Sue, who holds her bachelor's degree in nursing from the University of Iowa, have two children – Katie and Alex. The LaCroix family resides in Minnetonka.



STEVE POPPEN

EXECUTIVE VICE PRESIDENT & CHIEF FINANCIAL OFFICER

Currently in his 17th season with the Vikings in 2015, Steve Poppen serves as the team's Executive Vice President & Chief Financial Officer. In his role, Poppen is responsible for all financial aspects of the team, including business planning, budgeting, dayto-day financial and administrative operations, human resources, facilities, and new stadium project financing.

For several years Poppen played a lead role in the Vikings attempts to pass new stadium legislation, an exhaustive effort that culminated with Governor Mark Dayton signing the stadium bill into law on May 14, 2012. Since the passage of stadium legislation, Poppen continues to serve on the Vikings stadium team, assisting with the design and construction process and helping negotiate the team's use agreement, as well as other documents governing the construction and operation of the new publicly-owned facility. Poppen also oversees the Vikings efforts to finance the \$477 million team/private commitment to the project. In 2013, he helped secure NFL approval for \$200 million in loans as part of the team contribution, a significant step forward for the stadium project.

The passage of the stadium bill not only secured the team in Minnesota but also gave Vikings fans a premier venue to watch their team beginning in the 2016 NFL season. Along with Vikings football, the multi-purpose facility has been designed to host national and international events, including NCAA basketball, a Super Bowl and concerts, as well as high school and amateur sports and other community events. Even before the stadium's doors open for the first time, Minnesota secured Super Bowl LII in February 2018 and for a future NCAA Final Four in 2017-20.

U.S. Bank Stadium promises to be an elite stadium in the NFL. The design features for which the Vikings fought include the most fan-friendly and most technologically-advanced stadium in the League. It will provide an indoor-outdoor experience that is ideal for the Greater Minneapolis/St. Paul market. The progressive architectural design will be a signature element on the Minneapolis skyline.

A native of Watertown, SD, Poppen spent eight years as

a Certified Public Accountant in the business assurance group of PricewaterhouseCoopers LLP in Kansas City before joining the Vikings. In 2006, Poppen participated in the NFL-Stanford Program for Managers at the Stanford Graduate School of Business, a program developed by the NFL to promote growth of leaders within the League. Poppen helped engineer dramatic renovations to Winter Park during the 2006 offseason that featured a total remake of the locker room and equipment facilities and an upgrade of the athletic training areas. In 2009, he joined the NFL's Green Committee to enhance environmental awareness among clubs and has been key in the Vikings Planet Purple initiatives to operate the franchise in a more Earth-friendly way.

Poppen received his bachelor's degree in accounting from Evangel University in Springfield, MO, in 1991. An active member of his community, Poppen served on the board of Minnesota Adult and Teen Challenge, a faith-based drug and alcohol rehabilitation program for Minnesota adults and teens, from 2002-2012. Poppen retired from the board in 2015 of the Minneapolis Downtown Council and Downtown Improvement District's Executive Committee, an organization promoting business development in downtown Minneapolis. He holds a position with the Minnesota State Fair Foundation board of directors, including serving as the chair of the Audit Committee. The State Fair Foundation was created to preserve and improve the historic Minnesota State Fair buildings and grounds and support State Fair educational, scientific and agricultural programs. Poppen also served on the Entertainment Subcommittee of the Downtown 2025 working group of Minneapolis civic and business leaders focused on a progressive future for downtown.

Poppen and his wife, Christy, who holds a bachelor's degree in elementary education from Evangel, have four children – Natalie, Andrew, Nathan and Avery. The Poppen family resides in Chanhassen.

COACHES

RODKIES

EXTRA POINTS

KICKOFF

TAFF

HISTORY

EXTRA POINTS

JONATHAN WILF



EXECUTIVE VICE PRESIDENT - STRATEGIC PLANNING & BUSINESS INITIATIVES

Jonathan Wilf is in his 10th season as a member of the Vikings ownership group and his 2nd as the team's Executive Vice President - Strategic Planning and Business Initiatives. In his vice president position, Wilf serves on the Vikings management team and plays a leadership role in developing revenuegenerating initiatives for the organization as well as enhancing and expanding technology applications within the Vikings and at the new stadium set to open in 2016. Wilf also serves on the new stadium development team.

In addition to his leadership role with the Vikings, Wilf is a partner in Garden Homes, the family-owned, nationwide leader

in retail, commercial and private residential development based in Short Hills, N.J. He holds an engineering degree from the University of Pennsylvania, where he studied computer science, and a.J.D. from the Benjamin N. Cardozo School of Law of Yeshiva University. Wilf is actively engaged in philanthropy as a trustee of the Wilf Family Foundations and has a passion for supporting causes that involve children and education. A lifelong sports fan, Wilf enjoys skiing, hiking and golfing. He resides in New Jersey with his wife, Rachel, and their son, Miles.

PART OF THE FABRIC OF MINNESOTA SINCE 1961

The following excerpt explains the early stages of the Vikings franchise as chronicled in the Minnesota Vikings 1961 Press, Radio, TV Guide:

Twin Cities football enthusiasts began their quest for professional football some 12 years ago, and it was on January 28, 1960, that their efforts were culminated with the announcement – from Miami, Florida, where the National Football League owners were in session- that Minnesota was being granted a franchise for 1961. At the same meeting, Dallas was accepted to start play in 1960.

The franchise was granted just ten days after E. William Boyer, president of the Minneapolis Chamber of Commerce, had made an official presentation to the league on behalf of statewide Minnesota interests.

Besides Boyer in the founding group were: Max Winter, promoter and restauranteur, H.P. Skoglund, president of North American Life and Casualty Company; Ole Haugsrud, Duluth businessman, and the Northwest Publications, Inc., publishers of the St. Paul Dispatch and Pioneer Press, through its president, Bernard H. Ridder. Jr.

They decided to start with an original outlay of one million dollars, of which the Minneapolis sources would put up \$600,000; St. Paul \$300,000 and Duluth, representing the rest of the state, \$100,000.

Upon acquiring a franchise, the group hired Joe Thomas, former scout with the Los Angeles Rams, to scout the country in preparation for the 1961 draft meeting, and went on a nationwide search to find a general manager. This ended with the selection of Bert E. Rose, who was at the time the public relations director for the Rams. From September, 1960, when Rose reported, until July, 1961, such details as hiring a coaching and front-office staff, contracting for radio and television, establishing a ticket operation, drafting, selecting and signing players, and many more, have - or will be- accomplished in order to put the Vikings on the field in 1961.



The Vikings arrival in Minnesota in 1961 was greeted with excitement from the sports and business community. The Minneapolis Chamber of Commerce welcomed members of the club as they prepared to take the field for the first time.

DON'T MISS THE FINAL SEASON

VISIT VIKINGS.COM/SEASONTICKETS

Vikings

VIKINGS

COACHES

MIKE ZIMMER



HEAD COACH COACHING EXPERIENCE: 37TH SEASON NFL EXPERIENCE: 22ND SEASON VIKINGS EXPEREIENCE: 2ND SEASON

Mike Zimmer held true to his football principles in his 1st season as the Vikings Head Coach in 2014. The Vikings defense made vast improvements over the previous season, highlighted by jumping from #32 in the NFL in offensive points allowed to #13 and going from #31 in pass defense to #7. The improved defesense, combined with the emergence of rookie QB Teddy Bridgewater in the final month of the season, gives the Vikings a strong starting point for the 2015 campaign.

Zimmer was hired as the 9th Head Coach in Vikings history on January 15, 2014. A veteran defensive coordinator, Zimmer enters his 22nd season on an NFL sideline in 2015.

The 2014 Vikings turned to Bridgewater to start 12 games of his rookie season and he responded with a 6-6 record, going 3-2 in his final 5 starts and set virtually every frachise record for a rookie QB. Bridgewater ranked among the NFL leaders in completion percentage and passer rating in the month of December and gained confidence with each start.

The Vikings offense battled through injuries that forced the offensive line to use 8 different starters and turn to their 3rdteam RB as the primary ball carrier.

Defensively, the 2014 Vikings had 8 different regular starters compared to the 2013 unit and improved from #31 in total defense to #14 in the NFL with the new lineup. The Vikings #7 ranking in the NFL in passing defense was the highest finish since the 1993 season when the club was #6. The Vikings had a 113-point improvement in offensive points allowed from 2013 to 2014, the biggest improvement in the NFL in that span. The 2014 squad allowed 20.3 points per game, compared with 27.4 the previous season. The Vikings also ranked #5 in the NFL by allowing only 50 plays of 20+ yards, highlighted by ranking tied for #2 in the league by allowing only 6 runs of 20+.

Zimmer has been a part of 11 playoff teams in his NFL tenure and teams that have won 7 Division titles. He coached the Cowboys DBs when the team won Super Bowl XXX over Pittsburgh after the 1995 season. From 2009-13, Zimmer's Bengals defenses ranked in the NFL's top 10 in total defense 4 times, climbing to #3 in 2013. From 2011-13, the Bengals ranked #2 in the NFL with 139 sacks (46.3 per season) and have allowed 18.8 points per game, ranking #4 in the NFL in points allowed. The 2013 Bengals posted 20 INTs, the 5th-best mark in the NFL.

Zimmer's arrival in Cincinnati for the 2008 season signaled a franchise turnaround on the defensive side of the ball. The Bengals notched top-10 defensive rankings in 2009, '11, '12 and '13 after only cracking the NFL's top 10 once in 18 seasons prior to Zimmer joining the team. During his tenure, Zimmer coached Geno Atkins as he became one of the top DTs in the NFL, earn-

LIMITING THE BIG PLAY

The Vikings made a marked improvement in 2014, clamping down on big plays by opposing offenses, ranking #5 in the NFL by allowing 50 plays of 20+ yards, only 6 of those on the ground. In 2013, the Vikings allowed 71 plays of 20+ yards to rank #26 in the NFL.

2014 NFL OPPONENT RUSHING PLAYS OF 20+ YARDS
Team 20+ RUNS ALLOWED
New England2
Minnesota
Green Bay6

ing consensus All-Pro honors in 2012 and Pro Bowl berths in 2011 and 2012. In 2013, LB Vontaze Burfict continued his rise from an undrafted rookie free agent in 2012 to a Pro Bowler in 2013. Atkins became the 1st Bengals defensive lineman since Tim Krumrie in 1988 to earn a Pro Bowl trip and Burfict was the 1st Bengals LB to be honored since Jim LeClair in 1976. Over the 2012 and 2013 seasons, the Bengals had 4 different players earn AFC Defensive Player of the Week honors- Michael Johnson, Carlos Dunlap, Atkins and Burfict.

Zimmer led top-10 defenses for Dallas in both a 4-3 and 3-4 scheme. The 2003 Cowboys defense ranked #1 in the NFL with only 253.3 yards per game allowed. During Zimmer's tenure in Dallas as DBs coach (1994-99) and Defensive Coordinator (2000-06) the team ranked in the top 5 of NFL scoring defense a total of 6 times. The 1995 Cowboys hoisted the Lombardi Trophy in Super Bowl XXX with a win over Pittsburgh and one of Zimmer's pupils, CB Larry Brown, won the Super Bowl MVP award with a pair of INTs in the game. Brown is 1 of only 3 DBs to earn Super Bowl MVP honors in the history of the game.

Before moving to the NFL ranks, Zimmer spent 15 seasons coaching at the collegiate level. He spent his final 5 seasons in the college ranks as defensive coordinator at Washington State from 1989-93. Zimmer was at Weber State from 1981-88, serving as defensive coordinator from '83-88. He entered the profession at Missouri as an assistant from 1979-80.

Zimmer played QB and later LB at Illinois State, earning a degree in physical education. He has 3 children- son, Adam, and daughters Corri and Marki. Adam is coaching the Vikings LBs after having spent time with Kansas City, New Orleans and Cincinnati as an assistant LBs and DBs coach. The father-son duo has both earned Super Bowl titles with Adam's coming following the 2009 season when the Saints won Super Bowl XLIV over Indianapolis. Coaching is a family tradition with the Zimmers as Mike's father, Bill, earned Illinois Hall of Fame honors as a prep football and wrestling coach. Zimmer played football, baseball and wrestled at Lockport Township High School in suburban Chicago. Both Bill and Mike Zimmer have been inducted into the Lockport Hall of Fame.

Vikki Zimmer, Mike's wife of 27 years, passed away in Cincinnati on October 8, 2009. The Pro Football Writers of America recognized Zimmer overcoming the tragedy and the Bengals #4 ranked defense playing a key role in winning then AFC North title by voting him the winner of the Halas Award for the season, an annual award presented to the individual in the NFL that overcame the most adversity to succeed.

TURNAROUND TIME

Under MIke Zimmer, the Vikings 2014 defense made the biggest improvement in offensive points allowed in the NFL from the 2013 season. The 2013 Vikings ranked #32 in the NFL in offensive points allowed and bounced back in 2014 to rank #13 in offensive points allowed. The Vikings improved from #31 in pass defense in 2013 to #7 in 2014, the highest the team has finished in pass defense since the 1993 season.

EXECUTIVES

PLAYOFF RECORDS

ZIMMER'S COACHING CAREER, YEAR-BY-YEAR (*- HEAD COACH)

	Regular Season				
Year	Team	w	L T		
1979	Missouri	.7		Hall of Fame Bowl (W)	
1980	MIssouri	. 8	4	Liberty Bowl (L)	
1981	Weber State	.7	4		
1982	Weber State	.4	7		
1983	Weber State	. 6	5		
1984	Weber State	. 5	6		
	Weber State				
	Weber State				
				NCAA Division I-AA playoffs - 2nd round	
	Weber State				
	Washington State				
	Washington State				
	Washington State				
	Washington State			Copper Bowl (W)	
	Washington State				
				advanced to NFC Championship Game, NFC East Champions	
				Super Bowl XXX Champions, NFC East Champions	
				advanced to NFC Divisional Round, NFC East Champions	
	Dallas			advanced to NEC Wild Courd Deviced NEC Foot Champions	
	Dallas Dallas			advanced to NFC Wild Card Round, NFC East Champions	
	Dallas Dallas				
	Dallas				
	Dallas				
				advanced to NFC Wild Card Round	
	Dallas				
	Dallas				
				advanced to NFC Wild Card Round	
	Atlanta				
	Cincinnati				
				advanced to AFC Wild Card Round, AFC North Champions	
	Cincinnati			,,	
2011	Cincinnati	. 9	7	advanced to AFC Wild Card Round	
2012	Cincinnati	. 10		advanced to AFC Wild Card Round	
2013	Cincinnati	. 11		advanced to AFC Wild Card Round, AFC North Champions	
	Minnesota*				

ZIMMER'S BACKGROUND

Player
1974-77 Illinois State // QB/LB
Coach
1979-80 Missouri // Assistant
1981-82 Weber State // DBs
1983-88 Weber State // Defensive Coordinator
1989-93 Washington State // Defensive Coordinator
1994-99 Dallas Cowboys // DBs
2000-06 Dallas Cowboys // Defensive Coordinator
2007Atlanta Falcons // Defensive Coordinator
2008-13Cincinnati Bengals // Defensive Coordinator
2014 Minnesota Vikings // Head Coach

ZIMMER'S TOP PUPILS

During Mike Zimmer's tenure coaching defense in the NFL he has consistently helped players reach their potential and exceed expectations.

PRO BOWL PLAYERS UNDER ZIMM	ER
-----------------------------	----

Player, Team, Position	Pro Bowls
Darren Woodson, Dallas, S19	994, '95, '96, '97, '98
Deion Sanders, Dallas, CB	1996, '97, '98, '99
Dexter Coakley, Dallas, LB	2001, '03
La'Roi Glover, Dallas, DT	2002, '03, '04, '05
Roy Williams, Dallas, S	2004, '05, '06
DeMarcus Ware, Dallas, LB	2006
Geno Atkins, Cincinnati, DT	
Vontaze Burfict, Cincinnati, LB	2013

GETTING DEFENSIVE

In his tenure as an NFL Defensive Coordinator, Mike Zimmer's units have ranked in the NFL's top 10 in yards allowed 7 times and have ranked in the top 10 of points allowed in the NFL 5 times. Zimmer's Dallas unit in 2003 had the NFL's #1-ranked defense in yards. In the past 3 seasons (2011-13) Zimmer's Bengals have ranked in the top of yards and points allowed each season as the team has advanced to the playoffs 3 straight times. Prior to Zimmer's arrival in Cincinnati in 2008, the Bengals defense had only cracked the NFL's top 10 during 1 season in the previous 18. The 2013 Bengals ranked #3 and #4 respectively in yards and points in the NFL, but led the AFC in both. Dallas had the #1-ranked defense in yards allowed in Zimmer's 1st season (1994) when he coached DBs and had the NFL's #1-ranked passing defense in 1994 and '97.

ZIMMER'S TOP 10 NFL DEFENSES (YARDS ALLOWED)

Dallas, 2001	#4
Dallas, 2003	#1
Dallas. 2005	#10
Cincinnati, 2009	#4
Cincinnati, 2011	
Cincinnati, 2012	
Cincinnati, 2013	#3

ZIMMER'S TOP 10 NFL DEFENSES (POINTS ALLOWED)

Dallas, 2003	#4
Cincinnati, 2009	#8t
Cincinnati, 2011	#9
Cincinnati, 2012	#6
Cincinnati, 2013	#4

HISTORY

KICKOFF

EXECUTIVES COACHES

STAFF

PLAYERS

ROOKIES

2010 SEASON

RECORDS

PLAYOFF RECORDS

CLIMBING	THE COAD	CHING L	ADDER

EXECUTIVES KICKOFF		2014- Minnesota Vikings Mike Zimmer was named the 9th head coach in Vikings his- tory on January 15, 2014. Zimmer rebuilt the Vikings defense in 2014, jumping from 32nd to 13th in offensive points allowed and going from 31st in passing defense to 7th from 2013 to 2014. The team went 7-9 and was playing their best football late in the season behind rookie QB Teddy Bridgewater.
COACHES	E	2008-13 Cincinnati Bengals Helped Bengals resurgence that helped team make the play- offs in 4 of his 6 seasons, including three consecutive from 2011-13. The Bengals won the AFC North in 2009 and 2013. The Bengals defense ranked in the NFL's top 10 in 4 of his 6 seasons, topping at #3 in 2013.
PLAYERS STAFF	T	 2007 Atlanta Falcons In his one season with Atlanta, Zimmer coordinated the Faclons defense and oversaw top individual performances from CB DeAngelo Hall with 5 INTs and DE John Abraham with 10.0 sacks.
2010 SEASON RODKIES		1994-06 Dallas Cowboys Serving as secondary coach from 1994-99 and defensive coor- dinator from 2000-06, Zimmer tutored some of the top defensive players in the NFL and earned a ring in Super Bowl XXX over Pittsburgh. Zimmer coached under Barry Switzer, Dave Campo, Chan Gailey and Bill Parcells, working as coor- dinator under Gailey and Parcells. In 2003, Zimmer led the Dallas defense to the #1 ranking in the NFL and the Cowboys advanced to the playoffs 7 times in his 13 seasons.
RECORDS 201		1989-93 Washington State University Zimmer spent 5 seasons directing the defense at Washington State, following Mike Price as he moved to take over the Cougars program. In 1992 the Cougars notched a 9-3 record and won the Copper Bowl over Utah. The bowl game was the 3rd for Washington State since the 1930 season and started a run of 5 bowl berths in 10 years for the school.
PLAYOFF RECORDS	WEBERSTATE	1981-88 Weber State University Zimmer joined the Weber State staff under head coach Mike Price as a position coach and was promoted to defensive coor- dinator after 2 seasons. While at Weber he coached Robb Akey, who would later join him on the Vikings coaching staff, and coached with current Vikings DL coach Andre Patterson. The 1987 squad tied for the Big Sky Conference title and advanced to the 2nd round of the Division I-AA playoffs.
HISTORY		1979-80 University of Missouri Zimmer got his first taste of coaching at Missouri, helping the Tigers to 7-5 and 8-4 marks respectively and earning berths in the Hall of Fame Bowl and Liberty Bowl.
V POINTS		

EXTRA POINTS

GEORGE EDWARDS

DEFENSIVE COORDINATOR COACHING EXPERIENCE: 25TH SEASON NFL EXPERIENCE: 18TH SEASON VIKINGS EXPEREIENCE: 2ND SEASON

George Edwards returns as the Vikings Defensive Coordinator in 2015 after making significant strides in changing the defense in his first season in 2014. In his second season with the club, Edwards will look to continue to build on the NFL's most improved defense. Edwards' stint with the Vikings marks his third as an NFL Defensive Coordinator after working in Washington (2003) and Buffalo (2010-2011) in the same capacity. The 2015 season will be Edwards' 18th season in the NFL and 25th season as a coach, all spent on the defensive side of the ball.

Inheriting the defense that allowed the most points per game and second-most yards per game in 2013, Edwards helped turn the Vikings defense around in his first year as defensive coordinator in 2014. With the help of rookie LB Anthony Barr. first-year starter DE Everson Griffen and S Harrison Smith, the Vikings had the NFL's most improved defense in 2014, allowing 7.1 fewer offensive points per game in 2014 than in 2013. With a revamped defense that included 8 new starters, Edwards helped numerous Vikings have breakout seasons. Griffen, in his first year starting, recorded a career-best 12.0 sacks. Griffen was named the NFC Defensive Player of the Month in October 2014 after recording 6.0 sacks and a forced fumble in a 4-game span. Smith led the Vikings defense with 5 interceptions and was the only player in the NFL with 3+ interceptions and 3.0+ sacks. Edwards played an instrumental role in the development of Barr, a rookie 1st-round pick (#9 overall). Before missing the final 4 games with a knee injury, Barr recorded 99 tackles, 3.0 sacks, 2 FR and 3 FFs. Barr was named the NFC Defensive Player of the Week in Week 8 after forcing and recovering a fumble in OT and returning it for a TD. Free agent pickup DT Tom Johnson notched a career-high 6.5 sacks as he found a home on the Vikings line after a journeyman career.

Edwards returned to Miami for his second stint as LBs coach for the 2012 and 2013 seasons. In both seasons, Edwards saw 2 starting LBs with at least 100+ tackles. In 2013, newcomers Philip Wheeler (118) and Dannell Ellerbe (101) finished 1st and 3rd on the team in tackles, respectively. Karlos Dansby (133) led the team in 2012 with Kevin Burnett (110) finishing 2nd in team tackles. The Dolphins rush defense ranked 13th in the NFL in 2012.

Edwards served as Defensive Coordinator with the Buffalo Bills in 2010 and 2011. While with the Bills, Edwards led a base 3-4 defense, however the unit was flexible and played out of multiple fronts throughout his tenure. During his time with the Bills, defensive tackle Kyle Williams emerged as a defensive presence and was named to his first Pro Bowl and produced career numbers in sacks (5.5) and fumble recoveries (2) in 2010. Also under Edwards' watch in 2010, the Bills' pass defense allowed an average of 192.0 passing yards per game to rank 3rd in the AFC, while producing 9 fumble recoveries to tie for 4th in the AFC and forcing 12 fumbles to tie for 5th in the AFC.

From 2005-2009, Edwards was the LBs coach for the Miami Dolphins. His first 3 years with Miami were spent tutoring the linebackers before focusing on the inside linebackers in 2008. Under Edwards, Zach Thomas was selected to the Pro Bowl following both the 2005 and '06 seasons and was named as the NFL Alumni Linebacker of the Year for the 2006 season.

Edwards spent the 2004 season as the Cleveland Browns Linebackers coach. Before that, Edwards was with the Washington Redskins for the 2002 and 2003 seasons. In 2003, Edwards was named the Defensive Coordinator for the 1st time in his career. Following the '03 season, linebacker LaVar Arrington and cornerback Champ Bailey were selected to the NFC Pro Bowl squad. In 2002, Edwards served as the Redskins' assistant defensive coordinator/LBs coach, as Arrington accounted for the most productive season of his NFL career with 107 tackles and 11 sacks and earned his 2nd consecutive Pro Bowl berth. In addition, each of the team's starting LBs, which also included Jesse Armstead and Jeremiah Trotter, surpassed the 100-tackle plateau.

Edwards entered the NFL with the Dallas Cowboys and remained there from 1998-2001. Serving as the LBs coach, Edwards worked under Defensive Coordinator Mike Zimmer who led the Cowboys' defensive attack. Under Edwards' guidance, Dexter Coakley, a 3rd-round draft choice in 1997, was selected to the Pro Bowl twice over the 4-year span (1999, 2001), as he was Dallas' 2nd-leading tackler all 4 years.

Before making the leap to the NFL ranks, Edwards held collegiate assistant posts at Florida (1991), Appalachian State (1992-95), Duke (1996) and Georgia (1997). During his 1-year tenure at Georgia, Edwards tutored a defensive line which included a pair of freshmen in Richard Seymour and Marcus Stroud, both of whom would be selected in the 1st round of the 2001 NFL Draft.

A 4-year letterman at Duke University, Edwards was twice named the special teams captain and an honorable mention All-ACC selection at linebacker in 1989.

A native of Siler City, N.C., Edwards and his wife, Jami, have a son, B.J.

EDWARDS' BACKCROUND

EDAA	ARDS DALINGROUND
Playe	r
1986-	89 Duke // LB
Coach	1
1991	Florida // Assistant
1992-	95 Appalachian State // Assistant
1996.	Duke // Assistant
1997.	Georgia // Defensive Line
1998-	01 Dallas Cowboys // Linebackers
2002	Washington Redskins // Assistant DC & LBs
2003	Washington Redskins // Defensive Coordinator
2004	Cleveland Browns // Linebackers
2005-	09 Miami Dolphins // Linebackers
2010-	11Buffalo Bills // Defensive Coordinator
2012-	13 Miami Dolphins // Linebackers
2014	



MIKE PRIEFER

SPECIAL TEAMS COORDINATOR COACHING EXPERIENCE: 22ND SEASON NFL EXPERIENCE: 14TH SEASON VIKINGS EXPEREIENCE: 5TH SEASON

Mike Priefer enters his 5th year with the Vikings organization as the Special Teams Coordinator in 2015. The 14-year NFL coaching yeteran has held the same title with the Denver Broncos and Kansas City Chiefs in years past.

Priefer's special teams units are known for creating big-play opportunities. Since entering the NFL, Priefer has seen his units account for 20 TDs (9 KOR, 6 PR, 3 blocked punts, 1 botched fake FG and 1 safety). He has also seen his squads block 22 kicks (9 punts, 8 FGs, 5 PATs) since 2002. Since Priefer joined the Vikings in 2011, Minnesota is tied with the Ravens and Eagles for the most special teams TDs with 8 (4 KOR, 2 PR and 2 blocked punts) over the 4-year span.

Since joining the NFL, Priefer has helped David Tyree (ST), Chris Hanson (P), Blair Walsh (K) and Cordarrelle Patterson (RS) earn Pro Bowl nods. Both Walsh and Patterson were named 1st-team All Pro in their rookie seasons. Priefer went to the playoffs with the Giants in 2005 (NFC East Champions), 2006 with Kansas City (Wild Card) and 2012 with the Vikings (Wild Card). In 2012, Priefer was named Special Teams Coach of the Year as voted on by his NFL counterparts and his units ranked #1 in the NFL by the acclaimed Dallas Morning News' special teams rankings.

In 2014, Priefer's special teams units showcased a young nucleus of return men, a long-range kicker and a rapidly improving punter. The Vikings special teams were ranked 10th in the NFL by the annual report by the Dallas Morning News. His kick return unit ranked 2nd in the NFL in starting position at the 25.1 yard line. The opponents' kickoff return average was 4th lowest in the league with only a 20.7 kick return average. Patterson and Marcus Sherels continue to be one of the NFL's most dangerous return tandems. Patterson was tied for 6th in the NFL, and ranked 2nd in the NFC, with his 25.6 kick return average. Sherels' 11.0 punt return average was 6th in the NFL and 3rd in the NFC. Sherels' 10.5 career punt return average is tops in franchise history. Walsh would add 5 FGs of 50+ yards during the season, improving his team-record to 17 career FGs of 50+ yards. Since entering the NFL in 2012, Walsh is tied with Phil Dawson for the most 50+ yard FGs makes with 17. After completing his 2nd NFL season, punter Jeff Locke holds a franchise record with a 38.9 career net punting average. The Vikings punt block unit moved into the NFL record books vs. Carolina (11/30/14) for becoming just the 5th team in NFL history to block 2 punts and return both for TDs in the same game. It was the 1st time in team history with 2 blocked punt TDs and the 1st blocked punt TD since 1986. WR Adam Thielen blocked the first punt and returned it 30 vards for the TD becoming only the 4th Viking to block, recover and score in team history and the 1st since 1973. 2 drives later, LB Jasper Brinkley blocked another punt and DE Everson Griffen scooped up the ball and returned in 43 yards for the TD, the longest blocked punt return TD in team history. Thielen would win NFC Special Teams Player of the Week honors for his performance. Safety Andrew Sendejo led the team with 13 special teams tackles and also set a team record for the longest rush on a fake punt when he gained 48 yards to set up a Vikings TD at Chicago (11/16/14).

In 2013, the Vikings showcased the #1 KR man in the NFL, Cordarrelle Patterson, and the #2 PR man in Sherels. Patterson was named 1st team All-Pro and selected to the Pro Bowl after his record-breaking season. Patterson was also named NFC Special Teams Player of the Month for September and NFC Special Teams Player of the Week for his Week 8 performance vs. Green Bay. The rookie broke the Vikings' single-season kick return record with 1,393 kick return yards, on 43 returns, and a 32.4 return average with 2 KR TDs, leading the NFL in all

SPECIAL DELIVERIES

Since taking over the Vikings special teams units in 2011, MIke Priefer's troops have re-written the club record book and posted some of the top performances in the NFL over that span.

2011-14 NFL KICKOFF RETURN TDs	
TEAM	KO RETURNS/TDs
Minnesota	
Baltimore	
2011-14 NFL KICKOFF RETURN AVG	
TEAM	KO RETURN AVG.
Baltimore	
Kansas City	
New Orleans	
Minnesota	

Minnesota 2011-14 NFL SPECIAL TEAMS TDs

TEAM	SPECIAL TEAMS TDs
Minnesota	8
Baltimore	8
Philadelphia	8

ETHON

VIKINGS SPECIAL TEAMS TDs 2011-14

PLATER, GAME	RETURN
Percy Harvin, at San Diego, 9/11/11	103t KOR
Percy Harvin, at Detroit, 9/20/12	105t KOR
Marcus Sherels, at Detroit, 9/30/12	
Cordarrelle Patterson, at Chicago, 9/15/13	105t KOR
Marcus Sherels, at NY Giants, 10/21/13	86t PR
Cordarrelle Patterson, vs. Green Bay, 10/27/13	109t KOR
Adam Thielen, vs. Carolina, 11/30/14	
Everson Griffen, vs. Carolina, 11/30/14	43 BPR

categories. The 32.4 KR average is 4th highest in the NFL since the 1970 merger and highest since 1985. Patterson tied the single-season teamrecord with 2 KR TDs (105t, 109t), also leading the NFL. Patterson's 109-yard KR TD (10/27/13 vs. GB) was the longest kick return in NFL history. With two returns of 105+ yards, Patterson is tied for the most plays over 105 yards in NFL history with Ed Reed and Jacoby Jones. The Vikings average starting position was the 27.2 yard line in 2013. That is the best starting position in the NFL since the NFL moved kick-offs to the 35-yard line in 2010. Not to be outdone, PR Marcus Sherels set the team-record with a 15.2 PR average, good for 2nd in the NFL. Sherels returned 22 punts for 335 yards with a long return of 86 yards for a TD against the New York Giants (10/21/13), the 2nd PR TD of his career, tying a franchise record. Sherels recorded 119 punt return yards against the Giants, a Vikings record for a single game. Sherels posted 2 returns (86t, 50) over 50 yards in 2013, most in a single-season by a Vikings punt returner. With 4 50+ yard punt returns in his career, Sherels is tied for the franchise high. Rookie punter Jeff Locke closed out the season well and set the team rookie-record with a gross average of 44.2 yards per punt. His 39.2 net average ranked 3rd in team history. Blair Walsh set the franchise record with his 12th career 50+ yard FG (9/29/13 vs. Pit), passing Ryan Longwell in only his 2nd NFL season. His 12 consecutive 50+ yard FGs was also an NFL record. By connecting on 4 50+ yard FGs in 4 consecutive games (12/16/12-9/8/13), Walsh set an NFL record for most consecutive games with a FG over 50 yards. Walsh was named NFC Special Teams Player of the Week for his efforts during Week 12 at Green Bay after going 4-4 on FGs and recording 5 touchbacks.

The 2012 season saw the Vikings' special teams units reach new heights. The Vikings punt and kick return coverage units allowed

EXECUTIVES

COACHES

IISTORY

HISTORY

EXTRA POINTS

VENC

n Priefer's instruction at Northern Illinois helped WR Justin McCaterins earn MAC Special Teams Player of the Year honors in 2000. His 19.1 punt return average was 3rd best in the nation. Along with coachy. ing the Huskies' special teams, Priefer coached DTs during his 2 seasons at NIU. He spent a season at VMI in 1999, coaching its special teams and

(1999) and Northern Illinois (2000-01).

ne spent a season at VMI in 1939, toaching its special teams and inside LBs, after a 2-year stint at Youngstown State under Head Coach Jim Tressel. He worked with the special teams, tackles and tight ends at Youngstown State and was part of its Division I-AA National Championship squad in 1997.

Priefer's special teams also tied for the NFL lead with 2 blocked punts,

including 1 returned for a TD, and accounted for 1 PR TD (Dante Hall,

Priefer coached a unit that tied for 3rd in the league with 3 KOR TDs

and adding 1 PR TD during that period. The Giants blocked 7 kicks (3

punts, 3 FGs and 1 PAT) with Priefer on staff, and the coach worked

with David Tyree during the 2005 season when the WR earned Pro Bowl

worked with a unit that year that included a Pro Bowler (Tyree) and the

league's top-scoring kicker (Jay Feely - 148 pts.) while ranking 4th in

In 2003, Priefer helped the Giants tie for 2nd in the NFL with 4

Priefer entered the NFL coaching ranks with the Jaguars in 2002 as

their assistant special teams coach. That season, punter Chris Hanson

earned the 1st Pro Bowl selection of his career after leading the AFC

in both gross (44.2 yds.) and net (37.6 yds.) average. Jacksonville also

posted 1 PR TD (Bobby Shaw, 69 yds.) and 2 blocked kicks (1 punt, 1 FG).

level, working for Navy (1994-96), Youngstown State (1997-98), VMI

From 1994-2001, Priefer coached special teams at the collegiate

the league in average starting position after kickoffs (30.7-yard line).

blocked kicks (2 punts, 1 FG, 1 PAT) during that campaign.

The Giants' special teams in 2005 placed 2nd in the NFL in the comprehensive rankings compiled by The Dallas Morning News. Priefer

As assistant special teams coach for the Giants from 2003-05,

60 vds.).

honors as a cover man

Priefer began his coaching career as a graduate assistant at Navy in 1994, instructing its special teams that season before coaching its LBs and defensive line from 1995-96. He also coached special teams and served as defensive coordinator for Navy's junior varsity team from 1995-96.

A QB and WR on Navy's junior varsity and lightweight teams from 1985-88, Priefer flew helicopters as a Naval officer for 6 years (1989-94) after his graduation. His work included tours of duty on the USS America in the Persian Culf and the Mediterranean Sea.

Priefer owns a bachelor's degree from the US Naval Academy from 1989 and received a master's degree from the University of Maryland in 1997. His father, Chuck, was a long-time coach who worked in the NFL (Detroit, Green Bay and San Diego) for 17 seasons and coached at the collegiate level for 12 years.

Priefer was born in Cleveland and moved frequently as a coach's son, graduating from high school in Green Bay. He is married to Debbie, and the couple has four children: Samantha, Michael Jr., Wilson and Katie.

0 TDs on the season while ranking 3rd in the NFC with an opponent start average at the 20.8 yard line. Priefer's KOR unit ranked 2nd in the NFL with a 24.6 average start following kickoffs. Rookie kicker Blair Walsh made NFL history going 10-10 on FGs of 50+ yards while being selected to his first Pro Bowl along with being named 1st-Team All Pro by the AP. Walsh tacked on another NFL record with 3 50+ (50,51,53) FGs in a game (at St. Louis, 12/16/12). Walsh set a Vikings record with 53 touchbacks in 2012 and tied the longest FG in franchise history with a 56 yarder (at Houston, 12/23/12). Walsh's 53 touchbacks and 92.1 FG % (35-38) were NFL rookie records. To bookend the season, Walsh connected on game-tying (55) and game-winning (38) FGs in Week 1 vs. Jacksonville, the 1st rookie kicker in NFL history to hit game-tying and game-winning FGs in his 1st NFL game. In Week 17, Walsh sent the Vikings to the playoffs with a 29-yard FG against Green Bay (12/30) as time expired. Walsh was named ST Player of the Week 3 times in 2012 while being the NFC ST Player of the Month in December.

The return game shined in Week 4 at Detroit (9/30) where KR Percy Harvin took back the opening kickoff 105 yards for a TD. Not to be left out, PR Marcus Sherels returned a punt 77-yards for his 1st NFL TD in the victory over the Lions. As a unit, the Vikings committed the fewest turnovers (0), made the most FGs (35) and allowed the fewest points (0) in the NFL on special teams. The Dallas Morning News ranked the Vikings special teams as tops in the NFL.

Priefer could not have asked for a better start to the 2011 season, his 1st in Minnesota. Harvin took the opening kickoff, Week 1 at San Diego, 103 yards for a TD. Harvin later made NFL history in Week 12 at Atlanta when he returned a kickoff 104 yards before being stopped at the 3-yard line. It was the longest non-scoring play in League history. The Vikings set a team record in 2011 with a 26.9 average on KORs, good for Znd in the NFL.

During the 2010 season Priefer had 3 players rank in the Top 10 in each of their respective categories. Eddie Royal was 6th in the NFL with an 11.9 punt return average. Rookie Eric Decker was 10th in KOR average at 25.3 per return. Kicker Matt Prater was tied for 6th in TBs with 20.

In his 1st year as the Broncos' special teams coordinator in 2009, Priefer led a unit that placed 3rd in the league in average opponent drive start after kickoffs (22.9-yard line) and featured 2 AFC Special Teams Player of the Month winners (K Matt Prater and KR/PR Eddie Royal).

Royal in 2009 became only the 11th player in NFL history to have both a kickoff and punt return for a TD in the same game (at San Diego, 10/19/09) while placing 7th in the league in punt return average (11.2 yds.). Prater finished the year making 19 of his final 20 FG attempts and tied for the 3rd-most FGs for a season in club history (30).

Before joining the Broncos, Priefer coordinated Kansas City's special teams from 2006-08 following stints as an assistant special teams coach with the NV Giants (2003-05) and Jacksonville (2002). His coaching career began at his alma mater, the U.S. Naval Academy, as a GA in 1994, and he owns 21 years of experience at the professional and collegiate levels.

During his 3 seasons as the Chiefs' special teams coach from 2006-08, Priefer helped Dustin Colquitt register, at the time, the 3rd-best net punting average (39.2 yds.) and the 6th-best gross average (44.8 yds.) in the NFL for that period. Colquitt's net averages for each of his 3 seasons under Priefer ranked as the top-3 single-season performances in Chiefs history, at that time.

Kansas City also placed 5th in the AFC in opponent PR average (8.2 yds.) in Priefer's 3 seasons and blocked a total of 4 kicks (3 punts, 1 FG) during that period.

In 2008, Colquitt ranked 7th in the NFL in net average (39.2 yds.) under Priefer's guidance with the Chiefs, who also scored a TD that year on a botched opponent fake FG attempt. Priefer's kickoff coverage unit was one of the league's best a year earlier with Kansas City finishing the 2007 season Sth in the NFL in opponent average drive start after kickoffs (26.1-yd. line).

During Priefer's 1st year with the Chiefs in 2006, Colquitt set a franchise season record with a 39.3-yard net average that led the NFL. PRIEFER'S BACKGROUND Coach 1994-96........U.S. Naval A

1994-96......U.S. Naval Academy // Graduate Assistant 1997-98......Youngstown State //Offensive Tackles/TE/ST 1999.......Virginia Military Institute // Inside LB/ST 2000-01.....Northern Illinois // Defensive Tackles/ST 2002......Jacksonville Jaguars//Asst. Special Teams Coord. 2003-05....New York Giants//Asst. Special Teams Coord. 2006-08.....Kansas City Chiefs//Special Teams Coordinator 2009-10....Denver Broncos//Special Teams Coordinator 2011......Minnesota Vikings//Special Teams Coordinator



NORV TURNER

OFFENSIVE COORDINATOR COACHING EXPERIENCE: 41ST SEASON NFL EXPERIENCE: 31ST SEASON VIKINGS EXPEREIENCE: 2ND SEASON

Norv Turner enters his 31st season of NFL coaching in 2015 and his 2nd as Offensive Coordinator of the Vikings. A veteran head coach and coordinator, Turner has 15 seasons as a head coach under his belt and as offensive coordinator for Dallas he helped the Cowboys win Super Bowl XXVII (vs. Buffalo, 1992) and XXVIII (vs. Buffalo, 1993).

In his 1st season with the Vikings, Turner's offense hit its stride during the second half of the season after a myriad of circumstances led to early struggles. Turner led rookie QB Teddy Bridgewater to the best season for a rookie QB in team history. Bridgewater was thrust into the starting lineup after starting QB Matt Cassel suffered a season-ending foot injury in the 3rd game of the season. In Bridgewater's 1st career start vs. Atlanta (9/28/14), Turner's game plan guided Bridgewater to a season high 317 passing yards, helping the offense pile up 558 net yards, the 4th most in team history, in a 34-6 win. Bridgewater set virtually every franchise rookie passing record and had the 3rd best completion percentage (64.6%) and the 7th-highest passer rating (85.2) in a season in NFL history by a rookie. Bridgewater finished 259-of-402 for 2,919 passing yards, 14 TDs and 12 INTs as well 47 rushes for 209 yards and a TD, becoming the 1st QB under Turner to rush for over 200 yards in a season.

With Adrian Peterson missing all but 1 game in 2014, Turner had to rely on inexperienced RBs Matt Asiata and rookie 3rdrounder Jerick McKinnon. Asiata powered his way to 9 rushing TDs in 2014, tied for 3rd in the NFL, after having only 3 in his opening 3 seasons in the League. On 2 separate occasions in 2014, Asiata tied the team record rushing with 3 TDs in a game (vs. Atlanta, 9/21 6 vs. Washington, 11/2). McKinnon, who was an option QB at FCS Georgia Southern, had a productive rookie campaign rushing for 538 on 113 carries (4.8 avg.) in 11 games before missing the final 5 games of the season due to injury. For only the 3rd time since becoming an Offensive Coordinator in 1991 (24 seasons), Turner had multiple 500+ yard rushers - 2014 Minnesota Vikings (Asiata-570 & McKinnon-538), 2010 San Diego Chargers (Tolbert-735 & Mathews-678) and 1997 Washing-ton Redskins (Allen-724 & Davis-567).

Despite never seeing the field in a NFL game prior to 2014, Turner helped WR Charles Johnson, a midseason signing from Cleveland's practice squad, record 31 receptions for 475 yards and 2 TDs in 12 games for the Vikings. Johnson, a NCAA Division II product from Grand Valley State, progressed immensely throughout the season earning the starting nod in 6 contests. Veteran WRs Greg Jennings and Jarius Wright also had productive seasons in 2014. Jennings led the Vikings in receptions (59), receiving yards (742) and receiving TDs (6) while Wright set career highs with 42 catches for 588 yards.

Before joining the Vikings, Turner most recently served as offensive coordinator in Cleveland for the 2013 season and has 8 total previous seasons as a coordinator- Dallas (1991-93), San Diego (2001), Miami (2002-03), San Francisco (2006) and Cleveland (2013). His 3 stints as a head coach came with Washington (1994-2000), Oakland (2004-05) and San Diego (2007-12). Turner has amassed a 114-122-1 record in the regular season as a head coach and has a 4-4 mark in postseason play, earning playoff berths in 4 seasons as head coach. During his head coaching career, Turner has won 4 division titles, adding 3 more division crowns as an assistant and 7 more playoff seasons

an assistant. Turner won his 100th career game as a head coach in the 2011 season opener against Minnesota in San Diego.

Since 2007, Turner's teams have ranked in the NFL's top 5 in offensive points 3 times and the 2010 Chargers notched the #1 offensie in the league with a 395.6 yard per game output. Turner's system has produced the NFL's leading rusher on 5 different occasions- Emmitt Smith (1991-93), Ricky Williams (2002) and LaDainian Tomlinson (2007). With Cleveland in 2013, Browns WR Josh Gordon led the NFL with 1,646 yards and 9 TDs on 87 catches in only 14 games, doubling his yardage output from the season before. Gordon joined Michael Irvin as WRs under Turner who led the NFL in receiving. Since 1991 when Turner joined Dallas as offensive coordinator, he has had backs rush for 1,000+ yards 15 times and boasted a 1,000+ yard receiver 15 times. In 10 of those seasons, Turner's offenses have produced a 1,000+ rusher and receiver in the same season 7 times and he has had a pair of 1,000+ receivers on a team 2 times.

Turner honed his coaching skills at USC from 1976-84 under head coach John Robinson. Robinson had been on the Oregon staff when Turner was a QB for the Ducks from 1971-74. His first taste of coaching came as a graduate assistant in 1975 at Oregon before joining Robinson when he got the head job at USC. Turner coached WRs, DBs, QBs and was offensive coordinator for the Trojans during his tenure as the team won the 1978 national championship and won 4 Rose Bowls. In 1980, Turner coached the DBs at USC, a group that included future 1st-round draft picks Ronnie Lott, Dennis Smith and Joey Browner, who later starred for the Vikings, along with future NFL head coach Jeff Fisher.

Turner joined Robinson's LA Rams staff (1985-90) and was part of a successful program, winning the NFC West in 1985, earning 4 trips to the playoffs in 6 seasons with the club and working closely with pioneering Rams offensive coordinator Ernie Zampese. In 1991, Turner began a 3-season stint as offensive coordinator for Dallas, helping future Hall of Famer Troy Aikman develop into one of the NFL's greats. In Turner's 1st season, Smith led the NFL in rushing and Michael Irvin led the NFL in receiving, the 1st time since the 1970 merger that teammates led the league in each category, a feat only achieved one time since (Indianapolis, 1999). Smith led the NFL in rushing each season and in 1993 earned NFL MVP honors, the only Dallas player to win the award. The Cowboys won consecutive Super Bowls following the 1992 and 1993 seasons.

The foundation Turner laid in Dallas helped him earn the head coaching job in Washington from 1994-2000, posting 4 winning seasons, claiming the NFC East in 1999 and advancing to the NFC Divisional Playoffs. Turner went on to serve as head coach in Oakland (2004-05) and most recently San Diego (2007-12) where he won 3 straight AFC West titles (2007-09) and finished 2nd in the Division the other 3 seasons, advancing to face New England in the 2007 AFC Championship game and posting a 56-40 record in regular season action. Turner was honored as USA Today NFL Coach of the Year in 2009.

Turner was raised in the Bay Area suburb of Martinez and attended Alhambra High. The Turners were mentored by their mother, Vicky, a single parent who battled multiple sclerosis. As a standout QB and DB, Turner earned a scholarship to Oregon where he was a 3-year letterman for the Ducks (1972-74).

EXECUTIVES

COACHES

ROOKIES

PLAYOFF RECORDS

ISTORY

EXTRA POINTS

Turner's brother, Ron, was an NFL coach with Chicago, Indianapolis and Tampa Bay and currently is head coach at Florida International University, returning to the college ranks where he had been head coach at Illinois and San Jose State. Turner and wife, Nancy, have 3 children. The eldest, Scott, serves on the Vikings coaching staff working with the QBs after working as an assistant coach with Carolina (2011-12) and Cleveland (2013). A nephew, Cameron Turner, served on the Vikings coaching staff in 2011-12 and is currently with the Carolina Panthers.

ROOKIE ON A ROLL

Vikings rookie QB Teddy Bridgewater showed poise beyond his years in 2014, guiding the team to a 6-6 record in his team-record 12 starts by a rookie QB. He led the team to 4 combeback wins in the 4th quarter to match a team record.

2014 NFL PASSER RATING LEADERS IN FINAL 5 GAMES		
QB, TEAM, GAMES	RATING	
Tony Romo, Dallas, 4	133.7	
Teddy Bridgewater, Minnesota, 5	103.0	
Eli Manning, NY Giants, 5		

2014 NFL COMPLETION % LEADERS IN DECEMBER QB, TEAM % (Comp/Att) Tony Romo, Dallas 74.8 (83/111)

Tony Romo, Dallas	
Teddy Bridgewater, Minnesota	72.3 (86/119)
Ben Roethlisberger, Pittsburgh	. 68.6 (94/137)
4TH-QUARTER COMEBACK WINS IN VIKINGS H	ISTORY BY OB

HIN-QUARTER COMEDACK WIND IN VIK	intus histokt bt yb
QB, SEASON, NFL EXPERIENCE	COMEBACK WINS
Teddy Bridgewater, 2014, Rookie	4
Daunte Culpepper, 2002, 4th Year	4
Daunte Culpepper, 2000, 2nd Year	
Jeff George, 1999, 10th Year	
Brad Johnson, 1997, 6th Year	
Brad Johnson, 1996, 5th Year	
Warren Moon, 1994, 11th Year	
Tommy Kramer, 1985, 9th Year	
Tommy Kramer, 1980, 4th Year	
-	

A GRAND ON THE GROUND AND IN THE AIR

Norv Turner's offenses have produced a 1,000-yard rusher and receiver in the same season 11 times. Turner enters 2015, his 31st season of NFL coaching, with 2012 NFL MVP Adrian Peterson in the backfield behind 2014 All-Rookie QB Teddy Bridgewater and a pair of former Pro Bowlers in TE Kyle Rudolph and WR Mike Wallace.

1,000-YARD RUSHERS/RECEIVERS IN SAME SEASON Rusher (Yds), Receiver (Yds) Team, Season

Emmitt Smith (1,563), Michael Irvin (1,523) Dallas, 1991 Emmitt Smith (1,713), Michael Irvin (1,396)...... Dallas, 1992 Emmitt Smith (1,486), Michael Irvin (1,330)...... Dallas, 1993 Terry Allen (1,309), Henry Ellard (1,005) ... Washington, 1995 Stephen Davis (1,405), Michael Westbrook (1,191) Washington, 1999 Stephen Davis (1,405), Michael Westbrook (1,191) Washington, 1999 LaDainian Tomlinson (1,236), Curtis Conway (1,125) San Diego, 2001 LaMont Jordan (1,025), Randy Moss (1,005)..... San Diego, 2008 Ryan Mathews (1,091), Vincent Jackson (1,08)...... San Diego, 2008

TURNER'S BACKGROUND	
Player	
1971-74 Oregon // QB	
Coach	
1975Oregon // Graduate Assistant	
1976-79 Southern California // WRs	
1980Southern California // DBs	
1981-83 Southern California // QBs	
1984 Southern California // Offensive Coordinator	
1985-86Los Angeles Rams // WRs	
1987-90Los Angeles Rams // WRs & TEs	
1991-93 Dallas Cowboys // Offensive Coordinator	
1994-00 Washington Redskins // Head Coach	
2001 San Diego Chargers // Offensive Coordinator	
2002-03 Miami Dolphins // Offensive Coordinator	
2004-05 Oakland Raiders // Head Coach	
2006 San Francisco 49ers // Offensive Coordinator	
2007-12 San Diego Chargers // Head Coach	
2013 Cleveland Browns // Offensive Coordinator	
2014 Minnesota Vikings // Offensive Coordinator	



JEFF DAVIDSON

OFFENSIVE LINE COACH COACHING EXPERIENCE: 21ST SEASON NFL EXPERIENCE: 25TH SEASON (21 COACHING/4 PLAYING) VIKINGS EXPEREIENCE: 5TH SEASON

Jeff Davidson's reputation for technical expertise and fitting schemes to personnel has proved effective as he has guided offensive lines that have paved the way for an NFL top-8 rushing attack in 6 of the past 7 seasons. In the past 3 seasons (2012-14), Davidson's linemen have paved the way for an NFL-best 4.9 yards per carry rushing average, ranks tied for 2nd in the NFL with 51 rushing TDs and ranks 4th in the NFL with 135.8 rushing yards per game.

In 2014, the Vikings line had to adjust to constantly changing personnel as injuries decimated the unit and had 3 backups starting late in the season. The team started 5 different offensive line combinations during the season and only started the original starting 5 for the opening 3 games of the season. The line protected rookie QB Teddy Bridgewater as he started QB and earned All-Rookie honors. Without RB Adrian Peterson the offense turned to veteran RB Matt Asiata and rookie RB Jerick McKinnon to carry the load and the duo combined for 1,108 yards. McKinnon ranked among the NFL's leading rookie rushers before being placed on injured reserve with a back injury. Asiata scored 9 rushing TDs and a pair of 2-point conversions, tying for 3rd in the NFL for rushing TDs on the season.

The 2013 Vikings saw Peterson earn his 6th Pro Bowl berth in his 7 NFL seasons, break the 1,000-yard mark for the 6th time and score 10+ rushing TDs for the 7th time despite missing 2 of the final 3 games of the season. In Peterson's absence, the club turned to former 3rd-stringer Asiata to make his 1st career start in a win over playoff-bound Philadelphia and started again against Detroit. Asiata tied a team record with 3 rushing TDs, his 1st career scores, against Philadelphia and notch his 1st career 100-yard day with a 115-yard effort against Detroit's #6-ranked rushing defense. The Vikings offense hit its stride against Philadelphia with a 48-point offensive output, the most offensive points by the Vikings since 1969. The line stayed largely intact from the record-setting group from 2012 and only 3 games were missed by starters due to injury in 2013. The unit paved the way for the Vikings to lead the NFL in 2013 with 23 rushing TDs.

The Vikings offensive line became a model of consistency and production in 2012, the 2nd season under the tutelage of Davidson. The unit started all 5 players as a group for all 16 regular season games and the Wild Card playoff contest, setting team and NFL records along the way with the 2nd-ranked rushing unit in the NFL. The Vikings ground game ranked #2

in the NFL and tied the Vikings record with 2,634 yards (164.6 per game).

The line paved the way for a remarkable season by RB Adrian Peterson, who earned the 2012 NFL MVP and Offensive Player of the Year honors. Peterson posted the 2nd-highest singleseason rushing total in NFL history with 2,097 yards and broke the 100-yard mark 10 times. Making the productivity more amazing was the fact that only Sullivan and Loadholt returned to the positions they manned the season before. Rookie Kalil and 2nd-year player Fusco were making their debuts as starters and Johnson had been reassigned after starting at LT in 2011.

The unit didn't skip a beat though, earning the Madden Most Valuable Protector's award 3 times during the season, an award presented by the Hall of Fame coach to the top offensive line each week of the season. Sullivan earned All-Pro honors from Pro Football Weekly/Pro Football Writers Association and Kalil was a late addition to the Pro Bowl and an All-Rookie honoree. Kalil joined Todd Steussie (1994) as the only rookie OTs to start every game during the 16-game era. The line protected 2nd-year OB Christian Ponder as he made strides forward in his 1st full season as the starter, improving his passer rating by 11 points (81.2) and his completion percentage by nearly 8 points (64.2) and threw only 12 INTs in 483 attempts, an INT percentage of 2.5, both ranking in the Vikings top 10 for a season in team history.

Davidson's 1st season with the Vikings in 2011 was a challenge when he dealt with a shuffled line due to injury throughout the season but still led the unit to block for the #4 rushing offense in the NFL, a 6-spot jump from the 2010 Vikings. In his first season on the Vikings staff, Davidson inherited an offensive line that had limited time to work together due to the unusual circumstances of the 2011 offseason lockout.

Only LT Charlie Johnson and RT Phil Loadholt opened all 16 games during the 2011 season up front for the Vikings and Johnson joined the club during training camp, stepping in as the starter. The interior of the line was hampered by injuries that saw 4 different starting combinations between the center and guards. Center John Sullivan enjoyed a career year under Davidson's tutelage and was recognized with a vote in Associated Press All-Pro balloting. In 2011, Davidson's linemen paved the way to tie a Vikings record with 3 players breaking the 100-yard rushing mark during the season- Adrian Peterson, Toby Gerhart and Joe Webb. RB Peterson was stopped just short of his 5th straight 1,000-yard season when sidelined by a season-ending injury. Peterson ended the season with 970 yards in his 12 games played and notched 12 rushing TDs. Gerhart made the most of his opportunities, rushing for 531 yards on the season and had a career-best 109 yards on the ground at Washington, including 105 in the 2nd half of the game.

Davidson has a background as a versatile lineman who was a full-time starter at LT and LG for Denver in 1991 and 1992 respectively, winning the AFC West title in 1991 and advancing to the AFC Championship game. Davidson's been a part of winning programs throughout his career, claiming 5 Division titles as a coach with New England and Carolina, and helping New England take home the Lombardi Trophy in Super Bowls XXXVI, XXXVIII and XXXIX.

RUSHING TO JUDGEMENT

Jeff Davidson's attention to the running game has produced some impressive performances by the RBs who have flourished behind his offensive lines.

Т	'op I	Rus	h	ng	Per	for	mar	ices	Be	hi	nd		Javi	ic	lson	's	Li	nes	5
---	-------	-----	---	----	-----	-----	-----	------	----	----	----	--	------	----	------	----	----	-----	---

Player, Team, Season	Yards
Adrian Peterson, Minnesota, 2012	2,097
DeAngelo Williams, Carolina, 2008	1,515
Adrian Peterson, Minnesota, 2013	1,266
Reuben Droughns, Cleveland, 2005	1,232
Jonathan Stewart, Carolina, 2009	1,133
DeAngelo Williams, Carolina, 2009	1,117

During his 4 seasons in Carolina the team claimed the 2008 NFC South title with a 12-4 mark and established the Panthers ground game as one of the NFL's best. The Panthers were led on the ground by DeAngelo Williams and Jonathan Stewart, who powered their way into the record books in 2009 by both breaking the 1,000-yard mark, Stewart going for 1,133 and Williams posting 1,117. In 2008, Williams ran for a franchise-record 1,515 yards and 18 rushing TDs. Stewart set a franchise record with 206 yards rushing against the NY Giants in 2009 and Williams posted 186 yards against Tampa Bay in 2008 for the 2nd-best mark in team history. The Panthers struggled for consistency at QB in 2009 and 2010, starting 4 different QBs over the 2-year span.

Davidson had a pair of offensive linemen earn Pro Bowl honors- Ryan Kalil at C in 2009 and Jordan Gross at T in 2008. Williams earned Pro Bowl trips in 2008 and 2009 and was joined by WR Steve Smith in 2008.

Prior to taking on the role of offensive coordinator, Davidson honed his skills as a position coach with Cleveland and New England. He coached the Browns offensive line in 2005-06 and oversaw a unit that paved the way for Reuben Droughns to rush for 1,232 yards, breaking a 20-year streak without a Browns 1,000-yard rusher. The shuffled offensive line also protected rookie QB Charlie Frye as he took over under center for veteran Trent Dilfer. During the 2006 season, Davidson was named the Browns offensive coordinator early in the season and his game plans helped TE Kellen Winslow and WR Braylon Edwards reel in 89 and 61 receptions respectively.

Davidson gained the most experience of his coaching career during 8 seasons with New England from 1997-2004, working under head coach Pete Carroll for the opening 3 seasons before Bill Belichick took over the team in 2000. Tutoring the Patriots TEs in 1997 he saw Ben Coates lead the team with 66 catches and earn a Pro Bowl berth. In 2001, in Belichick's 2nd year at the helm, the club won Super Bowl XXXVI over St. Louis, starting a remarkable streak of 3 Super Bowl wins in 4 seasons, claiming Super Bowl XXXII over Philadelphia after the 2004 campaign.

Following a 4-season NFL playing career that was cut short by injury. Davidson broke into coaching with New Orleans as a volunteer assistant and offensive assistant with the Saints in 1995-96. Davidson played his final NFL season for New Orleans in 1994 after beginning his career as a 5th-round draft pick by Denver in 1990. In 1991 and 1992 he was a 16-game starter for the Broncos at LT and LG respectively, helping the team advance to the AFC title game in 1991 while protecting Hall of Famer John Elway's blind side.

Davidson was an All-Big Ten honoree as a senior at Ohio State when he served as a team captain. Davidson was a teammate with Chris Spielman, brother of Vikings General Manager Rick Spielman. A member of a strong football family, Davidson's father was an All-American and team captain at OSU and his brother was a LB for the Buckeyes. Jeff and wife, Judi, have sons, Nick and A.J. Nick was a Minnesota All-State honoree as a senior in 2011 at Eden Prairie High School and is currently an offensive lineman at Stanford.

DAVIDSON'S BACKGROUND Player 1986-89......Ohio State // OL 1990-92....Denver Broncos // OL 1994.....New Orleans Saints // OL Coach 1995-96.....New Orleans Saints // OL 1997-2004....New England Patriots // OL 2005-06....Cleveland Browns // OL 2007-10.....Carolina Panthers // Offensive Coordinator 2011-.....Minnesota Vikings // OL

RYAN FICKEN



ASSISTANT SPECIAL TEAMS COACHING EXPERIENCE: 12TH SEASON NFL EXPERIENCE: 9TH SEASON VIKINGS EXPERIENCE: 9TH SEASON

Ryan Ficken enters his 9th season with the Vikings in 2015 and will return to his role as the club's special teams assistant, working with Special Teams Coordinator Mike Priefer for the 3rd consecutive season. Previously, Ficken worked with the Vikings WRs, assisting WR coach George Stewart from 2009-12.

Ficken helped Cordarrelle Patterson earn Pro Bowl honors as a return specialist in 2013 and was named 1st-team All Pro as rookie after his record-setting debut season.

In 2014, the special teams units showcased a young nucleus of return men, a long-range kicker and a rapidly improving punter. The Vikings special teams were ranked 10th in the NFL by the annual report by the Dallas Morning News. The kick return unit ranked 2nd in the NFL in starting position at the 25.1 yard line. The opponents' kickoff return average was 4th lowest in the league with only a 20.7 kick return average. Patterson and Marcus Sherels continue to be one of the NFL's most dangerous return tandems. Patterson was tied for 6th in the NFL, and ranked 2nd in the NFC, with his 25.6 kick return average. Sherels' 11.0 punt return average was 6th in the NFL and 3rd in the NFC. Sherels' 10.5 career punt return average is tops in franchise history.

Blair Walsh added 5 FGs of 50+ yards during the season, improving his team-record to 17 career FGs of 50+ yards. Since entering the NFL in 2012, Walsh is tied with Phil Dawson for the most 50+ yard FGs with 17. After completing his 2nd NFL season, punter leff Locke holds a franchise record with a 38.9 career net punting average. During Week 13 vs. Carolina (11/30/14), the Vikings punt block unit moved into the NFL record books for becoming just the 5th team in NFL history to return 2 blocked punts for TDs in the same game. It was the 1st time in team history with 2 blocked punt TDs and the 1st blocked punt TD since 1986. WR Adam Thielen blocked the first punt and returned it 30 yards for the TD becoming only the 4th Viking to block, recover and score in team history and the 1st since 1973. Only 2 drives later, LB Jasper Brinkley blocked another punt and DE Everson Griffen scooped up the ball and returned in 43 yards for the TD, the longest blocked punt return TD in team history. Thielen would win NFC Special Teams Player of the Week honors for his performance. Safety Andrew Sendejo would lead the team with 13 special teams tackles and also set a team record for the longest rush on a fake punt when he gained 48 yards to set up a Vikings TD at Chicago (11/16/14).

In his 1st season as the Special Teams Assistant, 2013 was a record-breaking year. The Vikings showcased the #1 KR man in the NFL, Patterson, and the #2 PR man in Sherels. Patterson was named 1st-Team All-Pro and selected to the Pro Bowl after his record-breaking season. Patterson was also named NFC Special Teams Player of the Month for September and NFC Special Teams Player of the Week for Week 8 vs. Green Bay. The rookie broke the Vikings single-season kick return record with 1,393 kick return yards, on 43 returns, and a 32.4 return average with 2 KR TDs, leading the NFL in all categories. The 32.4 KR average is 4th highest in the NFL since the 1970 merger and highest since 1985. Patterson tied the team-record with 2 KR TDs (105t, 109t), also leading the NFL, Patterson's 109-vard KR TD (10/27/13 vs. GB) was the longest kick return in NFL history. With two returns of 105+ yards, Patterson is tied for the most plays over 105 yards in NFL history with Ed Reed and Jacoby Jones. Sherels set the team-record with a 15.2 PR average, good for 2nd in the NFL. Sherels returned 22 punts for 335 yards with a long return of 86 yards for a TD against the New York Giants (10/21/13), the 2nd PR TD of his career, tving a franchise record. Sherels recorded 119 punt return yards against the Giants, a Vikings record for a single game. Sherels posted 2 returns (86t,

50) over 50 yards in 2013, most in a single-season by a Vikings punt returner. With 4 50+ yard punt returns in his career Sherels is tied for the franchise high. Rookie punter Locke turned it on late and set the team rookie-record with his gross average of 44.2 yards per punt. His 39.2 net average ranked 3rd in team history. Walsh set the franchise record with his 12th career 50+ yard FG (9/29/13 vs. Pit), passing Ryan Longwell in only his 2nd NFL season. His 12 consecutive 50+ yard FGs was also an NFL record. By connecting on 4 50+ yard FGs in 4 consecutive games (12/16/12-9/8/13), Walsh set an NFL record for most consecutive games with a FG over 50 yards. Walsh was named NFC Special Teams Player of the Week for Week 12 at Green Bay after going 4-4 on FGs and recording 5 touchbacks.

The 2012 Vikings battled injuries to the receiving corps throughout the season but went 10-6 to earn a Wild Card playoff berth. Leading receiver Percy Harvin missed the final 7 games of the season with injury but hauled in 62 receptions in the opening 9 games for a 6.9 reception per game average.

In 2011, Percy Harvin set career highs in receptions with 87, receiving yards with 967, and tied a career high with 6 receiving touchdowns. His 87 receptions was also ranked 6th in the NFL. First year wide receiver Devin Aromashodu also made 2011 a season to remember, setting career highs in receptions with 26 and receiving yards with 468.

In 2009, WRS Sidney Rice and Harvin had breakout seasons for the Vikings. Both players were honored as Pro Bowlers and Harvin became the 2nd Viking in 3 seasons to be named NFL Offensive Rookie of the Year. Rice developed as a playmaker and became only the 3rd Vikings' WR to post a 1,300-yard receiving season. Harvin tied for the NFL lead among rookies in receptions and yards and ranked 2nd in team history with 60 catches as a rookie.

The 2007 Vikings offense ranked #1 in the NFL in rushing offense. Peterson had a legendary rookie year, including breaking the NFL's single game rushing record after going for 296 yards against San Diego on 11/4/07 and earning NFL Offensive Rookie of the Year. Peterson finished with 1,341 yards, 12 TDs and was named the Pro Bowl MVP.

Ficken served as an offensive graduate assistant with UCLA in 2006. He worked extensively with Jim Colletto and the offensive line. Prior to his work with the offense, Ficken was a graduate assistant in the football operations department. From 2004-2005, Ficken was a volunteer coach at UCLA, focusing primarily on the defense and the secondary.

Ficken earned his bachelor's in business administration from ASU. He was a member of the Sun Devils football team for 2 seasons and received the Scholar-Athlete Award and was a member of Gamma Beta Phi, the National Scholastic Honor Society.

Ficken is currently finishing graduate school to obtain his masters in comparative education at UCLA. Ficken and wife, Andrea, reside in Eden Prairie with their son, Wyatt.

FICKEN'S BACKGROUND Player 1998-99....... Arizona State University // WR Coach 2004-05...... UCLA // Defensive Assistant 2005-08.... Winnersota Vikings // Assistant

2006UCLA // Offensive Assistant 2007-08....... Minnesota Vikings // Assistant RB 2009-12...... Minnesota Vikings // Assistant WR 2013-...... Minnesota Vikings // Assistant Special Teams



HANK FRALEY

ASSISTANT OFFENSIVE LINE COACHING EXPERIENCE: 5TH SEASON NFL EXPERIENCE: 13TH SEASON (2 COACHING/11 PLAYING) VIKINGS EXPERIENCE: 2ND SEASON

Hank Fraley enters his 2nd season on the Vikings coaching staff in 2015 looking to help the Vikings offense build on a strong finish to the 2014 season. Fraley's played 11 seasons in the NFL and made his pro coaching debut in 2014 after a pair of seasons coaching collegiately.

The 2014 Vikings line was plagued by injuries throughout the campaign but protected rookie QB Teddy Bridgewater as he learned on the job, taking over starting duties in the 4th week of the season. The Vikings line lost 3 starters by the end of the season and had only 2 players start all 16 contests. The team started 5 different offensive line combinations during the season and only started the original starting 5 for the opening 3 games of the season.

Without the services of Adrian Peterson, the Vikings line helped the RB tandem of veteran Matt Asiata and rookie Jerick McKinnon run for 1,108 yards and Asiata tied for 3rd in the NFL with 9 rushing TDs.

Fraley helped the University of San Diego notch an 8-3 mark to tie for 1st in the Pioneer League in 2012 and in 2013 the San Jose State squad went 5-3 in the final 8 games to notch a 6-6 season mark, capping the season with an upset win over #16 Fresno State. He coached 2nd-Team All-Mountain West Conference C Nicholas Casper and honorable mention honoree G Ryan Jones with San Jose in 2012 and had 3 USD linemen honored with All-Pioneer honors in 2012.

Fraley played from 2000-05 with Philadelphia, 2006-09 with Cleveland and in 2010 with St. Louis. A stalwart on the Eagles line as the team went to 4 consecutive NFC title games and advanced to Super Bowl XXXIX against New England, Fraley started 123 of his 142 career regular season games. Fraley played and started in 10 career playoff games. A durable player, Fraley started 119 of the 120 regular season games he played from 2001-08. Fraley was primarily a center, but started games at C, G and T during his NFL career after joining Philadelphia as a rookie free agent out of Robert Morris in 2000.

In Fraley's first 4 seasons as a full-time starter with Philadelphia the team won 4 straight NFC East titles and advanced to the NFC title game 4 times, winning in 2004 over Atlanta to advance to Super Bowl XXXIX. The Eagles went 48-16 in regular season play from 2001-04 and posted some of the top individual performances in club history. In 2004, QB Donovan McNabb set a team record with a 104.7 passer rating, a completion percentage of 64.0 and threw for 3,875 yards, a team record at the time. McNabb's 31 TDs in 2004 ranks 2nd in team history. Fraley and the Eagles O-line protected McNabb as he went to the Pro Bowl each season from 2001-03 and also played a key role for Philadelphia TE Chad Lewis (2001-02). WR Terrell Owens (2004), RB Michael Westbrook (2004) and TE Mike Bartrum (2005) to earn Pro Bowl berths. During his career, Fraley paved the way for a 1,000-yard rusher in 4 seasons, including back-toback performances by Cleveland's Jamaal Lewis in 2007 and '08, Duce Staley with Philadelphia in 2002 and Steven lackson with St. Louis in 2010. Acquired by trade in 2006 by Cleveland, Fraley played under Vikings line coach leff Davidson and started all 16 games in '06 despite joining the team only 8 days before the season opener. In 2007, Fraley was named a Browns offensive captain and helped the unit rank 3rd in franchise history with 402 points and 5,621 net yards.

Å standout at Robert Morris in Pittsburgh, Fraley had his #75 retired by the school in 2001 and is the 1st RMU alum to play in the Super Bowl. He was enshrined in the school's Hall of Fame in 2006 and honored by the Northeast Conference in 2010. Fraley was an All-Northeastern Conference choice from 1997-99 and the squad won conference titles each season.

Fraley and wife, Danielle, have 4 sons, Trent, Mason, Travis and Beau, and reside in Chaska.

FRALEY'S BACKGROUND



JONATHAN GANNON

ASSISTANT DEFENSIVE BACKS COACHING EXPERIENCE: 12TH SEASON NFL EXPERIENCE: 8TH SEASON VIKINGS EXPERIENCE: 2ND SEASON

Entering his 2nd season with the Minnesota Vikings, Jonathan Gannon serves as the team's Assistant Defensive Backs/ Defensive Quality Control coach.

In his 1st season helping guide the Vikings DBs, the unit improved in a number of statistical categories, jumping from 31st in passing yards per game in 2013 to 7th during the 2014 campaign. Additionally, the Vikings DBs recorded 12 interceptions during the 2014 campaign doubling their 2013 total of 6 interceptions. The Vikings defense posted the league's largest defensive improvement from 2013 to 2014 as the unit allowed 113 fewer points than it did in 2013.

Gannon came to the Vikings after spending the 2012 and 2013 seasons as the Titans Defensive Quality Control coach under current Vikings DBs coach Jerry Gray. Gannon also assisted coaching the LBs during his 2 seasons in Tennessee.

From 2009-11, Gannon worked in scouting for the St. Louis Rams. He started as a college scout with the Rams working for National Football Scouting in 2009 and 2010 before serving as a pro scout with the Rams in 2011. As a pro scout, Gannon was responsible for scouting upcoming opponents and evaluating pro personnel.

Gannon received his first NFL experience as a Defensive Quality Control Coach under Mike Zimmer while with the Atlanta Falcons in 2007. He served as a Graduate Assistant at his alma mater, the University of Louisville, during the Orange Bowl championship season in 2006. During his final 3 years as a student at the University of Louisville, Gannon served as a student assistant for the football team. Gannon was a defensive back

EXECUTIVES

EXTRA POINTS

for one season at Louisville before suffering a career-ending hin iniury

Gannon is a native of Cleveland and was an all-state defensive back and a standout on the basketball court, as well, at St. Ignatius High School, where he was inducted into the school's Hall of Fame. Gannon and his wife, Gina, reside in Minneapolis.

GANNON'S BACKGROUND Player

2002 Louisville // DB Coach

2003-05...... Louisville // Volunteer Student Assistant 2006 Louisville // Graduate Assistant 2007...... Atlanta Falcons // Defensive Asst./Quality Control

2009-11 St. Louis Rams // Scout

2012-13...... Tennessee Titans // Defensive Asst./Quality Control 2014-..... Minnesota Vikings // Assistant DBs/Quality Control



JERRY GRAY

DEFENSIVE BACKS COACHING EXPERIENCE: 21ST SEASON NFL EXPERIENCE: 29TH SEASON (20 COACHING/9 PLAYING) VIKINGS EXPERIENCE: 2ND SEASON

Jerry Gray enters his 2nd season as the Vikings DBs Coach in 2015 with a track record of success as a player and coach with 28 years in the League. A 19-year NFL coaching veteran, Gray has served as a Defensive Coordinator twice, with the Buffalo Bills (2001-05) and Tennessee Titans (2011-13) and played for 9 seasons as a standout DB. Gray has also tutored the DBs for the Seattle Seahawks (2010), Washington Redskins (2006-09) and Titans (1999-2000). During his tenure as the Titans Defensive Coordinator, Gray led a top-10 scoring defense when his 2011 unit ranked 8th in the NFL allowing 19.8 points per game.

With a deep background of playing and coaching DBs, Gray brings experience to the Vikings secondary. In his 1st season guiding the Vikings DBs, the unit improved in a number of statistical categories, jumping from 31st in passing yards per game in 2013 to 7th during the 2014 campaign. Additionally, the Vikings DBs recorded 12 interceptions during the 2014 campaign, doubling their 2013 total of 6 interceptions. The Vikings defense posted the league's largest defensive improvement from 2013 to 2014 as the unit allowed 113 fewer points than it did in 2013.

Vikings S Harrison Smith had a career year with the help of Gray and was the only player in the league to record 3+ interceptions and 3+ sacks, the 4th time in team history a Vikings DB has recorded 3 or more sacks and 3 or more interceptions in a season and the first time a Vikings DB did so since 2003. Smith led the Vikings with 120 total tackles, breaking LB Chad Greenway's streak of six-consecutive seasons leading the team in tackles, becoming the first Vikings DB to lead the team in tackles since CB/S Corey Chavous posted 108 total tackles in 2003.

Vikings CB Xavier Rhodes made strides in his 2nd NFL season with the help of Gray, finishing with 18 pass breakups, which was tied for the 4th-most pass breakups in the NFL during the 2014 campaign.

While coaching the DBs in Tennessee, Gray helped 2nd-year CB Samari Rolle and veteran S Blaine Bishop earn Pro Bowl and All-Pro honors in 2000 while the unit ranked 1st in the NFL in fewest passing yards and total yards allowed.

Following his 1st stint with Tennessee. Grav was named the Bills Defensive Coordinator. His defenses in 2003 and 2004 both ranked 2nd in the NFL for yards allowed and each were rated in the top-10 in points allowed. In 2004 his defense led the NFL in takeaways (39) and ranked 3rd in sacks (45).

Under Gray's tutelage as the secondary coach for the Redskins, S Sean Taylor grew into one the NFL's best young defenders and earned Pro Bowl honors in 2006. Taylor tragically passed during the 2007 season and was selected to the Pro Bowl and selected All-Pro in 2007 posthumously. During his lone season in Seattle, Gray helped rookie S Earl Thomas to an impressive debut starting all 16 games and grabbing 5 interceptions.

A year after retiring as a player, Gray received his 1st coaching job with Southern Methodist as the secondary coach. After a 2-year stint with SMU, Gray was hired by the Tennessee Oilers as the Defensive Quality Control Coach while the team played in Memphis in their 1st season relocated from Houston.

As a player, Gray was a 4-time Pro Bowler (1986-89) and twice earned 2nd-Team All-Pro honors from the Associated

Press (1986, '89)during his 9-year NFL career as a CB. Gray, who finished with 28 career interceptions, was named the NFL's Defensive Back of the Year by the NFLPA in 1989 and won Pro Bowl MVP honors in 1990. Gray was a 1st round selection (21st overall) by the LA Rams out of the University of Texas in 1985. Gray was the 3rd DB selected in the 1985 Draft and part of a 1st round that year that included future Hall of Famers Bruce Smith, Chris Doleman and lerry Rice.

While at Texas, Gray was a 2-time consensus All-American and 2-time Southwest Conference Defensive Player of the Year as a S. Gray currently ranks 3rd all-time in Longhorn history with 16 career interceptions. Grav recorded 7 interceptions during the 1984 season, the 2nd most in a single season in school history. Gray was named to the Texas All-Time Team and All-Decade Team for the 1980's. Gray was inducted to the College Football Hall of Fame in 2013 becoming the 17th Longhorn player to make it into the Hall of Fame.

A native of Lubbock, Texas, Gray and wife Sherry have two sons, Jeremy, who played football at SMU, and Jayden. Gray started the Jerry Gray Foundation in 2002, providing scholarships in partnership with Texas Tech and actively supporting vouth in Lubbock.

GRAY'S BACKGROUND Plaver

...... University of Texas // DB 1981-84 1985-91 Los Angeles Rams // DB 1992 Houston Oilers // DB 1993 Tampa Bay Buccaneers // DB

Coach

1995-96..... Southern Methodist // DBs 1997-98 Tennessee Oilers // Defensive Quality Control 1999-00 Tennessee Titans // DBs 2001-05 Buffalo Bills // Defensive Coordinator 2006-09...... Washington Redskins // DBs 2010 Seattle Seahawks // DBs 2011-13 Tennessee Titans // Defensive Coordinator 2014-..... Minnesota Vikings // DBs



JEFF HOWARD

DEFENSIVE ASSISTANT COACHING EXPERIENCE: 9TH SEASON NFL EXPERIENCE: 3RD SEASON VIKINGS EXPERIENCE: 3RD SEASON

Entering his 3rd season with the Vikings in 2015, Jeff Howard will assist the coaching staff with preparation and have a hands-on role on the defensive side of the ball.

During the 2014 season, the Vikings defense improved from 32nd in points allowed per game in 2013 to 13th in points per game in 2014. Minnesota also improved its passing yards per game from 31st in the league in 2013 to 7th in 2014. From 2013 to 2014, the Vikings allowed 113 fewer points, the largest scoring defense improvement in the NFL.

Howard transitioned from his on-field playing days at Eastern New Mexico, where he earned All-American honors for his play and academics, to coaching at Odessa Permian HS in Odessa, TX. Howard was on staff from 2007-10 where he assisted the secondary and linebackers before becoming the defensive coordinator in 2009-10. Howard was on the Texas Tech staff from 2011-12 serving in the defensive quality control role in 2011 and coached the safety position in 2012.

Howard played LB for Eastern New Mexico from 2001-04 and was a 4-time Academic All-Lone Star Conference member. LB in 2003-04 while capping his career by being named a 2004 AFCA Division II All-American and graduating Cum Laude with degree in biology and chemistry. Howard had his jersey retired by Eastern New Mexico in 2006 and entered ENMU Hall of Honor in 2011. Howard, his wife, Laci, and daughters, Tasha and Skylar,

Howard earned 1st Team All-Lone Star Conference honors as a

Howard, his wife, Laci, and daughters, Tasha and Skylar, reside in Eden Prairie.

HOWARD'S BACKGROUND Player

2001-04 Eastern New Mexico // LB

Coaching

2007-10.......Odessa Permian (TX) HS // Assistant DBs/LBs 2011-12.......Texas Tech // Defensive Quality Control/DBs 2013-.....Minnesota Vikings // Defensive Assistant



ANDREW JANOCKO

QUALITY CONTROL-OFFENSE COACHING EXPERIENCE: 5TH SEASON NFL EXPERIENCE: 3RD SEASON VIKINGS EXPERIENCE: 1ST SEASON

Andrew Janocko (juh-NO-coe) enters his first season with the Vikings, serving as the club's Quality Control Coach. Janocko will work closely with Head Coach Mike Zimmer and Offensive Coordinator Norv Turner to prepare the offense for practices and opponents. Janocko brings NFL experience to the postion, having held a similar position with Tampa Bay from 2012-13.

Janocko comes to Minnesota after coaching QBs at Division II Mercyhurst during the 2014 season. At Mercyhurst, Janocko guided Brendan Boylan to 3 Pennsylvania State Athletics Conference West Divison Offensive Player of the Week honors and a Division II National Player of the Week honor. Boylan started the season as the backup in Janocko's quarterback group but took over the starting job in the third game of the season and helped lead the Lakers to a 7-1 record as a starter. Boylan finished the season 192-of-319 (60.2 percent) for 2,952 touchdowns, 29 TDs and 8 INTs.

From 2012-13, Janocko received his first experience coaching at the NFL level when he served as an Offensive Assistant with the Tampa Bay Buccaneers. While in Tampa Bay, Janocko was responsible for working with Head Coach Greg Schiano and Offensive Coordinator Mike Sullivan in coordinating practice schedules and breaking down film. In 2012, Janocko had a hands-on role with the quarterbacks and kick returners before working with wide receivers and kick returners in 2013.

Janocko served as a graduate assistant under Schiano at Rutgers in 2011. He worked directly with the quarterback unit, helping true freshman signal-caller Gary Nova lead Rutgers to its best record since 2006. Other responsibilities for Janocko at Rutgers included handling the communication between center and quarterback, and opponent film breakdown.

A three-year letter winner at Pitt, Janocko served as a backup QB and primary placeholder. Janocko spent his first three seasons as a walk-on before earning a scholarship his final season. He was a member of the Panthers quarterback unit when Vikings QB Coach Scott Turner served as the team Offensive Assistant (2008-09) and WRs Coach (2010). A three-time member of the Big East All-Academic Team, he graduated from Pitt in 2010 with a degree in history and minor in political science.

A native of Clearfield, Pa., Janocko was the starting quarterback at Clearfield Area High School, where his dad, Tim, served as the head coach. He led the school to a pair of district championships and was a two-time Pennsylvania Football News All-State honoree.

JANOCKO'	S BACKGROUND
Player	
2006-09	University of Pittsburgh // QB
Coaching	
2011	Rutgers // Graduate Assistant
2012-13	Tampa Bay Buccaneeers // Offensive Assistant
2014	Mercyhurst // Quarterbacks
2015	Minnesota Vikings // Quality Control-Offense

KICKOFF

LAYERS

HISTORY

ANDRE PATTERSON

DEFENSIVE LINE COACHING EXPERIENCE: 33RD SEASON NFL EXPERIENCE: 12TH SEASON VIKINGS EXPERIENCE: 4TH SEASON

Andre Patterson returns to lead the Vikings defensive line for the 2nd season after spending the 2014 campaign helping install Mike Zimmer's aggressive defensive scheme. Patterson brings 33 years of coaching experience, 12 in the NFL, to the Vikings defensive line. He has reunited in Minnesota with Head Coach Mike Zimmer, after working together in Dallas from 2000-02 with the Cowboys defense and at Weber State in 1988.

Patterson enters his 2nd stint as the DL coach with the Vikings as he was on staff in 1998-99. Patterson has coached at each level, working as a high school head coach, years as a college head coach and assistant and 12 seasons as an NFL coach.

Patterson's front 4 featured 3 new starters in 2014 with DE Everson Griffen, DTs Sharrif Floyd and Linval Joseph joining veteran DE Brian Robison and appearing in a combined 62 out of 64 games as a unit. Griffen had a career year in his 1st season starting and led the team with 12.5 sacks and 21.0 TFLs. Griffen's 12.5 sacks ranked 2nd in the NFC and 4th in the NFL for DEs. Griffen was named NFC Defensive Player of the Month for October when he led the NFL in DL tackles with 20 and posted a NFC-best 6 sacks in a 4-game span. 2nd-year DT Sharrif Floyd produced a career-high 4.5 sacks while veteran DT Tom Johnson registered a career-high 6.5 sacks in 2014, he had 5 sacks during the previous 3 seasons combined in New Orleans. Johnson's 6.5 sacks were tied for 8th most in the NFL by a DT and tied for 5th best in the NFC. The Vikings' 41 sacks tied for 9th in the NFL and tied for 4th in the NFC. As a defensive unit, the Vikings allowed 113 fewer offensive points, the biggest improvement in the NFL in 2014. The 2014 defense allowed 20.3 PPG which ranked 13th in the NFL and a major improvement from the 32nd ranked defense that allowed 27.4 in 2013.

Patterson served as the Assistant Head Coach/Defensive Line Coach in 2013 with Florida International University, his only season with FIU, working under Head Coach Ron Turner, the brother of Vikings offensive coordinator Norv Turner.

From 2010-2012, Patterson served as the Defensive Coordinator at UTEP. Patterson's most successful season at UTEP came in 2011 when the Miners recorded 10 more sacks than the previous year in 1 fewer game. Their TFL's also jumped up by double digits during the 2011 season. In 2010, the UTEP defense yielded fewer than 300 yards in 4 games for only the 3rd time since 1977.

Patterson was the Assistant Head Coach/Defensive Line Coach from 2008-2009 at UNLV. Patterson's highlight win with the Rebels came in 2008 when topping the #15th-ranked Arizona State Sun Devils 23-20.

Patterson joined Mike Shanahan's Broncos staff for the 2005 and 2006 seasons. Patterson was a part of the 13-3 Broncos team in 2005 that reached the AFC Championship game. The defense created 36 turnovers, 5th most in the league and their +20 turnover differential was 2nd best in the NFL. In 2005, the Broncos run defense allowed 85.2 yards per game, 2nd-best in the NFL. The 16.1 points allowed per game was tied for 3rd.

In 2003 and 2004, Patterson was the Cleveland Browns Defensive Line Coach under Head Coach Butch Davis. The Browns defense finished 12th overall in points allowed in 2003.

From 2000-2002, Patterson was the Cowboys DTs coach. From the 2000-01 seasons, Dallas' run defense improved from 32nd in the NFL to 13th. The defense would allow 57.9 fewer rushing yards per game in 2001. The Mike Zimmer-led defense finished the 2001 season ranked 4th in yards allowed with 2874. In 2002, Patterson's unit added La'Roi Glover and he would help send him to his 3rd consecutive Pro Bowl.

Patterson's first stint in Minnesota was for the 1998-99 seasons. Patterson coached the DL during the Vikings 15-1 season

in 1998 when they lost to Atlanta in the NFC Championship. The offense garnered all of the headlines, but the defense finished the season ranked 6th overall in points allowed and 1th against the run. DT John Randle earned Pro Bowl honors in 1998 under Patterson. The Vikings made the playoffs again in 1999 but fell to the St. Louis Rams, the eventual Super Bowl Champions, in the NFC Divisional Round.

Starting his NFL career in 1997, Patterson joined Pete Carroll and the New England Patriots as a Defensive Assistant. The Patriots won the AFC East in his only season with the club. The defense allowed 289 points during the season, tied for 8th best in the NFL. The Patriots allowed the 5th fewest rushing yards per game with 101.0 as their average.

His first and only collegiate stint as a head coach came at Cal Poly-San Luis Obispo from 1994-96. Patterson led his team to a League title in 1994 and was named American West Conference Coach of the Year. 1994 was Cal Poly's 1st season jumping to Division 1-AA. Patterson was 17-16 in his 3-year tenure at Cal Poly.

From 1992-93, Patterson was the defensive line coach for Washington State under Head Coach Mike Price. The Cougars went 9-3 during the 1992 season and won the Copper Bowl 31-28 versus Utah. They finished ranked #15 in the country.

Patterson made a 2-year stop in the Ivy League when serving as the Defensive Line Coach at Cornell from 1990-91. The 1990 Cornell team won the Ivy League Championship.

Patterson served as the Defensive Coordinator at Western Washington in 1989. The year before, he coached the defensive line at Weber State for the 1988 season serving under then-Defensive Coordinator Mike Zimmer. Patterson was the Head Coach as St. Monica High School in California in 1987. From 1983-86 he was the Defensive Coordinator at Renton High School in Washington. Patterson began his coaching career as a graduate assistant at his alma mater, Montana, in 1982.

A native of Richmond, CA, Patterson and his wife, Donna, reside in suburban Minneapolis with their daughter, Ashmera. Their son, Andre, Jr., coaches football at Portland State University. Patterson earned his bachelor's degree in Secondary Education from Montana in 1983. He played collegiately as an offensive lineman at Contra Costa College and Montana before suffering a career-ending knee injury.

Loach
1982 Montana // Graduate Assistant
1983-86 Renton (WA) High // Defensive Coordinator
1987 St. Monica High // Head Coach
1988 Weber State // Defensive Line
1989 Western Washington // Defensive Coordinator
1990-91 Cornell // Defensive Line
1992-93 Washington State // Defensive Line
1994-96 Cal Poly-SLO // Head Coach
1997 New England // Defensive Assistant
1998-99 Minnesota Vikings // Defensive Line
2000-02 Dallas Cowboys // Defensive Line
2003-04 Cleveland Browns // Defensive Line
2005-06 Denver Broncos // Defensive Line
2008-09 Nevada-Las Vegas // Assistant Head Coach/DL
2010-12 Texas-El Paso // Defensive Line
2013 Florida International // Asst. Head Coach/DL
2014 Minnesota Vikings // Defensive Line



DREW PETZING

COACHING ASSISTANT COACHING EXPERIENCE: 9TH SEASON NFL EXPERIENCE: 3RD SEASON VIKINGS EXPERIENCE: 2ND SEASON

ROBERT RODRIGUEZ

ASSISTANT DEFENSIVE LINE COACHING EXPERIENCE: 8TH SEASON NFL EXPERIENCE: 1ST SEASON VIKINGS EXPERIENCE: 1ST SEASON

Drew Petzing enters his 2nd season with the Minnesota Vikings and will assist WRs coach George Stewart after spending his first season in Minnesota as the Coaching Assistant working closely with Offensive Coordinator Norv Turner and his staff. Petzing brings a diverse background from collegiate and pro football to the Vikings staff.

In his 1st season with the Vikings, Petzing worked primarily on the field with the Viking running back corps, a position group that saw 2 different RBs lead the team in rushing, including rookie RB Jerick McKinnon, who finished the 2014 campaign with the 3rd-most rushing yards by a rookie, the 3rd-round selection out of Georgia Southern who primarily played as an option QB in college posted 538 rushing yards in his debut season. The rookie finished tied for 5th in the NFL among RBs with more than 100 carries by averaging 4.8 yards per attempt.

Petzing spent the 2013 season with the Cleveland Browns working as a Football Operations Intern focusing primarily on the offensive side of the ball. He served on the Browns staff that included Vikings Offensive Coordinator Norv Turner and QBs coach Scott Turner

Prior to working for the Browns, Petzing served as the OLBs coach at Yale for the 2012 season.

He spent the 2010 season at Boston College as the Recruiting Graduate Assistant before moving on the field as the Defensive Graduate Assistant in 2011

After graduating from Middlebury College in 2009, Petzing spent a year with Harvard as a volunteer assistant.

Petzing spent his first 2 years at Middlebury as a Defensive Back on the football team but suffered injuries which ended his playing career. During his time at Middlebury he was teammates with future Super Bowl-winning K Steven Hauschka, who began his NFL career as a rookie free agent with the Vikings. He spent the final 2 years as a Volunteer Student Assistant before graduating from Middlebury in 2009 majoring in economics with minors in math and philosophy.

Petzing got engaged during the 2015 offseason to Louisa Michl.

PETZING'S BACKGROUND Player

2005-06...... Middlebury // DB Coach

2007-08...... Middlebury // Volunteer Student Assistant 2009 Harvard // Volunteer Assistant 2010-11..... Boston College // Graduate Assistant 2012Yale // Outside LBs 2013 Cleveland Browns // Football Operations 2014-..... Minnesota Vikings // Coaching Assistant

LAYERS

RUDKIES

Rodriguez will work closely with defensive line coach Andre Patterson, overseeing a defensive line group that accounted for 31.5 of the Vikings 41 total sacks during the 2014 campaign.

Following his professional playing career, in his first season as a full-time assistant coach at UTEP, he coached four of the Miners' top 7 tacklers. In 2011, LB Isaiah Carter finished with 54 tackles and was named All-Conference USA honorable mention. for the second-consecutive season.

Robert Rodriguez enters his first season with the Vikings,

serving as the team's assistant defensive line coach, following a

standout career at the University of Texas at El Paso and profes-

sional playing stints in the NFL, NFL Europa and the CFL.

During the 2013 season, the Miners' special teams unit was sparked by Autrey Golden, who under the direction of Rodriguez averaged 27.6 yards per kickoff return, which ranked 10th nationally, and tied for second nationally in KORs returned for TDs (2) and already holds the UTEP career record in that category with 4 TDs in his first 2 collegiate seasons.

The former Miner ranks in the top 5 among UTEP's all-time leading tacklers with 443 career tackles, including 33 TFLs. He led the Western Athletic Conference in tackles in 3-of-4 seasons with the Miners and was named the WAC Defensive Player of the Year following his senior season in 2004 after being credited with 121 tackles and 16 TFLs and was selected to play in the 2005 East/West All-Star Game.

In his professional playing career, Rodriguez spent time with the Carolina Panthers and Tennessee Titans (2005), before playing for Cologne in the NFL Europa (2006) and the Calgary Stampeders of the CFL (2006-07).

A native of El Paso, TX., Rodriguez was a standout running back at Montwood High School. Rodriguez and wife, Holly, have a son. Caleb.

RODRIGUEZ' BACKGROUND Plaver

2001-04 Texas-El Paso // LB 2006 Cologne Centurions // LB 2006-07...... Calgary Stampeders // LB

Coach

2008-14 Texas-El Paso // LBs/Special Teams

2015-..... Minnesota Vikings // Assistant Defensive Line



ICKOFF

KEVIN STEFANSKI



TIGHT ENDS COACHING EXPERIENCE: 11TH SEASON NFL EXPERIENCE: 10TH SEASON VIKINGS EXPERIENCE: 10TH SEASON

Entering his 10th season with the Vikings in 2015, Kevin Stefanski will tutor the TEs for the 2nd season. The 2014 offense began to hit its stride late in the 2014 season and ranked among the NFL leaders in several passing categories. The foundation set in 2014 will give the Vikings a head start on 2015 as the club enters the 2nd season in Offensive Coordinator Norv Turner's system.

Stefanski's TE unit played a key role in rookie QB Teddy Bridgewater's progress and earning the All-Rookie team nod. All 3 of the Vikings top TEs- Kyle Rudolph, Rhett Ellison and Chase Ford- caught TDs from Bridgewater on the season. The TE trio averaged 10.6 yards per catch and all 3 were in the starting lineup throughout the season.

In 2013, injuries led to Stefanski working with 3 different QBs who started at least one game during the season with both Matt Cassel and Christian Ponder seeing action in 9 games. Cassel, in his first season with the Vikings, led the team with 1,807 yards, 11 TDs and an 81.6 passer rating. Behind a season-best 123.4 passer rating, Cassel led the Vikings to their first victory of the season in his first start with the club vs. Pittsburgh (9/29/13) in London, England.

The Vikings 2012 season exceeded outside expectations by going 10-6 and earning a berth in the playoffs as a Wild Card. The team continued to develop throughout the season and QB Christian Ponder grew as a signal caller as the season went on. Ponder's improved play in the final month of the season was a key element of the Vikings going 4-0 down the stretch to earn a playoff spot. Ponder's career-best game came vs. Green Bay (12/30) in the regular season finale in a must-win situation to make the postseason. He set a career-best with a 120.2 passer rating and tied his career-high with 3 TD tosses. Ponder did not throw an INT in the final 3 games and had 8 games during the season without throwing a pick. He notched a completion percentage of 70.0%+ in 5 games and had 4 games with a passer rating of 100+. Ponder became the 7th Vikings QB to win 10 games as the starter.

The 2010 campaign was challenging to the Vikings as injuries derailed any consistency the team could build. The team started 3 different QBs, including rookie Joe Webb for the final 2 games of the regular season on the road. The team started Brett Favre for the opening 12 games of his 20th NFL season before injuries severely limited him to 1 more start in the final 4 games. Veteran backup Tarvaris Jackson started 1 game against the NY Giants but suffered a season-ending injury in that contest. Webb relieved Favre in the 1st half of the Monday Night Football game vs. Chicago (12/20) and started the final 2 outings, engineering an upset win at NFC East champion Philadelphia. Webb became only the 2nd Vikings QBt owin his 1st start as a rookie and ran for TDs in consecutive weeks. In 2009, Stefanski had a hands-on role in one of the most successful offensive seasons in Vikings history. The team improved dramatically in the passing game and developed new playmakers in prominent roles. Stefanski and the offensive staff helped veteran free agent Favre mesh with the offense despite reporting to the team in mid-August.

Stefanski spent 2006-08 working directly with then Head Coach Brad Childress on administrative duties and special projects. Stefanski became acquainted with Childress during Philadelphia Eagles training camp in 2005 while working with the team's operations department.

Stefanski spent the 2005 season at his alma mater, the University of Pennsylvania, as Assistant Director of Football Operations. He coordinated all aspects of the Quakers' day-to-day operations of the football team.

A team captain as a senior in 2004, Stefanski was part of one of the most successful stretches in the history of the Quaker football program. The team won Ivy League titles in 2000, 2002 and 2003 and the squad went undefeated in league play during 2002 and 2003.

Twice honored as an Honorable Mention All-Ivy choice in 2002 and 2004, he was named Penn's Defensive Rookie of the Year as a freshman in 2000. During Stefanski's tenure, the squad posted a 42-7 overall record and a 32-3 mark in Ivy play. As a senior, the Quakers went 10-0 to become the 1st undefeated Penn team in a decade.

Stefanski holds a bachelor's degree in communications from Pennsylvania and attended St. Joseph's Prep in Philadelphia. The Stefanski family has made a name in athletics as Kevin's father, Ed, was a standout in basketball at Penn and has held executive positions with the NBA's New Jersey Nets, Philadelphia 76ers and Toronto Raptors.

Stefanski and wife, Michelle, reside in Edina with their sons, Will and Gabe, and daughter, Juliet.

STEFANSKI'S BACKGROUND
Player
2000-04 Pennsylvania // DB
Coaching/Administration
2005 Pennsylvania // Footbal

GEORGE STEWART



WIDE RECEIVERS COACHING EXPERIENCE: 33RD SEASON NFL EXPERIENCE: 28TH SEASON (27 COACHING/1 PLAYING) VIKINGS EXPERIENCE: 9TH SEASON

George Stewart enters his 9th season on the Vikings staff in 2015 and his 27th season of NFL coaching. The Vikings' WR corps benefits from Stewart's decades of experience and ability to put players in the best situations to succeed.

Stewart took on the task of developing 1st-year wideouts Adam Thielen and Charles Johnson in 2014 while continuing to uitilize veterans Greg Jennings, Cordarnelle Patterson and Jarius Wright. Johnson, a midseason signing from Cleveland's practice squad, broke onto the scene with 31 receptions for 475 yards and 2 touchdowns in 12 games for the Vikings. After spending the entire 2013 on the Vikings practice squad, Thielen caught 8 passes for 137 yards, including a 44-yard TD in the season finale vs. Chicago, the 1st offensive TD of his career. Jennings, the veteran leader of the group, led all receivers with 59 catches for 742 and 6 TDs. Wright set career highs in receptions (42) and receiving yards (588) while hauling in 2 TDs. Wright led the Vikings to an 0 T victory when he took a screen pass from rookie QB Teddy Bridgewater and ran 87 yards for the game-winning TD vs. NY Jets (12/7/14).

In 2013, Stewart once again helped a rookie WR burst into the NFL. Cordarrelle Patterson earned 1st-Team All-Pro and Pro Bowl honors as the NFL's best KR but his offensive skills shined late in the season. Patterson finished with 3 receiving TDs in the final 4 games and was tied for 1st on the team with 4 receiving TDs on the season. The 3 rushing TDs by Patterson broke a team-record for most rushing TDs in a season by a WR and marked the most by an NFL WR since the 1970 merger. The 50-yard TD run versus Detroit (12/29/13) was the longest scoring rush by a WR in franchise history. Patterson's 45 receptions and 469 receiving yards were 3rd best behind veterans' Greg Jennings and Jerome Simpson. Jennings led the team with 68 receptions for 804 yards and 4 TDs while adding a career-high 11 receptions vs. Philadelphia (12/15/13) with a season-high 163 receiving yards. Jerome Simpson turned in a career-high 726 receiving yards with 1 TD on 48 receptions. 2nd-year WR Jarius Wright continued to impress when given opportunities and finished the season with 3 TDs and 434 receiving yards on 26 receptions (16.6 avg). The Vikings offense finished the season 13th in the NFL, the highest the Vikings have ranked since reaching the NFC Championship in 2009.

The 2012 squad was forced to groom new talent to contribute to the passing game after leading receiver Percy Harvin was sidelined for the final 7 games. Stewart prepared rookie Jarius Wright to step into action in Harvin's absence and catch 22 passes in the final 7 games with a pair of TDs and reel in the longest Vikings pass plays of the season- a 65-yarder vs. Green Bay (12/30) and a 54-yard grab vs. Detroit (11/11) on his 1st career reception. Savvy veteran Michael Jenkins ranked 3rd on the team with 40 catches and had a pair of TDs.

Over the years, Stewart has been a part of successful programs, highlighted by 8 playoff appearances and 3 NFC Championship games with San Francisco in 1997, Atlanta in 2004 and Minnesota in 2009. Recently, Stewart helped win 4 Division titles in the past 12 seasons – consecutive NFC North titles with Minnesota in 2008 and 2009, winning the NFC South with Atlanta in 2004 and an NFC West title in 2002 with San Francisco.

During his Vikings tenure, Stewart has coached Harvin to 2009 Rookie of the Year honors and Sidney Rice to a Pro Bowl berth in 2009. The 2011 season saw Harvin's production increase even more, as he set career-highs in receptions with 87 and receiving yards with 967. He also tied his career-high for receiving TDs with 6. His 87 receptions ranked 6th in the NFL. Harvin also set team-records for most rushing yards in a season by a WR with 345 and most career rushing yards by WR Rot As and the set career rushing yards by a WR with 545.

The 2009 Vikings became only the 2nd team in NFL history to have 6 players catch 40+ passes in a season. Rice enjoyed a breakout season and Harvin established himself as multi-talented offensive threat. Rice's 1,312 yards ranked 2nd in the NFC in 2009 and he became only the 4th Vikings WR in team history to eclipse the 1,300-yard mark. Rice's 201 yards vs. Detroit ranks as the 4th-best single-game mark in Vikings history.

Stewart was able to get Harvin acclimated to the pro game and spurred him to NFL Offensive Rookie of the Year and Diet Pepsi Rookie of the Year. Harvin tied for the NFL rookie lead in receptions and yards. Harvin excelled on offense and special teams, earning a Pro Bowl berth as a return man and setting a new Vikings record with 2,081 total net yards. His 60 catches ranked 2nd only to Randy Moss' 1998 debut season when he had 69 receptions in Vikings history for rookie catches.

In 2008, the Vikings WRs contributed to much of the success of an improved passing attack. The Vikings led the NFL with 13 TDs through the air of 20+ yards. Berrian had a career year, setting highs in yards with 964 and TDs with 7.

Throughout Stewart's coaching career, he has been fortunate to learn from some of the game's all-time greats, beginning both his playing and early coaching careers under college legend Lou Holtz. Stewart went on to work in the NFL sideby-side with Chuck Noll, Sam Wyche, George Seifert and Dan Reeves, all men who led teams to the Super Bowl.

During Stewart's tenure in Atlanta, the team won the NFC South title in 2004 and advanced to the NFC Championship game against Philadelphia.

Prior to joining Atlanta, Stewart was an integral part of the San Francisco 49ers' success from 1996-2002, as the team advanced to the playoffs 5 times in those 7 seasons. In 1997, the 49ers won the NFC West with a 13-3 mark and eventually lost to Green Bay in the NFC Championship game. Stewart tutored Terrell Owens, J.J. Stokes and Tai Streets, with Owens making Pro Bowls and All-Pro in 3 straight seasons from 2000-02. Owens had 17 games over the 100-yard receiving mark and 5 games with 150+ yards. He broke a 50-year-old NFL record when he caught 20 passes for 283 yards against the Bears in 2000 en route to his career-best day.

Stewart's 1st taste of NFL coaching came in Pittsburgh from 1989-91, where he coached special teams on Noll's staff. In his debut season in 1989, he helped Rod Woodson to a Pro Bowl as a return man. Following Pittsburgh, Stewart went on to spend 4 years coaching Tampa Bay special teams, where he helped K Mike Husted earn All-Rookie honors in 1993.

Before making the move to the NFL, Stewart spent several years in the college ranks, making his final stop as the Notre Dame LBs coach from 1986-88. Under Holtz's tutelage, the Irish steadily improved from the coach's opening season in '86 to become national champions in 1988, a year in which the team finished 12-0 and defeated West Virginia in the Fiesta Bowl.

Stewart and Holtz began working together in 1983, when Stewart got his start in coaching as an Arkansas graduate assistant, working with the Razorbacks' TEs. When Holtz moved from Arkansas to Minnesota as the Golden Gophers head coach in 1984, Stewart accompanied him as the offensive line coach, his 1st exposure to the state where he would return in 2007. In 2 short seasons, Holtz and his staff quickly turned the Gophers program around, finishing 7-5 in 1985 and winning the Independence Bowl over Clemson, the 1st bowl victory for the Gophers since the 1962 Rose Bowl.

Stewart was a standout guard for the Razorbacks from 1977-80 and helped the squad share the 1979 Southwest Conference title. The team played in 4 straight bowl games dur-

EXECUTIVES

TAFF

KICKOFF

RECORDS

EXTRA POINTS

ing Stewart's playing tenure as Arkansas returned to national prominence under Holtz. Stewart was an All-SWC honoree as a junior in 1979, served as a team captain in 1980 and earned a spot on the Arkansas Team of the Decade for the 1970s. He signed with the Kansas City Chiefs in 1981 but spent the season on injured reserve.

Stewart has a bachelor's degree in education from Arkansas and is a native of Little Rock, AR, where he graduated from Parkview High School in 1977.

STEWART'S BACKGROUND Player

riayei
1977-80 University of Arkansas // G
1981 Kansas City Chiefs // G
Coach
1983 Arkansas // Tight Ends
1984-85 Minnesota // Offensive Line
1986-88 Notre Dame // Linebackers
1989-91 Pittsburgh Steelers // Special Teams
1992-95 Tampa Bay Buccaneers // Special Teams
1996-02 San Francisco 49ers // Wide Receivers
2003-06 Atlanta Falcons // Wide Receivers
2007 Minnesota Vikings // Wide Receivers

SCOTT TURNER

QUARTERBACKS COACHING EXPERIENCE: 11TH SEASON NFL EXPERIENCE: 5TH SEASON VIKINGS EXPERIENCE: 2ND SEASON

Scott Turner enters his 2nd season with the Minnesota Vikings and his 5th in the NFL in 2015. Turner will tutor the Vikings QBs, led by 2nd-year starter Teddy Bridgewater, under Offensive Coordinator Norv Turner. Bridgewater leads a new group of QBs in 2015 for the Vikings along with veteran backup Shaun Hill.

Turner led Bridgewater to the best season for a rookie QB in team history. Bridgewater was thrust into the starting lineup after starting QB Matt Cassel suffered a season-ending foot injury in Week 3. In Bridgewater's 1st career start vs. Atlanta in Week 4, the rookie threw for a season-best 317 yards and guided the offense to pile up 558 net yards, the 4th most in team history, in a 34-6 win. The rookie signal caller posted a 6-6 record as a starter and played his best football in the final month of the season when he ranked among the NFL leaders in several areas. Bridgewater set virtually every franchise rookie passing record and had the 3rd best completion percentage (64.6%) and the 7th highest passer rating (85.2) in NFL history for a rookie. Bridgewater finished his rookie campaign 259-of-402 for 2,919 passing yards, 14 TDs and 12 INTs as well 47 rushes for 209 yards and a TD.

In his lone season as the Cleveland Browns WR coach in 2013, Turner guided 2nd-year WR Josh Gordon to the best receiving season in Browns history and one of the best in NFL history. Despite appearing in just 14 games, he became the 1st player in Browns history to lead the NFL in receiving yards (1,646), which ranks 10th in NFL history. He finished 6th in NFL history and 1st in the league in 2013 with 117.6 receiving yards per game, becoming the 1st player since Tory Holt in 2003 to lead the league in both receiving yards and receiving yards per game. In a game against Pittsburgh (11/24/13), Cordon set a Browns single-game record with 237 receiving yards and broke his own record the following week with 261 yards against Jack-

READY BRIDGEWATER

In 2014, Vikings QB Teddy Bridgewater posted one of the top seasons by a rookie in NFL history and carved his name in the club's record book and finished the season on a strong note.

ALL-TIME NFL ROOKIE QB COMPLETION % LEADERS							
PLAYER, TEAM	% (Att/Comp)						
Ben Roethlisberger, Pittsburgh, 2004	66.4 (196/295)						
Robert Griffin III, Washington, 2012	65.6 (258/393)						
Teddy Bridgewater, Minnesota, 2014	64.4 (259/4020						

2014 NFL YARDS PER ATTEMPT PASSING IN DECEMBER						
PLAYER, TEAM	YPA (Yds/Att)					
Teddy Bridgewater, Minnesota	9.18 (1,092/119					
Ben Roethlisberger, Pittsburgh	9.10 (1,247/137)					
Tony Romo, Dallas	8.89 (987/111)					

sonville (12/1), becoming the 1st player in NFL history with back-to-back 200-yard receiving games. His 261 receiving yards against the Jaguars tied for 12th-most in NFL history.

Turner entered the NFL coaching ranks in 2011 as the Carolina Panthers Offensive Quality Control Coach, a position he held for 2 seasons. With 6,237 offensive yards in 2011, the Panthers had 2,102 more yards than when they accumulated 4,135 yards in 2010, making the jump to 7th in the NFL after being last the previous season. The Panthers also scored 31 more offensive TDs in 2011 than they did in 2010. In 2011, QB Cam Newton earned Offensive Rookie of the Year and his 14 rushing TDs broke an NFL record for most rushing TDs by a QB. Turner worked closely with Panthers Offensive Coordinator Rob Chudzinski preparing for upcoming opponents.

Prior to joining the Carolina Panthers, Turner spent 3 seasons at the University of Pittsburgh, 2 as an offensive assistant and his last as WRs coach. In his final season, Turner coached 1st-Team All-Big East WR Jonathan Baldwin who was a 1stround draft pick in 2011 (#26 overall). Turner was a member of the coaching staff during Baldwin's 3 seasons at the school as he finished with the 8th-most receiving yards (2,337) and tied for the 8th-most receiving yards (2,337) and tied finished with a combined 27-12 record, including a 2-1 record in bowl games, during Turner's 3 seasons with the program.

Turner spent the 2006-07 seasons at the prep level, coaching at South County Secondary School in Lorton, Va., after 1 season as a graduate assistant at Oregon State in 2005.

He earned a degree in psychology from the UNLV in 2006 where he was a 3-year letterman as a quarterback (2002-04). Turner comes from a family with strong coaching ties as his father, Norx, is the Vikings Offensive Coordinator and uncle, Ron, is the Head Coach at Florida International University. Scott's cousin, Cam, serves as the Assistant Wide Receivers coach for the Carolina Panthers and spent 2 seasons as the Minnesota Vikings Assistant to the Head Coach from 2011-12.

Turner, his wife, Robyn, and son, Harrison, reside in Eden Prairie.

Player
2002-04 Nevada-Las Vegas // QB
Coach
2005 Oregon State // Graduate Assistant
2006-07 South County (VA) Secondary // Offensive Coord.
2008-09 Pittsburgh // Offensive Assistant
2010 Pittsburgh // WRs
2011-12 Carolina Panthers // Offensive Quality Control
2013 Cleveland Browns // WRs
2014 Minnesota Vikings // QBs

KIRBY WILSON



RUNNING BACKS COACHING EXPERIENCE: 28TH SEASON NFL EXPERIENCE: 18TH SEASON VIKINGS EXPERIENCE: 2ND SEASON

With 17 years of experience coaching RBs in the NFL, Kirby Wilson enters his 2nd season with the Minnesota Vikings. During his time in the NFL, Wilson has coached 5 RBs who rank in the top-30 for all-time career rushing yards (Emmitt Smith, Curtis Martin, Edgerrin James, Thomas Jones and Adrian Peterson).

With Adrian Peterson missing all but 1 game in 2014, Wilson had to rely on inexperienced RBs Matt Asiata and rookie 3rdrounder Jerick McKinnon. Asiata powered his way to 9 rushing TDs in 2014, tied for 3rd in the NFL, after having only 3 in his 1st 3 seasons in the League. On 2 separate occasions in 2014, Asiata tied the team record with 3 rushing TDs in a game (vs. Atlanta, 9/21 & vs. Washington, 11/2). McKinnon, who was an option QB at FCS Georgia Southern, had a productive rookie campaign transitioning to a full-time RB and rushing for 538 yards on 113 carries (4.8 avg.) in 11 games before missing the final 5 games of the season due to injury.

Wilson came to Minnesota from Pittsburgh where he served as the RBs coach for the past 7 seasons (2007-13). In 2013, he was in charge of leading rookie RB Le'Veon Bell, who missed the first 3 games of the season and still broke the Steelers rookie record for most yards from scrimmage (1,259). Bell finished with 860 rushing yards and 8 rushing TDs, 3rd-most among NFL rookie RBs in 2013.

In his time as an NFL assistant coach, Wilson has been a part of 3 teams that have participated in the Super Bowl, including 2 Super Bowl Champions (Tampa Bay, 2002; Pittsburgh, 2008). Teams that Wilson has coached have combined to win 5 Division titles and have appeared in the playoffs 7 times. He has coached 7 players that have rushed for over 1,000 yards in a season and 3 players that have earmed Pro Bowl honors.

During the 2009-2010 seasons, Wilson coached Rashard Mendenhall to back-to-back seasons eclipsing the 1,000-yard rushing mark. In 2010, Mendenhall finished 7th in the NFL with 1,273 yards.

In his first season with the Steelers, Wilson helped Willie Parker earn his 2nd-consecutive Pro Bowl selection. Parker led the NFL in rushing yards (1,316) through Week 16 before missing the final game of the season due to a leg injury. The Steelers finished the 2007 ranked 3rd in the NFL in rushing at 135.5 yards per game.

Prior to joining the Steelers, Wilson coached the RBs for

BACKS TO THE FRONT

During Kirby Wilson's NFL coaching career he has helped 6 different RBs break the 1,000-yard plateau a total of 7 times. He has mentored 3 players to Pro Bowl berths and been to the playoffs with 3 different franchises, highlighted by the 2002 Buccaneers and 2008 Steelers Super Bowl victories.

WILSON'S 1,000-YARD RUSHERS

PLAYER, TEAM, SEASON	YARDS
Curtis Martin, New England, 1997	1,160
Robert Edwards, New England, 1998	
Stephen Davis, Washington, 2000	1,318
Edgerrin James, Arizona, 2006	1,159
Willie Parker, Pittsburgh, 2007	1,316
Rashard Mendenhall, Pittsburgh, 2009	1,108
Rashard Mendenhall, Pittsburgh, 2010	1,273

WILSON'S PRO BOWLERS

PLAYER, TEAM	PRO BOWL
Stephen Davis, Washington	2000
Mike Alstott, Tampa Bay	2002
Willie Parker, Pittsburgh	2007

the Arizona Cardinals (2004-06) and Tampa Bay Buccaneers (2002-03). In 2004, Cardinals RB Edgerrin James finished 4th in the NFL in rushing yards with 1,548. James earned Pro Bowl honors following the 2004 and 2005 seasons. In his first season with the Buccaneers, Wilson led a trio of backs to collectively gain more than 1,400 yards en route to helping the Buccaneers to a Super Bowl XXXVII victory over the Oakland Raiders. Buccaneers FB Mike Alstott earned Pro Bowl honors following the 2002 season after rushing for 548 and 5 TDs.

Wilson spent the 2001 season in the collegiate ranks serving as the WRs coach under Pete Carroll at Southern California. The Trojans finished the regular season 6-5 and lost to Utah in the Las Vegas Bowl.

In his first two stints in the NFL spanning 4 seasons, Wilson coached a trio of 1,000-plus yard rushers (Stephen Davis, 2000; Robert Edwards, 1998; Curtis Martin, 1997). In 2000, Redskins FB Larry Centers led the team in receptions (80).

Wilson's first 9 years of coaching came at the collegiate level where he had stops at lowa State (1995-96), Wyoming (1993-94), Southern Illinois (1991-92), Los Angeles Southwest Community College (1989-90) and Pasadena Community College (1985). Under Wilson's guidance at lowa State, RB Troy Davis earned All-American honors after becoming the only player in NCAA history to have back-to-back seasons reaching the 2,000-yard rushing mark.

Wilson played collegiately as a RB and WR at Pasadena Community College (1979-80) and the University of Illinois (1981-82). He played 2 seasons in the Canadian Football League as a defensive back and kick returner for the Winnipeg Blue Bombers (1983) and Toronto Argonauts (1984).

In 1989, he earned his degree from Eastern Illinois before returning to the sidelines as a coach.

Born in Los Angeles, Calif., Wilson attended Dorsey High School where he was on the football and track teams. Wilson has 5 children: Kris, Michael, Tyler, Malia and Savanna.

Player 1979-80...... Pasadena Community College // RB/WR 1981-82...... Illinois // RB/WR 1983..... Winnipeg Blue Bombers // DB/KR 1984...... Toronto Argonauts // DB/KR

WILSON'S BACKGROUND

1504Toronto Argonauts // DD/KK
Coach
1985 Pasadena Community College // WRs
1986-90 Los Angeles SW Community College // QBs/WRs
1991 Southern Illinois // LBs
1992 Southern Illinois // Passing Game Coordinator
1993-94 Wyoming // Secondary
1995-96 Iowa State // RBs
1997-99 New England Patriots // RBs
2000 Washington Redskins // RBs
2001 Southern California // WRs
2002-03 Tampa Bay Buccaneers // RBs
2004-06 Arizona Cardinals // RBs
2007-13 Pittsburgh Steelers // RBs
2014 Minnesota Vikings // RBs

EXECUTIVES

COACHES

PLAYOFF RECORDS

HISTORY

ADAM ZIMMER

LINEBACKERS COACHING EXPERIENCE: 10TH SEASON NFL EXPERIENCE: 10TH SEASON VIKINGS EXPERIENCE: 2ND SEASON

Adam Zimmer enters his 2nd season as the Vikings linebacker coach in 2015. Zimmer vill have a good mixture of youth and experience with a linebacker corps featuring 10-year veteran Chad Greenway and 2nd-year LB Anthony Barr.

During his initial season with the Vikings, Zimmer helped Barr, who was the 9th overall selection in the 2014 NFL Draft, splash onto the scene leading the Vikings in tackles through the first 12 games before missing the final 4 games of the season due to injury. Barr, who is relatively new to the position having played FB for 2 years in college before switching to LB, immediately contributed starting every game he played in recording 99 tackles, 4.0 sacks, 2 forced fumbles and 3 passes defensed. Barr's 99 tackles ranks as the 5th most in team history among rookies. The UCLA product was named NFC Defensive Player of the Week in Week 8 after recording 8 tackles, 1.0 sack, 1 pass defensed and stripped, recovered and returned a fumble 27 yards on the first play of OT for a game winning TD at Tampa Bay (10/26/14).

In his 1st season as a NFL position coach, Zimmer saw contributions across the board. Veterans Greenway and Jasper Brinkley started 12 and 11 games, respectively, and helped solidify an otherwise inexperienced group. Greenway totaled 115 tackles while Brinkley corralled 85. 2nd-year LB Gerald Hodges saw the first significant playing time of his young career starting 7 games and amassing 73 tackles. Hodges scored the fastest defensive TD in team history by intercepting Geno Smith of the Jets and returning 27 yards for a TD 12 seconds throughout the year, made his lone start in the season finale and performed well leading the Vikings in tackles with 14 in a defensive effort that held the Bears to 9 points.

Before joining the Vikings Zimmer spent the 2013 season with the Bengals and has previously worked with New Orleans (2006-09) and Kansas City (2010-12).

In his lone season with the Bengals, Zimmer, who served as the assistant DBs Coach, helped lead one of the top secondaries in the NFL. Despite facing the 5th-most passing attempts in the NFL, the Bengals allowed the 4th fewest passing yards. The

SUPER MEN

The 2015 Vikings have several players and coaches who have been on the NFL's biggest stage- the Super Bowl. Adam Zimmer helped New Orleans claim the Super Bowl XLIV title with a win over Indianapolis following the 2009 season. Zimmer and his father, Head Coach Mike Zimmer, are the rare family with a pair of Lombardi Trophies. There are 6 members of the Vikings coaching staff who have played in the big game, including 5 that have won the game as a coach. Offesnive line coaches Jeff Davidson and Hank Fraley were on opposite sidelines of Super Bowl XXXIX.

VIKINGS WITH SUPER BOWL EXPERIENCE PARTICIPANT, TEAM

SUPER BOWL

Mike Zimmer, Dallas (coach).....XX vs. Pittsburgh Norv Turner, Dallas (coach). XXVII vs. Buffalo, XXVIII vs. Buffalo Kirby Wilson, Tampa Bay (coach).....XXVII vs. Oakland; Pittsburgh (coach).....XLIII vs. Arizona; XLV vs. Green Bay Jeff Davidson, New England (coach).....XXVVI vs. St. Louis,XXVIII vs. Carolina, XXXIX vs. Philadelphia Hank Fraley, Philadelphia (player)....XXXIX vs. New England Adam Zimmer, New Orleans (coach).....LIV vs. Indianapolis

Adam Zimmer, New Orleans (coach).....XLIV vs. Indianapolis Mike Wallace, Pittsburgh (player)......XLV vs. Green Bay Linval Joseph, NY Giants (player)XLV vs. New England Justin Trattou, NY Giants (player)XLVI vs. New England 5.9 yards per passing attempt the Bengals defense allowed was the 2nd-best in the NFL, trailing only Seattle. There were seven different Bengals defensive backs who recorded an interception and the group finished with 14 total, which was more than 11 teams had total. The Bengals tied for 5th in the NFL with 20 INTs during the 2013 season.

A coach for 4 playoff teams in his 9 seasons in the NFL, including the Bengals in 2013, Zimmer was also a member of the New Orleans Saints coaching staff in 2009 when they defeated Indianapolis 31-17 in Super Bowl XLIV. Prior to joining the Vikings, all 3 teams he has been with have won a Division title, combining for 4 total.

Prior to joining the Bengals, Zimmer served as Defensive Assistant/Assistant LBs Coach for the Chiefs for 3 seasons. In 2012, his final season in Kansas City, Zimmer coached Tamba Hali, Justin Houston and Derrick Johnson to spots in the Pro Bowl. It marked the 1st time in Chiefs history that 3 LBs were named to the Pro Bowl in the same season. Houston finished the season 5th amongst NFL linebackers with 10.0 sacks. Hali and Johnson both earned Pro Bowl honors in 2011, the 1st time the Chiefs had sent multiple linebackers to the Pro Bowl since 1972.

In Zimmer's 1st season with Kansas City, the Chiefs won the AFC West title with a 10-6 record. Hali had with one of the best seasons by a LB in Chiefs history, finishing with the 2nd-most sacks by a LB in franchise history (14.5). The Chiefs run defense improved in 2010, allowing 46.2 fewer rushing yards per game than they did in 2009, moving up from 31st in the NFL in 2009 to 14th in 2010.

Zimmer spent 4 seasons with the New Orleans Saints and added duties as the Assistant LBs Coach in 2009. During their championship season in 2009, the Saints defense had the 2ndmost takeaways in the NFL (39) and Jonathan Vilma earned Pro Bowh honors.

The Saints won the NFC South and advanced to the NFC Championship Game against Chicago in 2006, Zimmer's 1st in the NFL. The 2006 season saw the Saints improve in both offensive yards allowed and offensive points allowed. The Saints gave up 51 less points and improved from 27th to 13th in the NFL in scoring defense. The Saints defense gave up 5 less yards per game and finished 11th in the NFL in yards allowed.

Zimmer was a Safety for Trinity University in San Antonio, Texas, from 2002-05 and graduated school in 2006. Zimmer is the son of Vikings Head Coach Mike Zimmer and 2014 marks the 2nd season the father and son have worked together. Adam (1/13/84) was born in Ogden, Utah while his father served as an assistant coach at Weber State University.

ZIMMER'S BACKGROUND Player 2002-05 Trinity Universit



EVAN MARCUS

HEAD STRENGTH AND CONDITIONING COACHING EXPERIENCE: 25TH SEASON NFL EXPERIENCE: 9TH SEASON VIKINGS EXPERIENCE: 2ND SEASON

Evan Marcus enters his 2nd season as Head Strength and Conditioning coach of the Vikings, working for his 4th NFL franchise. Marcus enters his 9th NFL season this fall and has been in the field for 25 seasons. lettered 3 times as an OL with the Bombers and was a starter on the NCAA Division III national championship team in 1988.

A native of Union, NJ, Marcus attended Caldwell High School. He earned his master's degree at Arizona State in 1992. Marcus and wife, Lori, have a son, Jake, and daughter, Anna.

During his NFL career, Marcus has been a part of 2 Division Champions- New Orleans in 2000 and Miami in 2008. The 2000 Saints won their NFC Wild Card playoff game over St. Louis at the Superdome to give the franchise their 1st playoff win in the 34-year history of the club before advancing to the NFC Divisional Round against Minnesota. The NFC West title for the Saints was their 1st since 1991 and marked the 1st winning season for the club in 8 years. The 2008 Dolphins went 11-5 to win the AFC East, completing one of the great turnarounds in NFL history after going 1-15 the previous season. The 10-win improvement tied the biggest single-season jump in NFL history. The AFC East championship was the Dolphins' 1st Division title since 2000.

Marcus oversaw strength and conditioning efforts at Virginia from 2011-13 as Director of Football Training and Player Development for the Cavaliers, marking his second stint in Charlottesville, the first coming as Head Strength Coach from 2003-06. Combined with his leadership at UVA, Marcus was head strength coach for the Miami Dolphins from 2008-10 and in 2007 with Atlanta, where he worked with Mike Zimmer.

A 1990 graduate of Ithaca College, Marcus earned his bachelor's degree in exercise science. As a student-athlete he MARCUS' BACKGROUND

Player

1986-89..... Ithaca // OL

Coach

1991-92 Arizona State // Asst. Strength and C	onditionining
1993 Rutgers // Asst. Strength and Cond	ditioning
1994 Maryland // Asst. Strength and Co	nditioning
1995-97 Texas // Asst. Strength and Condit	ioning
1998-99 Louisville // Asst. Strength and Co	nditioning
2000-02 New Orleans Saints // Asst. Strengt	ch and Cond.
2003-06 Virginia // Head Strength and Cond	litioning
2007 Atlanta Falcons // Head Strength and	Conditioning
2008-10 Miami Dolphins // Head Strength and	Conditioning
2011-13 Virginia // Dir. of FB Training and Player	Development
2014 Minnesota Vikings // Head Strength and	Conditioning



JEFF HURD

ASSISTANT STRENGTH AND CONDITIONING COACHING EXPERIENCE: 31ST SEASON NFL EXPERIENCE: 20TH SEASON VIKINGS EXPERIENCE: 2ND SEASON

Jeff Hurd brings two decades of NFL experience to the Vikings in 2014 and will be working with Evan Marcus to lead the club's strength and conditioning programs.

Hurd most recently served as Head Strength and Conditioning coach for the San Diego Chargers from 2007-12, working under current Vikings Offensive Coordinator Norv Turner. His experience at the NFL level also includes 9 seasons with Kansas City (1998-2006) and starting at the ground level of the expansion Jacksonville Jaguars from 1995-97.

In Hurd's past 8 NFL seasons with San Diego and Kansas City he has helped teams go. 500 or better 7 times, advance to the playoffs 4 times and win 3 division titles. He has worked with 7 playoff teams during his career and been with clubs that advanced to the AFC Championship Game 2 times- Jacksonville in 1996 and San Diego in 2007.

Hurd got his first taste of coaching at his alma mater, Fort Hays State, where he served as a graduate assistant after playing baseball at the school. He earned his bachelor's and master's degrees in physical education from Fort Hays before embarking on a career in collegiate strength and conditioning coaching before landing an internship with the Chiefs in 1992. Hurd and his wife, Kathy, have sons Eric and Austin and a daughter, Audra.

HURD'S BACKGROUND Player Player Playter 1981-82......Imperial Valley Junior College // baseball 1983-84......Fort Hays State // baseball Coach 1984-84......Port Hays State // Graduate Assistant 1985-86.....Delta State // Strength and Conditioning 1987-92.....Western Michigan // Strength and Conditioning 1992-93.....Kansas City Chiefs // Strength and Conditioning 1995-97.....Jacksonville Jaguars // Strength and Conditioning 1998-06....Kansas City Chiefs // Strength and Conditioning 2007-12.....San Diego Chargers // Head Strength and Conditioning

2014-..... Minnesota Vikings // Asst. Strength and Conditioning

(ICKOFF

EXECUTIVES

COACHES

HISTORY

EXTRA POINTS

CHAZ MAHLE

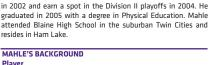
ASSISTANT STRENGTH AND CONDITIONING COACHING EXPERIENCE: 10TH SEASON NFL EXPERIENCE: 7TH SEASON VIKINGS EXPERIENCE: 5TH SEASON

Heading into the 2015 season, Mahle will be responsible for managing player workout programs during the offseason strength and conditioning program and throughout the season.

In between stints interning with the Vikings, Mahle worked closely with the Stanford football program that capped the season with a Rose Bowl victory in 2012. As a sports performance assistant, Mahle worked with Stanford's athletic training staff to administer rehab protocols in addition to managing individual player workouts as part of the in-season training program.

Mahle had his first stint with the Vikings during the 2010-11 seasons following a graduate assistantship at Bowling Green. As a part-time assistant with the Jacksonville Jaguars from 2006-07, Mahle received his first NFL experience. Mahle worked with the 2007 club that earned a Wild Card playoff berth following an 11-5 record in the regular season.

As a member of the St. Cloud State football team from 2001-



04. Mahle helped the Huskies win the North Central Conference

Flayer
2001-04 St. Cloud State // Cornerback
Coach
2006-07 Jacksonville Jaguars // Part-Time Assistant
2008-10 Bowling Green // Graduate Assistant
2010-11 Minnesota Vikings // Strength and Conditioning Asst.
2012 Stanford // Sports Performance Assistant
2013-14 Minnesota Vikings // Strength and Conditioning Asst.
2015 Minnesota Vikings // Asst. Strength and Conditioning



ERIC SUGARMAN

DIRECTOR OF SPORTS MEDICINE/HEAD ATHLETIC TRAINER NFL EXPERIENCE: 19TH SEASON VIKINGS EXPERIENCE: 10TH SEASON

Eric Sugarman enters his 19th NFL season in 2015 and his 10th with the Vikings as the Director of Sports Medicine/Head Athletic Trainer. Sugarman has been part of 6 Division championship teams since 2000 and 8 playoff-bound teams.

During his tenure with the Vikings, Sugarman and his staff have been instrumental in helping several players return from severe injury by creating or enhancing rehabilitation protocols. During the 2012 offseason, Sugarman and his staff worked with RB Adrian Peterson on his remarkable comeback from a severe knee injury in late December 2011. Peterson returned to action for the 2012 season opener and went on to exceed all outside expectations by rushing for 2,097 yards, the 2nd-best season in NFL history, and earning NFL Most Valuable Player and Offensive Player of the Year honors in the NFL along with 1st-Team All-Pro and Pro Bowl recognition.

Sugarman's staff has also overseen the rehabs of LBs Chad Greenway, Heath Farwell and E.J. Henderson, who each suffered season-ending injuries in their careers but returned to earn Pro Bowl berths.

With the Vikings, Sugarman supervises the evaluation and care of all injuries sustained. He and his staff implement and maintain proactive treatment and rehabilitation programs. Sugarman also oversees the Vikings nutrition program where he works closely with the team chef and nutritionist.

The Vikings athletic training staff has broad-based experience in athletic training and have trained under some of the most respected professionals in their field. The staff prides themselves on being proactive while using the most current concepts, modalities and principles. The entire athletic training staff are Performance Enhancement and Corrective Exercise Specialists credentialed through the National Academy of Sports Medicine. The Vikings staff has been trained in the Advanced Graston technique, a patented form of instrument assisted soft tissue mobilization that works to effectively break down scar tissue and fascial restrictions. The staff has also attended a course in myofascial release techniques. Sugarman has worked closely in the past with the Nike SSP team. He added a sensory station in the athletic training room bringing many new vision training concepts to the Vikings team. Sugarman also has a strong working relationship with Starkey Hearing of Eden Prairie, allowing him to bring stateof-the-art hearing enhancement and ear protection to the team and staff.

Sugarman spent the 1997-99 seasons with the Chicago Bears and the 2000-05 campaigns with Philadelphia. Sugarman got his first taste of the NFL as a summer intern for the Bears' athletic training staff from 1993-95.

Sugarman earned his bachelor's degree in health and physical education with an emphasis in athletic training from West Chester University and went on to earn his master's degree in sports management at the University of Richmond. During his tenure at Richmond, Sugarman served as the graduate assistant athletic trainer for the Spiders' baseball squad. In 1994-95 Sugarman served as assistant athletic trainer at West Chester and worked as an instructor at the school. In 1996 Sugarman served as an athletic trainer in the Chicago Cubs organization.

Sugarman joined the Bears as an assistant trainer from 1997-99 before moving to the Eagles in a similar role in 2000. The Eagles were noted for progressive rehab programs. That athletic training staff played an integral part in helping Terrell Owens' return from ankle surgery during the regular season in time for Super Bowl XXXIX.

Sugarman is an active member of the Professional Football Athletic Trainers Society, where he serves as the Chairman of the PFATS Member Enhancement Committee. He currently sits on the Advisory Board of Orthology and is a member of the Twin Cities Dunkers Club. Sugarman is also an American Heart Association Basic Life Support, AED and First Aid certified instructor. In 2003 he received the PFATS' "Big Heart" award for saving the life of a fellow Eagles employee by performing CPR. In 2010, Sugarman and former Vikings Head Coach EXECUTIVES

STAFF

COACHES

PLAYERS

ROOKIES

Brad Childress were co-winners of the American Optometric Association's Eagle Award and in 2009 ESPN Magazine recognized him as the NFL's Most Irreplaceable Athletic Trainer. In 2011, Sugarman was inducted into the Halzleton, PA Area Sports Hall of Fame. In 2013, the Vikings staff was recognized with the Excellence in Aquatics Award by HydroWorx in honor of their progressive use of aquatic therapy.

In 2014, Sugarman helped to implement a program to provide certified athletic trainers for football players in 13 public Minneapolis and St. Paul high schools, servicing over 600 players for practices and games. The program, in partnership with Tria Orthopaedic Center and with funding help from the Vikings and the National Football League Foundation will help to ensure the safety and welfare of young players.

Sugarman and his wife, Heather, reside in Chanhassen, MN, with their sons, Jacob and Benjamin.

TOM HUNKELE

COORDINATOR OF REHABILITATION/ASSISTANT ATHLETIC TRAINER

Tom Hunkele enters his 10th season as an assistant on the Vikings' athletic training staff in 2015 and will enter this season in a new role as Coordinator of Rehabilitation/Assistant Athletic Trainer. Hunkele and Vikings Director of Sports Medicine/Head Athletic Trainer Eric Sugarman previously worked together for 6 seasons with the Philadelphia Eagles. Hunkele assists in the evaluation and care of all injuries sustained and helps implement proactive treatment and rehabilitation programs for the athletes.

During Hunkele's tenure with the Eagles from 2000-05 he worked with NovaCare Rehabilitation as a Staff Physical Therapist during the off-season and as an assistant with the team starting in the pre-season through the remainder of the schedule. While working with the Eagles, Hunkele was part of Rick Burkholder's highly-regarded staff and was exposed to some of the most progressive rehab programs and techniques at work in the NFL today.

Hunkele started in the athletic training field as a student at Duquesne where he assisted with the athletic training staff for football during his undergraduate days. During the 1997 season he was exposed to the NFL for the first time when he served as a season-long intern for the Pittsburgh Steelers as the team advanced to the AFC Championship to face eventual Super Bowl champs Denver.

Following his graduation in 1998 with a bachelor's degree in athletic training from Duquesne, Hunkle remained at the school to earn his master's in physical therapy. During graduate school he served as a graduate assistant from 1998-2000 where he worked as head athletic trainer for the men's soccer, ice hockey and men's and women's tennis teams along, with supervising student assistants. Hunkle is certified as a Performance Enhancement Specialist and Corrective Exercise Specialist by the National Academy of Sports Medicine. In 2013, the Vikings staff was recognized with the Excellence in Aquatics Award by HydroWorx in honor of their progressive use of aquatic therapy.

Hunkele, a native of Reading, PA, and graduate of Holy Name High School, is a member of the National Athletic Trainers' Association along with being a licensed physical therapist in Minnesota. Hunkele is married to Rachel and the couple resides in Eden Prairie with their daughters, Zara and Zoe.

ROB ROCHE

ASSISTANT ATHLETIC TRAINER

Rob Roche brings a diverse athletic training background in pro football and collegiate athletics to the Vikings as an assistant on Eric Sugarman's staff.

Roche enters his 10th season with the Vikings in 2015 and assists with the evaluation and care of all injuries sustained and helps implement proactive treatment and rehabilitation programs for the athletes. Roche was a season-long intern with the Philadelphia Eagles in 2000 and during 2003-05 training camps where he worked with Sugarman and Vikings assistant Tom Hunkele.

Before joining the Vikings, Roche spent 2001-06 working as an assistant athletic trainer at Swarthmore College where he provided medical coverage for the NCAA Division III program. Along with athletic training responsibilities, Roche was an Approved Clinical Instructor for athletic training students.

Roche earned his bachelor's degree in health and physical education with an emphasis in athletic training from West Chester University in 1998. During his undergraduate tenure he served an internship in athletic training at the school working with the football team. Following his graduation, Roche moved to the University of Illinois to earn his master's degree in kinesiology where he served as a teaching assistant in the kinesiology department and was a graduate assistant in UI's Rehabilitation Education Services. He earned his MS degree in 2000.

During Roche's stint at Illinois he was first exposed to the NFL when he was a training camp intern for the Chicago Bears in 1998 and 1999. His experience in pro football continued in 2000 when he was an assistant with the Frankfurt Galaxy in NFL Europe and in 2001 with the World Bowl IX champion Berlin Thunder. Continuing his education through experience, Roche volunteered for two weeks in summer 2003 with the U.S. Olympic Committee in Chula Vista, CA.

Roche is a member of the National Athletic Trainers' Association and the USOC Sports Medicine Society, has served on the Executive Board of the Pennsylvania Athletic Trainers' Society, is certified as a Performance Enhancement Specialist and Corrective Exercise Specialist by the National Academy of Sports Medicine. In 2013, the Vikings staff was recognized with the Excellence in Aquatics Award by HydroWorx in honor of their progressive use of aquatic therapy.

Roche, a native of Tamaqua, PA and graduate of Marian Catholic High, is married to Melissa. The couple resides in Chaska, MN with their sons, Patrick and Cameron.

RECORDS

MATT DUHAMEL



ASSISTANT ATHLETIC TRAINER

Matt Duhamel is in his 3rd season with the Vikings staff as Assistant Athletic Trainer/Physical Therapist after serving as a seasonal Assistant Athletic Trainer for the club since 2010. In 2013, Duhamel joined the Vikings staff on a full-time basis.

Duhamel will assist on Eric Sugarman's staff with injury prevention, evaluation, treatment and rehabilitation and draw on his experience and training as a licensed physical therapist.

Duhamel worked during the off-season in the Twin Cities as an Outpatient Physical Therapist with NovaCare Rehabilitation from 2010-12 while assisting the Vikings in-season and has experience in the NFL prior to joining the Vikings. He spent the 2006 season with the New England Patriots and worked with the team during the off-seasons of 2005 and 2010 as an athletic training intern and physical therapy clinical student.

A member of the National Athletic Trainer's Association and the American Physical Therapy Association, Duhamel earned his undergraduate degree in athletic training at Northeastern University where he worked with the football and men's basketball teams. He went on to earn his doctorate of physical therapy from Boston University in 2010. Duhamel is certified by the American Board of Physical Therapy Specialties as a Sports Clinical Specialist.

A native of Lawrence, MA, Duhamel resides in Richfield, MN with his wife, Jamie.



ALBERT PADILLA

ASSISTANT ATHLETIC TRAINER

Albert Padilla begins his 3rd season with the Vikings staff as Assistant Athletic Trainer, working with the club in cooperation with NovaCare Rehabilitation. Padilla has a broad background in athletic training and rehabilitation that enhances the Vikings player care programs.

Padilla will assist Eric Sugarman's staff with injury prevention, evaluation, treatment and rehabilitation and draw on his experiences and training as a licensed athletic trainer.

Padilla works with the team year-round as an athletic trainer assisting the Vikings in all aspects of player care and has been with the Vikings since 2013. His prior experience in the NFL includes a training camp internship with the Vikings in 2011 as an athletic training student.

Padilla earned his undergraduate degree in athletic training at Temple University where he worked with football, men's basketball and men's lacrosse teams. He has a diverse background in college athletics while working as a graduate assistant athletic trainer at Temple University from 2012-2013. He went on to earn his master's degree in exercise science from California University of Pennsylvania in 2014. Padilla is a member of the National Athletic Trainers' Association, a member of lota Tau Alpha Athletic Training Honor Society, and a certified Corrective Exercise Specialist by the National Academy of Sports Medicine.

Padilla is a 15 year veteran of the United States Marine Corps, where he reached the rank of Captain. He served as a communications officer, providing support to logistics and combat operations during Operation Iraqi Freedom from 2007-2008.

Padilla is a native of Bronx, NY and a graduate of South Bronx High. Padilla resides in Eden Prairie, MN with his wife Maggie with their sons, Alexander and Samuel.



The Minnesota Vikings helped launch a first-of-its-kind program in 2014 to provide certified athletic training coverage to nearly 600 football players in 13 Minneapolis and St. Paul high schools. The Vikings, along with TRIA Orthopaedic Center and a grant from the NFL, helped ensure proper medical care for high school practices and games throughout the season.

EXTRA POINTS

SHELDON BURNS, M.D.



TEAM PHYSICIAN

Sheldon Burns returns in 2015 for his 31st season as a Vikings Team Physician. A doctor at Edina Family Physicians, Burns is a Board Certified Specialist in Family Practice, Emergency and Sports Medicine.

Burns is also the Medical Director for the Minnesota Timbervolves of the National Basketball Association, Medical Director for the Minnesota Lynx of the WNBA and the Minnesota Wild of the National Hockey League. He has served as team physician for seven United States Olympic or World Championship teams, most recently for USA Basketball's gold medal winning entry at the Goodwill Games in Brisbane, Australia, in September 2001. Burns worked as a USA Olympics team physician in the Athens games and served as tournament physician for the Minnesota State High School League. In 2014 he was honored as Family Physician of the Year by the Minnesota Association of Family Physicians.

Burns is a Clinical Professor at the University of Minnesota Medical School and is active in teaching sports medicine at the Minneapolis Sports Medicine Center and The Orthopedic Center. He was a deputy medical commissioner of the International Olympic Committee and has worked in six Olympic Games.

A native of Grand Meadow, MN, and raised in Nisswa, MN, Burns received his undergraduate degree from Hamline University in St. Paul and earned his medical degree in 1974 from the University of Minnesota Medical School.



DAVID OLSON, M.D.

TEAM PHYSICIAN

David Olson is in his 13th season as a Vikings Team Physician in 2015. A doctor at Broadway Family Physicians in Minneapolis, Olson is a Board Certified Specialist in Family Medicine and Sports Medicine.

Olson also works as a Team Physician with the University of Minnesota athletics where he works primarily with the men's basketball program. He volunteers his time covering Minneapolis Community and Technical College basketball, Roseville and Patrick Henry High Schools and Minnesota State High School League events. Olson is an Assistant Professor at the University of Minnesota's Family Medicine and Community Health Department where he is active teaching medical students, Residents and Sports Medicine Fellows. A native of Sioux Falls, SD and raised in North St. Paul, Olson received his undergraduate degree from Gustavus Adolphus College and medical degree at Minnesota. Olson and wife Renee reside in Roseville with children, Tyler, Autumn and Kobe.

VIKINGS WERE VISIONARY IN VISION PROTECTION

Long-time Vikings Equipment Manager Dennis Ryan has seen his fair share of changes in the NFL over his 38 years working with the team. He has also been on the cutting edge of some changes that have become commonplace in modern football. If necessity is the mother of invention, Ryan fathered his own invention to help former Vikings defensive lineman Mark Mullaney.

After suffering a poke to the eye in a 1984 game, Mullaney and Ryan came up with a solution to allow him back on the field and to play with confidence. Ryan formed a piece of plexiglass to fit into Mullaney's face mask and thus started a trend that would carry on to this day- the visor. Future Vikings would make the look standard, most famously future Hall of Famer Randall McDaniel.



KICKOFF

COACHES

RECORDS

CHRISTOPHER LARSON, M.D.



HEAD TEAM PHYSICIAN

Christopher Larson, the Vikings Head Team Physician, is a nationally and internationally renowned sports medicine fellowship-trained surgeon who specializes in ACL reconstruction, knee arthroscopy, hip arthroscopy, treatment of FAI, hip abductor and proximal hamstring repair, and chronic exertional compartment syndrome. He has performed over 3500 hip arthroscopies / FAI corrective procedures and regularly lectures nationally and internationally.

Larson is a Master Instructor for AANA, Co-chairman for the Academy of Orthopaedic Surgery Hip Preservation Course, Program Director for the MOSMI / Fairview Sports Medicine Fellowship, and has published over 90 articles regarding knee and hip sports medicine.

Larson has been a team physician for various sports teams including the NHL's Minnesota Wild and Vikings and regularly sees athletes from Major League Baseball, the NBA, NFL, NHL, and Professional Soccer. Larson has consistently been voted a Top Doctor by MpIs / St. Paul Magazine and has been recognized as a Top Orthopedic Surgeon by US News and World Report.

Larson and wife, Angie, have two children, Leo and Hannah.



CHRIS COETZEE, M.D.

TEAM PHYSICIAN

Chris Coetzee is a board-certified orthopedic surgeon who earned his medical degree from the University of Pretoria School of Medicine. Coetzee completed his orthopedic residency at the University of Stellenbosch, located in Cape Town, South Africa. He completed his trauma fellowship in Davos, Switzerland and a foot and ankle fellowship at the University of Washington and Harborview Medical Center in Seattle.

Coetzee sees patients at Minnesota Orthopedic Sports Medicine Institute (MOSMI) at Twin Cities Orthopedics in Edina. He serves as a fellowship faculty member for the MOSMI/ Fairview Orthopedic Sports Medicine Fellowship program. He serves as treasurer on the board for the American Orthopedic Foot and Ankle Society for 2014-16. Coetzee is active as an associate editor of the Foot and Ankle International Journal and also a member of the FAI Editorial Board as well as a reviewer to the Journal of Bone and Joint Surgery and several other orthopedic journals.

Coetzee and wife, Linda, have two sons, Antoine and Peter.



GREG LERVICK, M.D.

TEAM PHYSICIAN

Greg Lervick is a fellowship-trained orthopedic surgeon who specializes in shoulder and elbow injuries and conditions. He earned his medical degree at the University of Iowa, and completed his orthopedic residency at the University of Iowa Hospitals and Clinics. He completed a fellowship in shoulder and elbow surgery at Columbia-Presbyterian Hospital in New York, and received his subspecialty certification in Orthopedic Sports Medicine in 2007.

Lervick was the head team physician for Augsburg College in Minneapolis from 2007-2015. His areas of clinical expertise include a full range of shoulder and elbow procedures, including


2015 VIKINGS SPORTS MEDICINE STAFF

David Haase - Chiropractor Josh Sandell - Sports Medicine Specialist Jon Graves - Sports Medicine Specialist

VIKINGS TEAM GUIDE | 53

both open and arthroscopic techniques used to treat problems such as tendon and ligament injury, rotator cuff disease, joint instability, and arthritis. He has lectured on numerous shoulder and elbow topics locally, nationally, and internationally, and is consultant reviewer to several subspecialty orthopedic journals.

Lervick is a fellowship faculty member for the MOSMI/ Fairview Orthopedic Sports Medicine Fellowship program, and sees patients at Twin Cities Orthopedics in Edina. He and his wife Katie have two children, Bjorn and Anna.





GEORGE PATON



ASSISTANT GENERAL MANAGER

George Paton enters his 9th season with the Vikings in 2015, serving as the club's Assistant General Manager and working closely with General Manager Rick Spielman to oversee personnel decisions for the team.

The duo have a long professional history together, having worked on the personnel staffs in Chicago and Miami before joining forces again in Minnesota.

From 2012-14 the Vikings were creative in gaining draft choice that allowed them to select 7 players in the 1st round and form the young foundation for the future of the team.

In 2014, the Vikings drafted LB Anthony Barr (#9) and QB Teddy Bridgewater (#32) and both made immediate impacts. Bridgewater earned Pepsi Rookie of the Year honors by fan voting and was named to the All-Rookie team. Barr started 12 games before being sidelined by injury and finished 4th on the team in tackles.

The 2012 Vikings benefitted from an influx of young talent and spurred the squad to a Vikings-record 7-win improvement over the previous season, finishing 10-6 and earning a Wild Card playoff berth. The Vikings landed 3 draft picks on the All-Rookie team- Matt Kalil, Harrison Smith, Blair Walsh- and a pair of rookies- Kalil and Walsh-garnered Pro Bowl honors.

The Vikings roster development through free agency, trades and the draft built the foundation for the back-to-back NFC North Champions in 2008 and 2009. The Vikings tied a team record with 10 players earning Pro Bowl berths in 2009, 5 were acquired by the draft, 4 by free agency and 1 via trade.

The 2009 team tied the 2nd-most wins in franchise history

with a 12-4 mark in the regular season and advanced to the NFC Championship game for the first time since 2000. The Vikings 22 wins over the 2008 and 2009 seasons leads the NFC over that span and ranks 2nd in the NFL.

Paton's primary focus is coordinate scouting and personnel functions within the Vikings Pro Scouting Department and lend his expertise to the College Scouting Department as they prepare for the annual NFL Draft.

Paton spent 6 seasons (2001-06) with the Miami Dolphins as Director of Pro Personnel. Paton began his NFL career in the college and pro scouting departments of the Chicago Bears, rising to the position of Assistant Director of Pro Personnel in 2000.

A 4-year letter winner as a DB at UCLA from 1988-91, Paton was a part of a pair of Bruin bowl teams. He earned a bachelor's degree in history and went on to play in professional football leagues in Italy and Austria.

Paton (pronounced Payton) and wife, Barbara, have a daughter, Bella, and son, Beau.

		BUIL	DING THRO	UGH THE DRA	FT		
PRO BOWLERS D	RAFTED BY	THE VIKINGS		#Terry Allen	1990/9	Clemson	1996
Player	Year/Rd.	School	Pro Bowl	Todd Scott	1991/6	Southwest Louisi	ana 1992
Tommy Mason	1961/1	Tulane	1962-64	Ed McDaniel	1992/5	Clemson	1998
Rip Hawkins	1961/2	North Carolina	1963	#Brad Johnson	1992/9	Florida State	1999, 2002
#Fran Tarkenton	1961/3	Georgia	1964-65, '67-70,	Robert Smith	1993/1	Ohio State	1998, '00
			'75-77	Todd Steussie	1994/1	California	1997-98
#Bobby Bell	1962/2	Minnesota	1971-73	Korey Stringer	1995/1	Ohio State	2000
Carl Eller	1964/1	Minnesota	1968-71, '73-74	Randy Moss	1998/1	Marshall	1998-00, '02-03
Milt Sunde	1964/20	Minnesota	1966	Matt Birk	1998/6	Harvard 2000-	01, '03-04, '06-07
Dave Osborn	1965/13	North Dakota	1970	Daunte Culpepper	1999/1	Central Florida	2000, '03-04
Gene Washington	1967/1	Michigan State	1969-70	Michael Bennett	2001/1	Wisconsin	2002
Alan Page	1967/1	Notre Dame	1968-76	Bryant McKinnie	2002/1	Miami	2009
Bob Grim	1967/2	Oregon State	1971	Kevin Williams	2003/1	Oklahoma State	2004, '06-10
Bobby Bryant	1967/7	South Carolina	1975	E.J. Henderson	2003/2	Maryland	2010
Ron Yary	1968/1	USC	1971-77	Chad Greenway	2006/1	lowa	2011, '12
#Ed White	1969/2	California	1975-78, '80	Adrian Peterson	2007/1	Oklahoma	2007-10, '12-13
Jeff Siemon	1972/1	Stanford	1973, '75-77	Sidney Rice	2007/2	South Carolina	2009
Chuck Foreman	1973/1	Miami	1973-77	Percy Harvin	2009/1	Florida	2009
Matt Blair	1974/2	Iowa State	1977-82	Kyle Rudolph	2011/2	Notre Dame	2012
Sammy White	1976/2	Grambling	1976-77	Matt Kalil	2012/1	USC	2012
Tommy Kramer	1977/1	Rice	1986	Blair Walsh	2012/6	Georgia	2012
Scott Studwell	1977/9	Illinois	1987-88	Cordarrelle Patterson	2013/1	Tennessee	2013
Joe Senser	1979/6	West Chester Stat					
Wade Wilson	1981/8	East Texas State	1988	# Fran Tarkentor			
Steve Jordan	1982/7	Brown	1986-91	1967-70; Bobby Be		·	5
Joey Browner	1983/1	USC	1985-90	Pro Bowl appeara			· ·
Carl Lee	1983/7	Marshall	1988-90	White played in t			
Keith Millard	1984/1	Washington State		Diego Chargers; C			
#Chris Doleman	1985/1	Pittsburgh	1987-90,'92-93,	with the Atlanta F			
			'95, '97	Francisco 49ers, T	<i>,</i> ,	,	
Henry Thomas	1987/3	Louisiana State	1991-92	Washington, Brad	, ,	'	Pro Bowl with
Randall McDaniel	1988/1	Arizona State	1989-99	the Washington a	nd 2002 wit	h Tampa Bay.	

EXTRA POINTS

DACHES

RECORDS

PLAYOFF RECORDS

RYAN MONNENS



DIRECTOR OF PRO SCOUTING

Ryan Monnens begins his 14th season in the Vikings scouting department in 2015 and his 3rd season as the Director of Pro Scouting. Monnens oversees the Vikings pro scouting efforts and is responsible for scouting NFL players, advance scouting of opponents, assisting with the pro scouting database and scouting other professional leagues.

Monnens spent 8 seasons as a pro scout after spending 3 seasons as a pro personnel assistant. He joined the Vikings as an intern in 1998 and spent the following 3 seasons in public relations with the club.

Monnens played WR at St. John's University in Collegeville, MN (1995-97) under legendary coach John Gagliardi, the all-time winningest coach in college football history. During his tenure at St. John's, the Johnnies won the Minnesota Intercollegiate Athletic Conference title in 1995 and '96, advanced to the NCAA playoffs, and posted a 25-6-1 record.

A Minnesota native, Monnens grew up in Richmond and attended Rocori High School. Monnens earned his bachelor's degree from St. John's in 1998. Monnens resides in Excelsior with his wife, Krissy, and their daughter, Olivia.



JAMAAL STEPHENSON

DIRECTOR OF COLLEGE SCOUTING

Jamaal Stephenson enters his 14th season with the Vikings in 2015 and and enters his 2nd season leading the club's college scouting operations. In Stephenson's tenure, 13 Vikings rookies have earned All-Rookie accolades and 2, Adrian Peterson and Percy Harvin, have been named NFL Offensive Rookie of the Year. In 2014 Teddy Bridgewater earned Pepsi NFL Rookie of the Year in fan voting. Since 2007, the Vikings have sent 5 rookie players to the Pro Bowl in their debut seasons- Cordarrelle Patterson (2013), Matt Kalii (2012) Blair Walsh (2012), Percy Harvin (2009) and Adrian Peterson (2007)

In 2009, Stephenson was promoted to Assistant Director of College Scouting after originally joining the club in 2002 as a college scout. Stephenson has worked closely with former college director Scott Studwell since joining the Vikings and took over the college department for the 2014 season.

Stephenson was recognized by the Fritz Pollard Alliance with the NFC Scout of the Year award for the 2012 season, presented during the 2013 Scouting Combine in Indianapolis.

Stephenson joined the Vikings in 2002 after spending 2 years with the Houston Texans. In May of 2000, he was hired as College Administrator for the Texans. During his time in Houston, he was in charge of scouting areas of Texas, Oklahoma and Louisiana.

Prior to joining the Texans, Stephenson spent one year as a scouting assistant for the Washington Redskins. His duties included evaluations and producing scouting reports. In the spring of 1998, Stephenson coached defensive backs as a graduate assistant at UMass.

Stephenson is a native of Goldsboro, NC. He was a 2-time All-lvy League honoree at Brown as a DB, and was also awarded the team's "Unsung Hero" Award. He earned his bachelor's in organizational behavior management in 1997, and his master's in sport management from Massachusetts in 1999. In 2003, Stephenson was selected to Brown's All-Decade Football Team for the 1990's. He was honored as part of the 125-year anniversary celebration of football at Brown University.

Stephenson and his wife, Emily, have sons, Noah and Julian, and a daughter, Gabrielle.

DEFENSIVE BACKS TO THE FRONT

The Vikings have drafted 5 defensive backs in the 1st round of the draft in team history, 3 of those 5 have come in the past 4 seasons and all 3 will be key components to the 2015 Vikings. The Vikings DBs in 2015 are also joined by former 1st-round draft pick Terrance Newman, the #5 overall selection in 2003 by the Dallas Cowboys when Vikings Head Coach Mike Zimmer was with the Cowboys.

In 2015, CB Trae Waynes became the highest-drafted DB in Vikings history, taken with the #11 overall pick.

VIKINGS 1ST ROUND DEFENSIVE BACKS

PLAYER	SELECTION
Joey Browner, S. USC	#19, 1983
DeWayne Washington, CB, North Carolina State	#18, 1994
Harrison Smith, S, Notre Dame	#29, 2012
Xavier Rhodes, CB, Florida State	#25, 2013
Trae Wayne, CB, Michigan State	#11, 2015

(ICKOFF

EXTRA POINTS

SCOTT STUDWELL

COLLEGE SCOUT/REGIONAL

A key part of the Vikings for 39 seasons in different capacities, Scott Studwell enters the 2015 season working with the Vikings college scouting efforts as a regional scout after serving from 2002-13 as Director of College Scouting.

Studwell is in his 5th decade with the team and is one of the most enduring figures in Vikings history. He enters his 23rd year in the team's Player Personnel department in 2014. Studwell retired from his 14-year playing career after the 1990 season (1977-1990) and spent a year as the Vikings Assistant to the President/Player Relations in 1991 before being named the Player Personnel Coordinator from 1992-2001 and named Director of College Scouting in 2002.

Studwell's place in team history was immortalized in 2009 when he was inducted into the Vikings Ring of Honor. A member of the Vikings' 25th, 40th and 50th Anniversary All-Time Teams, Studwell holds team records for tackles in a career (1,981), season (230 in '81) and game (24 vs. Detroit in '85), as well as solo tackles in a career (1,308). No other player in Vikings history has over 1,500 career tackles. According to team media guides Studwell has more tackles with one organization than any other player in NFL history. In addition, Studwell is one of only five Minnesota players to participate in over 200 games during his career. He also played in 12 playoffs contests, including NFC Championship Games following the '77 and '87 seasons. In '87 and '88 Studwell was voted to the Pro Bowl. In '89 he was named 2nd-team All-NFC by United Press International. He also was Minnesota's recipient of the Ed Block Memorial Courage Award in '87. After earning the starting MLB job in '80, Studwell led the Vikings in tackles the next 6 seasons. He also was the team's leading tackler in

'88 and '89. Studwell, who tied for the team lead in fumbles recovered three times ('82, '86, '88), finished his NFL career with 15 FRs and 11 INTs.

Drafted by Minnesota in the 9th round from Illinois in '77, Studwell finished his collegiate career as the school's second all-time tackler (342) behind Dick Butkus (374). In '76 Studwell recorded 177 tackles to surpass Illinois' season record, formerly held by Butkus. As a senior Studwell recorded 23 tackles against Purdue to tie the school's single-game record.

In '90 Studwell was named to Illinois' All-Century Team, joining Butkus and Ray Nitschke as the linebackers on that squad. Studwell earned 2nd-team All-America and 1st-team All-Big Ten honors in '76, and 2nd-team All-Conference mention in '75. Studwell also was the team's co-captain and co-MVP in '76, when he played in the Hula Bowl, East-West Shrine Game and Japan Bowl.

A native of Evansville, IN (8/27/54), John Scott Studwell starred at Evansville High School. In 2001 Studwell was elected into the Indiana Football Hall of Fame. He majored in commerce at Illinois. During his playing career, he sat on the Board of Directors of the Boys and Girls Clubs of Minneapolis. Scott and wife Jenny have two daughters, Jessie and Samantha, and a son Jack along with grandchildren Penny and J.J.

ROOKIES IN A RUSH

The Vikings 2012 draft class make an immediate impact on the club, helping the team go 10-6 and earn an NFC Wild Card playoff berth. The class was highlighted by 3 members earning spots on the Pro Football Weekly/Pro Football Writers of America All-Rookie team. There are 9 current Vikings who have been named to the All-Rookie team and the 3 members in 2012 that were honored matched the team-high, set in 1994.

VIKINGS PFW/PFWA ALL-ROOKIE HONOREES

VINITED IT TO/TT TO/TEE INC	
SEASON	PLAYER
2014	QB Teddy Bridgewater
2013	KR Cordarrelle Patterson
2012	T Matt Kalil
2012	S Harrison Smith
2012	K Blair Walsh
2011	TE Kyle Rudolph
2009	WR/KR Percy Harvin
2009	T Phil Loadholt
2007	RB Adrian Peterson
2007	DE Brian Robison
2005	P Chris Kluwe
2003	DT Kevin Williams
2003	RB Onterrio Smith
2003	P Eddie Johnson
2000	DT Chris Hovan
1998	WR Randy Moss

1995	S Orlando Thomas
1994	T Todd Steussie
1994	CB Dewayne Washington
1994	TE Andrew Jordan
1988	G Randall McDaniel
1984	RB Alfred Anderson
1976	WR Sammy White
1974	LB Matt Blair
1973	
1972	Jeff Siemon
	,

PLAYOFF RECORDS

RECORDS

EXTRA POINTS

FRANK ACEVEDO



COLLEGE SCOUT/AREA

A veteran evaluator with a track record of success, Frank Acevedo enters his 14th season with the Vikings in 2015 and his 21st season in the NFL. Acevedo joined the Vikings after 7 seasons with the Kansas City Chiefs' personnel department and serves the Vikings as a College Scout/Area with coverage of the Midwest and Central Regions.

Acevedo spent 5 seasons as Kansas City's area scout covering the Big 12 region. Prior to being an area scout with the Chiefs he was an assistant in the club's personnel department.

Before joining the Chiefs personnel department, Acevedo was RBs coach at Missouri Western in 1994 and '95. Acevedo was an assistant coach at San Francisco State, from 1985-89.

Acevedo played DB for two seasons at San Francisco State after transferring from Palomar Junior College. He was a team captain at SFSU as a senior and also earned All-Northern California Athletic Conference honors.

Born in Escondido, CA, Acevedo attended San Pasqual High School and went on to earn his bachelor's degree in physical education from SFSU. He and his wife, Phoebe, have a daughter Estella and a son, Antonio.



REED BURCKHARDT

COLLEGE SCOUT/AREA

Reed Burckhardt covers the Northeast Region of the country as a College Scout/Area for the Vikings after spending 2 seasons as the club's Blesto Scout. Over the past few seasons, Burckhardt has gained experience within the franchise in several areas.

Burckhardt began with the Vikings as an intern in the operations department in 2009, interned with the Vikings scouting department in 2010 and grew into a full-time role with the team. His background in football included his tenure as a 3-year letterwinner as a backup QB at South Dakota State as the team transitioned from a Division II squad to Division I FCS (Division I-AA). The Jackrabbits capped their transition by winning the 2007 Great West Football Conference title. Following his playing career at SDSU, Burckhardt worked with the football staff in a part-time role with recruiting and assisted coaching the linebackers. He graduated in 2008 with a degree in business.

A native Minnesotan, Burckhardt attended Russell-Tyler-Ruthton High School in rural Southwestern Minnesota where he was a football and basketball standout. Burckhardt is single and resides in Minneapolis.



TERRANCE GRAY

COLLEGE SCOUT/AREA

Terrance Gray returns to the Vikings in 2015 for his 10th season as a College Scout/Area. In his role Gray will scout the Southeast Region of the country.

Gray comes to the Vikings from the Kansas City Chiefs where he served as the club's area scout of National Football Scouting (NFS) during the 2005 season and in preparation for the 2006 Draft. Prior to moving into scouting, Gray was the Chiefs Player Development Coordinator and worked in player personnel from June 2003 to June 2005. As a scout with Kansas City, Gray covered the Southwest.

Gray got his start in the NFL as an intern in 2002-03 in the League office working with Player and Employee Development and focused on the NFL's Continuing Education Program. Before his opportunity with the NFL, Gray worked as a student assistant in the Oregon State University's athletic department in academic affairs as he finished his bachelor's degree in 2002. Gray was a CB at Oregon State in 1999 and 2000 after transferring from Palomar (CA) Junior College where he was an All-America honoree and team captain. At Oregon State Gray was part of one of the Beavers' best seasons in school history as a senior, going 11-1 and ending the season ranked #4 in the nation after a 41-9 win over Notre Dame in the Fiesta Bowl. Gray played under former NFL head coach Dennis Erickson while at OSU.

A standout QB at Bayside High in Queens, NY, was the team MVP and a 1st-Team All-Queens choice by the New York Daily News. Gray and his wife, Kimberly, reside in Kansas City.

KEVIN McCABE

COLLEGE SCOUT/AREA

Kevin McCabe enters his 14th season in 2015 with the Minnesota Vikings as a College Scout/Area, working in the Western portion of the country.

McCabe came to the Vikings after working with the St. Louis Rams as an area scout for 7 years (1995-2001) and volunteering with the Rams personnel department in 1994. During his tenure with the Rams, the team became known as one of the most potent offensive attacks in the NFL. In 1999 the Rams went 13-3 in the regular season and won Super Bowl XXXIV over Tennessee following a 4-12 campaign in 1998. In 2001, St. Louis posted a 14-2 regular season mark and lost Super Bowl XXXVI to New England in one of the most exciting Super Bowls in League history. In his final three seasons with St. Louis, the Rams amassed a 37-11 regular-season record, won the NFC West title twice (1999, 2001) and finished as the Division runner-up in 2000. McCabe began his career in 1985 as an assistant coach at his alma mater, John Muir High School in Pasadena, CA. McCabe coached on the prep level in the Los Angeles area until becoming strength and conditioning coordinator and assistant football coach at Pomona-Pitzer College. He stayed at the school from 1991-94. In 1993 McCabe coached overseas for the East City Giants in Helsinki, Finland.

McCabe is a native of Pasadena and earned a bachelor's degree in political science in 1985 from Princeton University, where he was a two-year letterman for the Tiger football team. Kevin and his wife, Anne, have sons, Torin and Keenan, and a daughter, Katherine. The family resides in Woodland, CA.



PAT ROBERTS

COLLEGE SCOUT/REGIONAL

In his 3rd season with the Vikings in 2015, Pat Roberts brings a wealth of experience in the scouting field to the team and will serve as a College Scout/Regional for the club, covering the East and Southeast Region. Roberts spent 8 seasons with the Cleveland Browns from 2005-12 and originally entered the NFL in 1998 with Chicago and served in a variety of roles with the team. Roberts began with Cleveland as a national scout from 2005-08 before advancing to Director of College Scouting in 2009 and on to Senior National Scout from 2010-12.

Roberts was an in-house scout for the team in 1998 and spent 1999-2003 as the Bears' Northeast Area Scout before moving to the Southeast Area in 2004. Prior to joining the Bears, Roberts served briefly as the head strength coach and offensive line coach for Division III Millsaps College in Jackson, MS. His coaching career began at his alma mater, DePauw University in Indiana, where he coached RBs in 1995 and offensive line in 1996-97. Roberts was an offensive guard from 1991-94 while earning a degree in exercise science in 1995.

Roberts and wife, Allison, have a daughter, Sophia, and son, Ryder.

ALMA MATER MATTERS

The Vikings selected 2 players in the 1st round of the 2014 Draft, marking the 1st time in team history with multiple 1stround draft picks in 3 straight seasons- 2 in 2012, 3 in 2013 and 2 in 2014. The Vikings have selected 5 players from USC in the 1st round of the Draft, the most from any school.

VIKINGS 1ST ROUND DRAFT PICKS BY COLLEGE (55 TOTAL 1ST ROUND SELECTIONS)

COLLEGE	VIKINGS 1ST ROUNDERS
Southern California	
Michigan State	
Florida State	
Ohio State	
Notre Dame	
Oklahoma State	
California	
Florida	
Miami (Fla.)	
North Carolina State	
Pittsburgh	
Stanford	
UCLA	
Washington	
Wisconsin	
Alabama	
Arizona State	

Auburn
Boston College
Central Florida
Colorado State1
lowa1
Louisville
Marshall
Minnesota
Mississippi State
Oklahoma1
Penn State
Purdue
Rice
South Carolina
Tennessee
Tulane

COACHES

ROOKIES

PLAYOFF RECORDS

HISTORY

MIKE SHOLITON

COLLEGE SCOUT/REGIONAL

Mike Sholiton returns for his 12th season with the Vikings in 2015. He comes to the team with a wealth of football experience and is no stranger to the NFL. Sholiton will serve as a Vikings College Scout/Regional to find college talent for the team in the West.

Sholiton is in his second stint in the NFL after working as an intern with the scouting, video and community relations departments of the St. Louis Rams from 1997-2000. He was a member of the 1999 Rams staff when the team won Super Bowl XXXIV over Tennessee. While working with the Rams scouting department, Sholiton maintained draft boards and collected scouting reports while evaluating and profiling draft eligible seniors for the 1999 Draft.

Sholiton came to the Vikings after four seasons with Fresno State where he served as Football Operations Coordinator for the Bulldogs. During his tenure with Fresno State the team climbed the national charts and posted one of the most successful stints in school history. The Bulldogs went 36-18 in his four seasons with the program and played in four straight bowl games, including wins over Georgia Tech and UCLA in the 2002 and 2003 Silicon Valley Football Classics respectively.

A native of Cleveland, Sholiton was a four-year letterwinner as a receiver and punt returner at Washington University in St. Louis. He earned his bachelor's degree in marketing in 2000 and went on to earn a master's in kinesiology from Fresno State in 2001. Sholiton and wife, Ashley, have a son, Brett, and daughter, Bonnie. The family resides in San Antonio.



SCOTT KUHN

PRO SCOUT

Scott Kuhn returns for his 9th season with the Vikings in 2015 as a Pro Scout after spending 7 seasons on the staff of the Miami Dolphins. Kuhn will assist the Vikings with NFL-wide scouting of players, advance scouting of opponents, database operations, reports and evaluations for free agency.

Kuhn has a strong background in technology as it relates to scouting and worked with Miami as College Scouting Coordinator for his final 5 seasons. He joined the Dolphins in 2000 as a Player Personnel intern and rose within the organization during his tenure. While in Miami, Kuhn worked closely with Vikings General Manager Rick Spielman and Director of Player Personnel George Paton.

A 1997 graduate of Kansas State University, Kuhn holds a degree in anthropology. He is a native of Topeka, KS and attended Hayden High.

STEVEN PRICE

COLLEGE SCOUT/BLESTO

Steven Price begins his 6th season with the Vikings personnel department, and enters his 3rd season in 2015 as the club's BLESTO Scout. In his role he creates early stage evaluations on NFL level talent by evaluating college players in the Midwest region. Formerly a Pro Scout contributing league wide evaluations Price now applies this expertise to finding draft eligible talent at schools across the Big Ten, Big 12, and Missouri Valley Conference as well as Division II and Division III programs. Price served as a personnel intern for the Vikings in the 2010 and 2011 seasons.

Price began his NFL career at a young age as he worked in the Carolina Panthers equipment room from 2002-2005. In 2007, he interned in the Panthers public relations department. Price would then join the Vikings staff for the 2008 season as an operations intern before attending graduate school. While with the Vikings, Price assisted the player development department aiding rookies in their transition to the NFL and preparing players for life after football.

A 2007 graduate of North Carolina A&T, Price majored in speech communication while walking-on to the football team in 2006. Between stints with the Panthers and Vikings, Price returned to school during 2009-2010 and received his MBA in sports management from San Diego State University. A Charlotte, NC native, Price attended Olympic High School. He is single and resides in Minneapolis.

JEFF ROBINSON

PRO SCOUT

In 2015, Jeff Robinson enters his 26th season with the Minnesota Vikings and serves as a Pro Scout. Robinson assists the personnel department with league-wide player evaluation and preparing scouting reports on upcoming opponents.

After joining the Vikings as a public relations intern in 1990, Robinson worked two seasons (1991-92) as a public relations assistant and three years (1993-95) as operations assistant. He moved into the scouting department in June 1996.

In 1989-90 Robinson was an assistant coach at North High School in Minneapolis.

A three-year starter at cornerback at Northwestern, Robinson served as a team captain and was selected honorable-mention All-Big Ten as a senior in 1988. In the Wildcats' 28-10 win over Illinois in 1987, he returned an interception 73 yards for a touchdown, which at the time was the 7th longest interception return in school history and the longest interception return by a Northwestern player since '63. As a starter in all 11 games at RCB as a sophomore, Robinson helped the Wildcats post their best record (4-7) since 1973. Northwestern also tied a school record for takeaways with 31 in '86. He was recruited by and played as a freshman for former Vikings Head Coach Dennis Green. A native of Minneapolis, Robinson (4/16/67) was an honorable-mention All-America and a two-time All-Minneapolis Conference selection at North High School. He was a 2-time All-State pick in track and an All-City choice in basketball. A member of the National Honor Society in high school, Robinson was recognized by the Minneapolis Public School Athletic Department in '88.

Named one of the Outstanding College Students of America, Robinson earned a degree in organizational studies/business management at Northwestern. Since '91 he has served on the board of directors of the North Community YMCA. In 1995 and 1996 he hosted a college prep basketball camp for the top 30 varsity players in the Twin Cities. For the last 8 years Robinson has hosted the "Jeff Robinson Football Camp". He and his wife Cassandra have two daughters, Jassandra, Jaila and a son, Jeffrey II "Deuce" and live in Shakopee.



CONRAD CARDANO

PERSONNEL CONSULTANT

Conrad Cardano is in his 3rd decade with the Vikings in 2015, joining the team in 1987 after a successful stint in collegiate coaching and working in scouting for Blesto. Cardano is in his 3rd season as a Personnel Consultant for the Vikings after 25 years on the road scouting for the club.

Since joining the Vikings, Cardano has helped build a team that has made the playoffs 14 times, including NFC Central/ North titles in '89, '92, '94, '98, '00, '08 and '09. The team has played in 4 NFC Championship Games during his tenure.

Prior to joining the Vikings, Cardano worked for 3 years (1984-86) for the Blesto Scouting Combine. From 1981-83 he coached at Eastern Kentucky, which won the Ohio Valley Conference title each of his 3 seasons. The Colonels captured the NCAA Division I-AA championship in '82, when they went 13-0. Cardano joined Eastern Kentucky after 2 seasons (1979-80) overseeing WRs at Marshall. His first collegiate coaching job came as offensive coordinator at Catholic University from 1975-78. Cardano coached 2 years at Tuscola High in Waynesville,NC and Dover-Sherborn High in Dover, MA.

Cardano played quarterback for the Hagarstown Bears of the Seaboard Pro League from 1972-73. Cardano played QB at Western Carolina from 1967-70.

Born in Washington, DC, Cardano attended Bladensburg (MD) High School. He earned his bachelor's degree in health and physical education at Western Carolina. In 1982 Cardano received his master's in education administration and supervision from Bowie State College in Maryland. His wife's name is Gloria. Cardano has two sons – Christopher and Anthony.

PLAYOFF RECORDS

HISTORY

COACHES

PAUL WIGGIN



PERSONNEL CONSULTANT

In almost five decades as a player, coach and administrator in the National Football League, Paul Wiggin has been closely linked with the success of several teams.

In his role as a Vikings Personnel Consultant, Wiggin works with the department that is responsible for the evaluation all NFL players and advance scouting of the Vikings' upcoming opponents.

Wiggin first joined the Vikings in 1985 as defensive line coach in Bud Grant's final season as head coach. Wiggin coached the Vikings linemen from '85-91 under Grant and head coach Jerry Burns. He oversaw a line that featured future Hall of Fame DE Chris Doleman and All-Pro DT Keith Millard, who posted 21.0 and 18.0 sacks respectively in 1989, earning Millard NFL Defensive Player of the Year.

Wiggin's career included head coaching jobs at his alma mater, Stanford, from 1980-83 on a team that included John

Elway and Darrin Nelson, From 1975-77 Wiggin was head coach of the Kansas City Chiefs. His coaching career started in 1968 with the San Francisco 49ers defensive line.

As a standout DE for the Cleveland Browns from 1957-67, Wiggin never missed a game, playing in 146 straight. He earned Pro Bowl starts in 1965 and '67 and was named to the Browns all-time team. In 2008 he was inducted as a Cleveland Browns Legend, honoring the top players in franchise history. A 2-time All-America at Stanford, Wiggin was inducted to the College Football Hall of Fame in 2005. He has bachelor's and master's degrees from Stanford.

A native of Modesto (CA), Wiggin attened Manteca Union High. He and his wife, Carolynn, have three children and eight grandchildren.



JERRY REICHOW

PERSONNEL CONSULTANT

Jerry Reichow has seen the growth and development of the Minnesota Vikings with a front row seat since the team first took the field as a raw expansion outfit.

A standout player on the debut Vikings team in 1961, Reichow has worked over four decades with the team in a variety of personnel roles.

Reichow's eye for talent has played a key role in the success of the franchise and he has worked with all seven head coaches in Vikings history.

Reichow began in the Vikings front office in 1966 as Director of Player Personnel. He moved on to be Director of Football Operations in 1975 and Assistant General Manager, National Scouting in 1992. Reichow was a key contributor to the Vikings draft process throughout his career and the team developed a reputation for finding talent hidden in late rounds of the draft.

Originally joining the team in 1961 in a trade from Washington, Reichow played 1961-64 for the Vikings. He led the team in receiving in 1961 and '62, joined Hugh McElhenny in '61 as the first 2 Pro Bowlers in team history and his 11 TD catches '61 stood as the team record until Cris Carter broke it in 1995.

Reichow entered the NFL as a 4th-round pick in 1956 by Detroit, helping the Lions to the 1957 NFL title. Reichow was the 1955 Iowa Hawkeyes MVP. He left school as the school record holder in total offense and played in the Shrine Bowl and Senior Bowl as a senior. On the hardwood, Reichow helped the team to the Final Four in 1955.

A native of Decorah, IA, Reichow and his wife, Carolyn, have three children.



Jerry Reichow began working for the Vikings in 1966 after playing from 1961-64 and is in his 5th decade with the club in 2014

BUD GRANT



CONSULTANT

Bud Grant holds a prominent place in the history of the Vikings franchise but also in the state of Minnesota. An icon of the sport and the team, Grant and the Vikings were synonymous for his 18 seasons as head coach of the club.

Grant retired as the winningest head coach in team history following the 1985 season, capping a career that would be honored with induction into the Pro Football Hall of Fame in 1994, making him the first person inducted into Canton and the Canadian Football Hall of Fame (1983). Grant's place among the giants of the game is marked by an NFL career regular season record of 158-96-5, winning 11 division titles and making 12 playoff berths in his 18 seasons leading the Vikings, capped with 4 Super Bowl berths. Grant won 290 total games in the NFL and CFL. Adding to his many honors throughout his career, the City of Minneapolis re-named a street adjacent to the new Vikings stadium as Bud Grant Way on December 1, 2014 and Grant was honored by the State of Minnesota when September 2, 1984 was declared Bud Grant Day. Grant's CFL coaching legend was immortalized in 2014 when a statue of him was unveiled at Winnipeg's new football stadium.

Grant's coaching career began in the CFL in 1957 with the Winnipeg Blue Bombers. Grant moved to the sideline for 10 seasons (1957-66) immediately after retiring as a player for the Blue Bombers from 1953-56 where he played both ways as a WR/DB and was a Western Conference All-Star 3 times. As a coach in Canada, Grant led Winnipeg to the Grey Cup 6 times, winning the title 4 times- 1958, '59, '61, '62.

During a playoff game against Saskatchewan, Grant snared 5 INTs to set a pro football record for a game. He entered pro football as a 1st-round draft pick with the Philadelphia Eagles where he played for 2 seasons in 1951-52, ranking 2nd in the NFL in receiving in 1952. Grant had a 203-yard receiving day against the Dallas Texans in 1952 that still ranks as the 4thbest day in Eagles history. He was the 2nd-leading receiver in the NFL in 1952 before moving on to Winnipeg for the final 4 seasons of his pro football playing career.

Despite his many connections to Minnesota, Grant is a native of Superior, WI and graduate of Superior High. Upon graduation in 1945 he enlisted in the Navy and spent his basic training at Great Lakes Naval Station in Chicago where he played on a base football team coached by fellow Hall of Famer Paul Brown. Grant enrolled at the University of Minnesota where he would be a 3-sport standout in football, basketball and baseball, garnering 9 total varsity letters with the Gophers. He twice earned All Big Ten honors in football (1948, '49), was recognized as the team MVP and captain in both football and basketball for the Gophers, earning team MVP in basketball in 1948 and football in 1949. In 1950, Grant was honored as the Minnesota Athlete of the Half Century. He was sought after as a pro athlete, being drafted in the 1st round of the 1950 NFL draft, #14 overall, by the Philadelphia Eagles and also by the NBA's Minneapolis Lakers. He won a pair of NBA titles with the Lakers in 1950 and '51 before turning to football where he played in 1951 and '52 for the Eagles.

The Grant family is prominent in Minnesota in many areas. The matriarch of the Grant family, Bud's wife of 59 years, Pat, passed in the spring of 2009. Grant has 6 children, 19 grandchildren and 10 great-grandchildren, all of which live in the Minnesota area.

FRED ZAMBERLETTI

CONSULTANT-TEAM HISTORIAN

Fred Zamberletti has a long and storied history with the franchise and has had a hands-on role in building of the Vikings franchise from an expansion club in 1961 to a team that has become ingrained in the fabric of life of the Upper Midwest. Zamberletti had a streak being on hand for 1,049 consecutive Vikings games, dating to the start of the franchise in 1961, snapped in 2011 at Washington, but he bounced back to start a new streak the following week in the 2011 finale vs. Chicago.

Zamberletti has earned the respect and trust of countless players and staff during his tenure with the Vikings. In his time with the team Zamberletti has been a friend, brother, father figure and mentor to countless players, coaches and co-workers. When the team held Fred Zamberletti Day on December 20, 1998 before kickoff of the Vikings-lacksonville Jaguars game, over 100 Vikings alumni turned out to celebrate with him. To the media he's known as "Trainer for Life." Former head coach Bud Grant acknowledged him as the "Cornerstone of the Vikings" and former General Manager Mike Lynn referred to Fred as "Mr. Viking." The players with respect and admiration refer to him as "The Man." To his friends and compatriots he is known as "The Voice of Reason." Zamberletti was the Head Trainer from 1961-98, Coordinator of Medical Services from 1999-2001 and currently Senior Consultant.

A successful entrepreneur and a man of deep religious beliefs. Zamberletti was a 1st Lieutenant in the U.S. Infantry. Following his graduation from the University of Iowa he served as chief physical therapist at Hibbing General Hospital in 1959 and head athletic trainer at the University of Toledo in 1960 before joining the Vikings at the team's inception in 1961

Zamberletti is a native of Melcher, IA, and in addition to numerous professional awards he was inducted into the Minnesota Athletic Trainers Hall of Fame and was chosen Professional Athletic Trainer of the Year in 1986 by the Drackett Company of Cincinnati. He and the Vikings staff earned the 1996 NFL Athletic Training Staff of the Year. In 1999 he earned the Cain Fain Award at the NFL Physicians Sports Sciences Symposium and is an Honorary Fellow of the Minneapolis Sports Medicine Center.

Recognized by the governor as an Honorary Ambassador of the State of Minnesota, Zamberletti has also received Minneapolis' Honorary Citizen Award. In 2011, Zamberletti was recognized by his alma mater, the University of Iowa, with the Distinguished Alumni Award.

EXECUTIVES

COACHES

STAFF

LAYERS

ROOKIES

2010 SEASON

RECORDS

KICKOFF

RECORDS

EXTRA POINTS

JEFF ANDERSON



EXECUTIVE DIRECTOR OF COMMUNICATIONS

Jeff Anderson is currently in his 13th season with the Vikings and his 3rd as the team's Executive Director of Communications. Anderson plays a lead role in external and strategic communications, serving as a team spokesman and developing communication programs on non-football initiatives, including public affairs, community relations, sales and marketing, business affairs and crisis communications. He also assists with the Vikings social media strategy and provides media relations support for players and coaches.

Anderson worked closely on the organization's internal stadium team and with Vikings ownership in the quest to build a new home for Vikings football, an effort that culminated with the passage of stadium legislation on May 10, 2012. Throughout that endeavor, Anderson led media relations, external and strategic communications and grassroots development. He continues to play a key role with the Vikings stadium team, helping oversee new stadium communication efforts during the 4-year design and construction period leading to the new facility's opening in 2016.

A native of Adair, Iowa, Anderson graduated from Buena Vista University before joining the Vikings as a public relations intern in 2003. He has assisted the NFL public relations staff during three NFC Championships and currently represents the Vikings on the New Stadium Accessibility Committee and the Vikings-University of Minnesota Good Neighbor Fund Management Committee. Anderson sits on the boards of the East Downtown Council and Buena Vista's National Alumni Association and previously served on the board of the Minneapolis Regional Chamber of Commerce. He resides in Bloomington.



BOB HAGAN

EXECUTIVE DIRECTOR OF PUBLIC RELATIONS

Entering his 25th season with the Vikings in 2015 and his 18th leading the PR department, Executive Director of Public Relations Bob Hagan is responsible for coordinating print and electronic media coverage of the Vikings as well as overseeing the club's records and historical archives.

A 1990 graduate of Iowa State University with a bachelor's degree in mass communications, Hagan was an intern in 1989-90 for KARE 11-TV. In 1991 Hagan served as an intern in the Vikings public relations office under Merrill Swanson. In 1992 he was hired full time and served as an assistant under Swanson and then Dave Pelletier until his promotion to Director of Public Relations prior to the 1998 season. Following the 1998 and 2000 seasons, Hagan accompanied the Vikings staff and helped the NFL with PR efforts at the Pro Bowl. Recently, he has worked with the NFL PR staff at the past 12 Super Bowls. Hagan was the Head Coach for the Twin Cities Dunkers in 2012. The Dunkers is a prestigious organization founded in 1948 and pays tribute to sports individuals and teams. During his tenure he lined up 19 speakers including Bud Grant, Cris Carter, Matt Birk, Rick Spielman, Leslie Frazier, David Stern, Flip Saunders, Ron Gardenhire, Nick Price and Michele Tafoya. Hagan currently serves on the Dunkers Coaching Staff.

A Twin Cities native, Hagan is a 1986 graduate of Wayzata High School. Hagan and wife Val reside in Plymouth, with children Matt, Carley and Brad.



LUTHER HIPPE

DIRECTOR OF OPERATIONS- TEAM TRAVEL

Luther Hippe returns as Director of Operations-Team Travel in 2015, his 10th season in that role and his 22nd overall season with the Vikings. Hippe is responsible for all aspects of team travel and transportation while serving as the point person for offseason travel including bringing in players during the free agency visit process.

Hippe is one of the Vikings' longest-tenured employees and got his first exposure to the team as a training camp intern in 1993. He returned to the team as a season-long intern in 1994 and was hired to the staff in 1995 as an assistant in the team operations and personnel departments. After a season in a shared capacity, Hippe turned his focus to operations. Hippe was a four-year basketball letterman at Sioux Falls College in his hometown. He earned his bachelor's in mass communications from SFC in 1987 and master's from MSU-Mankato in 1994.

Hippe has been active with the Big Brothers/Big Sisters program in the Twin Cities and charitable endeavors in his hometown. Hippe and wife, Emily, reside in Chanhassen with their son, George and twins Ingrid and Levi.



PHIL HUEBNER

DIRECTOR OF TICKETING & HOSPITALITY

Phil Huebner enters his 18th season with the Vikings as the Director of Ticketing and Hospitality in 2015.

Since October 1998, Huebner has overseen and revamped the successful Vikings Ticket Sales and Operations Departments, which are responsible for customer service and the sale of season, group and individual tickets along with hospitality packages. In 1999 season ticket sales were capped at 60,000, an increase of 17,000 from the 1998 season. The three largest home crowds in team history have been during Huebner's tenure, including the team-record 64,482 fans who watched the Vikings battle Green Bay on 11/2/03. The Vikings have topped the 500,000 mark for home attendance

in each of the past 15 seasons, setting the franchise record at 513,437 in 2003.

Huebner joined the Vikings after 12 years with the Minnesota Twins where he was in various sales positions and spent the final two years as the Director of Sales.

A 1986 graduate of Wisconsin-Stevens Point, he has a bachelor's in political science. Huebner and wife, Debbie, have two children, Rebecca and Bret, and reside in Andover.



DANNON HULSKOTTER

DIRECTOR OF MARKETING AND BUSINESS DEVELOPMENT

The 2015 season will be Dannon Hulskotter's 15th with the Vikings. Hulskotter and the Marketing Department are responsible for managing the team's branding, marketing, promotions, game entertainment/production, digital and social initiatives, Vikings Entertainment Network, as well as corporate hospitality and all partner and fan special events.

Hulskotter acts as the main liaison with the team's flagship radio station, network radio affiliates, and local ancillary TV and pre-season TV partner programming and other media partnerships. Prior to joining the Minnesota Vikings, Hulskotter worked with Pacers Sports & Entertainment in Indianapolis from 1999-2001 and CAVS/Gund Arena Company in Cleveland from 1994-99.

A graduate of the University of Iowa, Hulskotter and wife, Amy, have two sons, Jack and Alex, and reside in Prior Lake.

EXTRA POINTS

KIM KLAWITER

DIRECTOR OF SECURITY

Entering his 10th season as the Vikings' Director of Security in 2015, Kim Klawiter has worked with the team in game day and special events security since 2001.

Klawiter has a broad background in law enforcement and in the military, experience that benefits the organization as he has responsibility for the security of the Vikings owners, players and staff and the team headquarters at Winter Park. Klawiter coordinates with local law enforcement for security during Vikings home games.

A 24-year veteran of the Minnesota State Patrol, Klawiter retired as a lieutenant. He spent 15 years coordinating VIP visits to the state and was responsible for the State Patrol's highlytrained Special Response Team. Klawiter escorted Mikhail Gorbachev on his visit to the state and has provided security to three U.S. Presidents and other prominent public figures.

Klawiter was drafted into the U.S. Army in 1968 and served as a platoon sergeant in Vietnam where he earned the Bronze Star for heroism among other honors. He spent 14 total years in the military between active duty, National Guard and Army Reserve. After his tour of duty, Klawiter returned to school at the University of Minnesota, majoring in sociology.

Klawiter resides in Arden Hills with wife, Kathy. The couple has two children, Kelly and Kyle, and four grandchildren, Hunter, Tanner, Alyssa Marie and Wyatt.

EXECUTIVES

DACHES

STAFF

PLAYERS

ROOKIES

LISA LARSON



DIRECTOR OF HUMAN RESOURCES

Lisa Larson begins her 10th season with the Vikings in 2015 and directs the employee relations, benefits, staffing, performance management, compensation, compliance, workers compensation and safety for the Vikings staff. Larson's responsibilities cover the Vikings players and coaches, full-time staff and over 400 seasonal and part-time employees.

Larson has over 20 years of experience in human resources in varied industries, from insurance to printing and manufacturing. Before joining the Vikings in 2006, Larson spent 2004-06 in human resources at Minnesota-based power sports giant Polaris. A native of Minnesota, Larson attended Robbinsdale Cooper High School. She captained the North Hennepin Community College softball team before transferring to St. Cloud State University where she earned a bachelor's degree in management with an emphasis in human resources.

Larson and her husband Kris reside in Chaska with their children Kalvin and Lauren.

COACHES

C DIF

CHAD LUNDEEN

DIRECTOR OF OPERATIONS & FACILITIES

The 2015 season will mark Chad Lundeen's 18th with the Vikings and 6th overseeing facilities operations at Winter Park and coordinating operations at the University of Minnesota stadium where the team spent the 2014 and 2015 seasons, a role he also handled at Mall of America Field. Lundeen is also active in the planning of the new Vikings stadium scheduled to open in 2016.

Lundeen has been associated with the team since 1998 when he did an internship with the club and was hired full time in 2000 with duties in Operations and Community Relations. In recent years Lundeen has handled the Vikings' training camp efforts at Minnesota State University, Mankato.

Already familiar with the Mankato scene, Lundeen was a natural fit. He earned a bachelor's degree in business admin-

istration from MSU and exemplified the model of the studentathlete. A four-year competitor on the Maverick hockey team, Lundeen was a summa cum laude graduate and a recipient of MSU's prestigious Preska Scholarship, presented annually to a top student who is involved actively in campus life. Lundeen earned the Team Leadership Award for his efforts in hockey as a junior. Lundeen continued his education at MSU as a graduate assistant in the athletics department and earned his master's degree in sports management.

A 1993 graduate of Little Falls (MN) High, Lundeen and wife, Lindsay, reside in Chaska with their daughters, Evelyn and Eloise, and, son, Titus.



BRAD MADSON

EXECUTIVE DIRECTOR OF COMMUNITY RELATIONS/YOUTH FOOTBALL

Brad Madson first joined the Vikings staff in 1992 and enters his 20th season in 2015 heading up team community relations and expanding the club's youth football initiatives.

In his tenure, Madson has developed the Vikings community relations into one of the NFL's strongest. Madson has worked with a pair of players who have gamered the prestigious Walter Payton Man of the Year award from the NFL- Cris Carter in 1999 and Madieu Williams in 2010. In 2011, former Viking Matt Birk won the award after being a finalist in 2008.

The Vikings have implemented Community Tuesday as a concept that has been adopted League-wide. Community Tuesdays have Vikings players active in community events at local schools, hospitals, recreation centers and other nonprofit organizations on their only day off of the week during the season. In 2009, Madson received the "Distinguished Service Award" from the Minnesota Football Coaches Association.

Madson worked with the Vikings suite and ticket sales efforts from 1992-96 before moving into community relations. A graduate of the University of Minnesota in journalism, Madson worked in television sports as an anchor and reporter prior to joining the Vikings. Madson was a member of the Golden Gophers' Big 10 champion tennis team during his college career.

Madson is single and resides in Edina.



BOB MARCUS

DIRECTOR OF VIDEO

In his 15th season with the Vikings in 2015, Bob Marcus is in his 14th as Director of Video after serving as Director of Digital Video in 2001.

Marcus is responsible for overseeing all aspects of video of practices and games and distributing it to coaches and players.

The Vikings utilize a digital video network that features viewing stations in each meeting room and coach's office. Every NFL game and all practice footage is shot in HD and put online to be instantly accessed by players, coaches and scouts.

Prior to joining the Vikings in 2001, Marcus worked with the University of Minnesota Golden Gopher football program as video coordinator for 17 years. A native of Minneapolis, he attended Edison High School. Marcus is a 1982 graduate of the University of Minnesota with a degree in photojournalism.

As an undergraduate, Marcus was a student assistant for the Gophers and got his start filming practices and games for the football team. Marcus was hired by the University full-time in 1984. He worked with Gophers head coaches Joe Salem, Lou Holtz, John Gutekunst, Jim Wacker and Glen Mason. The 1985 Gophers won the Independence Bowl, the '86 club played in the Liberty Bowl, the '99 team was in the Sun Bowl and the 2000 Gophers played in the Micron PC Bowl.

Marcus and his wife, Tami, have two children, Rob and Amy, and reside in Champlin.



PAUL NELSON

DIRECTOR OF FOOTBALL INFORMATION SYSTEMS

Entering his 14th season with the Vikings, Paul Nelson oversees the analytical, data and information technology efforts of the Vikings football operations. Nelson and the football information systems department are responsible for the development of numerous applications and systems that have dramatically improved and streamlined the scouting and personnel functions of the Minnesota Vikings. Nelson has led the effort to modernize scouting and personnel decision making through the use of data and technology.

A Twin Cities native, Nelson attended Burnsville High. Nelson earned his bachelor's degree with honors in Information Technology in Management from Concordia University-St. Paul. He enjoys teaching other students who are enrolled in this program and is a regular speaker at Concordia. Nelson and his wife, Barb, reside in Apple Valley with their daughter, Samantha. He enjoys being an assistant coach of his daughter's basketball team, reading, fishing, bowling and traveling.

J.P. PAUL

DIRECTOR, NEW STADIUM CORPORATE DEVELOPMENT

The 2015 season will be J.P. Paul's 13th season with the Vikings organization and 2nd as the team's Director, New Stadium Corporate Development. As part of his new role, Paul will work with new and current Vikings' sponsors and premium seating members to integrate them into new stadium partnership programs. Paul will also work hand-in-hand with Aramark (new stadium concessionaire) on concession and premium design concepts, as well as with Mortenson (General Contractor) and SMG (Facility Manager) to manage corporate vendor and service provider relationships.

Along with these responsibilities, Paul also speaks on behalf of the organization to local business groups and trade associations. During the Viking's two-year transition to the University of Minnesota, Paul will continue to oversee all sales and operational aspects of the Vikings Premium Seating department as he had done a Mall of America Field for the previous seven seasons. Under Paul's leadership, the Vikings introduced the Legends Club and Ticketmaster Touchdown Club. These exclusive Premium Seating areas were the first of their kind in the history of the Mall of America Field. In 2010, the Vikings Premium Seating Department introduced the Gridiron Club, a members-only club/bar which further enhanced the game day experience for Vikings fans.

Along with his day-to-day responsibilities with the Vikings, Paul is a member of the Association of Luxury Suite Directors where he served as the NFL's 2007 Premium Seating Committee Chairman and is also very active coaching youth baseball and basketball. Paul played Division I baseball at Miami University in Oxford, Ohio, where he graduated in 1992 with a bachelor's degree in marketing.

J.P. and his wife, Megan, reside in Chaska with their three sons, Ryan, Matthew and Nicholas.

EXECUTIVES

PLAYERS

ROOKIES

2010 SEASON

COACHES

RECORDS

EXTRA POINTS

JOHN PENHOLLOW



DIRECTOR, NEW STADIUM PARTNERSHIPS

John Penhollow is currently in his 10th NFL season, 3rd with the Vikings as Director of New Stadium Partnerships. Penhollow leads the strategy, design, development, sales, negotiation and execution of the New Stadium Corporate Partnership Program. In addition, Penhollow leads the organization's effort to integrate technology and infrastructure into the stadium's design to enhance the fan experience and maximize corporate partnership revenue.

Prior to joining the Vikings, Penhollow was Vice President, Corporate Sales & Service for the Cleveland Browns, where he led all aspects of revenue generation for corporate sales, sponsorships, media sales, suite sales and hospitality. Prior to his work in Cleveland, he held senior level sales and management positions with the National Basketball Association, Miami Dolphins and New York Yankees, where he led the corporate partnership sales efforts for the New Yankee Stadium development.

A native of Jamestown, New York, Penhollow earned his bachelor's degree at Kent State University and his master's at Canisius College. John and his wife, Meredith, who holds her bachelor's degree in journalism from Kent State University, have three children – Grace, Scarlett and Walker. The Penhollow family resides in Chanhassen.



LES PICO

EXECUTIVE DIRECTOR OF PLAYER DEVELOPMENT/LEGAL

Entering his 11th season with the Vikings in 2015 and his 17th in the NFL, Les Pico serves the Vikings as Executive Director of Player Development/Legal.

Pico is responsible for heading the Vikings efforts in continuing education, family assistance and career internships. Pico joins players at the annual Rookie Symposium, serving as a team liaison between the NCAA and the team and legal issues that arise concerning players, coaches and staff. Pico helped implement a Vikings "mini-symposium" to assist rookies in their transition to life in the NFL and he lends his expertise to the team during the NFL Combine and during the free agency period. In 2008, the Vikings were honored by the NFL with the Player Development Continuing Education Award when an NFL-high 9 players were enrolled in school. Pico was recognized by NFL Player Development for Excellence in the Field at Super Bowl XLIX. Pico joined the Vikings after 4 seasons with the Kansas City Chiefs where he worked as Player Development Coordinator/ Legal. Pico worked with NFL Security from 1998-2000 and with the NCAA from 1991-98 as an enforcement representative.

A native of Mesa, AZ, he attended Scottsdale Community College where he was a decorated QB and team MVP. After SCC, Pico went on a 2-year LDS mission was involved in private business. He returned to Arizona State to complete his bachelor's where he was a Cum Laude graduate in criminal justice in 1987 and went on to law school at Washburn (KS) University, earning his Juris Doctorate in 1991. Pico served as an assistant football coach at Washburn while attending law school.

Pico and his wife, Rita, have four children.



DENNIS RYAN

EQUIPMENT MANAGER

One of the veteran equipment managers in the NFL, Dennis Ryan enters his 40th season on service with the Vikings in 2015. A lifetime resident of St. Paul, Ryan joined the Vikings in 1976 as an assistant to Jim "Stubby" Eason, who spent 20 years as the Vikings Equipment Manager. Ryan was elevated to the position in June 1981. At a mere 21, Ryan became the youngest equipment manager in the NFL. He is only the second person in Vikings history to hold the job.

In 1984 Ryan designed the first eye shield to be worn by a player in an NFL game, creating a shield to protect defensive lineman Mark Mullaney, who had suffered an eye injury in a previous game. The revolutionary idea caught on and evolved into a common piece of football equipment. In March 1995 Ryan received the Whitey Zimmerman Award, recognizing the NFL's Equipment Manager of the Year.

Ryan attended the University of Minnesota (1978-79) and University of St. Thomas (1980-81). He and wife Laura, have three children, Ben, Maureen and Annie, and reside in St. Paul.

MIKE SLATES



DIRECTOR OF CORPORATE SALES & SERVICE

Mike Slates begins his 16th season with the Vikings in 2015 as Director of Corporate Sales & Service. Slates is responsible for overseeing all aspects of corporate sponsorship revenue, including media, signage, print, internet, promotional and special event sales. Under his leadership and with the addition of radio and television broadcast rights, the group has totaled record-setting revenues each year. Slates also directs the Partnerships group, which is responsible for providing an elite level of service to the team's corporate partners via corporate travel/hospitality, in- and out-of-stadium promotions and special events as well as other corporate partnership elements. Prior to joining the Vikings, Slates was a Corporate Sales Consultant for the NBA's Cleveland Cavaliers. From 1998-2000, he was Director of Corporate Sales for the Columbus Crew of Major League Soccer. During that time the Crew opened the nation's first professional soccer-specific stadium.

Slates, who earned his bachelor's degree in sports management at Bowling Green State University, is married to Emily, has a daughter, Rachel, and a son, Noah. The family resides in Prior Lake.

VIKINGS STAFF



Amy Anthony Events & Hospitality Manager



Charlie Boeckenheuer Ticket Account Executive



Jim Cima Senior Project Manager



Terrell Barnes Equipment Assistant



Emily Bohmbach Marketing Partnerships Coordinator



Brandon Clemens Marketing Coordinator



Don Becker Consultant - Stadium & Real Estate Development



Luke Burson Football Information Systems Analyst



Grant Davisson Turf Manager



Katie Bernhjelm Marketing Partnerships Coordinator



Ryan Cardinal Interactive Marketing Coordinator



Travis Dean Database Administrator, Football Operations

COACHES

RECORDS

PLAYOFF RECORDS

HISTORY

VIKINGS STAFF



Anne Doepner Manager of Football Administration



John Dvorak Account Executive



Nathan Fix Marketing Partnerships Manager



Travis Hamre Senior Account Executive-Group Ticket Sales



E.J. Henderson Youth Football Manager



Tanya Dreesen Manager, New Stadium Partnerships



Jon Ekstrom Public Relations Manager



Josh Goldenberg Associate Counsel



Joann Harms Staff Accountant



Amber Hodgson Associate Counsel



Alicia Dreyer Senior Graphic Designer/ Design Coordinator



Ashley Engels Associate Counsel



Adam Groene Assistant Equipment Manager



Bryan Harper Senior Marketing Manager, Executive Producer, V.E.N.



Joy Hodowanic Office Assistant



Amara Dunn-Weiss Accounting Clerk



Jacque Ferjak Staff Accountant



Jenny Haag Manager, New Stadium Partnerships



Todd Hauck Information Technology Specialist



Mike Huiras Producer/Editor



HISTORY



PLAYERS

ROOKIES

2010 SEASON

VIKINGS STAFF

Trish Huizinga

Executive Assistant to Owners



COACHES





Ticket Sales Representative



Denise May Executive Assistant



Taylar Jacobson Graphic Design Specialist



Steve Kilchenman Video Assistant



Entertainment Network



Tim Lumb Facilities Assistant

Tracy McDonald

Alumni Affairs Coordinator



Matt Johnson IT Specialist



Kelly Kleine College Scouting Assistant



Jared Kuhn Turf Technician



Mike Manahan Manager of Suite Operations



Geji McKinney Director of Food Service Operations



Debra Jones Marketing Manager-Special Events



Natalie Kolander Corporate Sales Manager



Patrick Leopold Vikings Children's Fund Coordinator



Paul Martin Team Operations Coordinator/ . Training Camp



Chrissy Meagher Executive Assistant

VIKINGS TEAM GUIDE | 72

HISTORY





Andy Kenutis

Tami Krause Head Coach & Manager





Skip Krueger Senior Producer, Vikings

VIKINGS STAFF



Joe Mee Manager of Ticket Operations



Justin Miner Facility Manager



John Neppl Ticket Sales Manager



Chuck Pamperin Ticket Sales Representative



Steve Reed Senior Account Executive



Doug Melnyk Corporate Sales Manager



Stuart Morrow Account Executive



Aaron Neumann Assistant Equipment Manager



Craig Peters Writer



Grant Ridpath Videographer/Editor



Nick Miller Video Assistant



Jay Nelson Multimedia Specialist/ Studio Supervisor



Sam Newton Public Relations Assistant



Kendall Peters Sales and Engagement Analyst



C.J. Rugh Sales & Marketing Coordinator



Nick Miller Facilities Assistant



Nancy Nelson Executive Assistant



Cheryl Nygaard Director of Information Technology



Mary Redmond Executive Assistant to the Head Coach



Ann Schumacher Accounting Manager

VIKINGS STAFF



Genette Sekse Marketing Coordinator



Kate Shibilski Controller



Dan Sidle Turf Assistant



Carla Smith Payroll Supervisor/Accountant



Brittany Snyder Accounting Assistant



Erin Swartz Marketing Manager -Branding & Digital Strategy



Nate Vaughn Producer/Editor



Tom West Assistant Director of Public Relations



Jen Stockman Human Resources Generalist



Brett Taber Manager - Entertainment and Youth Programs



Viktor The Viking



Kelly Wilske Executive Assistant -General Manager



Sara Strand Graphic Design-Sales & Engagement



Zach Tarrant Archive Coordinator

Rich Wang

Associate Director, Sales &

Analytics/Fan Engagement

Will Windsperger

IT Helpdesk

Support Technician

VIKINGS TEAM GUIDE | 74



Jordan Struck Producer/Editor



Grant Till Stadium Project Manager



Allan Wertheimer Production Coordinator



Mike Wobschall Content Manager

KICKOFF

EXECUTIVES

STAFF

PLAYERS

ROOKIES

2010 SEASON

RECORDS

PLAYOFF RECORDS

2015 VIKINGS STAFF DIRECTORY

OWNER/CHAIRMAN	Zygi Wilf
OWNER/PRESIDENT	
OWNER/VICE CHAIRMAN	
OWNERSHIP PARTNERS. Alan Landis,	David Mandelbaum
EXECUTIVE STAFF	
General Manager	Rick Spielman
Chief Operating Officer	Kevin Warren
Executive VP- Public Affairs & Stadium Develo	pment Lester Bagley
Executive VP- Football Operations	Rob Brzezinski
Executive VP & Chief Marketing Officer	Steve LaCroix
Executive VP & Chief Financial Officer.	Steve Poppen
Executive VP -Strategic Planning & Business Ini	tiatives Jonathan Wilf
CONSULTANTS	
Consultant	
Consultant-Team Historian	
Stadium & Real Estate Development	
Senior Project Manager	
Stadium Project Manager	Grant Till
ADMINISTRATION	
Executive Assistant to Owners	
Executive Assistant	
Executive Assistant	
Executive Assistant	,
Office Assistant	Joy Hodowanic
COACHING STAFF	
Head Coach	
Defensive Coordinator	
Special Teams Coordinator	
Offensive Coordinator	
Offensive Line	
Assistant Special Teams	
Assistant Offensive Line Assistant DBs/Quality Control	
Defensive Backs	·
Defensive Line	
Assistant Defensive Line	
Tight Ends	5
Wide Receivers	
Quarterbacks	
Running Backs	
Linebackers	
Quality Control-Offense	
Defensive Assistant	
Coaching Assistant	
Head Strength and Conditioning	
Assistant Strength and Conditioning	
Strength and Conditioning Assistant	
Executive Assistant to Head Coach	
PLAYER PERSONNEL/FOOTBALL ADMIN	
Assistant General Manager	
Director of Pro Scouting	Ryan Monnens
Director of College Scouting	Jamaal Stephenson
College Scout/Regional	Scott Studwell
Pro Scout	Scott Kuhn
Pro Scout	Jeff Robinson
College Scout/Area	Frank Acevedo
College Scout/Area	Reed Burckhardt
College Scout/Area	Terrance Gray
College Scout/Area	Kevin McCabe
College Scout/Regional	
College Scout/Regional	
College Scout/Blesto	Steven Price
Director of Football Information System	s Paul Nelson
Manager of Football Administration	
Football Information Systems Analyst	
Database Administrator-Football Operat	ionsTravis Dean

Executive Assistant-General ManagerKelly Wilske
College Scouting AssistantKelly Kleine
Personnel Consultant Conrad Cardano
Personnel ConsultantJerry Reichow
Personnel Consultant Paul Wiggin
EQUIPMENT
Equipment Manager Dennis Ryan
Assistant Equipment Manager Aaron Neumann
Assistant Equipment ManagerAdam Groene
Equipment Assistant Terrell Barnes
MEDICAL
Director of Sports Medicine/Head Athletic Trainer Eric Sugarman
Coord. of Rehabilitation/Asst. Athletic Trainer Tom Hunkele
Assistant Athletic Trainer Rob Roche
Assistant Athletic Trainer Matt Duhamel
Assistant Athletic TrainerAlbert Padilla
Team PhysicianSheldon Burns, M.D.
Team PhysicianDavid Olson, M.D.
Team PhysicianChristopher Larson, M.D.
Team Physician Chris Coetzee, M.D.
Team PhysicianGreg Lervick, M.D.
OPERATIONS/FACILITIES
Director of Operations-Team Travel Luther Hippe
Director of Operations & Facilities Chad Lundeen
Team Operations Coordinator/Training CampPaul Martin
Turf ManagerGrant Davisson
Turf Assistant Dan Sidle
Turf TechnicianJared Kuhn
Facility ManagerJustin Miner
Facilities Assistant Nick Miller
Facilities AssistantTim Lumb
DINING
Director of Food Service OperationsGeji McKinney
PLAYER DEVELOPMENT/LEGAL
Executive Director of Player Development/Legal Les Pico
Associate CounselAshley Engels
Associate CounselAshley Engels Associate CounselJosh Goldenberg
Associate CounselAshley Engels Associate CounselJosh Goldenberg Associate CounselAmber Hodgson
Associate CounselAshley Engels Associate CounselJosh Goldenberg Associate CounselAmber Hodgson VIDEO
Associate CounselAshley Engels Associate CounselJosh Goldenberg Associate CounselAmber Hodgson VIDEO Director of VideoBob Marcus
Associate Counsel
Associate Counsel
Associate CounselAshley Engels Associate CounselJosh Goldenberg Associate CounselAmber Hodgson VIDEO Director of VideoBob Marcus Video AssistantNick Miller Video AssistantSteve Kilchenman SECURITY
Associate CounselAshley Engels Associate CounselJosh Goldenberg Associate CounselAmber Hodgson VIDEO Director of VideoBob Marcus Video AssistantNick Miller Video AssistantSteve Kilchenman SECURITY Director of SecurityKim Klawiter
Associate Counsel

Sales & Marketing CoordinatorC.J. Rugh	ACCOUNTING/FINANCE
Team PhotographerAndy Kenutis	Controller Kate Shibilski
Archive CoordinatorZach Tarrant	Accounting Manager Ann Schumacher
NEW STADIUM SALES AND MARKETING	Staff AccountantJoann Harms
Director, New Stadium PartnershipsJohn Penhollow	Payroll Supervisor/AccountantCarla Smith
Director, New Stadium Corporate Development J.P. Paul	Staff AccountantJacque Ferjak
Manager, New Stadium Partnerships	Accounting ClerkAmara Dunn-Weiss
Manager, New Stadium Partnerships Jenny Haag	Accounting Assistant Brittany Snyder
CORPORATE SALES & SERVICE	COMMUNITY RELATIONS
Director of Corporate Sales & ServiceMike Slates	Exec. Director of Community Relations/Youth FootballBrad Madson
Marketing Partnerships ManagerNathan Fix	Youth Football Manager E.J. Henderson
Marketing Partnerships Coordinator Emily Bohmbach	Alumni Affairs Coordinator Tracy McDonald
Marketing Partnerships CoordinatorKatie Bernhjelm	HUMAN RESOURCES
Corporate Sales ManagerDoug Melnyk	Director of Human ResourcesLisa Larson
Corporate Sales Manager Natalie Kolander	Human Resources GeneralistJen Stockman
VIKINGS CHILDREN'S FUND	INFORMATION TECHNOLOGY
Vikings Children's Fund Coordinator Patrick Leopold	Director of Information Technology Cheryl Nygaard
TICKETS/SUITES	Information Technology Specialist Todd Hauck
Director of Ticketing & Hospitality Phil Huebner	IT Helpdesk Support TechnicianWill Windsperger
Manager of Ticket OperationsJoe Mee	IT SpecialistMatt Johnson
Ticket Sales ManagerJohn Neppl	PUBLIC RELATIONS
Manager of Suite OperationsMike Manahan	Executive Director of Public RelationsBob Hagan
Assoc. Director, Sales & Analytics/Fan Engagement Rich Wang	Executive Director of Communications Jeff Anderson
Sales and Engagement AnalystKendall Peters	Assistant Director of Public RelationsTom West
Graphic Design- Sales and EngagementSara Strand	Public Relations ManagerJon Ekstrom
Ticket Sales RepresentativeSharon Lohmar	Public Relations AssistantSam Newton
Ticket Sales Representative Chuck Pamperin	
Senior Account Executive Steve Reed	
Senior Account Executive-Group Ticket Sales Travis Hamre	
Account ExecutiveCharlie Boeckenheuer	
Account Executive Stuart Morrow	
Account Executive John Dvorak	



ROOKIES

EXTRA POINTS

2015 VIKINGS CHEERLEADERS

To book an appearance by the Minnesota Vikings Cheerleaders or to get information on their many programs, including the Junior Cheerleaders and Senior Cheerleaders, visit vikings. com or contact the Cheer Coordinator at 952-828-6530. The ladies make appearances at corporate, charity, community and sponsor events throughout the year and travel in support of our troops serving overseas. Cheerleader merchandise can be found online at vikings.com and at local stores.









KICKOFF

EXECUTIVES

COACHES

STAFF

PLAYERS

ROOKIES

2010 SEASON

HISTORY



FUNNY. COUNTRY. MORNINGS. CHRIS CARR & COMPANY WEEKDAYS 5:30AM-10AM

PLAYERS



BABATUNDE AIYEGBUSI #69

POSITION: TACKLE HEIGHT/WEIGHT: 6-9/345 DOB: 5/26/88 HOMETOWN: OLESNICA, POLAND COLLEGE: NO COLLEGE ACQUIRED: FA '15 NFL SEASON: 1 VIKINGS SEASON: 1

• Native of Olesnica, Poland, becomes the 5th Polish-born player in NFL history after signing with the Vikings on 3/26/15.

OFF THE FIELD Father is a doctor and Mother is a head nurse in Poland...Had worked for a security company starting in 2008 as a security guard and worked his way up to management...In his free time he enjoys sport shooting, blogging and video editing...Him and his wife, Luiza, have a son, Babatunji.

PRO Signed by the Vikings on 3/26/15...Played for the Dresden Monarchs of the German Football League in 2014...Spent 2013 with the Wroclaw Giants of the Polish American Football League.

2014 Played for the Dresden Monarchs of the German Football League...Helped the Monarchs advance to the semifinal round of the German Football League playoffs.

2013 Played for the Wroclaw Giants of the Polish American Football League...Was named the 2013 PLFA Best Offensive Lineman Player of the Year...Helped his team to the 2013 Polish Championship.

COLLEGE Attended the Academy of Physical Education from 2006-08 before leaving to pursue dream of playing professional football while working in security.

PREP Played basketball at Jan Kilinski as a prep.



CHIGBO ANUNOBY #62

POSITION: DEFENSIVE TACKLE HEIGHT/WEIGHT: 6-5/320 DOB: 1-4-89

HOMETOWN: JEFFERSON CITY, MO

0/0

COLLEGE: MOREHOUSE ACQUIRED: FA '15 NFL SEASON: 2 VIKINGS SEASON: 1

2014 GP/GS Career GP/GS PS-TEN 0/0

• Was born in London, England and lived there until he was 14.

• Originally signed by the Indianapolis Colts as a rookie free agent following the 2012 NFL Draft.

OFF THE FIELD Pronounced chi-BOO an-uh-NO-bee...Owns separate undergraduate degrees in biology (Lincoln University) and math (Morehouse) and plans to attend medical school following football career...Born in London where he lived until he was 14...Was out of football in 2008 and 2009 while attending Lincoln University before returning to play at Morehouse in 2010.

PRO Joined Vikings on 1/5/15...Spent the 2014 season on the Tennessee Titans practice squad...Was on the Titans practice squad for 4 games in 2013 before being placed on the practice squad/injured list...Was on the Colts practice squad for 2 games in 2012 before being released and signed to the Redskins practice squad for the remainder of the season.

2014 Spent the entire season on the Titans practice squad... Went through training camp and preseason with Tennessee... Released on 8/30 and signed to practice squad on 8/31 where he spent rest of season. **2013** Went through training camp and preseason with Washington before being cut on 8/31...Was out of football until being signed to Tennessee's practice squad on 10/30... Was placed on the practice squad/injured list for the remainder of the season after 4 games on the Titans practice squad.

2012 Was signed by Indianapolis as an undrafted free agent and spent training camp and preseason with Colts...Released on 8/31 and added to practice squad on 9/1...Spent 2 games on Colts practice squad before being released (9/18) and signed to Redskins practice squad (9/25) for the rest of the season.

COLLEGE Played at Lincoln University from 2006-07 before leaving football from 2008-09...Returned to football playing at Morehouse from 2010-11...Played in 21 games recording 93 tackles, 19 TFLs, 4.5 sacks and 6 FFs in 2 seasons at Morehouse... Was named 1st-Team All-SIAC and led the team with 14 TFLs in 2011...Participant in the inaugural NFLPA Collegiate Bowl.

PREP Attended Jefferson City High School...Was a 2-year letterwinner in football...Also participated in wrestling and track and field.

PLAYERS

IISTORY



HISTOR



MATT ASIATA #44

POSITION: RUNNING BACK HEIGHT/WEIGHT: 6-0/219 DOB: 7-24-87 HOMETOWN: SANTA ANA, CA

15/9

Playoffs GP/GS 1/0

· Worked in an industrial supply warehouse and continued to train and pursue his NFL dreams during 2011 season following his release by Vikings.

· Rushed for 3 TDs on 3 different occasions, vs. Philadelphia (12/15/13), vs. Atlanta (9/28/14) and vs. Washington (11/2/14)- 2nd most by a Viking in a career trailing only Adrian Peterson who has accomplished the feat 4 times.

OFF THE FIELD Earned degree in criminal justice...Married to Tangi, couple has 5 children...While out of football for most of 2011 he worked in an industrial supply warehouse in Utah...Brother, Shawn, played RB at Utah.

PRO Has appeared in 42 games and started 10 in his career... Ranks 2nd in Vikings history by rushing for 3 TDs in 3 career games- vs. Philadelphia (12/15/13), vs. Atlanta (9/28/14) and vs. Washington (11/2/14)...Led team with 10 TDs (9 rushing, 1 receiving) while rushing for a career-best 570 vards in 2014...Had 1st career start against Philadelphia (12/15/13) and rushed for 3 TDs...Ran for career-high 115 yards in the 2013 finale vs. Detroit (12/29/13), the final game played in the Metrodome...Signed by Vikings on 1/12/12...Spent part of opening week of 2011 on Vikings practice squad before his release on 9/7/1...Joined Vikings as a rookie free agent for 2011 training camp and preseason.

2014 Appeared in 15 games and started a career-high 9... Set career-highs and led the team in rushing attempts (164), rushing yards (570) and rushing TDs (9) ... Ranked 3rd in NFL with 9 rushing TDs...Recorded 3 rushing TDs vs. Atlanta (9/28) and vs. Washington (11/2), both wins...Caught a career-best 7 passes for a career high 50 receiving yards at Detroit (12/14)...Rushed for a season-high 91 yards on 19 carries in the season finale win vs. Chicago (12/28).

COLLEGE: UTAH ACOUIRED: FA '12 NFL SEASON: 4 VIKINGS SEASON: 4

2013 Played an integral part on special teams and filled in at RB late in the season due to injuries...Tied franchise record with 3 rushing TDs in 1st career start against Philadelphia (12/15)...Became the 1st NFL player since Daunte Culpepper (9/3/00) to rush for 3 TDs in his 1st career start...Had 30 carries for 51 yards vs. Philadelphia...Ran for a career-high 115 rushing yards on 14 carries in the season finale vs. Detroit (12/29).

2012 Saw action in all 16 regular season games and Wild Card playoff...Caught 1st career pass and returned a pair of kickoffs in season opener vs. Jacksonville (9/9)...Had 2 rushing attempts vs. Tennessee (10/7)...Made 53-man roster coming out of preseason after being out of football in 2011.

2011 Signed with the Vikings as an undrafted free agent after the lockout was lifted and spent training camp and preseason with the club...Signed to practice squad on 9/5 and released from practice squad 2 days later on 9/7...Spent rest of 2011 out of football.

COLLEGE Ended Utah career ranked 3rd in school history with 24 career rushing TDs...His 26 career TDs ranked tied for 3rd in school history...Ran for 3 career 100-yard games... Ended tenure at Utah ranked 14th in career rushing yards with 1,748...Scored game-winning 3-yard TD against BYU as a senior...Ran for career-high 156 yards on 36 carries against Utah State in 2009...Ran for 12 TDs in 2008...Had 3 passing completions in 2008, throwing 2 for TDs...Broke leg in collegiate debut against Oregon State in 2007.

PREP Was a standout RB at Hunter High in West Valley, UT...Played basketball and football...Helped team win Utah Class 5A state titles in football and basketball as a junior.

		RU	SHING								
YearGP/GS	No.	Yds.	Avg.	Lg	TD	No	Yds	Avg	Lg	TD	STT
2012 (Min) 16/0	З	9	3.0	5	0	1	2	2.0	2	0	4
Playoffs1/0	0	0	0.0	0	0	0	0	0.0	0	0	0
2013 (Min)11/1	44	166	3.8	39	З	5	13	2.6	8	0	0
2014 (Min)15/9	164	570	3.5	19	9	44	312	7.1	41	1	1
Total42/10	211	745	3.5	39	12	50	327	6.5	41	1	10
Playoffs 1/0	0	0	0.0	0	0	0	0	0.0	0	0	0

Other: 9 KO Returns, 130 vards, 14.4 avg., 22 long

SINGLE-GAME CAREER HIGHS

ASIATA'S NFL TOTALS

Rushing Attempts									
Rushing Yards115 vs. Detroit, 12/29/13									
Rushing TDs3 vs. Philadelphia, 12/15/13; vs.	ning TDs3								
Long Rush									
Receptions7at Detroit, 12/14/14									
Long Reception	ASIATA'S TOUCHDOWNS GAME								
Receiving Yards 50 at Detroit, 12/14/14 vs. Philadelphia, 12/15/13 vs. New England, 9/14/14									

ASIATA'S 100-YARD GAMES Game	
	RUSHES/YDS/TDs
vs. Detroit, 12/30/13	14/115/0

ASIATA'S TOUCHDOWNS	
GAME	PLAY
vs. Philadelphia, 12/15/13	1 run, 1 run, 5 run
vs. New England, 9/14/14	25 pass
vs. Atlanta, 9/28/14	3 run, 6 run, 1 run
vs. Washington, 11/2/14	1 run, 7 run, 2 run
at Detroit, 12/14/14	2 run
at Miami, 12/21/14	1 run, 5 run
Total	13

ASIATA CAREER GAME-BY-GAME (*-start)									
2012Att.	Yards	Avg.	Long	TD	No.	Yards	Avg.	Long	TD
9/9 Jacksonville 0	0	0.0	0	0	1	2	2.0	2	0
10/72	8	4.0	5	0	0	0	0.0	0	0
12/23 @ Houston	1	1.0	1	0	0	0	0.0	0	0
Totals GP/GS: 16/0	9	3.0	5	0	1	2	2.0	2	0
2013Att.	Yards	Avg.	Long	TD	No.	Yards	Avg.	Long	TD
12/15 Philadelphia*	51	1.7	10	З	3	15	5.0	8	0
12/22 @ Cincinnati	INACTIVE								
12/29 Detroit	115	8.2	39	0	2	-2	-1.0	5	0
Totals GP/GS: 11/144	166	3.7	39	3	5	13	2.6	8	0
2014Att.	Yards	Avg.	Long	TD	No.	Yards	Avg.	Long	TD
9/7 @ St. Louis	10	5.0	5	0	1	5	5.0	5	0
9/14 New England*	36	2.8	7	0	5	48	9.6	25t	1
9/21 @ New Orleans* 12	35	2.9	8	0	3	36	12	41	0
9/28 Atlanta*20	78	3.9	12	З	3	22	7.3	12	0
10/2 @ Green Bay* 15	72	4.8	11	0	0	0	0.0	0	0
10/122	-5	-2.5	-2	0	1	18	18.0	18	0
10/19 @ Buffalo6	24	4.0	11	0	1	13	13.0	13	0
10/26 @ Tampa Bay 4	1	0.3	5	0	4	26	6.5	10	0
11/2 Washington 10	26	2.6	2.6	З	4	31	7.8	11	0
11/16 @ Chicago1	2	2.0	2	0	3	12	4.0	7	0
11/23 Green Bay	INACTIVE								
11/30 Carolina*	52	3.7	8	0	4	5	1.3	4	0
12/7 NY Jets* 19	54	2.8	8	0	3	10	3.3	6	0
12/14 @ Detroit*11	36	3.3	9	1	7	50	7.1	10	0
12/21 @ Miami*16	58	3.6	10	2	3	19	6.3	9	0
12/28 Chicago*19	91	4.8	19	0	2	17	8.5	10	0
Totals GP/GS: 15/9164	570	3.5	19	9	44	312	7.1	41	1



JOE BANYARD #23

POSITION: RUNNING BACK HEIGHT/WEIGHT: 5-10/221 DOB: 11-12-88 HOMETOWN: SWEETWATER, TX

2014 GP/GS Career GP/GS 15/018/0

Playoffs GP/GS 0/0

 Returns in 2015 after providing depth at RB and contributing on special teams in 2014 appearing in 15 games after being elevated from the Vikings practice squad following Week 1.

OFF THE FIELD Earned degree in multidisciplinary studies from UTEP with an emphasis on forensic science...Aspires to a career in the FBI or law enforcement following football...2 younger brothers, Nick, who plays basketball at Illinois State, and D'onte Cole, who attends Texas Tech...Growing up in Sweetwater, TX, he hunted rattlesnakes in the annual Rattlesnake Roundup...Played at UTEP when Vikings assistant defensive line coach Robert Rodriguez was on the Miners staff.

PRO Appeared in career-high 15 games providing depth at RB and contributing on special teams in 2014...Spent the entire 2013 offseason with the Vikings and spent Weeks 2 through 14 on the practice squad before being signed to the active roster... Saw 1st career action appearing in the final 3 games of 2013... Was on the Vikings practice squad the final 5 weeks of 2012 regular season and Wild Card playoff week, joining team on 11/12/12...Spent the opening week of the regular season with New Orleans before his release on 9/10/12...Originally signed as a rookie free agent with Jacksonville on 4/30/12 following the draft but was released on 5/14/12.

2014 Was elevated from the Vikings practice following Week 1 and appeared in the remaining 15 games mostly playing on spe**COLLEGE: TEXAS-EL PASO** ACQUIRED: PS '12 NFL SEASON: 3 VIKINGS SEASON: 3

cial teams...Received his 1st NFL carries and totaled 5 rushes for 26 yards vs. Green Bay (11/23) while setting a career-high with 3 receptions for 19 yards when Matt Asiata was out with injury...Rushed a career-high 6 times for 20 yards in the season finale vs. Chicago (12/28).

2013 Played in 3 games, the 1st of his career vs. Philadelphia (12/15)...Was released during final cuts of training camp and then brought back to the Vikings practice squad from Week 2 until being signed to the 53-man roster for the final 3 games of the season...Appeared in 3 games, mostly on special teams... Had 1 catch for 11 yards at Cincinnati (12/22), his 1st career stats.

2012 Joined Vikings practice squad on 11/27 where he spent the remaining 5 weeks of the regular season and playoff week... Spent opening week of regular season with New Orleans after spending preseason and training camp with club...Signed by Saints on 6/7...Originally signed with Jacksonville as a rookie free agent on 4/30, released on 5/14.

COLLEGE Started 14 of his 25 career games at UTEP after transferring from TCU...Ran for 1,455 career yards with 14 TDs for the Miners...Did not see action at TCU...Named to Conference USA Commissioners Honor Roll.

PREP Earned Honorable Mention 3A All-State honors as a DB at Sweetwater (TX) High...Ran for over 1.200 vards and 21 TDs in his senior season...Competed in track and powerlifting in high school...Went to state track meet in the 4x100, 4x200 and 4x400 relays.

EXECUTIVES

ROOKIES

RECORDS

IISTORY

EXTRA POINTS

BANYARD'S NFL TOTALS

		RU	SHING			RECEIVING							
YearGP/GS	No.	Yds.	Avg.	Lg	TD	No	Yds	Avg	Lg	TD	STT		
2013 (Min)3/0	0	0	0.0	0	0	1	11	11.0	11	0	1		
2014 (Min)15/0	21	88	4.2	16	0	9	62	6.9	12	0	2		
Total18/0	21	88	4.2	16	0	10	73	7.3	12	0	3		

Other: 2 KO Returns, 14 yards, 7.0 avg., 8 long

SINGLE-GAME CAREER HIGHS

Rushes 6 vs. Chica	go, 12/28/14
Rushing Yards26 vs. Greer	1 Bay, 11/23/14
Long Rush 16 at Miam	i, 12/21/14
Receptions3	1 Bay, 11/23/14
Receiving Yards 19 vs. Greer	1 Bay, 11/23/14
Long Reception 12 vs. NY Je	ts, 12/7/14
Special Teams Tackle 1 vs. Detro	it, 12/29/13; at Chicago, 11/16/14; vs. Chicago, 12/28/14

BANYARD'S CAREER GAME-BY-GAME (*-start)

2013Att.	Yards	Avg.	Long	TD	No.	Yards	Avg.	Long	TD
12/22 @ Cincinnati 0	0	0.0	0	0	1	11	11.0	11	0
TotalsGP/GS: 3/00	0	0.0	0	0	1	11	11.0	11	0
2014Att.	Yards	Avg.	Long	TD	No.	Yards	Avg.	Long	TD
10/2 @ Green Bay 0	0	0.0	0	0	2	11	5.5	10	0
11/23 Green Bay5	26	5.2	8	0	3	19	6.3	7	0
11/30 Carolina2	8	4.0	5	0	0	0	0.0	0	0
12/7 NY Jets 1	9	9.0	9	0	1	12	12.0	12	0
12/14 @ Detroit2	2	1.0	4	0	0	0	0.0	0	0
12/21 @ Miami5	23	4.6	16	0	2	9	4.5	10	0
12/28 Chicago6	20	3.3	7	0	1	11	11.0	11	0
Totals GP/GS: 15/021	88	4.2	16	0	9	62	6.9	12	0



ANTHONY BARB #55

POSITION: LINEBACKER HEIGHT/WEIGHT: 6-5/255 DOB: 3-18-92 HOMETOWN: SAN PEDRO, CA

n/n

2014 GP/GS 12/12

Career GP/GS Playoffs GP/GS 12/12

 The 2nd-highest LB drafted by Vikings, behind only Hall of Famer Chris Doleman at #4 in 1985, who later moved to DE.

· Earned NFC Defensive Player of the Week after gamewinning play in OT win at Tampa Bay (10/26/14).

OFF THE FIELD Majored in business...Father, Tony Brooks, was a 4th-round draft pick RB by the Philadelphia Eagles in 1992 out of Notre Dame...Has 3 uncles who also played in the NFL...Collegiate teammate and roommate of Vikings 2015 2ndround draft pick LB Eric Kendricks.

HONORS Named NFC Defensive Player of the Week for game at Tampa Bay (10/26/14).

PRO Named to analyst Gil Brandt's NFL.com 2014 All-Rookie team...Ranked 5th in Vikings history for tackles by a rookie with 99 stops...Started 12 games before going on injured reserve (12/27), the 3rd-most starts by a rookie LB in team history...Set Vikings record by notching the 1st game-winning FR TD in OT in club history at Tampa Bay (10/26/14), forcing the fumble, recovering it and returning it 27 yards for the score on 1st play from scrimmage of the OT period...Selected with the #9 overall pick in 2014 NFL Draft after trading from #8 to #9 with Cleveland...The 2nd-highest drafted LB in Vikings history, behind only Chris Doleman at #4 in 1985...Joins Fred McNeill (#17, 1974) as the only other Vikings 1st-round pick from UCLA.

COLLEGE: UCLA ACOUIRED: D1a (#9) '14 NFL SEASON: 2 VIKINGS SEASON: 2

2014 Named to analyst Gil Brandt's NFL.com All-Rookie team...Started season opener at St. Louis (9/7), the lone rookie starter for the Vikings ... Placed on injured reserve on 12/27 ... Ended season ranked 4th on team with 99 tackles, 2nd among Vikings LBs behind Chad Greenway...Started all 12 games he played, the 3rd-most starts in team history by a rookie LB ... Scored game-winning TD at Tampa Bay (10/26) with a 27-yard FR TD on the 1st play from scrimmage of OT, marking the 1st time in team history an OT game was won on a defensive TD and only the 4th time in NFL history an OT game was won on a FR...Named NFC Defensive Player of the Week for game at Tampa Bay...Notched 11 tackles vs. New England (9/14).... Notched 1st career sack at New Orleans (9/21) and had 10 tackles...Sacked Falcons QB Matt Ryan vs. Atlanta (9/28) late in 4th quarter and recorded 10 tackles that game...Had a pair of FRs at Buffalo (10/19), nearly tying the Vikings record of 3 FRs in a game...Notched sack vs. Washington (11/2)....Inactive for game vs. NY Jets (12/7) and at Detroit (12/14) with knee injury.

COLLEGE Started 37 of his 51 career games for Bruins, 10 as a FB early in his career and 27 at LB...Earned All-America praise as a junior and senior...Capped collegiate career with consensus All-America honors as a senior in 2013 and unanimous All-Pac 12 honors...Earned All-America from Walter Camp. AFCA. USA Today, among others...UCLA defensive MVP and team captain...Was a finalist for Butkus, Lombardi and Bednarik Awards as a senior...Ranked 2nd in country with 4 FRs and

EXTRA POINTS

KICKOFF

DACHES

STAFF

LAYERS

2014 SEASON

Sth in country with 5 FFs...Notched 3 FFs against Nebraska in 2013...Was 2nd-Team All-American by Associated Press as a junior in 2012...Named 1st-Team All-Pac 12 as a junior...Ranked 4th in UCLA history with 21.5 tackles for loss in 2012...Ranked 8th in country with 13.5 sacks...Ranked 2nd on team with 83 tackles...Had 8 tackles and 1.5 sacks against Stanford in Pac-12 Championship Game...Had 9 tackles in Holiday Bowl against Baylor...Began his UCLA career as a FB...Started 7 games as a sophomore blocking back and scored his 1st TDs, hauling in an 11-yard score and diving in for a 1-yard rushing TD...Started 4 of his 12 games as a freshman, earning the team Rookie of the Year award.

PREP Was ranked the best athlete in the country as a senior at Loyola High (Los Angeles) by Tom Lemming and Max Preps... Selected to US Army All-America game but could not participate...Rivals had him ranked 5th-best athlete and Scout.com ranked him 10th among LBs...Missed majority of senior season with ankle injury...Earned All-State RB honors with 1,890 yards and 20 TDs as a junior...Standout in track.

RAISING THE BARR

Despite only playing 12 games during his rookie campaign, LB Anthony Barr was 5th in franchise history among all rookies in tackles with 99. Barr notched the 1st-ever defensive TD to win a game in OT in Vikings history at Tampa Bay in 2014.

MOST TACKLES BY A VIKINGS ROOKIE	TACKLES
Harrison Smith, S, 2012	129
Rip Hawkins, LB, 1961	126
Chris Doleman, LB, 1985	109
Tim Newton, DT, 1985	102
Anthony Barr, LB, 2014	99
SACKS IN A SEASON BY VIKINGS ROOKIE LBs	SACKS
Dwayne Rudd, 1997	
Anthony Barr, 2014	4.0
OPPONENT FUMBLE RECOVERIES BY VIKINGS ROOKIES	FRs
Orlando Thomas, S, 1995	4
Carl Eller, DE, 1964	4
Anthony Barr, LB, 2014	

BARR'S NFL TOTALS

	Tack	les								Special
YearGP/GS	Solo	Asst.	Total	Sacks	INTs	PBU	TFL	QBH	FF/FR	Teams
201412/12	72	27	99	4.0	0	3	4.0	13	2/3	0

SINGLE-GAME CAREER HIGHS

Tackles11 at St.	Louis, 9/7/14; vs. New England, 9/14/14
Solo Tackles10 at St.	Louis, 9/7/14
Sack 1.0 at Nev	v Orleans, 9/21/14; vs. Atlanta, 9/28/14; at Tampa Bay, 10/26/14; vs. Washington, 11/2/14
QB Hurries3	npa Bay, 10/26/14; vs. Washington, 11/2/14
Tackles For Loss2	ashington, 11/2/14
Passes Defensed11at New	v Orleans, 9/21/14; at Buffalo, 10/19/14
Fumble Recovery2 at Buf	falo, 10/19/14
Touchdown	nna Bay, 10/26/14 (27 FR)



JOE BERGER #61

POSITION: CENTER/GUARD HEIGHT/WEIGHT: 6-5/305 DOB: 5-25-82

HOMETOWN: NEWAYGO, MI

2014 GP/GS

Career GP/GS 99/38 (4/0-DAL; 34/20-MIA; 61/18-MIN) Playoffs GP/GS 1/0-MIN

 Vikings most veteran lineman entering 11th season and has been flagged for 1 holding penalty in his career.

• Has appeared in 99 career games entering 2015 with 38 starts, 18 of those starts coming with the Vikings.

OFF THE FIELD Earned degree from Michigan Tech in mechanical engineering...Has been active in community outreach during his career...Married to Abigail, the couple has 3 children...Active with *Team Keegan*, a childhood cancer foundation that sends get well packages to young patients across the country...Enjoys building furniture and woodworking projects along with trap shooting in his free time...Recently bought and had restored a 1953 Studebaker truck.

PRO Has appeared in 61 games making 18 starts over the past 3 seasons for Vikings...Has stepped into starting lineup in 5 of the past 6 seasons between Minnesota and Miami...Regular on KOR unit for the Vikings that has posted 6 of the longest KORs in team history since he joined team and has notched 3 KOR TDS...Acquired by Vikings on 9/12/11, the day after the regular season opener...Spent 2011 preseason and training camp with Miami...Signed as an unrestricted free agent on 2/27/09 by Miami from Dallas...Spent final part of 2006 season, 2007 and 2008 seasons with Dallas after being claimed off waivers by COLLEGE: MICHIGAN TECH ACQUIRED: FA '11 NFL SEASON: 11 VIKINGS SEASON: 5

Dallas from Miami on 11/24/06...Played in Dallas when Mike Zimmer was Cowboys defensive coordinator...Saw action in final 3 games as a rookie with Miami in 2005 after spending opening 11 games of season inactive...Joined Miami after being signed off Carolina practice squad on 9/7/05...Was waived in Carolina's final roster cuts on 9/3/05 and signed to Panthers practice squad the following day before being signed by Miami to 53-man roster...Spent training camp and preseason with Carolina in 2005 after being darfted in 6th round (#183).

2014 Started the final 9 games at RG after starter Brandon Fusco was placed on IR...Team went 5-4 in his starts... Appeared in all 16 games...Finished the season having played in 61 consecutive games...Protected QB Teddy Bridgewater on his way to the most productive season by a rookie QB in team history...Blocked for RB Jerick McKinnon's 103-rushing yard effort against one of the NFL's best run defenses at Buffalo (10/19).

2013 Appeared in all 16 games, starting 2, contributing on specials teams and providing depth along the offensive line... Started at LG and RG in place of injured starters Charlie Johnson and Brandon Fusco, respectively vs. Washington (11/7) and vs. Philadelphia (12/15)...Helped backup RB Matt Asiata tie the Vikings record with a 3-TD rushing day in upset win over playoff-bound Eagles...Vikings won both games he started... Played integral role on kickoff return unit that helped rookie WR/KR Cordarrelle Patterson set team records for return yards,

PLAYERS

PLAYOFF RECORDS

HISTORY

KICKOFF

EXTRA POINTS

return average and return TDs...Team led the NFL in average starting field position after kickoffs (27.2).

2012 Played in all 16 games and saw his 1st career playoff action in Wild Card game at Green Bay (1/5/13)...Primarily played on special teams but saw action on offensive line vs. Tennessee (10/7) and vs. Detroit (11/11)...Regular on KO return unit that ranked among NFL leaders in KO return average and was tied for 3rd in the NFL with 6 KO returns of 40+ yards.

2011 Saw time in 13 games with 7 starts...Started at C, RG and LG during season, opening 1 game at C, 4 at RG and 2 at LG...Started his 1st game of season at C vs. Green Bay (10/23), the 1st start of rookie QB Christian Ponder's career...Saw 1st extended action of season at Chicago (10/16), replacing injured starter John Sullivan at C in the 2nd half...Started 4-game span at RG in place of starter Anthony Herrera, the 1st of the 4 games coming at Carolina (10/30)...Started in final 2 games of season at LG in place of starter Steve Hutchinson...Signed by Vikings on 9/12, a day after the season opener at San Diego...Spent training camp and preseason with Miami.

2010 Saw time in 15 games with Miami with career-high 14 starts at C...Started opening 9 games of the season...Missed lone game of season vs. Chicago (11/18) with knee injury.

2009 Started final 6 games of season at C for Miami...Earned 1st career start at Buffalo (11/29)...Played in all 16 games.

2008 Saw time on special teams for Dallas in opening 3 games of the season...Inactive for the final 11 games.

2007 Played in 1 game during season in regular season finale at Washington (12/30)...Inactive for 13 games...Dressed but did not play in 2 games...Was inactive for playoff game.

2006 Spent time with Miami and Dallas during season...Was inactive for all 16 games during season between the 2 clubs... Inactive in 11 games with Miami and 5 with Dallas after being



ROBERT BLANTON #36

POSITION: SAFETY HEIGHT/WEIGHT: 6-1/200 DOB: 9-7-89 HOMETOWN: MATTHEWS, NC

Playoffs GP/GS

1/0

2014 GP/GS 15/13 Career GP/GS 44/16

• Started 13 games at safety in 2014 and recorded 111 tackles.

• Joined former collegiate teammate Harrison Smith in Vikings defensive backfield as rookies in 2012.

OFF THE FIELD Currently enrolled in the executive MBA program at the University of Miami taking classes during the offseason with an expected graduation in 2016...Graduated from the Mendoza College of Business at Notre Dame with degree in finance...Was a 1st LT in Butler's JROTC program... Volunteered as a coach for a youth football team in Mint Hill, NC...Spokesperson for Butler High's D.R.E.A.M. Team and was recognized by the Carolina Panthers as a Panthers Community Captain during one of their games for his outstanding performance in the classroom and the community...Lived in Italy from 1996-2000 while his father served in US Air Force.

PRO Started a career-high 13 games and appeared in 15 in 2014...Played in all 16 games while starting 3 in 2013...Made Ist career start at Baltimore (12/8/13)...Led the Vikings in special teams tackles in 2013 with 19...Saw action in 13 games and Wild Card playoff game as a rookie in 2012, primarily as a special teams contributor...Played most of game at S in place of Smith after his ejection vs. Tennessee (10/7/12)...Selected in Sth round (#139 overall) in 2012...joined former college teammate Smith in the Vikings in the same year in team history.

2014 Started 13 games and appeared in 15 totaling 111 tackles for the NFL's 7th-ranked pass defense...Ranked 3rd on team with 111 tackles...Tied his career-high with 14 tackles in the OT COLLEGE: NOTRE DAME ACQUIRED: D5 (#139) '12 NFL SEASON: 4 VIKINGS SEASON: 4

claimed off waivers from Miami on 11/24.

2005 Saw action in 3 games as a rookie with Miami, each of

the final 3 contests...Inactive in 12 games for the Dolphins...

Signed off Carolina practice squad to Miami's 53-man roster

in Week 1 of season on 9/7 ... Waived following preseason by

Carolina and signed to Panthers practice squad the following

day on 9/4...Originally drafted in 6th round (#183) by Carolina.

COLLEGE Was a 28-game starter at Michigan Tech at RT...

Earned 1st-Team All-Great Lakes Intercollegiate Conference

honors as a junior and senior...Earned Jim Langer Award as the

top lineman in the Cactus Bowl, the Division II all-star game...

PREP Earned All-Conference honors and Academic All-State

as a senior...Played 2 seasons of football at Newaygo High in

Michigan...Served as team captain as a senior...Competed in

Year..... GP/GS

2006 (Mia/Dal).....0/0

2010 (Mia).....15/14

2011 (Min)13/7

Started 3 games as a redshirt freshman in 2001 at LT.

field events on track team.

BERGER'S CAREER GAMES/STARTS

victory vs. NY Jets (12/7)...Snagged his 1st career INT against Kyle Orton and also added his 1st career FR at Buffalo (10/19)... Had 3 games with 10+ tackles.

2013 Played in all 16 games while starting 3...Played a key role on special teams and led the Vikings in special teams tackles with 19...Earned his 1st career start at Baltimore (12/8)...Started and set a career-high in tackles with 14 vs. Detroit (12/29)...Tied for 2nd-most tackles in a game by a Vikings DB in 2013 with his 14 stops against Detroit, trailing only Andrew Sendejo's 17 tackles vs. Washington.

2012 Saw action in 13 games and the Wild Card playoff game at Green Bay (1/5/13)...Notched season-high with 5 tackles vs. Tennessee (10/7), playing the majority of the game after Smith was ejected from the game.

COLLEGE Appeared in 50 consecutive games at Notre Dame, making 26 starts...Missed only the Week 1 game as a freshman in 2008...Totaled 193 career tackles with 19 TFLs, 16 pass breakups and 8 INTs...Had 70 tackles as a senior...Blocked a Utah punt on 11/13/10 and returned it 8 yards for a TD, the 1st ND player to block a punt for a TD since 2008...Had 2 career TDs at Notre Dame; the 1st was a 47-yard INT return vs. Purdue on 9/27/08...Led ND with 9 tackles and 1 INT vs. Miami in the 2010 Sun Bowl...Started final 4 games as a freshman.

PREP Named 1st-Team All State in 2006 and 2007 at Butler High School in Matthews, NC...2007 Defensive Player of the Year by the Charlotte Observer...Blocked 6 kicks as a senior and added 94 tackles and 5 INTs...Named 2nd-Team All State in 2005...Standout in basketball and track, surpassing 21 feet in the long jump and 6'10" in the high jump.

BLANTON'S NFL TOTALS

		Tackles								Special
YearGP/GS	Solo	Asst.	Total	Sacks	INTs	PBU	TFL	QBH	FF/FR	Teams
2012 (Min) 13/0	4	1	5	0.0	0	1	1.0	0	0/0	10
Playoffs1/0	0	0	0	0.0	0	0	0.0	0	0/0	1
2013 (Min)16/3	40	19	59	0.0	0	6	1.0	0	0/0	19
2014 (Min) 15/13	76	35	111	0.0	1 (1)	4	0.0	1	0/1	1
Totals44/16	120	55	175	0.0	1 (1)	11	2.0	0	0/1	30
Playoffs 1/0	0	0	0	0.0	0	0	0.0	0	0/0	1

SINGLE-GAME CAREER HIGHS

Tackles	14	vs. Detroit, 12/29/13, vs.	NY Jets, 12/7/14
Tackle For Loss	1	vs. Tennessee, 10/7/12, v	/s. Detroit, 12/29/13
Passes Defensed	3	vs. Carolina, 11/30/14	BLANTON'S INT
Interceptions	1	at Buffalo, 10/19/14	GAME
Fumble Recoveries	1	at Buffalo, 10/19/14	at Buffalo, 10/
Special Teams Tackles	3	at Chicago 9/15/13	Total

BLANTON'S INT Game		
GAME	QB	INT (YDS)
at Buffalo, 10/19/14	Kvle Orton	
Total		



BRANDON BOSTICK #81 POSITION: TIGHT END COL

HEIGHT/WEIGHT: 6-3/250 DOB: 5-3-89

HOMETOWN: FLORENCE, SC

2014 GP/GS 13/0-GB Career GP/GS 24/0-GB Playoffs GP/GS 2/0-GB

 Teammates at Newberry with Vikings 2015 draftee LB Edmond Robinson.

• Signed by the Packers as an undrafted free agent after participating in the team's rookie camp on a tryout basis.

OFF THE FIELD Majored in sports management...Aspires to a career in teaching and coaching following his playing days... Cousin, Akeem Bostick, is a pitcher in the Houston Astros organization.

PRO Signed with Vikings on 2/18/15 off waivers from Green Bay...Has appeared in 24 games, all with Green Bay, totaling 9 catches for 123 yards and 2 TDs in his career...Played in a careerbest 13 games in 2014...Appeared in 11 games in 2013...Signed by the Packers as an undrafted free agent after participating in the team's rookie orientation camp on a tryout basis in 2012... Spent the entire 2012 season on the Packers practice squad... Member of 3 NFC North title teams (2012-14).

2014 Appeared in career-high 13 games playing mostly special teams...Played in both playoff games...Caught 2 passes for 3 yards including a 1-yard TD vs. Chicago (11/9)...Missed 3 games,

BOSTICK'S NFL TOTALS

	RECEIVING								
Year GP/GS	No.	Yds.	Avg.	Lg	TD				
2013 (GB)11/0	7	120	17.1	26	1				
2014 (GB)13/0	2	3	1.5	2	1				
Playoffs2/0	0	0	0.0	0	0				
Total24/0	9	123	13.7	26	2				
Plavoffs2/0	0	0	0.0	0	0				

SINGLE-GAME CAREER HIGHS

Receptions3	
Receiving Yards 42 vs. Philadelphia, 11/10/13	
Long Reception	
Touchdown	1

COLLEGE: NEWBERRY ACQUIRED: W (GB) '15 NFL SEASON: 3 VIKINGS SEASON: 1

at Seattle (9/4), vs. Philadelphia (11/16) and at Minnesota (11/23) due to injury.

2013 Appeared in 11 games and had 7 receptions for 120 yards and a TD...Had a career game vs. Philadelphia (11/10) catching 3 passes for 42 yards, including a 22-yard TD...Was placed on season-ending IR on 12/21.

2012 Spent the entire season on Green Bay's practice squad... Went through training camp and preseason with Green Bay after originally joining club as a rookie free agent on a tryout basis at rookie camp, joining team on 5/30.

COLLEGE A 4-year letterwinner at WR finished near the top of Newberry's record books in every major receiving category... Played in 39 games with 24 starts...Totaled 136 receptions, 1,935 receiving yards, 19 receiving TDs...Added 21 carries for 122 yards and 3 TDs during his career...Earned 2nd-Team All-SAC honors as a senior...Played 1 season of basketball at Newberry appearing 19 games and 5 starts.

PREP Attended West Florence HS where he was an all-state, all-region selection playing both WR and LB...Lettered in both football and basketball all 4 years.

BOSTICK'S TOUCHDOWNS

GamePlay
vs. Philadelphia, 11/10/13 22 pass from S. Tolzien
vs. Chicago, 11/9/141 pass from A. Rodgers

RECORDS

IISTORY

COACHES







TEDDY BRIDGEWATER #5

POSITION: QUARTERBACK HEIGHT/WEIGHT: 6-2/215 DOB: 11-10-92 HOMETOWN: MIAMI, FL

Playoffs GP/GS

0/0

2014 GP/GS 13/12 Career GP/GS 13/12

• Set virtually every Vikings record for a rookie QB in his debut season, going 6-6 as a starter.

 Named Pepsi Rookie of the Year, selected as QB on PFWA's All-Rookie team and twice named Pepsi NFL Rookie of the Week for games vs. Atlanta (9/28/14) and vs. Carolina (11/30/14).

OFF THE FIELD Earned bachelor's degree in December 2013, majoring in sports administration...Mother, Rose Murphy, is a breast cancer survivor...Mother took part in Vikings tradition of sounding the Gjallarhorn vs. Detroit (10/12/14) as part of Breast Cancer Awareness Month...Prior to NFL Draft, he followed through on a promise he made his mother as a youngster that he would get her a pink Escalade, presenting the gift to her with the help of Cadillac...Played on the same 7-on-7 team, South Florida Express, as college and current teammate DE B.J. DuBose...Served as Grand Marshall of the 2015 Kentucky Derby and gave the "Riders Up" command at the start of the race.

HONORS Named the Pepsi NFL Rookie of the Year...Named to 2014 PFWA All-Rookie tearm...Selected twice as Pepsi NFL Rookie of the Week for games vs. Atlanta (9/28/14) and vs. Carolina (11/30/14)...Named Vikings Rookie of the Year and Offensive Player of the Year.

PRO Set virtually every Vikings rookie QB record...Posted 6-6 record in his 12 starts in 2014...Ranked among the NFL's top QBs in the month of December in passer rating and completion percentage...Posted the 3rd-highest completion percentage by a rookie QB...Matched Vikings single-season record with 4 comeback wins, the most by a rookie...Drafted #32 overall in 2014 with a choice obtained from Seattle in trade...The 4th QB the Vikings have drafted in the 1st round in franchise history... Was the 3rd QB selected in 2014 NFL Draft behind Blake Bortles (#3, Jacksonville) and Johnny Manziel (#22, Cleveland).

2014 Posted best season by a Vikings rookie QB in team history on his way to being named Pepsi NFL Rookie of the Year... Named to PFWA All-Rookie team...Finished season with one of the top performances by a QB in the NFL in December 2014.. Twice named Pepsi NFL Rookie of the Week during season... Saw 1st game action at New Orleans (9/28) when he came in during the 2nd quarter for injured starter Matt Cassel and hit 12 of 20 passes for 150 vards and ran 6 times for 27 vards...Became the 3rd Vikings rookie QB to win his 1st career start with 41-28 outing vs. Atlanta (9/28), throwing for 317 yards, the most by Vikings rookie in their 1st start and running for 1st career TD. Led team back from 4th quarter deficit for the win and connected with TE Rhett Ellison on a 2-point conversion pass en route to Pepsi NFL Rookie of the Week honors...Started 2nd career game and suffered 1st loss vs. Detroit (10/12), throwing 1st INTs of career and was sacked 8 times...Threw 1st career TD to Cordarrelle Patterson on a 4-yard score at Buffalo (10/19)... Won 1st career road game and 2nd game overall at Tampa Bay (10/26), leading team back from 4th quarter deficit to tie game 13-13 as time expired and force OT. Game was won on FR TD by fellow rookie Anthony Barr....Won 2nd consecutive game vs. Washington (11/2), bringing team back from a 4th-quarter deficit for the 3rd time on the season...Threw season-high 2 TDs vs. Green Bay (11/23) to Chase Ford and Greg Jennings... Matched season-best 2 TDs vs. Carolina (11/30), hitting Kyle Rudolph and Jennings for scores in 31-13 win to earn 2nd Pepsi

COLLEGE: LOUISVILLE ACQUIRED: D1b (#32) '14 NFL SEASON: 2 VIKINGS SEASON: 2

NFL Rookie of the Week honor...Engineered 4th comeback win of the season vs. NY Jets (12/7) to tie team record. Hit Jarius Wright on 87-yard TD pass in OT for 2nd-longest OT game winner in NFL history and the 3rd-longest pass play in Vikings history...Set Vikings rookie record with 31 completions at Detroit (12/14)...Connected with WR Adam Thielen on a 44-yard TD vs. Chicago (12/28) in season finale.

COLLEGE Helped lead a resurgence at Louisville, winning back-to-back Big East titles (2011-2012) and making 3 bowl appearances, winning 2- the Sugar Bowl over #4-ranked Florida to cap the 2012 season and the Russell Athletic Bowl over Miami in 2013, his final collegiate game...In his final 2 seasons, guided the Cardinals to a 23-3 record...In only 3 seasons at Louisville, left the school tied for the team record with 27 wins (27-9 as a starter), matching the wins of Dave Ragone (27-10)... Set school record with a 68.4% completion percentage and threw only 24 INTs in 1,142 pass attempts...As a junior in 2013, took team to 12-1 mark and win over Miami in bowl game ... Only loss of the season came against Central Florida...Named 2nd-Team All-American Athletic Conference with 1st-Team honors going to fellow 1st-round QB Bortles...Earned 2012 Big East Offensive Player of the Year as team won 2nd straight Big East title...Named MVP of 2013 Sugar Bowl win over #4-ranked Florida, 33-23...Made 1st start vs. Marshall in 2011...Was 0-3 in 1st 3 starts of his career before notching 1st win over Rutgers... Went 5-2 as a starter for final 7 games of freshman campaign.

PREP 3-year starter at QB for Northwestern (Miami) program... Ranked as #2 dual-threat QB in the country by Rivals.com... Selected to US Army All-American Bowl...Guided team to Class 6A state semis as a senior...Named 2nd-Team All-State (6A) as a junior...Led team to 6A state title game as a sophomore, falling to Seminole High...Set Dade County record with 7 TD passes in a game against Hialeah-Miami Lakes.



Supporting breast cancer survivors and awareness is a cause especially close to Teddy Brigewater and one he has embraced early in his Vikings career.

BRIDGEWATER'S NEL TOTALS Year.....GP/GS Att Comp Pct Yds TD INT Lg Sk/Yds Rtg Rush Yds TD 2014 (Min)..... 13/12 402 259 64.4 2,919 14 12 87t 39/249 85.2 47 209 Record as Starter (regular/playoffs): 6-6; 6-6 in 2014. SINGLE-GAME CAREER HIGHS Attempts 42..... 42 Tampa Bay, 10/26/14 Passing Yards 317..... vs. Atlanta, 9/28/14 Interceptions3.... vs. Detroit, 10/12/14 Long Pass 87t vs. NY Jets, 12/7/14 Rushes...... 6..... at New Orleans, 9/21/14 Rushing TD 1..... vs. Atlanta, 9/28/14

BRIDGEWATER'S CAREER GAME-BY-GAME (* starts; scores for games started only; games with 100+ passer rating in bold)

2014 MINNESOTA Att.	Comp.	Yards	Pct.	TD	INT	Lg	Sk/Yds	Rating	Rush	Yds	TD	Score
9/7@ St. Louis DI	D NOT P	LAY										
9/14 New England DI	D NOT P	LAY										
9/21@ New Orleans 20	12	150	60.0	0	0	41	2/15	83.3	6	27	0	
9/28 Atlanta* 30	19	317	63.3	0	0	52	0/0	98.9	5	27	1	W 41-28
10/2@ Green Bay IN	ACTIVE											
10/12 Detroit*	23	188	62.1	0	3	18	8/45	41.3	3	11	0	L 3-17
10/19@ Buffalo* 26	15	157	57.7	1	2	38	5/39	56.1	1	7	0	L 16-17
10/26@ Tampa Bay* 42	24	241	57.1	1	0	28	1/6	81.5	1	3	0	W 19-13(OT)
11/2 Washington* 42	26	268	61.9	1	0	22	2/16	88.2	3	20	0	W 29-26
11/16@ Chicago*	18	158	64.2	1	1	24	2/11	76.2	4	2	0	L 13-21
11/23 Green Bay*	21	210	56.8	2	1	23	2/14	79.8	5	32	0	L 21-24
11/30 Carolina*	15	138	71.4	2	0	35	3/20	120.7	2	12	0	W 31-13
12/7 NY Jets*27	19	309	70.3	2	1	87t	3/12	117.7	3	7	0	W 30-24(OT)
12/14@ Detroit*41	31	315	75.6	1	2	40	4/31	84.9	3	30	0	L 14-16
12/21 @ Miami* 26	19	259	73.1	2	1	40	4/12	114.1	5	13	0	L 35-37
12/28Chicago*25	17	209	68.0	1	1	44t	3/19	90.2	6	18	0	W 13-9
Totals402	259	2,919	64.4	14	12	87t	39/249	85.2	47	209	1	

READY BRIDGEWATER

Teddy Bridgewater re-wrote the Vikings record book for rookie QB performances in 2014, going 6-6 as a starter en route to All-Rookie honors and the Pepsi NFL Rookie of the Year in fan voting. His 12 starts are the most by a Vikings rookie QB and he is the 4th Vikings QB drafted in the 1st round in club history

NFL ROOKIE COMPLETION PERCENTAGE LEADERS

QB, SEASON%
Ben Roethlisberger, Pittsburgh, 200466.4% (196/295)
Robert Griffin III, Washington, 2012
Teddy Bridgewater, Minnesota, 2014 64.4% (259/402)

VIKINGS ROOKIE COMPLETION PERCENTAGE LEADERS

QB, SEASON	%
Teddy Bridgewater, 2014	64.4%
Fran Tarkenton, 1961	.56.1%

VIKINGS 100+ PASSER RATING GAMES BY ROOKIES

QB, SEASON	ES
Teddy Bridgewater, 2014	. 3
Fran Tarkenton, 1961	3

VIKINGS TOP PASSER RATING GAMES BY ROOKIES

QB, GAME	.100+ GAMES
Fran Tarkenton, vs. Chicago, 9/17/61	148.6
Fran Tarkenton, vs. Los Angeles, 12/3/61	
Teddy Bridgewater, vs. Carolina, 11/30/14	120.7
Teddy Bridgewater, vs. NY Jets, 12/7/14	

DECEMBER TO REMEMBER

1

Rookie signal caller Teddy Bridgewater played his best football late in the season for the Vikings and posted some of the top numbers league-wide among QBs in the month of December. He completed over 70% of his passes in 5 of the final 6 games of the season. In his first exposure to cold-weather starts, Bridgewater went 3-0 at home late in the season, with game-time temps of 12, 32 and 15 degrees against Carolina, NY Jets and Chicago respectively. He tossed the 2nd-longest OT game-winning TD pass in NFL history to Jarius Wright (87t) to win the NY Jets game (12/7/14).

2014 NFL YARDS PER ATTEMPT IN DECEMBER

QB	YDS/ATT
Teddy Bridgewater	
Ben Roethlisberger	
Tony Romo	

2014 NEL COMPLETION % IN DECEMBER

ÚR	
Tony Romo	
Teddy Bridgewater	
Ben Roethlisberger	

2014 NFL PASSER RATING IN DECEMBER

QB	RATING
Tony Romo	
Ben Roethlisberger	
Eli Manning	
Teddy Bridgewater	

DACHES

PLAYERS

PLAYOFF RECORDS

HISTORY

BRIDGEWATER'S CAREER 4TH-QUARTER/OVERTIME COMEBACK WINS

	Final	Pre Drive		Drive	Drive		Start	Last	Drive	Net	Time
DateOpponent	Score	Score	QTR	Start	End	Scoring Play	LOS	LOS	Plays	Yds	Poss.
9/28/14 vs. Atlanta	41-28	27-28	4	14:41	10:50	Asiata 1 run	MV22	AF1	9	78	3:51
10/26/14 at Tampa Bay	19-13	10-12	4	2:02	0:00	Walsh 38 FG	MV20	TB19	9	61	2:02
11/2/14 vs. Washington	29-26	21-26	4	9:01	3:27	Asiata 1 run; 2 pt run	MV27	WR1	12	73	5:34
12/7/14vs. NY Jets	30-24	24-24	OT	12:00	10:21	Wright 87t catch	MV8	MV13	З	82	1:39

BRIDGEWATER'S TOUCHDOWNS

GAME	Play
vs. Atlanta, 9/28/14	
@ Buffalo, 10/19/14	
@ Tampa Bay, 10/26/14	17 pass to G. Jennings
vs. Washington, 11/2/14	20 pass to C. Ford
@ Chicago, 11/16/14	7 pass to R. Ellison
vs. Green Bay, 11/23/14	
vs. Carolina, 11/30/14	4 pass to K. Rudolph, 17 pass to G. Jennings
vs. Jets, 12/7/14	
@ Detroit, 12/14/14	
@ Miami, 12/21/14	
vs. Chicago, 12/28/14	
Total	

BIG PLAY TEDDY

Teddy Bridgewater hit the longest pass play in team history by a rookie to Jarius Wright to win the Jets game in 2014 and earned a spot in the Vikings record book along the way.

LONGEST PASS PLAYS IN VIKINGS HISTORY

PLAY	YDS
G. Frerotte to B. Berrian, vs. Chicago (10/30/08)	.99t
F. Tarkenton to C. Ferguson, at Chicago (11/11/62)	89t
T. Bridgewater to J. Wright, Minnesota vs. NYJ (12/7/14).	87t
G. Frerotte to B. Berrian, vs. Detroit (10/12/08)	86t
W. Moon to Q. Ismail, vs. Detroit (9/10/95)	85t
I. Kann to G. Washington, vs. St. Louis (10/8/67)	85t

GOING DEEP IN OVERTIME

Teddy Bridgewater gave the Vikings a walk-off OT win vs. NY Jets (12/7/14) with the longest overtime TD pass in Vikings history and the 2nd-longest OT TD pass in NFL history.

LONGEST GAME-WINNING OT TD PASSES IN VIKINGS HISTORY

PLAY	
T. Bridgewater to J. Wright, vs. NYJ (12/7/14)	
W. Moon to C. Carter, vs. Chicago (12/1/94)65t	

LONGEST GAME-WINNING OT TD PASSES IN NFL HISTORY R. Jaworski to M. Quick, Philadelphia vs. Atlanta (11/10/85)....99t

T. Bridgewater to J. Wright, Minnesota vs. NYJ (12/7/14) 87t



CARTER BYKOWSKI #60

POSITION: TACKLE HEIGHT/WEIGHT: 6-7/313 DOB: 7-25-90 Hometown: Eden Prairie. MN

2014 GP/GS 0/0 Career GP/GS

Playoffs GP/GS

 Spent the 2013 and 2014 seasons on the 49ers practice squad before joining the Vikings 53-man roster during Week 15 in 2014.

• Played prep football at Eden Prairie (MN) High School under Head Coach Mike Grant, son of Hall of Fame Coach Bud Grant.

OFF THE FIELD Earned degree in business management at lowa State...Is the youngest of 3 boys in his family...Brother, Matt, played QB and TE at Minnesota State, the home of the annual Vikings training camp...Father played basketball at South Dakota...Enjoys hunting and fishing.

PRO Originally drafted by the San Francisco 49ers in the 7th round (#246 overall) of the 2013 NFL Draft...Spent training camp and preseason with the 49ers before being released during final roster moves and then signed to the practice squad... Spent the entire 2013 season and 1st 14 weeks of the 2014 season on the 49ers practice squad before being signed to the Vikings 53-man roster and was inactive for the final 2 games of the season.

2014 Went to training camp with the 49ers and played in 4 preseason games, making 1 start...Released during final roster cuts (8/30) before being signed back to the 49ers practice

COLLEGE: IOWA STATE ACQUIRED: PS (SF) '14 NFL SEASON: 2 VIKINGS SEASON: 2

squad (8/31)...Signed by the Vikings to the 53-man roster off the 49ers practice squad leading up to Week 15 and was inactive for the final 2 games of the season after joining Vikings on 12/10.

2013 Signed to the 49ers practice squad (9/2) where he spent the entire season...Went through the preseason with the 49ers before being cut during final roster moves (8/31)...Drafted in 7th round (#246 overall) by 49ers.

COLLEGE Earned All-Big 12 Honorable Mention by coaches and the Associated Press following his senior season...Helped lead lowa State to an appearance in the Liberty Bowl in his final year after starting all 12 games...Named lowa State's Offensive Lineman of the Year following the 2012 season...Appeared in 13 games, making 4 starts, as a junior...Appeared in 8 games in his 1st season playing offensive line in 2010...Redshirted in 2009 as he made the transition from TE to OT...As a true freshman in 2008, caught 3 passes for 21 yards.

PREP Played football under Mike Grant, son of legendary former Minnesota Vikings coach Bud Grant, at Eden Prairie (MN) High School...Led team to back-to-back Minnesota 5A championships as a junior and senior in 2007 and 2008... Caught 11 passes for 194 yards and 9 TDs as a senior...Earned 3 letters in basketball and football...Captain of the basketball team as a senior.

EXTRA POINTS



JALIL CARTER #39

Playoffs GP/GS

3/3-CFL

POSITION: CORNERBACK HEIGHT/WEIGHT: 6-2/205 DOB: 7-18-89 HOMETOWN: TOLEDO, OH

2014 GP/GS	Career GP/GS
12/12-CFL	33/33-CFL

· 3-year CFL veteran who signed with the Vikings on 1/15/15. Member of Grey Cup winning Toronto Argonauts in 2012.

· Originally joined the NFL as an undrafted free agent signing with the St. Louis Rams on 7/29/11 before being cut on 8/9/11.

OFF THE FIELD Joins LB Brian Peters as Vikings who played in the CFL in 2014...A business and organizational leadership major with 1 year remaining to earn bachelors degree...Engaged to Tia Theodosopoulos...The couple has a daughter, Jaylee, who will turn 4 in October

PRO Signed with the Vikings on 1/15/15 after a 3-year CFL career...Has appeared and started in 34 regular season games in the CFL for the Toronto Argonauts...Also started 3 playoff games including the 2012 Grey Cup...Was a member of the Argonauts 2012 Grey Cup winning team...Career 114 tackles, 6.0 sacks and 1 INT ... Played 1 game in the AFL for the Cleveland Gladiators in 2012...Originally joined the NFL as an undrafted free agent signing with the St. Louis Rams on 7/29/11 before being cut on 8/9/11.

2014 Started all 12 regular season games he appeared in for Toronto, recording 48 tackles and 5.0 sacks before being placed on the injured list.

Solo

Tackles

Asst.

Total

18

10

48

48

114

10

0

COLLEGE: AKRON ACOUIRED: FA '15 NFL SEASON: 1 VIKINGS SEASON: 1

2013 Appeared in and started 17 regular season games for the Argonauts...Totaled 48 tackles, 1.0 sack and 1 INT...Played but did not record any stats in team's Eastern Final loss.

2012 Signed with the Cleveland Gladiators of the AFL and played in 1 game recording 1 INT...Signed with the Toronto Argonauts playing and starting in 4 regular season games before being placed on the team's practice roster from Week 7 to Week 18...Did not dress for the team's Eastern Semifinal game but started and had 5 tackles in the team's Eastern Final victory...Started and had 5 tackles in the 100th Grey Cup, when the Argonauts captured the CFL's championship over Calgary.

2011 Signed with the St. Louis Rams as an undrafted free agent on 7/29/11 after the lockout was lifted ... Released on 8/9/11 after brief stint in training camp.

COLLEGE Played from 2007-10 at Akron appearing in 47 games with 22 starts...Played both offense and defense in his career with the Zips starting 14 games at S and 8 at WR... Played WR his final season at Akron...Totaled 70 career tackles. 4.5 TFLs, 2.0 sacks and 2 INTs...Was 2nd on the team his senior season with 30 receptions for 412 yards and 2 TDs.

PREP Attended St. John's Jesuit HS in Toledo where he earned all-city league honors as a senior...Sprinter on the track team, placing 11th at state in the 100-meter dash his senior year.

TFL

QBH

FF/FR

0/0

0/0

0/1

0/0

0/0

0/1

0/0

2014 SEASON **CARTER'S CFL TOTALS** Year.....GP/GS 2012 (Tor).....4/4 2013 (Tor).....17/17 Playoffs 1/1

Playoffs......2/2

2014 (Tor)..... 12/12

0.0 VIKINGS ORIGINAL STARTING LINEUP

Sacks

0.0

0.0

1.0

0.0

5.0

6.0

INTs

٥

0

1

0

n

1

0

PBU

The Vikings have seen the NFL change dramatically over the years. The players who started the upset win over Chicago in the 1961 opener were a mix of future stars and aging veterans who were embarking on a new adventure with the NFL's fledgling franchise. The team started veteran signal-caller George Shaw instead of rookie phenom Fran Tarkenton, a footnote in history to Tarkenton's Hall of Fame career. Tarkenton came off the bench late in the 1st quarter to spearhead the Vikings to a win over the same Bears club that posted a dominating 30-7 win only two weeks prior in a preseason game played in Cedar Rapids, IA.

Tarkenton thew 4 TDs passes and hit on 17-of-23 for 250 yards. The Vikings opened the scoring in the game with a Mike Mercer FG. Tarkenton connected with Bob Schnelker on the 1st TD pass of his career on a 14-yard toss. Tarkenton went on to throw TDs to Jerry Reichow from 29 yards, Hugh McElhenny from a yard out and ran for a 3-yard TD himself on a QB keeper. He rounded out the day with a 2-yard TD pass to Dave Middleton and the upstart Vikings notched a 37-13 win.

VIKINGS STARTING LINEUP IN 1961 OPENER VS. CHICAGO

WRDave Middelton, 6-1, 190, 7th Year, Auburn
LT Grady Alderman, 6-3, 235, 2nd Year, Detroit
LG Gary Huth, 5-11, 228, 4th Year, Wake Forest
C Bill Lapham, 6-3, 250, 2nd Year, Iowa
RGMike Rabold, 6-2, 240, 3rd Year, Indiana
RT Frank Youso, 6-4, 260, 4th Year, Minnesota
TE Bob Schnelker, 6-4, 215, 9th Year, Bowling Green
WR Dick Haley, 5-10, 195, 2nd Year, Pittsburgh
QBGeorge Shaw, 6-0, 185, 7th Year, Oregon
HB Hugh McElhenny, 6-1, 190, 10th Year, Washington
FB Mel Triplett, 6-1, 215, 7th Year, Toledo

VIKINGS STARTING LINEUP IN 1961 OPENER VS. CHICAGO

DE	Jim Marshall, 6-3, 230, 2nd Year, Ohio State
DT	Bill Bishop, 6-4, 250, 10th Year, North Texas State
DT	Ed Culpepper, 6-1, 255, 4th Year, Alabama
DE	Don Joyce, 6-3, 255, 11th Year, Tulane
LB	Dick Grecni, 6-1, 230, Rookie, Ohio
LB	Rip Hawkins, 6-3, 230, Rookie, North Carolina
LB	Clancy Osborne, 6-3, 217, 3rd Year, Arizona State
СВ	Jack Morris, 6-0, 190, 4th Year, Oregon
CB D	ick Pesonen, 6-0, 190, 2nd Year, Minnesota-Duluth
SS	Rich Mostardi, 5-11, 188, 2nd Year, Kent State
FS	.Charlie Sumner, 6-1, 195, 5th Year, William & Mary

EXECUTIVES

OACHES

STAFF

PLAYERS

ROOKIES





AUDIE COLE #57

POSITION: LINEBACKER HEIGHT/WEIGHT: 6-5/248 DOB: 6-1-89 HOMETOWN: MONROE, MI

2014 GP/GS 16/1 Career GP/GS 34/6 Playoffs GP/GS 1/0

• Has stepped into starting lineup 6 times in 2013-14 for the Vikings, 5 starts at MLB in 2013 and 1 at WLB in 2014.

Involved in Golden Gloves boxing as a youth.

OFF THE FIELD Cut his trademark long hair during 2013 offseason and donated to charity program benefitting youth fighting cancer- Children With Hair Loss- in Michigan...Took part in 2013 and 2015 Minnesota Governor's Fishing Opener helping youth get involved in outdoor activities and helping promote outdoors programs through Minnesota Department of Natural Resources...Graduated from NCSU in 2011 with a parks, recreation and tourism degree...A Golden Cloves winner in boxing... Enjoys waterfowl and deer hunting along with walleye fishing.

PRO Has played in 34 games making 6 starts...Started 1 game in 2014 contributing mostly on special teams...Has led the team in tackles twice in his 6 career starts...Started 5 games in 2013 after playing in 5 as a rookie in 2012...Was released on 11/7/13 prior to the Washington game and re-signed after clearing waivers on 11/9/13...Made his 1st career start at Green Bay (11/24/13) and hal 1st sack when he led team with season-best 18 tackles, 2 TFLs and 1.0 sack...Selected in 7th round (#210) by Vikings in 2012.

2014 Saw action in all 16 games while starting 1, the season finale vs. Chicago (12/28)...Was 2nd on the team in special teams tackles with 12...Started in place of injured Chad Greenway at WLB vs. Chicago (12/28) and led the team with 14 tackles in regular season finale...Totaled 16 tackles on defense along with 1 TFL and 1 PBU...Had a career best 2 special teams tackles on 4 occasions - vs. Atlanta (9/28), vs. Washington (11/2), at Chicago (11/16) and vs. NY Jets (12/7).

2013 Appeared in 13 games while starting 5... Was released on 11/7 prior to the Washington game and re-signed after clearing waivers on 11/9...Played mainly on special teams until

COLLEGE: NORTH CAROLINA STATE ACQUIRED: D7a (#210) '12 NFL SEASON: 4 VIKINGS SEASON: 4

his 1st career start at Green Bay (11/24) when he had a team season-best 18 tackles, 2 TFLs and 1.0 sack...Started 5 straight games at MLB...Registered 12 tackles at Chicago (12/1) and at Baltimore (12/8)...Totaled 49 tackles, 3.0 TFLs, 1.0 sack and 3 PBUs in limited time...Also added 3 special teams tackles...Was injured at Cincinnati (12/22) and placed on IR on 12/27.

2012 Earned spot on special teams as a rookie...Saw time in 5 regular season games and in the Wild Card playoff contest at Green Bay (1/5/13)...Made NFL debut vs. San Francisco (9/23)...A longshot to make the team as a 7th-round draft pick, he cracked the 53-man roster with a strong preseason performance, returning a pair of INTs for TDs against Buffalo on back-to-back defensive plays.

COLLEGE Finished his career at N.C. State ranked 12th in school history with 328 tackles...His 32.5 TFLs rank 13th and his 15 sacks rank him 10th in school history...Led the team in tackles in his final 3 seasons at State...A semi-finalist for the 2011 Butkus Award after he led the team with 132 tackles... Started every game at MLB in 2011 after moving to the position during spring drills...Recorded a career-high 16 tackles at Cincinnati and vs. Georgia Tech in 2011...Tied for the team lead in tackles with 97 in 2010 and led the defense with 809 defensive snaps...Led the team with 12 tackles and nabbed his 1st INT at Central Florida in 2010 and was named ACC Defensive Player of the Week by the league for his performance...Team's leading tackler in 2009 with 85 stops while making all 12 starts...Recipient of the team's Al Michaels Award for selfless play...Redshirted in 2007.

PREP Attended Monroe HS in Monroe, MI where he played QB, S and LB...Threw for 3,285 yards and 23 TDs in his career... Named All-League as a senior...3-year starter at QB and played defense as a senior...Lettered in baseball and basketball, in addition to football.

COLE'S NFL TOTALS

		Tackles								Special
YearGP/GS	Solo	Asst.	Total	Sacks	INTs	PBU	TFL	QBH	FF/FR	Teams
2012 (Min)5/0	0	0	0	0.0	0	0	0.0	0	0/0	0
Playoffs1/0	0	0	0	0.0	0	0	0.0	0	0/0	0
2013 (Min)13/5	33	16	49	1.0	0	3	3.0	6	1/0	4
2014 (Min)16/1	13	3	16	0.0	0	1	1.0	1	0/0	12
Totals	46	19	65	1.0	0	4	4.0	7	1/0	16
Playoffs1/0	0	0	0	0	0	0	0.0	0	0/0	0

SINGLE-GAME CAREER HIGHS

Tackles	18	at Green Bay, 11/24/13
Solos	13	at Green Bay, 11/24/13
Pass Defensed	2	vs. Chicago, 12/1/13
Tackle for Loss	2	at Green Bay, 11/24/13
Sack	1.0	at Green Bay, 11/24/13
Forced Fumbles	1	vs. Chicago, 12/1/13
Special Teams Tackles	2	4 times, last vs. NY Jets,

COLE'S SACK		
GAME	QB	SACK
at Green Bay, 11/24/13		
Total		1.0

12/7/14



SCOTT CRICHTON #95

POSITION: DEFENSIVE END HEIGHT/WEIGHT: 6-3/273 DOB: 10-30-91 HOMETOWN: TACOMA, WA

Plavoffs GP/GS

0/0

014 GP/GS	Career GP/GS	
8/0	8/0	

• Family hails from Western Samoa, Scott and his siblings are the 1st generation of his family born in the United States.

• Was the 1st Oregon State player drafted by VIkings since WR Bob Grim in 1967.

OFF THE FIELD Majored in human development and family sciences...Father, Lucky, and mother, Malama, are both natives of Western Samoa...Father lost his leg due to health issues but continues to work in a warehouse...Is the youngest of 4 children.

PRO Played in 6 of the final 8 games of his rookie season in 2014 after being inactive for 6 of the opening 8 contests...1 of 3 of the Vikings opening 5 draft picks in 2014 coming from the Pac-12, joining LB Anthony Barr (UCLA, 1st round) and G David Vankey (Stanford, 5th round)...The 1st Oregon State player drafted by the Vikings since 1967 when WR Bob Grim was taken in the 2nd round...Was 1 of 2 OSU players drafted in 2014, joining Saints 1st-round WR Brandin Cooks...Declared early for NFL Draft...Selected in 3rd round (#72 overall).

2014 Contributed on special teams and saw limited time on defense as a rookie...Playing time increased later in the season, seeing time in 6 of the last 8 games, including the final 3 contests...Saw action in season opener at St. Louis (9/7), notching a tackle for loss and 2 QB hurries...Played in 2nd career game and notched a tackle at Buffalo (10/19)...Played vs. Washington (11/2) and vs. Green Bay (11/23)...Posted special teams tackle vs. Green Bay (11/23).

COLLEGE Started 38 of the 39 games he played, missing only 1 start in 2012...Declared for NFL Draft following junior season...Set school record with 10 FFs and ranks 3rd all-time at OSU with 22.5 sacks and his 51.0 TFLs are 4th in school

COLLEGE: OREGON STATE ACQUIRED: D3a (#72) '14 NFL SEASON: 2 VIKINGS SEASON: 2

history...While playing at OSU in 2013, his 22.5 sacks ranked 11th among all active FBS players nationwide...Helped squad to Hawaii Bowl against Boise State as a junior and Alamo Bowl as a sophomore, facing Texas...Earned 1st-Team All-Pac 12 honors as a sophomore, 2nd-Team All-Pac 12 as a junior and was an honorable mention choice as a freshman in 2011...Selected to Freshman All-America teams in 2011 by College Football News, Sporting News, among others...Named a semi-finalist in 2012 for the Ted Hendricks Award, awarded annually to the top collegiate DE...Notched career-best 9.0 sacks in 2012...As a sophomore, was 1 of 2 Pac-12 underclassmen on the 1st-Team honors unit...Led the Beavers in sacks each of his 3 seasons... Had career-high 74 tackles as a redshirt freshman in 2011 and led team with 6.0 sacks...Redshirted in 2010 and earned scout team defensive co-MVP accolades.

PREP Tabbed as Class 4A All-State as a senior at Henry Foss HS in Tacoma, WA...A 3-star recruit by Rivals.com, ranked as the 44th-best DE prospect in the country...Standout 3-year starter at LB and DE...Earned Narrows League Defensive MVP as a senior...Threw shot put and discus along with playing a season of volleyball.

CRICHTON'S NFL TOTALS

Tackles									Special	
YearGP/GS	Solo	Asst.	Total	Sacks	INTs	PBU	TFL	QBH	FF/FR	Teams
2014 (Min)8/0	1	1	2	0.0	0	0	1.0	З	0/0	2

SINGLE-GAME CAREER HIGHS

Tackles1	
Solo Tackles 1 at St. Louis, 9/7/14; at Buffalo, 10/19/14	
Tackle for Loss1 at St. Louis, 9/7/14	
QB Hurries2	

NFL MAKES CHANGES TO POINT AFTER

The NFL announced for 2015 the extra point will now be kicked from the 15-yard line with two-point conversions remaining at the 2-yard line. The new rule also gives the defense the ability to score two points on returns. According to the rule change, if the defense returns a blocked extra point or failed two-point try for a touchdown (i.e. on an interception), they will be awarded two points. Under the previous rule the ball was dead on a failed try.



EXECUTIVES

COACHES

2

IISTORY

RHETT ELLISON #85



POSITION: TIGHT END HEIGHT/WEIGHT: 6-5/250 DOB: 10-3-88

HOMETOWN: PORTOLA VALLEY, CA

2014 GP/GS 16/13

Career GP/GS Playoffs GP/GS 43/26 1/0

• Father, Riki, was a 2-time Super Bowl champ and 10-year LB with San Francisco (1983-89) and LA Raiders (1990-92).

 Spent 3 years in his father's homeland, attending school and playing rugby and cricket in Christchurch, New Zealand and returned for a visit with his father during the 2015 offseason.

OFF THE FIELD Earned bachelor's degree in international relations in spring 2011 and master's degree in communication management in 2013 offseason...Father, Riki, was a USC stand-out at LB from 1978-82, helping Trojans to the 1978 National Championship and played for the Trojans when Vikings offensive coordinator Norv Turner served on coaching staff...Riki went on to a 10-year NFL career with San Francisco (1983-89) and LA Raiders (1990-92)...Sister, Wesley, played water polo at Michigan and continues to work in the UM athletic department...Father was the 1st New Zealander to play in the NFL and Rhett lived in New Zealand from age 4-7...Returned to visit New Zealand and the famous All Blacks rugby team during the 2015 offseason...Has family ties to the Twin Cities and his mother grew up in Edina...Uncle, Dave Maley, played in the NHL and works on San Jose Sharks broadcasts.

PRO Started 13 games in his 3rd season in the NFL in 2014... Recorded a career-long 40-yard reception from rookie QB Teddy Bridgewater at Miami (12/21/14)...Caught his 1st NFL TO on a 12-yard pass from Christian Ponder at Green Bay (11/24/13)...Joined 4 other Vikings rookies that started vs. Chicago (12/9/12), setting a Vikings record with 5 rookies starting a game...Lowest-drafted Vikings rookie in 2012 to start a game...Joins USC teammate Matt Kalil in 2012 Vikings draft class...Selected with club's 2nd of 3 picks in the 4th round (#128 overall)...Teammates at USC with Kalil and DE Everson Griffen.

2014 Had a breakout season in 2014 in his 1st year in Offensive Coordinator Norv Turner's system setting career-highs in receptions (19), receiving yards (208), long reception (40) and starts (13)...Doubled his career receptions, receiving yard and TDs in his 3rd NFL season...Saw more time as a pass-catching TE after spending most of his opening 2 seasons as a blocker and special teams player...Caught a career-best 4 passes from rookie QB Teddy Bridgewater in the Vikings win vs. Washington (1/2), helping the offense also rush for 3 TDs...Caught his 2nd

COLLEGE: SOUTHERN CALIFORNIA ACQUIRED: D4b (#128) '12 NFL SEASON: 4 VIKINGS SEASON: 4

career TD on a 7-yard pass from Bridgewater when the Vikings visited Chicago (11/16)...Hauled in a career-high 47 receiving yards, along with a career-long 40-yard catch at Miami (12/21).

2013 Appeared in 11 games, starting 6 of them during his 2nd NFL season...Started the season opener at Detroit (9/8), serving as the lead blocker on Adrian Peterson's 78-yard TD run on the Vikings 1st play from scrimmage...Hauled in his 1st career TD on a 12-yard pass from Christian Ponder at Green Bay (11/24)...Had a season-best 2 catches at Cincinnati (12/22)...2 separate injuries held him out of 5 games throughout the course of the season...Spent time on special teams, recording 3 tackles on the season...Had 4 of his 5 receptions result in 1st downs for the Vikings.

2012 Started 7 games as a rookie, playing in all 16 and the Wild Card playoff at Green Bay...Regular on special teams units, ranked 3rd on team with 13 special teams tackles...Had season-best 2 catches with a long of 29 vs. Tennessee (10/7)... Hauled in 16-yard catch at Washington (10/14)...Played as an in-line TE and out of the backfield, paving the way for 2012 NFL MVP Adrian Peterson to rush for 2,097 yards, the 2nd-best season in NFL history...Started 1st career game at Detroit (9/30)...Helped set team record with 5 rookies starting a game vs. Chicago (12/9), joining Kalil, Jarius Wright, Harrison Smith and Josh Robinson.

COLLEGE Started 31 career games...Versatile performer who saw time at TE and FB while excelling on special teams as well...Was a full-time starter as a sophomore and junior before moving to FB as a senior...Started all 25 games over his final 2 seasons...Served as a team captain as a senior...Garnered 1st-Team All-Pac 12 honors as a special teamer as a senior in 2011...Earned Honorable Mention All-Pac 10 as a junior...Named USC's Co-Lifter of the Year as a junior and won team's Leadership Award...Scored final collegiate TD in final game as a Trojan against UCLA in 2011...Had career-high 45 yards receiving at Minnesota as a junior in 2010...Scored career-best 3 TDs in 2010, catching TDs against Hawaii, Arizona and UCLA...Scored 1st career TD against San Jose State in 2009.

PREP Standout TE and LB at St. Francis High in Mountain View, CA...Earned SuperPrep All-Far West and Prep Star All-West honors as a senior.



Rhett Ellison, whose father was the 1st New Zealander to play in the NFL, played rugby as a youth while living in New Zealand for 3 years.

KICKOFF

EXECUTIVES

COACHES

STAFF

LAYERS

ROOKIES

2014 SEASON

RECORDS

ELLISON'S NFL TOTALS

RECEIVING										
Year GP/GS	No.	Yds.	Avg.	Lg	TD	2 PT	STT			
2012 (Min)16/7	7	65	9.3	29	0	0	13			
Playoffs 1/0	0	0	0.0	0	0	0	0			
2013 (Min) 11/6	5	61	12.2	14	1	0	3			
2014 (Min) 16/13	19	208	10.9	40	1	1 (rec)	7			
Total 43/26	31	334	10.8	40	2	1	23			
Playoffs 1/0	0	0	0.0	0	0	0	0			

DECEMING

SINGLE-GAME CAREER HIGHS

Receptions 4 vs. Washington, 11/2/14
Receiving Yards47 @ Miami, 12/21/14
Long Reception
Receiving Touchdowns 1 @ Green Bay, 11/24/13; @ Chicago 11/16/14
2 Point Conversion1 vs. Atlanta, 9/28/14 (pass from T. Bridgewater)
Forced Fumble1
Special Teams Tackles2 5x, last vs. Green Bay, 12/30/12

ELLISON'S TOUCHDOWNS

Game	Play
@ Green Bay, 11/24/13	
@ Chicago, 11/16/14 7 p	ass from T. Bridgewater
Total	2

EXPANSION VIKINGS LAND 36 VETS TO START CLUB

From the 1961 Vikings Press, Radio and TV Guide, the following explanation described the Vikings 1961 expansion draft additions that would lay the personnel groundwork of the team:

In an effort to assist the Vikings in stocking the nucleus of a playing roster, the National Football League established a program whereby Minnesota could select three veteran ball players from each team in the NFL, with the lone exception of Dallas.

Each club was allowed to "freeze" 30 of the 38 men on its roster. They were not available for selection by the Vikings. From the remaining eight, the Vikings chose three from each of the 12 clubs.

Minnesota purchased these players at a total cost of \$600,000. Of this amount, \$50,000 went to the league and the balance was divided 12 equal ways. The Vikings' philosophy as pre-determined by General Manager Bert Rose and Head Coach Norm Van Brocklin, was to accent youth in making the selections from the available lists. With very few (and those were notable) exceptions, the Viking choices were in line with that philosophy.

1961 Vikings Expansion Draft selections

Giants Bill Kimber, E; Don Ball, T; Frank Youso, T
Lions Dave Middleton, E; Grady Alderman, G; Dave Whitsell, DB
Browns Fred Murphy, E; Gene Selawski, T; Richard Mostardi, DB
Cards Perry Richards, E; Mike Rabold, G; Ed Culpepper, DT
Rams Don Ellersick, FL; Charlie Janerette, G; Jerry Stalcup, LB
Steelers Jack Morris, FL; Byron Beams, T; Tom Barnett, RB
Eagles Gerry Huth, G; Bill Lapham, C; Gene Johnson, DB
Redskins Red Stephens, G; Bill Roehnelt, LB; Dick Haley, DB
49ers Hugh McElhenny, RB; Clancy Osborne, LB; Karl Rubke, LB
Packers Paul Winslow, RB; Ken Beck, DT; Dick Pesonen, DB
Bears Glenn Shaw, FB; Bill Bishop, DT; Charlie Sumner, DB
Colts Don Joyce, DE; Lebron Shields, DT; Zeke Smith, LB



Grady Alderman

HISTORY

PLAYOFF RECORDS

EXECUTIVES

COACHES

STAFF

PLAYERS

ROOKIES

2014 SEASON

RECORDS

ANTONE EXUM, JR. #32



POSITION: SAFETY HEIGHT/WEIGHT: 6-0/219 DOB: 2-27-91

HOMETOWN: GLEN ALLEN, VA

2014 GP/GS Career GP/GS Playoffs GP/GS 15/0 15/0 0/0

Saw action in 15 games for the Vikings as a rookie.

• An All-ACC selection in 2012 suffered a torn ACL in January of 2013 and played in only 3 games in 2013 due to injury.

 1 of 3 Virginia Tech Hokies selected in the 2014 NFL Draft joining fellow DB Kyle Fuller (1st round, Chicago) and QB Logan Thomas (4th round, Arizona).

OFF THE FIELD Graduated with a degree in finance and is completing coursework for a 2nd degree in marketing...Mother, a breast cancer survivor, served as the Honorary Captain for the team's game vs. Detroit (10/12/14).

PRO Saw time in 15 games, the 2nd most by a Vikings rookie behind DT Shamar Stephen who played in every game...Saw time on defense in regular season opener win at St. Louis (9/7/14)...The 1st S drafted by the Vikings since the club selected Harrison Smith 29th overall in 2012...The highest selection of the 3 DBs picked in the Vikings 2014 draft class.

2014 Played in 15 games during rookie campaign, contributing heavily on special teams...Tied for 5th on team with 7 spe-

COLLEGE: VIRGINIA TECH ACQUIRED: D6a (#182) '14 NFL SEASON: 2 VIKINGS SEASON: 2

cial teams tackles...Had 3 special teams tackles in the final 4 games of the season...Saw action in season opener at St. Louis (9/7)....Played in 1st home game vs. New England (9/14)...Had 1 special teams tackle vs. Detroit (10/12)...Inactive for game vs. Washington (11/2)...Notched season-high 2 special teams tackle sv. NY Jets (12/7)...Had tackle on defense at Detroit (12/14).

COLLEGE Started the final 30 games he appeared in, totaling 35 starts in 44 games played...Versatile player who saw time at multiple positions while at Virginia Tech, playing 5 and nickel in 2010, S and rover in 2011, CB in 2012 and S in 2013...Named 2nd-Team All-ACC and SI Honorable Mention All-American in 2012 after recording a career-high 5 INTs and 48 tackles...Named 2012 Russell Athletic Bowl MVP after snaring an INT in the win over Rutgers...As a sophomore in 2011 tallied a career-best 89 tackles.

PREP Was an offensive standout at Deep Run HS in Glen Allen, VA, accounting for 2,357 yards and 30 TDs during his senior year...Excelled on both sides of the ball and was ranked the No. 38 athlete prospect in the nation by Rivals...Named to PrepStar's All-Atlantic Region Team as a QB as well as a 1st-Team All-Metro selection as a defender by the Richmond Times-Dispatch.

EXUM'S NFL TOTALS

	Tackl	es								Special
YearGP/GS	Solo	Asst.	Total	Sacks	INTs	PBU	TFL	QBH	FF/FR	Teams
2014 (Min) 15/0	2	0	2	0.0	0	0	0.0	0	0/0	7

SINGLE-GAME CAREER HIGHS

Tackles 1 at St. Louis, 9/7/14; at	Detroit, 12/14/14
Solo Tackles 1 1 at St. Louis, 9/7/14; at	Detroit, 12/14/14
Special Teams Tackles2 vs. NY Jets, 12/7/14	

VIKINGS HONOR BREAST CANCER SURVIVORS

The "A Crucial Catch: Annual Screening Saves Lives" campaign is an initiative of the NFL, its clubs, players, the NFL Players Association and the American Cancer Society to emphasize the importance of annual screenings, particularly for women 40 and older, for early detection and treatment. The Minnesota Vikings take pride in honoring those who are affected by breast cancer. In an annual event the Vikings invite several breast cancer survivors and their caregivers to a breast cancer awareness luncheon where many current and former players attend to help celebrate the brave individuals.

The Vikings incorporate multiple ways of saluting breast cancer survivors, paying tribute to those who have lost their battles and raising awareness about the disease during their designated breast cancer awareness game every October. This past season, the Vikings invited OB Teddy Bridgewater's mother, Rose Murphy, and S Antone Exum's mother, Barbara, both breast cancer survivors, to take part in the celebration. Murphy took part in the pregame tradition of sounding the Gjallarhorn and Exum served as a honorary game captain accompanying the Vikings players for the pregame coin toss.





HISTOR

EXECUTIVES

COACHES

STAFF

LAYERS

ROOKIES



ISAME FACIANE #76

Playoffs GP/GS

0/0

POSITION: GUARD HEIGHT/WEIGHT: 6-4/302 DOB: 5-11-91 HOMETOWN: SLIDELL, LA

2014 GP/GS PS

Career GP/GS 0/0

· Spent the entire 2014 season on the Vikings practice squad after signing as undrafted free agent after the 2014 NFL Draft.

· Transitioning to play offensive line in 2015 after playing defensive line as a rookie

OFF THE FIELD Majored in Liberal Arts at Florida International...Enjoys cooking, which he learned from his grandmother...Raised by his grandparents...Family affected by Hurricane Katrina in August 2005.

PRO Entering his 2nd NFL season in 2015, will make transition to offensive line to help provide depth at guard...Spent rookie season in 2014 working with Vikings defensive line on practice squad...Signed with the Vikings as an undrafted free agent following the 2014 NFL Draft ... Went through training camp and the preseason with the Vikings before being released during final roster cuts...Spent the entire 2014 season on the Vikings practice squad.

COLLEGE: FLORIDA INTERNATIONAL ACQUIRED: UDFA '14 NFL SEASON: 1 VIKINGS SEASON: 1

2014 Was a member of the Vikings practice squad for the entire season after going through training camp and preseason with the club...Released on 8/30 and signed to practice squad on 8/31...Originally signed as an undrafted free agent on 5/13.

COLLEGE Earned Honorable Mention All-Conference USA after a strong senior campaign...Notched a career-high 53 tackles in 12 appearances, 11 starts, in his final season...Blocked a 44-yard FG as time expired to seal a victory over Southern Mississippi...Became the 4th player in school history to block multiple kicks in a season...Started 29-of-49 games during 4-year career...Named Sun Belt Defensive Player of the Week as a sophomore after recovering a fumble and returning it 51 vards for a TD in a 17-10 victory over Central Florida.

PREP Standout at Salmen High in Slidell, LA...Named 2009 Louisiana High School Athletic Association 4A All-State Football Team...All-District Defensive Player of the Year in final season...All-District as a junior and senior...State runner-up in powerlifting in 2009...Competed in shot put, discus and javelin.

LONDON CALLING

The NFL has raised the profile of the game internationally in recent years and in 2013 the Vikings experienced the 1st regular season game on international soil in club history, a 34-27 victory over the Pittsburgh Steelers. The Vikings have a proud history of playing internationally and were among the groundbreaking teams in the NFL to play overseas- playing the 1st NFL game in London and the 1st NFL game in Sweden.

NFI 10/

L INTERNATIONAL GAMES (REGULA	K SEASUN. NOME TEAM LAPS/	
/2/05 Mexico City	ARIZONA 31, San Francisco 14	8
/28/07 London	NY Giants 13, MIAMI 10	٤
/26/08 London	NEW ORLEANS 37, San Diego 32	8
/7/08 Toronto	Miami 16, BUFFALO 3	8
/29/09 London	New England 35, TAMPA BAY 7	
/3/09 Toronto	NY Jets 19, BUFFALO 13	
/31/10 London	SAN FRANCISCO 24, Denver 16	
7/10 Toronto	Chicago 22, BUFFALO 19	
/23/11 London	Chicago 24, TAMPA BAY 18	
/30/11 Toronto	BUFFALO 23, Washington 10	
/28/12 London	New England 45, ST. LOUIS 7	
/16/12 Toronto		
29/13 London	Pittsburgh 27 vs. MINNESOTA 34	
/27/13 London	San Francisco 42 vs. JACKSONVILLE	1
/1/13 Toronto	Atlanta 34 vs. BUFFALO 31	
28/14 London	Miami 38 vs. OAKLAND 14	
/26/14 London	Detroit 22 vs. ATLANTA 21	
9/14 London	Dallas 31 vs. JACKSONVILLE 17	
/4/15 London	NY Jets vs. MIAMI	
	Buffalo vs. JACKSONVILLE	
′1/15 London	Detroit vs. KANSAS CITY	

VIKINGS INTERNATIONAL GAMES (PRESEASON)

8/6/83.... London..... ... Minnesota 28, St. Louis 10 8/14/88 .. Goteborg, Sweden Minnesota 28, Chicago 21 8/7/93 Berlin Minnesota 20, Buffalo 6 8/6/94.... Tokvo..... ... Minnesota 17. Kansas City 9





The Vikings practice in the shadow of Berlin's Olympic Stadium before playing there in the 1993 preseason.

EXECUTIVES

10/

10/

12/

10/ 12/ 10/

11/ 10/ 10/

10/

12/ 9/2 10/ 12/ 9/2 10/ 11/ 10/

10/ 11/

PLAYOFF RECORDS



SHARRIF FLOYD #73

POSITION: DEFENSIVE TACKLE HEIGHT/WEIGHT: 6-3/311 DOB: 5-28-91

HOMETOWN: PHILADELPHIA, PA

2014 GP/GS 14/11
 Career GP/GS
 Playoffs GP/GS

 30/12
 0/0

• Was the 3rd DT drafted in 2013, the 1st DT the Vikings selected in the 1st Round since Kevin Williams in 2003.

 The 1st of 3 players drafted in the 1st round by the Vikings in 2013, only the 2nd time the Vikings have had 3 picks in the 1st round and 1st time by an NFL team since St. Louis in 2001.

 Started 11 games in 14 appearances along the Vikings defensive line, part of the 2014 most improved defense in the NFL.

OFF THE FIELD Visited and spoke to Gainesville elementary students while at Florida...Position coach at Florida was former NFL All-Pro DT Bryant Young...Majored in social and behavioral sciences...Switched jersey to #73 for the 2014 season, going back to his high school and college number after wearing #95 for his rookie NFL campaign...Visits St. Croix with teammate Linval Joseph, a native of the island, during offseason.

PRO Took over as a starter in 2nd season in 2014, making 11 starts in 14 appearances...Appeared in all 16 games during rookie season...Made 1st career start vs. Washington (11/7), finishing with 3 tackles...Selected #23 overall in 2013, the 3rd DT selected overall...Shared 1st NFL sack with Jared Allen during International Series game vs. Pittsburgh in London (9/29/13)... Was the 1st DT selected by the Vikings in the 1st round since 2003 when the club drafted Kevin Williams 9th overall...The 1st of 3 players drafted by the Vikings in the 1st round of 2013, marking only the 2nd time in team history the team had 3 picks in the 1st round and the 1st time for an NFL team since 5t. Louis did it in 2001... Was 1of 8 Gators selected in the 2013 NFL Draft.

2014 Served as a regular starter during his 2nd NFL season... Part of a defense that, 1st year Head Coach Mike Zimmer, was the most improved in the NFL in 2014, allowing 7.1 fewer points per game than in 2013...Recorded career-highs in tackles (55), sacks (4.5), TFLs (11), and QB pressures (43)...Set career-highs in tackles (9) and solo tackles (5) in the Vikings OT victory at Tampa Bay (10/26)...Recorded his 1st sack of the season on Thursday Night Football at Green Bay (10/2)...Had 3 straight games with at least 0.5 sack (at Buffalo, at Tampa Bay, vs. Washington)...Sacked Panthers QB Cam Newton on the 1st series of the Vikings 31-13 victory over Carolina, 1 of his 4.5 sacks on the season...Missed 2 games with a knee injury (vs. Green Bay, 11/23; at Detroit, 12/14).

2013 Saw action in all 16 games, including 1 start, during his rookie season...Recorded the 1st sack of his career when he and Jared Allen shared a sack on Pittsburgh's Ben Roethlisberger during the NFL International Series in London (9/29)...Notched 1st full sack vs. Carolina (10/13) when he wrapped up Panthers QB Cam Newton...Tipped a pass at the line of scrimmage vs. Cleveland (9/22) that resulted in an Erin Henderson INT, a turnover that resulted in a Viking score...Recorded a season-best 4 tackles at Baltimore (12/8)...Finished with 3 tackles in his 1st NFL start at Washington (11/7)...1 of 10 Vikings rookies to see action during the 2013 season.

COLLEGE Played in 37 career games, making 26 starts as a Gator...Declared for the NFL Draft following his junior season... Had 115 career tackles, 26.0 TFL, 4.5 sacks, a pass breakup, 3 blocked FGs and 1 FF...His 3 career kick/punt blocks is tied for 5th in school history...Appeared in and started all 13 games during the 2012 season and was named 1st-Team Defense AP All-SEC (DT), 1st-Team Defense Coaches' All-SEC (DL), Sporting News All-American, Phil Steele Postseason All-SEC 1st-Team (DL)...1st DL at Florida since 2001 to earn All-America honors... Recorded 46 tackles on the season and led the team with 13.0 TFL, added 1 forced fumble and 2 blocked kicks during his junior season...Recorded 5 tackles, including 2.0 sacks for a loss of 12 yards and blocked a field goal against his current Vikings teammate Teddy Bridgewater and Louisville in the Sugar Bowl ... Started the final 11 games of the season at DE after being suspended for the 1st 2 games by the NCAA in 2011...Totaled 46 tackles, 6.5 TFL, 1.5 sacks, a pass breakup and a blocked kick during his sophomore campaign...Named to the 2010 Coaches' Freshman All-SEC Team...Had 23 tackles, 13 assisted and 10 solo, with 6.5 for loss in 2010...Was 1 of 7 true freshmen to make a start in 2010...Earned a starting spot and contributed 2 tackles, including 1 for loss, in the Gators' win over Penn State in the Outback Bowl.

COLLEGE: FLORIDA ACQUIRED: D1a (#23) '13

VIKINGS SEASON: 3

NFL SEASON: 3

PREP Was ranked the No. 1 DT by Scout.com and selected the Maxwell Football Club's National High School Player of the Year in 2009...Attended Philadelphia's George Washington High School...Garnered Public League Player of the Year accolades and was named to the All-City squad by the Daily News his senior year...Also named to the Daily News All-Decade Team as well as naming him the Public League Player of the Decade... Graduated with a 3.0 GPA.



Sharrif Floyd showed his form at the 2015 Vikings Children's Fund Golf Tournament, the annual fundraiser for the VCF.

HISTORY

FLOYD'S NFL TOTALS

Tackles

YearGP/GS	Solo	Asst.	Total	Sacks	INTs	PBU	TFL	QBH	FF/FR
2013 (Min)16/1	17	12	29	2.5	0	4	7.5	7	0/0
2014 (Min)14/11	27	28	55	4.5	0	1	11.0	43	0/0
Totals	44	40	84	7.0	0	5	18.5	50	0/0

SINGLE-GAME CAREER HIGHS

Tackles	9@ Tampa Bay, 10/26/14	
Solo Tackles	5@ Tampa Bay, 10/26/14, @ Chicago, 1	1/16/14
Sack	06 times; last vs. Carolina, 11/30/14	
Passes Defensed	15 times; last @ Chicago, 11/16/14	
QB Pressures	63 times; last vs. Chicago, 12/28/14	

FLOYD'S SACKS		
GAME	QB	SACK
vs. Pittsburgh, 9/29/13	. Ben Roethlisberger	0.5
vs. Carolina, 10/13/13	. Cam Newton	1.0
vs. Chicago, 12/1/13	. Josh McCown	1.0
at Green Bay, 10/2/14	. Aaron Rodgers	1.0
@ Buffalo, 10/19/14		
@ Tampa Bay, 10/26/14	. Mike Glennon	1.0
vs. Washington, 11/2/14	. Robert Griffin III	0.5
vs. Carolina, 11/30/14	. Cam Newton	1.0
Total		7.0



CHASE FORD #86

POSITION: TIGHT END HEIGHT/WEIGHT: 6-6/265 DOB: 7-19-90 HOMETOWN: CORRIGAN, TX

014 GP/GS	Career GP/GS	Playoffs GP/GS	
11/5	20/5	0/0	

• Caught 1st career TD vs. Washington (11/2/14) on a 20-yard pass from rookie QB Teddy Bridgewater.

 Started 5 games during the 2014 season after entering the year on the Vikings practice squad.

OFF THE FIELD Majored in sociology, earning his degree in spring 2012 from University of Miami...Enjoys fishing in his free time.

PRO Had a breakout season in 11 appearances in 2014 after spending time early in the season on the team's practice squad...Caught 23 passes for 258 yards in 2nd full NFL season, including his 1st career TD...Earned more playing time as season went on and Vikings TEs were hit with injuries...Posted career-high 5 catches in final game at Mall of America Field in win over Detroit (12/29/13)...Spent a week on practice squads of Dallas and Philadelphia in 2012...Originally entered the NFL as a rookie free agent on 4/29/12 with Philadelphia.

2014 Appeared in 11 games with 5 starts after being called up to the active roster from the practice squad...Caught his 1st career TD pass on a 20-yard throw from rookie QB Teddy Bridgewater in the Vikings win vs. Washington (11/2) on his way to recording a career-best 66 receiving yards...Filled in for an injured Kyle Rudolph, who missed 7 games, and recorded season-bests in every statistical category...Started 1st game and caught his 1st pass of the season in Bridgewater's 1st win as a starter vs. Atlanta (9/28) when the Vikings put up a season-best 558 yards on offense...Went through training camp and preseason with Vikings, released on 8/30 and signed back to practice squad on 8/31...Moved to 53-man roster on 9/24, leading up to game vs. Atlanta (9/28). COLLEGE: MIAMI (FL) ACQUIRED: PS '12 NFL SEASON: 3 VIKINGS SEASON: 3

2013 Moved from practice squad to active roster for the final 10 games of the season...As Vikings TEs were decimated by injuries, he took on larger role in passing game...Had 7 of his 10 catches on the season go for a 1st down...Ended season with career-best 5 catches vs. Detroit (12/29) in final game at MOA Field at HHH Metrodome...Reeled in career-long 37-yard pass vs. Philadelphia (12/15) in upset win over playoff-bound Eagles...Made NFL debut at Dallas (11/3), playing in his 1st career regular season game in his home state...Caught 1st career pass vs. Washington (11/7) on NFL Network's Thursday

2012 Spent final week of regular season and playoff week on Vikings practice squad, joining Vikings on 12/26...Was member of Dallas practice squad for a week, joining club on 12/5 until release on 12/11...Went to training camp and preseason with Philadelphia before release on 8/31 and signed to practice squad on 9/1...Released off practice squad on 9/11 and was out of football until joining Dallas on 12/5...Originally joined Philadelphia as a rookie free agent on 4/29.

COLLEGE Ended Miami career with 21 games played and 7 starts...Played in 12 and started 6 as a senior in 2011...Caught lone TD of senior year against Duke...Had 37 yards receiving in Sun Bowl against Notre Dame to cap his junior season in 2010... Played at Kilgore (TX) Junior College before transferring to Miami...Earned 2nd-Team JUCO All-America honors at Kilgore.

PREP Standout at Corrigan-Camden High School in Texas... Competed in track, baseball and basketball along with football in high school...Named to All-State basketball team in Class 2A...Helped team win 4x400 relay at state track meet.

Night Football.

STAFF

20

EXTRA POINTS

FORD'S NFL TOTALS

	RECEIVING					
Year GP/GS	No.	Yds.	Avg.	Lg		
2013 (Min)9/0	10	122	12.2	37		
2014 (Min) 11/5	23	258	11.2	22		
Total20/5	34	391	11.5	37		

TD

Π

1

1

FORD'S TOUCHDOWNS

Game.....

SINGLE-GAME CAREER HIGHS

Receptions	6 @ Tampa Bay, 10/26/14
Receiving Yards	66 vs. Washington, 11/2/14
Long Reception	.37 vs. Philadelphia, 12/15/13
Touchdown	1 vs. Washington, 11/2/14

FORD'S CAREER GAME-BY-GAME (*-start)

2013 MINNESOTA	. No.	Yards	Avg.	Long	TD
9/8@ Detroit	PR	ACTICE S	QUAD		
9/15 @ Chicago	PR	ACTICE S	QUAD		
9/22 Cleveland	PR	ACTICE S	QUAD		
9/29 Pittsburgh	PR	ACTICE S	QUAD		
10/13 Carolina	PR	ACTICE S	QUAD		
10/21 @ NY Giants	PR	ACTICE S	QUAD		
10/27 vs. Green Bay	DIC	NOT PL	AY		
11/3 @ Dallas	0	0	0.0	0	0
11/7 vs. Washington	1	2	2.0	2	0
11/17 @ Seattle	0	0	0.0	0	0
11/24 @ Green Bay	1	20	20.0	20	0
12/1 vs. Chicago	1	2	2.0	2	0
12/8 at Baltimore	0	0	0.0	0	0
12/15 vs. Philadelphia	2	55	27.5	37	0
12/22@ Cincinnati	0	0	0.0	0	0
12/29 vs. Detroit	5	43	8.6	14	0
Totals GP/GS: 9/0	. 10	122	12.2	37	0

2014 MINNESOTA No.	Yards	Avg.	Long	TD
9/7 @ St. Louis PR	ACTICE S	QUAD		
9/14 New England PR	ACTICE S	QUAD		
9/21 @ New Orleans PR	ACTICE S	QUAD		
9/28 vs. Atlanta*1	17	17.0	17	0
10/2 @ Green Bay	31	10.3	12	0
10/12 vs. Detroit*4	37	9.3	13	0
10/19@ Buffalo*0	0	0.0	0	0
10/26 @ Tampa Bay* 6	61	10.2	19	0
11/2 vs. Washington 5	66	13.2	21	1
11/16@ Chicago*1	4	4.0	4	0
11/23 vs. Green Bay1	13	13.0	13	0
11/30 Carolina DID	NOT PL	AY		
12/7 NY Jets DID	NOT PL	AY		
12/14@ Detroit1	7	7.0	7	0
12/21 @ Miami1	22	22.0	0	0
12/28 vs. Chicago0	0	0.0	0	0
Totals GP/GS: 11/5	258	11.2	22	1

vs. Washington, 11/2/14...... 20 pass from T. Bridgewater



DONTE FOSTER #2

POSITION: WIDE RECEIVER HEIGHT/WEIGHT: 6-1/199 DOB: 11-10-90 HOMETOWN: GUTHRIE, OK

2014 GP/GS	Career GP/GS	Playoffs GP/GS
PS	0/0	0/0

• Spent all 16 weeks on the Vikings practice squad during the 2014 season.

 Signed as an undrafted free agent, going through training camp and the preseason with the club.

OFF THE FIELD Majored in sociology-criminology at Ohio...Played junior college basketball for a season at Seminole State College (OK) before transferring to Ohio to play football... In his lone season of JC basketball, earned NJCAA Region 2 All-Tournament Team honors...Enjoys fishing and basketball in his spare time.

PRO Signed with the Vikings as an undrafted free agent in 2014...Participated in training camp and the preseason with the club before being waived during final roster cuts...Immediately signed to club's practice squad, where he spent the entire 2014 season.

2014 Was a member of the Vikings practice squad for the entire season...Released following training camp and preseason with Vikings on 8/30...Signed back to practice squad on COLLEGE: OHIO ACQUIRED: UDFA '14 NFL SEASON: 1 VIKINGS SEASON: 1

8/31 where he spent the rest of the season...1 of 4 players that spent the entire year on the practice squad...Signed with the club as an undrafted free agent on 5/13/14.

COLLEGE An All-MAC 2nd-Team selection as a senior at Ohio...Became the 2nd wide receiver in school history to top 1,000 yards receiving in a single season...Earned MVP Honors of the Beef '0' Brady's Bowl in final collegiate game after a recordsetting performance with 160 receiving yards...Entered school annals as a junior, placing 5th in most receiving TDS (8) and receptions (59) in a single season...Broke out as a sophomore in 2011, playing in 13 games...Caught 30 passes for 352 yards and 5 TDs in 1st full season with the Boctast...As a redshirt freshman hauled in 9 passes for 151 yards and a TD...Transferred to Ohio after playing basketball at Seminole State College.

PREP Earned All-Oklahoma honors as a senior at Guthrie High after having the most receiving yards in 5A, the 2ndhighest class in Oklahoma high school football...Quarterfinalist for Oklahoma's Mr. Football as a senior...Helped school to a state title as a junior...Earned All-Oklahoma honors as a basketball player in his final 3 years, including 5A Player of the Year as a junior...SA State Champion high jumper in each of his final 3 seasons.

..... Play



BRANDON FUSCO #63

POSITION: GUARD HEIGHT/WEIGHT: 6-4/306 DOB: 7-26-88 HOMETOWN: CRANBERRY TOWNSHIP, PA

Playoffs GP/GS

1/1

COLLEGE: SLIPPERY ROCK ACQUIRED: D6c (#172) '11 NFL SEASON: 5 VIKINGS SEASON: 5

2014 GP/GS 3/3

Combine.

· The highest-drafted player from Slippery Rock in school

(ICKOFF

EXECUTIVES

EXTRA POINTS

Seneca Valley High and remains close friends. · Part of Vikings OL unit in 2012 that started all 16 games as

a unit, paving the way for Adrian Peterson to earn NFL MVP honors and rush for 2,097 yards, the 2nd-best performance in NFL history.

Career GP/GS

37/34

history and 1st to be invited to Senior Bowl and NFL Scouting

· High school teammates with Packers G/T Don Barclay at

OFF THE FIELD Majored in safety and environmental management at SRU, earning degree in December 2010...Has a twin brother, Josh, who played rugby at Clarion University ... High school honor roll student...Helped teach kids about outdoor activities and fishing at the annual Lake Minnetonka Crappie Contest in 2013, sponsored by Minnesota Bound TV...High school teammates with Packers G/T Don Barclay at Seneca Valley High and remains close friends.

PRO Signed a contract extension with the Vikings prior to the 2014 opener...Started the opening 3 games of the 2014 season before being placed on injured reserve with pectoral injury suffered at New Orleans (9/21/14)...Started all 15 games he appeared in during 2013, missing only the game vs. Philadelphia (12/15/13) due to a knee injury...Helped the Vikings rush for an NFL-best 23 TDs during 2013...Started all 16 games and Wild Card playoff game in 2012 at RG...Helped Peterson lead the NFL in rushing for the 2nd time in his career, the only Vikings player who has led the League in rushing ... Saw time in 3 games during rookie season...Spent 13 weeks of his rookie season as an inactive player or did not play as he learned the NFL game...Became the 5th overall player and the highest-drafted player selected from Slippery Rock at #172 overall...Was the 1st SRU player to earn an invite to the Senior Bowl and to the Scouting Combine...Joins several other Vikings players with Division II college credentials, including WRs Adam Thielen (Minnesota State) and Charles Johnson (Grand Valley State) and LB Edmond Robinson (Newberry).

2014 Started the 1st 3 games of the season before suffering a season-ending injury at New Orleans (9/21)...Placed on injured reserve on 9/24..Signed a contract extension just prior to the beginning of the season...Part of an OL unit that didn't allow a sack in the 1st game of the season at St. Louis (9/7), just 1 of 5 teams to do so...Aided the Vikings rushing attack as they went for 186 rushing yards on the day...Protected rookie QB Teddy Bridgewater in his 1st appearance, at New Orleans (9/21), before suffering an injury that sidelined him for the season.

2013 Made 15 starts during his 2nd season as a full-time starter at RG...Part of an offensive line that helped the Vikings finish 8th in the NFL in total rushing yards (2,081) and 1st in rushing TDs (23)...Helped pave the way for Adrian Peterson's 79-yard TD run on the Vikings 1st offensive play of the season vs. Detroit (9/8)...Helped the team set a season-high 232 total rushing yards in a tie at Green Bay (11/24)...Blocked for Adrian Peterson's season-best 211 rushing yards on a career-high 35 carries vs. Chicago (12/1)...In the final game of the season and at Mall of America Field at HHH Metrodome vs. Detroit (12/29) allowed Matt Asiata to rush for a career-high 115 yards on just 14 carries.

2012 Stepped into starting lineup at RG in his 2nd season... Part of Vikings offensive line that started all 16 games and the Wild Card playoff game as a unit...Started 1st career game in season opener vs. Jacksonville (9/9)...Helped Peterson bounce back from severe knee injury to rush for 2,097 yards, the 2ndbest single-season performance in NFL history, en route to earning NFL MVP honors...Peterson matched his own team record with 10 games of 100+ yards on the season.

2011 Saw action in 3 games in his rookie campaign...Made NFL debut vs. Green Bay (10/23), getting time at RG in place of injured Anthony Herrera...Helped Adrian Peterson rush for season-high 175 yards in Packers game...Played briefly at RG at Washington (12/24).

COLLEGE Ended collegiate career as one of the most decorated Slippery Rock players in school history....Was 1st player in SRU history to be invited to NFL Scouting Combine and play in the Senior Bowl...Named winner of the Gene Upshaw Award as the top offensive lineman in Division II as a senior and selected as Division II Rimington Award winner, honoring the top centers in college football...Earned All-America honors as a senior from AFCA, Daktronics and earned a spot on Associated Press Little All-America team honor non-Division I players... Named All-Pennsylvania State Athletic Conference - Western Division as a sophomore, junior and senior...Started all 44 games at Slippery Rock during his career...Named Offensive MVP as a junior...Moved from OT to C during spring practice of his redshirt freshman season...Redshirted in 2006.

PREP Standout OT at Seneca Valley High in Harmony, PA... Named to All-WPIAL Class AAA-1 team as a senior and was honorable mention Quad North All-Star as a junior ... High school teammate of Green Bay Packers offensive lineman Don Barclay.

FUSCO'S CAREER GAMES/STARTS	
Year	GP/GS
2011 (Min)	3/0
2012 (Min)	16/16
Playoffs 2013 (Min)	1/1
2013 (Min)	15/15
2014 (Min)	3/3
Totals	
Totals	1/0





EXTRA POINTS



CHAD GREENWAY #52

Playoffs GP/GS

POSITION: LINEBACKER HEIGHT/WEIGHT: 6-3/237 DOB: 1-12-83

HOMETOWN: MT. VERNON, SD

2014 GP/GS 12/12

12/12 124/123 4/4 • Led Vikings in tackles for 6 straight seasons (2008-13), tving

Scott Studwell's franchise record.

• Became 1st Vikings LB to earn **AP All-Pro (2nd Team)** honors in 2012 since Matt Blair in 1980.

Honored as 2015 Byron "Whizzer" White Award winner by NFL Players Association.

• Vikings Defensive MVP in 2010, 2012 and 2013.

OFF THE FIELD Raised on a farm in South Dakota and still involved in farming today, he has been active with the ANF-America Needs Farmers- efforts that have been re-kindled with the Iowa football program and Iowa Farm Bureau in recent vears...Named 2015 Byron "Whizzer" White Award winner from the NFLPA, the honor given by the players association, for his work in the community...Recognized as 2014 Vikings Community Man of the Year for his generosity and charity in the Twin Cities and his home state of South Dakota, his second time earning the honor (2011)...Donated time and money with teammate John Sullivan to build his Sully's Playground project at Masonic Children's Hospital at University of Minnesota...Has donated several "Chad's Lockers" to local children's hospitals, giving patients and their families a resource to find games and books...Works through his Lead The Way Foundation to enhance education and health opportunities for children... Donated funds to build a new track at his alma mater, Mt. Vernon High School...Made generous donation of \$100,000 to Sanford Hospital in Sioux Falls, SD in spring 2008 to help children's cancer patients and families...Recognized by teammates as the 2007 winner of the Ed Block Courage Award for his dedication and effort coming back from season-ending knee injury as a rookie...Graduated with a degree in communication studies from Iowa...Married in July 2006 to Jennifer Capista, a former track and field athlete at Iowa...Couple has daughters Maddyn, Beckett and Blakely...Joins his wife and members of the Vikings organization in hosting the annual Greenway Gridiron Gallop 5K fun run on Father's Day...Grew up on a hog and crop farm in Mount Vernon, SD, which has a population under 400...Played 9-man football in high school...Had his high school jersey, #8, retired in a winter 2009 event at Mt. Vernon High.

HONORS 2012 Associated Press 2nd Team All-Pro...Earned Pro Bowl berths in 2011 and 2012...Named by NFLPA as the 2015 recipient of the Byron "Whizzer" White Award for his efforts off the field...Recognized as 2012 Korey Stringer Good Guy Award winner...Selected as 2011 and 2014 Vikings Community Man of the Year...Named Vikings Defensive MVP in 2010, 2012 and 2013 by teammates...NFC Defensive Player of the Week at Detroit (9/20/09).

PRO Earned consecutive Pro Bowl berths in 2011 and 2012, the 1st Vikings LB to achieve the feat since Scott Studwell in 1987-88...Voted by teammates as Defensive MVP in 2010, 2012 and 2013...Led Vikings in tackles in 2008-2013 and ranked 2nd in 2007...Posted career-best 191 tackles in 2012...Tied Scott Studwell for the Vikings franchise record by leading the team in tackles for 6 straight seasons (2008-13)...Set career high with 22 tackles vs. Oakland (11/20/11), the 2nd-most in Vikings his-

COLLEGE: IOWA ACQUIRED: D1 (#17) '06 NFL SEASON: 10 VIKINGS SEASON: 10

tory behind Studwell's 24 at Detroit in 1985...Since spending his rookie season on injured reserve with a preseason knee injury, he played in 115 consecutive games before missing his 1st action in 8 seasons vs. Atlanta (9/28/14)...Has started 123 of the 124 career games he has played and all 4 playoff contests... From 2007-13, his 11 FRs ranks tied for 2nd in the NFL...Notched 6 takeaways in each 2007 and 2009...Named NFC Defensive Player of the Week for game at Detroit (9/20/09) when he had 3 takeaways (2 INT. 1 FR) and recovered an onside kick...Tied for NFL lead with 4 FRs in 2007 and tied for 2nd in 2009 with 3...Scored 1st career TD on a 37-yard INT return at NY Giants (11/25/07), part of a record-setting day against Giants as the Vikings returned 3 INTs for TDs...Helped Vikings tie team record with 6 INT-return TDs in 2007, matching the mark of the 1992 team...Helped Vikings rank #1 in the NFL against the run in 2007 and 2008...Is the only Iowa LB ever selected in the 1st round of the NFL Draft...Selected #17 overall in the 2006 NFL Draft and was the 3rd LB taken, behind only A.J. Hawk (#5) and Ernie Sims (#9)...1 of only 6 2006 1st-round picks that are currently with their original team.

2014 Helped lead the most improved defense in the NFL as the most experienced player on the defensive side of the ball... Was 1 of 3 returning starters on the Vikings defense in 2014, joining DE Brian Robison and S Harrison Smith...Sat out his 1st game (vs. Atlanta, 9/28) since the 2007 season with a rib injury, missing 4 total on the season...Despite playing in just 12 games, finished 2nd on the team with 115 (78 solo)...Recorded lone sack of the season vs. Washington (11/2), tying him for 4th in franchise history among Vikings LBs with 15.5 sacks in his career...Forced the 10th career fumble of his career at Buffalo (10/19)...Recorded 10+ tackles 7 times during the season, including a season-high 15 at Chicago (11/16)...Missed the final game of the season with a knee injury after suffering an injury the week before at Miami (12/21).

2013 Played in all 16 games for the 6th consecutive season... Led the team in tackles (167) for the 6th straight season, tying former LB Scott Studwell's franchise record...Was voted by teammates as Vikings **Defensive MVP** for the 2nd-consecutive season and 3rd time overall...Appeared in his 100th career game when the Vikings faced the Steelers in the NFL International Series in London (9/29)...Became the 7th player and 5th LB to record 1,000 career tackles when he tallied 7 at Dallas (11/3)... Tied a career-high with a team-best 3 INTs on the season...Had 3 TFLs vs. Chicago (12/1), tying his single-game high.

2012 Named Associated Press 2nd-Team All-Pro...Earned 2nd straight Pro Bowl berth...Selected by teammates as Vikings Defensive MVP...Helped key Vikings defensive effort that jumped from #21 overall to #16 in total defense...Led team with a career-best 191 tackles...Posted 10+ tackles in 11 games in regular season...Led team with 14 tackles in Wild Card Playoff game at Green Bay (1/5/13)...Had career-high 2.0 sacks in win over eventual NFC champions San Francisco (9/23), catching Alex Smith twice...Had season-high 18 tackles at Green Bay (12/2)...Snared an INT vs. Detroit (11/25).

2011 Selected to **Pro Bowl** for the 1st time in his career...Led team with a then-career-best 174 tackles...Shattered his previous career-high tackles of 150 set in 2008...Set career-high and

TOPS IN STOPS

Chad Greenway continues to make a mark on the Vikings record book with his prolific performances ranking fourth in franchise history in career tackles.

VIKINGS CAREER TACKLES

PLAYER, GAMES	TACKLES
Scott Studwell, 202	1,928
Matt Blair, 160	1,404
Jeff Siemon, 156	1,375
Chad Greenway, 124	1,203
Alan Page, 160	1,118

TACKLES BY A VIKING IN A GAME

PLAYER, GAME	TACKLES
Scott Studwell, at Detroit (11/17/85)	24
Chad Greenway, vs. Oakland (11/20/11)	22
Scott Studwell, at Pittsburgh (9/24/89)	
Ed McDaniel, at Green Bay (9/4/94)	

CONSECUTIVE SEASONS LEADING VIKINGS IN TACKLES

PLAYER, SEASONS	CONSECUTIVE SEASONS
Scott Studwell, 1980-85	6
Chad Greenway, 2008-13	

notched 2nd-best mark in team history with 22-tackle day vs. Oakland (11/20) and had career-high 4 tackles for loss vs. Oakland...Notched 10+ tackles in 9 games during the season.

2010 Recognized by teammates as Vikings **Defensive MVP**... Helped Vikings defense rank in NFL's top-10 for 3rd straight season...Led team in tackles for 3rd straight season with 149, just shy of his career-best 150...Notched 10+ tackles in 6 games during the season...Notched a sack vs. Arizona (11/7)... Recovered a Lions fumble on punt coverage vs. Detroit (9/26) that led to a Vikings TD...Posted 14 tackles vs. Detroit.

2009 Led team in tackles for 2nd straight season...Posted team-high 6 takeaways (3 INTs, 3 FRs) which was tops for NFL LBs...Became only the 3rd Vitings LB to have a 3-takeaway game at Detroit (9/20) with 2 INTs and a FR, returning an INT 36 yards for his season long...Earned 1st career NFC Defensive Player of the Week honor at Detroit...Key part of the Vikings defense that finished ranked #6 in the NFL for total defense for the 2nd straight year...Led team in tackles during NFC Championship game with 9...Posted 1st career playoff sack vs. Dallas in Divisional Playoff game against Tony Romo.

2008 Had breakout season in his 2nd year on the field, leading the team in tackles with 150, and posting the 4th-best total by a Vikings LB in team history with 5.5 sacks...Key part of the Vikings ranking #1 in the NFL against the run for the 3rd straight season...Helped Vikings rank #6 in the NFL in total defense, the highest rank since 1994...Had sacks in 3 straight games...Led team with 10 tackles in Wild Card playoff game vs. Philadelphia (1/4/09).

PICKIN' AND GRINNIN'

Chad Greenway's 9 career INTs ranks 8th in team history by a LB and he's poised to climb that chart as he enters 2015. He snared 3 INTs in 2013, joining only 4 other LBs in the NFL with 3+ INTs and 3+ sacks that season.

	VIKINGS CAREI	R INTERCEPTIONS B	Y LINEBACKERS
--	---------------	-------------------	---------------

PLAYER IN	Ts
Matt Blair	16
onnie Warwick	12
Roy Winston	12
Rip Hawkins	12
Scott Studwell	
eff Siemon	
ack Del Rio	
Chad Greenway	

BIG PLAY GREENWAY

Chad Greenway's 5.5 sacks in 2008 ranked as the 4th-most in a season by a Vikings LB and his 15.5 career sacks is climbing the club's all-time list by LBs.

NFL OPPONENT FUMBLE RECOVERIES 2007-14

PLAYER	FRs
Rob Ninkovich	13
Julius Peppers	13
Chad Greenway	11
Jared Allen	11
D'Qwell Jackson	11
Bradie James	11
J.J. Watt	
SACKS IN A CAREER BY VIKINGS LBs	
PLAYER, SEASON	SACKS
Matt Blair, 1974-85	
Ed McDaniel, 1992-2001	20.5
Fred McNeill, 1974-85	16.5
E.J. Henderson, 2003-11	15.5
Chad Greenway, 2006-present	
	15.5

2007 Bounced back from knee injury that cost him his rookie year to lead the team in takeaways with 6...Led the team with 4 FFs and finished 2nd in tackles with 130...Part of record-setting defensive effort that matched the Vikings record with 6 INT-return TDs and posted team-best 3 INT-return TDs in a game at NY Giants (11/25), joining Darren Sharper and Dwight Smith in scoring on returns during the game...The 3 INT-return TDs tied for the 2nd-most in an NFL game...Scored 1st career TD on a 37-yard INT return at NY Giants (11/25) off Eli Manning, his 2nd straight week with an INT after picking Daunte Culpepper the week before vs. Oakland (11/18).

2006 Suffered torn ACL in left knee on kickoff coverage in the preseason opener vs. Oakland (8/14)...Placed on injured reserve on 8/17, ending his rookie season.

COLLEGE A 2-time All-Big Ten selection who finished his career ranked 5th in lowa history with 416 tackles...Started 38 of the 45 games he played in and recorded 10+ tackles in a game 25 times...lowa's Co-MVP as a senior...His 156 tackles as a senior in '05 rank 3rd in school history...Earned 2nd-Team All-Big Ten honors as a sophomore...Redshirted in 2001.

PREP A 1st-Team All-State selection as a junior and senior and 3rd-Team as a sophomore at Mount Vernon (SD) High...Played 9-man football in high school...Led team to back-to-back state titles as a QB and FS...Named Gatorade Player of the Year for the state...Team captain in football for 3 straight years...Also lettered in basketball, baseball, and track...Won 4 events at the 2000 state track meet, including the triple jump.

STARTING STALWART

Chad Greenway can climb into elite company in Vikings history this season. He enters 2015 with 123 career starts to his credit, good for 5th in team history among LBs. Greenway can move into 4th place by starting 8 games in 2015. Greenway had appeared in 115 consecutive games before missing 4 games during the 2014 season.

CAREER GAMES STARTED BY VIKINGS LBs

PLAYER	AKIS
Scott Studwell (1977-90)	.160
Roy Winston (1962-76)	.160
Jeff Siemon (1972-82)	.149
Matt Blair (1974-85)	.130
Chad Greenway (2006-Present)	. 123
Fred McNeill (1974-84)	121

STAFF

EXECUTIVES

IISTORY

GREENWAY'S NFL TOTALS

	Tackles									Special
YearGP/GS	Solo	Asst.	Total	Sacks	INTs	PBU	TFL	QBH	FF/FR	Teams
2006 (Min)in	jured reserv	e								
2007 (Min)16/16	83	47	130	0.0	2 (37)	5	3.0	7	4/4	8
2008 (Min)16/15	103	47	150	5.5	0	8	8.0	11	3/0	2
Playoffs1/1	9	1	10	0.0	0	1	1.0	1	0/0	1
2009 (Min)16/16	88	39	127	0.0	3 (49)	7	4.0	4	1/3	1
Playoffs2/2	12	5	17	1.0	0	2	1.0	1	0/0	0
2010 (Min)16/16	106	43	149	1.0	0	2	10.0	1	1/1	5
2011 (Min)16/16	104	70	174	2.0	0	5	13.0	4	0/1	0
2012 (Min)16/16	121	70	191	3.0	1 (3)	7	7.0	6	0/2	0
Playoffs1/1	9	5	14	0.0	0	1	0.0	0	0/0	0
2013 (Min)16/16	113	54	167	3.0	3 (23)	7	10.0	11	0/0	0
2014 (Min)12/12	78	37	115	1.0	0	3	4.0	7	1/0	0
Total124/123	796	407	1,203	15.5	9	44	59.0	51	10/11	16
Playoffs4/4	30	11	41	1.0	0	4	2.0	2	0/0	1

SINGLE-GAME CAREER HIGHS

Tackles	22 vs. Oakland, 11/20/11
Solo Tackles	15 @ Tampa Bay, 11/16/08
Sack	. 2.0 vs. San Francisco, 9/23/12
QB Hurries	3@ Arizona, 12/14/08; vs. Chicago, 1/1/12
Passes Defensed	3@ Arizona, 12/14/08; @ Cleveland, 9/13/09
Interceptions	2@ Detroit, 9/20/09
Forced Fumbles	2 vs. Green Bay, 9/30/07
Fumble Recovery	111 times, last @ St. Louis, 12/16/12
Tackles For Loss	. 4.0 vs. Oakland, 11/20/11

GREENWAY'S INTERCEPTIONS	
GAME	QB INTs
vs. Oakland, 11/18/07	Daunte Culpepper1 (0)
@ NY Giants, 11/25/07	Eli Manning 1 (37t)
@ Detroit, 9/13/09	Matthew Stafford2 (49)
vs. NY Giants, 1/3/10	Eli Manning1 (0)
vs. Detroit, 11/11/12	Matthew Stafford 1 (3)
vs. Cleveland, 9/22/13	Brian Hoyer 1 (23)
vs. Pittsburgh, 9/29/13	Ben Roethlisberger 1 (0)
@ Baltimore, 12/8/13	Joe Flacco 1 (0)
Total	

GREENWAY'S TOUCHDOWN

GAME Play
NY Giants, 11/25/07

GREENWAY'S SACKS
GAME
vs. Carolina, 9/21/08 Jake Delhomme 1.0
vs. Houston, 11/2/08 Matt Schaub
vs. Green Bay, 11/9/08 Aaron Rodgers
@ Tampa Bay, 11/16/08 Jeff Garcia
@ Arizona, 12/14/08 Kurt Warner 1.0
vs. NY Giants, 12/28/08 David Carr0.5
vs. Dallas, 1/17/10* 1.0
vs. Arizona, 11/7/10 Derek Anderson 1.0
vs. Oakland, 11/20/11 Carson Palmer 1.0
vs. Chicago, 1/1/12 Josh McCown 1.0
vs. San Francisco, 9/23/12 Alex Smith2.0
@ St. Louis, 12/16/12 Sam Bradford 1.0
vs. Pittsburgh, 9/29/13 Ben Roethlisberger 1.0
vs. Green Bay, 10/27/13 Aaron Rodgers 1.0
vs. Chicago, 12/1/13 Josh McCown 1.0
vs. Washington, 11/2/14 Robert Griffin III 1.0
Total15.5

*playoffs



Chad Greenway has a strong reputation as one of the most giving and community-conscious Vikings, earning him Vikings Man of the Year and NFLPA Whizzer White award honors in 2014.



Career GP/GS

75/17

Defensive Player of the Month in October.

Vikings Hall of Famer Randall McDaniel.

legend Randall McDaniel as a young athlete.

October 2014...Vikings 2014 Defensive MVP.

· Recorded a career-high 12.0 sacks in 2014, winning NFC

· Scored 2nd career TD on a 43-yard blocked punt return vs. Carolina (11/30/14), a day the team set a record with 2 blocked

· Earned contract extension entering 2014 season despite

having only 1 career start under his belt until taking over as

· Attended same high school, Agua Fria in Avondale, AZ, as

OFF THE FIELD Active in the Leaders of Tomorrow program

that makes meals available for school-age kids in Minnesota...

Married with a son, Greyson and the couple is expecting another

child in Fall 2015...Takes part in the annual Vikings blood drive

and community events with teammates...Has adopted a family

during Holiday season to help spread some Christmas cheer...

Majored in sociology at USC...Enjoys being on the water in his

free time, with boating, wave runners and water skiing among

his favorite activities...Enjoys fishing...Looked up to Vikings

HONORS Named NFC Defensive Player of the Month in

PRO Has scored 2 TDs, 1 on an INT return at St. Louis (12/16/12)

and the 2nd on a blocked punt return vs. Carolina (11/30/14)...

Named the Vikings 2014 Defensive MVP...Re-signed with

Vikings prior to the opening of free agency in 2014 offseason...

Named NFC Defensive Player of the Month in October 2014

after recording 6.0 sacks and a FF in 4 contests...Recorded 5.5

sacks in 2013, including 2.5 in the last 2 games of season...

Had 1st FF of his career vs. Pittsburgh in the NFL International

Series in London (9/29/13)...Made impact on Vikings defense

in 2012, ranking 3rd on team with 8.0 sacks...Scored 1st career

TD on 1st career INT at St. Louis (12/16/12), taking back a Sam Bradford pass 29 yards for a TD...Posted career-best 3.0 sacks

vs. Green Bay (12/30/12) in regular season finale, a must-win

game that gave the Vikings a playoff berth...Ranked 4th on team in 2011 with 4.0 sacks despite not starting a game ...

Notched 18 special teams tackles in 2011 to rank #2 on team...

Carved out role on special teams to get playing time as a rookie,

seeing action in final 11 games of season...Burst onto scene with 5 tackles in his 1st career game, at Green Bay (11/21/10)...

Selected with the 2nd pick in the 4th round of the 2010 NFL

Draft, the 100th player selected overall...Declared for the draft

2014 Had a breakout season in his 1st year as a full-time

starter, helping the Vikings defense have the most improved

defense in the NFL in 2014 ... Vikings 2014 Defensive MVP ...

Recorded a career-best 12.0 sacks on the season in 16 con-

tests...Started 16 games after entering the season after posting

1 start in his opening 4 seasons...Named NFC Defensive Player of the Month in October after recording 6.0 sacks and a FF in

4 games...Returned a Jasper Brinkley blocked punt 43 yards

vs. Carolina (11/30) for the longest blocked punt return TD in

franchise history and the 2nd Vikings blocked punt return TD

on the day, a franchise record and tying an NFL record for 2

blocked punt return TDs by the same team in 1 game...Recorded a sack in 5 consecutive games, the longest streak in his career...

after his junior season at USC.

EVERSON GRIFFEN #97

POSITION: DEFENSIVE END HEIGHT/WEIGHT: 6-3/273 DOB: 12-22-87

2014 GP/GS 16/16

punt return TDs.

full-time starter at RDE.

OACHES

(ICKOFF

EXECUTIVES

RECORDS

EXTRA POINTS

COLLEGE: SOUTHERN CALIFORNIA ACOUIRED: D4 (#100) '10 NFL SEASON: 6 VIKINGS SEASON: 6

HOMETOWN: AVONDALE, AZ Playoffs GP/GS

1/0

Had career day at Buffalo (10/19) when he recorded a careerhigh 9 tackles and tied a career-high with 3.0 sacks...Notched multiple sacks in 3 games, including the season-opening win at St. Louis

2013 Saw action along the defensive line in all 16 games... Finished with 5.5 sacks, including 2.5 in the final 2 games of the season...Recorded the game-winning strip-sack against Pittsburgh in the NFL International Series in London (9/29), the 1st FF of his career...Tipped a Jay Cutler pass at Chicago (9/15) that led to a Kevin Williams interception in the endzone for a touchback...Recorded sacks in back-to-back games twice during the season...Had a career-best 6 tackles and tied a career-high with 3.0 TFLs at Cincinnati (12/22).

2012 Came on strong late in season, posting 5.0 sacks, 1 INT, 1 TD and 16 OB hurries in the final 7 games...Had a sack in his playoff debut at Green Bay (1/5/13) in NFC Wild Card game ... Posted career-best 3.0 sacks vs. Green Bay (12/30) in regular season finale win over Packers that gave the Vikings a playoff berth...Started 1st career game at Houston (12/23)...Scored 1st career TD on 1st career INT at St. Louis (12/16/12), taking back a Sam Bradford pass 29 yards for a TD...His 29-yard INT return TD ranks as the 4th-longest in Vikings history by a defensive lineman...Posted a 22-yard sack against Andrew Luck at Indianapolis (9/16), the 3rd-longest sack in team history.

2011 Played in all 16 games...Notched 4.0 sacks to rank 4th on team...Ranked 2nd on team with 18 special teams tackles, 4 behind team-leader Eric Frampton...Posted 1st career sack vs. Tampa Bay (9/18) when he caught Josh Freeman...Notched career-best 3 special teams tackles at Kansas City (10/2) and vs. Green Bay (10/23)...Versatile special teamer played as a gunner on punt coverage at times as well as serving as a regular on return units...Contributed to the Vikings 50.0 sacks on the season, tied for 1st in the NFL...Helped Vikings special teams unit set a then team record with 26.9 kickoff return average for the season and tied for 1st in the NFL with 4 kickoff returns of 50+ vards.

2010 Played in final 11 games after being inactive for the opening 5 games of the season...Notched career-high 5 tackles on defense vs. Green Bay (11/21)...Had 5 QB hurries in a 5-game span with a season-high 2 vs. Buffalo (12/5)...Posted 8 special teams tackles, notching season-high 2 at Chicago (11/14) and at Detroit (1/2/11).

COLLEGE Helped USC win or tie for PAC 10 titles in 2007 and 2008...Trojans won Rose Bowl as a freshman and sophomore, topping Illinois as a freshman and Penn State as a sophomore... USC won Emerald Bowl over Boston College as a junior...Earned 2nd-Team All-Pac 10 honors as a junior...Burst onto the scene as a true freshman, starting 2 games...Started 2007 opener vs. Idaho as a true freshman, becoming the 1st USC true freshman to start an opener since Tim Ryan in 1986...Notched career-high 3.5 sacks vs. Oregon State as a true freshman.

PREP Attended Agua Fria High in Avondale, AZ...Named Super Prep and Scout.com Player of the Year in Arizona... Consensus All-America...Gatorade Circle of Champions Player of the Year for Arizona...Had 16.0 sacks on defense and ran for 1,251 yards and 20 TDs on offense as a senior...Earned 1st-Team All-Region in basketball...Competed as a shot putter... Played AAU hoops.

GRIFFEN'S NFL TOTALS

	Tackles	6								Special	
YearGP/GS	Solo	Asst.	Total	Sacks	INTs	PBU	TFL	QBH	FF/FR	Teams	
2010 (Min)11/0	5	2	7	0.0	0	0	0	5	0/0	8	
2011 (Min) 16/0	12	3	15	4.0	0	2	4.0	8	0/1	18	
2012 (Min)16/1	21	15	36	8.0	1 (29t)	3	10.0	27	0/2	7	
Playoffs1/0	3	1	4	1.0	0	0	1.0	1	0/0	0	
2013 (Min) 16/0	19	11	30	5.5	0	1	9.0	27	1/0	0	
2014 (Min)16/16	46	29	75	12.0	0	2	21.0	70	1/0	0	
Total55/17	103	60	163	29.5	1 (29t)	8	44.0	137	2/3	33	
Playoffs 1/0	3	1	4	1.0	0	0	1.0	1	0/0	0	

SINGLE-GAME CAREER HIGHS

Tackles
Solo Tackles7
Sack
Interception 1 @ St. Louis, 12/16/12
Long INT Return
Fumble Recovery 1 vs. San Francisco, 9/24/12; @ Houston, 12/23/12
QB Hurries 4 4 vs. Green Bay, 12/30/12, at. St. Louis, 9/7/14
Special Teams Tackles3 @ Kansas City, 10/2/11; vs. Green Bay, 10/23/11

GRIFFEN'S SACKS (* Playoffs)

GAME	QB SACKS
vs. Tampa Bay, 9/18/11	Josh Freeman 1.0
@ Kansas City, 10/2/11	Matt Cassel 1.0
vs. Green Bay, 10/13/11	Aaron Rodgers 1.0
@ Atlanta, 11/27/11	Matt Ryan 1.0
@ Indianapolis, 9/16/12	Andrew Luck 1.0
@ Detroit, 9/30/12	Matthew Stafford2.0
vs. Detroit, 11/11/12	Matthew Stafford 1.0
vs. Chicago, 12/9/12	Jay Cutler 1.0
vs. Green Bay, 12/30/12	Aaron Rodgers
@ Green Bay, 1/5/13*	Aaron Rodgers 1.0
vs. Pittsburgh, 9/29/13	Ben Roethlisberger 1.0
@ Dallas, 11/3/13	Tony Romo 1.0
vs. Washington, 11/7/13	Robert Griffin III 1.0
@ Cincinnati, 12/22/13	Andy Dalton1.5
vs. Detroit, 12/29/13	Matthew Stafford 1.0
@ St. Louis, 9/7/14	Austin Davis2.0
@ Green Bay, 10/2/14	Aaron Rodgers 1.0
vs. Detroit, 10/12/14	Matthew Stafford 1.0
@ Buffalo, 10/19/14	Kyle Orton3.0
@ Tampa Bay, 10/26/14	Mike Glennon 1.0
vs. Washington, 11/2/14	Robert Griffin III 1.0
vs. Carolina, 11/30/14	
vs. NY Jets, 12/7/14	
Total	

GRIFFEN'S INTERCEPTION

GAME	.QB	INT
@ St. Louis, 12/16/12	Sam Bradford1 (2	9t)

GRIFFEN'S TOUCHDOWNS

GAME	PLAY
@ St. Louis, 12/16/12	29 INT Return
vs. Carolina, 11/30/14	43 BP Return

LOOKING TO SCORE

Everson Griffen returned an INT 29 yards for his 1st career TD at St. Louis in 2012. The play ranked as the 4th-longest INT return for a TD by a Vikings defensive lineman. In 2014, he recorded the longest blocked punt return TD in franchise history off a Jasper Brinkley block.

LONGEST INT RETURN TDs BY VIKINGS DEFENSIVE LINEMEN

PLAYER, GAME	PLAY
Kevin Williams, vs. Atlanta, 9/9/07	54t
lared Allen. at Detroit. 1/2/11	
Lance Johnstone, vs. Denver, 10/19/03	
Everson Griffen, at St. Louis, 12/16/12	
LONGEST BLOCKED PUNT RETURN TDs	
PLAYER, GAME	PLAY
E	

Everson Griffen, vs. Carolina, 11/30/14	43t
Adam Thielen, vs. Carolina, 11/30/14	30t
Nate Allen, vs. NY Giants, 10/17/76	28t

RAPID RETURNS

Everson Griffen and Adam Thielen each returned blocked punts for TDs in the Vikings win vs. Carolina (11/30/14). This marked the 4th time since the 1970 merger that a team has recorded multiple blocked punt return TDs in one game, becoming just the 2nd team to do it in one half. The Vikings sawvy special teams performance against Carolina was the 1st time the feat was accomplished since the 1990 season and paved the way for a 31-13 victory over the playoff-bound Panthers and spurred the Vikings to win 3 of their final 5 games of 2014.

MULTIPLE BLOCKED PUNT RETURN TDS IN ONE GAME

TEAM, GAME	TDs
*Minnesota, vs. Carolina, 11/30/14	2
Kansas City, vs. Cleveland, 9/30/90	2
*Detroit, vs. Green Bay, 9/21/75	2
Miami, vs. Baltimore, 11/11/73	2
*Both in one half	



DUJUAN HARRIS #20

POSITION: RUNNING BACK HEIGHT/WEIGHT: 5-7/206 DOB: 9-3-88 HOMETOWN: BROOKSVILLE, FL

2014 GP/GS

15/0-GB

24/2 (5/0-JAX, 19/2-GB)

Career GP/GS

Playoffs GP/GS 2/2-GB

 A member of the Green Bay Packers for 3 seasons (2012-14). spending the entire 2013 season on injured reserve.

 Had career game in the Wild Card playoff round vs. Minnesota (1/5/12) when he rushed 17 times for 47 yards and a TD and caught 5 passes for 53 yards.

· Tied a Packers franchise record by rushing for a TD in back-toback playoff games during the 2012 playoffs.

OFF THE FIELD Worked as a used car salesman in 2012 between stints with the Pittsburgh Steelers and Green Bay Packers...Nicknamed "Foxx" because he was born with red hair...Raised money for his middle school to buy new football helmets...Has 8 siblings.

PRO Played in a career-high 15 games during the 2014 season, rushing 16 times for 64 yards...A member of Packer teams that won the NFC North title from 2012-14...Missed the entire 2013 season with a knee injury suffered during a preseason game ... Recorded a career-high 70 rushing yards in the 2012 season finale at Minnesota (12/30/12)...Started the only 2 regular season games of his career towards the end of the 2012 season, racking up 157 yards and 2 TDs on 34 rushes...Started 1st career game vs. Detroit (12/9/12)...Signed by the Packers to their practice squad on 10/24/12 before being elevated to the active roster on 12/1/12...Spent the end of the 2012 training camp with the Pittsburgh Steelers after being waived by Jacksonville (8/25/12)...Originally signed as an undrafted free agent with Jacksonville in 2011, appearing in 5 games with the team as a rookie...Teammates with Vikings TE Brandon Bostick and WR Charles Johnson during time in Green Bay.

2014 Appeared in 15 games for the NFC North Champion Packers...Rushed for 64 yards on 16 carries and caught 1 pass for 11 yards...Had best game of the season in a 55-14 blowout

HARRIS' NFL TOTALS

		RUS	HING		
Year GP/GS	No.	Yds.	Avg.	Lg	
2011 (JAX)5/0	9	42	4.7	24	
2012 (GB)4/2	34	157	4.6	21	
Playoffs2/2	28	100	3.6	18t	
2013 (GB)inju	ired rese	rve			
2014 (GB)15/0	16	64	4.0	12	
Total24/2	59	263	4.5	24	
Plavoffs 2/2	28	100	3.6	18t	

SINGLE-GAME CAREER HIGHS

Rushing Attempts	17 vs. Minnesota, 1/5/13
Rushing Yards	70 @ Minnesota, 12/30/12
Long Rush	24 vs. Tampa Bay, 12/11/11
Rushing TDs	1 vs. Detroit, 12/9/12
-	vs. Tennessee, 12/23/12
Receptions	5 vs. Minnesota, 1/5/13
Receiving Yards	53 vs. Minnesota, 1/5/13
Long reception	16 vs. Minnesota, 1/5/13

COLLEGE: TROY ACQUIRED: FA '15 NFL SEASON: 5 VIKINGS SEASON: 1

win vs. Chicago (11/9/14), rushing 8 times for 52 yards...Was inactive for the final regular season game and 2 playoff games.

2013 Placed on injured reserve after suffering a knee injury during the 3rd preseason game vs. Seattle (8/23)...Was inactive for the 1st 2 preseason games.

2012 Started 2 games in the final month in his 1st season with the Packers after signing to the active roster from the practice squad on 12/1...Rushed for a career-high 70 yards in the season finale game at Minnesota (12/30)...Started both playoff games, tying a franchise record by rushing for a TD in backto-back playoff games...Joined the Packers practice squad on 10/24 after being waived by Pittsburgh during final roster cuts (8/31)...Went through training camp and most of the preseason with Jacksonville before being waived (8/25).

2011 Appeared in the final 5 games during his rookie season with the Jaguars...Spent the opening 11 weeks of the season on the team's practice squad...His 1st career carry went for 3 yards in a loss vs. San Diego (12/5)...Signed with the Jaguars as an undrafted free agent and went through training camp and the preseason with the club before being added to the team's practice squad.

COLLEGE Started 28 of 50 career games at Troy...Left the school ranked 3rd in program history with 2,635 yards...Scored 32 career TDs (27 rushing, 5 receiving)...Helped school to bowl appearances in each of his final 3 seasons.

PREP Rushed for over 3,000 yards and scored 45 TDs at Brooksville Central HS (FL)...Led school to a district championship in his final season...Set school single-game records for rushing yards (345) and TDs (5)...A state champion in long jump, triple jump, 100 meters and 200 meters.

	RECEIVING				
TD	No.	Yds.	Avg.	Lg	TD
0	1	4	4.0	4	0
2	2	17	8.5	11	0
2	7	64	9.1	16	0
0	1	11	11.0	11	0
2	4	32	8.0	11	0
2	7	64	<i>9.1</i>	16	0

HARRIS' TOUCHDOWNS GAME (* playoffs) vs. Detroit, 12/9/12 vs. Tennessee, 12/23/12 vs. Minnesota, 1/5/13* at San Francisco, 1/12/13* Total	
GAME (* playoffs)	PLAY
vs. Detroit, 12/9/12	14 run
vs. Tennessee, 12/23/12	7 run
vs. Minnesota, 1/5/13*	9 run
at San Francisco, 1/12/13*	18 run
Total	4

EXECUTIVES

RECORDS

ISTORY

2011 JACKSONVILLE (* start) Att.	Yds	Avg.	Lg	TD	Rec	Yds	Avg.	Lg	TD
12/5 San Diego 2	2	1.0	3	0	0	0	0.0	0	0
12/11 Tampa Bay1	24	24.0	24	0	0	0	0.0	0	0
12/15 @ Atlanta1	-1	-1.0	-1	0	0	0	0.0	0	0
12/24@ Tennessee	5	2.5	5	0	0	0	0.0	0	0
1/1/12 Indianapolis 3	12	4.0	7	0	1	4	4.0	4	0
Totals9	42	4.7	24	0	1	4	4.0	4	0
2012 GREEN BAY (* start) Att.	Yds	Avg.	Lg	TD	Rec	Yds	Avg.	Lg	TD
12/9 Detroit*7	31	4.4	14t	1	0	0	0.0	0	0
12/16 @ Chicago 5	27	5.4	21	0	0	0	0.0	0	0
12/23 Tennessee*	29	3.6	10	1	0	0	0.0	0	0
12/30 @ Minnesota14	70	5.0	12	0	2	17	8.5	11	0
Totals	157	4.6	21	2	2	17	8.5	11	0
PLAYOFFS									
1/5/13 Minnesota* 17	47	2.8	9t	1	5	53	10.6	16	0
1/12/13 @San Francisco*11	53	4.8	18t	1	2	11	5.5	6	0
Totals	100	3.6	18t	2	7	64	9.1	16	0
2014 GREEN BAY (* start) Att.	Yds	Avg.	Lg	TD	Rec	Yds	Avg.	Lg	TD
9/4@ Seattle1	7	7.0	7	0	0	0	0.0	0	0
9/14 NY Jets 0	0	0.0	0	0	1	11	11.0	11	0
9/21 @ Detroit	2	0.4	7	0	0	0	0.0	0	0
10/19 Carolina 2	-1	-0.5	0	0	0	0	0.0	0	0
10/26 @ New Orleans 2	4	2.0	4	0	0	0	0.0	0	0
11/9 Chicago 8	52	6.5	12	0	0	0	0.0	0	0
Totals16	64	4.0	12	0	1	11	11.0	11	0



MIKE HARRIS #79

POSITION: TACKLE HEIGHT/WEIGHT: 6-5/338 DOB: 12-5-88 HOMETOWN: DUARTE, CA

2014 GP/GS	Career GP/GS	Playoffs GP/GS
12/5	32/17 (20/12-SD, 12/5-MIN)	0/0

• Played rookie season under Offensive Coordinator Norv Turner in San Diego in 2012, starting 9 of 15 games.

• Started the final 5 games of the regular season for the Vikings in 2014, replacing injured Phil Loadholt at RT.

OFF THE FIELD Earned degree in history from UCLA in 2011... Interested in a career coaching or mentoring after playing days are over...Spoke at the 2013 Rookie Symposium after not being invited as an undrafted free agent in 2012...Father is a career US Army soldier now working in recruiting.

PRO Started final 5 games for the Vikings in his 1st season with the club...Started 12 of 20 games during 2 seasons in San Diego...Started 1st career game on Monday Night Football at Oakland on 9/10/12...Spent final 11 games of the 2013 season on injured reserve with an ankle injury...Played for Chargers Head Coach Norv Turner as a rookie in 2012.

2014 Started 5 games, appearing in 12, during his 1st season with the Vikings...Started final 5 games of season at RT, replacing regular starter Phil Loadholt after he was placed on injured reserve...Helped club go 3-2 in his 5 starts...Made his 1st career appearance at guard, filling in for an injured Vlad Ducasse, at Buffalo (10/19), when Ducasse left game with injury...Started the final 5 games of the season at RT, protecting rookie QB Teddy Bridgewater, who finished tied for the highest completion percentage (72.1) and the 2nd-highest passer rating (103.0) in the NFL during that span...Spent training camp and preseason with San Diego, placed on waivers by Chargers folCOLLEGE: UCLA ACQUIRED: W (SD) '14 NFL SEASON: 4 VIKINGS SEASON: 2

lowing preseason and claimed by Vikings on 8/31.

2013 Appeared in the opening 2 games of the season... Started games 3-5 at both LT and RT replacing King Dunlap and rookie D.J. Fluker...Missed final 11 games of the season with an ankle injury.

2012 Opened 9 of 15 games as an undrafted free agent... Played rookie season under Vikings offensive coordinator Norv Turner who served as San Diego's head coach...Started 1st career game in season opener on Monday Night Football at Oakland on 9/10/12...In 2nd career start helped San Diego rush for a season-high 148 yards and 2 TDs in a win over Tennessee.

COLLEGE Started 42 career games at RT for UCLA...Helped team to Pac-12 South title as a senior, finishing collegiate career with an appearance in the Kraft Fight Hunger Bowl... Earned Brown Memorial Award as team's most improved player in 2008...Named to Athletic Director's Honor Roll during redshirt season in 2007.

PREP CIF Southern Section Mid-Valley Team and Lineman of Year in Montview League in final season at Duarte (CA) High School...Played basketball for 4 seasons and participated in track and field in the shot put and discus.

HARRIS' CAREER GAMES/STARTS

VIKINGS TEAM GUIDE | 107

Year	GP/GS
2012 (SD)	
2013 (SD)	
2014 (Min)	
Totals	

HISTORY

KICKOFF

COACHES EXECUTIVES

RECORDS

PLAYOFF RECORDS



SHAUN HILL #13

POSITION: QUARTERBACK HEIGHT/WEIGHT: 6-3/230 DOB: 1-9-80 HOMETOWN: PARSONS, KS

2014 GP/GS 9/8-STL 43/34 (15/1

Career GP/GS 43/34 (1/0-MIN; 18/19-SF; 15/10-DET; 9/8-STL) Playoffs GP/GS 0/0

 Started a career-high 10 games with Detroit in 2010, replacing injured Matthew Stafford, finishing with 2,686 yards and 16 TDs.

• Played under Offensive Coordinator Norv Turner in San Francisco during the 2006 season.

 Originally joined Vikings as a rookie free agent in 2002 and played for club 2002-05, being allocated to Amsterdam of NFL Europa for 2003 season.

OFF THE FIELD Earned Kinesiology degree from Maryland... Works with causes in his hometown through his Shaun Hill PASS (Parsons Area Support System) and the Parsons Community Foundation...Enjoys fishing in his free time... Married to wife, Ashton and the couple has a son, Theodore.

HONORS Earned NFC Offensive Player of the Week (San Francisco vs. St. Louis, 11/16/08).

PRO Enters his 14th season in 2015 as the 5th-longest tenured QB in the NFL...Played in the final game of the Metrodome as a member of the Detroit Lions (12/29/13)...Started 14 straight games for the San Francisco 49ers over 2 seasons (2008-09)... Played in NFL Europa as a member of the Amsterdam Admirals during the 2003 season...Teammates with current Vikings Youth Football Manager E.J. Henderson at Maryland (2000-01) and with the Vikings (2003-05).

2014 Started 8 games, making 9 appearances in his lone season in St. Louis...Finished the season 145-of-229 passing for 1,657 yards, 8 TDs, 7 INTs and an 83.9 passer rating...Named the starting QB for the season opener vs. Minnesota (9/7) in place of injured Sam Bradford, completing 8-of-13 passes for 81 yards before injuring his quad and leaving game for the 2nd half...Started the final 7 games of the regular season, posting 4 games with a 100.0+ passer rating...In his 1st start back, led the Rams to a 22-7 victory over the eventual AFC West Champions vs. Denver (11/16).

2013 Backed up Lions QB Matthew Stafford for the entire season...Saw 2 snaps, taking kneel-downs in the final seconds, in the Lions victory vs. Green Bay (11/28)...Final game as a Lion came in the final game of the Metrodome at Minnesota (12/29).

2012 Played in 1 game for the Lions, leading a come-from-behind win after entering the game in the final 2 minutes of the 4th quarter...Became the 1st QB in NFL history to throw 2 TDs in the final 18 seconds to either take the lead or send the game to OT at Tennessee (9/23), he connected with Calvin Johnson on a 3-yard score before a 46-yard Hail Mary pass to Titus Young to extend the game...Finished the game 10-of-13 for 172 yards, 2 touchdowns and a 157.9 passer rating.

2011 Saw action late in 2 victories as the Lions backup QB...A member of the Lions 1st playoff team since the 1999 season... Completed 2-of-3 attempts for 33 yards over the course of the 2 contests...Backed up starter Matthew Stafford, who threw for 5,038 yards, at the time the 5th most in NFL history.

2010 Started 10 games for Detroit, replacing injured Stafford, after being traded from San Francisco for a 7th-round pick during

COLLEGE: MARYLAND ACQUIRED: FA '15 NFL SEASON: 14 VIKINGS SEASON: 5

the offseason...Threw for a career-best 2,686 yards on 257-of-416 passing with 16 TDs and 12 INTs...Replaced Stafford in the 3rd quarter of the regular season opener at Chicago (9/12) and started the next 5 games...Involved in a controversial play in the season opener when he threw what was originally a go-ahead TD to Calvin Johnson in the final minute of the game but was later ruled an incomplete pass...Threw for a career-high 335 yards in his 1st game as a starter with the Lions, including a career-long 75-yard TD pass to RB Jahvid Best vs. Philadelphia (9/19)...Notched wins as a starter in back-to-back games to close the regular season...Threw for 300+ yards 3 times during the season.

2009 Started the opening 6 games of the regular season in his final season in San Francisco...Completed 87-of-155 passes for 943 yards, 5 TDs and 2 INTs helping the 49ers to a 3-3 record...Posted his lone 100+ passer rating (104.9) in a win vs. St. Louis (10/4)... Rushed for a career-high 53 yards vs. Atlanta (10/11).

2008 Started the final 8 games of the season for the 49ers, leading the club to a 4-4 record...Saw 1st game action in the 2nd half vs. Seattle (10/26), interim Head Coach Mike Singletary's 1st game...Led the 49ers to a 4-1 record in their final 5 games... Named NFC Offensive Player of the Week after posting a careerbest 142.3 passer rating in his 1st win of the season, vs. St. Louis (11/16), becoming the 1st starting QB in 49ers history to have a perfect passer rating in one half...Recorded his 1st game with 300+ yards passing when he finished 21-of-33 for 303 at Dallas (11/21)...Completed passes to 10 different receivers in win vs. NY Jets (12/7)...Led come-from-behind victory vs. St. Louis (12/21) after completing 10-of-15 passes for 127 yards and 2 TDs in the 4th quarter...Rushed for 115 yards and 2 TDs on 24 carries.

2007 Saw 1st true game action of career after Trent Dilfer suffered a concussion vs. Minnesota (12/9), facing his old teammates...Started for the 1st time in his career when he led the 49ers to victories in back-to-back weeks...Made 1st career start, leading the 49ers to a 20-13 victory over Cincinnati (12/15) and scored 1st career TD when he rushed from 3 yards out for the opening score of the game...Completed 11-of-24 passes in his 2nd start vs. Tampa Bay (12/23), throwing for 123 yards, 3 TDs and 1 INT in his final action of the season.

2006 Served as the 49ers 3rd QB for the entire season...Played under Vikings Offensive Coordinator Norv Turner in his 1st year in San Francisco...Helped tutor former #1 overall pick Alex Smith in his 2nd NFL season...Did not see game action during the season in his 1st campaign in San Francisco.

2005 The 3rd QB for the entire season in his final year in Minnesota...Backed up Brad Johnson and Daunte Culpepper...Saw 1st career action when he took 2 kneel-downs in the season finale at Chicago (1/1/06).

2004 A member of the Vikings squad that advanced to the Divisional round of the playoffs after earning a Wild Card berth... Inactive for all 16 regular season games and both playoff contests...Backed up Culpepper during his All-Pro season.

2003 The Vikings 3rd QB for 15 games and backup for at Atlanta (10/5)...Allocated to NFL Europa where he played for the Amsterdam Admirals...Twice named NFL Europa's Offensive Player of the Week...Led NFL Europa with 2,256 passing yards.

EXECUTIVES

DACHES

ROOKIES

ISTORY

EXTRA POINTS

ECORDS

2002 Inactive for all 16 games in his rookie season in the NFL... Joined the Vikings as an undrafted free agent and spent the entire year on the club's active roster.

COLLEGE Helped lead a turnaround in Terrapin football fortunes... Earned 2nd-Team All-Conference while leading Maryland to its 1st Atlantic Coast Conference title since 1985 as a senior in 2001...School finished #10 in the country and made an appearance in the Orange Bowl in his final year...Lettered in final 2 years after transferring from Hutchinson (KS) Community College...Finished 2 seasons at Maryland with 3,158 passing yards and 19 touchdowns...Earned All-Jayhawk Conference honorable mention as a sophomore at Hutchinson CC... All-Jayhawk Conference choice and an honorable mention NJCAA All-American as a freshman.

HILL'S NFL TOTALS

PASSING

PREP A 3-year starter at QB and 2-year starter at S at Parsons (KS) H5...2-time 1st-Team All-Southeast Kansas selection...All-State honorable mention as a senior...Lettered in basketball, baseball and track...A 3-time All-State selection in baseball...State qualifier in track as a senior.

Year GP/GS	Att.	Comp.	Pct.	Yards	Yds/Att	TD	INT	LG	Sk/Yds	Rating
2005 (Min) 1/0	0	0	0.0	0	0.0	0	0	0	0/0	0.0
2007 (SF)3/2	79	54	68.4	501	6.3	5	1	26	6/31	101.1
2008 (SF)9/8	288	181	62.8	2,046	7.1	13	8	48t	23/148	87.5
2009 (SF)6/6	155	87	56.1	843	6.1	5	2	61	18/107	79.6
2010 (Det)11/10	416	257	61.8	2,686	6.5	16	12	75t	17/113	81.3
2011 (Det)2/0	3	2	66.7	33	11.0	0	0	28	0/0	103.5
2012 (Det) 1/0	13	10	76.9	172	13.2	2	0	46t	0/0	157.9
2013 (Det) 1/0	0	0	0.0	0	0.0	0	0	0	0/0	0.0
2014 (StL)2/1	9/8	229	145	1,657	7.2	8	7	63t	18/116	83.9
Totals43/34	1,183	736	62.2	8,038	6.8	49	30	75t	82/515	85.5

Record as Starter (regular/playoffs): 16-18; 2-0 in 2007, 5-3 in 2008, 3-3 in 2009, 3-7 in 2010, 3-5 in 2014

RUSHING

YearAtt.	Yards	Avg.	LG	TD
2005 (Min)2	-2	-1.0	-1	0
2007 (SF)12	14	1.2	12	1
2008 (SF)24	115	4.8	24	2
2009 (SF)8	70	8.8	22	0
2010 (Det)22	123	5.6	40	0
2011 (Det)1	-1	-1.0	-1	0
2012 (Det)1	-1	-1.0	-1	0
2013 (Det)2	-2	-1.0	-1	0
20149	10	1.1	9	1
Totals81	326	4.0	40	4

SINGLE-GAME CAREER HIGHS

Attempts 54 @ Green Bay, 10/3/10
Completions
Passing Yards
Long Pass
Highest QB Rating 142.3 vs. St. Louis, 11/16/08
Passing TDs
Interceptions
Rushing Attempts 6 vs. Tampa Bay, 12/23/07
Rushing Yards53 vs. Atlanta, 10/11/09; @ Green Bay, 10/3/10
Long Rush
Rushing TDs 1 1 times, last vs. Oakland, 11/30/14

KICKOFF

EXECUTIVES

COACHES

STAFF

EXTRA POINTS

PLAYOFF RECORDS

HILL'S TOUCHDOWNS

	GAME	Play
	vs. Minnesota, 12/9/07	
		17 pass to V. Davis, 3 run
		21 pass to D. Jackson, 5 pass to V. Davis, 23 pass to Gore
	vs. Seattle, 10/26/08	
	@ Arizona, 11/10/08	
	vs. St. Louis, 11/16/08	
	@ Dallas, 11/23/08	
	@ Buffalo, 11/30/08	
	vs. New York Jets, 12/7/08	
	@ St. Louis, 12/21/08	
	vs. Washington, 12/28/08	
	@ Arizona, 9/13/09	
	@ Minnesota, 9/27/09	5 pass to V. Davis, 20 pass to V. Davis, 20 pass to V. Davis
	vs. St. Louis, 10/4/09	
	vs. Philadelphia, 9/19/10	
		5 pass to T. Scheffler
		23 pass to C. Johnson, 21 pass to C. Johnson
		1 pass to C. Johnson, 3 pass to B. Pettigrew, 26 pass to N. Burleson
	@ New York Giants, 10/17/10	
	vs. New England, 11/25/10	
		20 pass to B. Pettigrew, 53 pass to J. Best
		3 pass to C. Johnson, 46 pass to T. Young
1		35 pass to J. Cook, 1 pass to J. Cook
		23 pass to L. Kendricks, 47 pass to C. Givens

2005 MINNESOTA Att.	Comp.	Yards	Pct.	TD	INT	Lg	Sk/Yds	Rating	Rush	Yds	TD	Score
1/2/06@ Chicago0	0	0	0.0	0	0	0	0/0	0.0	2	-2	0	
Totals0	0	0	0.0	0	0	0	0/0	0.0	2	-2	0	
2007 SAN FRANCISCO Att.	Comp.	Yards	Pct.	TD	INT	Lg	Sk/Yds	Rating	Rush	Yds	TD	Score
12/9 Minnesota27	22	181	81.5	1	0	26	2/8	106.9	1	3	0	
12/15 Cincinnati* 28	21	197	75.0	1	0	19	2/16	105.8	5	12	1	W 20-13
12/22Tampa Bay* 24	11	123	45.8	3	1	23t	2/7	83.9	6	-1	0	W 21-19
Totals79	54	501	68.4	5	1	26	6/31	101.3	12	14	1	
2008 SAN FRANCISCO Att.	Comp.	Yards	Pct.	TD	INT	Lg	Sk/Yds	Rating	Rush	Yds	TD	Score
10/26Seattle23	15	173	65.2	1	0	33	2/11	102.3	2	20	0	
11/10@ Arizona* 40	19	217	47.5	2	2	31t	0/0	60.1	2	12	0	L 24-29
11/16 St. Louis* 20	15	213	75.0	2	0	42	2/14	142.3	3	5	1	W 35-16
11/23@ Dallas*33	21	303	63.6	2	1	47	4/25	100.9	1	0	0	L 35-22
11/30@ Buffalo*23	14	161	60.9	1	0	20	3/28	96.5	4	0	0	W 10-3
12/7 NY Jets*	28	285	71.8	2	1	31	2/10	98.8	1	8	0	W 24-14
12/14@ Miami* 46	30	233	65.2	0	0	20	5/27	77.5	3	17	0	L 9-14
12/21@ St. Louis* 34	18	216	52.9	2	3	48t	4/26	52.9	4	45	0	W 17=16
12/28Washington* 30	21	245	70.0	1	1	29	1/7	91.7	4	8	1	W 27-24
Totals288	181	2,046	62.8	13	8	48t	23/148	87.5	24	115	2	
2009 SAN FRANCISCO Att.	Comp.	Yards	Pct.	TD	INT	Lg	Sk/Yds	Rating	Rush	Yds	TD	Score
9/13@ Arizona*	18	209	58.1	1	0	50	4/27	89.3	0	0	0	W 20-16
9/20vs. Seattle*	19	144	73.1	0	0	17	4/21	86.1	1	17	0	W 23-10
9/27@ Minnesota*25	15	195	60.0	2	1	31	1/7	94.6	0	0	0	L 24-27
10/4 vs. St. Louis* 24	14	152	58.3	2	0	24t	4/20	104.9	2	-2	0	W 35-0
10/11vs. Atlanta*	15	198	39.5	0	1	61	3/19	45.7	4	53	0	L 10-45
10/25@ Houston*11	6	45	54.5	0	0	18	2/13	64.6	1	2	0	L 21-24
Totals155	87	943	56.1	5	2	61	18/107	79.6	8	70	0	

EXECUTIVES

COACHES

2010 DETROIT Att.	Comp.	Yards	Pct.	TD	INT	Lg	Sk/Yds	Rating	Rush	Yds	TD	Score
9/12 @ Chicago	9	88	47.4	0	1	24	1/9	38.9	3	-4	0	
9/19 Philadelphia* 45	25	335	55.6	2	2	75t	2/6	75.7	З	16	0	L 32-35
9/26@ Minnesota* 43	29	237	67.4	1	2	24	1/5	69.6	2	4	0	L 10-24
10/3 @ Green Bay* 54	34	331	63.0	2	2	25	3/23	77.0	4	53	0	L 26-28
10/10vs. St. Louis*32	21	227	65.6	з	0	29	1/5	117.6	2	9	0	W 44-6
10/17@ NY Giants*15	9	91	60.0	1	0	22	0/0	99.6	0	0	0	L 20-28
11/14@ Buffalo* 50	29	323	58.0	1	1	29	1/9	75.7	1	1	0	L 12-14
11/21@ Dallas*47	32	289	68.1	2	1	58	3/26	89.8	0	0	0	L 19-35
11/25 vs. New England*. 46	27	285	58.7	1	2	34	2/8	65.9	4	23	0	L 24-45
12/26@ Miami* 26	14	222	53.8	2	0	53t	2/14	108.2	1	10	0	W 34-27
1/2/11 Minnesota* 39	28	258	71.8	1	1	33	1/8	87.3	2	11	0	W 20-13
Totals 416	257	2,686	61.8	16	12	75t	17/113	81.3	22	123	0	
2011 DETROIT Att.	Comp.	Yards	Pct.	TD	INT	Lg	Sk/Yds	Rating	Rush	Yds	TD	Score
9/18 Kansas City1	1	28	100.0	0	0	28	0/0	118.8	0	0	0	
10/30@ Denver 2	1	5	50.0	0	0	5	0/0	56.3	1	-1	0	
Totals	2	33	66.7	0	0	28	0/0	103.5	1	-1	0	
2012 DETROIT Att.	Comp.	Yards	Pct.	TD	INT	Lg	Sk/Yds	Rating	Rush	Yds	TD	Score
	comp.	Tarus	ru.	10	INT	-5	July rus	Raung	Rusii	rus	10	Score
9/23 @ Tennessee 13	10 comp.	170	76.9	2	0	46t	0/0	157.9	Rusii 1	-1	0	Score
						-	-					Score
9/23@ Tennessee 13 Totals 13	10 10	170 170	76.9 76.9	2	0 0	46t 46t	0/0 0/0	157.9 157.9	1 1	-1 -1	0	
9/23@ Tennessee13 Totals	10 10 Comp.	170 170 Yards	76.9 76.9 Pct.	2 2 TD	O O INT	46t 46t Lg	0/0 0/0 Sk/Yds	157.9 157.9 Rating	1 1 Rush	-1 -1 Yds	O O TD	Score
9/23 @ Tennessee13 Totals	10 10 Comp. 0	170 170 Yards 0	76.9 76.9 Pct. 0.0	2 2 TD 0	O O INT O	46t 46t Lg 0	0/0 0/0 Sk/Yds 0/0	157.9 157.9 Rating 0.0	1 1 Rush 2	-1 -1 Yds -2	0 0 TD 0	
9/23@ Tennessee13 Totals	10 10 Comp.	170 170 Yards	76.9 76.9 Pct.	2 2 TD	O O INT	46t 46t Lg	0/0 0/0 Sk/Yds	157.9 157.9 Rating	1 1 Rush	-1 -1 Yds	O O TD	
9/23 @ Tennessee13 Totals	10 10 Comp. 0	170 170 Yards 0	76.9 76.9 Pct. 0.0	2 2 TD 0	O O INT O	46t 46t Lg 0	0/0 0/0 Sk/Yds 0/0	157.9 157.9 Rating 0.0	1 1 Rush 2	-1 -1 Yds -2	0 0 TD 0	
9/23 @ Tennessee 13 Totals	10 10 Comp. 0 0	170 170 Yards 0 0	76.9 76.9 Pct. 0.0 0.0	2 2 TD 0 0	0 0 INT 0 0	46t 46t Lg 0 0	0/0 0/0 Sk/Yds 0/0 0/0	157.9 157.9 Rating 0.0 0.0	1 1 Rush 2 2	-1 -1 Yds -2 -2	0 0 TD 0 0	Score
9/23 @ Tennessee 13 Totals	10 10 Comp. 0 Comp.	170 170 Yards 0 Yards	76.9 76.9 Pct. 0.0 0.0 Pct.	2 2 TD 0 0 TD	0 0 INT 0 0	46t 46t Lg 0 0	0/0 0/0 Sk/Yds 0/0 0/0 Sk/Yds	157.9 157.9 Rating 0.0 0.0 Rating	1 1 Rush 2 2 2 Rush	-1 -1 Yds -2 -2 Yds	0 0 10 0 0 0 10	Score
9/23 @ Tennessee 13 Totals	10 10 Comp. 0 0 Comp. 8	170 170 Yards 0 0 Yards 81	76.9 76.9 Pct. 0.0 0.0 Pct. 61.5	2 2 TD 0 0 TD 0	0 0 INT 0 0 1 NT	46t 46t Lg 0 0 0 Lg 23	0/0 0/0 Sk/Yds 0/0 0/0 Sk/Yds 1/6	157.9 157.9 Rating 0.0 0.0 Rating 47.3	1 1 Rush 2 2 2 Rush 1	-1 -1 Yds -2 -2 -2 Yds -1	0 0 TD 0 0 TD 0	Score
9/23	10 10 Comp. 0 0 Comp. 8 0	170 170 Yards 0 0 Yards 81 0	76.9 76.9 Pct. 0.0 0.0 Pct. 61.5 0.0	2 2 TD 0 0 TD 0 0	0 0 INT 0 0 INT 1 0	46t 46t Lg 0 0 0 Lg 23 0	0/0 0/0 Sk/Yds 0/0 0/0 Sk/Yds 1/6 0/0	157.9 157.9 Rating 0.0 0.0 Rating 47.3 0.0	1 1 Rush 2 2 Rush 1 0	-1 -1 Yds -2 -2 Yds -1 0	0 0 TD 0 0 TD 0 0	Score Score L 6-34
9/23	10 10 Comp. 0 0 Comp. 8 0 20	170 170 Yards 0 Yards 81 0 220	76.9 76.9 Pct. 0.0 0.0 Pct. 61.5 0.0 69.0	2 2 TD 0 0 TD 0 0 1	0 0 INT 0 0 INT 1 0 0	46t 46t Lg 0 0 0 Lg 23 0 63t	0/0 0/0 Sk/Yds 0/0 0/0 Sk/Yds 1/6 0/0 3/14	157.9 157.9 Rating 0.0 0.0 Rating 47.3 0.0 102.7	1 1 Rush 2 2 Rush 1 0 0	-1 -1 Yds -2 -2 -2 Yds -1 0 0	0 0 TD 0 0 TD 0 0 0	Score Score L 6-34 W 22-7
9/23 @ Tennessee	10 10 Comp. 0 Comp. 8 0 20 18	170 170 Yards 0 0 Yards 81 0 220 198	76.9 76.9 Pct. 0.0 0.0 Pct. 61.5 0.0 69.0 51.4	2 2 TD 0 0 TD 0 0 1 1	0 0 INT 0 0 INT 1 0 0 2	46t 46t Lg 0 0 0 Lg 23 0 63t 27	0/0 0/0 Sk/Yds 0/0 0/0 Sk/Yds 1/6 0/0 3/14 1/7	157.9 157.9 Rating 0.0 0.0 Rating 47.3 0.0 102.7 54.2	1 1 Rush 2 2 Rush 1 0 0 1	-1 -1 Yds -2 -2 Yds -1 0 0	0 0 TD 0 0 0 TD 0 0 0	Score L 6-34 W 22-7 L 24-27
9/23 @ Tennessee 13 Totals	10 10 Comp. 0 0 Comp. 8 0 20 18 13	170 170 Yards 0 0 Yards 81 0 220 198 183	76.9 76.9 Pct. 0.0 0.0 Pct. 61.5 0.0 69.0 51.4 59.1	2 2 TD 0 0 TD 0 0 1 1 2	0 0 INT 0 0 INT 1 0 0 2 0	46t 46t Lg 0 0 23 0 63t 27 35t	0/0 0/0 Sk/Yds 0/0 0/0 Sk/Yds 1/6 0/0 3/14 1/7 1/7	157.9 157.9 Rating 0.0 0.0 Rating 47.3 0.0 102.7 54.2 116.3	1 1 Rush 2 2 Rush 1 0 0 1 2	-1 -1 Yds -2 -2 Yds -1 0 0 0	0 0 TD 0 0 0 0 0 0 0 0 0	Score L 6-34 W 22-7 L 24-27 W 52-0
9/23 @ Tennessee 13 Totals 13 2013 DETROIT Att. 11/28 vs. Green Bay. 0 Totals 0 2014 ST.LOUIS Att. 9/7 Minnesota* 13 11/2 @ San Francisco 0 11/16 vs. Denver* 29 11/23 @ San Diego* 35 11/30 vs. Oakland* 22 12/7 @ Washington* 22	10 10 Comp. 0 0 Comp. 8 0 20 18 13 16	170 170 Yards 0 0 Yards 81 0 220 198 183 213	76.9 76.9 Pct. 0.0 0.0 Pct. 61.5 0.0 69.0 51.4 59.1 72.7	2 2 7 0 0 0 7 0 0 1 1 2 2	0 0 INT 0 0 1 1 0 0 2 0 0	46t 46t Lg 0 0 23 0 63t 27 35t 41	0/0 0/0 Sk/Yds 0/0 0/0 Sk/Yds 1/6 0/0 3/14 1/7 1/7 4/15	157.9 157.9 Rating 0.0 0.0 Rating 47.3 0.0 102.7 54.2 116.3 133.3	1 Rush 2 2 Rush 1 0 0 1 2 2	-1 -1 Yds -2 -2 Yds -1 0 0 0 1 -1	0 0 TD 0 0 0 0 0 0 0 0 0 0 0 0	Score L 6-34 W 22-7 L 24-27 W 52-0 W 24-0
9/23 @ Tennessee 13 Totals 13 2013 DETROIT Att. 11/28 vs. Green Bay. 0 Totals 0 2014 ST.LOUIS Att. 9/7 Minnesota* 13 11/2 © San Francisco 0 11/12 @ San Diego* 35 11/20 @ San Diego* 35 11/30 vs. Oakland* 22 12/7 @ Washington* 22 12/11 vs. Arizona* 39	10 10 Comp. 0 0 Comp. 8 0 20 18 13 16 20	170 170 Yards 0 0 Yards 81 0 220 198 183 213 229	76.9 76.9 76.9 Pct. 0.0 0.0 Pct. 61.5 0.0 69.0 51.4 59.1 72.7 51.3	2 2 7 0 0 0 0 0 0 1 1 2 2 0	0 0 INT 0 0 1 0 2 0 0 0 1	46t 46t Lg 0 0 23 0 63t 27 35t 41 38	0/0 0/0 Sk/Yds 0/0 0/0 Sk/Yds 1/6 0/0 3/14 1/7 1/7 1/7 2/18	157.9 157.9 Rating 0.0 0.0 Rating 47.3 0.0 102.7 54.2 116.3 133.3 58.6	1 Rush 2 2 Rush 1 0 0 1 2 2 3	-1 -1 Yds -2 -2 Yds -1 0 0 0 1 1 -1	0 0 TD 0 0 0 0 0 0 0 0 0 0 0 0 0 0 0 0 0	Score L 6-34 W 22-7 L 24-27 W 52-0 W 24-0 L 6-12
9/23 @ Tennessee13 Totals	10 10 0 0 0 0 0 0 0 0 0 0 20 18 13 16 20 24	170 170 Yards 0 Vards 81 0 220 198 183 213 229 290	76.9 76.9 Pct. 0.0 0.0 Pct. 61.5 0.0 69.0 51.4 59.1 72.7 51.3 75.0	2 2 7 0 0 0 7 0 0 0 1 1 2 2 0 2	0 0 INT 0 0 INT 1 0 0 2 0 0 0 1 1	46t 46t 1g 0 0 0 23 0 63t 27 35t 41 38 47t	0/0 0/0 Sk/Yds 0/0 0/0 Sk/Yds 1/6 0/0 3/14 1/7 1/7 4/15 2/18 2/9	157.9 157.9 Rating 0.0 0.0 Rating 47.3 0.0 102.7 54.2 116.3 133.3 58.6 110.2	1 1 Rush 2 2 Rush 1 0 0 1 2 2 3 1	-1 -1 Yds -2 -2 -2 Yds -1 0 0 1 -1 11 0	0 0 70 0 0 0 0 0 0 0 0 0 0 0 0 0 0 0 0	Score L 6-34 W 22-7 L 24-27 W 52-0 W 24-0 L 6-12 L 6-12 L 27-37

SWEET HOME MINNESOTA

Shaun Hill returns to the Vikings in 2015 for his 14th NFL season, the opening 4 of which he spent with Minnesota. A rookie free agent in 2002, Hill served as a backup during his Vikings tenure before moving on to San Francisco, Detroit and St. Louis where he served as a starter for 34 games combined. Hill was allocated to Arnsterdam of NFL Europa for the 2003 season to hone his skills and thrived when given the opportunity to start. In 2015, Hill will serve as the backup to 2nd-year QB Teddy Bridgewater and his familiarity with Norv Turner's system will help Bridgewater's development.

While he went undrafted out of college, Hill's ability to adjust to systems and his work ethic have helped him outlast nearly all of the QBs that were drafted in 2002.

QBs DRAFTED IN 2002

· · · · · · · · · · · · · · · · · · ·	
PLAYER, TEAM	TEAM, ROUND, SELECTION
David Carr, Fresno State	Houston, 1, #1
Joey Harrington, Oregon	Detroit, 1, #3
Patrick Ramsey, Tulane	Washington, 1, #32
Josh McCown, Sam Houston State.	Arizona, 3, #81
David Garrard, East Carolina	Jacksonville, 4, #108
Randy Fasani, Stanford	Carolina, 5, #137
Kurt Kittner, Illinois	Atlanta, 5, #158
Brandon Doman, Brigham Young	San Francisco, 5, #163
Craig Nall, Northwestern State	Green Bay, 5, #164
J.T. O'Sullivan, California-Davis	New Orelans, 6, #186
Seth Burford, Cal Poly-SLO	San Diego, 7, #216
Jeff Kelly, Southern Mississippi	Seattle, 7, #232
Ronald Curry, North Carolina	Oakland, 7, #235
Wes Pate, Stephen F. Austin	Baltimore, 7, #236



KICKOFF

EXECUTIVES

COACHES

STAFF

PLAYERS

ROOKIES

2014 SEASON

RECORDS

PLAYOFF RECORDS



GERALD HODGES #50

Playoffs GP/GS

n/n

POSITION: LINEBACKER HEIGHT/WEIGHT: 6-2/236 DOB: 1-17-91 HOMETOWN: PAULSBORO, NJ

COLLEGE: PENN STATE ACOUIRED: D4 (#120) '13 NFL SEASON: 3 VIKINGS SEASON: 3

2014 GP/GS Career GP/GS 14/7

 Scored fastest defensive TD in Vikings history when he returned an INT for a TD 12 seconds into win vs. NY Jets (12/7/14).

Made all 7 of his career starts during the 2014 season.

25/7

OFF THE FIELD Has completed coursework for a degree in rehabilitation...Aspires to a career in teaching or counseling following his football career...Joins fellow LB from PSU Michael Mauti in the 9-member Vikings 2013 Draft class.

PRO Saw 1st major game action on defense, starting 7 games in 2014...Appeared in 11 games, mainly on special teams, during his rookie season...1 of 10 rookies to see action for the Vikings in 2013.

2014 Made a significant impact on the Vikings defense, the most improved in the NFL, during the 2014 season...Started the 1st game of his career vs. Atlanta (9/28), opening 7 total contests on the campaign...Started 3 games at WLB in place of injured Chad Greenway- vs. Atlanta, at Green Bay, vs. Detroit and started final 4 games of season at SLB in place of injured Anthony Barr- vs. NY Jets, at Detroit, at Miami and vs. Chicago... Intercepted a pass on the 1st play from scrimmage vs. NY Jets and returned it 27 yards for a TD, the fastest defensive score in Vikings history (12 seconds)...Had a strong finish to the 2014 campaign, leading the team with 38 total tackles during the month of December...Ended his 2nd NFL year with a careerbest 11 tackles and sharing the 1st sack of his career with Linval Joseph in the season finale victory vs. Chicago (12/28).

2013 Played primarily as a special teamer in 11 games, including the last 10 games, in his rookie season...Recorded multiple special teams tackles in 3 games (at Dallas, at Green Bay and at Baltimore)...Had 9 total special teams tackles (6 solo).

COLLEGE Started 26 of the 44 games he played at PSU ... Earned 2nd-Team All-Big Ten honors as a senior by conference coaches and media as senior...Tabbed as 1st-Team All-Big Ten honoree by coaches and 2nd-Team honoree by media as a junior...Selected Big Ten Defensive Player of the Week 3 times in his career, twice as a junior and once as a senior...Became only 11th player in Nittany Lions history to lead the team in tackles in consecutive seasons...Ended career with 249 tackles, posting only 34 in his opening 2 seasons...Played in 2013 East-West Shrine Game following senior season...Took home Big Ten Defensive Player of the Week recognition in consecutive weeks as a junior against Northwestern and Illinois...Set career-high with 14 tackles as a junior at Northwestern along with snaring his 1st career INT and returning it 63 yards...Started 1st career game as a sophomore vs. Indiana...Saw time in each game as a freshman in 2009. 1 of 8 true freshmen to get game action... Began career at SS but moved to LB following a series of injuries that depleted the unit.

PREP Was twice named All-South Jersey and All-Conference at Paulsboro, NJ High...Standout QB, S and return man...Was a 3-year starter at QB...Ended prep career ranked the #4 OLB in the nation by Scout.com...Helped team to South Jersey Group I title as a junior and senior...Captained wrestling and track teams...Ended junior wrestling season with 40-1 record and ranked 3rd in state

TURNOVER TO TOUCHDOWN

Vikings LB Gerald Hodges set a Vikings defensive record and tied a franchise mark by scoring a TD with only 12 seconds expired in a game. Hodges picked off NY Jets QB Geno Smith on the 1st play from scrimmage on 12/7/14 at TCF Bank Stadium and returned the INT 27 yards for the opening score of the game. The Vikings ended up going into overtime to get the win, setting another team record with the longest gamewinning pass play in OT.

FASTEST SCORES IN VIKINGS HISTORY PI AY

ELAPSED TIME Gerald Hodges, vs. NY Jets (12/7/14), 27t INT return.0:12 Percy Harvin, at Detroit (9/30/12), 105t KOR..0:12 Cordarrelle Patterson, vs. Green Bay (10/27/13), 109t KR 0:13 Cordarrelle Patterson, at Chicago (9/15/13), 105t KR0:13 Napolean Harris, at Jacksonville (11/23/08), 27t FR0:13 Travis Taylor, vs. New Orleans (9/25/05), 24t pass0:13

HODGES' NFL TOTALS

	Tackles									Special
YearGP/GS	Solo	Asst.	Total	Sacks	INTs	PBU	TFL	QBH	FF/FR	Teams
2013 (Min)11/0	0	0	0	0.0	0	0	0.0	0	0/0	9
2014 (Min)14/7	53	20	73	0.5	1	7	4.0	3	0/0	З
Totals25/7	53	20	73	0.5	1	7	4.0	3	0/0	12

SINGLE-GAME CAREER HIGHS

Special Teams Tackles2 3x, last at St. Louis, 9/7/14
Tackles11 vs. Chicago, 12/28/14
Solo Tackles 8 8 @ Detroit, 12/14/14
Sack 0.5 vs. Chicago, 12/28/14
Interception 1 1 vs. New York Jets, 12/7/14
Long INT Return 27t vs. New York Jets, 12/7/14
QB Hurries22vs. Atlanta, 12/28/14

QBSACK
Jay Cutler0.!
QBIN
Geno Smith 1 (27t
PLA

ISTORY

(ICKOFF

OACHES

PLAYOFF RECORDS



CHARLES JOHNSON #12

POSITION: WIDE RECEIVER HEIGHT/WEIGHT: 6-2/217 DOB: 2-27-89

HOMETOWN: ERLANGER, KY

2014 GP/GS 11/6 Career GP/GS Playoffs GP/GS 11/6 (PS-GB.CLE: 11/6-MIN) 0/0

 Played part of 2013 season under Offensive Coordinator Norv Turner and Quarterbacks Coach Scott Turner in Cleveland.

• Emerged late in the season for the Vikings in 2014, leading primary recievers with 15.3 yards per catch.

• Had 1st career 100-yard game in the OT victory vs. NY Jets (12/7/14).

OFF THE FIELD Earned degree in biology in December 2012... Active with youth outreach programs...Aspires to a coaching career after his playing days are over...Brother played WR at Kentucky...Enjoys traveling in his free time and is trying to learn guitar.

PRO Led the Vikings WRs with a 15.3 yard per catch average during the 2014 season...Caught his 1st career TD pass on a 22-yard pass from rookie QB Teddy Bridgewater against the team that drafted him - vs. Green Bay (11/23/14)...Originally drafted by the Green Bay Packers in the 7th round (#216 overall) in the 2013 NFL Draft...Went through training camp and the preseason with the Packers before being signed to their practice squad on 9/2/13...Signed to the Cleveland Browns active roster 10/12/13...Placed on Cleveland's reserve/non-football injury list on 10/16/13...Spent the 2014 preseason with Cleveland before being signed to the Vikings active roster on 9/20/14.

2014 Had breakout 1st season on the field after spending the entire 2013 season on practice squads (Green Bay and Cleveland) and reserve/non-football injury list (Cleveland)...

JOHNSON'S NFL TOTALS

		REC	EIVING		
Year GP/GS	No.	Yds.	Avg.	Lg	TD
2014 (Min) 11/6	31	475	15.3	56t	2
Total11/6	31	475	15.3	56t	2

SINGLE-GAME CAREER HIGHS

Receptions 6 vs.	Chicago, 11/16/14
Receiving Yards 103 vs.	NY Jets, 12/7/14
Long Reception 56t vs.	NY Jets, 12/7/14
Touchdownvs.	Green Bay, 11/23/14; vs. NY Jets, 12/7/14

JOHNSON'S CAREER GAME-BY-GAME (*-starts)

,		,				
2014	MINNESOTA No.	Yards	Avg.	Long	TD	
9/7	@ St. LouisNO	T WITH	TEAM			
9/14	vs. New England NO	T WITH	TEAM			
9/21	@ New Orleans IN.	ACTIVE				
9/28	vs. Atlanta IN.	ACTIVE				
10/2	@ Green Bay1	7	7.0	7	0	
10/12	vs. Detroit2	22	11.0	15	0	
10/19	@ Buffalo IN.	ACTIVE				
10/26	@ Tampa Bay 2	18	9.0	12	0	
11/2	vs. Washington1	13	13.0	13	0	
11/16	@ Chicago6	87	14.5	24	0	
11/23	vs. Green Bay*3	52	17.3	22	1	
11/30	vs. Carolina*2	41	20.5	24	0	
12/7	vs. NY Jets*4	103	25.8	56t	1	
12/14	@ Detroit*5	72	14.4	40	0	
12/21	@ Miami*3	38	12.7	25	0	
12/28	vs. Chicago*2	22	11.0	18	0	
Totals	GP/GS: 11/631	475	15.3	56t	2	

COLLEGE: GRAND VALLEY STATE ACQUIRED: PS (CLE) '14 NFL SEASON: 3 VIKINGS SEASON: 2

Signed by the Vikings to the 53-man roster off Cleveland's practice squad on 9/20 and was inactive on game day for opening 2 contests...Appeared in 1st career NFL game against the team that drafted him at Green Bay (10/2)...Started 6 games, appearing in 11 during 1st season seeing the field...Caught 1st career TD in 1st start vs. Green Bay (11/23)...Had lone career 100-yard game in Vikings OT victory vs. NY Jets (12/7), ending day with 103 yards on 4 catches with a career-long 56-yard TD from Bridgewater.

2013 Drafted in the 7th round of the 2013 NFL Draft by the Green Bay Packers...Spent the preseason with the Packers before being signed to the practice squdad on 9/2/13...Signed to Cleveland's 53-man roster on 10/12/13 4 days before being placed on reserve/non-football injury.

COLLEGE Earned 2nd-Team All-American honors in his 2nd and final season at Grand Valley State (MI)...Caught 128 passes for 2,229 yards and 31 TDs during time at Grand Valley State... Spent 2007 season at Eastern Kentucky...Spent a season playing at Cantelope Valley College (2008) before sitting out of football in 2009.

PREP Attended Lloyd Memorial High in Elsmere, KY... Standout in 3 sports- football, basketball and track...Earned All-State honors in football...Placed 3rd and 4th, respectively, at state track meet as a senior in the 200m and 100m sprints.

JOHNSON'S TOUCHDOWNS
GamePlay
vs. Green Bay, 11/23/14 22 pass from Bridgewater
vs. NY Jets, 12/7/1456 pass from Bridgewater

JOHNSON'S 100 YARD GAMES

GameYds/Rec/TD	1
vs. NY Jets, 12/7/14 103/4/1	

KICKOFF

EXECUTIVES

COACHES



POSITION: DEFENSIVE TACKLE

TOM JOHNSON #92

HEIGHT/WEIGHT: 6-3/288 DOB: 8-30-84

HOMETOWN: MOSS POINT, MS

2014 GP/GS Career GP/GS 16/2 56/2 (40/0-NO; 16/2-MIN) Playoffs GP/GS 4/0-NO

• Played in NFL Europa, Arena Football League and Canadian Football League before landing a roster spot in 2011 with New Orleans, 5 seasons after his rookie season in 2006.

• Made 1st career starts with Minnesota in 2014 and played in all 16 games of a season for 1st time in his career.

 Ranked 5th among NFC DTs with 6.5 sacks on the 2014 season, his career-high in sacks for his career.

OFF THE FIELD Majored in coaching and sport administration...Aspires to a career in real estate when his football playing days are over...Has started a non-profit in his hometown of Moss Point, MS that promotes youth education...Has a daughter, Autumn Celeste Johnson...Father works as an electrician in the local shipyards in Mississippi.

PRO Re-signed with the Vikings during the 2015 offseason... Signed with the Vikings as a free agent in 2014 and had a career year recording 6.5 sacks after entering the season with 5.0 sacks in 40 career games...Career took a winding path before finally earning a roster spot with New Orleans, playing in NFL Europa, the Arena Football League and Canadian Football League from 2007-10...Notched his 1st NFL sack against the Vikings in 2011.

2014 Had a breakout season as a reserve with the Vikings after signing as a free agent with the club during the 2014 offseason.-Had streak of 4 straight weeks with at least 0.5 sack in a game- vs. Detroit (10/12), at Buffalo (10/19), at Tampa Bay (10/26) and vs. Washington (11/2)...Ranked 5th in NFC for sacks by a DT with 6.5...Started 1st career game against his old teammates at New Orleans (9/21) and later started at Detroit (12/14)...Recorded 6.5 sacks in 40 career games in his 1st 3 seasons...Played a key role in the transformation of the Vikings defense, the most improved defense in the NFL in 2014...Started the season with a strip-sack and 2 tackles in opener at St. Louis (9/7)...Notched career-high 5 tackles vs. Carolina (11/30).

2013 Played in 12 games as Saints went 11-5 and earned Wild Card berth in the playoffs...Saw action in Wild Card Playoff win at Philadelphia (1/4/14) and Divisional Game loss to eventual Super Bowl champions Seattle (1/11/14)...Had season-high 4 tackles at Seattle (12/4)...Had a pair of games with a sack- at New England (10/13) and vs. Dallas (11/10).

INTERIOR DESIGN

Vikings DT Tom Johnson made the most of his debut season with the Vikings. He played in all 16 games for the 1st time in his career and made his opening 2 starts of his career. The veteran DT notched a career-best 6.5 sacks on the season, including a 4-game streak with a sack. Johnson re-signed with Minnesota in 2015 as a free agent. Johnson originally signed with Indianapolis as a rookie free agent in 2006 and kept pursuing his dream across the globe until landing a roster spot in 2011 with New Orleans.

2014 NFC SACKS BY DTs

PLAYER, TEAM	SACKS
Aaron Donald, St. Louis	9.0
Gerald McCoy, Tampa Bay	8.5
Ndamukong Suh, Detroit	8.5
Jonathan Hankins, NY Giants	7.0
Tom Johnson, Minnesota	6.5
Jeremiah Ratliff, Dallas	6.5

COLLEGE: SOUTHERN MISS ACQUIRED: FA '14 NFL SEASON: 5 VIKINGS SEASON: 2

2012 Had career-high 33 tackles during the season and 2.0 sacks...Had season-high 4 tackles vs. Carolina (12/30)... Notched sacks at Oakland (11/18) and at Dallas (12/23).

2011 Made debut on an NFL regular-season roster for Saints club that went 13-3 and advanced to the NFC Divisional Playoffs...Played in both New Orleans playoff games, a win over Detroit in Wild Card round and loss at San Francisco in Divisional Round...Posted 1st career sack when he caught Christian Ponder at Minnesota (12/18).

2010 Played for Calgary in CFL...Helped Stampeders go 13-5 in regular season before losing in West Final to Saskatchewan... Had 4.0 sacks and 39 tackles.

2009 Saw action in 6 games for Calgary in his CFL debut season, starting all 6 games...Notched 3.0 sacks and 13 tackles... Club advanced to West Final before losing to Saskatchewan.

2008 Played in the Arena Football League with Philadelphia Soul and Grand Rapids Rampage.

2007 Allocated by Colts to NFL Europa's Cologne Centurions... Notched 2.5 sacks...Returned to the United States to go to training camp with Colts...Released on 8/28 in roster cutdown.

2006 Joined Colts as a rookie free agent on 5/9 and waived following preseason on 9/3...Was out of football for rest of 2006 season.

COLLEGE Played final 2 seasons with 12 starts at Southern Miss after transferring from Gulf Coast CC...Named 2nd-Team All-Conference USA as a senior at Southern Miss...Helped Golden Eagles to consecutive 7-5 seasons in 2004 and 2005, capping each season with victory in New Orleans Bowl, over North Texas and Arkansas State respectively...In 1st career game with Southern Miss, helped upset Nebraska in Lincoln 21-17 in 2004 season opener...Notched 54 tackles as a senior... Earned 2nd-Team NICAA All-America honors in 2003 at Gulf Coast CC and was team's Defensive Line MVP both seasons

PREP Helped Moss Point (MS) High to Class 5A state title in 2000...Played football as a junior and senior, earning All-State and All-Coast honors as a senior...Invited to play in Mississippi state all-star game...Did not play football until junior year of high school.



Vikings players, including Tom Johnson, alumni and administrators gathered with elected representatives, school and community leaders in May for the presentation of a \$100,000 grant for Pete Guzy Field at Thomas Edison High School in Northeast Minneapolis.

EXECUTIVES

OACHES

PLAYOFF RECORDS

JOHNSON'S NFL TOTALS

	Tackies									
YearGP/GS	Solo	Asst.	Total	Sacks	INTs	PBU	TFL	QBH	FF/FR	
2011 (NO) 13/0	11	14	25	1.0	0	1			1/0	
Playoffs2/0	0	1	1	0.0	0	0			0/0	
2012 (NO)15/0	21	12	33	2.0	0	0			0/0	
2013 (NO)12/0	6	9	15	2.0	0	0			0/0	
Playoffs2/0	0	1	1	0.0	0	0			0/0	
2014 (Min)16/2	21	11	32	6.5	0	0	8.0	30	1/0	
Totals56/2	59	46	105	11.5	0	2			2/0	
Playoffs4/0	0	2	2	0.0	0	0			0/0	

SINGLE-GAME CAREER HIGHS

Tackles		. vs. Carolina, 11/30/14
Solo Tackles		at Miami, 12/21/14
Sacks		11 times, last at Miami, 12/21/14
Forced Fumble	1	2 times, last at St. Louis, 9/7/14

Tackle

.0	U	U			0/0	
.5	0	0	8.0	30	1/0	
.5	0	2			2/0	
.0	0	0			0/0	
r						
	JOHNSON'S SACKS	5				
	GAME			QB		SACK
	@ Minnesota,	12/18/11		Christian	Ponder	1.0
	@ Oakland, 11/	189/12		Carson Pa	almer	1.0
	@ Dallas, 12/23	3/12		Tony Ron	10	1.0
	@ New Englan	d. 10/13/*	13	Tom Brac	lv	1.0
	vs. Dallas, 11/1					
	@ St. Louis, 9/					
	vs. New Englar					
	vs. Detroit, 10/					
	@ Buffalo, 10/					
	@ Tampa Bay,					
	vs. Washingto					
	5					
	@ Miami, 12/2					
- 1	Total					



LINVAL JOSEPH #98

Playoffs GP/GS

4/4-NIVG

POSITION: DEFENSIVE TACKLE HEIGHT/WEIGHT: 6-4/329 DOB: 10-10-88 HOMETOWN: GAINESVILLE, FL

2014 GP/GS 16/16 Career GP/GS 69/62 (53/46-NYG; 16/16-MIN)

_

• Veteran DT earned Super Bowl XLVI title as a starter with NY Giants in win over New England following 2011 season.

Joined Vikings as club's 1st UFA signing of 2014 free agency
period under Head Coach Mike Zimmer

• Was born in the Virgin Islands and moved with his family to Florida when he was 10 years old.

OFF THE FIELD Born in the Virgin Islands and moved to the U.S. at age 10, settling with his family in Florida...Visited his home islands with Vikings defensive lineman Sharrif Floyd... Floyd and Joseph have become friends as Joseph grew up in Gainesville, FL where Floyd attended UF...Majored in communications at ECU...Has a Maltese-Yorkie cross named Lucky... Was a state-champion weightlifter as a junior in high school... Had his #76 retired at Sante Fe HS during the 2015 offseason.

PRO Signed with the Vikings as an unrestricted free agent in 2014...Starter on Giants run to Super Bowl XLVI after the 2011 season when the team went from a 9-7 regular season to the Super Bowl win, including road wins in the NFC Divisional Round (at Green Bay) and NFC Championship Game (at San Francisco)...Durable player with 62 starts in 69 career games and has missed only 1 game from 2011-14...Originally selected in 2nd Round (#46) by Giants in 2010.

2014 1 of 3 new starters along the Vikings defensive line in

COLLEGE: EAST CAROLINA ACQUIRED: FA '14 NFL SEASON: 6 VIKINGS SEASON: 2

2014...Started all 16 games after signing with the club as an unrestricted free agent during the offseason...Finished 2nd along the defensive line with 73 tackles, trailing only Everson Griffen (75)...Made his Vikings debut, which included 6 tackles, 1 TFL, 1.0 sack and 4 QB hurries, in the season opening win at St. Louis (9/7)...Helped the Vikings defense become the NFL's most improved in 2014, allowing 7.1 less offensive points per game than in 2013...1 of 8 new defensive starters for the Vikings in 2014.

2013 Started 15 games...Part of NYG defense that ranked #12 in the NFL in total defense...Posted career-high 10 tackles at Carolina (9/22)...Notched 7 tackles and a sack against eventual Super Bowl champion vs. Seattle (12/15)...Missed 1 game with injury, inactive vs. Philadelphia (10/6)...Notched sack in a game at Philadelphia (10/27) when he caught Matt Barkley...Shared sack on Cowboys' Tony Romo at Dallas (9/8).

2012 Started all 16 games for 1st time in career...Ranked 5th on team with 72 tackles...Notched career-high 4.0 sacks... Posted career-best 2.0 sacks at Dallas (10/28)...Had FF and FR vs. Washington (10/21).

2011 Moved into full-time starter role with 15 starts and played in 16 games...Opened all 4 playoff games en route to Super Bowl XLVI title...Had career-high 9 solo tackles vs. Green Bay (12/4)...Had a tackle and tackle for loss in Super Bowl... Had 3 tackles each in opening 3 playoff games of run to the title...Notched 1st career sack on Dolphins QB Matt Moore vs. Miami (10/30/11).

KICKOFF

2010 Saw time in 6 games as a rookie, inactive for 10...Had season-best 5 solo stops at Green Bay (12/26)...Played in 1st NFL game vs. Chicago (10/3).

COLLEGE Started 27 of his 41 career games at ECU, opening 9 at NT and 18 at RDE...Earned 1st-Team All-Conference USA as a senior in 2009...Earned Honorable Mention All-Conference USA as a junior...Scored a rushing TD in 2009 for the Pirates on a 1-yard carry.

PREP Twice named Class AAA All-State and lettered 4 times in football...Earned state title in weightlifting as a junior... Competed in shot put and discus as team advanced to state meet...Holds the school record in the shot put and discus.



Linval Joseph pictured at his jersey number retirement at Sante Fe High School in Gainesville, Florida.

JOSEPH'S NFL TOTALS

	Tackles			
YearGP/GS	Solo	Asst.	Total	
2010 (NYG)6/0	8	З	11	
2011 (NYG) 16/15	34	15	49	
Playoffs4/4	6	5	11	
2012 (NYG) 16/16	39	33	72	
2013 (NYG) 15/15	51	24	75	
2014 (Min)16/16	44	29	73	
Totals69/62	176	104	280	
Playoffs4/4	6	5	11	

SINGLE-GAME CAREER HIGHS

Tackles
Solo Tackles9 vs. Green Bay, 12/4/11
Sacks2.0 @ Dallas, 10/28/12
Forced Fumble1 vs. Washington, 10/21/12;
@ Dallas, 9/9/13
Fumble Recovery1 vs. Washington, 10/21/12;
vs. N.O., 12/9/12;
vs. Washington, 12/29/13

Sacks	INTs	PBU	TFL	QBH	FF/FR
0.0	0	0			0/0
2.0	0	3			0/0
0.0	0	0			0/0
4.0	0	0			1/2
3.0	0	0			1/1
3.0	0	1	7.0	27	0/0
12.0	0	4			2/3
0.0	0	0			0/0

JOSEPH'S SACKS		
GAME	QB	SACK
vs. Miami, 10/30/11	Matt Moore	e 1.0
@ San Francisco, 11/	13/11 Alex Smith	
vs. Dallas, 9/5/12	Tony Romo	
@ San Francisco, 10	/14/12 Alex Smith	1.0
@ Dallas, 10/28/12	Tony Romo	2.0
@ Dallas, 9/8/13	Tony Romo	00.5
@ Philadelphia, 10/2	7/13 Matt Barkle	ey 1.0
vs. Dallas, 11/24/13.	Tony Romo	00.5
vs. Seattle, 12/15/13	Russell Wil	son 1.0
@ St. Louis, 9/7/14.	Austin Dav	is 1.0
vs. Detroit, 10/12/14	Matthew S	tafford0.5
@ Buffalo, 10/19/14	Kyle Orton	1.0
vs. Chicago, 12/28/1	4 Jay Cutler	0.5
Total		

VIKINGS HAVE PLAYED WHERE GOPHERS ROAM BEFORE

The Vikings will share a home field for 2015 with the University of Minnesota Golden Gophers. The Vikings played a game there recently, hosting Chicago in the 2010 home finale following the weather-related collapse of the Metrodome roof.

But, the Vikings have also played a pair of games at the old Memorial Stadium on the U of M campus. In 1969 the Vikings hosted Green Bay at Memorial on October 5 due to scheduling conflict with the Minnesota Twins who were in the playoffs. In 1971, New England visited Memorial Stadium in the preseason opener on August 8, a game that helped donate proceeds to U of M scholarships.

The Patriots visited Minnesota on September 14 for the Vikings 2014 home opener. The Patriots have the distinction of being the 1st team to play the Vikings in 4 different stadiums in Minnesota- Memorial, Met, Metrodome and TCF Bank.



EXECUTIVES







JOSH KADDU #51

POSITION: LINEBACKER HEIGHT/WEIGHT: 6-3/245 DOB: 3-12-90 HOMETOWN: VACAVILLE, CA

2014 GP/GS

Career GP/GS 7/0 (6/0-MIA, 1/0-MIN) Playoffs GP/GS

 A 5th-round pick (#155 overall) by Miami in 2012, played for Vikings Defensive Coordinator George Edwards as a Dolphin.

· Appeared in the Minnesota's final game of the season after being signed off the Vikings practice squad on 12/27/14.

OFF THE FIELD Majored in applied business/economics... Father, Fred Kaddu, was a standout boxer in his home country of Uganda, earning heavyweight title in 1987 All Africa Games before coming to the United States to pursue boxing career... Prior to the 2012 Rose Bowl, Kaddu was 1-of-11 Oregon players stranded in a hotel elevator for 2 hours...Aspires to a career as a business owner following his football playing days.

PRO Spent the 2014 training camp and preseason with the Philadelphia Eagles before being waived during final roster cuts... Signed to the Vikings practice squad (9/9/14) where he spent 15 weeks before being elevated to the active roster and appearing in the team's final game of the 2014 season...Entered the league as a 5th-round pick (#155 overall) by the Miami Dolphins in the 2012 NFL Draft...Waived and signed to the Dolphins practice squad following final roster cuts in 2012 as a rookie...Elevated to Miami's active roster on 10/10/12 where he remained for the rest of the season...Went through training camp and preseason with Miami in 2013, played in 1 game and was released (10/21/13) and signed to the Dolphins practice squad (10/23/13).

2014 Joined the Vikings practice squad in Week 2 of the season after going through training camp and the preseason with the Philadelphia Eagles...Spent 15 weeks on the Vikings practice squad before being added to the active roster in Week 17 ... Appeared on special teams for the Vikings in the season-finale

COLLEGE: OREGON ACQUIRED: PS '14 NFL SEASON: 4 VIKINGS SEASON: 2

win vs. Chicago (12/28)...Totalled 3 total tackles in the preseason with Philadelphia.

2013 Saw action on special teams in 1 game for Miami before being waived (10/21) and added to the team's practice squad (10/23) for the final 10 weeks of the regular season...Played under Vikings defensive coordinator George Edwards, who served as his position coach in Miami.

2012 Appeared in 5 games during rookie season...Took snaps on both defense and special teams...Signed to Dolphins practice squad after being waived during final roster cuts...Spent the final 11 weeks of the regular season on the team's active roster...Saw 1st NFL action vs. St. Louis (10/14).

COLLEGE Started 28 of his 40 career games played...2-year starter under current Philadelphia Eagles head coach Chip Kelly at Oregon...Named 1st-Team All-Pac 12 as a senior...Recorded 108 tackles, 10.0 sacks and 20 TFLs during career...Finished 2nd on the team with 6.5 sacks as a senior...Started all 13 games as a junior in 2010...Started 1st collegiate game against Utah in 2009 when he faced current Vikings RB Matt Asiata...Appeared in 6 games as a true freshman.

PREP Earned letters in football, basketball and track at Vacaville (CA) High School...Finished his senior season ranked 3rd in the Monticello Empire League in tackles with 92 stops (69 solo), 5.5 sacks (3rd in the league) and 2 INTs...Standout in high jump, long jump and hurdles as a trackster.

KADDU	'S N	IFL T	OTAI	s

		Tackles								Special	
YearGP/GS	Solo	Asst.	Total	Sacks	INTs	PBU	TFL	QBH	FF/FR	Teams	
2012 (Mia)5/0	0	0	0	0.0	0	0	0.0	0	0/0	0	
2013 (Mia)1/0	0	0	0	0.0	0	0	0.0	0	0/0	0	
2014 (Min) 1/0	0	0	0	0.0	0	0	0.0	0	0/0	1	
Totals7/0	0	0	0	0.0	0	0	0.0	0	0/0	1	



2014 GP/GS

0/0-TB

MIKE KAFKA #4

POSITION: OUARTERBACK HEIGHT/WEIGHT: 6-3/230 DOB: 7-25-87 HOMETOWN: CHICAGO, IL

Career GP/GS **Playoffs GP/GS** 4/0-PHI

n/n

· Entered the NFL as a 4th-round pick (#122) by Philadelphia in 2010 where he spent 2 seasons.

· Has seen action in 4 games, all with Philadelphia in 2011.

OFF THE FIELD Holds bachelor's degree from Northwestern and is working on MBA at Miami (FL)...Married to Allison ... Involved in The Roo Inferno, a company that produces hand warmers for outdoors activities that gained funding from a Kickstarter campaign...Took part in South by Southwest panel on entrepreneurship among NFL players...He and brother, Jason, were both baseball standouts in high school...Jason

COLLEGE: NORTHWESTERN ACOUIRED: FA '15 NFL SEASON: 4 VIKINGS SEASON: 1

pitched for independent Windy City Thunderbolts...Is a contributing writer for Entrepreneur.com...Active in the Twin Cities community through Alex's Lemonade Stand and with children's charities.

PRO loined Vikings as a free agent on 4/2/15...Has seen action in 4 career games, all in 2011 with Philadelphia...Tossed career-long 43-vard pass to leremy Maclin in his 1st career game at Atlanta (9/18) when he replaced starter Michael Vick...Spent time in 2014 on Tampa Bay practice squad and active roster...Spent time in training camp 2013 with Jacksonville..Entered NFL as a 4th-round draft pick (#122) with Philadelphia in 2010.

2014 Began season on Bucs practice squad before being called up to the 53-man roster on 9/25, where he remained for 5 weeks... Was released on 10/27 and re-joined practice squad on 10/29 for the rest of the season.

2013 Spent most of offseason program with New England, signing on 1/4 and was cut on 6/10...Signed by Jacksonville on 6/11 and spent training camp with Jaguars before being released on 8/30.

2012 Went through training camp with Eagles and was released on 8/31.

2011 Saw action in 4 games during the season...Made NFL debut at Atlanta (9/18), going 7-of-9 for 72 yards...The following week vs. NY Giants he was 4-of-7 for 35 yards, threw 2 INTs and was sacked...Served as backup to starter Michael Vick in 2nd game of season at Atlanta (9/18) and entered game when Vick left with concussion and replaced him again the following week when Vick suffered broken hand vs. NY Giants (9/25)...In 3 games later in season, he served as the backup to Vince Young, who took over as the starter due to Vick's injuries.

2010 Spent 11 games inactive as the Eagles' 3rd QB...Was active for 5 games as the backup QB to starters Vick or NIck Foles...

Was the 5th QB drafted in 2010, selected after Sam Bradford (#1 overall), Tim Tebow (#25) Jimmy Clausen (#48) and Colt McCoy (#85)...Selected in 4th round (#122) by Eagles.

COLLEGE Named All-Big Ten 2nd-Team as a senior and Wildcats offensive MVP...Threw for 19 and rushed for 11 career TDs... Played in East-West Shrine Game following senior season where he earned offensive MVP...Started all 13 games as a senior and had 19 starts overall...Set Northwestern record with 532 passing yards against Auburn in Outback Bowl (1/1/10)...Started 2 games as a junior and played in 7...Played sparingly in 2 games as a sophomore...Started 4 and played in 5 games as a redshirt freshman in 2006.

PREP Led St. Rita of Cascia to 3 conference titles in high school...Led football team to 35-8 record as a starter...Captained football and baseball team...Academic All-State performer.

KAFKA'S NFL TOTALS

201

PASSING										
YearGP/GS	Att.	Comp.	Pct.	Yards	Yds/Att	TD	INT	LG	Sk/Yds	Rating
2011 (Phi)4/0	16	11	68.8	107	6.7	0	2	43	1/6	47.7
Totals4/0	16	11	68.8	107	6.7	0	2	53	1/6	47.7
RUSHING										
YearAtt.	Yards	Avg.	LG	TD						

irAtt.	Yards	Avg.	LG	TD
113	0	0.0	2	0



MATT KALIL #75

POSITION: TACKLE
HEIGHT/WEIGHT: 6-7/317
DOB: 7-6-89
HOMETOWN: CORONA, CA

2014 GP/GS	Career GP/GS	Playoffs GP/GS
16/16	48/48	1/1

• The 2nd-highest drafted offensive lineman in Vikings history behind Hall of Famer and fellow USC star Ron Yary, #1 in 1968.

• Brother, Ryan, is a Pro Bowl C for Carolina and father, Frank, was signed by Buffalo as a C before playing in the USFL.

• Has not missed a game in his 1st 3 NFL seasons with 48 consecutive regular season starts.

OFF THE FIELD Strong football family includes father, Frank, who played C at Arkansas and Arizona before being signed by Buffalo (1982) and going on to play in the USFL with the Arizona Wranglers (1983) and Houston Gamblers (1984)...Brother, Ryan, is a Pro Bowl C for Carolina Panthers... Mother, Cheryl, was Miss California 1981...Sister, Danielle, has performed the national anthem at NFL games, including Vikings-Carolina game in 2013 when her brothers were playing against each other for the 1st time in their careers...Majored in sociology...Owns several locations of Pieology Pizzeria in California and Minnesota...Engaged to Haley in 2015.

HONORS Named to 2012 Pro Bowl...Earned 2012 All-Rookie honors from PFW/PFWA.

PRO Has started all 48 games and 1 playoff game through his opening 3 years in the NFL...Played in all 1,051 offensive plays for the Vikings during the 2014 campaign and through 3 NFL seasons has not missed a single offensive snap...Helped Adrian Peterson run to 2nd-best rushing season in NFL history with 2,097 yards in 2012 en route to earning MVP honors...Vikings offensive line coach Jeff Davidson has coached both Matt and Ryan Kalil during their NFL careers...Honored with a **Pro Bowl** berth and **All-Rookie** honors in 2012...Stepped into starting lineup at LT as a rookie in 2012, opening all 16 games and Wild Card playoff...Joined Todd Steussie in 1994 as the only OTs to start all 16 games of their rookie campaigns in team history...

COLLEGE: SOUTHERN CALIFORNIA ACQUIRED: D1a (#4) '12 NFL SEASON: 4 VIKINGS SEASON: 4

Was the #4 overall pick in 2012 Draft and the highest-selected offensive lineman...Started all 16 games at LT in 2013...Started all 16 games for the 3rd consecutive season in 2014....Became the 8th offensive lineman drafted by the Vikings in the 1st round in team history...The 2nd-highest drafted O-lineman in Vikings history behind Hall of Famer and fellow USC OT Ron Yary, the #1 overall pick in 1968...Becomes the 3rd USC OT The Vikings have drafted in the 1st round, joining Yary and Steve Riley, #25 in 1974...Was the highest-drafted Vikings player since Hall of Fame DE Chris Doleman was #4 pick in the 1985. Draft...Declared for the NFL Draft following his junior season.

2014 Started all 16 games at LT for 3rd straight season...In the Vikings opening win at St. Louis (9/7), Kalil anchored the left side of the offensive line that paved the way for Cordarrelle Patterson to run for 102 yards, the highest rushing output by a WR in team history...The unit was 1-of-5 offensive lines that didn't allow its opponents to record a sack in the opening week of the 2014 season...Started all 16 games for the 3rd consecutive season...Anchored the left side of the offensive line that saw 8 different starters and 5 different starting offensive line combinations...Paved the way for 3 different leading rushers in the 1st 4 games of the 2014 campaign ... Protected QB Teddy Bridgewater on his way to being named Pepsi Rookie or the Year...Cleared the way for rookie RB Jerick McKinnon to surpass to 100-yard rushing mark twice (vs. Atl., 9/28 and @ Buf., 10/19)...Was the only Vikings OL to play every offensive snap of the season.

2013 Started all 16 games for the 2nd consecutive season... Joins John Sullivan as the only 2 offensive linemen to start in every game over the past 2 seasons...Played a major role in Adrian Peterson eclipsing the 1,000 yard rushing mark with 10+ rushing TDs for the 2nd consecutive season...Paved the way for 3rd-string RB Matt Asiata to tie Vikings record with 3 rushing TDs in a game vs. Philadelphia (12/15) and 2 weeks later post his 1st career 100-yard day against Detroit (12/29) with 115 yards

RECORDS

IISTORY

XTRA POINTS

in the final game played at Mall of America Field...Helped the Vikings offense put up a franchise-record 48 offensive points in the Metrodome vs. Philadelphia (12/15/13)...The Vikings rushing attack ranked 8th in the NFL and led the NFL with 23 rushing TDs as a team.

2012 Part of Vikings line that started all 16 games and the Wild Card playoff game as a unit...Helped Adrian Peterson set franchise record and post the 2nd-best season in NFL history with 2,097 yards en route to earning NFL MVP honors...Tabbed as an All-Rookie choice...Named to Pro Bowl roster as a late injury replacement...Paved the way for Peterson to the his own Vikings record with 10 games over the 100-yard mark and tied his own team record with 2 games of 2004 yards during the season...Joined TE Rhett Ellison, WR Jarius Wright, S Harrison Smith and CB Josh Robinson to set a team record for most rookles to start in a game vs. Chicago (12/9), as 5 rookies from the 2012 draft class all got the starting nod.

COLLEGE Consensus All-American as a junior in 2011...Joined brother, Ryan, as only the 3rd set of brothers in USC history to each earn 1st-Team All-America honors, joining Marlin and Mike McKeever and Clay and Bruce Matthews...Started his final Z6 games at USC at LT along with his 1st career start coming at RT in the 2009 Emerald Bowl...Won the Morris Trophy as a junior, presented to the Pac 12's top offensive lineman, joining brother, Ryan, in winning the award in 2006, the only brother duo to earn the honor...As a junior, notched a pair of blocked PATs and FGs...Tabbed as 1st-Team All-Pac 12 as a sophomore and junior...Started 13 games as junior and 13 games as a sophomore at LT...Started 1st career game at RT in 2009 vs. Boston College in Emerald Bowl...Redshirted in 2008.

PREP Standout at Servite High in Anaheim...Earned consensus All-America honors from Parade, Super Prep and Prep Star...Named 2nd-Team USA Today All-USA honoree...Tabbed as 1st-Team All-State player as a sophomore, junior and senior...Selected as All-Trinity League Co-Lineman of the Year as a senior...A 5-star recruit by Rivals.com.



Matt Kalil pictured with his brother, Ryan, after the Vikings defeated the Panthers, 31-13, at TCF Bank Stadium in Week 13 of 2014.

KALIL'S CAREER GAMES/STARTS

Year	GP/GS
2012 (Min)	
Playoffs	1/1
2013 (Min)	16/16
2014 (Min)	
Totals	
Playoffs	



ZAC KERIN #67

POSITION: CENTER HEIGHT/WEIGHT: 6-5/305 DOB: 8-13-91

HOMETOWN: LEWIS CENTER, OH

Playoff GP/GS

0/0

2014 GP/GS PS-MIN Career GP/GS PS-MIN

· Signed as an undrafted free agent following the 2014 NFL Draft.

· Selected to the All-MAC team 3 consecutive seasons at Toledo.

OFF THE FIELD Will receive bachelor's degree in civil engineering upon completion of an internship...Enjoys fishing and paintball...Father is a police officer and mother is an accountant.

PRO Entered the league as an undrafted free agent following the 2014 NFL Draft...Continued to develop throughout rookie season spending all 16 weeks on the Vikings practice squad.

2014 Was 1 of 4 Vikings to earn a place on the Vikings practice squad throughout his entire rookie season...Released in roster cuts on 8/30 and signed to practice squad on 8/31 where he

remained for rest of rookie campaign...Saw preseason action with Vikings at C and on special teams.....Joined Vikings on 5/13 as a rookie free agent.

COLLEGE: TOLEDO

NFL SEASON: 1

ACQUIRED: UDFA '14

VIKINGS SEASON: 1

COLLEGE Selected to the All-MAC team 3 consecutive seasons, 2013 (2nd-Team), 2012 (1st-Team), 2011 (2nd-Team)...Appeared in 50 games, earning 38 career starts. Did not miss a game over the final 3 years of his collegiate career...Anchored an offensive line that allowed only 5 sacks during the 2013 campaign, which ranked 1st nationally.

PREP Named 1st-Team All-District and special mention All-State at Olentangy (OH) HS... Selected to play in the North-South All-Star Game...Played OL and DL. KICKOFF

EXECUTIVES

OACHES

EXTRA POINTS



Vikings 2013 opening day roster.

Mr. Football in Michigan.

LINE'S NFL TOTALS

4/1

The only undrafted rookie from the 2013 class to make the

• Tied with Eric Dickerson for rushing TDs at SMU with 47, 2nd

in SMU history with 4,185 rushing yards, trailing only the Hall

OFF THE FIELD Received bachelor's degree in sport man-

agement...Got married during 2014 offseason to McKenzie... Prior to game at Detroit (9/8/13) in 2013 season opener, was

inducted into his high school hall of fame at nearby Oxford,

MI...Younger brother, Prescott, is a RB at SMU...Prescott

became a starter as a redshirt freshman in 2013 and is a former

PRO Went from rookie free agent to making his 1st career start

in his 3rd career game vs. Cleveland (9/22/13)...Made his NFL

debut on 9/8/13 at Detroit, caught 1 pass for 8 yards...Signed

with the Vikings as an undrafted free agent on 5/3/13...Is the

only UDFA from the 2013 class to make the Vikings 53-man

opening day roster...Recorded the longest play in the preseason with a 61-yard TD reception against Houston (8/9/13)...Finished

2014 Played in 1 game for the Vikings during the 2014 cam-

paign...Finished the season with 1 assisted special teams tackle

in his 1st game active during the 2014 season, the season finale

2013 preseason with 2 receiving TDs (61 yards, 1 yard).

· Conference USA Offensive Player of the Year in 2012.

ZACH LINE #48

POSITION: FULLBACK HEIGHT/WEIGHT: 6-1/233 DOB: 4-26-90 HOMETOWN: OXFORD, MI

Playoffs GP/GS

0/0

2014 GP/GS 1/0

of Eamor

COACHES

(ICKOFF

EXECUTIVES

COLLEGE: SOUTHERN METHODIST ACQUIRED: UDFA '13 NFL SEASON: 3 VIKINGS SEASON: 3

against Chicago (12/28)... Was inactive for 12 games, spent 2 weeks on the practice squad and 1 week not with the team... Assisted on 1 special teams tackle against Chicago (12/28), which was his 1st NFL tackle.

2013 Appeared on offense in his NFL debut at Detroit (9/8) and caught 1 pass for 8 yards...Made his 1st NFL start vs. Cleveland (9/22)...Filled in at FB while regular starter Jerome Felton was serving NFL suspension...Placed on IR with an ankle injury on 9/23...Had impressive start to his NFL career when he caught a 61-yard TD in his 1st preseason action vs. Houston (8/9).

COLLEGE Totaled 4,185 rushing yards, which is 2nd in school history behind Eric Dickerson, and added 47 rushing TDS, which is tied for the most in school history with Dickerson, in 50 career games, including 41 starts...Only player in SMU history to have 3 seasons of 1,200+ rushing yards...Had 4,784 career all-purpose yards (2nd at SMU) and 282 career points (3rd at SMU)... Mamed the Conference USA Offensive Player of the Year after rushing for 1,278 yards and 13 TDs in 2012. Also added 33 receptions for 229 yards during his senior campaign... Selected 1st-Team All-C-USA 3 straight seasons (2010-12).

PREP Attended Oxford HS in Michigan where he was an All-State selection after rushing for 1,723 yards and 17 TDs...Threw for 3 TDs as a senior...Recorded 154 tackles, forced 8 fumbles and recovered 4 fumbles while playing defense...Was a wrestler and finished 3rd at state in his weight class...Inducted into the Oxford HS Hall of Fame prior to the 2013 NFL Season.

RUSHING				RECEIVING							
Year GP/GS	No.	Yds.	Avg.	Lg	TD	No.	Yds.	Avg.	Lg	TD	STT
2013 (Min)3/1	0	0	0.0	0	0	1	8	8.0	8	0	0
2014 (Min) 1/0	0	0	0.0	0	0	0	0	0.0	0	0	1
Total 4/1	0	0	0.0	0	0	1	8	8.0	8	0	1

SINGLE-GAME CAREER HIGHS

Receptions	1 @ Detroit, 9	/8/13
Receiving Yards	8 @ Detroit, 9	/8/13
Long Reception	8 @ Detroit, 9	/8/13
Special Teams Tackles	1 vs. Chicago,	12/28/14

HOME FIELD ADVANTAGE

The Vikings began a 2-year stint at TCF Bank Stadium in 2014 hoping to continue the strong home record they have held throughout their history. The Vikings are currently 5-4 in their 9 regular season games at TCF Bank Stadium. The Vikings have amassed the 3rd-most home wins by an NFL team since the 1970 AFL-NFL merger. The club moved from Metropolitan Stadium following the 1981 season, playing at Mall of America Field at HHH Metrodome starting in 1982. The Vikings played 260 regular season and playoff games indoors, notching a 168-92 record.

Home records of NFL teams since the 197	0 AFL-NFL merger
Team	Wins
Pittsburgh	250-97-1
Denver	243-102-4
Minnesota	232-116-1
Miami	231-115-1
Dallas	
New England	
Green Bay	219-123-6
San Francisco	216-129-3

RECORDS

PHIL LOADHOLT #71

POSITION: TACKLE HEIGHT/WEIGHT: 6-8/345 DOB: 1-21-86 HOMETOWN: FOUNTAIN, CO

3/3

2014 GP/GS 11/11

Career GP/GS Playoffs GP/GS 89/89

· Ranks 9th in Vikings history for career starts by an OT, will pass Korey Stringer after his 3rd start of 2015 to rank 8th (92) and will trail Gary Zimmerman (7th, 108 starts)

 Named to the 2009 PFW/PFWA All-Rookie team, starting all 15 regular season games he appeared in, the Divisional Playoff game and the NFC Championship Game.

OFF THE FIELD Hosts football camp for youth in his hometown, Fountain, CO, annually, bringing fellow Vikings linemates with him to teach youngsters...Hosts Vikings Children's Fund bowling event each fall featuring several Vikings teammates... Taught young anglers fishing skills during the 2012 Minnesota Governor's Fishing Opener at Lake Waconia...Visited troops at the U.S. Army recruiting station in Bloomington, MN, during 2009 season...Earned degree in multidisciplinary studies from Oklahoma in December 2008...Born in Honolulu but went to high school in Colorado...The oldest of 2 children, his father was a career U.S. Army Sgt. 1st Class...Younger sister played basketball at Garden City CC...Was the tallest starting football player in Sooners history...Wants to pursue a career in high school coaching when his NFL playing days are over...Enjoys fishing in his free time...Married to Shannon, has sons Cameron and Philip III.

HONORS 2009 PFW/PFWA All-Rookie team.

PRO Ranks 9th in Vikings history for career starts by an OT, will pass Korey Stringer after his 3rd start of 2015 to rank 8th (92) and will trail Gary Zimmerman (7th, 108 starts). Tim Irwin holds the team record for an OT with 181 opening assignments...Started every game he has played in his career, 89-of-89 regular season contests and 3-of-3 playoff games...Helped pave the way for Adrian Peterson to rush for 2,097 yards and NFL MVP honors in 2012...In 4 of his 6 seasons he has aided Adrian Peterson in gaining over 1,000 rushing yards and 10 rushing TDs...Joined fellow 2009 Vikings rookie Percy Harvin on the All-Rookie team...First Vikings rookie OT to start at least 15 games in their 1st season since Korey Stringer in 1995...The 6th OT drafted in 2009, selected in the 2nd round (#54 overall).

2014 Started all 11 games he played in before being placed on injured reserve (11/26)... Suffered a season-ending pectoral injury against Green Bay (11/23)...In the Vikings opening win at St. Louis (9/7), Loadholt anchored the right side of the offensive line that paved the way for Cordarrelle Patterson to run for 102 yards, the highest rushing output by a WR in team history... The Unit was 1 of 5 offensive lines that didn't allow its opponents to record a sack in the opening week of the 2014 season... Paved the way for 3 different leading rushers in the 1st 4 games of the 2014 campaign...Protected QB Teddy Bridgewater in 8 of his starts on his way to being named Pepsi Rookie or the Year...Cleared the way for rookie RB Jerick McKinnon to surpass to 100-yard rushing mark twice (vs. Atlanta, 9/28 and @ Buffalo, 10/19).

2013 Lined up as the starting RT for the 5th straight season, opening 15 games ... 4th time in his career where he has helped Adrian Peterson go over 1,000 rushing yards and 10 rushing TDs in a single-season...Paved the way for 3rd-string RB Matt Asiata to tie team record with 3 rushing TDs vs. Philadelphia (12/15) and have 1st career 100+ rushing day vs. Detroit (12/29)...Helped the Vikings put up a franchise-record 48 offensive points in the Metrodome vs. Philadelphia (12/15)... Helped Vikings lead the NFL with 23 rushing TDs.

2012 Part of Vikings line that started all 16 games and playoff contest as a unit...Helped pave the way for Adrian Peterson to notch the 2nd-best rushing season in NFL history with 2,097

COLLEGE: OKLAHOMA ACOUIRED: D2 (#54) '09 NFL SEASON: 7 VIKINGS SEASON: 7

vards en route to earning NFL MVP...Cleared path for Peterson to tie his own Vikings record with 10 games of 100+ yards and a pair of 200+ performances...Vikings rushing offense tied team record with 2,634 team rushing yards, an average of 164.6 per game...Helped Peterson rush for a pair of 82-vard TDs at St. Louis (12/16) and at Green Bay (12/2).

2011 Joined fellow OT Charlie Johnson as the only Vikings linemen to start all 16 games during the season ... Helped Adrian Peterson break the 100-yard mark in 3 games during the season with Toby Gerhart and Joe Webb each breaking the 100-yard plateau once during the year...Helped pace the rushing offense to rank #4 in the NFL with an average of 144.9 yards per game and rank #3 in the NFL with 18 rushing TDs.

2010 Started all 16 games, joining only fellow OT Bryant McKinnie along the offensive line to start all 16 games...Helped pave the way for Peterson to rush for 1,298 yards and break the 100-yard mark 5 times during the season...In game vs. Dallas (10/17), he joined former OU teammate Jon Cooper as a starter on the line when Cooper opened the game at center.... Helped Peterson rumble for an 80-yard TD vs. Detroit (9/26)... Protected Brett Favre as he threw for a career-best 446 yards in comeback win vs. Arizona (11/7).

2009 Stepped into starting role at RT as a rookie, opening 15 regular season games and both playoff contests...Started in NFC Championship game as a rookie...Named to All-Rookie team...Became the 5th Vikings rookie OT to start a season opener and joined Doug Davis in 1966 as the only other RT ... Helped Vikings offense rank #5 in the NFL in total offense, the highest ranking since 2004...Paved the way for Peterson to rush for 1,383 yards and 18 TDs, a new team record for rushing TDs and the 3rd-best single-season rushing total in team history...15 starts were most by a Vikings rookie OT since Korey Stringer in 1995...Inactive at St. Louis (10/11) with leg injury.

COLLEGE Spent 2 seasons at OU, transferring after 2 seasons at Garden City (KS) Community College...Started all 48 collegiate games he played, including 27 for the Sooners ... Protected 2008 Heisman Trophy winner QB Sam Bradford ... Sooners went 23-5 during his 2 seasons and won consecutive Big 12 Conference titles...Won Big 12 title and advanced to National Championship game against Florida...Named 1st-Team All-Big 12 by coaches and Associated Press as a senior... Started all 14 games at LT in 2007...Named 2nd-Team All-Big 12 by the league coaches and Associated Press...Earned 2006 All-America honors in his 2nd season at Garden City Community College...Jayhawk Conference Offensive Lineman of the Year... Earned I.C. All-America honors at Garden City.

PREP Standout in football, track and basketball at Fountain Fort Carson High in Colorado...Played defensive line and TE... Led basketball team to state title game as a senior...Won Colorado state title in discus.

LOADHOLT'S CAREER GAMES/STARTS	
Year	GP/GS
2009 (Min)	
Playoffs	2/2
2010 (Min)	
2011 (Min)	
2012 (Min)	
Playoffs	1/1
2013 (Min)	
2014 (Min)	
Totals	
Playoffs	





JEFF LOCKE #18

POSITION: PUNTER HEIGHT/WEIGHT: 6-0/195 DOB: 9-27-89 HOMETOWN: GLENDALE, AZ

Playoffs GP/GS

0/0

2014 GP/GS 16/0

(ICKOFF

EXECUTIVES

EXTRA POINTS

COLLEGE: UCLA
ACQUIRED: D5 (#155) '13
NFL SEASON: 3
VIKINGS SEASON: 3

SEASON: 3 the 20-yard line and only allowed 3 touchbacks on the season.

· Set a Vikings rookie record with 75 punts, ranked 2nd with 23 punts inside the 20, ranked 2nd with a 44.2 gross punting average and ranked 3rd in team history with a 39.2 net average in 2013.

32/0

· Was born in Germany while his father was stationed there with the US Air Force.

OFF THE FIELD Takes an active role in helping give back to U.S. military veterans, frequently visiting the VA hospital... Along with K Blair Walsh, makes weekly visits to a local children's hospital...Took part in Longest Day of Golf to benefit the troops in 2015...Appeared on the UCLA honor roll each year from 2008-2012...Was a 3-year representative on UCLA's student-athlete advisory council...Graduated with a degree in economics...Has interest in going back to school to earn his MBA and run his own business...Earned 1st-Team All-Pac 12 academic honors in 2012, was named 2nd-Team twice... Presented with the Athletic Director's Academic Excellence Award in 2012...Selected as UCLA's 2011-12 Male Student-Athlete of the Year...Enjoys military history books...Was born in Frankfurt, Germany and has lived in Kansas and Arizona.

PRO Had nearly identical stats in 2013 and 2014...Ranked 2nd in Vikings rookie history with a 44.2 gross punting average in 2013 and ranked 3rd in team history with a 39.2 net average... Selected in 5th round (#155 overall), the highest selected punter in Vikings history...Joins several former UCLA teammates with Vikings...The 1st P/K selected in the 2013 NFL Draft.

2014 Punted and handled holding duties on FGs and PATs for all 16 games...Booted a season-long 62-yard punt against Atlanta (9/28)...Recorded a 50+ yard punt in 14 of his 16 games for the 2nd-consecutive season...Posted 2 games with 60+ vard punts...Kicked the exact same number of punts as his rookie campaign but recorded 2 more vards than his inaugural season...Placed 21 kicks inside the 20-yard line and recorded 20 punts of 50+ yards.

2013 Punted and handled holding duties on FGs and PATs for all 16 games as a rookie...Registered at least 1 50-yard punt in 14 of his 16 games and had 24 punts of 50+ for the season...Held on Blair Walsh's NFL-record 12th consecutive FG of 50+ yards at Wembley Stadium vs. Pittsburgh (9/29) during International Series game, a 54-yarder...Handled kickoff duties for Blair Walsh vs. Carolina (10/13)...Ranked 2nd in team rookie history with a 44.2 punting average ... Finished 3rd in team rookie history with a 39.2 net average...Placed 23 punts inside

LO

LOCKE'S NFL TOTALS								
YearGP/GS	No	Yds	Gr Avg	Net Avg	Long	IN20	50+	TBs
2013 (Min) 16/0	75	3,316	44.2	39.2	65	23	23	3
2014 (Min) 16/0	75	3,318	44.2	38.7	62	21	24	6
Totals 32/0	150	6 634	44.7	38.9	65	44	47	9

SINGLE-GAME CAREER HIGHS

Punts	9 at Baltimore, 1	2/8/13
Punting Yards	.397 at Baltimore, 1	2/8/13
Punting Average	56.7 at Chicago, 9/1	5/13
Net Average	50.0 at Chicago, 9/1	5/13
Long Punt	65 at Chicago, 9/1	5/13
Inside 20-Yd line	3 4 time, last @ 1	ampa Bay 10/26/14
50+ Yd Punts	3 3 times; last vs	. Carolina, 10/13/13
Kickoffs	2 vs. Carolina, 10	/13/13

COLLEGE Appeared in 53 games at UCLA...Won back-to-back Pac 12 South Division Championships in 2011-12...Served as a special teams co-captain in 2012...Handled punting and kicking duties for UCLA...Ranks 2nd in UCLA history in punts (275), yardage (12,163) and punting average (44.23)...1st-Team All-Pac-12 as selected by the coaches in 2012, 2nd-Team All-Pac-12 in 2009, '10...Selected to play in the Senior Bowl... Named to The Sporting News All-Freshman team...As a senior, led Pac 12 punters with 35 punts inside the 20 (21 at or inside the opponent's 10-yard line)...Averaged 43.3 yards per punt in 2012...Ranked 5th in the nation in gross punting average (44.3) in 2011...Earned the UCLA Tommy Prothro award in '11 for the Outstanding Special Teams Player, also shared the honor in 2009, '10...In 2010, ranked 1st in the Pac-10 and 4th in the NCAA in punting average...Recorded a career-long 81-yard punt at Arizona in 2009...Did not see action in 2008 as a redshirt.

PREP A 4-year letterman at Mountain Ridge HS in Glendale, AZ...Played WR, K and P...Was a Parade All-American, EA Sports 1st-Team All-American and ranked as the #1 kicker coming out of HS by ESPN.com...Appeared in the Under Armour All-American Game...As a senior, was selected All-Arizona and 1st-Team All-State...Team captain as a senior and named 5A all-state as a K...Standout in soccer...Named All-Region in soccer in the 3 years that he participated...Selected as 2nd-Team All-State as a junior and Region Player of the Year.

BOMBS AWAY

Jeff Locke's impressive start to his career has earned him several spots in the Vikings record book.

VIKINGS CAREER PUNTING NET AVERAGE (MIN 100 PUNTS)

PUNTER, SEASONS	NET AVG
Jeff Locke, 2013-14	
Bobby Walden, 1964-67	
Chris Kluwe, 2005-12	

VIKINGS CAREER PUNTING GROSS AVERAGE (MIN 100 PUNTS)

PUNTER, SEASONS		 	 GROSS AVG.
Chris Kluwe. 20			
leff Locke, 2013	3-14	 	 44.7

VIKINGS CAREER PUNTING FEWEST TOUCHBACKS (MIN 100 PUNTS)

PUNTER, SEASONS	TOUCHBACKS
Bob Lee. 1969-72: 75-78	9
Jeff Locke, 2013-14	9
Mike Saxon, 1994-95	

9

EXTRA POINTS



CULLEN LOEFFLER #46

POSITION: LONG SNAPPER HEIGHT/WEIGHT: 6-5/247 DOB: 1-27-81 HOMETOWN: HUNT. TX

2014 GP/GS	Career GP/GS	Playoffs GP/GS
16/0	171/0	6/0

 Won Vikings long snapping job as a rookie free agent in 2004 and has only missed a 5-game span that ended his 2011 season.

• Has played in all 16 games in 10 of his 11 NFL seasons.

• Enters the 2015 season tied for 17th with Kevin Williams and Paul Krause in club history with 171 games played.

Snapped on 10 of the 11 longest FGs in Vikings history.

• Is the longest-tenured Vikings player on the roster with 171 career games under his belt entering 2015.

OFF THE FIELD One of the most active Vikings players in the Twin Cities community with a special focus on veterans and military family charitable outreach programs...Participates in annual visit to Minnesota VA Hospital...Is an avid hunter and fisherman, especially enjoys fly fishing...Spends offseason in Austin, TX...Dabbles in metallurgy...Member of the Big 2 Academic Honor Roll 4 times during his time at Texas... Married during 2006 offseason to Jardin, the couple have a daughter, Landyn, and son, Senate...Family has Labs named Sage and Tanner...Went on shark cage swim in Hawaii during 2013 offseason....Recognized by USA Football with a spot on the **AII-Fundamentals** team in 2011 and 2014...Invested as a partner in Minnesota Ice Sculptures, which provides premium ice sculptures for the greater Minneapolis-St. Paul area.

PRO Has 42 special teams tackles in his 11 seasons...Enters 2015 with 171 career games played and is currently tied for 17th with Kevin Williams and Paul Krause in team history for career games played...Passed former Vikings long snapper Mike Morris (144) for most games played by a long snapper in team history during the 2013 campaign...Was recognized by USA Football on its All-Fundamentals Team in 2011 and again in 2014...Delivered the ball in pressure-packed situations and has been critical to several game-winning FGs and record-setting performances by Vikings specialists...Ranks 1st in Vikings history for career games played by a long snapper...Originally signed by the Vikings on 5/3/04.

HONORS Named to the USA Football All-Fundamentals Team in 2011 and 2014

2014 Finished the 2014 campaign playing in all 16 games for the 10th time in his 11-year professional career...Helped P Jeff Locke post a net average of 38.9 yards through his first 2 NFL seasons, Locke is on pace to establish the Vikings career mark for net punting average, which is 38.2 yards per punt, held by Bobby Walden...Named to the USA Football All-Fundamentals Team, marking the 2nd time in his career...Direct snapped to Adam Thielen who handed the ball to Andrew Sendejo on a fake punt in the 1st quarter against Chicago (11/16)...Sendejo

LOEFFLER LEGACY

In his 12th NFL season, all with the Vikings, Cullen Loeffler has moved into rare air in team history with 171 career games.

VIKINGS CAREER GAMES

PLAYER, SEASONS	GAMES
12) Jim Kleinsasser, TE, 1999-11	181
13) Bill Brown, RB, 1962-74	
14) Steve Jordan, TE, 1982-94	
15) Fran Tarkenton, QB, 1961-66, '72-78	177
16) John Randle, DT, 1990-00	176
17t) Paul Krause, S, 1968-79	171
17t) Kevin Williams, DT, 2003-13	171
17t) Cullen Loeffler, LS, 2004-14	171

COLLEGE: TEXAS ACQUIRED: UDFA '04 NFL SEASON: 12 VIKINGS SEASON: 12

carried the ball 48 yards to the Bears 7-yard line and was the leading rusher for the Vikings in the contest...Finished the season with 4 special teams tackles

2013 Returned for his 10th year as the long snapper...Set the team record for most games played (145) by a Vikings long snapper with his appearance on MNF at NY Giants (10/21)... Appeared in all 16 games...Finished the season with 5 special teams tackles and 1 fumble recovery...Snapped on Walsh's 12 consecutive 50+ yard FG vs. Pittsburgh (9/29), an NFL record... Snapped on the game-winning 34-yard FG in overtime vs. Chicago (12/1).

2012 Helped rookie K Blair Walsh have a record-setting debut season while earning All-Pro and Pro Bowl honors...Snapped on all of Walsh's NFL-record 10 FGs of 50+ yards...Snapped on both of Walsh's game-winning FGs, vs. Jacksonville (9/9) and vs. Green Bay (12/30), sealing the win over the Packers as time expired to earn the Vikings a berth in the playoffs...Snapped on Walsh's 56-yard FG at Houston (12/23) to tied team record for 50+ yard FGs in a season.

2011 Missed 1st time of his NFL career, going on injured reserve for the final 5 games...Injured during game at Atlanta (11/27)...Vikings All-Pro DE Jared Allen finished snapping on special teams at Atlanta (11/27) after Loeffler left game with injury...Notched 3 special teams tackles during season... Named to the USA Football All-Fundamentals Team.

2010 Handled all snapping duties...Helped P Chris Kluwe notch career-best net punting average and 2nd-best in team history...Snapped on a pair of game-winning Ryan Longwell FGs, including an OT game-winner vs. Arizona (11/7).

2009 Snapped on every special teams play during the regular season and both playoff games...Helped Longwell set a careerbest with 132 points and 26-of-28 (92.9%) FG performance... Longwell's 132 points ranks tied for 2nd-most in a season in Vikings history...Longwell botted career-best 16 straight FGs from game at St. Louis (10/11) through game vs. Cincinnati (12/13), the 4th-longest streak in Vikings history...Snapped on a pair of 52-yard Longwell FGs, helping hims et a then-Vikings record for most career 50+ yarders made with 9.

2008 Handled long-snapping duties in all 16 games and the Wild Card Playoff vs. Philadelphia (1/4/09)...Delivered the ball to Longwell and Kluwe, who both set team records for single-season and single-game performances...Snapped for Longwell's then-team-record 6 FCs of 50+ yards and his 3 game-winning kicks...Helped Kluwe break team records for single-season gross punting average, punts of 50+ yards in a game and punts of 50+ yards in a season...Contributed to the coverage units with career-high 5 special teams tackles.

SNAPPING TO IT

Since coming to the Vikings as a rookie free agent in 2004, Cullen Loeffler has snapped on 4 of the 6 longest gamewinning FGs in Vikings history.

VIKINGS LONGEST GAME-WINNING FGs

KICKER, GAME	EC TIME
Paul Edinger vs. Green Bay (10/23/06)	. 56, 0:00
Ryan Longwell @ Chicago (10/14/07)	55, 0:00
Jan Stenerud vs. Tampa Bay (11/4/84)	. 53, 0:02
Gary Anderson vs. Miami (12/21/02)	53, 0:17
Ryan Longwell vs. NY Giants (12/28/08)	50, 0:00
Paul Edinger @ NY Giants (11/13/05)	48, 0:10

2007 Helped P Chris Kluwe set team records for most punts inside the 20 in a season with 34 and most punts of 50+ yards in a season with 29...Snapped on Ryan Longwell's gamewinning 55-yard FG at Chicago (10/14).

2006 Played in every game and handled all of the long-snapping duties...Snapped on Longwell's game-winning 31-yard FG with 1:00 left to play in the season opener at Washington (9/11)...Snapped for Longwell's 19-yard FG in OT win over Carolina (9/17) and also on the fake FG that Longwell threw a 16-yard TD pass to Richard Owens.

2005 Played in every regular season game, handling all long-snapping duties...Helped Paul Edinger tie a then-Vikings' record with 3 FGs of 50+ yards (56, 54, 54)...Snapped on Edinger's team-record and career-long 56-yard game-winning FG vs. Green Bay (10/23)...Was a part of all 3 game-winning kicks by Edinger...Helped Chris Kluwe become the only Vikings' rookie to ever earn a Player of the Month honor when he was NFC Special Teams Player of the Month for September.

2004 Played in all 16 games and both playoff games as team advanced to NFC Divisional Playoffs...Had a special teams tackle vs. Tennessee (10/24) and at Detroit (12/19) and a stop in the playoffs.

COLLEGE A 3-year letterman for the Longhorns...Handled the majority of snapping duties for his final 3 seasons...Shared UT's Frank Denius Most Valuable Special Teams Player Award and the Longhorn Club Sportsmanship Award.

PREP Earned All-District honors at Tom Moore High in Ingram, TX at 4 different positions...Played DE and TE during his opening 3 seasons...Played DE and QB as well as punting as a senior...Earned All-District honors at DE as a senior...Honorable Mention All-District QB and All-District at punter...All-District TE as a sophomore and junior...A 4-time letterman in football, basketball and participated in state tennis tournament 4 consecutive years...District MVP in basketball.

LOEFFLER'S CAREER GAMES/STARTS

LUEFFLER'S LAREER GAMES/STARTS	
Year	GP/GS
2004 (Min)	
Playoffs	2/0
2005 (Min)	
2006 (Min)	
2007 (Min)	
2008 (Min)	
Playoffs	
2009 (Min)	
Playoffs	2/0
2010 (Min)	
2011 (Min)	
2012 (Min)	
Playoffs	
2013 (Min)	
2014 (Min)	
Totals	
Playoffs	

LOEFFLER'S NFL TOTALS

SPECIAL TEAMS TACKLES 2004: 2, 2005: 4, 2006: 3, 2007: 3, 2008: 5, 2009: 5, 2010: 3, 2011: 3, 2012: 5, 2013: 5, 2014: 4. Total: 42. FUMBLE RECOVERY 2013: 1.

50 GREATEST VIKINGS HONORED DURING VIKINGS 50TH SEASON

The 50 Greatest Vikings were recognized as the pinnacle of a season-long celebration of the club's 50th season in 2010. The Vikings legends took part in a weekend of activities leading up to the regular season home finale vs. Chicago on 12/20/10.

50 GREATEST VIKINGS

PLAYER, POSITION	SEASONS
Grady Alderman, T	
Jared Allen, DE	
Matt Birk, C	
Matt Blair, LB	
Bill Brown, RB	
Joey Browner, S	
Bobby Bryant, CB	
Anthony Carter, WR	
Cris Carter, WR	
Fred Cox, K	
Daunte Culpepper, QB	
Chris Doleman, DE	
Carl Eller, DE	
Chuck Foreman, RB	
John Gilliam, WR	
Bud Grant, Head Coach	
Wally Hilgenberg, LB	
Steve Hutchinson, G	
Tim Irwin, T	
Steve Jordan, TE	
Tommy Kramer, OB	
Paul Krause, S	
Gary Larsen, DT	
Carl Lee, CB	
Jim Marshall, DT	

Randall McDaniel. G	1988-99
Keith Millard, DT	
Randy Moss, WR	
Dave Osborn, RB	
Alan Page, DT	
Adrian Peterson, RB	
John Randle, DT	
Ahmad Rashad, WR	
Ed Sharockman, CB	
Jeff Siemon, LB	
Robert Smith, RB	
Scott Studwell, LB	
Doug Sutherland, DT	
Fran Tarkenton, QB	
Henry Thomas, DT	
Mick Tingelhoff, C	
Stu Voigt, TE	
Gene Washington, WR	
Ed White, G	
Sammy White, WR	
Kevin Williams, DT	
Antoine Winfield, CB	
Roy Winston, LB	
Ron Yary, T	
Gary Zimmerman, T	



EXECUTIVES

STAFF

RECORDS



LEON MACKEY #78

POSITION: DEFENSIVE END HEIGHT/WEIGHT: 6-5/260 DOB: 2-28-89 HOMETOWN: WILMINGTON, DE

2014 GP/GS 0/0 Career GP/GS

Playoffs GP/GS

 Played for the Arizona Rattlers, an Arena Football League team during the 2014 season, winning Arena Bowl XXVII title following the 2014 season.

OFF THE FIELD Majored in counseling at Texas Tech...Works with Stay Real Inc. in addition to speaking with youth in free time giving inner city youth hope and encouragement...Has a son, Leon Mackey III.

PRO Enters the NFL in 2015 as a rookie after spending 2014 in the Arena Football League with the Arizona Rattlers.

COLLEGE: TEXAS TECH ACQUIRED: FA '15 NFL SEASON: 1 VIKINGS SEASON: 1

2014 Recorded 0.5 sack in 2 regular season games with the Rattlers before posting 3 sacks in 3 playoff games helping the Rattlers win the Arena Bowl XXVII title.

COLLEGE Played 2 years at Texas Tech following 2 seasons at Hinds Community College (MS)...Played in 21 games at Texas Tech, including 6 starts...Received All-Big 12 Honorable Mention in his 2nd season with the Red Raiders.

PREP Attended Hargrave Military Academy in Chatham, Delaware as well as Christina High School in Delaware...Played basketball as a senior.



CASEY MATTHEWS #59

POSITION: LINEBACKER HEIGHT/WEIGHT: 6-1/242 DOB: 1-16-89

HOMETOWN: WESTLAKE VILLAGE, CA

2014 GP/GS 16/11-PHI Career GP/GS 64/15 - PHI

Playoffs GP/GS 1/0-PHI

• Saw 1st significant time on defense in 2014 totaling 62 tackles, 2.5 sacks and 4.0 TFLs in 11 starts.

• He is the 6th of 7 Matthews' family members to play in the NFL.

OFF THE FIELD Graduated with a degree in sociology...He and his wife, Alyssa, have a son, Braylon...Played for Chip Kelly at Oregon and with the Eagles.

PRO Drafted in the 4th round (#116 overall) of the 2011 NFL Draft by Philadelphia...Has 39 career special teams tackles...Signed with the Vikings as a free agent on 3/24/15.

2014 Appeared in all 16 games and saw 1st significant time on defense, starting in 11 games helping Philadelphia to a 10-6 record...Set a career high with 11 tackles vs. Seattle (12/7).

2013 Played in 16 games contributing mostly on special teams... Finished 3rd on the team with 12 special teams tackles... Recovered 1st career fumble vs. San Diego (9/15).

MATTHEWS' NFL TOTALS

2012 Appeared in all 16 games and started 1...Ranked 2nd on the team with 14 special teams tackles...Blocked a punt vs. Atlanta (10/28) while making his lone start on the season.

COLLEGE: OREGON

VIKINGS SEASON: 1

ACOUIRED: FA '15

NFL SEASON: 5

2011 Played in 16 games and made 3 starts...Ranked 3rd on the team with 11 special teams tackles...Recorded his 1st career sack at Miami (12/11)...Started opening day at St. Louis (9/11), becoming the 1st Eagles rookie to start at LB since 1986.

COLLEGE Started 33 of 50 games, recording 245 tackles, 30.5 TFLs, 9.0 sacks, 4 INTs and 1 FF...Earned 1st-Team All-Pac 10 Conference honors as a senior in 2010...Led team to BCS National Championship game, amassing 79 tackles, 3.0 sacks and 9.0 TFLs as a senior...Named 2nd-Team All-Pac 10 Conference as a junior.

PREP 2-Time All-League and All-County selection at Oaks Christian HS...Helped team to a perfect 13-0 record as a junior.

		Tackles								Special
Year GP/GS	Solo	Asst.	Total	Sacks	INTs	PBU	TFL	QBH	FF/FR	Teams
2011 (Phi)16/3	28	9	37	1.0	0	0	3.0	2	0/0	11
2012 (Phi)16/1	3	3	6	0.0	0	0	0.0	0	0/0	14
2013 (Phi)16/0	1	3	4	0.0	0	0	0.0	0	0/1	12
Playoffs1/0	0	0	0	0.0	0	0	0.0	0	0/0	0
2014 (Phi)16/11	40	22	62	1.5	0	0	4.0	3	1/1	2
Totals 65/15	72	37	109	2.5	0	0	7.0	5	1/2	39
Playoffs 1/0	0	0	0	0.0	0	0	0.0	0	0/0	0

SINGLE-GAME CAREER HIGHS

Tackles
Solo Tackles
Sacks 1.0 at Dallas, 11/27/14
Forced Fumble 1 vs. Carolina, 11/10/14
Fumble Recovery1vs. San Diego, 9/15/13; vs. New York Giants, 10/12/14
S.T. Tackles
Blocked Punt

KICKOFF

EXECUTIVES

COACHES

STAFF



23/0

Has appeared in 23 games and tallied 27 special teams tackles

· Father, Rich, played with New Orleans (1977-83) and

Washington (1984) as a WR and played at Penn State from

· Named the Big Ten's Butkus-Fitzgerald Linebacker of the

OFF THE FIELD Earned bachelor's degree in criminal justice...

Son of former Penn State and NFL WR, Rich Mauti...Brother,

Patrick, played at Penn State from 2005-09 and sister, Rachel,

played volleyball at Louisana-Lafayette...Active in fundraising

efforts with his dad's Rich Mauti Cancer Fund...Enjoys fishing

in the Louisiana Bayou in the offseason...Got engaged during

PRO Finished tied for 8th on the team with 4 special teams

tackles during the 2014 campaign...Finished tied for 3rd on the

team in 2013 with 13 special teams tackles...Was the 1st of 3

players drafted in the 7th round by the Vikings, #213 overall

in 2013...Drafted along with fellow PSU LB Gerald Hodges who

2014 Inactive for the 1st 2 games of the season before playing

the next 8 games...Finished the season with 4 special teams

tackles including 3 solo tackles...Delivered a highlight-reel hit

on a punt return on Tampa Bay's Trindon Holliday late in the

4th quarter (10/26) swinging momentum back in Minnesota's

favor, helping the Vikings earn a 19-13 overtime victory...Placed

on season-ending injured reserve on 12/10 with a knee injury. 2013 Made his NFL debut vs. Cleveland (9/22) and was credited with 1 ST tackle...Tallied 2 ST tackles at Wembley Stadium against the Steelers (9/29)...Recorded 2 ST tackles

the 2014 offseason to Julianna Marie Toscani.

1975-76. His brother, Patrick, was a teammate of his at PSU.

MICHAEL MAUTI #56

Playoffs GP/GS

0/0

POSITION: LINEBACKER HEIGHT/WEIGHT: 6-2/243 DOB: 1-19-90 HOMETOWN: MANDEVILLE, LA

2014 GP/GS

9/0

Year in 2012.

in his opening 2 seasons.

OACHES

(ICK0FF

EXECUTIVES

EXTRA POINTS

COLLEGE: PENN STATE ACOUIRED: D7a (#213) '13 NFL SEASON: 3 VIKINGS SEASON: 3

5 times during the season...Credited with 2 defensive tackles at Seattle (11/17), his 1st defensive stats in the NFL...Finished tied for 3rd on the team with 13 total special teams tackles... Appeared in 14 games.

COLLEGE Started 22 of the 39 games he played at PSU... Part of 8-4 PSU team in 2012 that was not eligible for bowl game...Capped Nittany Lions career by being honored with Big Ten's Butkus-Fitzgerald Linebacker of the Year award as a senior in 2012 and earned 1st-Team All Big Ten honors from conference coaches and media...Selected as Nittany Lions' 2012 Outstanding Senior Player...Took Big Ten Defensive Player of the Week honors 3 times in his career, twice as a senior...PSU co-captain as a senior...Led the conference with 125 INT return vards as a senior...Named conference Defensive Player of the Week as a senior against Illinois and selected as Walter Camp Defensive Player of the Week for same game when he notched 2 INTs, including a 99-yard return against the Illini but did not score on the play, the 2nd-longest INT return in PSU history... Had season-best and tied career-high with 13 tackles against Ohio State...Had 8 tackles, a sack and an INT in win at Iowa... Ranked 2nd on team as a senior with 95 tackles, trailing only fellow Vikings draft pick Gerald Hodges...Had 13 tackles against Alabama as a junior as the #3-ranked Crimson Tide visited #23 Penn State...Started all 4 games he played as a junior in 2011... Granted medical redshirt in 2009...Saw action in 13 games as a true freshman in 2008.

PREP Standout at Mandeville, LA High...Ended prep career ranked as the #3 MLB prospect in the nation by ESPN and ranked #58 overall on the ESPN Top 150...Played in US Army All-American Bowl following high school career...Earned Louisiana All-Class 5A honors as a senior.

MAUTI'S NFL TOTALS

was a 4th-round pick.

		Tackles								Special
YearGP/GS	Solo	Asst.	Total	Sacks	INTs	PBU	TFL	QBH	FF/FR	Teams
2013 (Min)14/0	1	1	2	0.0	0	0	0.0	0	0/0	13
2014 (Min)9/0	0	0	0	0.0	0	0	0.0	0	0/0	4
Totals23/0	1	1	2	0.0	0	0	0.0	0	0/0	17

SINGLE-GAME CAREER HIGHS


Special Teams Tackles2..... 5 times; last @ Baltimore, 12/8/13

LIKE FATHER, LIKE SON

Vikings LB Mike Mauti is one of several Vikings who have strong family ties to the game. Mike's father, Rich, played in the NFL with New Orleans (1977-83) and Washington (1984) as a WR and played at Penn State from 1975-76. Originally from New York, Rich Mauti settled in New Orleans following his playing career and raised his family there, remaining active in Saints alumni events.

Rich Mauti was All-American in lacrosse and a football standout at Penn State and had another son, Mike's brother, Patrick, who also played for the Nittany Lions and was a teammate of Mike's at PSU.

The Vikings also feature 3 other sons of NFL players, Rhett Ellison, Anthony Barr and Casey Matthews. The Vikings coaching staff feaures a pair of father-son duos with Mike and Adam Zimmer and Norv and Scott Turner.



RECORDS

EXTRA POINTS

Playoffs GP/GS 3/0 -SF · Originally signed with San Francisco following the 2013 NFL · Played in all 16 regular season games for the 49ers and 3 playoff games in 2013, advancing to the NFC Championship. · Signed with Baltimore on 10/20/14, played in 7 games for · College teammates with P Jeff Locke at UCLA, was primary

KEVIN McDERMOTT #47

POSITION: LONG SNAPPER

HEIGHT/WEIGHT: 6-5/240

HOMETOWN: NASHVILLE, TN

DOB: 1/12/90

OFF THE FIELD Political science major at UCLA...Son of Kevin and Deborah McDermott...Has 1 brother, Conor...Enjoys fishing and watching movies in free time...Was a 3-sport athlete at Ensworth HS, competing in football, basketball and lacrosse...Got married during the 2015 offseason...Met his wife, Lauren, in college.

Career GP/GS

23/0 (16/0-SF; 7/0-BAL)

draft as a rookie free agent (5/7/13).

long snapper for Locke in 2011 and 2012.

PRO Joined Vikings on 4/6/15...Played in 23 career games, including 16 as a rookie with the 49ers in 2013...Helped the 49ers advance to the NFC Championship game in 2013, while appearing in all 3 playoff contests.

2014 Signed by Baltimore (10/20), after Morgan Cox tore his ACL...Played in 7 games for the Ravens from 10/26 to 12/14.

2013 Appeared in all 16 regular season games and 3 playoff games for the 49ers during rookie campaign...Helping San Francisco advanced to the NFC Championship Game at Seattle (1/19)

COLLEGE: UCLA ACQUIRED: FA '15 NFL SEASON: 3

VIKINGS SEASON: 1

COLLEGE Appeared in 28 games as the long snapper in his final 2 seasons at UCLA...Snapped to Vikings P Jeff Locke during the 2011 and 2012 campaigns, was teammates with Locke all 5 years the duo attended UCLA...Saw action in all 14 games in 2012, working as the snapper on all kicks during the season... Received honorable mention Academic All-Pac-12 team for the 2nd-consecutive year, selected to play in the Casino del Sol Collegiate All-Star Game as a senior....Saw action in all 14 games during the 2011 campaign, working as the snapper on all kicks during the season named honorable mention Academic All-Pac-12 team...Served as a reserve long snapper/TE as a redshirt freshman and sophomore after not seeing any game action as a true freshman in 2008.

PREP Played 4 seasons at Ensworth HS in Nashville, TN for Ricky Bowers...Was team captain his senior year and a 3-time team captain for his basketball team...Was the 6th-ranked long snapper in the 2008 class by ProKicker.com...Was named to the TSSAA Basketball All-Region Tournament Team in 2008...Also played lacrosse for 3 seasons.

McDERMOTT'S CAREER GAMES/START	S
Year	GP/GS
2013 (SF)	
Playoffs	
2014 (Bal)	7/0
Totals	
McDERMOTT'S CAREER GAMES/START Year. 2013 (SF). Playoffs. 2014 (Bal). Totals Playoffs.	



2014 GP/GS

7/0-BAL

the Ravens.

JERICK McKINNON #31

POSITION: RUNNING BACK HEIGHT/WEIGHT: 5-9/205 DOB: 5-3-92 HOMETOWN: MARIETTA, GA

2014 GP/GS Career GP/GS Playoffs GP/GS 11/6 11/6 0/0

 Started 1st career game vs. Detroit (10/12/14), joining fellow rookie Teddy Bridgewater as the 1st QB/RB rookie starting tandem since 1961 for the Vikings when Fran Tarkenton and Tommy Mason (11/19/61) 1st achieved the feat.

· Averaged 4.8 yards per carry, 9th in the NFL and 2nd among all rookies (Jeremy Hill, CIN, 5.0) in 2014.

OFF THE FIELD Majored in general studies and is a semester shy of earning his bachelor's degree...Actively involved with the Vikings Community Relations efforts...Led Minnesota Wild fans in the 'Let's play hockey' chant on 2/7/15 vs. the Colorado Avalanche at the Xcel Energy Center...Brother, Lester Norwood, was a DB at Florida from 1998-2002...Nicknamed 'Jet'.

PRO Started 6 of the 11 games he played as rookie...Became the 7th Vikings rookie RB to run for 100+ yards 2 times...His 135 vards rushing vs. Atlanta (9/28/14) is the 6th-best by a Vikings rookie in team history...Started 1st career game vs. Detroit (10/12/14), joining fellow rookie Teddy Bridgewater as the 1st QB/RB rookie starting tandem since 1961 for the Vikings when **COLLEGE: GEORGIA SOUTHERN** ACQUIRED: D3b (#96) '14 NFL SEASON: 2 VIKINGS SEASON: 2

Fran Tarkenton and Tommy Mason opened the Detroit game on 11/19/61...Selected with the Vikings 2nd pick in the 3rd round of the 2014 Draft, the #96 overall selection...The pick was obtained as part of the Percy Harvin trade to Seattle in 2013... Selected to play in 2014 Senior Bowl.

2014 Led team with a 4.8 yard per carry average and ranked 2nd on team in rushing yards despite only playing in 11 games with 6 starts...Had promising rookie campaign cut short by back injury, placed on injured reserve on 12/6...Ran for a pair of 100-yard games...Ranked 3rd in the NFC in rushing yards by a rookie and 8th in the NFL with 538 ... Posted 5th-longest run by a rookie RB in the NFL in 2014, a 55-yard scamper vs. Atlanta (9/28)...Tied for 7th-most starts by a Vikings rookie RB...Missed game vs. Carolina (11/30) with back injury and went on injured reserve on 12/6...Played in season opener at St. Louis (9/7) and caught 1st career pass from Matt Cassel, a 1-yarder...Had 1st career game with rushing attempt and reception vs. New England (9/14)...Had most productive day of his career with 135 yards rushing on 18 carries with a long of 55 vs. Atlanta (9/28), posting the 6th-most rushing yards in a game by a Vikings rookie...His 55-yard jaunt is the 4th-longest by a

Vikings rookie in team history and he became the 1st Vikings rookie to break the 100-vard mark since Adrian Peterson in 2007...Started 1st career game vs. Detroit (10/12) and led team in rushing and receiving, with 40 yards on 11 carries and 42 yards on 6 receptions...Ran for 103 yards on 19 carries against Bills' #1-ranked NFL rush defense at Buffalo (10/19), his 2nd game of 100+ yards in 4 weeks.

COLLEGE Dynamic player who lined up at multiple positions during his 47-game collegiate career with 31 starts...Started at QB, WR, RB and CB during his tenure at Georgia Southern ... Notched 17 career games with 100+ rushing yards...Ran for 3,899 career yards and 42 rushing TDs...Threw for 12 career TDs and caught 1 TD pass...As a sophomore, had 2 INTs seeing time at CB...Led team in rushing as a junior and senior...Named team MVP as a junior and senior...Scored winning TD as a senior as GSU won their 1st game over a BCS team at Florida, rushing for 125 yards on 9 carries against the Gators...As a junior, had 3rd-best single-season rushing mark in school history with 1,817 yards, trailing former Chicago Bear Adrian Peterson's school record by 115 yards...During sophomore season in 2011, started 7 of the 13 games he played in...Ended 2011 season with 705 all-purpose yards and 9 TDs, catching his lone career TD... Played in 10 games as a true freshman, seeing most action at OB and WR

PREP Earned All-State honors at QB from Atlanta Journal-Constitution and from Georgia Sportwriters as an athlete after his senior season at Sprayberry High in Marietta, GA ... Earned Region VII AAAA Player of the Year...Threw for 1,500 yards and ran for 1,300 as a senior...Standout in track, running 100m, 200m, 4x100 relay and competed in long jump.

McKINNON'S NFL TOTALS

	RUSHING					RECEIVING				
Year GP/GS	No.	Yds.	Avg.	Lg	TD	No.	Yds.	Avg.	Lg	TD
2014 (Min) 11/6	113	538	4.8	55	0	27	135	5.0	17	0

SINGLE-GAME CAREER HIGHS

Rushing Attempts	
Rushing Yards	135 vs. Atlanta, 9/28/14
Long Rush	55 vs. Atlanta, 9/28/14
Receptions	
Receiving Yards	42 vs. Detroit, 10/12/14

12/7.....vs. NY Jets.....INJURED RESERVE 12/14 @ Detroit INJURED RESERVE 12/21 @Miami INJURED RESERVE 12/28...... vs. ChicagoINJURED RESERVE

Totals GP/GS: 11/6...... 113

Receptions								
Receiving Yards 42 vs.	Receiving Yards 42 vs. Detroit, 10/12/14							
		RUSHING						
2014Att.	Yards	Avg.	Long	TD				
9/7 @ St. Louis	1	5.2	1	0				
9/14 vs. New England2	7	3.5	4	0				
9/21 @ New Orleans	-1	-0.5	1	0				
9/28 vs. Atlanta18	135	7.5	55	0				
10/2 @ Green Bay7	24	3.4	10	0				
10/12 vs. Detroit*11	40	3.6	9	0				
10/19 @ Buffalo*19	103	5.4	29	0				
10/26 @ Tampa Bay* 16	83	5.2	28	0				
11/2 vs. Washington* 14	54	3.9	15	0				
11/16 @ Chicago* 8	38	4.8	23	0				
11/23 vs. Green Bay* 15	54	3.6	10	0				
11/30 vs. Carolina	INACTIVE							

538

4 8

McKINNON'S 100-YARD RUSHING GAMES GAMEAtt/Yds/TD			
GAME	Att/Yds/TD		
vs. Atlanta, 9/28/14 @ Buffalo, 10/19/14			
@ Buffalo, 10/19/14	19/103/0		

			R	ECEIVING		
Long	TD	No.	Yards	Avg.	Long	TD
1	0	0	0	0.0	0	0
4	0	2	5	2.5	3	0
1	0	2	9	4.5	7	0
55	0	1	17	17.0	17	0
10	0	3	22	7.3	8	0
9	0	6	42	7.0	13	0
29	0	2	-2	-1.0	4	0
28	0	1	-1	-1	-1	0
15	0	3	14	4.7	15	0
23	0	4	20	5.0	14	0
10	0	3	9	3.0	8	0
55	0	27	135	5.0	17	0

ROOKIE BACKFIELD TANDEMS

Jerick McKinnon started his 1st career game vs. Detroit (10/12/14), joining fellow rookie Teddy Bridgewater as the 1st Vikings QB/RB rookie starting duo since 1961 when Fran Tarkenton and Tommy Mason opened the Detroit game on 11/19/61.





EXECUTIVES

PLAYOFF RECORDS

RECORDS

HISTORY



CAPTAIN MUNNERLYN #24

POSITION: CORNERBACK HEIGHT/WEIGHT: 5-9/195 DOB: 4-10-88

HOMETOWN: MOBILE, AL

2014 GP/GS 16/16 Career GP/GS Playoffs GP/GS 93/66 (77/50-CAR; 16/16-MIN) 1/1-CAR

• From 2010-14 he is tied for 2nd in NFL with 5 INT TDs, Aqib Talib is tops with 6.

 Holds Carolina Panthers career INT return TD record with 5 and is tied for single-season record with 2, achieved in both 2012 and 2013.

 Recorded INTs in back-to-back to back weeks for the Vikings against Mike Glennon (TB) and Robert Griffin III (Was.) 10/26/14 and 11/2/14.

• Has not missed a game in the past 3 seasons.

OFF THE FIELD Active with March of Dimes charities, a cause close to his heart as he was a premature baby himself...Majored in criminal justice at South Carolina...Was college tearmrates and roommates with former Viking LB Jasper Brinkley...Named after his great grandfather-Captain Moore...Has a son, Captain, and daughter, Eden...Has hosted youth football camps in Mobile each season he's been in the NFL.

PRO In his 1st season in purple, helped the Vikings defense improve from 3tst in passing yards allowed per game in 2013 to 7th during the 2014 campaign...Joined Minnesota as a free agent on 3/13/14...Has returned 5 of his 9 career INTs for TDS...2nd in NFL from 2010-14 with 5 INT returm TDS...Holds Panthers career INT return TD record with 5 and is tied for the club single-season record with 2, a feat he achieved in 2012 and in 2013, the only Panthers player to have multiple INT return TDs in a season twice...Helped Panthers win NFC South title in 2013 and earn #2 seed in NFC playoffs...Originally joined Panthers as a 7th-round (#216) pick in the 2009 NFL Draft.

2014 Matched a career-high 16 starts in his 1st season as a Viking...Began his Viking career against St. Louis (9/7) in the season opener with 5 unassisted tackles in his 1st start as a Viking, helping the team to a 34-6 win...Recorded INTs in back-to-back weeks against Mike Glennon (TB) and Robert Griffin III (Was.) 10/26 and 11/2, respectively...Finished the season ited for 4th on the team with 7 PDS...9th on the team with 69 total tackles...Helped the Vikings defense improve from 31st in passing yards per game in 2013 to 7th during the 2014 campaign...Helped increase the INT total among all Viking DBs from 6 in 2013 to 12 in 2014.

2013 Started all 16 regular season games and NFC Divisional Playoff game vs. San Francisco, his 1st career playoff game Started all 16 games for 1st time in his career...Scored TDs on both INTs during the season, matching the team record for a single season, a mark he also tied in 2012...Helped Panthers defense rank #3 in the NFL in total defense...Ranked 3rd on team with 86 tackles and led club with 13 passes defensed... Led Panthers with 86 INT return yards...Had career-best 3.5 sacks...Scored TDs on INTs vs. St. Louis (10/20) and vs. NY Jets (12/15)...Scored on INT vs. Rams on 1st play of the game, notching the 2nd-fastest score in Panthers franchise history, a mere :21 seconds into the game...Added a career-high 2.0 sacks along with the INT-return TD vs. NY Jets...Notched career-best 13 tackles at Miami (11/24)...Had 1.5 sacks on Drew Brees vs. New Orleans (12/22)...Forced a fumble on Adrian Peterson at Vikings (10/13).

COLLEGE: SOUTH CAROLINA ACQUIRED: FA '14 NFL SEASON: 7 VIKINGS SEASON: 2

2012 Started 11 of his 16 games during the season...Tied team record with 2 INT return TDs, taking back both INTs on the season for TDs...Notched 66 tackles for Panthers defense that ranked #10 in the NFL in total defense...Started 11 of the final 12 games of the season...Led team with 14 punt returns... Scored on 33-yard INT return TD vs. Seattle (10/7) and took back a Josh Freeman pass 74 yards for a score vs. Tampa Bay (11/18)...Had season-high 7 tackles vs. Denver (11/11) and at New Orleans (12/30).

2011 Started all 14 games he played...Notched 55 tackles and a pair of sacks, the first 2 sacks of his career...Missed final 2 games of season with hamstring injury, going on injured reserve on 12/23...Posted 1st career sack vs. New Orleans (10/9) when he caught Drew Brees on a blitz...Caught Vikings QB Christian Ponder vs. Minnesota (10/30) and later in the game had a FF and FR on the same play against WR Percy Harvin.

2010 Played in all 16 and started 5 games...Led team with 10 passes defensed and tied for 2nd on club with 3 INTs... Scored 1st INT return TD at Cleveland (11/28), returning a Jake Delhomme pass 30 yards for the score...Notched 1st career INT vs. Cincinnati (9/26) off Bengals QB Carson Palmer...Had 30 punt returns with a 10.9-yard average...Returned a pair of kickoffs during the season...Started 5 of the final 6 games of the season.

2009 Saw action in 15 games and made 4 starts...Averaged 9.0 yards per return on 31 punt returns during the season... Notched 1st career start vs. Buffalo (10/25)...Posted 1st career FR at New England (12/13)...Had a FF on Eli Manning at NY Giants (12/27)...Made NFL debut in season opener vs. Philadelphia (9/13)...Drafted in 7th round (#216) by Carolina.

COLLEGE Started 28 of his 36 career games at South Carolina...Declared for NFL Draft after his junior season...Had career 127 tackles, 5 INTs, 2.0 sacks and 19 PBU...Scored TD on an 81-yard blocked FG return vs. Kentucky as a junior in 2008 and also had 84-yard KOR during game...Named 1st-Team All-SEC in 2007...Started 6 games as a freshman in 2005.

PREP Standout at Murphy HS in Mobile, AL...Earned All-State as a senior and was All-Region 3 times...Helped team to a 10-2 mark as a senior and finished as regional runner-up...Won Class 6A state title in the 100m as a junior in high school.

AYE AYE CAPTAIN

Vikings free agent CB Captain Munnerlyn was signed to give the Vikings some veteran experience in the defensive backfield and because of his nose for the ball. Munnerlyn's small stature doesn't diminish his ability to make big plays on the field. He has returned 5 of his 9 career INTs for TDs.

NFL INT RETURN TDs FROM 2010-14	TDs
Agib Talib, CB	6
Captain MunneryIn, CB	5
Charles Tillman, CB	
Janoris Jenkins, CB	5

MUNNERLYN'S NFL TOTALS

		Tackles								Special
YearGP/GS	Solo	Asst.	Total	Sacks	INTs	PBU	TFL	QBH	FF/FR	Teams
2009 (Car) 15/4	35	8	43	0.0	0	2			1/1	4
2010 (Car)16/5	41	6	47	0.0	3 (37)	10			1/0	0
2011 (Car)14/14	36	19	55	2.0	0	7			1/1	6
2012 (Car)16/11	51	15	66	0.0	2 (107)	6			0/0	2
2013 (Car)16/16	60	26	86	3.0	2 (86)	13		З	1/1	0
Playoffs1/1	4	0	4	0.0	0	0		0	0/0	0
2014 (Min)16/16	54	15	69	0.0	2 (1)	7	1	0	0/1	1
Totals93/66	277	89	366	5.0	9 (231)	45	1	3	4/4	13
Playoffs1/1	4	0	4	0.0	0	0		0	0/0	0

SINGLE-GAME CAREER HIGHS

Tackles	9	@ Washington, 11/4/12; @ Miami, 11/24/13; vs. New Orleans, 12/22/13
Solo Tackles	8	@ Miami, 11/24/13
Passes Defensed	3	@ Seattle, 12/5/10
Forced Fumble	1	@ NY Giants, 12/27/09; vs. Minnesota, 10/30/11; @ Minnesota, 10/13/13
Fumble Recovery	1	6 times, last vs. NY Jets, 12/7/14
Sacks	2.0	vs. NY Jets, 12/15/13
Interception	1	9 times, last vs. Washington, 11/2/14
Long INT Return	74t	vs. Tampa Bay, 11/18/12

.5

.5.5

MUNNERLYN'S SACKS		
GAME	QB	SACK
vs. New Orleans, 10/9/11	Drew Brees	1.0
vs. New Orleans, 10/9/11 vs. Minnesota, 10/30/11	Christian Ponder .	1.0
vs. NY Jets, 12/15/13	Geno Smith	2.0
vs New Orleans 12/22/13		

..... **MUNNERLYN'S TOUCHDOWNS**

Total.

GAME	PLAY
at Cleveland, 11/28/10	37-yd INT return
vs. Seattle, 12/5/10	33-yd INT return
vs. Tampa Bay, 11/18/12	74-yd INT return
vs. St. Louis, 10/20/13	45-yd INT return
vs. NY Jets, 12/15/13	41-yd INT return
Total	5

MUNNERLYN'S INTERCEPTIONS Game	QB	INT (YDS)
vs. Cincinnati, 9/26/10		
at Cleveland, 11/28/10	Jake Delhomme	1 (37t)
at Seattle, 12/5/10	. Matt Hasselbeck.	1 (-2)
vs. Seattle, 10/7/12	Russell Wilson	1 (33t)
vs. Tampa Bay, 11/18/12	Josh Freeman	1 (74t)
vs. St. Louis, 10/20/13	Sam Bradford	1 (45t)
vs. NY Jets, 12/15/13	Geno Smith	1 (41t)
at Tampa Bay, 10/26/14	Mike Glennon	
vs. Washington, 11/2/14	Robert Griffin III	1 (1)
Total		9 (231)



Captain Munnerlyn and teammates visited the Shriners Hospital for Children-Twin Cities as a part of a Play 60 for All Kids event. Munnerlyn learned first-hand the difficulties and challenges kids face when he wore a prosthetic arm for various competitions with the kids.



TERENCE NEWMAN #30

POSITION: CORNERBACK HEIGHT/WEIGHT: 5-10/197 DOB: 9-4-78 HOMETOWN: SALINA, KS

2014 CP/CS 13/13-CIN

Career GP/GS **Playoffs GP/GS** 174/172 (133/131-Dal; 41/41-CIN)

7/6 (5/5-DAL; 2/1-CIN)

· Played for Mike Zimmer in Dallas from 2003-06 and in Cincinnati from 2012-13

• 2-time Pro Bowl honoree ranks 3rd among all active NFL players with 37 career INTs.

OFF THE FIELD Active in community service throughout his career in both Dallas and Cincinnati supporting many causes including Children's Cancer Fund, Leukemia and Lymphoma Society, American Diabetes Association and Salvation Army... Avid golfer...Started "Breakfast Buddies", a program similar to Big Brothers Big Sisters, in his hometown.

HONORS 2-time Pro Bowler in 2007 and 2009...Selected All-Rookie in 2003 by Pro Football Weekly...Named NFC Defensive Player of the Week after recording 3 INTs at Washington (12/14/03).

PRO Has played in 174 games, starting 172...Drafted by Dallas in the 1st round (#5 overall) of the 2003 NFL draft ... 2-time Pro Bowl honoree ('07 & '09) ranks 3rd among all active NFL players with 37 career INTs...2nd among all active DBs with 174 games played trailing only Charles Woodson (238)...Played for Vikings Head Coach Mike Zimmer in Dallas from 2003-06 and in Cincinnati from 2012-13...Played for Vikings LBs Coach Adam Zimmer when he was the Assistant DBs coach for the Bengals during the 2013 season...Helped Dallas rank in the top-10 in total defense 5 times in his 9 years as a Cowboy and aided Cincinnati to top-10 rankings 2 out of 3 years...Has been on 7 playoff bound teams, including 2 division-winning squads (Dallas - '07 & '09)...Has played in 7 career playoff games, starting 6...Appeared in 133 games with 131 starts recording 33 INTs with the Cowboys from 2003-11...Released by Dallas on 3/14/12 and signed with Cincinnati on 4/13/12...Grabbed 5 INTs and started all 41 games he appeared in with the Bengals the past 3 seasons...Signed with the Vikings on 3/27/15.

2014 Started all 13 games he appeared in...Led Cincinnati with 14 PDs...Added 71 tackles, 5th on the team...Recorded 1 INT on the season picking off Josh McCown at Tampa Bay (11/30) ... Had season highs in tackles (10) and PDs (3) and recorded his lone special teams tackle of the year vs. Atlanta (9/14)...Did not start and had 3 tackles and 1 PD in the Wild Card playoff loss at Indianapolis (1/4/15).

2013 Played in and started 13 games...Logged 51 tackles and 2 INTs...Ranked 2nd on the team with 14 PDs...Had a season high 6 tackles, 1 INT and returned a fumble 58 yards for the game winning TD vs. Green Bay (9/22)...Was inactive due to injury for the final 3 regular season games and for the Wild Card loss vs. San Diego.

2012 Started all 15 games he appeared in...Had 75 tackles, 2 INTs and a team-leading 14 PDs...Snared both INTs on the season and tied a career high with 4 PDs against Peyton Manning when hosting the Broncos (11/4)...His 2-INT output marked his 5th career multi-INT game in his career...Started in the Wild Card playoff loss at Houston (1/5/13) tallying 7 tackles and 1 PD.

2011 Missed the 1st 2 games of the season with an injury and started the remaining 14 games...Tied for the team lead with 4 INTs and 10 PDs...Corralled 57 tackles...Intercepted 2 passes vs. Buffalo (11/13), including one returned 43 yards for a TD.

2010 Started all 16 games...Totaled career highs in tackles (81) and INTs (5)...Had 2 INTs at Philadelphia (1/2/11) in the season finale, his 3rd multi-INT game of this career.

COLLEGE: KANSAS STATE ACOUIRED: FA '15 NFL SEASON: 13 VIKINGS SEASON: 1

2009 Started all 16 games en route to his 2nd Pro Bowl nod... Had 68 tackles, 3 INTs and a career-high 21 PDs helping the Cowboys to an 11-5 record and the NFC East crown...Forced a career best 3 fumbles...Returned an INT 27 yards for a TD vs. Carolina (9/28)...Started both playoff contests, a Wild Card victory vs. Philadelphia (1/9/10) and a Divisional Round loss at Minnesota (1/17/10).

2008 Appeared and started in 10 games, missing time due to groin and abdominal injuries...Had 39 tackles, 4 INTs and 13 PDs for the NFL's 5th ranked passing defense...Intercepted Eli Manning 2 times vs. the NY Giants (12/14).

2007 Earned 1st Pro Bowl selection helping Dallas secure the NFC East with a 13-3 record...Played in 13 games and started 11...Tallied 62 tackles with 4 INTs...Recorded a career high with 129 INT return yards on the season, including a 70-yard return at Buffalo (10/8) and a 50-yard TD, his 1st career INT TD, vs. NY Jets (11/22)...Had an INT in 3 consecutive games picking off passes vs. Washington (11/18), vs. NY Jets (11/22) and vs. Green Bay (11/29)...Helped the Cowboys defense finish rank 9th in total defense and earn a 1st round bye...Started the Divisional Round loss vs. NY Giants (1/13/08)

2006 Started all 16 games for the 4th consecutive season... Had 66 tackles and 1 INT...Helped Dallas to a 9-7 record and a Wild Card berth...Had most prolific season as a punt returner averaging 10.1 yards on 20 returns, including a 56-yard TD vs. Detroit (12/31)...Started the Wild Card loss at Seattle (1/6/07) and totaled 6 tackles and 2 PDs in his 2nd playoff appearance.

2005 Started all 16 games...Recorded 70 tackles, 3 INTs, 15 PDs and 1 sack...Returned 10 punts for 55 yards...Recorded 2nd career sack bringing down Donovan McNabb vs. Philadelphia (10/9).

2004 Started all 16 games...Totaled 66 tackles and set a career high with 12 tackles vs. Pittsburgh (10/17)...Led the team with 4 INTs becoming the 1st Cowboy since Everson Walls (1981-82) to lead the team outright in consecutive seasons.

2003 Started all 16 games for the NFL's top ranked defense, earning All-Rookie honors by Pro Football Weekly...Recorded 80 tackles and 4 INTs helping Dallas rank 1st in pass defense for the 3rd time in team history...Had a career day picking off Tim Hasselbeck 3 times at Washington (12/14) and was named NFC Defensive Player of the Week...Helped Dallas to 10-6 record and a playoff berth...Started 1st playoff game in the Wild Card loss at Carolina (1/3/04).

COLLEGE Played 4 seasons (1999-2002) at Kansas State... Redshirted in 1998...A consensus All-America selection and the 1st Kansas State player to win the Jim Thorpe Award as nation's top DB...Named the Big 12 Defensivie Player of the Year as a senior...Holds career totals of 133 tackles, 10 INTs and 32 PDs...Was teammates with former Vikings LB Ben Leber at Kansas State from 1999-2001...Also participated in track, setting a school record in the 100 meter dash (10.20 seconds) and winning 2 Big 12 100-meter championships.

PREP Helped Central HS in Salinas, KS capture the 1996 football State Championship vs. Liberal HS...Lettered twice in football, 3 times in track, 3 times in basketball and once in baseball for the Mustangs...State champion in the 100, 200, 400 and 2nd in the long jump...Was heavily recruited for track receiving offers from nearly every top program.

KICKOFF

EXECUTIVES

COACHES

STAFF

^oLAYERS

ROOKIES

2014 SEASON

NEWMAN'S NFL TOTALS

REWMAN SHIETOTALS										
		Tackles	5							
Year GP/GS	Solo	Asst.	Total	Sacks	INTs	PBU	TFL	QBH	FF/FR	
2003 (Dal)16/16	69	11	80	1.0	4	14	2.5	-	0/1	
Playoffs1/1	5	0	5	0.0	0	0	0.0	-	0/0	
2004 (Dal)16/16	61	5	66	0.0	4	13	1.0	-	2/0	
2005 (Dal)16/16	55	15	70	1.0	3	15	1.0	-	1/4	
2006 (Dal)16/16	54	12	66	0.0	1	12	1.0	-	0/0	
Playoffs1/1	5	1	6	0.0	0	1	0.0	-	0/0	
2007 (Dal) 13/11	51	11	62	0.0	4	15	0.0	-	1/0	
Playoffs1/1	0	0	0	0.0	0	0	0.0	-	0/0	
2008 (Dal)10/10	31	8	39	0.0	4	13	3.0	-	0/1	
2009 (Dal)16/16	54	14	68	0.0	3	21	2.0	-	3/0	
Playoffs2/2	8	2	10	0.0	0	1	0.0	-	0/0	
2010 (Dal)16/16	67	14	81	0.0	5	14	2.0	-	0/1	
2011 (Dal)14/14	40	17	57	0.0	4	10	1.0	-	0/1	
2012 (Cin)15/15	49	26	75	0.0	2	14	4.0	-	1/2	
Playoffs1/1	7	0	7	0.0	0	1	0.0	-	0/0	
2013 (Cin)13/13	44	7	51	0.0	2	14	4.0	-	0/1	
PlayoffsInactive										
2014 (Cin)13/13	44	24	71	0.0	1	14	0.0	-	0/0	
Playoffs1/0	3	0	3	0.0	0	1	0.0	-	0/0	
Totals 174/172	619	164	786	2.0	37	169	21.5	-	8/11	
Plavoffs 7/6	28	3	31	0.0	0	4	0.0	-	0/0	

	PUNT RETURNS						
Year GP/GS	No.	Yds.	Avg.	Lg	TD		
2004 (Dal) 16/16	2	13	6.5	7	0		
2005 (Dal) 16/16	10	55	5.5	26	0		
2006 (Dal) 16/16	20	202	10.1	56t	1		
Playoffs 1/1	1	17	17.0	17	0		
2007 (Dal)13/11	4	26	6.5	13	0		
2009 (Dal) 16/16	2	-11	-5.5	0	0		
Total16/16	38	285	7.5	56t	1		
Playoffs1/1	1	17	17.0	17	0		

31

0.0

0.0 _

28

PICK KINGS
Terence Newman enters 2015 ranked 3rd among active play-
ers with 37 INTs, 14 of which came with Mike Zimmer as his
defensive coordinator (12 in DAL, 2 in CIN).
INTERCEPTION LEADERS AMONG ACTIVE PLAYERS
PLAYER INTs
1) Charles Woodson, CB, Oakland60
2) DeAngelo Hall, CB, Washington
3) Terence Newman, CB, Minnesota
4) Charles Tillman, CB, Carolina

Special

2

0

0/0

SINGLE-GAME CAREER HIGHS

Playoffs 7/6

Tackles	12	vs. Pittsburgh, 10/17/04
Solo Tackles	11	vs. Pittsburgh, 10/17/04
Passes Defensed	4	@ NY Giants, 9/15/03; vs. Denver 11/4/12
Forced Fumble	1	8x, last vs. Cleveland, 9/16/12
Fumble Recovery	2	vs. Denver, 11/24/05
Sacks	1.0	vs. Arizona, 10/5/03; vs. Philadelphia, 10/9/05
Interception	3	at Washington, 12/14/03
Long INT Return	70	at Buffalo 10/8/07
Punt Returns	3	4x, last vs. NY Jets, 11/22/07
Punt Return Yards	56	vs. Detroit, 12/31/06
Long Punt Return	56t	vs. Detroit, 12/31/06
Punt Return Avg	. 13.3	vs. Washington, 9/17/06 (min. 3 returns)
Punt Return TD	1	vs. Detroit, 12/31/06

NEWMAN'S INTERCEPTIONS GAME
at NY Giants, 9/15/03 Kerry Collins
at Washington, 12/14/03 Tim Hasselbeck
vs. Cleveland, 9/19/04 Jeff Garcia
vs. Chicago, 11/25/04 Jonathan Quinn
at Philadelphia, 12/19/04 Donovan McNabb
vs. Washington, 12/26/04Patrick Ramsey1
vs. Washington, 9/19/05 Mark Brunell1
at Seattle, 10/23/05 Drew Bledsoe1
vs. Denver, 11/24/05 Jake Plummer1
vs. NY Giants, 10/23/06 Eli Manning1
at Buffalo, 10/8/071 Trent Edwards
vs. Washington, 11/18/07 Jason Campbell1
vs. NY Jets, 11/22/07 Kellen Clemens
vs. Green Bay, 11/29/07 Brett Favre1
at Washington, 11/16/08. Jason Campbell1
vs. Seattle, 11/27/08 Matt Hasselbeck
vs. NY Giants, 12/14/08 Eli Manning2
vs. Carolina, 9/28/09 Jake Delhomme
vs. San Diego, 12/13/09 Philip Rivers
at Washington, 12/27/09 Jason Campbell
vs. NY Giants, 10/25/10 Eli Manning1
vs. Detroit, 11/21/10 Shaun Hill
vs. Washington, 12/19/10 Rex Grossman1

GAME	. OB	INT
at Philadelphia, 1/2/11	. Řevin Kolb	2
at New England, 10/16/11	. Tom Brady	1
vs. Seattle, 11/6/11	. Tarvaris Jackson	1
vs. Buffalo, 11/13/11	. Ryan Fitzpatrick	2
vs. Denver, 11/4/12	. Peyton Manning	2
at Baltimore, 11/10/13	. Joe Flacco	1
vs. Green Bay, 9/22/13	. Aaron Rodgers	1
at Tampa Bay, 11/30/14	. Josh McCown	1
Total		37

NEWMAN'S SACKS

GAME	OB	SACKS
vs. Arizona, 10/5/03		
vs. Philadelphia, 10/9/05		

NEWMAN'S TOUCHDOWNS

GAME	PLAY
vs. Detroit, 12/31/06	
vs. NY Jets, 11/22/07	
vs. Carolina, 9/28/09	27-yd INT return
vs. Buffalo, 11/13/11	
vs. Green Bay, 9/22/13	58-yd fumble return

EXECUTIVES

COACHES

ROOKIES

EXTRA POINTS



EXTRA POINTS



CORDARRELLE PATTERSON #84

POSITION: WIDE RECEIVER HEIGHT/WEIGHT: 6-2/220 DOB: 3-17-91

HOMETOWN: ROCK HILL, SC

2014 GP/GS	Career GP/GS	Playoffs GP/GS
16/7	32/13	0/0

 Set Vikings record and tied NFL mark with 109-yard KO return on opening kickoff vs. Green Bay (10/27/13), setting mark for longest NFL KO return and tied the longest play in NFL history.

- Is tied for most career plays of 105+ yards (2) in NFL history with Jacoby Jones and Ed Reed.

• Earned 1st-Team AP All-Pro honors and Pro Bowl berth, only the 3rd Vikings rookie to earn 1st-Team honors from the AP.

OFF THE FIELD Majored in communications at UT and returned to campus in 2014 offseason...Has taken up photography as a hobby...Aspires to be an entrepreneur following his football career...Has a daughter, Cienna...Threw out 1st pitch at Twins game vs. Kansas City in April 2014...Active in the local sports scene regularly attending Wild, Timberwolves and Twins games...Responded to a 1st-grader's request for a visit to their Maple Grove, MN school in May 2014...Shares hometown of Rock Hill, SC with fellow NFL 1st-rounder Jadeveon Clowney and Stephon Gilmore.

HONORS Named 1st-Team All-Pro by Associated Press in 2013...Selected to Pro Bowl in 2013...Voted 2013 Vikings Special Teams MVP and 2013 Vikings Children's Fund Rookle of the Year by teammates...NFC Special Teams Player of the Month for September 2013...NFC Special Teams Player of the Week vs. Green Bay (10/27/13)...NFL Offensive Rookle of the Month in December 2013.

PRO Earned 1st-Team All-Pro honors from Associated Press and selected to Pro Bowl...Is only the 3rd rookie to be 1st-Team AP All-Pro in team history, joining Randy Moss (1998) and Blair Walsh (2012)...Scored 9 TDs, the 4th-most by a rookie in Vikings history...Scored a TD in the final 5 games of rookie season in 2013...Scored 3 different ways during his rookie season- by rushing, receiving and return- only the 6th player in team history to achieve the feat and the 1st rookie...Scored 1st career TD in his 2nd career game with a 105-yard KO return TD at Chicago (9/15/13)...Scored 2nd career TD with a 109-yard KO return vs. Green Bay (10/27/13), setting Vikings record for longest play in team history, matching team record for most KO return TDs in a season with 2 and tied an NFL record for the longest play in league history...Both kickoff return TDs as a rookie were on the opening kickoff of the game ... Set NFL record for most rushing yards in a single game by a WR with 102 at St. Louis (9/7/14)...67-yard rushing TD was a career-long and the longest scroing rush by a WR in team history...1st WR in the NFL to have a 35+ yard TD rush in 3 consecutive games (35t at Cin., 12/22/13, 50t vs. Det., 12/29/13, 67t at StL, 9/7/14)...1st WR in NFL history with 50+ yard TD rushes in back-to-back games (50t vs. Det., 12/29/13, 67t at StL, 9/7/14)...Has 4 career rushing TD which ties Percy Harvin for most rushing TDs in team history by a WR...Acquired with #29 overall pick in 2013 Draft after a trade with New England, giving the Vikings 3 picks in the 1st round for only the 2nd time in franchise history, the last coming in 1967...Was the 3rd WR drafted in 2013...Scored the final 2 TDs in the Metrodome scoring twice in the finale vs. the Lions (12/29/13), a 50-yard rush and an 8-yard reception.

COLLEGE: TENNESSEE ACQUIRED: Draft 1c (#29) '13 NFL SEASON: 3 VIKINGS SEASON: 3

2014 Set NFL record for most rushing yards in a single game by a WR with 102 at St. Louis (9/7)...67-yard rushing TD was a career-long and the longest scoring rush by a WR in team history...Has 4 career rushing TD which ties Percy Harvin for most rushing TDs in team history by a WR...Finished the season with 384 receiving yards on 33 receptions and 1 TD (at Buffalo, 10/19)...Season-high 6 receptions and 84 receiving yards at Tampa Bay (10/26)...Rushed 10 times for 117 yards with 1 TD for the season....Finished 6th in the NFL, 2nd in NFC, with a 25.6 kick return average...Long kick return on the season was 51 yards at Detroit (12/14).

2013 Led NFL and set Vikings record with 32.4-yard average on KO returns...Set team record with 1,393 kickoff return yards in a season, a mark held by Buster Rhymes since 1985...Tied longest play in NFL history and set longest KO return with 109-yarder vs. Green Bay (10/27) and took opening kickoff at Chicago (9/15) back 105 yards for a TD in his 2nd career game ... Tied Vikings record with 2 KO return TDs in a season...Scored TDs 3 different ways during season- rushing, receiving and returning- only the 6th Viking to do so and the 1st rookie in team history...The 1st NFL player with a 100+ KO return TD, a 75+ receiving TD and a 50+ rushing TD...Scored 9 TDs on the season, the 4th-most by a rookie in team history...Notched career-high 141 receiving yards, the 2nd-most by a 2013 rookie, and hauled in 79-yard TD from Matt Cassel at Baltimore (12/8), the 3rd-longest reception by a Vikings rookie in team history...Posted longest rushing TD and 2nd-longest rush by a Vikings WR with a 50-yarder vs. Detroit (12/29) in the final game at MOA Field and caught an 8-yard TD, scoring the final 2 TDs in Dome history...Set an NFL record since the 1970 merger and a Vikings record for most rushing TDs by a WR in a season with 3...Caught 1st career pass from Christian Ponder for 10-yard gain at Detroit (9/8) in season opener.

COLLEGE In his lone season of Division I football, earned All-SEC honors and started all 12 games for Tennessee...Tabbed as 1st-Team All-SEC by Associated Press as an All-Purpose Player...Earned 1st-Team All-SEC All-Purpose Player by conference coaches and 2nd-Team Return Specialist by the coaches... Set UT record with 1,858 all-purpose yards, breaking record set by Reggie Cobb in 1987...Became 1st player in NCAA to score a TD 4 different ways in a season since 2008 (receiving, rushing, PR, KOR)....Was rated the #1 JUCO WR recruit coming out of Hutchinson CC and #4 overall JUCO prospect...Earned NJCAA All-America honors both seasons at Hutchinson CC...Ran on Hutch track team.

PREP Standout WR at Northwestern High in Rock Hill, SC... Helped lead team to Class 4A Division II state title game as a senior in 2008...Named All-State as a senior...High school teammate with future UT teammate QB Justin Worley... Attended North Carolina Tech Christian Academy in 2010.

PATTERSON'S NFL TOTALS

	RECEIVING				
Year GP/GS	No.	Yds.	Avg.	Lg	
2013 (Min)16/6	45	469	10.4	79t	
2014 (Min)16/7	33	384	11.6	28	
Total32/13	78	853	10.9	79t	

		KICKOFF RETURNS				
Year	GP/GS	No.	Yds.	Avg.	Lg	
2013 (Min)	16/6	43	1,393	32.4	109t	
2014 (Min)	16/7	34	871	25.6	51	
Total	32/13	77	2,264	29.4	109t	

SINGLE-GAME CAREER HIGHS

Receptions 8.	@ Green Bay, 11/24/13
Receiving Yards141	@ Baltimore, 12/8/13
Long Reception 79t.	@ Baltimore, 12/8/13
Receiving TD1.	5x, last @ Buffalo, 10/19/14
Rushing Attempts3.	2x, last @ St. Louis, 9/7/14
Rushing Yards102.	@ St. Louis, 9/7/14
Long Rush 67t.	@ St. Louis, 9/7/14
Rushing TD1.	4x, last @ St. Louis, 9/7/14
Kickoff Returns5.	2x, last vs. Green Bay, 10/27/13
Kickoff Return Yards228.	vs. Green Bay, 10/27/13
Long Kickoff Return 109t.	vs. Green Bay, 10/27/13
Kickoff Return Avg49.7.	@ Chicago, 9/15/13 (min. 3)

RUSHING

TD	No.	Yds.	Avg.	Lg	TD
4	12	158	13.2	50t	3
1	10	117	11.7	67t	1
5	22	275	12.5	67t	4

PATTERSON'S TOUCHDOWNS

_	PATTERSON'S TOUCHDOWNS	
TD	GAME	PLAY
2	@ Chicago, 9/15/13	105t KO Return
0	vs. Green Bay, 10/27/13	109t KO Return
2	vs. Washington, 11/7/13	2t pass from Ponder
	vs. Chicago, 12/1/13	
	@ Baltimore, 12/8/13	79t pass from Cassel
	vs. Philadelphia, 12/15/13	5t pass from Cassel
	@ Cincinnati, 12/22/13	
	vs. Detroit, 12/29/13	50t run, 8t pass from Cassel
	@ St. Louis, 9/7/14	67t run
	@ Buffalo, 10/19/14	4t pass from Bridgewater

PATTERSON'S 100-YARD GAMES - RECEIVING

PATTERSON'S 100-YARD GAMES - RUSHING

PATTERSON'S CAREER GAME-BY-GAME (* Starts; 100-yard games bold)

	RECEIVING					RUSHING			
2013NinnesotaNo.	Yards	Avg.	Long	TD	Att.	Yards	Avg.	Long	TD
9/8 @ Detroit 1	10	10	10	0	0	0	0	0	0
9/15@ Chicago2	14	7	14	0	0	0	0	0	0
9/222	49	24.5	37	0	1	0	0	0	0
9/29 Pittsburgh1	9	9	9	0	0	0	0	0	0
10/13 Carolina2	3	1.5	5	0	0	0	0	0	0
10/21 @ NY Giants3	22	7.3	15	0	1	2	2	2	0
10/27 Green Bay2	26	13	17	0	0	0	0	0	0
11/3 @ Dallas3	13	4.3	5	0	0	0	0	0	0
11/7 Washington2	22	11	20	1	0	0	0	0	0
11/17@ Seattle*3	28	9.3	15	0	0	0	0	0	0
11/24 @ Green Bay 8	54	6.8	21	0	0	0	0	0	0
12/11	4	4	4	0	2	27	13.5	33t	1
12/8@ Baltimore*4	141	28.2	79t	1	1	6	6	6	0
12/15 Philadelphia*5	35	7.9	11	1	2	15	7.5	12	0
12/22@ Cincinnati*3	8	2.7	11	0	3	54	18	35t	1
12/29 Detroit*2	31	15.5	23	1	2	54	27	50t	1
TotalsGP/GS: 16/645	469	10.4	79t	4	12	158	13.2	50t	3
	F	RECEIVING					RUSHING		
2014Ninnesota	F Yards	RECEIVING Avg.	Long	TD	Att.	Yards	RUSHING Avg.	Long	TD
2014No. 9/7@ St. Louis*			Long 13	TD O	Att. 3	Yards 102		Long 67t	TD 1
	Yards	Avg.					Avg.		
9/7 @ St. Louis*	Yards 26	Avg. 8.7	13	0	3	102	Avg. 34	67t	1
9/7 @ St. Louis*	Yards 26 56	Avg. 8.7 14	13 26	0 0	3 0	102 0	Avg. 34 0	67t 0	1 0
9/7 @ St. Louis*	Yards 26 56 61	Avg. 8.7 14 15.3	13 26 28	0 0 0	3 0 1	102 0 -7	Avg. 34 0 -7	67t 0 -7	1 0 0
9/7 @ St. Louis* 3 9/14 New England* 4 9/21 @ New Orleans 4 9/28 Atlanta* 2	Yards 26 56 61 38	Avg. 8.7 14 15.3 19	13 26 28 22	0 0 0 0	3 0 1 0	102 0 -7 0	Avg. 34 0 -7 0	67t 0 -7 0	1 0 0 0
9/7 @ St. Louis*	Yards 26 56 61 38 8	Avg. 8.7 14 15.3 19 4	13 26 28 22 6	0 0 0 0	3 0 1 0 0	102 0 -7 0	Avg. 34 0 -7 0	67t 0 -7 0	1 0 0 0
9/7 @ St. Louis*	Yards 26 56 61 38 8 15	Avg. 8.7 14 15.3 19 4 7.5	13 26 28 22 6 9	0 0 0 0 0	3 0 1 0 0 1	102 0 -7 0 0 2	Avg. 34 0 -7 0 0 2	67t 0 -7 0 0 2	1 0 0 0 0
9/7 @ St. Louis* 3 9/14 New England* 4 9/21 @ New Orleans 4 9/28 Atlanta* 2 10/2 @ Green Bay* 2 10/12 Detroit* 2 10/19 @ Buffalo 2	Yards 26 56 61 38 8 15 9	Avg. 8.7 14 15.3 19 4 7.5 4.5	13 26 28 22 6 9 5	0 0 0 0 0 1	3 0 1 0 0 1 1	102 0 -7 0 2 3	Avg. 34 0 -7 0 0 2 3	67t 0 -7 0 2 3	1 0 0 0 0 0
9/7 @ St. Louis*	Yards 26 56 61 38 8 15 9 86	Avg. 8.7 14 15.3 19 4 7.5 4.5 14.3	13 26 28 22 6 9 5 28	0 0 0 0 0 1	3 0 1 0 1 1 1 1	102 0 -7 0 2 3 10	Avg. 34 0 -7 0 0 2 3 10	67t 0 -7 0 2 3 10	1 0 0 0 0 0 0
9/7 @ St. Louis*	Yards 26 61 38 8 15 9 86 9	Avg. 8.7 14 15.3 19 4 7.5 4.5 14.3 9	13 26 28 22 6 9 5 28 9	0 0 0 0 1 0	3 0 1 0 1 1 1 1 0	102 0 -7 0 2 3 10 0	Avg. 34 0 -7 0 0 2 3 10 0	67t 0 -7 0 2 3 10 0	1 0 0 0 0 0 0 0
9/7 @ St. Louis*	Yards 26 61 38 8 15 9 86 9 24	Avg. 8.7 14 15.3 19 4 7.5 4.5 14.3 9 12	13 26 28 22 6 9 5 28 9 17	0 0 0 0 1 0 0 0	3 0 1 0 1 1 1 1 0	102 0 -7 0 2 3 10 0 3	Avg. 34 0 -7 0 2 3 10 0 3	67t 0 -7 0 2 3 10 0 3	1 0 0 0 0 0 0 0 0 0
9/7 @ St. Louis*	Yards 26 56 61 38 8 15 9 86 9 24 18	Avg. 8.7 14 15.3 19 4 7.5 4.5 14.3 9 12 9	13 26 28 22 6 9 5 28 9 17 10	0 0 0 0 1 0 0 0 0 0	3 0 1 0 1 1 1 1 0 1 0	102 0 -7 0 2 3 10 0 3 0 3	Avg. 34 0 -7 0 0 2 3 10 0 3 0 3 0	67t 0 -7 0 2 3 10 0 3 0 3 0	1 0 0 0 0 0 0 0 0 0 0
9/7 @ St. Louis*	Yards 26 56 61 38 8 5 9 86 9 24 18 0	Avg. 8.7 14 15.3 19 4 7.5 4.5 14.3 9 12 9 0	13 26 28 22 6 9 5 28 9 17 10 0	0 0 0 0 1 0 0 0 0 0 0 0	3 0 1 0 1 1 1 0 1 0 0	102 0 -7 0 2 3 10 0 3 0 0 0	Avg. 34 0 -7 0 2 3 10 0 3 0 0	67t 0 -7 0 2 3 10 0 3 0 0 3 0 0	1 0 0 0 0 0 0 0 0 0 0 0 0
9/7 @ St. Louis* 3 9/14 New England* 4 9/21 @ New Orleans 4 9/28 Atlanta* 2 10/2 @ Green Bay* 2 10/12 Detroit* 2 10/19 @ Buffalo 2 10/26 @ Tampa Bay* 6 11/2 Washington* 1 11/16 @ Chicago 2 11/23 Green Bay 2 11/20 Carolina 0 12/7 New York Jets 0	Yards 26 56 61 38 8 8 5 9 86 9 24 18 0 0	Avg. 8.7 14 15.3 19 4 7.5 4.5 14.3 9 12 9 0 0 0	13 26 28 22 6 9 5 28 9 17 10 0 0	0 0 0 0 0 1 0 0 0 0 0 0 0 0	3 0 1 0 1 1 1 1 0 0 1 0 0	102 0 -7 0 2 3 10 0 3 0 0 5 6	Avg. 34 0 -7 0 2 3 10 0 3 0 0 3 0 0 6	67t 0 -7 0 2 3 10 0 3 0 0 0 6	1 0 0 0 0 0 0 0 0 0 0 0 0 0 0 0 0
9/7 @ St. Louis*	Yards 26 56 61 38 85 9 86 9 24 24 18 0 0 24	Avg. 8.7 14 15.3 19 4 7.5 4.5 14.3 9 12 9 0 0 0 8	13 26 28 22 6 9 5 28 9 17 10 0 0 9 9	0 0 0 0 0 1 0 0 0 0 0 0 0 0 0 0 0	3 0 1 0 1 1 1 0 1 0 1 0 1 0	102 0 -7 0 2 3 10 0 3 0 0 0 0 6 0	Avg. 34 0 -7 0 2 3 10 0 3 0 0 0 6 0	67t 0 -7 0 2 3 10 0 3 0 0 0 6 0	1 0 0 0 0 0 0 0 0 0 0 0 0 0 0 0 0 0 0 0

HISTORY

COACHES

KICKOFF

RECORDS

PLAYOFF RECORDS

KICKUFF RETURNS				
2013NINNESOTANo	Yards	Avg.	Lg	TD
9/8 @ Detroit	54	27.0	30	0
9/15 @ Chicago	149	49.7	105t	1
9/22 Cleveland 2	59	29.5	30	0
9/29 Pittsburgh 5	144	28.8	42	0
10/13 Carolina 0	0	0.0	0	0
10/21 @ NY Giants1	69	69.0	69	0
10/27 Green Bay 5	228	45.6	109t	1
11/3 @ Dallas 4	105	26.3	45	0
11/7 Washington 2	37	18.5	23	0
11/17 @ Seattle 4	117	29.3	35	0
11/24 @ Green Bay 4	126	31.5	57	0
12/1 Chicago 0	0	0.0	0	0
12/8 @ Baltimore 4	111	27.8	42	0
12/15 Philadelphia 0	0	0.0	0	0
12/22 @ Cincinnati 4	143	35.8	48	0
12/29 Detroit	51	17.0	23	0
Totals43	1,393	32.4	109t	2

THE CORDARRELLE DEAL

In his rookie campaign, Cordarrelle Patterson notched the longest KO return in NFL history, set the Vikings record for KO return avg. in a season and scored a TD in S consecutive games to end the 2013 season.

LONGEST KO RETURNS IN VIKINGS HISTORY Player, game	YARDS
Cordarrelle Patterson, vs. Green Bay, 10/27/13 Cordarrelle Patterson, at Chicago, 9/15/13	109t
Percy Harvin, at Detroit, 9/30/12	

LUNUEST FLATS IN NEL HISTORT	
PLAYER, GAME	YARDS
Cordarrelle Patterson, Minn vs. GB, 10/27/13	109t KOR
Antonio Cromartie, SD at Minn, 11/4/07	109t Missed FG Ret.
5 others tied at	108t

VIKINGS KO RETURN AVERAGE IN A SEASON

PLAYER, SEASON	AVG
Cordarrelle Patterson, 2013	
Aundrae Allison, 2007	

NFL KO RETURN AVERAGE IN A SEASON SINCE 1970 MERGER

PLAYER, SEASON	AVG
lim Duncan. Baltimore. 1970	
Ron Brown, LA Rams, 1985	32.8
Cecil Turner, Chicago, 1970	
Cordarrelle Patterson, 2013	

KICKOFF RETURNS

2014No	Yards	Avg.	Lg
9/7 @ St. Louis	48	24.0	29
9/14 New England 1	23	23.0	23
9/21 @ New Orleans 4	120	30.0	43
9/28 Atlanta 2	86	43.0	49
10/2 @ Green Bay 3	59	19.7	27
10/12 Detroit1	15	15.0	15
10/19 @ Buffalo	40	13.3	24
10/26 @ Tampa Bay 3	79	26.3	31
11/2 Washington 3	70	23.3	32
11/16 @ Chicago1	21	21.0	21
11/23 Green Bay 2	75	37.5	42
11/30 Carolina 1	28	28.0	28
12/7 New York Jets 4	86	21.5	29
12/14 @ Detroit 2	74	37.0	51
12/21 @ Miami 2	47	23.5	29
12/28 Chicago 0	0	0.0	0
Totals 34	871	25.6	51

RUNNING DOWN A DREAM

Cordarrelle Patterson proved he is a threat to score any way at any time during his first 2 years in the NFL. He set an NFL record since the 1970 merger with 3 rushing TDs by a WR in 2013 and has tied the Vikings career record for rushing TDs by a WR with 4. In 2014, his opening day 67-yard rushing TD at St. Louis (9/7/14) was the longest by a WR in franchise history. A big-play threat during his opening 2 seasons, Patterson has etched his name throughout the Vikings record book and looks to build on his resume in 2015.

RUSHING TDs IN A SEASON BY WRs SINCE 1970 MERGER

PLAYER	TDs
Cordarrelle Patterson, 2013	3
Jerry Rice, 1994	2
Percy Harvin, 2011	
CAREER RUSHING TDs BY VIKINGS WRs	
PLAYER	TDs
PLAYER	
	4
Cordarrelle Patterson Percy Harvin	4
Cordarrelle Patterson	4

PLAYER, GAME	rus
Cordarrelle Patterson, @ St. Louis, 9/7/14	67t
Bob Grim, at NY Giants , 10/31/71	54
Cordarrelle Patterson, vs. Detroit, 12/29/13	50t



Cordarrelle Patterson visited Rice Lake Elementary in Maple Grove after receiving a letter from a 3rd grader inviting him to spend the day at her school. Patterson ate lunch with the youngsters and spent the afternoon taking questions and playing catch with the class.

TD



BRIAN PETERS #45

POSITION: LINEBACKER HEIGHT/WEIGHT: 6-3/235 DOB: 10-31-88 HOMETOWN: PICKERINGTON, OH

2014 GP/GS	Career GP/GS	Playoffs GP/GS
18/18-CFL	32/13-CFL	0/0

• Spent the 2013-14 seasons in the Canadian Football League with the Saskatchewan Roughriders.

• Won the 101st Grey Cup with the Roughriders following the 2013 season. Recorded 5 special teams tackles in the game.

• Played with the Iowa Barnstormers of the Arena Football League in 2012.

OFF THE FIELD Earned his degree in Learning and Organizational Change in 2011 from Northwestern...Went on to earn a master's of arts in sports marketing and public relations...Son of Jeff and Carla...Father, Jeff, wrestled collegiately at Miami (Ohio)...Worked with Special Olympics in high school...Awarded Riders Outstanding Community Service Award in 2014 for his service in the community including hospital visits and a blood drive, in addition to the Habitat for Humanity efforts.

PRO Signed with the Vikings on 2/23/15...2015 will be his 1st season in the NFL after having stints in the AFL and CFL from 2012-2014....2013 Grey Cup Champion with Saskatchewan Roughriders...Just the 5th player in CFL history, and 1st Rider, to lead team in tackles and ST tackles in the same season.

2014 Started all 18 games and 1 playoff game with Saskatchewan...Led the defense in tackles with 78 while adding 3 sacks, 2 INTs with 1 returned 15 yards for a TD vs. Calgary, 1 FF and team-high 20 special teams tackles...Just the 3rd player in CFL history, and 1st Roughrider, to register over 75 tackles COLLEGE: NORTHWESTERN ACQUIRED: FA '15 NFL SEASON: 1 VIKINGS SEASON: 1

and 20 special teams tackles in a season.

2013 Elevated from the practice squad to the active roster for the final 11 games of the regular season....appeared in 3 playoff games including a winning performance in the Crey Cup where he recorded 5 special teams tackles...7 total special teams tackles in the playoffs...2nd best on team with 16 special teams tackles on the season...2 defensive tackles with 1 TFL as a back-up linebacker.

2012 Played with the lowa Barnstormers of the AFL before joining the Saskatchewan practice squad.

COLLEGE Played 4 (2008-11) seasons at Northwestern while redshirting as a freshman (2007)...started 13 games his senior season...finished with 92 tackles, 5 interceptions, 1 sack and 2 force fumbles...named First team All-Big Ten as well as Academic All-Big Ten honoree...started 13 games his junior season...finished with team-high 107 tackles, 3 interceptions and 1 forced fumble...named to Second team All-Big Ten and to the Academic All-Big Ten team...finished his collegiate career as the school's all-time leading tackler (301)...also added 12 interceptions, 6 forced fumbles and 23 pass breakups over 52 games for the Wildcats.

PREP 2nd Team All-Ohio in 2006...Two-time 1st-Team All-District, All-County, All-Conference in 2005-06...127 tackles, 4 INTs during senior season...also played Tight End and Place-Kicker going 53-55 on PATs and 4-8 on FGs...finished career with 277 tackles and 18 INTs...2006 Division II State runnerup...also lettered in baseball and track...played basketball for 1 season...4 years on high honor roll.

PETERS' CFL TOTALS

		Tackles					Special
Year	GP/GS	Total	Sacks	INTs	TFL	FF/FR	Teams
2013 (SSK)	11/0	2	0.0	0	1.0	0/0	16
Playoffs	3/0	1	0.0	0	0	0/0	7
2014 (SSK)	18/18	78	3.0	2 (16)	0.0	1/0	20
Playoffs	1/1	5	0.0	0	0	0/0	7
Totals	29/18	80	3.0	2 (16)	1.0	1/0	36
Playoffs	4/1	6	0	0	0	0/0	7

GREY CUP VIKINGS

LB Brian Peters (left picture), along with CB Jalil Carter (middle picture), join Bud Grant (right picture) as Grey Cup winners during the stints in the Canadian Football League. Peters won the cup with the Roughriders in 2013, Carter with the Argonauts in 2012 and Grant a 4-time champion with the Winnipeg Blue Bombers in 1958, '59, '61, '62.







EXECUTIVES

COACHES

PLAYERS

PLAYOFF RECORDS

IISTORY





ADRIAN PETERSON #28

POSITION: RUNNING BACK HEIGHT/WEIGHT: 6-1/220 DOB: 3-21-85 HOMETOWN: PALESTINE, TX

2014 GP/GS	
1/1	

Playoffs GP/GS 4/4

• In 2012 became 3rd Vikings player to earn NFL MVP honors, joining Alan Page (1971) and Fran Tarkenton (1975).

Career GP/GS

104/97

 Became the 1st Vikings RB to lead the NFL in rushing in 2008, setting a then team record with 1,760 yards which he later broke with a 2,097-yard season, the 2nd most in NFL history, in 2012.

• Set NFL single-game rushing record with 296 yards vs. San Diego in 2007, the 8th game of his career.

OFF THE FIELD Has taken mission trips to Africa in the 2010 and 2011 offseasons, working with Starkey Hearing to provide hearing aids to disadvantaged children and adults, joining other NFL stars on the trips...Addressed crowd following game vs. Detroit (12/29/13) as part of the closing ceremonies at Mall of America Field following the final game at the stadium...Works with youth through his All Day Foundation, with the motto "Giving Back Every Day, All Day"...Has hosted Special Olympics of Minnesota Punt, Pass and Kick events at Winter Park... Comes from an athletic family as mother, Bonita Jackson, was a track and field star and father, Nelson Peterson, was a collegiate basketball player at Idaho State...His uncle, Ivory Lee Brown, was an NFL player and suited up for the Vikings in 1993...Majored in sociology...Active yearly around Holiday season through "Shop With A Viking" program...Sponsors an AAU girl's basketball team in Texas-the AD Elite team...Married to wife. Ashlev.

HONORS Named 2012 NFL MVP....Selected 2012 NFL Offensive Player of the Year...2008, 2009, 2012 Associated Press All-Pro 1st Team and 2nd-Team honoree in 2007 and 2013...2008 and 2012 Bert Bell Player of the Year Award winner by Maxwell Club...Named to 50 Greatest Vikings team as part of 50th season celebration in 2010...Named to Vikings All-Mall of America Field Team in 2013 in honoring the final season in the Dome...2008 FedEx Ground Player of the Year...2007, 2008, 2009, 2012 Pro Bowl starter, 2010 and 2013 Pro Bowl selection but not a starter...Pro Bowl MVP as a rookie...2007 Associated Press Offensive Rookie of the Year...2007 Diet Pepsi NFL Rookie of the Year...2007, 2008, 2010, 2012 and 2013 Vikings Offensive MVP as voted by teammates...2007 Pro Football Weekly All-Rookie Team...NFL Rookie of the Month in September 2007 and October 2007...NFC Offensive Player of the Week at Chicago (10/14/07), vs. San Diego (11/4/07), vs. Green Bay (11/9/08), vs. Detroit (9/26/09), vs. Arizona (10/9/11)...FedEx Ground Player of the Week at Chicago (10/14/07), vs. San Diego (11/4/07), vs. Arizona (10/9/11), vs. Arizona (10/21/12), vs. Pittsburgh (9/29/13), vs. Chicago (12/1/13).

PRO Notched 2nd-best single-season rushing mark in NFL history with 2,097 yards in 2012...Tied his own team record with 10 games over 100 yards...In 7 seasons with the Vikings he has posted 6 of the top 8 single-season rushing yardage marks in club history- #1, #2, #4, #5, #6 and #8t...Holds 9 of the 10 top single-game rushing marks in Vikings history. Holds Vikings career record with 86 rushing TDs...Posted 10+ rushing TDs in his first 7 NFL seasons, joining only LaDainian Tomlinson as the only players who have achieved the feat in NFL history...Holds Vikings career rushing yardage record... Ranks 1st in team history for career 100-yard rushing games with 42, passing Robert Smith's 29...Set Vikings record with 18 rushing TDs in 2009 and ranks 2nd in team history for total TDs

COLLEGE: OKLAHOMA ACQUIRED: D 1(#7) '07 NFL SEASON: 9 VIKINGS SEASON: 9

record with 18 career runs of 50+ yards...Holds the **Pro Bowl** record for career rushing TDs with 4...Became the 1st Viking to lead the NFL in rushing in 2008...Tabbed by the Maxwell Club as the **Bert Bell Award** winner as the Player of the Year in 2008 and 2012...Re-wrote the Vikings rookie record book with one of the biggest debut seasons in NFL history en route to the NFL **Offensive Rookie of the Year** and **Diet Pepsi NFL Rookie of the Year** awards...Set NFL single-game rushing mark with 296 yards vs. San Diego (11/4/07)...Came to the Vikings as the 10th RB selected by the team in the 1st round...The only Vikings RBs selected as high or higher were Tommy Mason (#1, 1961), Clinton Jones (#2, 1967) and Darrin Nelson (#7, 1982).

2014 Appeared in 1 game during the season due to being placed on the Commissioner's Exempt List along with a suspension...Started at St. Louis (9/7) and rushed for 75 yards on 21 carries and caught 2 passes for 18 yards.

2013 Earned 2nd-Team Associated Press All-Pro honors, his 5th time being 1st or 2nd-team in his 7-year career...Selected to Pro Bowl but did not play due to injury...Ran for 1,000+ yards for 6th time in his 7 seasons...Notched 7th straight season with 10+ rushing TDs...Set career-high with 35 carries vs. Chicago (12/1) and season-high 211 yards rushing, his 5th career game with 200+...Surpassed 10,000 career rushing yards vs. Chicago (12/1)...Had 146 vards at Green Bay (11/24) and notched a rushing TD...Rushed for 140 yards at Dallas (11/3)...Ran for 2 TDs vs. Washington (11/7)...Notched a pair of rushing TDs and ran for 140 yards in International Series game vs. Pittsburgh (9/29) in London, scoring on runs of 60 and 7 yards...Ran for 100 yards at Chicago (9/15)...Took the 1st offensive play of the season for the Vikings for a 78-yard TD run at Detroit (9/8), matching Robert Smith's team record for longest opening-day run and setting an NFL record for the longest TD run on a player's first carry in a season since the 1970 merger...Tied career-high with 3 TDs in opener at Detroit, scoring 2 rushing TDs and 1 receiving score.

2012 Earned NFL MVP, Offensive Player of the Year and 1st-Team Associated Press All-Pro honors following offseason knee surgery...Became only the 3rd Vikings player to take home NFL MVP, joining Alan Page in 1971 and Fran Tarkenton in 1975...Ran for 2,097 yards, the 2nd-best mark in NFL history behind Eric Dickerson's 2,105...Tied his own team record with 10 games of 100+ yards on the season and 2 games of 200+ on the season...Matched NFL record held by Earl Campbell in 1980 with 7 games with 150+ yards...Tied NFL record with 7 runs of 50+ yards on the season, matching Barry Sanders in 1997... Broke Vikings career rushing yardage record in season opener vs. Jacksonville (9/9)...Set NFL record for rushing yards in a month when he amassed 861 yards during December...Posted career-long 82-yard TD run in a pair of games, at Green Bay (12/2) and at St. Louis (12/16).

2011 Ran for 970 yards in 12 games during the season, falling just 66 yards shy of the Vikings career rushing yards record... Broke the Vikings career rushing TDs record vs. Tampa Bay (9/18) with his 53rd career score on a 1-yard run in the 1st quarter...Missed 3 games following ankle injury suffered vs. Oakland (11/20)...Had season cut short by knee injury at Washington (12/24), going on injured reserve before the season finale...Ended season with 12 rushing TDs, giving him 64 for his career...Ranked 3rd in NFL with 12 rushing TDs...Broke the 100-yard mark 3 times during the season, moving his career total to 22...Tied Vikings record and career-best with 3 rushing TDs vs. Arizona (10/9) in the 1st win of the season...Named NFC Offensive Player of the Week and FedEx Ground Player of the Week vs. Arizona...Posted season-best 175 yards on the ground vs. Green Bay (10/23).

2010 Earned 4th trip to **Pro Bowl**...Rushed for 1,298 yards, the 6th-best total in team history...Tied for Vikings career rushing TDs record with 52, matching total of Chuck Foreman and Bill Brown...Tied for the 5th-best mark in Vikings history with 12 rushing TDs...Notched career-long rush with 80-yard TD burst vs. Detroit (9/26)...Moved into 3rd place in team history for career rushing yards with 5,782...Had 5 games with 100+ yards rushing, giving him 24 games over the 100-yard mark for his career...Notched his 4th career 3-rushing TD game vs. Buffalo (12/5)...Had a streak of 350 offensive touches without a fumble (11/29/09-12/28/10), the 2nd-longest streak in Vikings history.

2009 Earned 1st-Team Associated Press **AII-Pro** and selected to the **Pro Bowl**...Set Vikings record with 18 rushing TDs and led all NFL non-kickers in scoring...Posted the 4th-highest single-season rushing total in team history...Teamed with Sidney Rice to form the NFC's top rushing-receiving tandem with a combined 2,695 yards (1,383 rushing/1,312 receiving)... Moved into 12 for 37 di team history with 40 career rushing TDs...Moved into 2 nd in team history with 19 career 100-yard rushing games...Ranked 2nd in the NFC in rushing yards...Had career-best 43 receptions for 436 yards...Ran for 3 TDs to set a team playoff record and tied a team playoff record with 3 total TDs with his performance at New Orleans (1/24/10) in NFC Championship game...His 122 rushing yards at New Orleans are the 3rd-most in a playoff game in Vikings history...Set a Vikings opening-day record with 180 yards rushing at Cleveland (9/13).

2008 Led NFL in rushing and set a then-Vikings single-season record with 1,760 yards, becoming the 1st Vikings RB to lead the League in rushing yards...Recognized by Maxwell Club with the Bert Bell Player of the Year award, 1st-Team Associated Press All-Pro honoree, Pro Bowl starter and voted by teammates as Vikings Offensive MVP...Tied for 2nd in Associated Press voting for Offensive Player of the Year and finished 4th in AP polling for NFL MVP...Set Vikings record with 10 games over the 100-yard mark...Set team record for rushing attempts with 363, breaking the old record held by Chester Taylor in 2006 by 60 carries...Set then-Vikings record for yards rushing per game at 110.0...Ran for 192 yards vs. Green Bay (11/9)...Named the NFC Offensive Player of the Week for his performance vs. Green Bay (11/9) along with FedEx Ground Player of the Week Earned FedEx Ground Player of the Week honors for games vs. Houston (11/2) and at Arizona (12/14).

2007 Burst onto the NFL scene with a record-breaking rookie season...Earned **Offensive Rookie of the Year** honors from Associated Press and Diet Pepsi **Rookie of the Year**...Named a starter in the **Pro Bowl** and earned MVP of the game...Led the NFC with 1,341 rushing yards, ranked 2nd in the NFL and had the 5th-best single season in Vikings history, 2nd-best at the time...Set an NFL single-game record with 296 rushing yards vs. San Diego (11/4), breaking the old record of 295 by Jamal Lewis...Set the #1 and #2 single-game rushing totals in

CARRYING THE LOAD

Adrian Peterson's 98 yards per game and his yards per carry ranks among all-time leaders with a minimum of 1,000 attempts.

NFL CAREER YARDS PER GAME RUSHING (MIN. 100 GAMES)

PLAYER, GAMES	YDS/GM
Jim Brown, 118	
Barry Sanders, 153	
Adrian Peterson, 104	
Eric Dickerson, 146	

AVG
/6,856 yds5.49
312 yds5.22
/15,269 yds 4.99
att/10,190 yds 4.96

Vikings history with the 296 vs. San Diego and 224 at Chicago (10/14)...Teamed with Chester Taylor to set a Vikings record for combined rushing yards with 2,185...The Vikings set a team rushing record with 2,634 yards and helped team rank #1 in the NFL in rushing offense...Led the NFL in rushing yards per game with 95.8...Set then-Vikings record with an average of 5.6 yards per carry...Set then-Vikings record with 4 rushes of 50+ yards during the season and tied a Vikings record with 7 plays of 50+ yards (4 runs, 1 reception, 2 kickoff returns).

COLLEGE A 3-time All-Big 12 1st-Team honoree...2004 Heisman Trophy runner-up...2004 AP 1st-Team All-America, the 1st OU true freshman to earn the honor and the 1st true freshman on the team since 1996 (Dre Bly)...Played 31 games over 3 seasons...Set the school record with 1,925 yards as a freshman in 2004, breaking Billy Sims' record of 1,896 in 1978... Broke Ron Dayne's NCAA freshman rushing record...Ranks 3rd in OU history with 4,045 yards and 4th with 41 rushing TDs... The only OU RBs with more career yards are Billy Sims and Joe Washington...Broke the 100-yard mark 22 times in 31 games.

PREP Was the consensus national player of the year as a senior at Palestine (TX) High...Broke the 2,000-yard mark as a junior and senior...Competed in basketball and track.

PETERSON POWERS ON

Adrian Peterson continues to move up the NFL's all-time rushing yardage list and passing players he admired and watched as a youngster entering the 2015 season ranked 28th all-time.

NFL ALL-TIME LEADING RUSHERS (*-active in 2014)

RB, SEASONS	YARDS
1) Emmitt Smith, 1990-2004 (15)	
2) Walter Payton, 1975-87 (13)	16,726
3) Barry Sanders, 1989-98 (10)	15,269
4) Curtis Martin, 1995-2005 (11)	14,101
5) LaDainian Tomlinson, 2001-11 (11)	13,684
6) Jerome Bettis, 1993-2005 (13)	13,662
7) Eric Dickerson, 1983-93 (11)	
8) Tony Dorsett, 1977-88 (12)	12,739
9) Jim Brown, 1957-65 (9)	
10) Marshall Faulk, 1994-2005 (12)	
11) Edgerrin James, 1999-2009 (11)	
12) Marcus Allen, 1982-97 (16)	
13) Franco Harris, 1972-84 (13)	
14) Thurman Thomas, 1988-2000 (13)	
15) Fred Taylor, 1998-2010 (13)	
16) Steven Jackson, 2004-14* (11)	
17) John Riggins, 1971-85 (14)	
18) Corey Dillon, 1997-2006 (10)	
19) O.J. Simpson, 1969-79 (11)	
20) Frank Gore, 2005-14* (10)	
21) Warrick Dunn, 1997-2008 (12)	
22) Ricky Watters, 1992-2001 (10)	
23) Jamal Lewis, 2000-09 (9)	
24) Thomas Jones, 2000-11 (12)	
25) Tiki Barber, 1997-2006 (10)	
26) Eddie George, 1996-2004 (9)	
27) Ottis Anderson, 1979-1992 (14)	
28) Adrian Peterson, 2007-14* (8)	
29) Ricky Williams, 1999-2011 (11)	
30) Clinton Portis, 2002-2010 (9)	

COACHES

PLAYERS

PLAYOFF RECORDS

PETERSON'S NFL TOTALS

	RUSHING				
Year GP/GS	No.	Yds.	Avg.	Lg	
2007 (Min)14/9	238	1,341	5.6	73t	
2008 (Min) 16/15	363	1,760	4.8	67t	
Playoffs 1/1	20	83	4.2	40t	
2009 (Min) 16/15	314	1,383	4.4	64t	
Playoffs2/2	51	185	3.6	27	
2010 (Min) 15/15	283	1,298	4.6	80t	
2011 (Min) 12/12	208	970	4.7	54	
2012 (Min) 16/16	348	2,097	6.0	82t	
Playoffs1/1	22	99	4.5	18	
2013 (Min)14/14	279	1,266	4.5	78t	
2014 (Min)1/1	21	75	3.6	17	
Total 104/97	2,054	10,190	5.0	82t	
Playoffs4/4	<i>93</i>	367	3.9	40t	

	KICKOFF RETURNS			
YearNo.	Yds.	Avg.	Lg	TD
2007 (Minn) 16	412	25.8	53	0
2008 (Minn)1	16	16.0	16	0
Playoffs1	20	20.0	20	0
Total 17	428	25.2	53	0
Playoffs 1	20	20.0	20	0

SINGLE-GAME CAREER HIGHS

Rushing Attempts35vs. Chicago, 12/1/13			
Rushing Yards296 vs. San Diego, 11/4/07			
Long Rush 82t @ GB, 12/2/12; @ St.L , 12/16/12			
Rushing TDs3			
Receptions6@ Ari., 12/6/09; vs. Cle., 9/22/13			
Receiving Yards73@ Carolina, 12/20/09			
Receiving TD 1 vs. Atl., 9/9/07; vs. Ari., 11/7/10			
Long Reception63@ Carolina, 12/20/09			
Kickoff Returns			
Kickoff Return Yds 128 @ Chicago, 10/14/07			
Long Kickoff Return53 @ Chicago, 10/14/07			

	RECEIVING					
TD	No.	Yds.	Avg.	Lg	TD	
12	19	268	14.1	60t	1	
10	21	125	6.0	16	0	
2	0	0	0.0	0	0	
18	43	436	10.1	63	0	
3	3	33	11.0	19	0	
12	36	341	9.5	34	1	
12	18	139	7.7	22	1	
12	40	217	5.4	20	1	
0	1	8	8.0	8	0	
10	29	171	5.9	22	1	
0	2	18	9.0	9	0	
86	208	1,715	8.2	63	5	
5	4	41	10.3	<i>19</i>	0	

BIG PLAY POTENTIAL

Adrian Peterson has showcased his ability to change games by running the ball, catching passes and fielding returns.

PETERSON'S LONGEST PLAYS (8	5 Int'l Series)
OPPONENT	PLAY
@ St. Louis, 12/16/12	82t rush
@ Green Bay, 12/2/12	82t rush
vs. Detroit, 9/26/10	80t rush
@ Detroit, 9/8/13	78t rush
@ Seattle, 11/4/12	
at Chicago, 10/14/07	73t rush
vs. NY Giants, 12/28/08	67t rush
at Chicago,10/14/07	67t rush
vs. Tampa Bay, 10/25/12	64t rush
at Cleveland, 9/13/09	64t rush
vs. San Diego, 11/4/07	64t rush
at Carolina, 12/20/09	63 reception
vs. Detroit, 11/11/12	61t rush
vs. Atlanta, 9/9/07	60t reception
vs. Pittsburgh, 9/29/13 &	60t rush
vs. Chicago, 11/30/08	59 rush
vs. Baltimore, 10/18/09	
vs. Green Bay, 9/30/07	55 rush
at Chicago, 10/19/08	54t rush
vs. Green Bay, 10/23/11	
at Chicago, 10/14/07	
@ St. Louis, 12/16/12	52 rush
@ Dallas, 11/1/13	
vs. Chicago, 12/9/12	
vs. Green Bay, 9/30/07	51 kickoff return



PETERSON'S 100+ RUSHING DAYS (42 Re	g Season, 1 Playoff)
GAME (+-starts; *-playoffs; &-Int'l Serie	
vs. Atlanta, 9/9/07	
@ Kansas City, 9/23/07+	
vs. Green Bay, 9/30/07	
@ Chicago, 10/14/07+	
vs. San Diego, 11/4/07+	
vs. Detroit, 12/2/07+	
@ Green Bay, 9/8/08+	
vs. Indianapolis, 9/14/08+	
vs. Detroit, 10/12/08+	
@ Chicago, 10/19/08+	
vs. Houston, 11/2/08+	
vs. Green Bay, 11/9/08+	
vs. Chicago, 11/30/08+	
@ Detroit, 12/7/08+	
@ Arizona, 12/14/08+	
vs. NY Giants, 12/28/08+	
@ Cleveland, 9/13/09+	
vs. Baltimore, 10/18/09+	
vs. Detroit, 11/15/09+	
@ New Orleans, 1/24/10*+	
vs. Miami, 9/19/10+	
vs. Detroit, 9/26/10+	
@ Green Bay, 10/24/10+	
vs. Buffalo, 12/5/10+	16-107-3
@ Philadelphia, 12/28/10+	22-118-1
vs. Tampa Bay, 9/18/11+	25-120-2
vs. Arizona, 10/9/11+	
vs. Green Bay, 10/23/11+	
@ Detroit, 9/30/12+	
vs. Arizona, 10/21/12+	
vs. Tampa Bay, 10/25/12+	
@ Seattle, 11/4/12+	
vs. Detroit, 11/11/12+	
@ Chicago, 11/25/12+	
@ Green Bay, 12/2/12+	
vs. Chicago, 12/9/12+	
@ St. Louis, 12/16/12+	
vs. Green Bay, 12/30/12+	
@ Chicago, 9/15/13+	
vs. Pittsburgh, 9/29/13+ &	
@ Dallas, 11/3/13+	
@ Green Bay, 11/24/13+	
vs. Chicago, 12/1/13+	35-211-0

PLOWING UP THE RECORD BOOK

Adrian Peterson has joined rare company in his 9 NFL seasons. He broke the 10,000-yard rushing mark in only 101 games, the 3rd-fastest in NFL history and his 86 rushing TDs already ranks tied for 14th in NFL history.

NFL CAREER RUSHING TDs

Player, Years TDs	
1) Emmitt Smith, 1990-04164	
2) LaDainian Tomlinson, 2001-11145	
3) Marcus Allen, 1982-97 123	
4) Walter Payton, 1975-87110	
5) Jim Brown, 1957-65	
6) John Riggins, 1971-85104	
7t) Shaun Alexander, 2000-08100	
7t) Marshall Faulk, 1994-05100	
9) Barry Sanders, 1989-9899	
10t) Jerome Bettis, 1993-05	
10t) Franco Harris, 1972-84	
12t) Eric Dickerson, 1983-93 90	
12t) Curtis Martin, 1995-05 90	
14t) Adrian Peterson, 2007-present	
14t) Priest Holmes, 1997-07	
16) Jim Taylor, 1958-6783	
17) Corey Dillon, 1997-0682	
18) Ottis Anderson, 1979-92	
19) Edgerrin James, 1999-09 80	
20) Ricky Watters, 1992-01	

PETERSON'S TOUCHDOWNS
Game (*playoffs, &International Series in London) Play
vs. Atlanta, 9/9/0760 pass from T. Jackson
@ Kansas City, 9/23/0711 run
@ Chicago, 10/14/07 67 run, 73 run, 35 run
@ Dallas, 10/21/0720 run
vs. San Diego, 11/4/071 run, 64 run, 46 run
vs. Detroit, 12/2/0716 run, 13 run
vs. Chicago, 12/17/071 run, 8 run
@ Green Bay, 9/8/083 run
@ Tennessee, 9/28/0828 run, 3 run
@ Chicago, 10/19/08 1 run, 54 run
vs. Houston, 11/2/081 run
vs. Green Bay, 11/9/0829 run
@ Jacksonville, 11/23/0816 run
vs. Chicago, 11/30/081 run
vs. NY Giants, 12/30/08
vs. Philadelphia, 1/4/09*40 run, 3 run @ Cleveland, 9/13/091 run, 1 run, 1 run, 64 run
@ Detroit, 9/20/0927 run vs. Green Bay, 10/5/091 run
@ St. Louis, 10/11/09
@ Pittsburgh, 10/25/09
@ Green Bay, 11/1/091 run
vs. Detroit, 11/15/0922 run, 1 run
vs. Chicago, 11/29/09
vs. Cincinnati, 12/13/091 run, 3 run
@ Carolina, 12/20/09
@ Chicago, 12/28/091 run, 1 run
vs. NY Giants, 1/3/101 run
@ New Orleans, 1/24/10*19 run, 1 run, 2 run
vs. Miami, 9/19/101 run
vs. Detroit 9/26/106 run, 80 run
vs. Dallas, 10/17/101 run
@ Green Bay, 10/24/101 run
@ New England, 10/31/101 run
vs. Arizona, 11/7/1012 pass from B. Favre, 4 run
@ Washington, 11/28/105 run
vs. Buffalo, 12/5/102 run, 3 run, 43 run
@ Philadelphia, 12/28/101 run
vs. Tampa Bay, 9/18/11 1 run, 9 run vs. Detroit, 9/25/11
vs. Arizona, 10/9/11
@ Chicago, 10/16/11
vs. Green Bay, 10/23/111 run
@ Carolina, 10/30/11 19 pass from C. Ponder, 9 run
@ Green Bay, 11/14/11
vs. Oakland, 11/20/11
@ Washington, 12/24/111 run
vs. Jacksonville, 9/9/12
vs. Arizona, 10/21/1213 run
vs. Tampa Bay, 10/25/1264 run
@ Seattle, 11/4/12 1 run, 4 run
vs. Detroit, 11/11/1261 run
@ Green Bay, 12/2/1282 run
vs. Chicago, 12/9/121 run, 1 run
@ St. Louis, 12/16/12
vs. Green Bay, 12/30/12
@ Detroit, 9/8/13
vs. Cleveland, 9/22/13 2 run vs. Pittsburgh, 9/29/13660 run, 7 run
vs. Pittsburgh, 9/29/138
@ Dallas, 11/3/1311 run
vs. Washington, 11/7/13
@ Green Bay, 11/24/131 run
Total
, , , , , , , , , , , , , , , ,

KICKOFF

RECORDS

PLAYOFF RECORDS

		RUSHING				
2007Att.	Yards	Avg.	Long	TD	No.	Yards
9/9 Atlanta19	103	5.4	15	0	1	60
9/16 @ Detroit*20	66	3.3	11	0	4	52
9/23 @ Kansas City* 25	102	4.1	16	1	3	48
9/30 Green Bay12	112	9.3	55	0	1	6
10/14@ Chicago*20	224	11.2	73t	3	1	9
0/21 @ Dallas 12	63	5.3	20t	1	1	12
0/28 Philadelphia*20	70	3.5	17	0	0	C
1/4 San Diego* 30	296	9.9	64t	3	1	19
1/11 @ Green Bay*11	45	4.1	12	0	3	14
1/18 Oakland	INACTIVE					
1/25 @ NY Giants	INACTIVE					
12/2 Detroit*15	116	7.7	28	2	1	10
2/9 @ San Francisco 14	3	0.2	4	0	0	C
2/17 Chicago*20	78	3.9	28	2	1	17
2/23 Washington*9	27	3.0	18	0	2	21
2/30 @ Denver	36	3.3	8	0	0	C
Totals GP/GS: 14/9 238	1.341	5.6	73t	12	19	268

	MCTIVE							
12/2Detroit*15	116	7.7	28	2	1	10	10.0	10
12/9 @ San Francisco 14	3	0.2	4	0	0	0	0.0	0
12/17 Chicago*20	78	3.9	28	2	1	17	17.0	17
12/23 Washington*9	27	3.0	18	0	2	21	10.5	14
12/30 @ Denver11	36	3.3	8	0	0	0	0.0	0
Totals GP/GS: 14/9 238	1,341	5.6	73t	12	19	268	14.1	60t
2008Att.	Yards	Avg.	Long	TD	No.	Yards	Avg.	Long
9/8@ Green Bay*19	103	5.4	34	1	1	11	11.0	11
9/14 Indianapolis*	160	5.5	29	0	4	20	5.0	13
9/21 Carolina* 17	77	4.5	14	0	0	0	0.0	0
9/28 @ Tennessee*	80	4.4	28t	2	4	21	5.3	8
10/6 @ New Orleans* 21	32	1.5	7	0	1	9	9.0	9
10/12 Detroit*	111	4.4	13	0	1	-5	-5.0	-5
10/19 @ Chicago* 22	121	5.5	54t	2	1	9	9.0	9
11/2 Houston*	139	5.6	40	1	0	0	0.0	0
11/9 Green Bay* 30	192	6.4	29t	1	3	33	11.0	16
11/16 @ Tampa Bay* 19	85	4.5	22	0	1	3	3.0	З
11/23 @ Jacksonville 17	80	4.7	21	1	0	0	0.0	0
11/30 Chicago*	131	4.7	59	1	2	-1	-0.5	1
12/7 @ Detroit* 22	105	4.8	25	0	1	15	15.0	15
12/14 @ Arizona* 28	165	5.9	32	0	0	0	0.0	0
12/21 Atlanta*22	76	3.5	17	0	2	16	8.0	11
12/30 NY Giants*12	103	4.9	67t	1	0	0	0.0	0
Totals GP/GS: 16/15	1,760	4.8	67t	10	21	125	6.0	16
PLAYOFFS								
1/4/09 Philadelphia20	83	4.2	40t	2	0	0	0.0	0
2009Att.	Yards	Avg.	Long	TD	No.	Yards	Avg.	Long
	400			-		40	40.0	40

TENTOTT 2										
1/4/09 Philadelphia20	83	4.2	40t	2	0	0	0.0	0	0	
2009Att.	Yards	Avg.	Long	TD	No.	Yards	Avg.	Long	TD	
9/13@ Cleveland*25	180	7.2	64t	3	1	18	18.0	18	0	
9/20 @ Detroit* 15	92	6.1	27t	1	4	24	6.0	11	0	
9/27 San Francisco* 19	85	4.5	35	0	2	14	7.0	9	0	
10/5 Green Bay*25	55	2.2	12	1	1	0	0.0	0	0	
10/11 @ St. Louis* 14	63	4.5	15	2	2	6	3.0	9	0	
10/18Baltimore*22	143	6.5	58	0	4	23	5.8	10	0	
10/25 @ Pittsburgh	69	3.8	19	1	4	60	15.0	29	0	
11/1 @ Green Bay*25	97	3.9	33	1	1	44	44.0	44	0	
11/15	133	7.4	43	2	2	10	5.0	11	0	
11/22 Seattle*24	82	3.4	16	0	4	16	4.0	11	0	
11/29 Chicago*25	85	3.4	15	1	2	18	9.0	14	0	
12/6 @ Arizona* 13	19	1.5	11	0	6	46	7.7	21	0	
12/13 Cincinnati*26	97	3.7	15	2	3	40	13.3	28	0	
12/20 @ Carolina* 12	35	2.9	10	1	3	73	24.3	63	0	
12/28 @ Chicago*24	94	3.9	10	2	3	43	14.3	16	0	
1/3/10 NY Giants*9	54	6.0	23	1	1	1	1.0	1	0	
Totals GP/GS: 16/15	1,383	4.4	64t	18	43	436	10.1	63	0	
PLAYOFFS										
1/17/10 Dallas*	63	2.4	11	0	1	19	19.0	19	0	
1/24/10@ New Orleans* 25	122	4.9	27	3	2	14	7.0	11	0	
Totals GP/GS: 2/251	185	3.6	27	з	3	33	11.0	19	0	

KICKOFF

RECEIVING

Long

60t

24

35

6 0

9 0

12

0 0

19

11

TD

1

0

0

0

0

0

0

0

0

0

0

1

TD

0

0

0

0

0

0

0

0

0

0

0

0

0

0

0

0

0

Avg.

60.0

13.0

16.0

6.0

9.0

12.0

0.0

19.0

4.7

PLAYERS

RECORDS

2010Att.	Yards	RUSHING Avg.	Long	TD	No.	Yards	RECEI Avg.	Long
9/9@ New Orleans*	87	4.6	Long 14	0	NO. 3	14	4.7	Long 11
					5	14 41		
9/19	145	5.2	23	1			8.2	16
9/26 Detroit*	160	7.0	80t	2	5	30	6.0	17
10/11 @ NY Jets*	88	4.9	30	0	1	20	20.0	20
10/17Dallas*24	73	3.0	15	1	1	-2	-2.0	-2
10/24@ Green Bay*	131	4.7	17	1	2	41	20.5	26
10/31 @ New England*25	92	3.7	9	1	5	50	10.0	25
11/7 Arizona* 15	81	5.4	30	1	4	63	15.8	33
11/14 @ Chicago* 17	51	3.0	20	0	4	24	6.0	8
11/21 Green Bay*14	72	5.1	25	0	1	16	16.0	16
11/28 @ Washington*6	36	6.0	14	0	1	34	34.0	34
12/5Buffalo*16	107	6.7	43t	3	1	1	1.0	1
12/13 NY Giants* 14	26	1.9	7	0	0	0	0.0	0
12/20 Chicago								
12/28@ Philadelphia* 22	118	5.4	27	1	1	11	11.0	11
1/2/11 @ Detroit*	31	2.2	10	0	2	-2	-1.0	6
Totals GP/GS: 15/15 283	1,298	4.6	80t	12	36	341	9.5	34
2011Att.	Yards	Avg.	Long	TD	No.	Yards	Avg.	Long
9/11@ San Diego*	98	6.1	46	0	2	6	3.0	4
9/18	120	4.8	19	2	2	21	10.5	10
9/25 Detroit*	78	5.0	43	1	4	19	4.8	7
10/2@ Kansas City*23	80	3.5	14	0	1	З	3.0	3
10/9 Arizona*	122	4.2	24	3	0	0	0.0	0
10/16 @ Chicago* 12	39	3.3	8	1	1	0	0.0	0
10/23 Green Bay*	175	7.3	54	1	1	0	0.0	0
10/30 @ Carolina*20	83	4.1	15	1	5	76	15.2	22
11/14 Green Bay*14	51	3.6	13	1	0	0	0.0	0
11/20 Oakland*6	26	4.3	12t	1	0	0	0.0	0
11/27 @ Atlanta	INACTIVE							
12/4 Denver	INACTIVE							
12/11@ Detroit	INACTIVE							
12/18 New Orleans*10	60	6.0	39	0	0	0.0	0	0
12/24 @ Washington* 12	38	3.2	12	1	2	14	7.0	9
1/1/12 Chicago	JURED RES	SERVE						
Totals GP/GS: 12/12 208	970	4.7	54	12	18	139	7.7	22
2012Att.	Yards	Avg.	Long	TD	No.	Yards	Avg.	Long
9/9Jacksonville*	84	-	20	2	1	3	-	-
9/9	84 60	4.9 3.8	20	2	3	3 20	3.0 6.7	3 20
9/23 San Francisco*	86	3.4	20	0	2	20	10.5	12
9/30@ Detroit*	102	4.9	18	n	4	21	5.0	9
10/7 Tennessee*	88	4.9 5.2	34	U	4	20 15	5.0	9 10
10/14 @ Washington* 17	79	4.6	34	0	7	50	7.1	10
10/21 Arizona*	153	4.6 6.7	22 27	1	2	50 6	3.0	4
10/25 Tampa Bay* 14	123	8.2	64t	1	1	4	4.0	4
11/4@ Seattle*17	123	10.7	74	2	3	11	3.7	5
11/4 @ Seattle* 17 11/11 Detroit*	182	6.3	61t	1	3	5	3.7 1.7	6
	1/1	6.0	23	0	6	30	5.0	9
11/2E @ Chicago* 19	210	10.0	23 82t	1	1	30 10	10.0	9 10
		10.0		2	2	10	8.0	10
12/2@ Green Bay*21		F 0		2	2	10	6.U	14
12/2@ Green Bay*21 12/9Chicago*31	154	5.0	51 92+		0		0.0	0
11/25 @ Chicago*	154 212	8.8	82t	1	0	0	0.0	0
12/2@ Green Bay* 21 12/9 Chicago* 31 12/16 @ St. Louis* 24 12/23 @ Houston* 25	154 212 86	8.8 3.4	82t 21	1 0	1	4	4.0	4
12/2 © Green Bay* 21 12/9 Chicago* 31 12/16 © St. Louis* 24 12/23 © Houston* 25 12/30 Green Bay* 34	154 212 86 199	8.8 3.4 5.9	82t 21 28	1 0 1	1 1	4 2	4.0 2.0	4 2t
12/2@ Green Bay*21 12/9Chicago*31 12/16@ St. Louis*24	154 212 86	8.8 3.4	82t 21	1 0	1	4	4.0	4

	F	RUSHING				R	ECEIVING		
2013Att.	Yards	Avg.	Long	TD	No.	Yards	Avg.	Long	TD
9/8 @ Detroit*	93	5.2	78t	2	4	18	4.5	9	1
9/15 @ Chicago*	100	3.8	36	0	1	7	7.0	7	0
9/22 Cleveland*25	88	3.5	9	1	6	27	4.5	7	0
9/29 Pittsburgh* 23	140	6.1	60t	2	0	0	0.0	0	0
10/13 Carolina*10	62	6.2	31	0	3	21	7.0	11	0
10/21 @ NY Giants*	28	2.2	8	0	2	28	14.0	22	0
10/27 Green Bay*13	60	4.6	17	1	3	23	7.7	13	0
11/3 @ Dallas* 25	140	5.6	52	1	3	37	12.3	19	0
11/7 Washington*20	75	3.8	18	2	2	2	1.0	5	0
11/17 @ Seattle*	65	3.1	13	0	0	0	0.0	0	0
11/24 @ Green Bay*	146	4.6	22	1	1	2	2.0	2	0
12/1 Chicago*	211	6.0	23	0	2	0	0.0	2	0
12/8 @ Baltimore*7	13	1.9	4	0	1	4	4.0	4	0
12/15 Philadelphia I	NACTIVE								
12/22 @ Cincinnati*11	45	4.1	11	0	1	2	2.0	2	0
12/29 Detroit I	NACTIVE								
Totals GP/GS: 14/14 279	1,266	4.5	78t	10	29	171	5.9	22	1
2014Att.	Yards	Avg.	Long	TD	No.	Yards	Avg.	Long	TD
9/7 @ St. Louis*	75	3.6	17	0	2	18	9.0	9	0
9/14 New England I	NACTIVE								
9/21-12/7E>	EMPT/COM	MISIONE	RS PERM	ISSION					
12/14-12/28SL	JSPENDED								
Totals GP/GS: 1/121	75	3.6	17	0	2	18	9.0	9	0

ALL DAY ALL THE WAY

Adrian Peterson is 2nd for all active NFL players with 91 career TDs (86 rushing, 5 receiving). He is poised to break the 100-TD mark in 2015 and enters the season 19 TDs away from Cris Carter's franchise record.

CAREER TDs BY ACTIVE NFL PLAYERS

PLAYER	TDs			
Antonio Gates				
Adrian Peterson	91			
Larry Fitzgerald	89			
CAREER TDs IN VIKINGS HISTORY				
PLAYER	TDs			
Cris Carter				
Randy Moss				
Adrian Peterson	91			
MOST SEASONS WITH 10+ RUSHING TDs - NFL				
	_			

RB, GAME	10+ TD SEASONS
LaDainian Tomlinson	9
Emmitt Smith	
Adrian Peterson	
NFL CAREER GAMES WITH 200+ YARI	DS RUSHING

RB, GAME	200+ GAMES
O.J. Simpson	6
Adrian Peterson	5
Tiki Barber	5

NFL CAREER TD RUNS OF 60+ YARD	IS
PLAYER, GAME	60+ TDs
Adrian Peterson	12
Jim Brown	

RUN ON RECORDS Adrian Peterson's assault on the NFL and Vikings record books has been historic in only 8 seasons, including setting the NFL's single-game rushing record as a rookie and finishing

2nd in NFL single-seaon rushing in 2012.	
NFL RUSHING YARDS IN A GAME RB, GAME Adrian Peterson (Minn.) vs. San Diego, 11/4/07 Jamal Lewis (Balt.) vs. Cleveland, 9/14/03	
NFL RUSHING YARDS IN A SEASON RB, SEASON Eric Dickerson, LA Rams, 1984 Adrian Peterson, Minnesota 2012 Jamal Lewis, Baltimore, 2003	2,097
VIKINGS TOP RUSHING GAMES RB, GAME Adrian Peterson vs. San Diego, 11/4/07 Adrian Peterson @ Chicago, 10/14/07 Adrian Peterson @ St. Louis, 12/16/12 Adrian Peterson vs. Chicago, 12/1/13 Adrian Peterson @ Green Bay, 12/2/12 Chuck Foreman @ Philadelphia, 10/24/78 Adrian Peterson vs. Green Bay, 12/30/12	224 212 211 210 200
VIKINGS TOP RUSHING SEASONS RB, SEASON Adrian Peterson, 2012 Adrian Peterson, 2008 Robert Smith, 2000 Adrian Peterson, 2009 Adrian Peterson, 2010 Michael Bennett, 2002 Adrian Peterson, 2013 Robert Smith, 1997	1,760 1,521 1,383 1,341 1,298 1,296 1,266



19/3 (18/3-MIN; 1/0-PHI)

(12/15/13), the action coming against his old teammates.

where he played for Vikings Head Coach Mike Zimmer.

· Snared 1st career INT in 1st career start vs. Philadelphia

· Grabbed 1 of only 2 INTs thrown by Eagles QB Nick Foles dur-

· Originally drafted in 5th round (#156) of 2012 by Bengals

OFF THE FIELD Majored in psychology...Had a twin brother, Shane, who also played football at lowa...Comes from athletic

family, with brothers who also played football at Kansas State

and Nebraska-Omaha...Part of state-championship 4x400

PRO Made most of his opportunity with the Vikings, starting

1st career game vs. Philadelphia (12/15/13) and grabbing 1st

career INT in the game...Began NFL career as a draft pick by

Cincinnati in 2012 where he played under Mike Zimmer, who

served as Bengals Defensive Coordinator...Joined Vikings dur-

ing Week 8 of 2013 as Vikings prepared to play Green Bay ... Saw action in 1 game for Eagles in 2013, suiting up vs. Kansas

City (9/19/13)...Spent 2012 on Bengals injured reserve after

suffering knee injury during training camp practice...Originally

selected in 5th round of 2012 Draft by Cincinnati (#156 overall).

SHAUN PRATER #27

Playoffs GP/GS

0/0

POSITION: CORNERBACK HEIGHT/WEIGHT: 5-10/190 DOB: 10-27-89 HOMETOWN: OMAHA, NE

2014 GP/GS

10/0

ing the 2013 the season.

relav at Omaha Central High.

DACHES

(ICKOFF

EXECUTIVES

EXTRA POINTS

ACQUIRED: W (PHI) '13 NFL SEASON: 4 VIKINGS SEASON: 3

COLLEGE: IOWA

the season, returning the INT 30 yards...Had season-high 3 tackles in win vs. Detroit (12/29), the final game played at Mall of America Field...Had season-best 3 PDs against old Bengals teammates at Cincinnati (12/22)...Played in 1st game with Vikings at Dallas (11/3)...Joined Vikings on 10/23 after being claimed off waivers...Claimed off waivers by Eagles following his release from Cincinnati, joining Philadelphia on 9/1...Saw 1st NFL game action vs. Kansas City on Thursday Night Football with the Eagles...Inactive for other games he was with Eagles... Went to training camp and through preseason with Cincinnati before his release in final roster cuts on 8/31.

2012 Placed on injured reserve after suffering knee injury during training camp...Did not play in preseason for Bengals... Placed on IR on 8/24...Selected in 5th round (#156 overall).

COLLEGE Started his final 35 games at Iowa..Scored on a pair of INT returns during career...Notched 7 INTs...Named 1st-Team All-Big Ten by coaches as a senior...Scored on an 89-yard INT return as a senior against Tennessee Tech, the 5th-longest in Hawkeye history...Scored on 34-yard INT return against Penn State as a junior...Had career-high 10 tackles in a pair of games.

PREP Named 1st-Team All-State as a senior at Omaha Central and honorable mention as a junior...Part of state title-winning 4x400 relay team.

2014 Appeared in a career-high 10 games with the Vikings... Contributed on special teams where he was credited with 2 tackles on the season, both at Tampa Bay (10/26/14).

2013 Had productive end to season by starting the final 3 contests...Helped key upset win over visiting Eagles in his 1st career start vs. Philadelphia (12/15)...Facing old Philadelphia teammates, he snared 1 of only 2 INTs by QB Nick Foles on

PRATER'S NFL TOTALS

Tackles										Special	
YearGP/GS	Solo	Asst.	Total	Sacks	INTs	PBU	TFL	QBH	FF/FR	Teams	
2012 (Cin)INJURED RESERVE											
2013 (Phi)1/0	0	0	0	0.0	0	0	-	0	0/0	0	
(Min)8/3	6	0	6	0.0	1 (30)	7	0	0	0/0	3	
2014 (Min)10/0	0	0	0	0.0	0	0	0	0	0/0	2	
Totals 19/3	6	0	6	0.0	1 (30)	7	0	0	0/0	5	

SINGLE-GAME CAREER HIGHS

Tackles	3	vs. Detroit, 12/29/13	GA
Solo Tackles	3	vs. Detroit, 12/29/13	VS.
Interceptions	1	vs. Philadelphia, 12/15/13	vs. Tot
Passes Defensed	3	@ Cincinnati, 12/22/13	
Special Teams Tackles	2	@ Green Bay, 11/24/13; at Tampa	Bav.

DRATER'S INTERCEPTION

TRATER STREET FOR		
GAME	OB	INTs (Yds)
vs. Philadelphia, 12/15/13 Total	Nick Foles	1 (30)
Total		1 (30)

iy, 10/26/14

JABARI PRICE #25

POSITION: CORNERBACK HEIGHT/WEIGHT: 5-11/200 DOB: 8-31-92

HOMETOWN: POMPANO BEACH, FL

2014 GP/GS 14/0 Career GP/GS 14/0 Playoffs GP/GS 0/0

• Played against fellow Vikings 2014 draft pick Teddy Bridgewater from youth football through their college careers.

• Started final 4 games of his true freshman season at RCB for the Tar Heels.

OFF THE FIELD Majored in exercise and sport science, earning his degree in December 2013...High school tearnmates with Arizona Cardinals standout Patrick Peterson...Attended same high school as former Golden Gophers and Vikings DB Tyrone Carter.

PRO The final pick of the Vikings 2014 Draft class...Was 1 of 3 DBs drafted by the Vikings in 2014 as the club used 7 of its 10 draft picks on the defensive side of the ball...The 1st North Carolina CB drafted since 2004...Selected with 225th overall selection, a pick obtained in trade of draft picks with Carolina.

2014 Saw action in 14 games during his rookie season... Played in season opener at St. Louis (9/7) on defense and special teams and had season-high 4 tackles...Notched 2 tackles at New Orleans (9/21)...Had career-best 2 ST stops at Buffalo (10/19)....Had a special teams stop at Detroit (12/14). **COLLEGE** Started final 24 games of his career at LCB for the Heels...Named Honorable Mention AlI-ACC as a senior... Started all 13 games at LCB...Ranked 4th on team in 2013 with 80 tackles...Notched career-high 10 tackles against Miami as a senior...Started all 11 games at LCB as a junior and ranked 3rd on team with 76 tackles...Snared 2nd INT of his career in season opener against Elon...Had Ione career sack and 8 tackles in win over East Carolina as a junior, earning ACC Defensive Back of the Week for the game...Missed time as a sophomore with hand injury, starting 2 of the 6 games he played in...Saw time against Missouri in the Independence Bowl...Had season-high 5 tackles against East Carolina...Played in all 13 games as a true freshman and started the final 4 games at RCB...Made 1st career start against Virginia Tech...Grabbed 1st career INT in win over Duke.

COLLEGE: NORTH CAROLINA

ACQUIRED: D7c (#225) '14

NFL SEASON: 2

VIKINGS SEASON: 2

PREP Honored as 2nd-Team All-State Class 5A and earned All-Broward County honors as a senior at Ely High in Pompano Beach...Helped squad advance to the Class 5A regionals where the team nearly upset national #1 team St. Thomas Aquinas... Named All-American Scholar by US Achievement Academy... Standout at CB and S...Ran track, excelling in 400m and 4x100 relay...Helped team win 4x100 state championship as a senior.

PRICE'S NFL TOTALS

Tackles										Special
YearGP/GS	Solo	Asst.	Total	Sacks	INTs	PBU	TFL	QBH	FF/FR	Teams
2014 (Min) 14/0	6	0	6	0.0	0	0	0.0	0	0/0	7

SINGLE-GAME CAREER HIGHS

Tackles	4	at	St. Louis, 9/7/14
Solo Tackles	4	at	St. Louis, 9/7/14
Special Teams Tackles	.2	at	Buffalo, 10/19/14



2014 GP/GS

0/0

CAESAR RAYFORD #91

POSITION: DEFENSIVE END HEIGHT/WEIGHT: 6-7/272 DOB: 3-4-86

HOMETOWN: SPANAWAY, WA

Career GP/GS 7/0 (7/0-DAL) Playoffs GP/GS

• Played in the Arena Football League and Canadian Football League as he pursued his NFL dream.

• Began pro football career in 2008 with the British Columbia Lions of the CFL before getting 1st NFL action in 2013.

OFF THE FIELD Majored in economic geography at Washington...Uncle, Otis Sistrunk, played defensive line in the 1970s for Oakland Raiders...Active in Dallas with several community outreach and youth football initiatives.

PRO Joined Vikings in April 2015 and took part in off-season conditioning program...Continues to pursue NFL career after

COLLEGE: WASHINGTON ACQUIRED: FA '15 NFL SEASON: 2 VIKINGS SEASON: 1

playing in Arena League and Canadian Football League...Went to training camp with Indianapolis in 2013 and was traded to Dallas where he saw his 1st career action on 9/22/13 vs. St. Louis...Began pro career with British Columbia Lions of the CFL in 2008...Helped Spokane Shock to the Arena Football 2 title in 2009.

2014 Spent training camp and preseason with Dallas before his release on 8/31 in final roster cutdowns...Spent time with Calgary and Montreal, moving from practice squad of the Alouettes to their active roster on 11/1 until 11/24.

2013 Saw time in 7 games, his 1st NFL action of his career... Made NFL debut for Dallas vs. St. Louis (9/22) and posted 1st career stats vs. Denver (10/6) when he had 2 tackles as part of Cowboys' defensive line rotation...Signed with Indianapolis on 5/23 and went through training camp and preseason before Dallas made move to acquire him through trade...Began 2013 season with Utah Blaze of Arena Football League where he had 13 tackles, 6.0 sacks, 4 FFs, 1 FR and 2 blocked kicks.

2012 Regular starter with AFL's Utah Blaze, notching 21 tackles, 7 TFL, 7.5 sacks, a FF and a blocked kick.

2011 Started 17 of 18 games for the AFL's Blaze where he had 31 tackles, 10 sacks, 4 FRs, 3 FFs and set an AFL record with 5 blocked kicks in a single season.

2010 Made debut with AFL and the Blaze...Notched 16 tackles, 5.0 sacks, 2 FFs, 2 FRs and 2 INTs, both of which he returned for TDs.

2009 Went to training camp with CFL's B.C. Lions but was released during training camp...Joined AFL's Spokane Shock on

RAYFORD'S NFL TOTALS

7/7 where he played in 3 games with 2 starts as the Shock won the league title...Re-joined B.C. Lions on 11/13 and played in both playoff games for the club.

2008 Joined B.C. Lions and spent season on club's practice squad.

COLLEGE Played in 35 games for Washington...Notched 5.5 career sacks, 13 tackles, 4 PBU, 1 FF and 1 blocked kick...As a senior, had 10 tackles and 4.0 sacks in 13 games...Was initially redshirted his true freshman season but played later in the season due to injuries.

PREP Standout at Bethel High in Spanaway, WA where he was an All-SPSL South 1st-Team honoree...Earned Tacoma News Tribune 2nd-Team All-Area recognition.

			Special							
YearGP/GS	Solo	Asst.	Total	Sacks	INTs	PBU	TFL	QBH	FF/FR	Teams
2013 (Dal)7/0	2	3	5	0.0	0	0	0	0	0/0	0
Totals7/0	2	3	5	0.0	0	0	0	0	0/0	0

SINGLE-GAME CAREER HIGHS



XAVIER RHODES #29

POSITION: CORNERBACK HEIGHT/WEIGHT: 6-1/218 DOB: 6-19-90 HOMETOWN: MIAMI, FL

2014 GP/GS	Career GP/GS	Playoffs GP/GS
16/16	29/22	0/0

• Is the 4th of 5 DBs in Vikings history to be drafted in the 1st round and the 2nd of 3 1st round CBs in team history.

• Set Vikings rookie record with 23 passes defensed in 2013, the 2nd-most passes defensed in a season in team history.

OFF THE FIELD Majored in social science at Florida State and is 16 credits shy of graduating...Joined teammates for the Adoption Family FunFest at Winter Park during 2013 season, supporting families who adopt...Vould like to run his own business after football...Has a son, Justin.

PRO Finished 4th in the NFL, 2nd in the NFC, with 18 passes defensed in 2014...Led the team for a 2nd straight season in PBUs...Started all 16 games as a 2nd-year player...Ist NFL interception at Chicago (11/16/14) off Jay Cutler...Started 6 of the 13 games he played as a rookie, missing the final 3 games with ankle injury...Set Vikings rookie record with 23 passes defensed in 2013...Part of the Vikings 3-member 1st-round draft class in 2013, only the 2nd time in team history the team has had 3 picks in the 1st round, the other coming in 1967...Selected #25 overall in 2013 by the Vikings...Declared for NFL Draft after his junior season at FSU...Was the 4th DB in team history selected in the 1st round and the 2nd CB among the 4, joining 2012 pick Harrison Smith in consecutive seasons at DB in 1st round... Is the 3rd Florida State player chosen by the Vikings, 2nd in the 1st round.

2014 Started all 16 games in a breakout season for the 2nd year CB...Worked closely with Head Coach Mike Zimmer and DB coach Jerry Gray...Finished the season with a team-high 18

COLLEGE: FLORIDA STATE ACQUIRED: D1b (#25) '13 NFL SEASON: 3 VIKINGS SEASON: 3

passes defensed, ranked 4th in the NFL and 2nd in the NFC...A major part in the Vikings pass defense improving to 7th overall in the NFL after being ranked 31st in 2013...Recorded his 1st NFL interception off Jay Cutler at Chicago (11/16)...Tied careerhigh with 4 passes defensed vs. Atlanta (9/28)...Posted 4 games with multiple passes defensed.

2013 Set Vikings rookie record with 23 passes defensed, the 2nd most in team history...Started 6 games and saw action in 13, missing final 3 with ankle injury...Opened game at Green Bay (11/24), ended with season-high 9 tackles and 4 passes defensed...Started consecutive games at Dallas (11/3) and vs. Washington (11/7)...Started NFL debut in season opener at Detroit (9/8) when team opened in nickel defense...Notched season-high 8 tackles, a TFL and PD vs. Green Bay (10/27).

COLLEGE Appeared in 43 games at Florida State, making 38 starts...Was part of teams that went 38-16 during his FSU career...Won the ACC Atlantic Division in 2010 and 2012...Won the ACC Championship in 2012...4-0 in bowl games at FSU with wins at the Gator Bowl, Chick-Fil-A Bowl, Champs Sports Bowl and the BCS Orange Bowl...Earned 1st-Team All-ACC honors following his junior season...Was the only ACC player to be named a semifinalist for the Jim Thorpe Award...Was twice selected (2011-12) as the Mr. Dependable Skill Award winner at Florida State annual team banquet...Was named the ACC Defensive Rookie of the Year in 2010.

PREP Attended Norland High in Miami, playing RB and WR... Led Norland in both rushing and receiving as a senior, earned Miami Herald All-Dade honors as an all-purpose back...Earned All-Dade honors on the defensive side of the ball.

EXECUTIVES

DACHES

EXTRA POINTS

RHODES' NFL TOTALS

Tackles									Specia		
YearGP/GS	Solo	Asst.	Total	Sacks	INTs	PBU	TFL	QBH	FF/FR	Teams	
2013 (Min)13/6	48	13	61	0.0	0	23	2.0	0	1/0	1	
2014 (Min)16/16	43	10	53	0.0	1	18	3.0	0	0/0	0	
Totals29/22	91	23	114	0.0	1	41	5.0	0	1/0	1	

SINGLE-GAME CAREER HIGHS

Tackles	9	. @ Green Bay, 11/24/13
Solo Tackles	.7	. 3x, last vs. Chicago, 12/1/13
Interception	1	. @ Chicago, 11/16/14
Passes Defensed	4	. 4x, last vs. Atlanta, 9/28/14
Tackle For Loss	. 1	. 4x, last vs. Detroit, 12/14/14
Forced Fumble	. 1	. @ Baltimore, 12/8/13
ST Tackle	1	. vs. Pittsburgh, 9/29/13

RHODES WARRIOR

Xavier Rhodes became the 4th DB drafted by the Vikings in the 1st round in franchise history in 2013 and had a recordsetting season despite missing 3 games due to injury. The former FSU standout entered the NFL draft early and was the 2nd of 3 players the club drafted in the 1st round. His 23 passes defensed set a team rookie record and ranked 2nd in a season in club history.

VIKINGS PASSES DEFENSED IN A SEASON (* rookie)						
PLAYER, SEASON	PASSES DEFENSED					
Jimmy Hitchcock, 1998						
Xavier Rhodes, 2013*	23					
Carl Lee, 1988						

VIKINGS ALL-TIME 1ST-ROUND DRAFT PICK DBs							
PLAYER, SCHOOL	DRAFTED						
Joey Browner, Southern California, S	#19, 1983						
DeWayne Washington, North Carolina St., CB	#18, 1994						
Harrison Smith, Notre Dame, S	. #29, 2012						
Xavier Rhodes, Florida State, CB	. #25, 2013						
Trae Waynes, Michigan State, CB	#11, 2015						

RHODES' INTERCEPTION

GAME	.QB	INTs (Yds)
@ Chicago, 11/16/14	. lav Cutler	
Total		

WARNING: RHODES CLOSED

Rhodes led the team in passes defensed for the 2nd straight season in 2014 with 18 passes defensed, which ranked tied for 3rd in the NFL and 2nd in the NFC. Rhodes has amassed 41 passes defensed in his opening 2 seasons and has notched 50+ tackles in each 2013 and 2014. Working with defensive mind Mike Zimmer will help Rhodes' game develop in 2015.

NFL PASSES DEFENSED LEADERS	
PLAYER, TEAM	PASSES DEFENSED
Bradley Fletcher, Phi	
Joe Haden, Cle	
Xavier Rhodes, Min	18
Vontae Davis, Ind	
Buster Skrine, Cle	18
NFC PASSES DEFENSED LEADERS	
PLAYER, TEAM	PASSES DEFENSED
Bradley Fletcher, Phi	
Xavier Rhodes, Min	18
*Courtesy of Stats Inc.	



During the 2014 holiday sesaon, Xavier Rhodes went on a Target shopping spree for toys, games, headphones and pajamas for children, infants through teens, who are receiving treatment at the University of Minnesota Masonic Children's Hospital.

KICKOFF

EXECUTIVES

COACHES

STAFF

PLAYERS

ROOKIES

2014 SEASON



JOSH ROBINSON #21

POSITION: CORNERBACK HEIGHT/WEIGHT: 5-10/199 DOB: 1-8-91 HOMETOWN: SUNRISE. FL

2014 GP/GS	Career GP/GS	Playoffs GP/GS
16/5	42/21	1/0

Career-high 3 INTs in 2014. 2nd on team in INTs and PBUs.

• Tied for 2nd on team in 2012 with 2 INTs and ranked 2nd with 68 INT return yards.

OFF THE FIELD Majored in criminal justice...Hosted his draft party at his church, the Hallandale Beach Church of Christ... Played at UCF under head coach George O'Leary, the Vikings former defensive coordinator...Is the youngest of 3 boys in his family...Enjoys fishing and bowling in his free time...Married during 2013 offseason...Son, Jesse, was born in 2014 offseason.

PRO Has appeared in 42 career games, making 21 starts in 3 season...5 career INTs with a career-high 3 INTs coming in 2014...Posted a career-high 12 tackles as part of the NFL International Series vs. Pittsburgh (9/29/13) at Wembley Stadium in London, England...1st NFL interception came vs. San Francisco (9/23/12) and Alex Smith...Declared for NFL Draft following his junior season...The 2nd DB selected by the Vikings with their top 3 choices in the 2012 Draft and 1 of 3 DBs drafted in the Vikings 10 choices...Posted the fastest 40-yard dash time at the 2012 combine at 4.33...Was the 1st player selected for a Florida college in the 2012 Draft...Is the 1st UCF player drafted by the Vikings since Daunte Culpepper in the 1st round of 1999... Selected in 3rd round (#66 overall).

2014 Recorded a career-high 3 INTs while appearing in all 16 games, making 5 starts...2nd on the team in INTs (3) and PBUs (13, career-high)...Jumped a Shaun Hill pass on Week 1 at St. Louis (9/7) for his 1st INT of the season...Career-high 3 PBUs vs. Atlanta (9/28) and Matt Ryan while snagging his 2nd INT of the season late in the game...Tied a career-high with 8 solo tackles at Chicago (11/16)...3rd INT of the season came vs. Carolina (11/30) and Cam Newton.

2013 Started at LCB in the opening 10 games of the season... Placed on injured reserve on 12/14 with chest injury...Inactive for 3 games, at Green Bay (11/24), vs. Chicago (12/1) and at Baltimore (12/8)...Left game at Seattle (11/17) with sternum injury...Started season opener at Detroit (9/8), notching 4

COLLEGE: CENTRAL FLORIDA ACQUIRED: D3 (#66) '12 NFL SEASON: 4 VIKINGS SEASON: 4

tackles, a QB hurry and forced fumble...Notched career-high 12 tackles vs. Pittsburgh (9/29) against Pittsburgh at London... Had 8 tackles and 2 passes defensed vs. Green Bay (10/27).

2012 Started 6 games in debut season, the 2nd-most by a Vikings rookie defender behind Harrison Smith...Snared a pair of INTs, tied for 2nd-most by a Viking...Saw action in all 16 games and the Wild Card playoff at Green Bay (1/5/13)... Grabbed 1st career INT off Alex Smith vs. San Francisco (9/23) and notched a 24-yard return on the play...Started 1st career game at Detroit (9/30)...Had 2nd career INT vs. Chicago (12/9), returning the ball 44 yards to set up an Adrian Peterson TD run...Saw spot duty as a kickoff return man, taking back 3 for 61 yards on the season with a long of 24 vs. Green Bay (12/30) in the regular season finale...Started at Detroit and following week vs. Tennessee (10/7), at Seattle (11/4) and in 3 straight games at Green Bay (12/2), vs. Chicago (12/9) and at St. Louis (12/16)...Started in place of Chris Cook when he spent 6 weeks on injured reserve before returning to the lineup at Houston (12/23)...Had season-high 8 tackles in 1st career start at Detroit (9/30) with 7 solo stops...Tied season-high 7 solos the following week vs. Tennessee (10/7)...Played in 1st career playoff game at Green Bay (1/5/13).

COLLEGE Started 35 of his 38 career games played...Earned 1st-Team All-Conference USA as a sophomore and junior while gamering 2nd-Team honors as a true freshman...Set UCF freshman record with 6 INTs as a true freshman in 2009 and his 6 picks tied for 2nd in the Golden Knights' single-season records...Notched 10 career INTs, good for 5th in UCF history and his 147 career INT return yards ranks 8th in school history...Notched 15 passes defensed as a junior, which tied for 2nd in UCF history in a season...Scored 2 career TDs on INTs and 1 on a FR.

PREP Standout WR at Plantation High and excelled in return game...Selected to Dade-Broward All-Star Game.

ROBINSON'S NFL TOTALS

Tackles										Special
YearGP/GS	Solo	Asst.	Total	Sacks	INTs	PBU	TFL	QBH	FF/FR	Teams
2012 (Min) 16/6	51	10	61	0.0	2 (68)	9	0.0	0	0/0	6
Playoffs 1/0	0	0	0	0.0	0	1	0.0	0	0/0	1
2013 (Min)10/10	41	11	52	0.0	0	6	5.0	3	1/0	4
2014 (Min)16/5	36	11	47	0.0	3 (22)	13	0.0	0	0/0	2
Totals42/21	128	32	160	0.0	5 (90)	28	5.0	3	1/0	12
Playoffs1/0	0	0	0	0.0	0	1	0.0	0	0/0	1

SINGLE-GAME CAREER HIGHS

Tackles	12 vs. Pittsburgh, 9/29/13
Solo Tackles	8 3x, last @ Chicago, 11/16/14
Interception	1 5x, last vs. Carolina, 11/30/14
Long INT Return	44 vs. Chicago, 12/9/12
Passes Defensed	3 vs. Atlanta, 9/28/14
Forced Fumble	1 at Detroit, 9/8/13
Tackle For Loss	3 vs. Carolina, 10/13/13
QB Pressure	2 at Chicago, 9/15/13
ST Tackles	2 2x, last @ Chicago, 9/15/13

ROBINSON'S INTERCEPTIONS

GAME	QB	INTs (Yds)
vs. San Francisco, 9/23/12	Alex Smith	1 (24)
vs. Chicago, 12/9/12	Jay Cutler	1 (44)
@ St. Louis, 9/7/14	Shaun Hill	1 (0)
vs. Atlanta, 9/28/14	Matt Ryan	1 (-1)
vs. Carolina, 11/30/14	Cam Newton .	1 (23)
Total		5 (90)

COACHES

PLAYERS

PLAYOFF RECORDS

ISTORY





EXTRA POINTS

BRIAN ROBISON #96

POSITION: DEFENSIVE END HEIGHT/WEIGHT: 6-3/259 DOB: 4-27-83

HOMETOWN: SPLENDORA, TX

Playoffs GP/GS

4/2

2014 GP/GS 16/16

Career GP/GS 126/70

Notched career-best 9.0 sacks in 2013.

· Goes down in history as the last Viking to sack Brett Favre in game vs. Green Bay (9/30/07).

· Exceptional UT athlete was a full-time starter his final 3 seasons in football and was NCAA runner-up in the shot put.

OFF THE FIELD Majored in liberal arts at Texas...Father played on the Ranger (TX) Junior College team that won a national title...Wife, Jayme Miller, is an accomplished rodeo barrel racer...Couple has a daughter, Madelyn, and son, Parker... Competed in shot put during 2009 offseason, re-kindling his track and field skills as an unattached thrower...Avid fisherman, especially bass, spends his free time prowling the waters in Texas and Minnesota... Has fished in pro-am tournaments throughout 2014 and 2015 offseasons...2014 Korey Stringer Media Good Guy Award recipient.

HONORS 2014 Korey Stringer Good Guy Award winner...2013 USA Today All-Joe Team ... 2007 Pro Football Weekly All-Rookie Team

PRO Set career-high for a season with 9.0 sacks in 2013 after posting 2.0 vs. Philadelphia (12/15/13)...Scored 1st career TD on a 61-vard return of a lav Cutler fumble forced by lared Allen on a sack at Chicago (9/15/13)...His 8 passes defensed in 2012 are tied for the 2nd-most by a Vikings defensive lineman behind Kevin Williams' 10 in 2004...Posted sacks on back-to-back plays at Dallas (11/3/13) on Tony Romo, marking the 1st time since Kevin Williams vs. San Francisco (9/28/03) had sacks on consecutive plays and 1 play shy of the team record held by Gary Larsen vs. Detroit (10/6/68)...Became only the 7th Vikings DE to appear in 100+ career games during 2013 season...Signed contract extension in-season in 2013...Notched 8.5 sacks in 2012...Played in 4th and started 2nd career playoff game in Wild Card matchup at Green Bay (1/5/13)...Had career-best 3.5 sack day vs. Arizona (10/21/12)...Helped Vikings amass 50 sacks in 2011 to tie for the NFL lead and part of defensive line that produced Allen's Vikings-record and NFL-leading 22.0 sacks...Signed contract extension in 2011 off-season...Was the last Viking to sack Packers QB Brett Favre...Has only missed 2 games entering his 9th NFL season.

2014 Tallied 4.5 sacks, his 6th consecutive season with at least that many sacks...His 4.5 sacks came in a 8-week span... Split a sack of Matthew Stafford vs. Detroit (10/12), brought down Mike Glennon at Tampa Bay (10/26), leveled Robert Griffin III vs. Washington (11/2), chased down Aaron Rodgers vs. Green Bay (11/23) and met Geno Smith in the backfield vs. NY Jets (12/7)...Set a career-high with 45 QB pressures, 2nd on the team...Started all 16 games for the 3rd time in his career.

2013 Started all 16 games for 2nd time in his career...Earned spot on USA Today's All-Joe Team, honoring the unsung players in the NFL...Led team with 40 QB hurries and notched careerhigh 9.0 sacks, ranking 2nd on team...Notched career-high 14 TFLs...Had sacks in 5 consecutive games from at Seattle (11/17) to vs. Philadelphia (12/15)...Had sacks on consecutive plays at Dallas (11/3), 1 play short of the Vikings team record of 3 straight plays with a sack...Had season-high 2.0 sacks in a pair of games- at Dallas (11/3) and vs. Philadelphia (12/15)...Posted a sack against Packers QB Scott Tolzien at Green Bay (11/24)... Notched 1st sack of season vs. Cleveland (9/22)...Posted the 3rd-longest FR by a Vikings DL at Chicago (9/15) with a 61-yard

COLLEGE: TEXAS ACQUIRED: D4 (#102) '07 NFL SEASON: 9 VIKINGS SEASON: 9

score, his 1st career TD.

2012 Spent 2nd season as full-time starter at LDE...Started all 15 games he played in regular season and started Wild Card playoff game ... Had 8.5 sacks and ranked 2nd on team behind Jared Allen...Posted career-high 8 passes defensed, tied for the 2nd-most in team history by a defensive lineman in a season... Ranked tied for 2nd on team with 3 FFs...Set career-best with 3.5 sacks vs. Arizona (10/21)...Notched 3 passes defensed vs. Tampa Bay (10/25)...Notched career-best 11 tackles vs. Arizona (10/21) and tied career-high with 6 QB hurries during game.

2011 Took over as full-time starter at LDE in 2011, posting then career-best 8.0 sacks, ranking 2nd on team...Helped Vikings tie for NFL lead with 50 sacks as a team, the 3rd-most in Vikings history...Part of defensive line that produced 40.5 of the 50 team sacks...Started opposite Jared Allen as he set the Vikings single-season record with 22.0 sacks and led the NFL...Ranked 2nd on team with 40 QB hurries...Started season fast with 4.5 sacks in opening 5 games.

2010 Helped Vikings defense rank #8 in the NFL, the 3rd straight season with a top-10 ranking in the League...Started a pair of games at LDE in place of Ray Edwards, vs. Buffalo (12/5) and vs. NY Giants (12/13)...Saw action in all 16 games... Notched 1st sack of season when he caught Shaun Hill vs. Detroit (9/26)...Recovered a pair of fumbles vs. Buffalo (12/5)... Replaced Edwards in the 2nd half of game at Washington (11/28) where he notched a sack of Donovan McNabb and added 3 OB hurries in the win

2009 Tied a then career-best with 4.5 sacks on the season... Posted sacks in 3 of the final 4 regular season games...Played in all 16 games and both playoff contests...Ranked 4th on team with 13 QB hurries...Had 1.5 of the Vikings 8.0 sacks against Green Bay (10/5), which was 1 sack shy of the Vikings team record in a game...Posted 3 tackles at Arizona (12/6).

2008 Saw action in 15 games as Jared Allen's primary backup... Had a team-best 7 QB hurries in the Wild Card Playoffs vs. Philadelphia (1/4/09), also registering 2 solo tackles, and a tackle for a loss...Started Wild Card game in place of injured Ray Edwards, his lone start of the season...Notched his 2nd sack and 1st FF of the year when he knocked the ball free from Kurt Warner at Arizona (12/14)...Saw time vs. NY Giants (12/28) and posted career-high 7 tackles.

2007 Earned spot on Pro Football Weekly's All-Rookie Team and started 5 games...Opened the final 4 straight games at RDE and started 1st career game at Detroit (9/16) at LDE... Ranked 3rd in the NFL for sacks among rookies with 4.5... Had 2.0 sacks in the regular season opener vs. Atlanta (9/9)... Sacked Favre (9/30) on the day he broke NFL TD passes record.

COLLEGE His 6 career blocked kicks set a UT record and his 4 blocks in 2003 tied a single-season record...2006 NCAA runnerup in shot put as a junior and won Big 12 shot put title in 2005 and 2006...Won Big 12 shot put and discus titles in 2006... Holds the school record in the shot put at 68-4.25 and ranks 3rd in UT history with a discus mark of 195-10...Helped Longhorns win 2005 national championship with Rose Bowl win over USC.

PREP All-State in football and track at Splendora (TX) High... Won Class 3A discus title as a junior and senior and shot title as a senior...Had best throws in all Texas classes as a senior at 215-2 in the discus and 66-2 in the shot...Had #40 iersev retired at Splendora High in 2004.



ROBISON'S NFL TOTALS

EXTRA POINTS

	Tacki	es								Special
YearGP/GS	Solo	Asst.	Total	Sacks	INTs	PBU	TFL	QBH	FF/FR	Teams
2007 (Min)16/5	15	10	25	4.5	0	0	6.0	14	1/0	2
2008 (Min) 15/0	12	8	20	2.5	0	1	3.0	19	1/0	0
Playoffs1/1	2	0	2	0.0	0	0	1.0	7	0/0	0
2009 (Min)16/0	10	2	12	4.5	0	0	2.0	13	0/0	1
Playoffs2/0	1	0	1	0.0	0	0	0.0	2	0/0	0
2010 (Min)16/2	14	4	18	2.0	0	1	2.0	15	0/2	0
2011 (Min)16/16	33	21	54	8.0	0	1	10.0	40	3/2	0
2012 (Min) 15/15	26	26	52	8.5	0	8	8.0	21	3/1	0
Playoffs1/1	0	0	0	0.0	0	0	0.0	0	0/0	0
2013 (Min)16/16	32	11	43	9.0	0	3	14.0	40	0/1	0
2014 (Min)16/16	18	10	28	4.5	0	З	7.0	45	0/0	0
Totalst 126/70	160	92	252	43.5	0	17	52.0	207	8/6	3
Playoffs 4/2	3	0	3	0.0	0	0	1.0	9	0/0	0

SINGLE-GAME CAREER HIGHS

Tackles11 vs. Arizona, 10/21/12
Sacks
Forced Fumble 1 8x, last vs. Green Bay, 12/30/12
Fumble Recoveries2 vs. Buffalo, 12/5/10
Long Fumble Ret61t at Chicago, 9/15/13
QB Pressures64x, last at Green Bay, 11/24/13
Tackle For Loss3.0 vs. Arizona, 10/21/12
Passes Defensed3 vs. Tampa Bay, 10/25/12

ROBISON'S SACKS		
GAME	QB	SACKS
vs. Atlanta, 9/9/07	Joey Harrington	2.0
vs. Green Bay, 9/30/07	Brett Favre	1.0
@ Dallas, 10/21/07	Tony Romo	0.5
vs. Oakland, 11/18/07	Daunte Culpepper	1.0
vs. Green Bay, 11/9/08	Aaron Rodgers	1.0
vs. Chicago, 11/30/08	Kyle Orton	0.5
@ Arizona, 12/14/08	Kurt Warner	1.0
vs. Green Bay, 10/5/09	Aaron Rodgers	1.5
vs. Cincinnati, 12/13/09	Carson Palmer	1.0
@ Chicago, 12/28/09	Jay Cutler	1.0
vs. NY Giants, 1/3/10	Eli Manning	1.0
vs. Detroit, 9/26/10	Shaun Hill	1.0
@ Washington, 11/28/10	Donovan McNabb	1.0
@ San Diego, 9/11/11	Philip Rivers	0.5
vs. Detroit, 9/25/11	Matthew Stafford	2.0
vs. Arizona, 10/9/11	Kevin Kolb	2.0
vs. Oakland, 11/20/11	Carson Palmer	1.0
@ Detroit, 12/11/11	Matthew Stafford	0.5
@ Washington, 12/24/11	Rex Grossman	1.0

ROBISON'S TOUCHDOWN

GAME PLAY @ Chicago, 9/15/13 61t Fumble Return

GREAT TRACK RECORD

DE Brian Robison and CB Terence Newman have both cap-tured Big 12 Conference titles away from the gridiron. Robison owns UT's shot put record and won the Big 12 shot put and discus titles in 2006 while Newman set a school record in the 100 meter dash (10.20 seconds) and won 2 Big 12 100-meter chamilancting in bit time at Kanges State. championships in his time at Kansas State.









EXTRA POINTS

KYLE RUDOLPH #82



POSITION: TIGHT END HEIGHT/WEIGHT: 6-6/265 DOB: 11-9-89

HOMETOWN: CINCINNATI, OH

GS

2014 GP/GS 9/8

Career GP/GS	Playoffs GP/
48/40	1/1

 Became 5th Viking to earn Pro Bowl MVP honors and is only the 4th Vikings TE selected to play in the all-star game.

• The 1st TE drafted in the 2011 rookie class.

• Highly-recruited basketball player in high school declined scholarship offers from ACC powers to pursue football.

OFF THE FIELD Majored in management-consulting at Notre Dame and is 2 semesters shy of earning his degree...Member of National Honor Society at Cincinnati's Elder High...Active with the Vikings Fuel Up To Play 60 initiative with the Vikings and Midwest Dairy Association, a program that works with local schools to raise awareness about proper diet and physical fitness...Has worked closely with the Minnesota Muscular Dystrophy Association "Muscle Team".

HONORS Selected for Pro Bowl in 2012...Named Pro Bowl MVP in 2012...Earned All-Rookie honors from Pro Football Weekly and National Football Post.

PRO Selected to **2013 Pro Bowl** and named **Pro Bowl MVP**, an honor only won by 4 other Vikings- Fran Tarkenton, Ahmad Rashad, Randy Moss and Adrian Peterson...Tied for 3rd with Stu Voigt for most career TDs by a TE with 17...Has caught a TD from 4 different Viking starting QBs since 2011 (Christian Ponder, Joe Webb, Matt Cassel and Teddy Bridgewater)...In 2012, scored 9 TDs, the 2nd-most in a season by a Vikings TE and tied for the 2nd-most by an NFL TE in 2012...Tied Vikings record for TDs in a game by a TE with 2 vs. San Francisco (g/23/12)...Scored all 3 of his TDs in the final 7 games of his rookie year...Was the 1st TE selected in the 2011 NFL Draft... Selected #43 overall, the 2nd-highest drafted TE in Vikings history behind Hal Bedsole (#19 overall) in 1964...Entered the NFL draft following his junior season at ND.

2014 Opened the season with a 7-yard TD reception from Matt Cassel in win at St. Louis (9/7)...Would be hampered by sports hernia and ankle injuries that would hold him out 7 weeks during the season...Had season-high 7 receptions and 69 receiving yards at Detroit (12/14)...2nd TD of the season came vs. Carolina (11/30) on the opening drive on a 4-yard TD toss from Teddy Bridgewater...Appeared in 9 games, making 8 starts.

2013 Had promising season cut short by injury after 30 catches and 3 TDs in the opening 8 games of the season...Placed on injured reserve on 12/9...Inactive for 5 games after foot injury suffered at Dallas...Caught 31-yard TD at Dallas (11/3), his longest play of the season, and injured foot on play...Hauled in 1st TD of the season on 20-yarder from Ponder at Chicago (9/15)... Started season opener at Detroit (9/8) and caught 2 passes... Hauled in career-best 9 catches for career-best 97 yards and a 23-yard TD vs. Carolina (10/13)...Led team with 4 catches for 51 yards vs. Green Bay (10/27).

2012 Tabbed as **Pro Bowl MVP** after a 5-reception, 122-yard 1-TD effort in the all-star game...Late addition to Pro Bowl roster for NFC...Had breakout season with 9 TDs, the 2nd-most by a Vikings TE in a season in team history...His 9 TD catches were tied for 2nd-most by a TE in the NFL in 2012...Had career-best 2 TD catches vs. San Francisco (9/23), matching the Vikings single-game best by a TE...caught a TD pass and 2-point conversion pass at Washington (10/14)...Hauled in 6-yard TD pass with :31 remaining in game at Indianapolis (9/16) to tie game 20-20 after being down 20-6 entering the 4th quarter of game that Colts won on late FG 23-20...Pulled in career-high 7

COLLEGE: NOTRE DAME ACQUIRED: D2 (#43) '11 NFL SEASON: 5 VIKINGS SEASON: 5

catches vs. Detroit (11/11) and had a then career-best 67 yards vs. Jacksonville (9/9) in the season opener.

2011 Earned All-Rookie honors from Pro Football Weekly and National Football Post...Assumed larger role in offense as season progressed, catching all 3 of his TDs in the final 7 games of the season...Started 8 games and played in 15...Snared seasonlong 41-yard pass at Kansas City (10/2)...Had season-high 3 catches in 5 games...Scored 1st career TD on 1-yard pass from fellow rookie Christian Ponder vs. Oakland (11/20)...Hauled in TDs vs. Denver (12/4) and at Washington (12/24).

COLLEGE Ended 3-season Notre Dame career ranked among the all-time leading TEs in school history...Set ND record for receiving yards in a game by a TE vs. Michigan in 2010 with 164 yards...Ranks 2nd for receptions in a game by an Irish TE with 8 catches vs. Michigan and at Michigan State in consecutive games in 2010...Hauled in the 2nd-longest pass play in Notre Dame history with a 95-yard TD vs. Michigan in 2010...Was just shy of the school-record 96-yard pass play...His 90 career receptions are the 4th-most by a TE in ND history and his 1,032 career receiving yards are 4th-most...His pair of 8-catch games fell 1 reception short of the ND record for a TE of 9 receptions in a game...Is only the 4th Irish TE to break the 1,000-yard career yardage plateau...Had promising junior season derailed by hamstring injury that ended his season after 6 games..Became the 1st Irish true freshman TE to start a season opener in 2008.

PREP Productive in 2 sports at Cincinnati's Elder High... Selected to play in US Army All-America game...Earned 1st Team All-America honors by USA Today as a senior TE...Named 2nd-Team All-State by AP...Named conference basketball player of the year 3 times as a prep...Ended high school career as the 2nd-leading scorer in Elder High history and the 2nd player to break the 1,000-point mark.

RUDOLPH THE END ZONE REINDEER

Kyle Rudolph has been a scoring threat since entering the NFL in 2011, highlighted by his 9-TD season in 2012. He continues to climb the Vikings record book as he enters 2015.

VIKINGS CAREER TD RECEPTIONS BY TEs

PLAYER	TDs
Steve Jordan	
Visanthe Shiancoe	
Kyle Rudolph	
Stu Voigt	17

VIKINGS SINGLE-SEASON TD RECEPTIONS BY TES	
PLAYER, YEAR TDs	
Visanthe Shiancoe, 200911	
Kyle Rudolph, 2012	
loe Senser. 1981	

VIKINGS PRO BOWL TEs

PLAYER	SEASON
loe Senser	1981
Steve Jordan 1986, '87, '88, '8	39, '90, '91
Byron Chamberlain	2001
Kyle Pudolph	

VIKINGS PRO BOWL MVPs

SEASON
1964
1978
1999
2007
2012

RUDOLPH'S NFL TOTALS

		RECE	IVING		
Year GP/GS	No.	Yds.	Avg.	Lg	TD
2011 (Min)15/8	26	249	9.6	41	3
2012 (Min) 16/16	53	493	9.3	29	9
Playoffs1/1	3	42	14.0	23	0
2013 (Min)8/8	30	313	10.4	31t	3
2014 (Min)9/8	24	231	9.6	23	2
Totals48/40	133	1,286	9.7	41	17
Playoffs1/1	3	42	14.0	23	0

SINGLE-GAME CAREER HIGHS

Receptions	9	. vs. Carolina, 10/13/13
Receiving Yards	97	. vs. Carolina, 10/13/13
Long Reception	41	. @ Kansas City, 10/2/11
Long TD Reception	.31t	. @ Dallas, 11/3/13
TD Receptions	2	. vs. San Francisco, 9/23/12
2-Point Conversion	1	. @ Washington, 10/14/12

RUDOLPH'S CAREER GAME-BY-GAME (* starts)

RUDOLPH'S TOUCHDOWNS	
GAME	PLAY
vs. Oakland, 11/20/11	1 pass from C. Ponder
vs. Denver, 12/4/11	. 19 pass from C. Ponder
@ Washington, 12/24/11	17 pass from J. Webb
@ Indianapolis, 9/16/12	6 pass from C. Ponder
vs. San Francisco, 9/23/121 p	ass, 2 pass from C. Ponder
vs. Tennesssee, 10/7/12	. 15 pass from C. Ponder
@ Washington, 10/14/12	1 pass from C. Ponder
vs. Detroit, 11/11/12	20 pass from C. Ponder
@ Chicago, 11/25/12	2 pass from C. Ponder
@ Green Bay, 12/2/12	
@ Houston, 12/23/12	3 pass from C. Ponder
@ Chicago, 9/15/13	20 pass from C. Ponder
vs. Carolina, 10/13/13	
@ Dallas, 11/3/13	
@ St. Louis, 9/7/14	7 pass from M. Cassel
vs. Carolina, 11/30/144 p	ass from T. Bridgewater
Total	

2011 MINNESOTA No.	Yards	Avg.	Long	TD	2013 MINNESOTA No. Yards Avg.	Long	TD
9/11 @ San Diego0	0	0.0	0	0	9/8 @ Detroit*	21	0
9/18 Tampa Bay1	15	15.0	15	0	9/15 @ Chicago* 3 42 14.0	20t	1
9/25 Detroit	39	13.0	20	0	9/22Cleveland*5 28 5.6	9	0
10/2 @ Kansas City 3	44	14.7	41	0	9/29 Pittsburgh*2 6 3.0	6	0
10/9 Arizona0	0	0.0	0	0	10/13 Carolina*	23t	1
10/16 @ Chicago	20	10.0	18	0	10/21 @ NY Giants*	21	0
10/23 Green Bay0	0	0.0	0	0	10/27 Green Bay*4 51 12.8	17	0
10/30 @ Carolina 2	15	7.5	13	0	11/3 @ Dallas* 2 35 17.5	31t	1
11/14 Green Bay	37	12.3	21	0	11/7 Washington INACTIVE		
11/20 Oakland 3	7	2.3	4	1	11/17 @ Seattle INACTIVE		
11/27 @ Atlanta IN	ACTIVE				11/24 @ Green Bay INACTIVE		
12/4 Denver1	19	19.0	19t	1	12/1 Chicago INACTIVE		
12/11 @ Detroit1	0	0.0	0	0	12/8 @ Baltimore INACTIVE		
12/18 New Orleans 2	15	7.5	8	0	12/15 Philadelphia INJURED RESERVE		
12/24 @ Washington 2	23	11.5	17t	1	12/22 @ Cincinnati INJURED RESERVE		
1/1/12 Chicago 3	15	5.0	9	0	12/29 Detroit INJURED RESERVE		
Totals GP/GS: 15/8	249	9.6	41	3	Totals GP/GS: 8/8	31t	З
2012 MINNESOTA No.	Yards	Avg.	Long	TD	2014 MINNESOTA No. Yards Avg.	Long	TD
9/9 Jacksonville*	67	13.4	29	0	9/7@ St. Louis*	9	1
9/16 @ Indianapolis* 3	35	11.7	15	1	9/14 New England*	17	0
9/23 San Francisco*	36	7.2	16	2	9/21@ New Orleans*	10	0
9/30 @ Detroit*	8	4.0	7	0	9/28 Atlanta INACTIVE		
10/7 Tennessee*4	23	5.8	15t	1	10/2 @ Green Bay INACTIVE		
10/14 @ Washington* 6	56	9.3	18	1	10/12 Detroit INACTIVE		
10/21 Arizona*0	0	0.0	0	0	10/19@ Buffalo INACTIVE		
10/25 Tampa Bay* 2	17	8.5	12	0	10/26 @ Tampa Bay INACTIVE		
11/4 @ Seattle*0	0	0.0	0	0	11/2 Washington INACTIVE		
11/11 Detroit*	64	9.1	20t	1	11/16@ Chicago0 0 0.0	0	0
11/25 @ Chicago* 5	55	11.0	25	1	11/23 Green Bay* 3 50 16.7	23	0
12/2 @ Green Bay*6	51	8.5	21	1	11/30 Carolina* 2 7 3.5	4t	1
12/9 Chicago*0	0	0.0	0	0	12/7 NY Jets* 2 9 4.5	6	0
12/16 @ St. Louis*	22	7.3	14	0	12/14 @Detroit* 7 69 9.9	21	0
12/23 @ Houston*	39	13.0	27	1	12/21 @ Miami INACTIVE		
12/30 Green Bay* 2	20	10.0	10	0	12/28 Chicago*0 0 0.0	0	0
Totals GP/GS: 16/16 53	493	9.3	29	9	Totals GP/GS: 9/824 231 9.6	23	2
PLAYOFFS							
1/5/13 @ Green Bay3	42	14.0	23	0			

COACHES



INT



ANDREW SENDEJO #34



POSITION: SAFETY HEIGHT/WEIGHT: 6-1/210 DOB: 9-9-87

HOMETOWN: SAN ANTONIO, TX

2014 GP/GS 16/3 Career GP/GS 50/13 (2/0-DAL; 48/13-MIN)

Playoffs GP/GS 1/0 (1/0-MIN)

• Started career-best 10 games and played in all 16 in 2013.

• Had career-best 17 tackles vs. Washington (11/7/13).

Began pro career with UFL's Sacramento Mountain Lions.

OFF THE FIELD Took part in Vikings annual Arctic Blast snowmobile rally during the 2014 offseason...Teammates at Rice with Corey Frazier, son of former Vikings Head Coach Leslie Frazier...Earned degree in sports management from Rice...Plays guitar and piano in his free time...Has extensive background in martial arts and his father was an instructor.

HONORS Named Vikings Special Teams Player of the Year in 2014.

PRO Had career-best 17 tackles to lead team in win vs. Washington (11/7/13) on Thursday Night Football...Earned 1st career starts in 2013, starting 10 of the career-high 16 games he played on the season-9 in place of Harrison Smith and 1 in place of Jamarca Sanford...Played in 13 games and the Wild Card playoff in 2012...Regular contributor on special teams...Led the team in special teams tackles in 2014 with 13...Saw action in 3 games for the Vikings in 2011...Played 2 games as a rookie in 2010 for Dallas...Began pro career with UFL's Sacramento Mountain Lions in 2010 under Dennis Green.

2014 Led the team with 13 special teams tackles...Appeared in all 16 games, making 3 starts...Forced his 1st career fumble close to the goal line vs. NY Jets (12/7) that was recovered by Captain Munnerlyn and kept the Jets out of the end zone...Season-high 10 tackles at Detroit (12/14)...Had 3 games with multiple special teams tackles.

2013 Ranked 3rd on team and led Vikings DBs with 104 tackles despite not starting a game until the 4th week of the season and 3rd on team with 13 special teams stops...Led team with 12 tackles at Seattle (11/17)...Had 4 games with 10+ tackles...Snared 1st career INT at Baltimore (12/8)...Started and had career-high 17 tackles vs.

Washington (11/7) on Thursday Night...Started on Sunday Night vs. Green Bay (10/27) and had 13 tackles...Started 1st NFL game vs. Pittsburgh (9/29) in International Series game at London...Started on Monday Night at NY Giants (10/27) in place of injured Smith...Replaced Sanford mid-game following injury vs. Cleveland (9/22).

COLLEGE: RICE

NFL SEASON: 5

ACQUIRED: FA '11

VIKINGS SEASON: 4

2012 Ranked 4th on team with 11 special teams tackles...Played in career-best 13 games and played in 1st career playoff game in Wild Card matchup at Green Bay (1/5/13)...Missed a pair of games with ankle injury in Weeks 4-5 but bounced back to play in final 11 regular season games...Had a pair of special teams stops in Wild Card playoff game.

2011 Played in 3 games with the Vikings and was inactive for 2... Played in 1st game for Vikings in his 2nd week with the team at Detroit (12/11)...Saw time in the final 2 games of season at Washington (12/24) and vs. Chicago (1/1/12)...Signed by Vikings on 11/29...Spent preseason with Dallas, released before regular season...Joined NV Jets on 9/4 and was inactive for season opener vs. Dallas (9/11)... Released by Jets and signed to their practice squad on 9/14 before his release on 9/27.

2010 Made NFL debut as a rookie with Dallas...Moved from Dallas practice squad to 53-man roster on 11/29...Played in a pair of game, notching a special teams tackle vs. Washington (12/19)...Played in 1st career game vs. Philadelphia (12/12)...Spent time with Sacramento Mountain Lions of the UFL...Tied for 2nd in UFL in tackles.

COLLEGE Ended collegiate career as an honorable mention All-Conference USA choice as a junior and senior...Left Rice ranked tied for 2nd in career tackles and tied for 7th in career INTS...Promising senior season was cut short by injury, playing in only 7 games...Notched 318 tackles, 9 INTs, 2 sacks and 7 FFs in his tenure at Rice...Started all 12 games as a true freshman en route to Freshman All-America honors.

PREP Standout in football, track and soccer at Smithson Valley High in Spring Branch, TX...Named honorable mention All-State as a junior and senior...Earned county Defensive Player of the Year as a senior.

SENDEJO'S NFL TOTALS

	Tacki	es								Special
YearGP/GS	Solo	Asst.	Total	Sacks	INTs	PBU	TFL	QBH	FF/FR	Teams
2010 (Dal)2/0	0	0	0	0.0	0	0	0	0	0/0	1
2011 (Min)3/0	0	0	0	0.0	0	0	0	0	0/0	3
2012 (Min) 13/0	0	0	0	0.0	0	0	0	0	0/0	11
Playoffs1/0	0	0	0	0.0	0	0	0	0	0/0	2
2013 (Min)16/10	67	37	104	0.0	1 (1)	4	4.0	1	0/0	13
2014 (Min)16/3	14	6	20	0.0	0	1	0.0	1	1/0	13
Totals 50/13	81	43	124	0.0	1 (1)	5	4.0	2	1/0	41
Playoffs1/0	0	0	0	0.0	0	0	0	0	0/0	2

SINGLE-GAME CAREER HIGHS

Solo Tackles Interceptions	17 vs. Washington, 11/7/13 16 vs. Washington, 11/7/13 1 @ Baltimore, 12/8/13	GAME @ Baltimo Total
Passes Defensed	3@ Baltimore, 12/8/13	
Forced Fumble	1 vs. New York Jets, 12/7/14	
Tackles for Loss	14 times, last vs. Philadelphia, 12/1	15/13
Special Teams Tackles	3 vs. Chicago, 12/9/12; vs. Green Bay	y, 10/27/13

SENDEJO'S INTERCEPTION GAMEQB @ Baltimore, 12/8/13......Joe

@ Baltimore, 12/8/13 Joe Flacco



MARCUS SHERELS #35

POSITION: CORNERBACK HEIGHT/WEIGHT: 5-10/175 DOB: 9-30-87 HOMETOWN: ROCHESTER. MN

COLLEGE: MINNESOTA ACQUIRED: UDFA '10 NFL SEASON: 5 VIKINGS SEASON: 5

2014 GP/GS 16/0

COACHES

(ICKOFF

EXECUTIVES

LECORDS

IY PLAYOF

GS Career GP/GS 65/7

GS Playoffs GP/GS 1/0

• His 10.5-yard punt return average is tops in Vikings history.

 Is only the 3rd Vikings player to have multiple punt return TDs in a career, joining David Palmer and Mewelde Moore- each with 2 scores.

 Set Vikings record with a 15.2 PR avg. in 2013, ranked 2nd-best in NFL for the season, and became the 1st Vikings PR man to have 2 returns of 50+ in a season.

 Local product attended Rochester John Marshall High and University of Minnesota. His brother, Mike, is LBs coach at the University of Minnesota and the brothers were teammates with the Golden Gophers.

OFF THE FIELD Earned bachelor's degree in political science in spring 2010...Aspires to attend law school after his playing career...Older brother, Mike, played LB for the Gophers from 2004-07 and captained the team as a junior and senior. He was invited to Vikings rookie mini camp for a tryout in 2008... Brother, Mike, now serves on Gophers coaching staff, coaching LBs...Earned Academic All-Big Ten as a sophomore...Joins Adam Thielen (Detroit Lakes), Carter Bykowski (Eden Prairie) and Isaac Fruechte (Caledonia) as the Minnesota in-state products on the Vikings roster.

PRO Started career-high 4 games in 2013...Set Vikings singleseason record with a 15.2 PR avg, breaking the previous mark of 13.2 set by David Palmer in 1995...Ranks 1st in Vikings history with a 10.5 career punt return avg. (114 for 1,196)...Tied for team record with 4 career PRs of 50+ and set team mark with 2 PRs of 50+ in a season...Notched the 3rd-longest PR TD in club history with 86-yarder at NY Giants (10/21)...Set Vikings single game record with 119 punt return yards on Monday Night Football at NY Giants (10/21)...Joins only David Palmer (2) and Mewelde Moore (2) as only players in team history to have multiple punt return TDs in their careers...Became the 10th player in Vikings history to return a punt for a TD with a 77-yard return for a score at Detroit (9/30/12), the 7th-longest punt return in team history and the 6th-longest PR TD in team history...Notched 1st Vikings PR TD since 2008...Set Vikings preseason record with a 109-yard KOR TD vs. Tennessee in the 2013 preseason finale at MOA Field ... Worked his way up from rookie free agent to seeing game action in 2010 regular season finale at Detroit (1/2/11)...Signed as a rookie free agent on 5/4/10 after performance in Vikings rookie camp where he participated on a tryout basis.

2014 Became the franchise leader in career punt return average with a 10.5 (114 for 1,196) average...11.0 punt return average on the season...Tied for 6th in the NFL, 3rd in the NFC, in punt return average...Longest punt return came at Detroit (12/14) with a 35-yard return...Returned 4 kickoffs for 110 yards a 27.5 average and a long return of 46 yards at Green Bay (10/2)...4th on the team with a career-high 11 special teams tackles while adding 1 forced fumble...Appeared in all 16 games.

2013 Set team record with a 15.2 avg on PRs for the season, breaking the previous mark by 2 yards per return (David Palmer, 13.2 in 1995)...Tied Vikings career record with his 2nd career PR TD, an 86-yard score at NY Giants (10/21)...Set team record for single-game PR yards with 119 at NY Giants (10/21)...Set Vikings mark with 2 PRs of 50+ yards on season and is tied for club's career record with 4 PRs of 50+ for his career...Snared 1st

career INT at Baltimore (12/8)...Had a pair of 8-tackle games during season, at Dallas (11/3) and at Cincinnati (12/22)... Notched 4 tackles at Green Bay (11/24)...Started at RCB for International Series game in London vs. Pittsburgh (9/29)... Stepped in for injured Chris Cook vs. Cleveland (9/22) and tied for team-high with career-best 10 tackles, including 9 solos and led team with 4 passes defensed...Had 2 tackles and a TFL vs. Green Bay (10/27) on Monday Night Football.

2012 Handled all punt return duties and tied for team-high in kickoff returns with 16...Ranked 7th in NFC in PR average at 9.0 yards per...Scored 1st career TD on a 77-yard punt return at Detroit (9/30), helping match a Vikings record with a punt return and KO return in the same game when Percy Harvin also scored on a 105-yard KOR TD...The Vikings set an NFL record by posting their 3rd all-time game with a PR TD and KO return TD in the same game in club history...His 77-yard PR TD was the 1st since 2008 for the Vikings and ranks as the 7th-longest PR in team history...Returned 16 kickoffs during the season, tied with Percy Harvin for the team-lead...Had a pair of season-long 41-yard KO return during season, vs. Detroit (11/11) and vs. Green Bay (12/30)...Along with 77-yard PR score, he notched a 25-yard PR vs. Green Bay (12/30) in regular season finale.

2011 Moved from special teams role to start 3 games as a CB or nickel back as injuries took their toll on the Vikings backfield... Handled all punt return duties and tied for 2nd on team with 16 kickoff returns...Earned 1st career start vs. Arizona (10/9), the 1st win of the season...Notched the Vikings longest punt return of season with 53-yarder vs. Detroit (9/25) and the 3rd-longest kickoff return with a 78-yarder at Carolina (10/30)...Helped Vikings post a team-record 26.9-yard kickoff return average as a team...Started other 2 games of season vs. New Orleans (12/18) and at Washington (12/24)...Notched 1st career sack against Aaron Rodgers vs. Green Bay (10/23)...Had then careerhigh 6 tackles vs. New Orleans (12/18)...Tied for 6th in Vikings history with 90 punt return yards in a game vs. Detroit (9/25)... Helped Vikings special teams unit lead the NFL with 3 players posting a 60+ kickoff return during the season, joining Percy Harvin (104, 103t), Lorenzo Booker (68) and adding a 78-yarder himself...Had season-high 5 punt returns vs. Oakland (11/20).

2010 Impressed the Vikings coaches enough to earn a spot on the 2010 practice squad...Released on 9/28/10 but was re-signed to the practice squad 10/13/10...Spent a total of 15 weeks on the 8-man practice squad in 2010...Signed to the Vikings' active roster on 12/31/10 and made his NFL debut in Detroit on 1/2/11.

COLLEGE Worked his way from walk-on to full-time starter as a junior and senior at CB for the Gophers...Excelled on special teams during career as a return man and in coverage...Had a pair of INTs as a junior and senior...Notched an 88-yard fumble return as a senior.

PREP Earned Honorable Mention All-State as a senior RB at Rochester John Marshall...Standout in basketball.

SHERELS' NFL TOTALS

	Tack	es								Special
YearGP/GS	Solo	Asst.	Total	Sacks	INTs	PBU	TFL	QBH	FF/FR	Teams
2010 (Min)1/0	0	0	0	0.0	0	0	0	0	0/0	0
2011 (Min)16/3	20	4	24	1.0	0	3	0	0	0/0	6
2012 (Min) 16/0	2	3	5	0.0	0	2	0	0	0/0	6
Playoffs1/0	0	0	0	0.0	0	0	0	0	0/0	1
2013 (Min) 16/4	39	7	46	0.0	1 (0)	14	2.0	0	1/0	7
2014 (Min) 16/0	0	0	0	0.0	0	0	0	0	0/0	11
Totals65/7	61	14	75	1.0	1 (0)	19	2.0	0	1/0	30
Playoffs1/0	0	0	0	0.0	0	0	0	0	0/0	1

Punt Returns				Kickoff Returns						
Year PR	FC	Yds	Avg	Long	TD	KOR	Yds	Avg	Long	TD
2011 (Min)33	20	277	8.4	53	0	16	445	27.8	78	0
2012 (Min)32	27	287	9.0	77t	1	16	422	26.4	41	0
Playoffs3	5	25	8.3	17	0	2	60	30.0	37	0
2013 (Min)22	26	335	15.2	86t	1	0	0	0.0	0	0
2014 (Min)27	26	297	11.0	35	0	4	110	27.5	46	0
Totals114	100	1,196	10.5	86t	2	36	977	27.1	78	0
Playoffs3	5	25	8.3	17	0	2	60	30.0	37	0

SINGLE-GAME CAREER HIGHS

Punt Returns	6 at Houston, 12/23/12
Punt Return Yards	119 at NY Giants, 10/21/13
Long Punt Return	86t at NY Giants, 10/21/13
Kickoff Returns	5 vs. Denver, 12/4/11
Kickoff Return Yards	124 vs. Green Bay, 12/30/12
Long Kickoff Return.	78 at Carolina, 10/30/11
Tackles	10 vs. Cleveland, 9/22/13
Sack	1.0 vs. Green Bay, 10/23/11
Tackle For Loss	1.0 2x, last vs. Green Bay, 10/27/13
Interception	1 at Baltimore, 12/8/13
Pass Defensed	4 vs. Cleveland, 9/22/13

FOR THE RECORD

Marcus Sherels set the Vikings record for punt return yardage in a game at the NV Giants (10/21/13) on Monday Night Football. Sherels notched an 86-yard TD in the game, the 3rdlongest punt return in team history, en route to breaking the team record for yards in a game which stood since 1968. He tied the team record in the game with his 2nd career PR TD, matching Mewelde Moore and David Palmer's career marks.

VIKINGS PR YARDS IN A GAME

PLAYERS GAME YARDS	
Marcus Sherels, at NY Giants, 10/21/13 119	
Charlie West, vs. Washington, 11/3/68107	
Leo Lewis, vs. Tampa Bay, 10/1/89101	

VIKINGS CAREER PUNT RETURNS

PLAYER	RETURNS
Leo Lewis	194
David Palmer	162
Charlie West	123
Marcus Sherels	114

VIKINGS CAREER PUNT RETURN YARDS

PLAYER	YARDS
Leo Lewis	
David Palmer	
Marcus Sherels	1,196

SHERELS' TOUCHDOWNS

GAME	PLAY
@ Detroit, 9/30/12	
@ NY Giants, 10/21/13	
Total	

SHERELS' SACK

GAME	OB	SACK
vs. Green Bay, 10/23/11		

SHERELS' INTERCEPTION

GAME	QB	INT
@ Baltimore, 12/8/13		
Total		1 (0)

SPECIAL TEAMS SPARKS

Marcus Sherels teamed with Percy Harvin in a 2012 game at Detroit to match a Vikings record by scoring TDs on a punt return and kickoff return in the same game. The punt return TD was the 1st of Sherels career, a feat he matched a season later. The return man from Rochester holds the Viking singleseason and career punt average records and is tied for the career PR TDs mark.

VIKINGS KOR AND PR TDs IN A GAME

DYNAMIC DUO

Marcus Sherels and Cordarrelle Patterson both hold the #1 spot in franchise history and career punt return and kickoff return average, respectively.

VIKINGS CAREER PUNT RETURN AVERAGE

PLAYERS, YEARS	PR AVG.
Marcus Sherels, 2011-15	
Mewelde Moore, 2004-07	

VIKINGS CAREER KICK RETURN AVERAGE

PLAYERS, YEARS	PR AVG.
Cordarrelle Patterson, 2013-14	29.4
Percy Harvin, 2009-12	27.9

KICKOFF

COACHES

2014 SEASON

RECORDS

ACTIONS SPEAK LOUDER THAN WORDS

Marcus Sherels has made a splash in the Vikings record book in his 4 seasons as the primary punt return man. He is tied for the team record with 2 PR TDs in his career with Mewelde Moore and David Palmer.

VIKINGS SINGLE-SEASON PUNT RETURN AVERAGE

PLAYER, SEASON, RETS/YDSAVO	G
Marcus Sherels, 2013, 22/33515.2	2
David Palmer, 1995, 26/34213.2	2
David Palmer, 1997, 34/44413.	1

VIKINGS CAREER PUNT RETURN AVERAGE

PLAYER, RETS/YDS	AVG
Marcus Sherels (114/1,196)	10.5
Mewelde Moore (74/768)	
David Palmer (162/1,610)	
Billy Butler (55/545)	

VIKINGS CAREER PUNT RETURNS OF 50+ YARDS

PLAYER 50+ RETURN	IS
Marcus Sherels	4
David Palmer	4
Leo Lewis	3
Charlie West	З

2013-14 NFL PUNT RETURN AVERAGE

PLA	YER	AVG
Dev	in Hester, Chicago/Atlanta	
Mic	ah Hyde, Green Bay	
Mai	rcus Sherels, Minnesota	

SHERELS TOPS VIKINGS RETURN LIST

PUNT RETURN TDs IN VIKINGS HISTORY	
Marcus Sherels, at NY Giants (10/21/13)	86t
Marcus Sherels, at Detroit (9/30/12)	77t
Bernard Berrian, at Arizona (12/14/08)	82t
Mewelde Moore, vs. New England (10/30/06)	71t
Mewelde Moore, at NY Giants (11/13/05)	71t
Nate Burleson, at Indianapolis (11/8/04)	91t
Randy Moss, at Kansas City (12/12/99)	64t
David Palmer, at NY Giants (9/29/96)	69t
David Palmer, at Detroit (11/23/95)	74t
Leo Lewis, vs. Atlanta (11/22/87)	78t
Charlie West, vs. Washington (11/3/68)	98t
Billy Butler, vs. San Francisco (9/29/63)	60t
Hugh McElhenny, at Chicago (12/17/61)	81t

LONGEST PUNT RETURNS IN VIKINGS HISTORY

Charlie West, vs. Washington (11/3/68)	98t
Nate Burleson, at Indianapolis (11/8/04)	91t
Marcus Sherels, at NY Giants (10/21/13)	86t
Bernard Berrian, at Arizona (12/14/08)	82t
Bob Grim, vs. NY Giants (11/5/67)	
Hugh McElhenny, at Chicago (12/17/61)	81t
Leo Lewis, vs. Atlanta (11/22/87)	78t
Marcus Sherels, at Detroit (9/30/12)	77t

CAREER PUNT RETURN TDs IN VIKINGS HISTORY

David Palmer 2	
Mewelde Moore 2	
Marcus Sherels 2	



Pictured above are the 4 Minnesota natives on the Vikings roster as the team heads into training camp, WR Adam Thielen (Detroit Lakes), T Carter Bykowski (Eden Prairie), CB Marcus Sherels (Rochester) and WR Isaac Fruechte (Caledonia).

COACHES

RECORDS

HISTORY

HARRISON SMITH #22



POSITION: SAFETY HEIGHT/WEIGHT: 6-2/214 DOB: 2-2-89

HOMETOWN: KNOXVILLE, TN

2014 GP/GS 16/16

 Career GP/GS
 Playoffs GP/GS

 40/39
 1/1

• Led the team with 5 interceptions and 120 tackles in 2014.

• Earned All-Rookie honors in 2012 and tied for Vikings rookie record with a pair of INT return TDs on the season.

 Is 1 of 5 DBs drafted in 1st Round by the Vikings- joining Joey Browner, Dewayne Washington and teammates Xavier Rhodes and Trae Waynes.

 1st DB to lead the team in tackles since Corey Chavous did so in 2003.

OFF THE FIELD Graduated with a managent-entrepreneurship degree in 2011 and was enrolled in graduate studies program during the 2011 season...His aunt, Elaine Hendrix, is an actress and has appeared in such films and shows as Friends, NCIS, and The Parent Trap...Active with hospital visits to the U of M Masonic Children's Hospital and assisted with the Greenway Gridiron Gallop Sk race on Father's Day...Currently in pursuit of his pilots license.

HONORS Named All-Rookie in 2012 by Pro Football Weekly/ PFWA and National Football Post...Voted by teammates as Vikings Children's Fund Rookie of the Year in 2012.

PRO Led the team in tackles and interceptions in 2014...Tied for 3rd in the NFL with 5 INTs and 2nd in INT return yards with 150 in 2014...Only player in the NFL in 2014 with at least 3 sacks and 3 INTs...Career-long INT return at St. Louis (9/7/14) when taking a Austin Davis pass 81 yards for a TD...3 INT TDs is tied for tops in franchise history...His 3 INT returns of 50+ yards is a Vikings record...5 INTs in 2014 is most by a Vikings safety since Darren Sharper snagged 9 in 2005...Earned **AII-Roold**e honors in 2012...Tied Vikings rookie record with 2 INT return TDs on the season and was 1 shy of the team record for a season... Returned 2 of his opening 3 NFL INTs for TDs...Became 1st Vikings rookie safety to start all 16 games in a season...Selected #29 overall in 2012 by the Vikings...Became just the 3rd Notre Dame player and 3rd DB chosen by the Vikings in the 1st round in team history.

2014 Led the team with a career-high 5 INTs, that ranked tied for 3rd in the NFL and tied for 2nd in the NFC...His 150 INT return yards was 2nd best in the NFL...Led the team in tackles for the 1st time in his career...Career-highs in tackles (120), solo tackles (82), sacks (3.0), TFLs (4.0) and INTs (5)...Was the only player in the NFL to have at least 3 INTs and 3 sacks...His 5 INTs is the most by a Vikings safety since Darren Sharper had 9 in 2005...Played a major role in improving the Vikings pass defense from 31st in 2013 to 7th in 2014...Career-long INT return for a TD Week 1 at St. Louis (9/7) when taking back an Austin Davis pass 81 yards for a TD, 9th longest INT return in team fixtory...His 5 INT returns of 50+ yards is a team record...Set a career-high in tackles vs. New England (9/14) with 13...His 2 TFLs vs. Carolina (11/30) was a career-high...B passes defensed

COLLEGE: NOTRE DAME ACQUIRED: D1b (#29) '12 NFL SEASON: 4 VIKINGS SEASON: 4

against Drew Brees at New Orleans (9/21) was a career-high... Started all 16 games.

2013 Averaged over 8 tackles per game, notching 66 in 8 games played...Returned to the field for the final 3 games of regular season, coming back vs. Philadelphia (12/15) in upset win over playoff-bound Eagles...Vikings went 2-1 in final 3 games of season...Missed 8 games as he recovered from injury yet finished 5th on team in tackles...Suffered injured toe vs. Carolina (10/13) and was placed on injured reserve for recall... Grabbed 2nd INT in consecutive games vs. Cleveland (9/22)... Snagged 1st INT of season at Chicago (10/15) when he picked off Jay Cutler...Started season opener at Detroit (9/8) and led DBs with 10 tackles...Intercepted multiple passes (2) for the 2nd time in his career, finishing 2nd on the team.

2012 Impact rookie had record-setting debut...Started all 16 games and Wild Card playoff game...Tied Vikings rookie record with 2 INT-return TDs and was 1 shy of overall club record for a season...Ranked tied for 3rd in NFL with pair of INT-return scores and ranked 2nd among NFL rookies...Led all NFL safeties with 2 INTs return TDs...Ranked 2nd on team with 129 tackles and led team with 87 yards on INT returns while matching the team-high with 3 INTs...Set Vikings record with 16 starts by a rookie safety, passing previous high of 14 by Chuck Lamson in 1962....Ranks 3rd in INT return yards by a Vikings rookie...Had 10+ tackles in 5 games on the season and season-high 12 stops at Green Bay (12/2) and at St. Louis (12/16)...Notched lone sack at Houston (12/23), catching Matt Schaub.

COLLEGE Started in 47 of his 51 collegiate contests...Is the only player in Irish history to register more than 200 tackles (309), 15 TFLs (18.5) and 15 pass breakups (28) in a career...Was the lone captain of the 2011 Fighting Irish, an honor that has only been bestowed on 4 players at Notre Dame in the past 40 years...Split time at Notre Dame at outside linebacker and safety 6 games into the 2009 season...Started final 38 games... Ranks 2nd in ND history with 28 career pass breakups...Is 9th all-time with 309 career tackles...Had 3 INTs vs. Miami in 2010 Sun Bowl, setting ND single-game record.

PREP Named the Gatorade Player of the Year in Tennessee in 2006...Attended Knoxville Catholic High School...Honored as 2006 American General Tennessee Mr. Football Back of the Year after rushing for 1,340 yards and 19 TDs...Named 2006 Tennessee Class 3A All-State DB...East Tennessee HS Player of the Year in 2007...Earned Tennessee Class 3A 1st-team All-State honors as a junior...Played basketball.

SMITH'S NFL TOTALS

	Tackl	es								Special	
YearGP/GS	Solo	Asst.	Total	Sacks	INTs	PBU	TFL	QBH	FF/FR	Teams	
2012 (Min)16/16	79	50	129	1.0	3 (87)	13	2.0	5	1/1	9	
Playoffs1/1	7	1	8	0.0	0	0	2.0	0	0/0	0	
2013 (Min)8/7	50	16	66	0.0	2 (4)	3	2.0	0	1/1	5	
2014 (Min)16/16	82	38	120	3.0	5 (150)	9	4.0	3	1/0	1	
Totals 40/39	211	104	315	4.0	10 (241)	25	8.0	8	3/2	15	
Playoffs 1/1	7	1	8	0.0	0	0	2.0	0	0/0	0	

KICKOFF

STAFF

^oLAYERS

ROOKIES

SINGLE-GAME CAREER HIGHS

Tackles 13vs. New England, 9/14/14
Solo Tackles
Interception
Long INT Return81t@ St. Louis, 9/7/14
INT Return TDs 1
Sack
Tackles For Loss2.0vs. Carolina, 11/30/14
QB Hurries
Passes Defensed32x, last @ New Orleans, 9/21/14
Forced Fumble13x, last @ Buffalo, 10/19/14
Fumble Recovery12x, last @ Detroit, 9/8/13

SMITH'S TOUCHDOWNS

GAME	PLAY
vs. Arizona, 10/21/12	31 INT return
vs. Chicago, 12/9/12	
@ St. Louis, 9/7/14	81 INT return
Total	

SMITH'S INTERCEPTIONS

GAME	QB	INT (Yds)
vs. Arizona, 10/21/12	John Skelton	1 (31t)
@ Green Bay, 12/2/12	Aaron Rodgers	
vs. Chicago, 12/9/12	Jay Cutler	1 (56t)
@ Chicago, 9/15/13	Jay Cutler	
vs. Cleveland, 9/22/13	Brian Hoyer	1 (4)
@ St. Louis, 9/7/14	Austin Davis	1 (81t)
vs. Atlanta, 9/28/14	Matt Ryan	
@ Green Bay, 10/2/14	Matt Flynn	1 (5)
@ Chicago, 11/16/14	Jay Cutler	1 (52)
@ Miami, 12/21/14	Ryan Tannehill	1 (11)
Total		10 (241)

SMITH'S SACKS

L	GAME	.QB	.SACK
L	@ Houston, 12/23/12	Matt Schaub	1.0
L	@ St. Louis, 9/7/14	Austin Davis	1.0
L	vs. Carolina, 11/30/14	. Cam Newton	1.0
	vs. New York Jets, 12/7/14		
L	Total		4.0

HARRISON HANDLES QBs

Safety Harrison Smith has started to leave his mark on the Vikings record books and ranked near the top of all NFL defenders in INTs and INT return yards in 2014.

NFL INTERCEPTION LEADERS, 2014

PLAYER, TEAM	INTs
Glover Quin, Det	7
Tashaun Gipson, Cle	6
Harrison Smith, Min.	
Mike Adams, Ind.	5
Bruce Carter, Dal	5
Perrish Cox, SF	5
Brent Grimes, Mia	5

NFL INTERCEPTION RETURN YARDS LEADERS, 2014

PLAYER, TEAM	Ret.	Yards
Fashaun Gipson, Cle		158
Harrison Smith, Min		150

NFL LONG INTERCEPTION RETURNS, 2014

PLAYER, TEAM	.RETURN
Janoris Jenkins, StL	99t
Rashad Johnson, Ariz.	88t
Casey Hayward, GB	82t
Harrison Smith, Min	81t
Louis Delmas, Mia	81t

VIKINGS CAREER INTERCEPTIONS RETURNED	FOR TDs
PLAYER	.TDs/INTs
Harrison Smith	3/10
Darren Sharper	
Jimmy Hitchcock	3/9
Dewayne Washington	
Audray McMilliam	3/19
Joey Browner	
Bobby Bryant	
Ed Sharockman	3/40
Rip Hawkins	

VIKINGS CAREER INT RETURNS OF 50+ YARDS

PLAYER, YEARS	50+ Returns
Harrison Smith, 2012-143	(56t, 81t, 52)
Charlie West, 1968-73	3 (89, 54, 50)

VIKINGS DBs WITH 3+ SACKS, 3+ INTs IN A SINGLE SEASON

PLAYER, YEAR	SACKS/INT
oey Browner, 1990	
Robert Griffith, 1999	
Harrison Smith, 2014	3/5
Brian Williams 2003	3/5



The Vikings paid a visit to Falcon Heights Elementary School in June 2015 when rain cut short the annual Playground Build.

EXECUTIVES

COACHES

PLAYOFF RECORDS





SHAMAR STEPHEN #93

POSITION: DEFENSIVE TACKLE HEIGHT/WEIGHT: 6-5/310 DOB: 2/25/91 HOMETOWN: WESTBURY, NY

2014 GP/GS 16/3

Career GP/GS	Playoffs GP/GS
16/3	0/0

Played in all 16 games as a rookie and started 3.

• Notched 51 tackles, 2nd only to LB Anthony Barr among Vikings rookie defenders.

OFF THE FIELD Received bachelor's degrees in economics and sociology...Father served in US Air Force...Particpates in many Vikings community outreach efforts...Surname pronounced STEF-an.

PRO Saw action in all 16 games and started 3 during rookie season...Drafted in the 7th round (#220 overall) in the 2014 NFL Draft...The 1st player from UConn drafted by the Vikings since RB Vince Clements (1971)...First of 3 Vikings 7th-round selections in 2014...One of the Vikings 7 defensive selections in 2014.

2014 Only 1st-round LB Anthony Barr was more productive among Vikings rookie defenders...Played in all 16 games, the only Vikings rookie to do so, and started 3 times...Had a tackle in every game...Started 2nd career game vs. Carolina (11/30) and notched career-best 10 tackles, with 5 solo stops...Had season-high 4 QB hurries at Miami (12/21)...Played in season opener at St. Louis (9/7) and notched 2 tackles....Had 3 tackles and a QB hurry vs. New England (9/14)...Had season-high 4 tackles at New Orleans (9/21)...Matched season-high with 4 tackles vs. Detroit (10/12)...Made 1st career start vs. Green Bay (11/23), replacing Shariff Floyd at DT against the Packers,

VIKINGS SEASON: 2 matching his career-best with 4 tackles in the game...Started vs. NV Jets (12/7) and had 4 tackles with a QB hurry...Posted 2 tackles at Detroit (12/14).

COLLEGE: CONNECTICUT

NFL SEASON: 2

ACOUIRED: D7a (#220) '14

COLLEGE Started 30-of-46 games, including the final 22 games...Named 2nd-Team All-American Athletic Conference after recording 60 tackles, 3 sacks and 10 TFLs as a senior... Named Team MVP for 2013 season after being named Team Captain heading into the campaign...Participated in the 2014 Senior Bowl...Started final 10 games of 2012 season after missing the first 2 due to an injury...Registered 26 tackles, 4 passes defensed and 2 TFLs as a junior...Earned Honorable Mention Freshman All-American honors as a redshirt freshman in 2010, recording 27 tackles, 4 TFLs and 2.0 sacks...Helped UConn to an 8-S record and a berth in the Tostitos Fiesta Bowl in 2010...Named Defensive Scout Team Player of the Week during redshirt season in 2009...Faced Teddy Bridgewater 3 times during collegiate career, finishing with a 1-2 record.

PREP Two-sport standout at Long Island Lutheran (Brookville, NY) High School, playing football and basketball...Earned All-American Lutheran Team honors after guiding school to 7-2 record as a senior...Finished final prep year with 57 tackles, 12.0 sacks and 2 blocked kicks...Played one season of basketball with current Orlando Magic player Tobias Harris.

STEPHEN'S NFL TOTALS

Tackles									Special		
YearGP/GS	Solo	Asst.	Total	Sacks	INTs	PBU	TFL	QBH	FF/FR	Teams	
2014 (Min)16/3	28	23	51	0.0	0	0	0.0	7	0/0	0	
Totals 16/3	28	23	51	0.0	0	0	0.0	7	0/0	0	

SINGLE-GAME CAREER HIGHS

Tackles	10 vs. Carolina, 11/30/14
Solo Tackles	5 vs. Carolina, 11/30/14
QB Hurries	4 at Miami, 12/21/14

VIKINGS RANK AMONG NFL'S ALL-TIME LEADERS

The Vikings 25 all-time playoff berths and 16 Division titles rank among the NFL's all-time leaders with only Pittsburgh and Dallas making more trips to the playoffs than the Vikings and only Pittsburgh, San Francisco and Dallas have more Division titles than the Vikings 16.

NFL I	DIVISION	TITLES	SINCE	THE 19	970 MI	ERGER

F	Pittsburgh	
S	San Francisco	19
E	Dallas	19
N	Minnesota	16
N	New England	16
	ndianapolis	

NFL PLAYOFF BERTHS SINCE THE 1970 MERGER

Pittsburgh	27
Dallas	27
Minnesota	25
San Francisco	24
Miami	22
Indianapolis	22
,	



JOHN SULLIVAN #65

POSITION: CENTER HEIGHT/WEIGHT: 6-4/310 DOB: 8-8-85 HOMETOWN: OLD GREENWICH, CT

COLLEGE: NOTRE DAME ACQUIRED: D6b (#187) '08 NFL SEASON: 8 VIKINGS SEASON: 8

2014 GP/GS 16/16

F COACHES

(ICKOFF

EXECUTIVES

LECORDS

Career GP/GS 109/93 Playoffs GP/GS 4/3

• Vikings full-time starter at center since 2009.

• Named Vikings Man of the Year for 2013 in recognition of his generosity and community outreach efforts.

OFF THE FIELD Married in 2014 offseason, couple is expecting 1st child in summer 2015...Named **2013 Vikings Man of the Year** for his community works...Donated generously for a new playground in spring 2013 and has consistently been active in Twin Cities community with visits to the University of Minnesota Masonic Children's Hospital...Sully's Playground at the hospital had ribbon-cutting in June 2013...Avid sporting clays shooter at Minnesota Horse and Hunt Club, competing in league shooting events...Graduated with degree in marketing in spring semester 2007 and played his senior season at Notre Dame in graduate studies...Attended same high school as former 49ers great Steve Young...Excelled in wrestling, winning heavyweight state titles as a sophomore, junior and senior and placed 7th in national meet.

HONORS Vikings 2013 Man of the Year...Named 2012 All-Pro by Pro Football Weekly.

PRO Earned **AII-Pro** honors from Pro Football Weekly and received votes in Associated Press AII-Pro voting in 2012... Helped pave the way for Adrian Peterson to run for NFL MVP honors and Offensive Player of the Year with 2nd-best in NFL history 2,097 rushing yards...Part of Vikings line in 2012 that started every game as a unit...Has started all 16 games in the 2012-14 seasons...Agreed to long-term contract extension late in the 2011 season...Helped Peterson rush for 1,000+ yards and 12+ TDs in 2009 and 2010, including team-record 18 TDs in 2009...Held down middle of the Vikings line in 2009, his 1st season as a starter, opening all 16 games and both playoff contests...Was the 4th C drafted in 2008...The last Notre Dame C the Vikings drafted was Dave Huffman, #43 in 1979.

2014 Started all 16 games for the 3rd consecutive season, only Sullivan and Matt Kalil have started all 16 games each season dating back to the 2012 season...Anchored the offensive line that allowed RB Matt Asiata to score a career-high 9 rushing TDs, tied for 3rd most in the NFL...Aided WR Cordarrelle Patterson in Week 1 at St. Louis (9/7) where he rushed for 102 yards and 1 TD, the most rushing yards by a WR in team history...The Vikings had 3 different leading rushers in their 1st 4 games (Patterson, Asiata, McKinnon)...Protected rookie QB Teddy Bridgewater in his 1st NFL start vs. Atlanta (9/28)... Bridgewater led the team to a 41-28 victory and 19 completions for 317 yards a 98.9 QB rating and a 13-yard rushing TD...Rookie RB Jerick McKinnon enjoyed a career-day vs. Atlanta (9/28) with 135 rushing yards on 18 carries and along rush of 55 yards... Played a major part in Bridewater's development as he was 6-6 as a 1st year starter.

2013 Helped Peterson rush for 1,266 yards and 10 TDs, his 6th career 1,000-yard campaign...Snapped to 3 different starting QBs during season...Helped backup RB Matt Asiata tie Vikings record with 3 rushing TDs in a game vs. Philadelphia (12/15) when Peterson and Gerhart were inactive for the game with injuries...Started 5th straight season opener at Detroit (9/8)...

Blocked for 100-yard game by Adrian Peterson at Chicago (9/15)....Helped Vikings rush for 232 yards at Green Bay (11/24), paving way for Peterson to post 146 and Toby Gerhart to go for 91 yards.

2012 Earned postseason honors from Pro Football Weekly as an AII-Pro choice...Garnered votes in Associated Press AII-Pro balloting...Opened all 16 games and Wild Card playoff matchup...Helped Peterson run for 2,097 yards, the 2nd-best total in NFL history en route to earning NFL MVP honors and Offensive Player of the Year...Part of offensive line that earned the Madden Most Valuable Protectors Award for 3 games during the season- vs. Detroit (11/11), vs. Chicago (12/9) and vs. Green Bay (12/30)...Helped Peterson tie his own team record with 10 games with 100+ rushing yards and set team record with 2 games of 200+...Peterson was named NFC Offensive Player of the Week vs. Arizona (10/21), vs. Chicago (12/9) and NFC Offensive Player of the Month for December when he set an NFL record for most rushing yards in a month...Helped team rush for 2,634 yards on the season to tie franchise record.

2011 Opened the 15 games he played...Helped Adrian Peterson break the 100-yard mark 2 times during the season, Toby Gerhart record his 1st career 100-yard rushing game and QB Joe Webb to go for 100+ yards...Paved way for Vikings rushing offense to rank #4 in the NFL, averaging 144.9 yards per game...Peterson broke the Vikings career rushing TDs record.

2010 Battled back from injuries to start 14 games...Snapped to 3 different starting QBs during the season- Brett Favre, Tarvaris Jackson and Joe Webb...Missed game at NY Jets (10/11) and vs. Dallas (10/17)...Fought through calf injury during preseason and early season, but rebounded to start final 12 games of season... Helped Peterson rush for 1,298 yards, the 5th-best singleseason mark in team history.

2009 Had impressive debut season as a starter, starting every game during the regular season and playoffs...Helped Vikings offense rank #5 in the NFL and ranked #8 in passing offense, a 17-position jump from the previous season...Paved the way for Adrian Peterson to rush for 1,383 yards and set a Vikings record with 18 rushing TDs...Protected QB Brett Favre, who joined the team following training camp, to post his best statistical season...Along with rookie RT Phil Loadholt, made debut as a starter along the line.

2008 Played in all 16 regular season games and the Wild Card Playoff contest vs. Philadelphia (1/4/09)...Saw time on special teams as part of kickoff return unit.

CENTER OF ATTENTION

John Sullivan enters 2015 with 93 career starts under his belt and is climbing the list among some of the great centers in team history.

CAREER STARTS BY VIKINGS CENTERS

PLAYER	STARTS
Mick Tingelhoff	
Matt Birk	
Dennis Swilley	
John Sullivan	93
Jeff Christy	
Kirk Lowdermilk	

COLLEGE Starter in BCS Bowl games as a sophomore and junior, opening the Sugar Bowl vs. LSU as a junior and Fiesta Bowl vs. Ohio State as a sophomore...Guided Irish to 10-3 mark in 2006 and 9-3 record in 2005...Played in 47 and started 43 games for the Irish...Paved the way for a 1,000-yard rusher as a sophomore and junior and protected Brady Quinn as a sophomore and junior as he threw for 3,000 yards...Served as 1 of 5 Irish captains as a sophomore...

PREP Named Gatorade's Connecticut Player of the Year as a senior at Greenwich High...Named All-American by SuperPrep and Parade while earning 2nd-team notice by USA Today and ESPN.com...Selected to U.S. Army All-America Bowl game in San Antonio...Helped team to 12-1-1 mark as a senior and a berth in the state title game...Posted 138-6 record as a heavyweight wrestler, winning 3 state championships.

SULLIVAN'S CAREER GAMES/STARTS	
Year	
2008 (Min)	
Playoffs	
2009 (Min)	16/16
Playoffs	2/2
2010 (Min)	14/14
2011 (Min)	15/15
2012 (Min)	16/16
Playoffs	
2013 (Min)	
2014 (Min)	16/16
Totals	93/77
Playoffs	



John Sullivan was named 2013 Vikings Man of the Year and has been one of the most charitable players since joining the Vikings in 2008. Sullivan has many philanthropic causes including visiting U.S. military veterans and helping ill children. Sullivan donated a playground to the University of Minnesota Masonic Children's Hospital in 2013.

VIKINGS FANS VOTE ALL-MALL OF AMERICA FIELD TEAM

The All-Mall of America Field Team was voted on by fans during the final season at Mall of America Field at Hubert H. Humphrey Metrodome and members were honored during the 2nd-to-last game played at Mall of America Field on Sunday, December 15, 2013, against the Philadelphia Eagles. The team consisted of 27 players and is broken into 12 offensive players, 11 defensive players and 4 special teamers, as well as the head coach. The team was presented during halftime of the Vikings upset win over the playoff-bound Eagles and gave fans a chance to show their appreciation for their favorite players from the 32-season history of the Vikings home stadium.

VIKINGS ALL-MOA FIELD TEAM

VIKINGS ALL-MOA FIELD TEAM

DE	Jared Allen, 2008-13
DE	Chris Doleman, 1985-93, '99
DT	John Randle, 1990-2000
DT	Kevin Williams, 2003-13
LB	Chad Greenway, 2006-13
LB	Ed McDaniel, 1992-2001
LB	Scott Studwell, 1977-90
СВ	Carl Lee, 1983-93
СВ	Antoine Winfield, 2004-12
S	Robert Griffith, 1994-2001
S	Joey Browner, 1983-91

VIKINGS ALL-MOA FIELD TEAM

Return SpecPercy Harvin, 2009-12
Special Teams Chris Walsh, 1994-2002
PChris Kluwe, 2005-12
K Ryan Longwell, 2006-11

Head Coach...... Dennis Green, 1992-2001



HISTORY



ADAM THIELEN #19

POSITION: WIDE RECEIVER HEIGHT/WEIGHT: 6-2/200 DOB: 8-22-90 HOMETOWN: DETROIT LAKES, MN

Playoffs GP/GS

Career GP/GS 16/216/2 (2013 PS-MIN) 0/0 · Local product spent entire rookie season on Vikings practice squad after joining team as a rookie free agent.

 Named the NFC Special Teams Player of the Week for his performance against Carolina (11/30/14).

1st NFL TD came by way of a blocked punt returned for a score.

 Played collegiate football at Minnesota State, the annual site of Vikings training camp.

OFF THE FIELD Majored in management and earned bachelor's degree from MSU...Got married to college sweetheart Caitlin in May of 2015...Joins Marcus Sherels (Rochester), Carter Bykowski (Eden Prairie) and Isaac Fruechte (Caledonia) as the only Minnesotans on the Vikings roster in 2015 ... Avid golfer, spent time golfing in Arizona in the offseason...A Detroit Lakes, MN native, was a 4-sport standout athlete in HS for the Lakers (football, basketball, baseball, golf)...Helped his team to a state championship on the golf course...Active in Vikings community relations efforts including work with the Humane Society with his wife, as well as attending the annual Vikings Arctic Blast in Thief River Falls...Regularly hosts and visits youth football camps in the Twin Cities and his hometown Detroit Lakes.

HONORS NFC Special Teams Player of the Week vs. Carolina (11/30/14)

PRO Played in all 16 games for the Vikings during the 2014 campaign, including starts at New Orleans (9/21/14) and at Buffalo (10/19/14)... Earned NFC Special Teams Player of the Week honors on Dec. 3, after scoring his first NFL TD against the Carolina Panthers (11/30/14), blocking a Brad Nortman punt and returning it 30 yards for a TD...Became the 4th player to block a punt and return it for a TD in Vikings history ... Hauled in his 1st receiving TD week 17 against Chicago (12/28/14), a 44-yard pass from Teddy Bridgewater, marking the game's only TD...Continued to develop throughout 2013 season and spent all 16 weeks on Vikings practice squad...Earned invitation to continue with team following 2013 Vikings rookie camp and earned rookie free agent contract...Competed in scouting regional in Chicago and Dallas that led to his invite to the Vikings rookie camp as a rookie in 2013.

THIELEN'S NFL TOTALS DECEIVING

Year GP/GS	No.	Yds.	Avg.	Lg	TD	STT
2014 (Min)16/2	8	137	17.1	44t	1	12
Total16/2	8	137	17.1	44t	1	12

SINGLE-GAME CAREER HIGHS

Receptions	4 @ Green Bay, 10/2/14
Receiving Yards	. 68 vs. Chicago, 12/28/14
Long Reception	44t vs. Chicago, 12/28/14
TD Receptions	1 vs. Chicago, 12/28/14
S.T. Tackles	3 at Chicago, 11/16/14

THIELEN'S TOUCHDOWNS

GAME PLAY
vs. Carolina, 11/30/1430 yard blocked punt return
vs. Chicago, 12/28/1444 yard catch

COLLEGE: MINNESOTA STATE ACQUIRED: UDFA '13 NFL SEASON: 2 VIKINGS SEASON: 2

2014 Earned a spot on the 53-man roster to start the 2014 campaign...Made NFL debut at St. Louis (9/7)...A special teams ace, finished tied for 2nd in special teams tackles, totaling 12 on the season...Named NFC Special Teams Player of the Week after blocking a punt against Carolina (11/30) and returning it 30 yards to paydirt, at the time was the longest blocked punt returned for a TD in team history, a record that was broken in the same game by DE Everson Griffen...Also added 2 special teams tackles in the 31-13 Vikings win...1st NFL reception came at Green Bay (10/2), led the team in receiving that game finishing with 4 receptions for 57 yards...Recorded 1st NFL receiving TD Week 17 vs. the Bears (12/28), a 44-yard strike from QB Teddy Bridgewater, marking the game's only TD.

2013 Earned practice squad position throughout entire season...Saw preseason action with Vikings at WR and on special teams...Was signed on 5/6 to rookie free agent contract following Vikings rookie camp when unsigned rookies are invited to practice with draft choices and rookie free agent signings to showcase their ability...Was released on 8/31 and then signed on 9/1 to the Vikings practice squad for the remainder of the season.

COLLEGE Started 37 of his 46 career games at Minnesota State...Ended college career ranked #2 in school history in receptions (198), 3rd in receiving yards (2,802), 3rd in receiving TDs (20), 3rd in punt return yards (582) and 3rd in punt returns (57)...Had 74 receptions for 1,176 yards and 8 TDs as a senior...Named 1st-Team All-Northern Sun Conference South Division as a senior and 2nd-Team as a junior...Helped lead the Mavericks to a 13-1 record and a national semi-final berth as a senior...7th Minnesota State University Alumni to play in the NFL, joining Bob Bruer (1979-80 with San Francisco; 1980-83 with Minnesota) and Tywan Mitchell (2000-01 with Arizona) as the only 3 former Mavericks to play in a non-lockout NFL regular season.

PREP 4-sport standout at Detroit Lakes High in northern Minnesota, competing in football, basketball, golf and baseball...Helped team to a 9-1 mark as a senior and named All-State...Member of Lakers state championship golf team... Played basketball for the Lakers and considered playing collegiality...Surpassed the 40-point threshold in back-to-back games for the Lakers on the hardwood.

THIELEN'S CAREER GAME-BY-GAME (*-starts)

2014 MINNESOTANo.	Yards	Avg.	Long	TD
9/7@ St. Louis0	0	0	0	0
9/14 New England0	0	0	0	0
9/21@ New Orleans*0	0	0	0	0
9/28Atlanta0	0	0	0	0
10/2@ Green Bay4	57	14.3	17	0
10/12 Detroit0	0	0	0	0
10/19@ Buffalo*0	0	0	0	0
10/26@ Tampa Bay0	0	0	0	0
11/2Washington0	0	0	0	0
11/16@ Chicago0	0	0	0	0
11/23 Green Bay0	0	0	0	0
11/30Carolina0	0	0	0	0
12/7 New York Jets0	0	0	0	0
12/14@ Detroit0	0	0	0	0
12/21@ Miami1	12	12.0	12	0
12/28Chicago;3	68	22.6	44t	1
Totals (GP/GS: 16/2)8	137	17.1	44t	1

2014 GP/GS

KICKOFF

DACHES

PLAYERS

LECORDS

IISTORY

EXTRA POINTS



JUSTIN TRATTOU #94

0/0

POSITION: DEFENSIVE END HEIGHT/WEIGHT: 6-4/258 DOB: 8-28-88

HOMETOWN: RAMSEY, NI

2014	GP/	GS
4	/n	

Career GP/GS Playoffs GP/GS 16/0 (5/0-MIN: 11/0-NYG)

· Made Vikings debut in regular season finale vs. Detroit (12/29/13), the final game at Mall of America Field.

• Appeared in the final 4 games of the 2014 campaign, totaling 3 tackles on defense and added a special teams tackle.

· Achieved the rare feat of winning a HS national title (2009 USA Today and National Prep Ranking), a collegiate national title and a Super Bowl victory.

OFF THE FIELD Majored in sports management at Florida... Twice named to SEC's academic honor roll at UF...Attended Don Bosco Prep...Was teammates with linemate Sharrif Floyd at Florida...A member of the Super Bowl XLVI champion NY Giants with fellow defensive linman, Linval Joseph.

PRO Spent the opening 13 weeks of the 2014 campaign on the Vikings practice squad before joining the active roster for the final 4 contests...Assisted in 1 tackle against NY Jets (12/7/14)... Recorded 2 QBH on Matthew Stanford and the Lions (12/14/14)...Originally joined Vikings during Week 6 of 2013 as a free agent as Vikings prepared to play Carolina...Played in opening 5 games of 2013 season with Giants...Posted 4 ST tackles and 1 defensive tackle in his 11 games with New York Spent 2012 on Giants injured reserve...Saw time in 6 games as a rookie free agent with the Super Bowl XLVI-champion Giants... Originally joined Giants as a rookie free agent on 7/28/11.

2014 Spent a majority of the 2014 campaign on the Vikings practice squad before being promoted to the 53-man roster on 12/6 for the final 4 games of the season...Was cut on 8/30 and added to the practice squad on 8/31...Recorded 1 assisted tackle in his season debut vs. NYJ (12/7)...Posted 1 solo tackle and 2 OBH at Detroit (12/14)...Added a special teams tackle at Miami (12/21).

COLLEGE: FLORIDA ACQUIRED: FA '13 NFL SEASON: 4 VIKINGS SEASON: 2

2013 Saw action in 1st game with Vikings vs. Detroit (12/29) in the final game played at Mall of America Field...Saw time in the opening 5 games of the season for NY Giants...Notched 3 special teams stops vs. Denver (9/15) ... Waived by Giants on 10/8 and signed by Vikings on 10/9...Inactive for a pair of games with Vikings vs. Carolina (10/13) and at NY Giants (10/21)...Spent 6 weeks on Vikings practice squad, moving to 53-man roster for game at Cincinnati (12/22) where he was inactive...Played in opening 5 games of season with Giants...Went to training camp and competed in preseason with NY Giants.

2012 Placed on injured reserve after suffering ankle injury during preseason...Waived/injured on 8/16 and placed on injured reserve on 8/31.

2011 Saw time in 6 games as a rookie...Inactive for all 4 playoff games as team ran to Super Bowl XLVI title over New England... Played in 1st NFL game in season opener at Washington (9/11) and notched a tackle...Notched special teams stop vs. Washington (12/18).

COLLEGE Started 31 of 52 career games played at UF...Served as a team captain as a senior....Helped Gators to the 2008 BCS National Championship over Oklahoma...Started all 13 games as a senior and ranked 4th on team with 57 tackles and led team with 12.0 tackles for loss...Scored on a 35-vard INT return against South Florida in 2010.

PREP Helped Don Bosco Prep to a 12-0 mark and state title as a senior...Part of team that went to state championship game as a junior...Ranked #4 prospect in New Jersey as a senior... Played in US Army All-America game.

TRATTOU'S NFL TOTALS

YearGP/GS	Solo	Asst.	Total	Sacks	INTs	PBU	TFL	QBH	FF/FR	STT
2011 (NYG)6/0	0	1	1	0.0	0	0	0	0	0/0	1
2012 (NYG)INJURED RESERVE										
2013 (NYG)5/0	0	0	0	0.0	0	0	0	0	0/0	З
(Min)1/0	0	0	0	0.0	0	0	0	0	0/0	1
2014 (Min)4/0	1	1	1	0.0	0	0	0	2	0/0	1
Totals16/0	1	2	3	0.0	0	0	0	2	0/0	6

SINGLE-GAME CAREER HIGHS

Tackles	. 1 3x, last at Detroit, 12/14/14	1
Special Teams Tackles	.3 vs. Denver, 9/15/13	

COACHES



DEMARCUS VAN DYKE #37

POSITION: CORNERBACK HEIGHT/WEIGHT: 6-1/187 DOB: 1-17-89 HOMETOWN: MIAMI, FL

Plavoffs GP/GS

0/0

2014 GP/GS 0/0

25/4 (14/4-OAK; 11/0-PIT)

· Originally a 3rd round selection (#81) by Oakland in the 2011 NFL Draft.

· Played in 14 games earning 4 starts in his rookie season with the Raiders and appeared in 11 games during the 2012-13 campaigns with Pittsburgh.

 Went to training camp and spent the 2014 preseason with the Kansas City Chiefs.

OFF THE FIELD Posted the fastest time in the 40-yard dash at the 2011 NFL Scouting Combine, with a 4.28 time...Was 1 of the Florida's top sprinters, posted a career-best time of 21.31 seconds in the 200-meter dash at the 2007 FHSAA 2A Region 4, while also anchoring the 4x100 meter relay team to victory with a time of 41.47 seconds...Teammates with current Vikings TE Chase Ford at the University of Miami in 2010.

PRO Spent rookie season with Oakland after being selected in the 3rd-round of the 2011 NFL Draft by the Raiders...Played in 14 games with 4 starts during the 2011 campaign, finishing with 11 total tackles, 1 INT and 4 PD...Was cut by the Raiders on 9/3/12 and signed with the Steelers on 9/7/12...During the 2012-13 seasons, played for Pittsburgh, appearing in 11 games over his 2 seasons with the Steelers...Released by Pittsburgh on 12/1/13...Signed with Kansas City on 1/11/14...Went to training camp and competed in the preseason with Kansas City to start the 2014 season before being released 9/8/14, a day after being inactive for Week 1...Was teammates with WR Mike Wallace in Pittsburgh during the 2012 campaign...Will face all 3 of his former teams in 2015 with the Vikings.

2014 Appeared in all 4 preseason games for the Chiefs, finishing the exhibition slate with 4 total tackles...Was released by Kansas City on 9/8 and was out of football for the rest of the season

VAN DYKE'S NFL TOTALS

YearGP/GS	Solo	Asst.	Total	Sacks	INTs	PBU	TFL	OBH	FF/FR	STT
2011 (OAK) 14/4		1		0.0	1			•	0/1	2
2012 (PIT)9/0	0	0		0.0	0	0	0	0	0/0	1
2013 (PIT)2/0	0	0	0	0.0	0	0	0	0	0/0	1
Totals 25/4	10	1	11	0.0	1	4	1	n	0/1	4

SINGLE-GAME CAREER HIGHS

Tackles 4 4 vs. Kansas City, 10/23/11
Interceptions1
Tackles for a loss1 vs. Kansas City, 10/23/11
S.T. Tackles 1 1 4x, last vs. Detroit, 11/17/13

VAN DYKE'S INTERCEPTION GAME QB INT (YDS)

VS. Kansas Lity, 10/23/11 Matt Lassel	
Total)
	·

COLLEGE: MIAMI (FL) ACQUIRED: FA '15 NFL SEASON: 4 VIKINGS SEASON: 1

2013 Played in 2 games for the Steelers...Posted 1 ST tackle vs. Detroit (11/17)...Was released on 12/1.

2012 Signed with Pittsburgh (9/7) after being released by Oakland on 9/3...Appeared in 9 games in his debut season with Pittsburgh...Recorded 2 ST tackles at Cincinnati (12/21)... Assisted a ST tackle vs. San Diego (12/9).

2011 Made NFL debut in rookie season with the Raiders at Denver (9/12)...Recorded 1 tackle in 1st NFL action...Best day as a pro came against the Chiefs (10/23), in which he recorded a career-high 4 tackles, 1 TFL and added a ST tackle in addition to his only NFL interception, snaring a Matt Cassel pass and returning it 2 yards...Was the 9th CB to be drafted in 2011 and was the 1st of 2 3rd round selections by the Raiders.

COLLEGE Played in 51 career games with 21 starts at Miami... Totaled 80 tackles, 10 PD and 3 INTs...Played in 13 games as a senior...Spent time at left CB and in the nickel package...Posted 2 INTs at Pittsburgh, including 1 that he returned 74 yards...As a junior, made 8 starts and played in 12 games at CB...Had 3 PD on the season...Recorded his 1st career INT at Wake Forest... Played in all 13 games and made 2 starts as a sophomore... Recorded 16 tackles and had 1 PD...Posted 3 tackles at Duke... Started at RCB in 1st collegiate game, posting 3 tackles against Marshall.

PREP Attended Monsignor Pace (Miami) High School... Standout in track, as well as on the gridiron...Finished senior season with 56 tackles and 7 INTs, returning 1 for a TD...Also caught 21 passes for 417 yards...As a junior had 12 PD, 4 INTs and returned 2 kickoffs and 4 punts for TDs...Ranked the No. 16 athlete and the No. 21 player in Florida by Rivals.com...Rated the No. 15 CB and the No. 7 player in the state by Scout.com.

ISTORY

EXECUTIVES

OACHES

PLAYERS

ROOKIES

2014 SEASON

RECORDS

PLAYOFF RECORDS



RECORDS

PLAYOFF RECORDS



MIKE WALLACE #11

POSITION: WIDE RECEIVER HEIGHT/WEIGHT: 6-0/205 DOB: 8-1-86

HOMETOWN: NEW ORLEANS, LA

2014 GP/GS 16/16-MIA

Career GP/GS 95/80 (32/32-MIA; 63/48-PIT)

4/3-PIT

· Acquired by the Vikings via trade from the Dolphins on 3/13/15.

· Ranks tied for 7th in the NFL with 47 receiving TDs since entering the NFL as a 3rd-round selection (#84 overall) of the Steelers in 2009.

· As a Steeler, caught 9 passes for 89 yards and a TD vs. Green Bay in Super Bowl XLV on 2/6/11.

OFF THE FIELD Majored in African American Studies at Ole Miss and is 2 classes away from graduating...Full name is Burnell Michael Wallace III...Avid video game player, often inviting teammates over to play.

HONORS Earned Pro Bowl honors in 2011...Twice named Pepsi NFL Rookie of the Week for his efforts at Denver (11/9/09) and vs. Green Bay (12/27/09).

PRO Started 80 of 95 games played since being drafted in the 3rd round (#84 overall) by Pittsburgh in 2009...Traded to Minnesota on 3/13/15...Signed with Miami as an unrestricted free agent on 3/12/13...Started all 32 games in his 2 seasons with the Dolphins...Set a career high with 73 catches in 2013 and tied his career high with 10 TDs in 2014...Totaled 4,042 receiving vards and 32 TDs in his 4 seasons in Pittsburgh...Had consecutive 1,000+ receiving yard seasons in 2010 and 2011... Earned his lone Pro Bowl nod in 2011 after posting 72 catches for 1,193 and 8 TDs...Had a 21.0 yards per catch average in 2010, the 2nd best in a single season in the NFL since 2009 ... Vital part of Pittsburgh's Super Bowl run following the 2010 season starting 2 of the 3 playoff games...Caught 9 passes for 89 yards and a TD in Super Bowl XLV on 2/6/11 against Green Bay...Has played in 4 career playoff games starting 3 while totaling 16 catches for 141 yards and a TD...Led the NFL with a 19.4 yards per catch average during his rookie season in 2009...200 career rushing yards on 27 attempts.

2014 Started all 16 games for the Dolphins tying his career high with 10 receiving TDs...Caught 67 passes for 862 yards... Season high 7 catches for 81 yards and 1 TD vs. New England in Week 1 (9/7)...Recording 104 receiving yards at New England (12/14), his lone 100+yard receiving game of the season... Caught career-high tying 2 TDs vs. Minnesota (12/21).

2013 Started all 16 games in his initial season with Miami...Set a career high with 73 catches for 930 yards...Led the Dolphins in receptions and receiving yards 7 times during the 2013 season... Had 4 100+ receiving yard games...Season best 127 receiving yards vs. Carolina (11/24) on 5 catches... Tied his career high with 9 catches at Indianapolis (9/15).

2012 Appeared in 15 games and started 14...Added 64 catches for 836 yards and 8 TDs...Missed his 1st and only career game after being placed on IR on 12/29...Hauled in an 82-yard TD at WALLACE'S NFL TOTALS

COLLEGE: MISSISSIPPI ACQUIRED: T (MIA) '15 NFL SEASON: 7 VIKINGS SEASON: 1

Tennessee (10/11) the 2nd longest of his career...Snagged 8 passes for 123 yards and a TD at Oakland (9/23)...Posted 112 yards and 2 TDs on 7 catches vs. San Diego (12/9).

2011 Earned his lone Pro Bowl berth after catching 1,193 yards and 8 TDs on 72 catches...2nd straight season with 1,000+ receiving yards ... Played in all 16 games while starting 14 ... Had a career long 95 yard TD grab at Arizona (10/23) en route to 118 receiving yards on 3 catches...Started the season with 3 consecutive games with 100+ receiving yards...Set a career high with 144 receiving yards at Indianapolis (9/25)...Helped Pittsburgh to a 12-4 record and a playoff berth...Had 3 catches for 26 yards and a 1-yard rushing TD in the Wild Card matchup at Denver (1/8/12), an OT loss...Added career best 57 rushing vards on the season.

2010 Started all 16 games...Recorded career high 1,257 receiving yards on 60 catches...His 21.0 yards per catch average trailed only DeSean Jackson's 22.5 average...Had 7 contests with 100+ receiving yards, the highest of his career in a single season ... Set a career high with 10 receiving TDs...Played a key role in Pittsburgh Super Bowl run leading the team with 13 receptions and 115 yards and 1 TD...Tied his career high catching 9 passes for 89 yards and a TD in Super Bowl XLV against Green Bay (2/6/11)...Totaled 3 catches for 20 yards in a Divisional Round victory vs. Baltimore (1/5/11)...Had 1 catch for 6 yards in the AFC Championship win vs. New York Jets (1/23/11).

2009 Started 4 games and appeared in all 16 as a rookie...Led the NFL with a 19.4 yards per catch average...Caught 39 passes for 756 and 6 TDs...Recorded his 1st career 100+ receiving yard game at Cincinnati (9/27)...Made 1st career start vs. Minnesota (10/25) and hauled in 3 catches for 72 yards and 1 TD in the victory...Started the final 3 games of the season, all wins, while catching 3 TDs in that stretch...Led all AFC rookies in receiving yards and won the Joe Greene Great Performance Award given to the top rookie on the team...Selected Pepsi Rookie of the Week after catching 2 passes for 79 yards and 2 TDs vs. Green Bay (12/20).

COLLEGE 4-year letterwinner (2005-08) at Ole Miss appearing in 47 games while starting 28...Holds school record for single game, season and kickoff return yards...Left school ranked 2nd all-time in all-purpose yards, 3rd all-time in TD receptions and 5th in receiving yards...Caught 101 passes for 1,910 yards (18.9 avg.) and 15 TDs in his career...Led the SEC in vards per catch in each of his final 2 seasons...Selected 2nd-team All-SEC as both a WR and KR as a senior in 2008...Had 7 career 100+ receiving yard games, the 2nd most in Rebel history...

PREP Attended O. Perry Walker HS in New Orleans...Earned 2 letters in football...Named league and district MVP as a senior...As a senior, caught 60 passes for 1,039 yards and 19 TDs as well as adding 8 return TDs...Holds school records for total points, and kicks returned for TDs...Lettered in track once, earning all-state honors in the 100 meter dash.

RECEIVING							RU	ISHING		
Year GP/GS	No.	Yds.	Avg.	Lg	TD	No.	Yds.	Avg.	Lg	TD
2009 (Pit)16/4	39	756	19.4	60t	6	5	48	9.6	21	0
2010 (Pit) 16/16	60	1,257	21.0	56t	10	5	39	7.8	19	0
Playoffs 3/2	13	115	8.8	25t	1	2	-2	-1.0	4	0
2011 (Pit) 16/14	72	1,193	16.6	95t	8	5	57	11.4	21	0
Playoffs 1/1	3	26	8.7	17	0	1	1	1.0	1t	1
2012 (Pit) 15/14	64	836	13.1	82t	8	5	7	1.4	13	0
2013 (Mia) 16/16	73	930	12.7	57	5	3	33	11.0	13	0
2014 (Mia) 16/16	67	862	12.9	50	10	4	16	4.0	12	0
Total95/80	375	5,834	15.6	95t	47	27	200	7.4	21	0
Playoffs4/3	16	141	8.7	25t	1	3	-1	-0.3	4	1

HISTORY

Playoffs GP/GS

SINGLE-GAME CAREER HIGHS

Receptions	. 9	vs. Green Bay, 2/6/11*
		@ Indianapolis, 9/15/13
Receiving Yards	. 144 .	@ Indianapolis, 9/25/11
Long Reception	. 95t	@ Arizona, 10/23/11
Receiving TD	. 2	6x, last vs. Minnesota, 12/21/14
Rushing Attempts	. 2	4x, last @ Cincinnati, 10/21/12
Rushing Yards	. 31	@ Cincinnati, 11/13/11
Long Rush	. 21	vs. Cleveland, 10/18/09
		vs. Cleveland, 12/8/11
Rushing TD	. 1	@ Denver, 1/8/12*
*Playoffs		

WALLACE'S 100-YARD GAMES (*-playoffs)

Game	Yds/Rec/TD
@ Cincinnati, 9/27/09	
@ Tampa Bay, 9/26/10	100/3/2
@ Cincinnati, 11/8/10	110/5/1
vs. New England, 11/14/10	
vs. Oakland, 11/21/10	
vs. New York Jets, 12/19/10	
vs. Carolina, 12/23/10	
@ Cleveland, 1/2/11	
@ Baltimore, 9/11/11	107/8/0
vs. Seattle, 9/18/11	
@ Indianapolis, 9/25/11	144/5/1
@ Arizona, 10/23/11	118/3/1
@ Oakland, 9/23/12	
vs. San Diego, 12/9/12	112/7/2
@ Indianapolis, 9/15/13	115/9/1
vs. Baltimore, 10/6/13	
vs. Carolina, 11/24/13	127/5/1
vs. New England, 12/15/13	
@ New England, 12/14/14	
Total19 (19 regular seas	son, 0 playoffs)

WALLACE'S TOUCHDOWNS (*-playoffs)

WALLACE S TOUCHDUWNS (-playons)
Game	PLAY
@ Detroit, 10/11/09	47 pass from Roethlisberger
vs. Minnesota, 10/25/09	. 40 pass from Roethlisberger
@ Denver 11/9/09	
vs Croop Pay 11/20/09	60 pass from Roethlisberger
0.14: 1.4/2/40	19 pass from Roethlisberger
@ Miami, 1/3/10	54 pass from Roethlisberger
@ Tampa Bay, 9/26/10	
	41 pass from Batch
vs. Cleveland, 10/17/10	29 pass from Roethlisberger
@ Miami, 10/24/10	53 pass from Roethlisberger
@ Cincinnati, 11/8/10	
vs. New England, 11/14/10	15 pass from Roethlisberger
3	33 pass from Roethlisberger
vs Oakland 11/21/10	
vs. Carolina, 17/23/10	43 pass from Roethlisberger
	56 pass from Roethlisberger
@ Clevelallu, 1/2/11	2 pass from Roethlisberger
	81 pass from Roethlisberger
vs. Green Bay, 2/6/11	25 pass from Roethlisberger
vs. Tennessee, 10/9/11	40 pass from Roethlisberger
	28 pass from Roethlisberger
@ Arizona, 10/23/11	95 pass from Roethlisberger
vs. Baltimore. 11/6/11	25 pass from Roethlisberger
vs Cincinnati 12/4/11	12 pass from Roethlisberger
vs New Verk lets 0/10/12	
© O-1/1	
@ Tennessee, 10/11/12	. 82 pass from Roethlisberger
@ New York Giants, 11/4/12	51 pass from Roethlisberger
vs. Kansas City, 11/12/12	7 pass from Roethlisberger
	40 pass from Roethlisberger
	11 pass from Roethlisberger
@ Indianapolis, 9/15/13	
vs. Carolina. 11/24/13	
@ New York lets 12/1/13	
vs New England 12/15/13	
vs. New Vork lets 12/29/13	
VS. New Fork Jets, 12/23/15	
VS. New England, 9///14	
@ Buttalo, 9/14/14	
	13 pass from Tannehill
vs. Green Bay, 10/12/14	5 pass from Tannehill
@ Chicago, 10/19/14	
@ Detroit, 11/9/14	
@ Denver, 11/23/14	
@ New England, 12/14/14	
vs. Minnesota, 12/21/14	
Total	
1000	in to (the regular season, i playons)

WALLACE'S GAME-BY-GAME (* start)

	R	ECEIVING					RUSHING		
2009PITTSBURGH No	Yards	Avg.	Long	TD	Att	Yards	Avg.	Long	TD
9/10 Tennessee	32	10.7	22	0	0	0	0.0	0	0
9/20@ Chicago2	13	6.5	10	0	0	0	0.0	0	0
9/27 @ Cincinnati 7	102	14.6	51	0	0	0	0.0	0	0
10/4 San Diego2	47	23.5	35	0	0	0	0.0	0	0
10/11 @ Detroit2	52	26.0	47t	1	0	0	0.0	0	0
10/18 Cleveland2	50	25.0	29	0	1	21	21.0	21	0
10/25 Minnesota*	72	24.0	40t	1	2	19	9.5	13	0
11/9 @ Denver 4	69	17.3	25t	1	1	3	3.0	3	0
11/15 Cincinnati 1	16	16.0	16	0	0	0	0.0	0	0
11/22 @ Kansas City2	47	23.5	33	0	1	5	5.0	5	0
11/29 @ Baltimore 0	0	0.0	0	0	0	0	0.0	0	0
12/6 Oakland2	19	9.5	13	0	0	0	0.0	0	0
12/10 @ Cleveland2	11	5.5	6	0	0	0	0.0	0	0
12/20 Green Bay2*	79	39.5	60t	2	0	0	0.0	0	0
12/27 Baltimore	83	27.7	45	0	0	0	0.0	0	0
1/3/10 @ Miami2*	64	32.0	54t	1	0	0	0.0	0	0
Totals GP/GS: 16/4	756	19.4	60t	6	5	48	9.6	21	0

COACHES

RECORDS

HISTORY

2010PITTSBURGHNo	Yards	Avg.	Long	TD	Att.	Yards	Avg.	Long	TD	
9/12 Atlanta*2	62	31.0	52	0	0	0	0.0	0	0	
9/19 @ Tennessee*2	25	12.5	15	0	0	0	0.0	0	0	出
9/26 @ Tampa Bay* 3	100	33.3	46t	2	1	-1	-1.0	-1	0	KICKOFF
10/3 Baltimore*2	24	12.0	20	0	1	1	1.0	1	0	
10/17 Cleveland*3	90	30.0	50	1	0	0	0.0	0	0	
10/24 @ Miami*2	53	26.5	53t	1	0	0	0.0	0	0	
10/31 @ New Orleans*3	43	14.3	21	0	0	0	0.0	0	0	JES I
11/8 @ Cincinnati* 5	110	22.0	39t	1	0	0	0.0	0	0	EXECUTIVES
11/14 New England*	136	17.0	33t	2	0	0	0.0	0	0	E
11/21 Oakland*	116	38.7	52t	1	1	19	19.0	19	0	Ĕ
11/28 @ Buffalo*3	33	11.0	17	0	0	0	0.0	0	0	
12/5 @ Baltimore*5	76	15.2	24	0	0	0	0.0	0	0	5
12/12 Cincinnati*5	78	15.6	33	0	1	12	12.0	12	0	COACHES
12/19 New York Jets*	102	14.6	23	0	1	8	8.0	8	0	DAC
12/23 Carolina*	104	26.0	43t	1	0	0	0.0	0	0	- D
1/2/11@ Cleveland*	105	35.0	56t	1	0	0	0.0	0	0	
TotalsGP/GS: 16/1660	1,257	21.0	56t	10	5	39	7.8	19	0	
PLAYOFFS										STAFF
1/15/11Baltimore*	20	6.7	20	0	2	-2	-1.0	4	0	N I
1/23/11 New York Jets*	6	6.0	6	0	0	0	0.0	0	0	
2/6/11 Green Bay	89	9.9	25t	1	0	0	0.0 4	0	0	
Totals GP/GS: 3/213	115	8.8	25t	1	-2	-1.0	4	0		ß
2011PITTSBURGH No	Yards	Avg.	Long	TD	Att.	Yards	Avg.	Long	TD	PLAYERS
9/11@ Baltimore*	107	13.4	26	0	0	0	0.0	0	0	Ы
9/18 Seattle* 8	126	15.8	53	1	0	0	0.0	0	0	
9/25 @ Indianapolis* 5	144	28.8	81t	1	0	0	0.0	0	0	
10/2 @ Houston*4	77	19.3	40	0	0	0	0.0	0	0	S
10/9 Tennessee*6	82	13.7	40t	1	1	8	8.0	8	0	ROOKIES
10/16 Jacksonville*	76	38.0	48	0	0	0	0.0	0	0	8
10/23 @ Arizona* 3	118	39.3	95t	1	0	0	0.0	0	0	
10/30 New England*	70	10.0	16	0	0	0	0.0	0	0	
11/64	68	17.0	25t	1	0	0	0.0	0	0	2014 SEASON
11/136	54	9.0	13	0	2	31	15.5	16	0	EA
11/27 @ Kansas City	17	8.5	9	0	0	0	0.0	0	0	14 S
12/4	38	12.7	19t	1	1	-3	-3.0	-3	0	, ,
12/8 Cleveland*	57	14.3	22	0	1	21	21.0	21	0	
12/19 @ San Francisco* 5	66	13.2	36	0	0	0 0	0.0	0	0 0	
12/24 St. Louis	82 11	20.5 11.0	46 11	0 0	0	0	0.0 0.0	0 0	0	S
Totals GP/GS: 16/1472	1,193	16.6	95t	8	5	57	0.0 11.4	21	0	N N
PLAYOFFS	1,155	10.0	550	•		37	11.4	21		RECORDS
1/8/12 @ Denver*	26	8.7	17	0	1	1	1.0	1t	1	
	20	0.7		0						
2012 PITTSBURGH No	Yards	Avg.	Long	TD	Att.	Yards	Avg.	Long	TD	
9/9 @ Denver*4	37	9.3	14	1	0	0	0.0	0	0	RECORDS
9/16 New York Jets* 5	74	14.8	37t	1	0	0	0.0	0	0	0.0
9/23 @ Oakland* 8	123	15.4	22t	1	1	1	1.0	1	0	2
10/7 Philadelphia*	17	8.5	9	0	0	0	0.0	0	0	0FF
10/11 @ Tennessee*	94	47.0	82t	1	0	0	0.0	0	0	PLAY
10/21@ Cincinnati*8	52	6.5	12	0	2	7	3.5	13	0	
10/28 Washington*	62	8.9	14	0	0	0	0.0	0	0	
11/4@ New York Giants*3	66	22.0	51t	1	0	0	0.0	0	0	
11/12 Kansas City*	14	4.7	7t	1	0	0	0.0	0	0	RY
11/18 Baltimore*	24	6.0	13	0	0	0	0.0	0	0	HISTORY
11/25 @ Cleveland*1 12/2 @ Baltimore*5	9 44	9.0	9 15	0 0	0	0 0	0.0 0.0	0	0 0	Ξ
12/2 @ Baitimore*	44 112	8.8 16.0	40t	0 2	1	0	0.0 0.0	0	0	
12/16 @ Dallas*	95	23.8	401 60	2	0	0	0.0	0	U O	
12/18 @ Danas	13	23.0 13.0	13	0	1	-1	-1.0	-1	0	12
12/30 BrownsIN				U	1	-1	1.0	-1	U	NIO
Totals GP/GS: 15/14 64	836	13.1	82t	8	5	7	1.4	13	0	(TRA POINTS
	000		521	, in the second se					Ŭ	Ĩ

2013 MIAMI No	Yards	Avg.	Long	TD	Att.	Yards	Avg.	Long	TD
9/8 @ Cleveland*1	15	15.0	15	0	0	0	0.0	0	0
9/15 @ Indianapolis* 9	115	12.8	34	1	0	0	0.0	0	0
9/22 Atlanta*2	22	11.0	12	0	0	0	0.0	0	0
9/30 @ New Orleans*	24	8.0	10	0	0	0	0.0	0	0
10/6 Baltimore*7	105	15.0	49	0	0	0	0.0	0	0
10/20 Buffalo*5	76	15.2	46	0	1	12	12.0	12	0
10/27 @ New England* 3	41	13.7	25	0	1	8	8.0	8	0
10/31 Cincinnati*6	82	13.7	40	0	0	0	0.0	0	0
11/11 @ Tampa Bay*4	15	3.8	11	0	0	0	0.0	0	0
11/17 San Diego*4	39	9.8	17	0	0	0	0.0	0	0
11/24 Carolina* 5	127	25.4	57	1	0	0	0.0	0	0
12/1 @ New York Jets* 7	82	11.7	28t	1	0	0	0.0	0	0
12/8 @ Pittsburgh*	19	9.5	12	0	0	0	0.0	0	0
12/15 New England* 6	105	17.5	39t	1	1	13	13.0	13	0
12/22 @ Buffalo*4	38	9.5	13	0	0	0	0.0	0	0
12/29 New York Jets*5	25	5.0	13	1	0	0	0.0	0	0
Totals GP/GS: 16/16	930	12.7	57	5	3	33	11.0	13	0
2014NiAMINo	Yards	Avg.	Long	TD	Att.	Yards	Avg.	Long	TD
9/7 New England*7	81	11.6	22	1	0	0	0.0	0	0
9/14 @ Buffalo*5	56	11.2	18	1	0	0	0.0	0	0
9/21 Kansas City*	7.4								
-,,	74	14.8	30	0	1	12	12.0	12	0
9/28 @ Oakland*	74 35	14.8 11.7	30 16	0 1	1 1	12 0	12.0 0.0	12 0	0 0
				-					
9/28 @ Oakland*	35	11.7	16	1	1	0	0.0	0	0
9/28@ Oakland*	35 67	11.7 13.4	16 25	1 1	1 0	0 0	0.0 0.0	0 0	0
9/28 @ Oakland *	35 67 46	11.7 13.4 9.2	16 25 12	1 1 1	1 0 1	0 0 4	0.0 0.0 4.0	0 0 4	0 0 0
9/28@ Oakland*	35 67 46 59	11.7 13.4 9.2 29.5	16 25 12 50	1 1 1 0	1 0 1 0	0 0 4 0	0.0 0.0 4.0 0.0	0 0 4 0	0 0 0 0
9/28@ Oakland*	35 67 46 59 50	11.7 13.4 9.2 29.5 16.7	16 25 12 50 38	1 1 1 0 0	1 0 1 0 0	0 0 4 0 0	0.0 0.0 4.0 0.0 0.0	0 0 4 0	
9/28@ Oakland*	35 67 46 59 50 51	11.7 13.4 9.2 29.5 16.7 10.2	16 25 12 50 38 20	1 1 1 0 0 1	1 0 1 0 0	0 0 4 0 0 0	0.0 0.0 4.0 0.0 0.0 0.0	0 0 4 0 0	
9/28@ Oakland*	35 67 46 59 50 51 38	11.7 13.4 9.2 29.5 16.7 10.2 9.5	16 25 12 50 38 20 17	1 1 1 0 0 1	1 0 1 0 0 0 0	0 4 0 0 0	0.0 0.0 4.0 0.0 0.0 0.0 0.0	0 0 4 0 0 0 0	
9/28@ Oakland*	35 67 46 59 50 51 38 35	11.7 13.4 9.2 29.5 16.7 10.2 9.5 8.8	16 25 12 50 38 20 17 11	1 1 0 0 1 0	1 0 1 0 0 0 0 0	0 4 0 0 0 0	0.0 0.0 4.0 0.0 0.0 0.0 0.0 0.0	0 0 4 0 0 0 0 0	
9/28@ Oakland*	35 67 46 59 50 51 38 35 69	11.7 13.4 9.2 29.5 16.7 10.2 9.5 8.8 11.5	16 25 12 50 38 20 17 11 25	1 1 0 0 1 0 1 0	1 0 1 0 0 0 0 0 0 0	0 4 0 0 0 0 0	0.0 0.0 4.0 0.0 0.0 0.0 0.0 0.0 0.0	0 0 4 0 0 0 0 0 0	
9/28@ Oakland*	35 67 46 59 50 51 38 35 69 39	11.7 13.4 9.2 29.5 16.7 10.2 9.5 8.8 11.5 13.0	16 25 12 50 38 20 17 11 25 17	1 1 0 0 1 0 1 0 0	1 0 0 0 0 0 0 0 0 0 0	0 4 0 0 0 0 0 0	0.0 0.0 4.0 0.0 0.0 0.0 0.0 0.0 0.0 0.0	0 4 0 0 0 0 0 0 0 0	
9/28@ Oakland*	35 67 46 59 50 51 38 35 69 39 104	11.7 13.4 9.2 29.5 16.7 10.2 9.5 8.8 11.5 13.0 20.8	16 25 12 50 38 20 17 11 25 17 50	1 1 1 0 1 0 1 0 0 1 0 0 1	1 0 1 0 0 0 0 0 0 0 0 1	0 4 0 0 0 0 0 0 0 0 0 0	0.0 0.0 4.0 0.0 0.0 0.0 0.0 0.0 0.0 0.0	0 4 0 0 0 0 0 0 0 0 0 0 0 0 0	
9/28@ Oakland*	35 67 46 59 50 51 38 35 69 39 104 58	11.7 13.4 9.2 29.5 16.7 10.2 9.5 8.8 11.5 13.0 20.8 11.6	16 25 12 50 38 20 17 11 25 17 50 16t	1 1 0 0 1 0 1 0 0 1 2	1 0 0 0 0 0 0 0 0 0 0 0 1	0 4 0 0 0 0 0 0 0 0 0 0 0 0 0 0 0 0 0 0	0.0 0.0 4.0 0.0 0.0 0.0 0.0 0.0 0.0 0.0	0 4 0 0 0 0 0 0 0 0 0 0 0 0 0 0 0 0 0 0	

ALOHA VIKINGS

With the addition of WR Mike Wallace via trade and signing CB Terence Newman during the 2015 offseason, the Vikings now have 8 players who have been selected to participate in the Pro Bowl. Adrian Peterson leads all Vikings with 6 appearances. Both Peterson and Kyle Rudolph have been voted Pro Bowl MVP with Peterson winning the award following the 2007 season and Rudolph capturing the honor after the 2012 season. The 8 players have combined for 15 trips to the annual game.

PRO BOWL BERTHS AMONG VIKINGS

PLAYERSEASONS
Adrian Peterson, RB, 6 2007, '08, '09, '10, '12, '13
Terence Newman, CB, 2 2007, '08
Chad Greenway, LB, 2 2011, '12
Mike Wallace, WR, 12011
Matt Kalil, T, 1 2012
Kyle Rudolph, TE, 1 2012
Blair Walsh, K, 1
Cordarrelle Patterson, KR, 1 2013



KICKOFF

COACHES

ROOKIES

HISTORY

PLAYERS

RECORDS

EXTRA POINTS

2014 GP/GS

16/0

BLAIR WALSH #3

POSITION: KICKER HEIGHT/WEIGHT: 5-10/170 DOB: 1-8-90 HOMETOWN: BOCA RATON, FL

Career GP/GS Playoffs GP/GS 48/0 1/0

 Had best debut season by a kicker in NFL history, setting League record with 10 FGs of 50+ in a season and 3 of 50+ in a game, matching Vikings record for longest FG with a 56-yarder and setting team record with 53 touchbacks on kickoffs.

• Holds the team record for most touchbacks with 144, breaking Fred Cox's record of 133.

• Finished 2014 10th in the NFC in scoring with 107 points.

· Earned 1st-Team AP All-Pro and Pro Bowl honors as a rookie.

 Has connected on 17 FGs of 50+ yards, the most in Vikings history, setting an NFL record by starting his career 12-of-12 from 50+.

OFF THE FIELD Majored in speech communication...Avid golfer...Sister is currently a golfer at University of Miami... Brother played soccer at Harvard...Started a teen volunteer program with his brother called "Hospice and Home Care"...Enjoys surfing...Joins P Jeff Locke in weekly visits to the Children's Hospital...Was the Vikings hunger relief spokesman in 2013 and joined UnitedHealthcare Volunteers at the annual Food Packing Party at Second Harvest Heartland...Partnered with the Midwest Dairy Council's Fuel Up To Play 60 campaign by helping at the "It Starts with Breakfast" at John Ginn Middle School in Maplewood...Traveled to Sioux Falls, SD during the 2014 and 2015 offseasons to help promote Fuel Up To Play 60.

HONORS 2012 Pro Bowl honoree...Named 2012 1st-Team All-Pro by Associated Press, Pro Football Weekly/PPWA... Named NFC Special Teams Player of the Week vs. Jacksonville (3/9/12), vs. St. Louis (12/16/12) and vs. Green Bay (12/30/12)... NFC Special Teams Player of the Month in December 2012.

PRO Prolific kicker in his opening 3 seasons has made his mark on NFL and team record books...Set NFL single-season record with 10 FGs of 50+, breaking old record of 8 in a season held by Jason Hanson (2008) and Morten Andersen (1995)...Tied NFL record with 3 FGs of 50+ in a game at St. Louis (12/16/12)...Tied Vikings career-long with a 56-yd FG at Houston (12/23/12)... Has connected on 12 50+ yard FGs, the most in Vikings history, setting an NFL record by starting his career 12-of-12 from 50+... Has 144 career touchbacks, the most in Vikings history...Set Vikings single-season touchbacks record with 53 as a rookie in 2012, FGs by a rookie with 35, rookie scoring with 141 points, tied FGs in a season with 35 and is 2nd in team history for season scoring with 141 points...Set NFL record for rookie FG percentage at 92.1 (35/38)...Finished season 2nd in NFL history for rookie scoring with 141 points, trailing Kevin Butler's 144 in 1985...Selected in 6th Round (#175 overall) in 2012...The 6th kicker ever drafted by the Vikings and the 1st since 1978...The 3rd kicker selected in the 2012 NFL Draft.

2014 Finished 10th in the NFC in scoring with 107 points... Moved into 5th place in team history for points by a kicker with 369, surpassing Rick Danmeier's 364...Made 26-of-35 FG attempts (74.3%)...Booted a season-best 6 touchbacks at New Orleans (9/21) and vs. Atlanta (9/28)...Finished 6th in the NFL in touchback percentage (64.0%), tallying 48 TBs on 75 KOs... Connected on 29-of-29 PATs...Made multiple FGs in 9 games, including a season-high 4 FGs against Atlanta (9/28)...Sent

COLLEGE: GEORGIA ACQUIRED: D6 (#175) '12 NFL SEASON: 4 VIKINGS SEASON: 4

the game to OT against TB in an eventual Vikings win as time expired with a 38-yard FC...Established the team's all-time record for most touchbacks booting his 134th against Carolina (11/30) surpassing Fred Cox's 133...Attempted the longest FG in Vikings history, a 68-yarder to win the game at Detroit (12/14), the kick fell short.

2013 Tied career-best with 7 touchbacks vs. Philadelphia (12/15)...Missed 1 FG from under 50 yards on the season, a 44-yarder at Wembley Stadium vs. Pittsburgh (9/29)...In consecutive games at Green Bay (11/24) and vs. Chicago (12/1), played a key role in a pair of overtime games ... Kicked 3rd career game-winner vs. Chicago (12/1), winning the game with a 34-yarder in the 23-20 win after knotting the game at 20-20 with a 30-yard FG with :20 left in the game...Went season-high 6-of-6 on PATs in 48-30 win over playoff-bound Philadelphia (12/15), setting the franchise record for most offensive points scored in the Metrodome...Hit 4-of-4 FGs, including a 35-yarder in OT to tie game at Green Bay (11/24) that ended in a 26-26 deadlock for the Vikings 1st tie since 1978...Notched seasonbest 14 points in game at Green Bay (11/24)...Connected on 50th career FG at Seattle (11/17), booting a 45-yarder to reach the milestone...Scored 10 points in Vikings win vs. Washington (11/7) on Thursday Night Football...Missed 1st PAT of career at Dallas (11/3)...Set NFL record with 12th consecutive 50+ FG and set Vikings record when he connected on a 54-yarder at Wembley Stadium during International Series game vs. Pittsburgh (9/29)...Tied Vikings record with 11th career 50+ FG in season opener at Detroit (9/8) when he connected on a 52-yard FG and notched 5 touchbacks...Had season-high 3-of-3 FG day at Chicago (9/15).

2012 Posted best rookie kicking debut in NFL history and rewrote Vikings record book...Earned 1st-Team AP All-Pro and Pro Bowl honors...Tabbed as NFC Special Teams Player of the Week 3 times during season...In 1st career game, kicked 55-yard FG to tie opener vs. Jacksonville (9/9) and send game to OT, then kicking game-winner in OT from 38 yards out...Set Vikings and NFL record with 10 FGs of 50+ yards on the season...Set team record with 53 touchbacks on kickoffs...Set club rookie record with 141 points and ranked 2nd in team single-season scoring... Tied Vikings record and led NFL in 2012 with 35 FGs made... Tied team record for longest FG with 56-yarder at Houston (12/23)...Tied for 3rd in Vikings history with 5 FGs made at St. Louis (12/16).

COLLEGE Named to Georgia's Team of the Decade...Set NCAA record with at least 1 FG in 45 games...His 412 points is a Georgia and SEC record and is also ranked 2nd in NCAA history... Holds Georgia record with 184 career PATs...Set school record for consecutive PATS made when he made the opening 119 of his career...Against Coastal Carolina in 2011, made a career-long S6-yard FG...Appeared in the 2011 East-West Shrine Game... Semifinalist for the Lou Groza Award in 2010...Named AlI-SEC 1st Team by conference's coaches in 2010.

PREP Attended Cardinals Gibbons High School in Boca Raton, FL...USA Today All-USA 1st-Team Offense...Named Class AAA 2007 All-State 2nd-Team offense...Appeared in 2008 U.S. Army All-American Bowl...Made 14-of-20 FGs, including 2 from 59 yards and 30-of-31 PATs as a senior.

WALSH'S NFL TOTALS

SCORING

Year GP	FG	FGA	Pct	Lg	Bik	XP	XPA	Pct	Bik	Pts	
2012 (Min)16	35	38	92.1	56	0	36	36	100.0	1	141	
Playoffs1	1	1	100.0	33	0	1	1	100.0	0	4	
2013 (Min)16	26	30	86.7	54	0	43	44	97.7	0	121	
2014 (Min)16	26	35	74.3	55	2	29	29	100.0	0	107	
Totals48	87	103	84.5	56	2	108	109	99.1	1	369	
Playoffs1	1	1	100.0	33	0	1	1	100.0	0	4	
FIELD GOALS											
Year 1-19	Pct	20-29	Pct	30-39	Pct	40-49	Pct	50+	Pct		
2012 (Min)0/0	0.00	10/10	100.0	8/9	88.8	7/9	77.7	10/10	100.0		
Playoffs0/0	0.00	0/0	0.0	1/1	100.0	0/0	0.0	0/0	0.0		
2013 (Min)0/0	0.00	7/7	100.0	12/12	100.0	5/6	83.3	2/5	40.0		
2014 (Min)2/2	100.00	4/5	80.0	8/10	80.0	7/9	77.7	5/9	55.6		
Totals2/2	100.00	21/22	95.5	28/31	90.3	19/24	79.2	17/24	70.8		
Playoffs0/0	0.00	0/0	0.0	1/1	1.00	0/0	0.0	0/0	0.0		

SINGLE-GAME CAREER HIGHS

FG Attempts	5@ St. Louis, 12/16/12
FG Made	5@ St. Louis, 12/16/12
Long FG	.56 @ Houston, 12/23/12
PAT Attempts	6 vs. Philadelphia, 12/15/13
PAT Made	6 vs. Philadelphia, 12/15/13
Kickoff Touchbacks	7@ Washington, 10/14/12; vs. Philadelphia, 12/15/13
Points	. 14 3 times, last @ Green Bay, 11/24/13

S CAREER GAME-RY-GAME

WALSH'S CAREER GAME-BY-GAME				2014 MINNESOTA PAT	FG	PTS	FGs (missed)
2012 MINNESOTA PAT	FG	PTS	FGs (missed)	9/7@ St. Louis4-4	2-2	10	52, 46
9/9 Jacksonville	4-4	14	20, 42, 55, 38	9/14 New England1-1	0-1	1	(48)
9/16 @ Indianapolis 2-2	2-2	8	51, 29	9/21@ New Orleans0-0	3-3	9	25, 30, 40
9/23 San Francisco 3-3	1-1	6	52	9/28 Atlanta	4-5	15	18, 33, 41, 55 (48)
9/30@ Detroit	2-3	8	49, 27, (46)	10/2 @Green Bay1-1	1-1	4	26
10/7 Tennessee	3-3	12	42, 36, 26	10/12 Detroit0-0	1-1	3	40
10/14 @ Washington0-0	4-4	12	20, 27, 27, 37	10/19 @ Buffalo1-1	3-3	10	33, 40, 55
10/21 Arizona	0-0	3		10/26 . @ Tampa Bay1-1	2-3	7	38, 46 (56)
10/25 . Tampa Bay	1-1	5	51	11/2 Washington 3-3	0-0	3	
11/4 @ Seattle	2-2	8	36, 55	11/16@ Chicago1-1	2-3	7	26, 50 (38)
11/11 Detroit 2-2	4-4	14	48, 23, 23, 33	11/23 Green Bay1-1	2-2	7	39, 51
11/25 @ Chicago1-1	1-2	4	40, (30B)	11/30 Carolina4-4	1-1	7	39
12/2@ Green Bay2-2	0-1	2	(42)	12/7 NY Jets	1-3	6	20, (39), (56)
12/9 Chicago	0-0	3		12/14@ Detroit2-2	0-3	2	(26), (53), (68)
12/16 @ St. Louis	5-5	18	50, 38, 42, 53, 51	12/21 @ Miami 3-3	2-2	9	18, 33
12/23 @ Houston	3-3	11	56, 41, 39	12/28 Chicago1-1	2-2	7	37, 44
12/30 . Green Bay4-4	3-3	13	54, 37, 29	TOTALS43-44	26-30	107	
TOTALS	35-38	141					
PLAYOFFS				WALSH'S 50 YARDERS (17)			
1/5/13@ Green Bay1-1	1-1	4	33	DATE			
2013 MINNESOTA PAT	FG	PTS	FGs (missed)	9/9/12vs. Jacksonville			
9/8 @ Detroit	1-1	6	52	9/16/12@ Indianapolis			
9/15@ Chicago	3-3	12	28, 28, 22	9/23/12vs. San Francis	sco 52	2	W 24-13
9/22Cleveland	2-2	9	43, 30	10/25/12vs. Tampa Bay	·5	1	L 17-36
9/29 Pittsburgh4-4	2-3	10	54, 37, (44)	11/4/12@ Seattle			
10/13 Carolina1-1	1-1	4	22	12/16/12@ St. Louis			
10/21 @ NY Giants1-1	0-1	1	(54)	12/23/12@ Houston			
10/27 Green Bay	1-1	7	36				
11/3 @ Dallas	1-1	5	23	12/30/12vs. Green Bay.			
11/7 Washington4-4	2-2	10	39, 40	9/8/13@ Detroit			
11/17 @ Seattle 2-2	2-2	8	32, 45	9/29/13vs. Pittsburgh			
11/24@ Green Bay2-2	4-4	14	36, 47, 29, 35	9/7/14@ St. Louis	5	2	W 34-6
12/1 Chicago	3-4	11	32, 30, (57), 34	9/28/14vs. Atlanta		5	W 41-28
12/8 @ Baltimore 2-2	2-2	8	39, 40	10/19/14@ Buffalo			
12/15 Philadelphia 6-6	2-3	12	(55), 21, 38	11/16/14@ Chicago			
12/22 @ Cincinnati 2-2	0-0	2					
12/29 Detroit 2-2	0-0	2		11/23/14vs. Green Bay.	5	I	
TOTALS	26-30	121					

FG	TIME	FINAL
38	11:06 OT	26-23
29	0:00	37-34
34	1:43 OT	23-20
	FG 38 29 34	FGTIME 38 11:06 OT 290:00

VIKINGS ALL-TIME SCORING BY KICKERS				
PLAYERTD	2 PT.	PAT	FG	TOTAL
1. Cox, Fred (1963-77)	-	519	282	1,365
2.Longwell, Ryan (2006-11)	-	228	135	633
3. Reveiz, Fuad (1990-95)	-	199	133	598
4. Anderson, Gary (1998-02)	-	215	109	542
5. Walsh, Blair (2012-14)	-	108	87	369

HISTORY

COACHES

RECORDS

PLAYOFF RECORDS

BRANDON WATTS #58

Playoffs GP/GS



POSITION: LINEBACKER HEIGHT/WEIGHT: 6-2/231 DOB: 1-21-91 HOMETOWN: TENNILE, GA

2014 GP/GS

Career GP/GS 2/02/0 0/0

· Started 13 of 14 games for Georgia Tech team that appeared in ACC Championship game in 2012.

· 1 of 3 Georgia Tech players selected in the 2014 NFL Draft joining LB Jeremiah Attaochu (2nd round, New England) and CB Jemea Thomas (6th round, New England).

OFF THE FIELD Earned degree in management in December 2013...Fascinated with fast cars and could see a future working with them after football career is over.

PRO The Vikings 2nd pick in the 7th round, selected #223 overall by Vikings in 2014...1st Yellow Jacket selected by the Vikings since LB Nick Rogers in 2002...2nd LB taken by Vikings in 2014 Draft, joining 1st-round pick (#9 overall) Anthony Barr.

2014 Played in 2 games during rookie season and notched 1 tackle on defense...Posted 1st career stats with a tackle at Miami (12/21)...Saw 1st NFL action at Detroit (12/14), seeing time on special teams..Inactive for season opener at St. Louis (9/7) and following 13 games, also inactive for season finale vs. Chicago (12/28).

COLLEGE: GEORGIA TECH ACQUIRED: D7b (#223) '14 NFL SEASON: 2 VIKINGS SEASON: 2

COLLEGE Started 29 of 49 career games during 4-year career at Georgia Tech...Played in 4 bowl games during college career... Finished career with 179 tackles and 16 TFLs...Started 12 games as a senior for defense that allowed the 9th-fewest rushing yards per game in NCAA ... Tied for 2nd on the Georgia Tech defense with 66 tackles in 2013...Returned lone career INT 12 vards to seal 35-25 win at Virginia (10/26/13)...1 of the fastest LBs in college football during the 2013 season...Led the team with 2 FFs and was 2nd with 8.5 TFLs in 2012...Helped Georgia Tech advance to 2012 ACC Championship game and victory over USC in the Sun Bowl as a junior...Finished 2nd on defense with 3.0 sacks as a sophomore...Redshirted in 2009 during Georgia Tech's ACC Championship season.

PREP 3-sport athlete at Washington County (Tennille, GA) HS, running track and playing football and basketball...Recorded 86 tackles, 9 TFLs and 3 INTs on defense and rushed for 3 TDs as a quarterback as a senior...Named to Augusta Chronicle All-Georgia Team and Region AAA Defensive Player of the Year following senior season in 2008...Served as a team captain as a junior and senior.

WATTS' NFL TOTALS

	Tackl	es								Special
YearGP/GS	Solo	Asst.	Total	Sacks	INTs	PBU	TFL	QBH	FF/FR	Teams
2014 (Min)2/0	1	0	1	0.0	0	0	0	0	0/0	0

SINGLE-GAME CAREER HIGHS

Tackles...... 1..... at Miami, 12/21/14



DOMINIQUE WILLIAMS #43

POSITION: RUNNING BACK HEIGHT/WEIGHT: 5-9/205 DOB: 9/2/90 HOMETOWN: BRIDGETON, NJ

2014 GP/GS PS - AZ, Min

Career GP/GS	Playoffs GP/GS
PS - AZ, Min	0/0

· Signed as a 2014 undrafted free agent and went to training camp with the Vikings.

• Spent final 6 weeks of 2014 campaign on the Vikings practice squad after spending time on the Cardinals PS.

OFF THE FIELD Earned his degree in sociology with a concentration in family studies/social work in 2013...Attended Bridgeton HS and prepped at Milford Academy in NY.

PRO Signed with the Vikings as an undrafted free agent and went to training camp with the squad...Released by the Vikings on 8/30/14...Signed to the Cardinals PS on 9/2/14...Rejoined the Vikings PS on 11/18/14.

2014 Continued to develop throughout rookie season spending time on both the Vikings and Cardinals practice squads before spending the final 6 weeks of the season in Minnesota... **COLLEGE: WAGNER** ACOUIRED: UDFA '14 NFL SEASON: 1 VIKINGS SEASON: 1

During the Vikings preseason slate recorded 32 rushing attempts, amassing 131 yards (4.1 avg.)...Recorded a 22-yard carry at Kansas City (8/23).

COLLEGE Prepped at Milford Academy in NY for a year before enrolling at Wagner...Finished collegiate career with 4,435 rushing yards, the 3rd-most in Wagner history...Posted 1,000+ yards rushing in 3 different seasons...Rushed for 100+ yards in 26 of 43 collegiate contests...Helped Wagner to a win over Colgate in the FCS playoffs in the school's 1st playoff appearance, becoming the 1st team from the Northeast Conference to win a playoff game...Ranks 4th in conference history in rushing yards (4,435) and all-purpose yards (5,444)... The 1st player in program history to serve as a team captain for 3 seasons

PREP Attended Bridgeton HS and graduated in 2009 before prepping at Milford Academy in NY for a year before enrolling at Wagner...Rushed for 1,321 yards on 216 carries (6.2 yards) with a long of 52 yards and 8 TDs as a senior at Bridgeton HS.

EXTRA POINTS



39/11

· Had career-bests in starts (7), receptions (42), receiving yards

· Had the 2nd-longest reception of the 2014 NFL season, an

OFF THE FIELD Studied sociology at Arkansas and was

named to the Razorback Honor Roll in the fall of 2011 based on

his performance in the classroom...Sponsors an AAU basketball

team in his hometown...Avid outdoorsman, enjoys fishing,

hiking and boating...Father is a retired Arkansas state trooper

PRO Recorded longest game-winning TD in Vikings his-

tory against the NY Jets (12/7/14), an 87-yard TD from Teddy

Bridgewater in OT...Started a career-best 7 games during the 2014 campaign...Had 2 longest catches by Vikings during

his rookie season in 2012 with 65 and 54-yarders...Helped

set Vikings record when 5 rookies started game vs. Chicago

(12/9/12), Wright joined T Matt Kalil, TE Rhett Ellison, CB Josh

Robinson and S Harrison Smith...Selected in 4th round (#134

overall) in 2012...Joined former college and high school team-

mate Greg Childs in the Vikings 2012 draft class... Was the 1st of

2014 Played in all 16 games, starting 7...Posted a career-best 588 receiving yards and 71 rushing yards, amassing 659 all-

purpose yards and 2 receiving TDs...Became the 1st Viking to

record multiple 100-yard receiving games in a single season

since Percy Harvin in 2012...524 of Wright's 588 yards and both

TDs came from Bridgewater...Scored the game-winning TD in

OT against NY lets (12/7), when he took a screen pass from

Bridgewater 87 yards to paydirt, giving the Vikings the 30-24

win...Finished with 123 yards and 1 TD against NY Jets (12/7),

paired with Charles Johnson's 103 yards and 1 TD, becoming

the 1st Vikings WR duo to both amass 100 yards in the same

game since Nate Burleson (134) and Randy Moss (102) at

2013 Scored career-high 3 TDs in his 2nd season...Hauled in season-best 95 receiving yards vs. Philadelphia (12/15) in upset win over the playoff-bound Eagles...Lone catch at Cincinnati (12/22) was a 36-vard TD from Matt Cassel...Startet

No.

22

2

26

47

90 1,332

2

RECEIVING

14 N

14.8

Lø

65

8

38t

87t

87t

8

TD

2

0

З

2

7

п

Yds. Avg.

310 14.1

13 6.5

434 16.7

588

13 6.5

3 Vikings picks in the 4th Round of the 2012 NFL Draft.

(588), rushing yards (71) and all-purpose yards (659) in 2014.

87-yard game-winning TD in OT vs. NY Jets (12/7/14).

· Caught 2 longest passes by a Viking in 2012 as a rookie.

JARIUS WRIGHT #17

Playoffs GP/GS

1/1

POSITION: WIDE RECEIVER HEIGHT/WEIGHT: 5-10/191 DOB: 11-25-89 HOMETOWN: WARREN, AR

2014 GP/GS 16/7

and Army reservist.

COACHES

(ICKOFF

EXECUTIVES

EXTRA POINTS

SINGLE-GAME CAREER HIGHS

Receptions
Receiving Yards
Long Reception
Receiving TD
Rushing Attempts
Rushing Yards
Long Rush
Receiving Yards Long Reception Receiving TD Rushing Attempts Rushing Yards

COLLEGE: ARKANSAS ACQUIRED: D4a (#118) '12 NFL SEASON: 4 VIKINGS SEASON: 4

season finale game vs. Detroit (12/29), the final game at Mall of America Field...Reeled in a career-best pair of TD catches at Seattle (11/17), a 38-yarder from Christian Ponder and a 21-yarder from Matt Cassel, also started game in place of injured Greg Jennings...Caught 28-yard pass vs. Washington (11/7)...Had season-high 3 catches vs. Cleveland (9/22)...Hauled in 21-yard pass at Chicago (9/15), his 1st catch of the season... Saw action in season opener at Detroit (9/8).

2012 Hauled in 2 TDs on the season to lead Vikings rookies... Played in final 7 regular season games and the Wild Card playoff at Creen Bay with 1 start in regular season vs. Chicago (12/9)...Reeled in the 2 longest passes on the Vikings season with 65-yarder vs. Green Bay (12/30) and 54-yarder vs. Detroit (11/11)...His 1st NFL reception in his 1st game, a 54-yard strike from Christian Ponder vs. Detroit (11/11)...Had career-high 7 catches in his 2nd career game at Chicago (11/25)...Scored 1st career TD on 3-yarder from Ponder vs. Detroit (11/11)...Hauled in 8-yard score vs. Green Bay (12/30) in season finale.

COLLEGE Appeared in 50 games during his Arkansas career, making 44 starts...Missed only 1 game during his career, in 2011 vs. Troy...Wright is 1st in the Arkansas record books with receptions (168) and receiving yards (2,934)...Rahks 5th alltime in SEC history in receiving yards...His 24 career receiving TDs rank 2nd in school history and tied for 15th in SEC history... Wright had 9 100+ yard games, which is tied for 2nd in program history...Set single-season records for Arkansas in 2011 with 166 receptions, 1,117 yards and 12 TDs despite missing 1 game...SEC Co-Offensive Player of the Week after torching Texas A6M in 2011 with 13 receptions for 281 yards and 2 TDs, the 281 yards was 2nd in SEC history and an Arkansas single-game record.

PREP Named to the 2007 All-State team at Warren High School in Warren, AR and the 2007 All-Arkansas team by the Arkansas Democrat-Gazette...Earned a spot on the AP Super Team...Racked up 58 receptions for 1,350 yards and 15 TDs as a senior...Had 3 returns (1 KR, 2 PR) for TDs during the '07 season...All-State choice during his junior season when he finished with 51 receptions, 1,086 yards and 15 TDs to go with 5 return TDs (3 KR, 2 PR).

WRIGHT'S NFL TOTALS Year GP/GS

2012 (Min)7/1

2013 (Min)......16/3

2014 (Min).....16/7

Total...... 39/11

Playoffs 1/1

Playoffs..... 1/1

Detroit (12/19/04).

RUSHING									
No.	Yds.	Avg.	Lg	TD					
2	11	5.5	8	0					
0	0	0.0	0	0					
0	0	0.0	0	0					
5	71	14.2	27	0					
7	82	11.7	27	0					
n	0	0.0	n	0					

WRIGHT'S TOUCHDOWNS

Play
from Ponder
from Ponder
ss from Cassel
ss from Cassel
n Bridgewater*
m Bridgewater

WRIGHT'S 100-YARD GAMES	
Game	Yds/Rec/TD
9/28/14 vs. Atlanta	132/8/0
12/7/14 vs. NY Jets	123/4/1

WRIGHT'S 50+YARD RECEPTIONS

Game	Play
9/28/14 vs. Atlanta	52 yards
11/11/12 vs. Detroit	
12/30/12 vs. Green Bay	65 yards
12/7/14 vs. NY Jets	87-yard TD

WRIGHT'S GAME-BY-GAME (* start)

WRIGHT'S GAME-BY-GAME (* start)	RE	CEIVING					RUSHING		
2012 MINNESOTA No	Yards	Avg.	Long	TD	Att	Yards	Avg.	Long	TD
11/11 Detroit	65	21.7	54	1	1	3	3.0	3	0
11/25 @ Chicago7	49	7.0	12	0	0	0	0.0	0	0
12/2 @ Green Bay	13	13.0	13	0	0	0	0.0	0	0
12/92	29	14.5	16	0	0	0	0.0	0	0
12/16 @ St. Louis 1	11	11.0	11	0	0	0	0.0	0	0
12/23 @ Houston5	53	10.6	21	0	1	8	8.0	8	0
12/30 Green Bay	90	30.0	65	1	0	0	0.0	0	0
Totals GP/GS: 7/1	310	14.1	65	2	2	11	5.5	8	0
PLAYOFFS									
1/5/13@ Green Bay2	13	6.5	8	0	0	0	0.0	0	0
	Vanda		1			Vanda	A	1	70
2013No 9/8 @ Detroit	Yards	Avg.	Long	TD	Att. O	Yards	Avg.	Long	TD 0
9/80 9/15@ Chicago*	0 21	0.0	0	0 0	0	0 0	0.0	0 0	0
9/15 @ Chicago"	35	21.0 11.7	21 20	U	0	0	0.0 0.0	0	0
9/29 Pittsburgh	35	6.0	20	U	0	0	0.0	0	0
10/13 Carolina	10	5.0	8	0	0	0	0.0	0	0
10/21 @ NY Giants	13	13.0	13	0	0	0	0.0	0	0
10/27 Green Bay 0	0	0.0	0	0	0	0	0.0	0	0
11/3 @ Dallas	31	10.3	13	0	0	0	0.0	0	0
11/7 Washington	34	17.0	28	0	0	0	0.0	0	0
11/17 @ Seattle*	69	23.0	28 38t	2	0	0	0.0	0	0
11/24 @ Green Bay 0	0	0.0	0	0	0	0	0.0	0	0
12/1 Chicago	53	17.7	24	0	0	0	0.0	0	0
12/8 @ Baltimore 0	0	0.0	24	0	0	0	0.0	0	0
12/15 Philadelphia	95	23.8	42	0	0	0	0.0	0	0
12/22 @ Cincinnati	36	36.0	36t	1	0	0	0.0	0	0
12/29 Detroit*	31	15.5	19	0	0	0	0.0	0	0
Totals GP/GS: 16/3	434	16.7	38t	3	0	0	0.0	0	0
		1017	501	-			0.0		Ŭ
2014No	Yards	Avg.	Long	TD	Att.	Yards	Avg.	Long	TD
9/7@ St. Louis2	25	12.5	15	0	0	0	0.0	0	0
9/141 New England	12	12.0	12	0	1	-5	-5.0	-5	0
9/21 @ New Orleans*0	0	0.0	0	0	0	0	0.0	0	0
9/28 Atlanta8	132	16.5	52	0	0	0	0.0	0	0
10/2 @ Green Bay	27	9.0	18	0	0	0	0.0	0	0
10/12 Detroit4	17	4.3	6	0	1	21	21.0	21	0
10/19 @ Buffalo*4	60	15.0	28	0	0	0	0.0	0	0
10/26 @ Tampa Bay2	13	6.5	17	0	0	0	0.0	0	0
11/2 Washington	29	14.5	21	0	0	0	0.0	0	0
11/16 @ Chicago0	0	0.0	0	0	0	0	0.0	0	0
11/23 Green Bay0	0	0.0	0	0	0	0	0.0	0	0
11/30 Carolina2	40	20.0	35	0	1	5	5.0	5	0
12/7 New York Jets4	123	30.8	87t	1	1	23	23.0	23	0
12/14 @ Detroit4	49	12.3	16	0	0	0	0.0	0	0
12/21 @ Miami 3	38	12.7	20	1	1	27	27.0	0	0
12/28 Chicago	23	7.7	11	0	0	0	0.0	0	0
Totals GP/GS: 16/7	588	14.0	87t	2	5	71	8.0	27	0

EXECUTIVES

COACHES

STAFF

PLAYERS

ROOKIES

2014 SEASON

RECORDS

PLAYOFF RECORDS

HISTORY

EXTRA POINTS

FOURS SCORE IN RECENT YEARS

The Vikings have had success finding talent in the 4th round of the NFL Draft in recent seasons and the current roster features several 4th-rounders who have become key contributors to the squad.

RECENT VIKINGS 4TH-ROUND PICKS

2015 ... T.J. Clemmings, T, Pittsburgh (4, #110) 2013 ... Gerald Hodges, LB, Penn State (4b, #120) 2012 ... Jarius Wright, WR, Arkansas (4b, #118) 2012 ... Rhett Ellison, TE, USC (4c, #128) 2010 ... Everson Griffen, DE, USC (4a, #100) 2007 ... Brian Robison, DE, Texas (4a, #102)







DAVID YANKEY #66

Playoffs GP/GS

0/0

POSITION: GUARD HEIGHT/WEIGHT: 6-6/320 DOB: 1-18-92 HOMETOWN: ROSWELL, GA

2014 GP/GS 0/0

• 2-time consensus All-American at 2 different positions, playing LT in 2012 and LG in 2013.

0/0

• Offensive linemate of Vikings OL coach Jeff Davidson's son, Nick, at Stanford for the 2012-13 seasons.

 Appeared in BCS Bowl games in 4 consecutive years - Orange Bowl in 2010, Fiesta Bowl in 2011 and the Rose Bowl in 2012 and 2013.

OFF THE FIELD Earned his degree from Stanford in Science, Technology and Society...Born in Sydney, Australia... Son of Darina and the late David Yankey Sr....His mother is from Slovakia and his father was from Ghana...1 of 3 brothers in his family...Joined his family in being active members of Fellowship Bible Church in his hometown of Roswell, GA...Has worked with the homeless in his area and volunteer his time in a soup kitchen while encouraging them, providing resources and sharing his faith.

PRO Was the only offensive linemen chosen by the Vikings in the 2014 NFL Draft...Was the 3rd Pac-12 member of the Vikings 2014 draft class joining LB Anthony Barr (UCLA) and DE Scott Crichton (Oregon State)...Selected in 5th round (#145 overall) in 2014 by the Vikings...Played at Stanford under head coach David Shaw, whose father, Willie, is a former Viking defensive coordinator.

2014 Inactive for season opener at St. Louis (9/7) and the following 14 games...Active but did not play at Miami (12/21)... Inactive for final game of season vs. Chicago (12/28).

COLLEGE Appeared in 42 career games while making 40 starts...Started 26 games at LG and 14 games at LT...Versatile

COLLEGE: STANFORD ACQUIRED: D5 (#145) '14 NFL SEASON: 2 VIKINGS SEASON: 2

player who excelled at both positions over his career and did appear at all offensive line positions except center during his stay at Stanford...All-American in 2012 and 2013 at both the OT and OG positions...Was a unanimous All-American selection in 2013, the 8th unanimous All-American in Stanford history... All-Pac 12 for 3 consecutive seasons (2011-13)...2013 team captain...Spent his junior season at LG...Did not allow any of the team's 16 sacks during his 13 starts as a senior...Aided RB Tyler Gaffney in rushing for 100+ yards in 9 games...The Cardinals racked up 2,904 rushing yards in 2013, a team season-record... Named consensus All-American for his efforts at LT while starting all 14 contests in 2012...Recipient of the Morris Trophy, by a vote of the Pac-12's defensive lineman as the Outstanding Offensive Lineman in the Conference...Allowed 1 sack on 399 pass plays and cleared the way for Stepfan Taylor's 1,530 rushing yards, 2nd highest output in school history in 2012 ... Recipient of the team's Outstanding Junior Award...Started all 13 games at LG during the 2011 season...Honorable mention for the Pac-12 Conference...Part of the offensive line that allowed the 7th fewest sacks with 11...Provided time for Andrew Luck to set single-season (37) and career (82) records for TD passes... Finished with 102 knockdowns on the season, the most ever for a first-year Cardinal...Became the 1st true freshman offensive lineman to play for Stanford since Kwame Harris and Kirk Chambers in 2000.

PREP Earned All-State honorable mention honors during his senior year at Centennial High School in Roswell, GA...4-time letter winner and a 3-time All-Region choice...Received the Roswell Excalibur Award honoring excellence in athletics and leadership...Weighed just 240 pounds as a junior...Was rated as the 44th best offensive tackle in the nation and a 3-star grade from Scout.com during his senior season.

PLAYERS

HISTORY

ROOKIES



TRAE WAYNES #26

POSITION: CORNERBACK HEIGHT/WEIGHT: 6-0/190 DOB: 7-25-92 HOMETOWN: KENOSHA, WI

• Is the highest-drafted DB in Vikings history and the 5th DB selected in the 1st round.

 Has been friends since boyhood with Chargers RB Melvin Gordon, a fellow 1st-round pick in 2015, going 4 choices later at #15 overall. The former high school teammates will meet as NFL opponents on 9/27/15 at TCF Bank Stadium.

OFF THE FIELD Majored in psychology at Michigan State and is 16 credits shy of graduating...Brother, Mason, runs track at Eastern Michigan...Son of Ron and Erin Waynes, who both work as guidance counselors...Both parents were track and field student-athletes at Kansas State University...Will celebrate 23rd birthday the day the Vikings report for 2015 Training Camp in Mankato, MN.

PRO Selected with the 11th pick in the 2015 NFL draft, passing DeWayne Washington (#18 in 1994) as the highest drafted DB in Vikings history...Declared for the NFL draft as a redshirt junior...Joins CB Terence Newman, S Harrison Smith and CB Xavier Rhodes as former 1st round picks in the Vikings 2015 secondary...Becomes the 3rd DB selected by Vikings in the 1st round in the past 4 seasons and 5th overall DB drafted by the team in the 1st round.

COLLEGE Appeared in 36 games at Michigan State, making 27 starts...Was a major part of a stingy Spartan defense that ranked in the top 10 in total defense the past two seasons while serving as a full-time starter...Recorded a career 101 tackles, 6 INTs- 3 each in 2013 and 2014- and 13 pass break ups...Snagged 1st career INTs vs. Minnesota (11/30/13), collecting 2 in the contest...Won the Big Ten Championship in 2013 defeating Ohio State and went on to beat Stanford in the 2014 Rose Bowl



COLLEGE: MICHIGAN STATE ACQUIRED: D1 (#11) '15 NFL SEASON: R VIKINGS SEASON: R

that same season...Helped team win 2015 Cotton Bowl taking down Baylor...Spartans were 4-0 in bowl games during tenure winning the 2012 Outback Bowl, 2012 Buffalo Wild Wings Bowl, 2014 Rose Bowl and 2015 Cotton Bowl...Earned 2nd-Team All-American and 1st-Team All-Big Ten as a junior in 2014...Was a 2014 Thorpe Award finalist...Recipient of the MSU's Tommy Love Award (most improved player) in 2013 and the Jim Adams Award (unsung hero: defense) in 2014...Redshirted his 1st year at Michigan State in 2011...Committed to Michigan State over offers from Wisconsin, Iowa State and Illinois, among others.

PREP Attended Mary D. Bradford HS in Kenosha, WI... Teammates with Chargers RB Melvin Cordon in HS...Excelled in baseball and track in addition to football for the Red Devils...1st-Team All-state and All-Region as a senior by the Wisconsin Football Coaches Association despite missing 3 games due to injury...Earned 1st-Team All-County honors in baseball 2010 as an outfielder, leading his team in home runs (3) and finishing 2nd in batting average (.452, 28-of-62)...Finished 3rd in the 100 (10.7) at the 2011 Division I state track and field championships.

D-BACKS TO THE FRONT

Trae Waynes is the highest-drafted DB in Vikings history at #11, the 3rd DB drafted by the Vikings in the 1st round in the past 4 seasons and the 5th DB selected by the club in the 1st round in team history.

VIKINGS ALL-TIME DEFENSIVE BACKS DRAFTED IN 1ST ROUND

Joey Browner, S, Southern California#19, 1983
Dewayne Washington, CB, North Carolina St#18, 1994
Harrison Smith, S, Notre Dame #29, 2012
Xavier Rhodes, CB, Florida State #25, 2013
Trae Waynes, CB, Michigan State#11, 2015



Trae Waynes (#15) and Melvin Gordon (#25) were teammates at Bradford HS in Kenosha, WI. The childhood friends were both 1st round draft picks in 2015. The 2 will square off in Week 3 of the upcoming season at TCF Bank Stadium.

WAYNES' COLLEGE TOTALS

		Tackles						
YearGP/GS	Solo	Asst.	Total	Sacks	INT (Yds)	PBU	TFL	FF/FR
20129/0	2	3	5	0.5	0	0	0.5	0/0
201314/14	35	15	50	0.0	3 (11)	5	1.5	0/1
2014 13/13	34	12	46	1.0	3 (O)	8	2.0	0/1
Totals	71	30	101	1.5	6 (11)	13	4.0	0/2

HISTORY

KICKOFF

2014 SEASON

RECORDS

PLAYOFF RECORDS



HISTORY



ERIC KENDRICKS #54

POSITION: LINEBACKER HEIGHT/WEIGHT: 6-0/232 DOB: 2-29-92 HOMETOWN: FRESNO, CA

• 2014 Butkus Award and Lott IMPACT Trophy winner as a senior.

• UCLA's all-time leading tackler with 481 career stops. Led the nation in solo tackles (101) in 2014.

OFF THE FIELD Earned his degree in political science... Father, Horace, was a RB at UCLA and went on to play in the Canadian Football League...Brother, Mychal, attended California and was drafted by the Philadelphia Eagles in the 2nd round (#46 overall) in the 2012 NFL Draft...Named to the Athletic Director's Honor Roll each year from 2011-14..."Leap Year" baby born on February 29, 1992 in Clovis, CA....1 of 8 siblings.

PRO Selected in the 2nd Round with the #45 overall pick in 2015 NFL Draft...8th LB chosen in the draft...Former college roommate and tearmate of 2014 1st Round selection, Anthony Barr...Joins brother, Mychal, in the NFL who was selected #46 overall by the Philadelphia Eagles in 2012.

COLLEGE All-time leading tackler in UCLA history with 481 tackles...Started 42 career games for the Bruins...Became UCLA's 1st Butkus Award winner in 2014...Won the Lott IMPACT Trophy, 2nd straight season a Bruin has won that award (Anthony Barr, 2013)...Earned All-American praise as a senior...Just the 4th defender in school history with 400+ tackles...3rd Bruin to have 3 consecutive seasons of 100+ tackles...School-record 11 games in with double-digit tackles in 2014...2nd in UCLA history with 25 career double-digit tackle games...Led UCLA in tackles from each season from 2012-14...INT return for TD vs. Virginia, 3rd TD of his career... Named National Defensive Player of the Week and Pac-12 Player of the Week for his efforts vs. Virginia (16 tackles, 1 INT for TD, 1 FF)...Co-Captain in 2014...Presented at team banquet with Best Leadership Award, Heart Award and Most Valuable Player Award...Co-Captain in 2013 earning honorable mention all-conference and all-academic team ... 4 games with 10+ tackles including 13 at Utah and Arizona... Started in all 14 games as a sophomore...Led the Pac-12 in

BRUISING BRUIN

Eric Kendricks ended his UCLA career as the career tackles leader and is reunited in the Vikings LB corps with his Bruins teammate Anthony Barr. Kendricks comes from a UCLA football family as his dad, Marv, led UCLA in rushing in 1970-71 and his brother, Mychal, played at Cal and is now with the Philadelphia Eagles.

UCLA CAREER TACKLES	TACKLES
Eric Kendricks, 2010-14	481
Jerry Robinson, 1975-78	
Don Rogers, 1980-83	405

COLLEGE: UCLA ACQUIRED: D2 (#45) '15 NFL SEASON: R VIKINGS SEASON: R

tackles with 150, 1st Bruin to do that since 2004...Most tackles in school history since 1978...9 games with 10+ tackles... Returned 2 fumbles for TDs, blocked 1 punt and snagged 1 INT...Season-best 17 tackles at Arizona State...Pac-12 Player of the Week for his performance at Washington State (15 tackles) and vs. Stanford (15 tackles)...Forced a fumble in the Holiday Bowl vs. Baylor...Honorable mention All-Pac-12 and academic all-conference...Started 3 of his 14 contests as a freshman and ranked 2nd on the team in tackles (76), earning the Bruins Rookie of the Year award...Honorable mention as freshman All-American and Pac-12 all-academic team...Took a redshirt in 2010 and was named the team's Outstanding Scout Team Player.

PREP 3-year letter winner at Herbert Hoover High School in Fresno, CA...Saw action at LB, QB, RB, K and P...Served as team captain during his junior and senior seasons... Notched 117 tackles and 2 INTs as a senior...Scored 14 TDs on offense...Named 1st-Team All-League defense by the Fresno Bee during junior and senior campaigns...Standout in basketball and baseball...Team captain and 1st-Team All-League in 2009 in basketball...First-Team All-League in 2009-10 in baseball...Named 2010 male Tri-Athlete of the Year at Herbert Hoover HS.



KENDRICK'S COLLEGE TOTALS

		Tackles						
YearGP/GS	Solo	Asst.	Total	Sacks	INTs	PBU	TFL	FF/FR
201114/3	52	24	76	2.0	0	3	4.5	0/0
201214/14	92	58	150	2.0	1	4	6.0	2/0
2013 11/11	62	44	106	2.0	1	2	4.0	0/0
2014 13/13	101	48	149	4.0	З	2	11.5	1/0
Totals	307	174	481	10.0	5	11	26.0	3/0



DANIELLE HUNTER #99

POSITION: DEFENSIVE END HEIGHT/WEIGHT: 6-5/252 DOB: 10-29-94 HOMETOWN: KATY, TX

• Declared for NFL Draft following his junior season at LSU.

• Born in Jamaica, moved to the United States at age 8.

OFF THE FIELD Name is pronounced Duh-neal...Parents are of Jamaican descent, the family moved to the United States when Danielle was 8 years old...Majored in sports administration at LSU.


PRO The 3rd of 3 defensive players drafted by the Vikings with their opening 3 picks in 2015...The last LSU player drafted by the Vikings was DT Henry Thomas in 3rd round (#72) of 1987 draft, the beginning of a standout career that earned him a place on the 50 Greatest Vikings team selected in 2010...Has only played 5 seasons of football, 2 as a prep and 3 in college, before being selected in the NFL.

COLLEGE Full-time starter for the Tigers as a sophomore and junior...Played in 38 games with 23 starts, capping his career with 23 consecutive starts...Had 4.5 sacks and 21.0 tackles for loss in his career along with 142 tackles...Started all 13 games as a junior...Scored lone career TD vs. Mississippi State when he picked up a QB Dak Prescott fumble and rumbled 25 yards for the score on the 1st play of the 2nd half...Led LSU with 13.0 tackles for loss and ranked 10th in the SEC...Had 1.5 sacks and 6 PD as a junior...Keyed Tigers defense that led the SEC with 316.8 yards allowed, 164.2 passing yards allowed and ranked #2 in the conference in points allowed at 17.5 points per game... Notched career-best 12 tackles against Auburn...Had 7 tackles in season opener vs. Wisconsin in a game played in Houston... Helped in upset win over #3 Ole Miss with 9 tackles and 2 tackles for loss in the 10-7 victory...Capped college career with 9 tackles against Notre Dame in Music City Bowl...Started 10 of the 13 games he played as a sophomore...Earned 1st start in 4th game of sophomore season against Auburn and never let go of the job...In 1st career start, had 8 tackles against eventual National Champion runner-up Auburn...Had 4 tackles and a sack in Outback Bowl win over Iowa...Saw action in 12 games as a freshman ... Played primarily on special teams as a

COLLEGE: LOUISIANA STATE ACQUIRED: D3 (#88) '15 NFL SEASON: R VIKINGS SEASON: R

freshman...Saw most time on defense against Idaho, Towson and Mississippi State.

PREP Ranked as a 4-star recruit at Morton Ranch High in Katy, TX...Helped school earn 1st Class 5A state playoff appearance... Played DE and TE.



HUNTER'S COLLEGE TOTALS

		Tackles						
YearGP/GS	Solo	Asst.	Total	Sacks	INTs	PBU	TFL	FF/FR
2012 12/0	З	9	12	0.0	0	0	0	0/0
2013 13/10	19	38	57	3.0	0	2	8	1/0
2014 13/13	30	43	73	1.5	0	6	13	1/1
Totals	52	90	142	4.5	0	8	21	2/1

FROM DEEP IN THE HEART OF TEXAS

The Vikings feature 9 players who played HS football in the Lone Star State, joining California and Florida for the most among Vikings players entering training camp. Minnesota, New Jersey and Ohio are next each having 4 players on the Vikings roster.

2015 VIKINGS FROM TEXAS

PLAYER	HOMETOWN
Joe Banyard	Sweetwater
Chase Ford	Corrigan
Danielle Hunter	Katy
Jordan Leslie	Tomball
Cullen Loeffler	Hunt
Adrian Peterson	Palestine
Brian Robison	Splendora
Andrew Sendejo	San Antonio
Tyrus Thompson	Pflugerville

2015 VIKINGS FROM CAL	
Matt Asiata Anthony Bar Rhett Ellison Mike Harris Josh Kaddu Matt Kalil. Eric Kendricks Casey Matthews. Blake Renaud	Santa Ana San Pedro Portola Valley Duarte Vacaville Corona Fresno Westlake Village

2015 VIKINGS FROM FLORIDA

PLAYER	HOMETOWN
Teddy Bridgewater	Miami
B.J. DuBose	Oakland Park
DuJuan Harris	Brooksville
Linval Joseph	Gainesville
Jabari Price	Pompano Beach
Xavier Rhodes	Miami
Josh Robinson	Sunrise
DeMarcus Van Dyke	Miami
Blair Walsh	Boca Raton

HISTORY



T.J. CLEMMINGS #68

POSITION: TACKLE HEIGHT/WEIGHT: 6-5/309 DOB: 11-18-91 HOMETOWN: TEANECK, NJ

• Named 2nd-Team All-America and 1st-Team All-ACC as a senior in 2014.

• Did not play offensive line until his redshirt junior season.

OFF THE FIELD Earned his degree in administration of justice...Has three sisters...Turned down several Division I basketball scholarships to pursue his football career at Pittsburgh.... Full name is Trevor Anthony Clemmings, Jr.

PRO Selected in the 4th round (#110 overall)...Was the 1st of 3 offensive linemen selected by Minnesota in the 2015 draft... Was the 10th offensive tackle selected in the 2015 draft...Early in college career as a defensive lineman at Pittsburgh, played alongside DT Aaron Donald, who was selected by the St. Louis Rams in the 1st round (#13 overall) in the 2014 NFL Draft.

COLLEGE Named 2nd-Team All-American by Football Writers of America in 2014...First-Team All-ACC by media and coaches in 2014...3-time ACC Offensive Lineman of the Week (Boston College, Virginia Tech, Duke)...Started all 13 games at RT as

COLLEGE: PITTSBURGH ACQUIRED: D4 (#110) '15 NFL SEASON: R VIKINGS SEASON: R

a junior and senior...Selected to play in the Senior Bowl... Offensive captain for the 2014 season...4-year letterman... Made the switch to offensive line as a redshirt junior in 2013... Spent the 2010-12 seasons as a DE...As a DE in 2012, played in 8 games and started 6...Recorded 20 tackles and 1 TFL on the year...Career-high 8 tackles at Buffalo in 2012....Redshirted in 2011...Lettered as a true freshman in 2010.

PREP Excelled in basketball at Paterson Catholic in Teaneck, NJ...Turned down scholarship offers from Providence and Seton Hall to attend Pittsburgh on a football scholarship...Only played 2 seasons of football but was named the top prospect in New Jersey and the nation's 6th ranked DE prospect by Scout... Named SuperPrep All-American...Recorded 73 tackles, 7 sacks and 7 FFs as a senior...Named All-New Jersey and North Jersey Defensive Player of the Year as a senior...Led his team to backto-back Non-Public Group 1 State Championships...The Cougars went 11-0 his senior season.



MyCOLE PRUITT #83

POSITION: TIGHT END HEIGHT/WEIGHT: 6-2/258 DOB: 3-24-92 HOMETOWN: ST. LOUIS, MO

• 2-time consensus All-America choice.

• Set Missouri Valley Football Conference career record among TEs for receptions (211), receiving yards (2,601) and TDs (25).

OFF THE FIELD Earned degree in industrial technology in December 2014...Attended same high school, Kirkwood High, as NFL WR Jeremy Maclin...Was a 4-year honor roll student in high school...Shares the same alma mater as Vikings General Manager Rick Spielman.

PRO The 1st player drafted by the Vikings from Southern Illinois...Highest-drafted SIU player since NY Giants selected Brandon Jacobs in the 4th round of the 2005 Draft.

COLLEGE Capped record-setting career at SIU as a 2-time consensus 1st-Team All-America choice and 3-time 1st-Team All-MVFC choice...Set SIU record for career receptions (221), single-season record for receptions (81) and ranks 2nd in school history in receiving yards (2,601) and receiving TDs (25)... Caught a pass in 43 of 44 career games...Set Missouri Valley Football Conference record for a TE in catches, receiving yards and TDs...Earned spot as the best TE in MVFC history as part of the 30-year conference anniversary...As a senior, set school

PRUITT'S COLLEGE TOTALS

		RECEIVING				
Year	GP/GS	No.	Yds.	Avg.	Long	TD
2010	R	DSHIR	T			
2011	11/	43	562	13.1	42	З
2012	11/	49	577	11.8	35	4
2013	10/	48	601	12.5	66	5
2014	12/	81	861	10.6	47	13
Total	44/	221	2,601	11.8	66	25

COLLEGE: SOUTHERN ILLINOIS ACQUIRED: D5a (#143) '15 NFL SEASON: R VIKINGS SEASON: R

record with 81 receptions...Earned 1st-Team All-America by Associated Press, AFCA and Walter Camp among others... Led MVFC with 81 catches and had 13 TDs en route to 2ndstraight 1st-Team All-Conference honors...Started all 12 games he played as a senior...Had 10 catches for 136 yards against Purdue and had a 10-catch outing against Illinois State... Named 1st-Team All-America by Associated Press and AFCA as a junior...Missed final 2 games of junior season with broken leg...Led MVFC in receptions (48) and receiving yards (601) by a TE...Started all 11 games as a sophomore in 2012 where he led team in receptions (49), receiving yard (577) and TDs (4)...Led MVFC TEs in receptions per game and yards per game...Named Honorable Mention All-Conference in 2011 as and earned spot on MVFC All-Newcomer Team...Led team in receptions, receiving yards and TDs...Redshirted in 2010.

PREP Standout DE and TE at Kirkwood High in St. Louis... Named All-Conference 3 times at DE and as a senior at TE... Helped team advance to state playoffs as a sophomore and junior...Played on basketball and volleyball teams...Helped basketball team to 2008-09 district title.

EXTRA POINTS



STEFON DIGGS #14

POSITION: WIDE RECEIVER HEIGHT/WEIGHT: 6-0/191 DOB: 11-29-93 HOMETOWN: GAITHERSBURG, MD

• 2nd-Team All-Big Ten honors in 2014 at Maryland as selected by the conferences coaches and honorable mention by media.

• Declared for Draft following his junior season.

OFF THE FIELD Majored in American studies at Maryland... College WRs coach in 2014 was former NFL WR Keenan McCardell.

PRO Selected in the 5th round (#146) of the 2015 NFL Draft... The 14th WR drafted in 2015...Was the 1st Terrapin selected by the Vikings since TE Jeff Dugan (7th round, #220) in 2004... Shares alma mater with veteran Vikings QB Shaun Hill.

COLLEGE Started 24 of his 28 career games at Maryland... Ended college career with 150 receptions, 2,227 yards and 14 TDs in 28 games...Had 62 receptions for 792 yards and 5 TDs as a junior, his final year at Maryland...Named 2nd-Team All-Big Ten by the league's coaches in 2014...Caught 10 passes totaling 138 yards in the Foster Farms Bowl vs. Stanford (12/30/14) in his last collegiate game...Totaled 1,472 career kick return yards,

COLLEGE: MARYLAND ACQUIRED: D5b (#146) '15 NFL SEASON: R VIKINGS SEASON: R

including 713 as a senior with 2 kick return TDs...Returned 22 of his 24 career punts as a senior totaling 220 career punt return yards...Led the team in receptions his freshman and junior seasons and had his sophomore campaign cut short due to injury... Owns 9 career 100-yard receiving games...Had 1,896 all-purpose yards his freshman season, the 2nd most in school history trailing only Torrey Smith (2,192 in 2009)

PREP One of the top recruits in the nation and a consensus 5-star recruit at Good Counsel HS in Gaithersburg, MD...Decided to stay in his home state of Maryland after considering offers from Florida, USC and Auburn...Selected 2012 U.S. Army All-American and named the MVP of the U.S. Army All-American Junior Combine in 2012...Tallied 770 receiving yards and 8 TDs along with 277 rushing yards as a senior...Named 1st-Team All-State and runner-up Gatorade Maryland Player of the Year as a junior...Recorded 810 receiving yards and 23 TDs as a sophomore in 2010.

DIGGS' COLLEGE TOTALS

RECEIVING			RUSHING						RETURNS						
YearGP/GS	No.	Yds.	Lg	TD	No	Yds	Lg	TD	KR	Yds	TD	PR	Yds	TD	
201211/7	54	848	66	6	20	123	23	0	25	713	2	22	221	0	
20137/7	34	587	66	3	7	45	26	0	12	281	0	2	-1	0	
2014 10/10	62	792	77	5	5	28	12	0	20	478	0	0	0	0	
Total28/24	150	2,227	77	14	32	196	26	0	57	1,472	2	24	220	0	



TYRUS THOMPSON #72

POSITION: TACKLE HEIGHT/WEIGHT: 6-5/330 DOB: 11-17-91 HOMETOWN: PFLU GERVILLE, TX

 Married to Olivia-Elyse, with son, King, and daughter, Aria-Elyse.

• Was born in Germany where his father was stationed with the Army, moving to the US as a toddler.

OFF THE FIELD Majored in arts and sciences planned program...Got married to Olivia-Elyse in his 2nd year at Oklahoma and the couple has 2 kids...Was born in Germany while his father was stationed abroad as a paratrooper in the U.S. Army.

PRO The 2nd of 3 offensive linemen drafted by the Vikings in 2015...Joins Phil Loadholt (2nd round, 2009) as recent Oklahoma OTs drafted by the Vikings...Was the 5th of 6 OU players drafted in 2015

COLLEGE Capped college career with 1st-Team All-Big 12 honors from conference coaches and 2nd-Team honors from the Associated Press in 2014...Started 29 career games for Sooners, named full-time starter as a junior and senior... Started all 13 games at LT as a senior, seeing final OU action in Russell Athletic Bowl against Clemson...Started all 11 games he COLLEGE: OKLAHOMA ACQUIRED: D6a (#185) '15 NFL SEASON: R VIKINGS SEASON: R

played as a junior, missing final regular season game against Oklahoma State and Sugar Bowl against Alabama...Saw action in 13 games as a sophomore with 5 starts...Started 1st career game at LT at Iowa State as sophomore in 2012..Opened 2 games at RT in 2012, vs. Oklahoma State and at TCU

PREP Standout at Pfluegerville High in Texas, a school north of Austin...Ranked as a 4-star recruit, considered a top-20 OT nationally by most recruiting services...Excelled in shot put and discus.

PLAYERS

PLAYOFF RECORDS

IISTORY





EXTRA POINTS



B.J. DUBOSE #90

POSITION: DEFENSIVE END HEIGHT/WEIGHT: 6-4/284 DOB: 1-19-92 HOMETOWN: OAKLAND PARK. FL

 Honorable Mention All-ACC as a senior recording career-highs in tackles (41), sacks (4.0) and TFLs (7.5).

· Played on the same 7-on-7 team, South Florida Express, as a prep in the Miami area with Louisville and current Vikings teammate QB Teddy Bridgewater.

OFF THE FIELD Graduated in the fall of 2014 with a communications degree...Played TE and LB on the same 7-on-7 team, South Florida Express, as college and current teammate QB Teddy Bridgewater...Attended Northeast High School, the same high school as former Vikings TE and NFL head coach Mike Mularkey.

PRO Selected in the 6th round (#193 overall) in the 2015 NFL Draft...Was the 2nd of 2 DEs drafted by the Vikings in 2015... Marked the 2nd straight season the Vikings drafted a player from Louisville, joining Bridgewater.

COLLEGE Appeared in 44 games at Louisville, making 20 starts...Was a member of the same recruiting class as Teddy

DUBOSE'S COLLEGE TOTALS

Tackles Year.....GP/GS Solo Asst. Total Sarks INTs PBU TFI FF/FR 2011.....13/3 14 8 22 2.0 0 Π 5.0 0/0 5 10 0.0 0 0/0 15 1 1.0 4 12 16 2.0 0 0 5.0 0/1 2014 13/12 23 19 42 4.0 n 1 7.5 0/0 46 49 95 8.0 0 2 18.5 0/1



AUSTIN SHEPHERD #74

POSITION: GUARD HEIGHT/WEIGHT: 6-4/327 DOB: 5-28-92 HOMETOWN: BUFORD, GA

 Started 27 of his 44 career games played at Alabama and helped team to 2011 and 2012 national titles.

· The 1st Alabama played drafted by the Vikings since LB Dwayne Rudd in 1997 in the 1st round.

OFF THE FIELD Proposed to girlfriend, Jenna King, during the 2014 season at the Children's Hospital in Birmingham Founder of the Austin Shepherd Foundation, which focuses on monthly visits to the Children's hospitals as well as other various community events...Earned undergrad degree in marketing and pursued a master's degree in marketing in his 5th year at Alabama.

PRO Selected in the 7th round (#228 overall) of the 2015 NFL Draft...1 of 4 Alabama players ever drafted by the Vikings, the 1st since Dwayne Rudd in 1997...1-of-3 OL drafted by the Vikings on the 3rd day of the 2015 NFL Draft. 1 of 2 SEC players in the Vikings 2015 Draft Class, joining LSU's Danielle Hunter.

COLLEGE Started 27 career games at RT for Alabama...Helped Alabama to back-to-back National Titles following the 2011 and 2012 seasons...As a 2-year starter, allowed only 2 sacks...

COLLEGE: ALABAMA ACQUIRED: D7a (#228) '15 NFL SEASON: R VIKINGS SEASON: R

COLLEGE: LOUISVILLE

NFL SEASON: R

VIKINGS SEASON: R

career sacks, tallying 2 in the contest.

ishing 9-4 and reaching the 6A Regional final.

ACOUIRED: D6b (#193) '15

Bridgewater and also played on the same 7-on-7 team,

South Florida Express...Had a career year as a senior earning Honorable Mention All-ACC honors and starting all 13 games

totaling 41 tackles, 4.0 sacks and 7.5 TFLs, all career bests....

Totaled 94 tackles 7.5 sacks, and 15.5 TFLs in his 4-year

career...Started his 1st career game as a freshman at Cincinnati (10/15/11) and notched a season-best 6 tackles and his 1st

PREP Was named the Fort Lauderdale Sun-Sentinel Broward

County Defensive Player of the Year in 2010 at Northeast High..

As a senior led school to its best record in nearly 30 years, fin-

All 27 starts came in final 2 years at Alabama, allowed just 1 sack during the 2014 season en route to earning 2nd-Team All-SEC honors...Helped lead an offensive line that averaged 206.6 yards rushing per game in 2014, which ranked 7th in the SEC and 30th nationally...Earned SEC Offensive Lineman of the Week and Alabama Offensive Player of the Week honors for his efforts in the 2014 Iron Bowl, a 55-44 victory over Auburn, the Crimson Tide amassed 539 yards, including 227 rushing yards (11/29/14)...As a junior, started all 13 games at RT and did not allow a sack until the Sugar Bowl, a 45-31 loss to Oklahoma (1/2/14)...A member of the offensive line that ranked 23rd nationally and 4th in the SEC for fewest sacks allowed per game (1.31) in 2013...In 4-year playing career, helped Alabama to a 48-6 overall record.

PREP 3-year starter at North Gwinnett High School in Suwanee, GA, an Atlanta Suburb...Helped the Bulldogs to a 24-2 record as a junior and senior.



EDMOND ROBINSON #40

POSITION: LINEBACKER HEIGHT/WEIGHT: 6-3/245 DOB: 2-23-92 HOMETOWN: WADMALAW ISLAND, SC COLLEGE: NEWBERRY ACQUIRED: D7b (#232) '15 NFL SEASON: R VIKINGS SEASON: R

• The 1st Newberry player drafted since 1974, but joins former collegiate teammate Brandon Bostick on the Vikings roster.

Selected to play in the East-West Shrine Game following senior campaign.

OFF THE FIELD Received bachelor's degree in business administration in December 2014...Volunteers at the Emanuel African Methodist Episcopal Church in Charleston as well as at the Habitat for Humanity...Plays the drums at church... Volunteers with Special Olympics.

PRO Drafted in the 7th round (#232 overall) of the 2015 NFL Draft...The 1st NCAA Division II player taken in the 2015 NFL Draft...To-f-2 Division II players to participate in the NFL Combine and the East-West Shrine game...Joins 3 other former Wolves in the NFL, including Vikings TE Brandon Bostick...Joins Bostick, WRS Adam Thielen and Charles Johnson and G Brandon Fusco as former NCAA Division II athletes on the Vikings roster...1st Newberry alumnus selected in the NFL Draft since 1974, when Greg Hartle was selected as the 251st overall pick in the 10th round by the then-St. Louis Cardinals, 4th Newberry Alumnus every drafted

COLLEGE Newberry's leading tackler during the 2015 season with 68 tackles, 7.5 TFLs, 5 PBUs and 2 FRs during the 2014 campaign...A st team all-South Atlantic Conference selection and East-West Shrine Game participant following senior season...Earned 1st team All-SAC honors for 2 consecutive years and was also a Daktronics 1st team all-Super Region 2 honoree as a junior in 2013...Led the Wolves with 68 tackles in 2013 and also posted 2.5 sacks during junior campaign, the only sacks of his career...Played in a total of 41 games...Totaled 200 tackles, 13 PDs, 2 FF, 3 FR and 1 INT.

PREP Attended St. John's HS in John's Island, SC...A 4-year starter on the varsity basketball tearm...Named All-Region VI in basketball...Received All-State honors on both the hardwood and the gridiron as a junior and a senior.

ROBINSON'S COLLEGE TOTALS

			Tackles						
Year	GP/GS	Solo	Asst.	Total	Sacks	INTs	PBU	TFL	FF/FR
2011		14	8	22	0.0	0	1	1.0	1/1
2012	6/6	26	15	41	0.0	0	1	3.0	0/0
2013	12/12	42	27	69	2.5	1	6	12.0	1/0
2014		53	15	68	0.0	0	5	7.5	0/2
Totals		135	65	200	2.5	1	13	23.5	2/3

2015 VIKINGS ROOKIE FREE AGENTS

#38 Justin Coleman // CB // Tennessee //

5-11, 185 // Brunswick, GA // Rookie

• Started 4 of 12 games played as a freshman, 1 of 16 true freshmen to play for the Vols in 2011.

•Became the 1st true freshman DB to start for Tennessee since Eric Berry in 2007.

•As a sophomore, started 9 of 12 games played, finished 4th on the team with 59 tackles, added 3.5 TFLs and 3 PDs.

•Started all 25 games played over final 2 seasons with the Vols.

 Finished 2013 campaign with 46 tackles, 8 PDs and an INT returned for a TD.

•Teammates at Tennessee with WR Cordarrelle Patterson.

•As a senior in 2014, tied for 4th in the SEC with 4 INTs.

•Made 4 tackles in the 2015 East-West Shrine Game following.

•Participated in track and field in addition to football at Brunswick HS, in Brunswick, GA.

•As a junior in HS, finished 2nd in the 4-A state championship 300m hurdles and 5th in the 110m hurdles.

•Enjoys drawing and learning magic in his free time.

#16 DaVaris Daniels // WR // Notre Dame //

6-1, 203 // Vernon Hills, IL // Rookie

•The son of Phillip Daniels, who played 15 seasons in the NFL for Seattle, Chicago and Washington.

•Out of football in 2014.

•Started 8 of 12 games as a junior in 2013 for Notre Dame.

•Finished 2013 campaign 2nd on the team with 720 receptions on 46 receptions with 7 TDs.

•Posted a career-best 115 yards receiving on 6 catches in the 2013 BCS National Championship.

•Played in 11 games with 3 starts as a sophomore in 2012, posted 31 receptions for 490 yards.

•Did not see game action during the 2011 campaign.

•Teammates with Vikings safeties Harrison Smith and Robert Blanton at Notre Dame in 2011.

-Accounted for 19 total TDs senior season at Vernon Hills HS in Vernon Hills, IL.

•3-sport athlete HS athlete, also competed in basketball and track and field.

PLAYOFF RECORDS

RECORDS

EXTRA POINTS

#62 Tom Farniok // C // Iowa State //

6-3, 301 // Sioux Falls, SD // Rookie

•Joins LB Chad Greenway as the only South Dakota natives on the Vikings roster.

•Linemates with Vikings T Carter Bykowski in 2010-12 at Iowa State.

•Kinesiology and health major, completed undergraduate degree in the summer of 2014 and enrolled in graduate classes his final season at ISU.

•Started all 12 Cyclone games in 2014.

•Ended career with 47 starts, the 2nd-most among active Big 12 athletes in 2014.

•Team co-captain as a senior.

•Participated in the NFLPA Collegiate Bowl in 2015.

•Played in 11 games with 9 starts in 2013, All-Big 12 2nd-Team.

•Scott Award recipient in 2013, given to ISU's top O-lineman.

Started all 13 games at center in 2012 and again in 2014.

•Named All-Big 12 honorable mention in 2012.

•Played in and started all 13 games as a redshirt freshman in 2011, given the Moss Award, given to the most outstanding ISU newcomer.

•Redshirted as a true freshman in 2010

•Father played football at St. Cloud State.

 $\ensuremath{\cdot} 3\xspace{-}$ -3-sport HS athlete, lettering in football, track and field and basketball.

 $\bullet 3\mbox{-year}$ letter winner on the gridiron and a team captain at Washington HS in Sioux Falls, S.D.

•Helped the Warriors to 3-consecutive state championship appearances, earning 1 state title.

#15 Isaac Fruechte // WR // Minnesota //

6-3, 202 // Caledonia, MN // Rookie

-Joins CB Marcus Sherels, WR Adam Thielen and T Carter Bykowski as Minnesota natives on the roster.

•Signed with the Vikings after being invited to the club's rookie mini camp as a college tryout.

•A member of the 2007 and 2008 Class AA State Champion football teams at Caledonia HS, titles won at the Metrodome.

 Played freshman season at Rochester Community and Technical College, tallied 805 yards on 30 receptions, including 9 TDs.

•Started 18 of 38 games played for the Gophers during 3-year playing career.

 Recorded 18 receptions for 292 yards and a TD as a senior at Minnesota.

•Named the Gophers Wide Receiver of the Year following the 2014 campaign.

•Had career-high 105 yards receiving at Illinois as a senior.

 Avid outdoorsman, enjoys hunting, fishing and golfing in free time.

•Has 2 sisters, an older and a younger, both competed in volleyball collegiately.

#41 Anthony Harris // S // Virginia //

6-1, 192 // Chesterfield, VA // Rookie

•Started 35 of the 49 games he played at UVA, ending his career 10th in school history with 11 INTs.

•Majored in sociology, earning degree in December 2014.

 Named 1st-Team All-ACC by coaches and media and 2nd-Team Walter Camp All-America as a junior when he had careerbest 8 INTs, the most by a Cavalier since Ronde Barber in 1994. •Named 3rd-Team All-ACC as a senior and notched career-high 108 tackles along with 2 INTs and a sack.

•Snared an INT in school-record 5 straight games as a junior.

 Worked under Vikings strength and conditioning coach Evan Marcus, who held the same position at Virginia before coming to the Vikings in 2014.

•Ended collegiate career with 289 tackles, 145 of those solo, 11 INTs, 6.0 tackles for loss, 2.0 sacks, 2 FFs and 19 passes defensed.

•Standout DB and QB at L.C. Bird High School in Chesterfield, VA, alma mater of former Vikings RB Doug Chapman.

#6 Taylor Heinicke // QB // Old Dominion //

6-1, 210 // Suwanee, GA // Rookie

•Started 44 of his 46 games at ODU, helping Monarchs transition from FCS to FBS affiliation.

 Named Walter Payton Award winner as a sophomore, recognizing the FCS Player of the Year as well as earning Associated Press and Walter Camp All-America honors.

 Ended college career ranked 4th in FBS history with 132 TD passes and 6th in FBS history with 14,959 passing yards while rushing for 22 TDs and played in East-West Shrine Game collegiate all-star game.

•As a sophomore, led nation with 5,076 passing yards and 44 TD passes along with 11 rushing TDs. Posted 9 games with 300+ passing yards and 5 with 400+.

•Named Old Spice Player of the Year in Georgia as a senior, guiding Collins Hill to the state semi-finals and went on to be MVP of the Georgia North/South All-Star Game.

•Majored in mechanical engineering at Old Dominion.

·Late father, Brett, was a collegiate golfer at Hawaii.

#9 Jordan Leslie // WR // Brigham Young //

6-2, 204 // Tomball, TX // Rookie

•Transferred to BYU for senior season after beginning collegiate career at UTEP, starting all 13 games in 2014 for the Cougars.

•Ended college career with 180 receptions for 2,794 yards (15.5 ypc) and 21 TDs.

•Ranked 2nd at BYU with 779 yards on career-high 55 catches with 6 TDs in his lone season in 2014.

•Led UTEP in 2013 with 44 catches, 612 yards and 7 TDs en route to Honorable Mention All-Conference USA honors.

•Had career-best 973 yards in 2012 for UTEP.

•Had 155 yards and 2 TDs on 5 catches in regular season finale for BYU at California.

 Earned degree in electrical engineering from UTEP prior to playing his season at BYU, where he enrolled in graduate coursework.

•Grew up in Houston, TX and attended Tomball High, earning All-State honors in football and excelling in basketball and track.

#8 Gavin Lutman // WR // Pittsburg State //

6-4, 211// Peculiar, M0 // Rookie

 Capped collegiate career with 2nd-Team Division II All-America honors from Don Hansen Football Committee, All-Super Region III recognition and 1st-Team All-Missouri Intercollegiate Athletic Conference honors for the MIAA Co-Champion Gorillas.

•Led team as a senior in 2014 with 70 catches for 1,196 yards (17.1 ypc) and 13 TDs.

•Ended Pitt State career with 130 receptions for 2,068 yards (15.9 ypc) and 18 TDs.

•Set school and Missouri Intercollegiate Athletic Association

PLAYERS

STAFF

PLAYOFF RECORDS

IISTORY

single-game record with 10 catches for 268 yards and 4 TDs against Emporia State (10/11/14).

 Helped Gorillas advance to the 2nd round of the NCAA Division Il playoffs as a senior, playing last college game at Minnesota State's Blakeslee Field- the site of the annual Vikings training camp.

 Sat out 2011 season with medical redshirt when Gorillas won Division II National Championship.

•Teammates with Arizona Cardinals WR John Brown for 3 seasons at Pittsburg State.

·Honor roll student double majored in marketing and management, earning degree in December 2014.

 Named 1st-Team Missouri Class 5A All-State at Missouri's Raymore-Peculiar High in 2008.

#49 Blake Renaud // FB // Boise State //

6-1, 246 // Concord, CA // Rookie

•3-year letterwinner as a LB at Boise State appearing in 46 games, including 16 starts.

•Will transition to a full-time FB after playing LB in college.

•Recorded a career 120 tackles, 2.0 sacks, 8.0 TFLs, 3 passes defensed and 2 FFs.

•Was a part of a deep LB rotation while at Boise State.

Started a career best 10 games as a senior in 2014.

Communications major at Boise State.

·3-year varsity letterwinner at football powerhouse De La Salle HS

·Voted 1st-Team All-East Bay Athletic League as a junior and senior at LB.

Concord CA native

#64 Crishon Rose // DT // East Carolina //

6-2. 304 // Forestville. MD // Rookie

Ioined Vikings as a rookie free agent on 6/9/15 during final OTA camp of the offseason and competed in mini camp.

Regular starter for ECU as a junior and senior.

•Played final college game against Florida in Birmingham Bowl.

•Named All-Conference USA Honorable Mention as a junior.

•Played in 48 career games for the Pirates and cracked into starting lineup as a sophomore in 2012 with 5 starts.

Shares alma mater with fellow Vikings DT Linval Joseph.

·Earned bachelor's degree in business management in spring 2014 and has a strong interest in music.

·Standout in football, wrestling and basketball at Bishop McNamara High in Washington, DC.

#64 Bob Vardaro // G // Boston College //

6-4, 310 // North Reading, MA // Rookie

•3-year starter at LG who appeared in 48 games while starting 44.

Earned All-ACC 3rd-Team honors as a senior.

·Paved the way for QB Tyler Murphy to break the ACC single -season record for record for rushing yards by a QB (1,079) and BC's career QB rushing yards record.

·Helped anchor an offensive line that blocked for Heisman Memorial Trophy finalist RB Andre Williams as a junior in 2013.

•Economics major and the recipient of The Cote Family Football Scholarship.

·A native of North Reading, MA., prepped at Phillips Academy Andover.

•Earned NEPSAC All-New England Class A honors as senior.

Participated in track and field throwing discus and shot put.



Justin Coleman

Taylor Heinicke

Bob Vardaro







Tom Farniok



Gavin Lutman



Isaac Fruechte



Blake Renaud



Anthony Harris



Crishon Rose





2015 VIKINGS ROSTER

lo. Name 2 Donte Foster	Pos WR	Ht 6-1	Wt	Birthdate	Exp	College Ohio	HS Hometown 	Acquired
3 Blair Walsh								
							Chicago, IL	
5 Teddy Bridgewater	QB	6-2	215	11/10/92	2	Louisville	Miami, FL	D1b '14
							Suwanee, GA	
							Peculiar, MO	
							Tomball, TX	
11 Mike Wallace	WR	6-0	205	8/1/86	7	Mississippi	New Orleans, LA	
							Erlanger, KY	
13 Shaun Hill	ŲĽ	b-3	250	1/9/80	14	Maryland		
							Detroit Lakes, MN	
0 Duluan Harris	RB	5-7	206	9/3/88	5	Troy	Brooksville, FL	FA '15
1 Josh Robinson	CB	5-10	199	1/8/91	4	Central Florida	Sunrise, FL	D3 '12
							Knoxville, TN	
							Sweetwater, TX	
4 Captain Munnerlyn	CB	5-9	195	4/10/88	7	South Carolina	Mobile, AL	FA '14
							Pompano Beach, FL	
7 Shaun Prater							Omaha, NE	
							Miami, FL Salina, KS	
I Andrew Sendejo								
DeMarcus Van Dyke	CB	6-1	185	1/17/89	4	Miami	Miami, FL	FA '15
							Brunswick, GA	
) Jalil Carter	CB	6-2	205	7/18/89	1	Akron	Toledo, OH	FA '15
							Wadmalaw Island, SC	
I Anthony Harris	S	6-1	192	10/9/91	R	Virginia	Chesterfield, VA	UDFA '15
Dominique Williams	RB	5-9	205	9/2/90	1	Wagner	Bridgeton, NJ	UDFA '14
							Santa Ana, CA	
5 Cullen Loeffler							Hunt, TX 	
7 Keviii McDeimott	L3 ER	0*5 6.1	240 222	1/ 12/ 50		SMI1		
) Gerald Hodges				1/17/91	3	Penn State		
							Mt. Vernon, SD	
							Fresno, CA	
							San Pedro, CA	
							Mandeville, LA	
							Monroe, MI	
							Tennille, GA	
							Westlake Village, CA	
							Eden Prairie, MN	
I JOE Berger	L	b-5	305	5/25/82	II	Micnigan lecn Maaabawaa		
2 CHIYDO AHUHODY	UI C	C-D	320 201	1/4/89 0/21/01		Morenouse	London, England Sioux Falls, SD	
Brandon Eucco	L	C=0	10C	7/26/99		Slippory Dock	Cranberry Township, PA	
David Yankey								
' Zac Kerin	C	6-5	305	8/13/91	1	Toledo	Lewis Center, OH	UDFA '14
T.J. Clemmings	T	6-5	309	11/18/91	R	Pittsburgh	Teaneck, NJ	D4 '15
				5/26/88	1	N/A	Olesnica, Poland	UDFA '15
	T			1/21/86	7	Oklahoma	Fountain, CO	
							Pflugerville, TX	
				5/28/91			Philadelphia, PA	
							Corona, CA	
							Sidell, LA	
LEUTI MIALKEY	UE T	ל-ס ה-ר	20U 220	2/28/89 17/5/00	l A	IEXAS IEUII	Wilmington, DE Duarte, CA	UDFA '15 W (SD) '1
							Cincinnati, OH	
							Portola Valley, CA	
							Corrigan, TX	
I Caesar Rayford	DE	6-7				Washington		
							Moss Point, MS	
							Westbury, NY	
Justin Trattou	DE	6-4	258	8/28/88	4	Florida		FA '13
Scott Crichton	DE	6-3	273	10/30/91	2	Oregon State		D3a '14
5 Brian Robison	DE	6-3	259	4/27/83	9	Texas	Splendora, TX	D4 '07
7 Everson Griffen	DE	6-3	273	12/22/87	6	Southern California	Avondale, AZ	D4 '10
8 Linval Joseph	UI	b-4	323	10/ 10/ 66	0	EdSL LdI UIIIId		FA 14

RECORDS

HISTORY

COACHES

STAFF

PLAYERS



FUTURE OF MINNESOTA

Introducing U.S. Bank Stadium – the new home of the Minnesota Vikings that will be the epicenter of excitement, opportunity and Minnesota pride. At U.S. Bank, we invest in opportunities that help make this community a great place to live, work and play. As the Twin Cities' hometown bank, we are proud to put our name on U.S. Bank Stadium and support the state of Minnesota – it's our home, your home and the home of the Minnesota Vikings.



Official Bank of the Minnesota Vikings



LENDER Deposit Products offered by U.S. Bank National Association. Member FDIC

2014 SEASON

2014 REGULAR SEASON STATISTICS

WUN /, LUSI 9	
9/7 W, 34-6at St. Louis	55,919
9/14 L, 30-7vs. New England	52,350
9/21 L, 20-9at New Orleans	73,005
9/28 W, 41-28vs. Atlanta	52,173
10/2 L, 42-10at Green Bay	78,054
10/12 L, 17-3vs. Detroit	52,213
10/19 L, 17-16at Buffalo	68,477
10/26 W, 19-13at Tampa Bay (OT)	56,577
11/2 W, 29-26 vs. Washington	52,252
11/16 L, 21-13at Chicago	61,792
11/23 L, 24-21vs. Green Bay	52,386
11/30 W, 31-13vs. Carolina	52,016
12/7 W, 30-24vs. New York Jets (OT)	52,152
12/14 L, 16-14at Detroit	62,490
12/21 L, 37-35at Miami	66,203
12/28 W, 13-9vs. Chicago	52,364

	MINN	OPP
TOTAL FIRST DOWNS		
RUSHING		
PASSING		
PENALTY		
3RD DOWN: MADE/ATT	82/211	90/217
3RD DOWN PCT		
4TH DOWN: MADE/ATT	6/12	9/14
4TH DOWN PCT		
POSSESSION AVG.		
TOTAL NET YARDS	5,048	5,515
AVG. PER GAME		344.7
TOTAL PLAYS		
AVG. PER PLAY		
NET YARDS RUSHING		
AVG. PER GAME		121.4
TOTAL RUSHES		
NET YARDS PASSING		
AVG. PER GAME	202.8	223.3
SACKED/YARDS LOST		
GROSS YARDS		3,789
ATTEMPTS/COMPLETIONS		
COMPLETION PCT.		
HAD INTERCEPTED		13
PUNTS/AVERAGE	76/43.7	76/43.3
NET PUNTING AVG		
PENALTIES/YARDS	100/836	112/938
FUMBLES/BALL LOST		
TOUCHDOWNS		
RUSHING		
PASSING	17	
RETURNS	6	2

SCORE BY PERIODS Vikings		Q1 82			03 04 37 100	0 1 12	
Opponents			1	02 7	70 95	(343
SCORING TD	Ru	Pa	Rt	K-PA1	Г F(; 2Pt	PTS
	0	0					
B.Walsh0	-	-	0	29/29			107
M.Asiata10	9	1	0	0/0			64
G.Jennings 6	0	6	0	0/0			36
C.Johnson 2	0	2	0	0/0) 0/0) 1	14
C.Patterson 2	1	1	0	0/0) 0/0) ()	12
A.Thielen 2	0	1	1	0/0) 0/0) ()	12
K.Rudolph 2	0	2	0	0/0) 0/0) ()	12
J.Wright 2	0	2	0	0/0) 0/0) ()	12
R.Ellison1	0	1	0	0/0) 0/0) 1	8
H.Smith1	0	0	1	0/0) 0/0) ()	6
G.Hodges1	0	0	1	0/0) 0/0) ()	6
T.Bridgewater .1	1	0	0	0/0) 0/0) ()	6
A.Barr1	0	0	1	0/0) 0/0) ()	6
C.Ford1	0	1	0	0/0) 0/0) ()	6
J.Felton1	0	0	1	0/0) 0/0) ()	6
E.Griffen1	0	0	1	0/0) 0/0) ()	6
C.Ponder1	1	0	0	0/0			6
TEAM35	12	17	6	29/29			325
OPPONENTS 38	10	26	2	36/37			343
2 Dt Conversion	c. Too		0		0/1		

2-Pt. Conversions: Team 4/4, Opponents: 0/1

Sacks: E.Griffen 12.0, T.Johnson 6.5, S.Floyd 4.5, B.Robison 4.5, A.Barr 4.0, L.Joseph 3.0, H.Smith 3.0, J.Brinkley 1.0, C.Greenway 1.0, C.Wootton 1.0, G.Hodges 0.5 Team: 41.0, Opponents: 51.0

RUSHING M.Asiata 	113 47 10 21 5 1 13 4 9	Yds 570 538 209 117 88 75 71 48 38 27 18 16	Avg 3.5 4.8 4.4 11.7 4.2 3.6 14.2 48.0 2.9 6.8 2.0 4.0	Long 19 55 16 67t 16 16 17 27 48 9 21 13 8		D 9 0 1 0 0 0 0 0 0 0
C.Johnson TEAM OPPONENTS	1 413	-11 1,804 1.943	-11.0 4.4 4.3	-11 67T 53	1	0 12
RECEIVING G.Jennings M.Asiata JWright C.Patterson C.Johnson J.McKinnon K.Rudolph C.Ford R.Ellison JBanyard A.Thielen A.Peterson M.Gray TEAM INTERCEPTIONS H.Smith J.Robinson C.Munnerlyn G.Hodges TEAM X.Rhodes TEAM	No. 59 44 42 33 31 27 24 23 9 9 8 8 2 35 35 3 5 35 3 8 0. 5 5 32 2 1 1 31 27 24 24 23 31 31 31 27 7 24 24 23 31 31 31 31 31 31 31 31 31 31 31 31 31	Yds 742 312 588 384 475 135 231 258 208 62 137 137 16 3,566 3,789 Yds 150 22 1 27 7 20 20 1 0 0 20	Avg 12.6 7.1 14.0 15.3 5.0 9.6 11.2 10.7 16.0 16.0 16.0 16.0 16.0 16.0 7.3 30.0 5 27.0 1.0 0 0 0 5 27.0 1.0 0 0 0 0 0 0 5 27.0 1.0 1.0 1.0 1.0 1.0 1.0 1.0 1.0 1.0 1	Long 38 41 87t 28 56t 17 23 22 40 12 40 12 40 12 40 12 40 12 40 12 40 12 40 12 40 12 40 12 40 12 40 17 56 87 17 56 17 17 22 23 23 24 23 24 24 24 24 25 40 17 25 25 17 25 25 25 44 17 25 25 25 25 44 15 25 25 25 25 25 25 25 25 25 2	1 2 T	D 612212002111001000 1 1000010002
OPPONENTS	ls Av		13.4 TB	60 In	Lg	1 B
J. Locke	8 43	.7 38.7	6 6 4	21 21 27	62 62 69	1 1 0
PUNT RETURNS F M.Sherels TEAM OPPONENTS	.27 27 27	26 2 26 2	97	Avg L 11.0 11.0 6.5	ong 35 35 35 34	TD 0 0 0
KICKOFF RETURNS C.Patterson M.Sherels J.Felton A.Thielen R.Ellison J.Trattou Gray C.Ford J.Banyard TEAM OPPONENTS		Yds 871 110 47 36 33 23 19 14 12 8 1,173 579	Avg 25.6 27.5 11.8 12.0 16.5 11.5 9.5 14.0 12.0 8.0 21.7 20.7	Long 51 46 16 14 21 14 13 14 12 8 51 67		
FIELD GOALS B.Walsh VIKINGS	1-19 2/2 2/2	20-29 4/5 4/5	30-39 8/10 8/10	40-49 7/ 9 7/ 9	50 5/ 5/	9

6/6 Walsh: (52, 46), (48B), (25, 30, 40), (18, 41, 55, 33, 48 WL), (26), (40), (40, 55,

9/9 7/10 3/6

OPPONENTS0/0

Verani: 124, roj., (HOD), (25, 33, 40), (16, 15, 53, 46) VUL), (26), (40), (40), (50, 53), (56), (43, 83), (1, (50, 380K, 26), (53), (5

Fumbles Lost: M. Asiata 1, C. Patterson, 1 Total: 2 Opponent Fumble Recoveries: : A. Barr 3, A. Exum, Jr. 1, R. Blanton 1, C. Munnerlyn 1 Total: 6

Passing Att	Cmp	Yds	Cmp%	Yds/Att	TD	TD%	Int	Int%	Long Sack	Lost Rating
T.Bridgewater 402	259	2919	64.4%	7.3	14	3.5%	12	3.0%	87T 39/249	85.2
M.Cassel 71	41	425	57.7%	6.0	3	4.2%	4	5.6%	28 6/39	65.8
C.Ponder 44	22	222	50.0%	5.0	0	0.0%	2	4.5%	18 6/34	45.8
TEAM517	322	3566	62.3%	6.9	17	3.3%	18	3.5%	87T 51/322	79.2
OPPONENTS534	353	3789	66.1 %	7.1	26	4.9%	13	2.4%	66T 41/217	92.8

VIKINGS TEAM GUIDE | 188

2014 REGULAR SEASON DEFENSIVE STATISTICS

		19011		13141		13110			
TKL	AST	COMB	SACK	TFL	QBH	INT	PD	FF	
H. Smith 82	38	120	3.0	4	3	5	9	1	
C. Greenway 78	37	115	1.0	4	7	0	3	1	
R. Blanton76	35	111	0.0	0	1	1	4	0	
A. Barr72	27	99	4.0	4	13	0	3	2	
J. Brinkley 63	22	85	1.0	2	2	0	0	1	
E. Griffen 46	29	75	12.0	21	70	0	2	1	
G. Hodges 53	20	73	0.5	4	3	1	7	0	
L. Joseph 44	29	73	3.0	7	27	0	1	0	
C. Munnerlyn 54	15	69	0.0	1	0	2	7	0	
S. Floyd27	28	55	4.5	11	43	0	1	0	
X. Rhodes 43	10	53	0.0	3	0	1	18	0	
S. Stephen	23	51	0.0	0	7	0	0	0	
J. Robinson 36	11	47	0.0	0	0	3	13	0	
T. Johnson21	11	32	6.5	8	30	0	0	1	
B. Robison18	10	28	4.5	7	45	0	3	0	
C. Wootton13	14	27	1.0	1	4	0	0	0	
A. Sendejo14	6	20	0.0	0	1	0	1	1	
A. Cole13	3	16	0.0	1	1	0	1	0	
J. Price 6	0	6	0.0	0	0	0	0	0	
A. Exum, Jr 2	0	2	0.0	0	0	0	0	0	
S. Crichton1	1	2	0.0	1	3	0	0	0	
J. Trattou1	1	2	0.0	0	2	0	0	0	
B. Watts1	0	1	0.0	0	0	0	0	0	
TOTALS 792	370	1,162	41.0	79	262	13	73	8	

2014 REGULAR SEASON SPECIAL TEAMS STATISTICS

SOLO	AST	COMB	FF	FR	BL
A. Sendejo10	3	13	0	0	0
A. Cole10	2	12	0	0	0
A. Thielen 8	4	12	0	0	1
M. Sherels7	4	11	1	0	0
J. Price	1	7	0	0	0
R. Ellison 5	2	7	0	0	0
A. Exum Jr 2	5	7	0	1	0
C. Loeffler 4	0	4	0	0	0
M. Mauti 3	1	4	0	0	0
M. Gray 3	0	3	0	0	0
J. Brinkley 3	0	3	0	0	1
G. Hodges1	2	3	0	0	0
J. Banyard 2	0	2	0	0	0
S. Prater1	1	2	0	0	0
J. Robinson1	1	2	0	0	0
S. Crichton1	1	2	0	0	0
C. Munnerlyn1	0	1	0	0	0
H. Smith1	0	1	0	0	0
J. Trattou1	0	1	0	0	0
R. Blanton1	0	1	0	0	0
M. Asiata 0	1	1	0	0	0
Z. Line 0	1	1	0	0	0
E. Griffen0	0	0	0	0	1
TOTALS86	53	139	2	2	0

INTERCEPTIONS										
	No.	Yds	Avg	Long	TD					
	Smith, Harrison5	150	30.0	81t	1					
	Robinson, Josh3	22	7.3	23	0					
	Munnerlyn, Captain 2	1	0.5	1	0					
	Hodges, Gerald 1	27	27.0	27t	1					
	Blanton, Robert 1	1	1.0	1	0					
	Rhodes, Xavier1	0	0.0	0	0					
	TOTALS 13	201	15.5	81t	2					

SACKS											
	SACKS	YDS									
Griffen, Everson	12.0	43									
Johnson, Tom											
Floyd, Sharrif	4.5	26									
Robison, Brian	4.5	12									
Barr, Anthony	4.0	23									
Smith, Harrison		22									
Joseph, Linval		23									
Greenway, Chad	1.0	10									
Brinkley, Jasper.	1.0	10									
Wootton, Corey.	1.0	3									
Hodges, Gerald .	0.5	2									
TOTALS		217									

QB HURRIES
QBH
Griffen, Everson 70
Robison, Brian45
Floyd, Sharrif43
Johnson, Tom30
Joseph, Linval 27
Barr, Anthony13
Greenway, Chad7
Stephen, Shamar7
Wootton, Corey4
Hodges, Gerald3
Smith, Harrison
Crichton, Scott3
Brinkley, Jasper 2
Trattou, Justin2
Cole, Audie1
Sendejo, Andrew1
Blanton, Robert1
TOTALS262

TACKLES FOR LOSS
TFL
Griffen, Everson21
Floyd, Sharrif 11
Johnson, Tom8
Robison, Brian7
Joseph, Linval7
Greenway, Chad4
Barr, Anthony4
Smith, Harrison4
Hodges, Gerald4
Rhodes, Xavier3
Brinkley, Jasper2
Cole, Audie1
Munnerlyn, Captain1
Wootton, Corey1
Crichton, Scott1
TOTALS

PASSES DEFENSED

	PD
Rhodes, Xavier	18
Robinson, Josh	.13
Smith, Harrison	9
Munnerlyn, Captain	7
Hodges, Gerald	7
Blanton, Robert	4
Barr, Anthony	3
Greenway, Chad	3
Robison, Brian	3
Griffen, Everson	2
Sendejo, Andrew	1
Cole, Audie	1
Floyd, Sharrif	1
Joseph, Linval	1
TOTALS	

HISTORY

KICKOFF

EXECUTIVES

COACHES

STAFF

PLAYERS

RECORDS

PLAYOFF RECORDS

2014 VIKINGS PARTICIPATION

P - played; S - started; DNP - did not play; IR - injured reserve; N - not with club; I - inactive; PS - Practice Squad; PUP-R - Reserve/Physically Unable to Perform; RE - Roster Exemption

DATE DPPONENT ALLEN, RASHAUN	9/7 @ STL N	9/14 NE N	9/21 @ NO N	9/28 ATL N	10/2 @ GB N	DET	10/19 @ BUF N	@ TB N	11/2 WAS	11/16 @ CHI N	11/23 GB N	11/30 CAR N	12/7 NYJ N		12/21 @ MIA N	12/28 CHI N	GP	4 SEAS GS		IA	GP 1	
ANDERSON, JUSTIN	N	N	N	N	N	N	N	N	N	N	N	N	N	N	N	PS					2	
SIATA, MATT	Р	S	S	S	S	Р	Р	Ρ	Ρ	Ρ	1	S	S	S	S	S	15	9		1	42	
ANYARD, JOE	PS	Ρ	Р	Р	Ρ	Р	Р	Ρ	Р	Ρ	Ρ	Р	Р	Р	Р	Ρ	15				18	
ARR, ANTHONY	S	S	S	S	S	S	S	S	S	S	S	S	1	1	1	IR	12	12		3	12	
ERGER, JOE	Р	Р	Р	Р	Р	Р	Р	S	S	S	S	S	S	S	S	S	16	9			103	1
ETHEL-THOMPSON, MCLEO		Ν	Ν	PS	PS	Ν	Ν	Ν	Ν	Ν	Ν	Ν	Ν	Ν	Ν	Ν					0	
LANTON, ROBERT	S	S	S	S	S	S	S	S	S	S	S	S	S	1	Р	Р	15	13		1	44	
RIDGEWATER, TEDDY		DNP	Р	S	1	S	S	S	S	S	S	S	S	S	S	S	13	12	2	1	13	
RINKLEY, JASPER	S	S	P	S	Р	S	S	S	S	S	Р	S	S	P	P	S	16	11			79	
YKOWSKI, CARTER	N	N	N	N	N	N	N	N	N	N	N	N	N	I	I	1				3	0	
ASSEL, MATT OLE. AUDIE	S P	S P	S P	IR P	IR P	IR P	IR P	IR P	IR P	IR P	IR P	IR P	IR P	IR P	IR P	IR	3	3			90	
OLTER, KAIN	PS	PS	PS	PS	PS	PS	PS	PS	PS	PS	PS	PS	PS	PS	PS	S PS	16	1			34	
RICHTON, SCOTT	PS	1	1	1	1	1	PS	1	PS	P5	PS	PS	P5 	PS P	PS	PS	8			8	8	
ECICCO, DOM	IR	IR	IR	IR	IR	IR	IR	IR	IR	IR	IR	IR	IR	IR	IR	IR	°			0	-	
EVLIN, PAT	N	N	N	N	N	N	N	N	N	PS	PS	PS	PS	PS	PS	PS					20	
IXON, AHMAD	PS	N	N	N	N	N	N	N	N	N	N	N	PS	PS	- 1	- 1				2	0	
UCASSE, VLADIMIR	DNP	DNP	P	5	S	S	S	i i	p	p	p	p	р	S	S	P	13	6	2	1	63	
LLISON, RHETT	P	S	Ś	S	S	S	S	s	S	S	Ś	Ś	р	p	S	S	16	13	2		43	
XUM JR., ANTONE	P	p	P	p	p	p	р	p	1	p	p	p	р	p	р	P	15	15		1	15	
ACIANE, ISAME	PS	PS	PS	PS	PS	PS	PS	PS	PS	PS	PS	PS	PS	PS	PS	PS	15				0	
ELTON, JEROME	S	p	S	Р	р	р	S	р	р	р	р	р	PS	PS	PS	PS	16	3			101	
LOYD, SHARRIF	S	s	P	Ś	S	s	S	s	S	S	í	р	р	- F	S	S	14	11		2	30	
DRD, CHASE	PS	PS	PS	S	р	5	S	S	p	S	р	DNP	DNP	P	P	P	11	5	2	-	20	
DSTER, DONTE	PS	PS	PS	PS	N	PS	PS	PS	PS	PS	PS	PS	PS	PS	PS	PS	1	2	4		20	
USCO, BRANDON	S	S	S	IR	IR	IR	IR	IR	IR	IR	IR	IR	IR	IR	IR	IR	3	3			37	
RAY, MARQUEIS	1	р	P	P	р	P	р	р	р	I	N	N	N	N	N	N	8	-		2	20	
REENWAY, CHAD	s	s	S	i.	÷.	i.	s	S	S	S	S	S	S	S	S	1	12	12		4	124	
REENWOOD, CHRIS	PS	PS	PS	PS	PS	PS	PS	PS	PS	PS	PS	PS	PS	PS	N	N		.2		'	3	
RIFFEN, EVERSON	S	S	S	S	S	S	S	S	S	S	S	S	S	S	S	S	16	16			75	
ARNISH, CHANDLER	N	Ň	N	N	DNP	PS	PS	PS	PS	PS	PS	PS	PS	PS	N	N	1.2		1		0	
ARRIS, MIKE	DNP	DNP	DNP	Р	Р	Р	р	P	р	1	р	S	S	S	S	S	12	5	3	1	32	
ODGES, GERALD	Р	Р	р	5	S	S	i.	i.	p	p	P	p	s	s	s	S	14	7	-	2	25	
NNINGS, GREG	S	S	P	S	S	S	P	P	S	S	S	S	s	s	S	S	16	13		-	127	
IHNSON, CHARLIE	s	S	S	S	S	S	S	S	s	S	S	s	s	ī	Ĩ	S	14	14		1	134	
HNSON, CHARLES	N	N	- i	i.	P	Р	DNP	P	р	Р	S	S	S	s	S	s	11	6	1	2	11	
HNSON, TOM	Р	Р	S	Р	Р	Р	Р	Р	Р	Р	P	Р	P	S	Р	Р	16	2			56	
SEPH, LINVAL	S	S	S	S	S	S	S	S	S	S	S	S	S	S	S	S	16	16			69	
SEY, HENRY	Ν	N	N	N	N	N	N	N	N	N	N	N	N	N	N	i.				1	0	
ADDU, JOSH	Ν	PS	PS	PS	PS	PS	PS	PS	PS	PS	PS	PS	PS	PS	PS	Р	1				6	
ALIL, MATT	S	S	S	S	S	S	S	S	S	S	S	S	S	S	S	S	16	16			48	
ERIN, ZAC	PS	PS	PS	PS	PS	PS	PS	PS	PS	PS	PS	PS	PS	PS	PS	PS					0	
INE, ZACH	1	Ν	PS	PS	PS	1	1	1	1	1	1	1	1	1	1	Р	1			11	4	
OADHOLT, PHIL	S	S	S	S	S	S	S	S	S	S	S	IR	IR	IR	IR	IR	11	11			89	
OCKE, JEFF	Р	Р	Р	Р	Р	Р	Р	Р	Р	Р	Р	Р	Ρ	Р	Р	Р	16				32	
OEFFLER, CULLEN	Р	Р	Р	Р	Р	Р	Р	Р	Р	Р	Р	Р	Ρ	Р	Р	Р	16				171	
IAUTI, MICHAEL	1	1	Р	Р	Р	Р	Р	Р	Р	Р	1	1	Ρ	IR	IR	IR	9			4	23	
ICCRAY, JORDAN	Ν	Ν	Ν	Ν	Ν	Ν	Ν	Ν	Ν	Ν	Ν	Ν	Ν	Ν	PS	PS					0	
ICKINNON, JERICK	Р	Р	Р	Р	Р	S	S	S	S	S	S	1	IR	IR	IR	IR	11	6		1	11	
IUNNERLYN, CAPTAIN	S	S	S	S	S	S	S	S	S	S	S	S	S	S	S	S	16	16			93	
TTEN, RYAN	Ν	Ν	Ν	PS	PS	PS	PS	PS	PS	PS	PS	PS	PS	PS	PS	PS					0	
ATTERSON, CORDARREL	LE S	S	Р	S	S	S	Р	S	S	Р	Р	Р	Р	Р	Р	Р	16	7			32	
ETERSON, ADRIAN	S	1	RE	RE	RE	RE	RE	RE	RE	RE	RE	RE	RE	SUS	SUS	SUS	1	1		1	104	
ONDER, CHRISTIAN	1	1	1	Р	S	DNP	DNP	DNP	DNP	DNP	DNP	DNP	DNP	DNP	DNP	DNP	2	1	11	3	38	
RATER, SHAUN	1	Р	1	Р	Р	Р	Р	Р	Р	1	Р	1	Р	Р	1	1	10			6	19	
RICE, JABARI	Р	Р	Р	Р	Р	Р	Р	Р	1	Р	Р	Р	1	Р	Р	Р	14			2	14	
AYMOND, MISTRAL	IR	IR	IR	IR	IR	N	N	N	N	N	N	N	Ν	Ν	Ν	Ν					32	
HODES, XAVIER	S	S	S	S	S	S	S	S	S	S	S	S	S	S	S	S	16	16			29	
CHARDSON, ANTONIO		IR	IR	IR	IR	IR	IR	IR	IR	IR	IR	IR	IR	IR	IR	IR		-			0	
DBINSON, JOSH	P	P	S	Р	S	Р	Р	Р	Р	Р	S	Р	Р	S	S	Р	16	5			42	
DBISON, BRIAN	S	S	S	S	S	S	S	S	S	S	S	S	S	S	S	S	16	16			126	
UDOLPH, KYLE	S	S	S	1	1	1	1	1	1	Р	S	S	S	S	1	S	9	8		7	48	
AMUDA, JOSH	IR	IR	IR	IR	IR	IR	IR	IR	IR	IR	IR	IR	IR	IR	IR	IR					16	
ANFORD, JAMARCA	IR	N	N	N	N	N	N	N	N	N	N	N	N	N	N	N					70	
ENDEJO, ANDREW	Р	Р	Р	Р	Р	Р	Р	Р	Р	Р	Р	Р	Р	S	S	S	16	3			50	
HERELS, MARCUS	P	Р	P	P	P	P	P	P	P	P	P	P	Р	Р	P	Р	16				65	
MPSON, JEROME	SUS	SUS	N	N	N	N	N	N	N	N	N	N	N	N	N	N					57	
MITH, HARRISON	S	S	S	S	S	S	S	S	S	S	S	S	S	S	S	S	16	16			40	
AITH, RODNEY	P	I	I	I	N	N	N	N	N	N	N	N	N	N	N	N	1	2		3	5	
EPHEN, SHAMAR	P	P	P	P	P	P	Р	P	P	P	5	5	5	P	P	Р	16	3			16	
JLLIVAN, JOHN	S	S	S	S	S	S	S	S	S	S	S	S	S	S	S	S	16	16			109	
TE III, BEN	N	N	N	N	N	N	N	N	N	N	DNP	Р	Р	Р	DNP	N	3	2	2		51	
HIELEN, ADAM	P	P	S	P	P	Р	S	Р	Р	Р	P	Р	Р	Р	Р	Р	16	2			16	
RATTOU, JUSTIN	PS	PS	PS	PS	PS	PS	PS	PS	PS	PS	PS	PS	Р	Р	Р	Р	4				16	
ALSH, BLAIR	Р	Р	Р	Р	Р	P	Р	Р	Р	Р	Р	Р	Р	Р	Р	Р	16				48	
ARREN, PIERRE	N	N	N	N	N	PS	PS	PS	PS	PS	N	N	N	N	N	N					0	
ATTS, BRANDON	1	1	1	1	1	1	1	1	1	1	1	1	1	Р	Р	1	2			14	2	
EBB, J'MARCUS	N	N	N	N	N	N	N	N	N	N	N	1	1	Р	N	N	1			2	55	
ENTWORTH, AUSTIN		PS	PS	DNP	1	1	1	Р	1	Р	1	Р	Р	Р	Р	Р	7		1	5	7	
ILLIAMS, DOMINIQUE		Ν	Ν	Ν	Ν	Ν	Ν	Ν	Ν	Ν	PS	PS	PS	PS	PS	PS					0	
OOTTON, COREY	Р	Р	Р	Р	Р	Р	1	Р	Р	Р	Р	Р	Ρ	Р	Р	Р	15			1	60	
	Р	Р	Р	Р	S	Р	Р	S	S	S	Р	Р	S	S	S	Р	16	7			39	
RIGHT, JARIUS ANKEY, DAVID	P I	÷.	÷.	i.	ĩ	i.	i.	ĩ	ĩ	i	÷.	ī	i	i	DNP	÷.	10		1	15		

EXECUTIVES

COACHES

STAFF

PLAYERS

ROOKIES

2014 SEASON

RECORDS

PLAYOFF RECORDS

VIKINGS OFFENSE

iii <th< th=""><th></th><th></th><th></th><th></th><th>V</th><th>u</th><th>u</th><th>-</th><th>a</th><th>a</th><th>Ę</th><th>ŧ</th><th>t</th><th>ţ</th><th>14</th><th>¥</th><th>ţ</th></th<>					V	u	u	-	a	a	Ę	ŧ	t	ţ	14	¥	ţ
971973073071073077407741771714171466666676777 <t< th=""><th>_</th><th></th><th>N</th><th>n</th><th>t</th><th>n</th><th>D</th><th></th><th>0</th><th>n</th><th>2</th><th>=</th><th>2</th><th>2</th><th>t</th><th>2</th><th>2</th></t<>	_		N	n	t	n	D		0	n	2	=	2	2	t	2	2
6NOATL6ECBDET6BUF6TBWASCHICBCA<NYIOET70ThiesenFatterson <td><u> </u></td> <td>5</td> <td>9/14</td> <td>9/21</td> <td>9/28</td> <td>10/2</td> <td>10/12</td> <td>10/19</td> <td>10/26</td> <td>11/2</td> <td>11/16</td> <td>11/23</td> <td>11/30</td> <td>12/7</td> <td>12/14</td> <td>12/21</td> <td>12/28</td>	<u> </u>	5	9/14	9/21	9/28	10/2	10/12	10/19	10/26	11/2	11/16	11/23	11/30	12/7	12/14	12/21	12/28
Thieler Pitterson Patterson Patterson Patterson Wight Aill Aill Aill Aill Aill Aill Aill Ail	0	STL	NE	@NO	ATL	@CB	DET	@BUF	@ TB	WAS	@CHI	8	CAR	ΙλΝ	@DET	@MIA	E
KallKa	5	atterson	Patterson	Thielen	Patterson	Patterson	Patterson	Thielen	Patterson	Patterson	Wright	Johnson	Johnson	Johnson	Johnson	Johnson	Johnson
j pinsan joinsan jo		lile	Kalil	Kalil	Kalil	Kalil	Kalil	Kalil	Kalil	Kalil	Kalil	Kalil	Kalil	Kalil	Kalil	Kalil	Kalil
1SullvanSull	0	hnson	Johnson	Johnson	Johnson	Johnson	Johnson	Johnson	Johnson	Johnson	Johnson	Johnson	Johnson	Johnson	Ducasse	Ducasse	Johnson
FuscoDucasseDucasseDucasseDucasseDucasseDucasseDucasseDucasseDucasseDucasseDucasseDucasseDucasseDucasseBerger<	5	ullivan	Sullivan	Sullivan	Sullivan	Sullivan	Sullivan	Sullivan	Sullivan	Sullivan	Sullivan	Sullivan	Sullivan	Sullivan	Sullivan	Sullivan	Sullivan
ItLaadholtLaadholtLaadholtLaadholtLaadholtLaadholtLaadholtLaadholtLaadholtLaadholtHarisHarisHarisHarisHarisHarisHarisHarisHarisHarisHarisHarisHarisHarisHarisHarisHaris6caselBilgoware <th><u>ل</u>ر</th> <th>1SCO</th> <th>Fusco</th> <th>Fusco</th> <th>Ducasse</th> <th>Ducasse</th> <th>Ducassse</th> <th>Ducasse</th> <th>Berger</th> <th>Berger</th> <th>Berger</th> <th>Berger</th> <th>Berger</th> <th>Berger</th> <th>Berger</th> <th>Berger</th> <th>Berger</th>	<u>ل</u> ر	1SCO	Fusco	Fusco	Ducasse	Ducasse	Ducassse	Ducasse	Berger	Berger	Berger	Berger	Berger	Berger	Berger	Berger	Berger
1RudophEllisonEllisonEllisonEllisonEllisonRudophRudophRudophRudophRudoph2 assetBridgewaterBridgewaterBridgewaterBridgewaterBridgewaterBridgewaterBridgewaterBridgewater2 cassetBridgewaterBridgewaterBridgewaterBridgewaterBridgewaterBridgewaterBridgewater2 cassetBridgewaterBridgewaterBridgewaterBridgewaterBridgewaterBridgewaterBridgewater2 cassetBridgewaterBridgewaterBridgewaterBridgewaterBridgewaterBridgewaterBridgewater2 cassetBridgewaterBridgewaterBridgewaterBridgewaterBridgewaterBridgewater2 cassetBridgewaterBridgewaterBridgewaterBridgewaterBridgewaterBridgewater2 cassetBridgewaterBridgewaterBridgewaterBridgewaterBridgewaterBridgewater2 cassetBridgewaterBridgewaterBridgewaterBridgewaterBridgewaterBridgewater2 cassetBridgewaterBridgewaterBridgewaterBridgewaterBridgewaterBridgewater2 cassetBridgewaterBridgewaterBridgewaterBridgewaterBridgewaterBridgewater2 cassetBridgewaterBridgewaterBridgewaterBridgewaterBridgewaterBridgewater2 cassetBridgewaterBridgewaterBridgewaterBridgewaterBridgewaterBridgewater <td>2</td> <td>adholt</td> <td>Loadholt</td> <td>Harris</td> <td>Harris</td> <td>Harris</td> <td>Harris</td> <td>Harris</td>	2	adholt	Loadholt	Loadholt	Loadholt	Loadholt	Loadholt	Loadholt	Loadholt	Loadholt	Loadholt	Loadholt	Harris	Harris	Harris	Harris	Harris
5 jennings jen	ž	hdlobu	Rudolph	Rudolph	Ellison	Ellison	Ellison	Ellison	Ellison	Ellison	Ellison	Rudolph	Rudolph	Rudolph	Rudolph	Ellison	Rudolph
CaseleBidgewaterBidgewaterBidgewaterBidgewaterBidgewaterBidgewaterBidgewaterBidgewaterBidgewaterAsiataAsiataAsiataAsiataAsiataAsiataAsiataAsiataAsiataFeltonFeltonFeltonFeltonFelton </td <td>ē</td> <td>nnings</td> <td>Jennings</td> <td>1</td> <td>Jennings</td> <td>Jennings</td> <td>Jennings</td> <td>1</td> <td>Wright</td> <td>Jennings</td> <td>Jennings</td> <td>Jennings</td> <td>Jennings</td> <td>Jennings</td> <td>Jennings</td> <td>Jennings</td> <td>Jennings</td>	ē	nnings	Jennings	1	Jennings	Jennings	Jennings	1	Wright	Jennings	Jennings	Jennings	Jennings	Jennings	Jennings	Jennings	Jennings
AsiataAsiataAsiataMackimonMackimonMackimonMackimonMackimonMackimonAsiata </td <td>ß</td> <td>assel</td> <td>Cassel</td> <td>Cassel</td> <td>Bridgewate</td> <td>r Ponder</td> <td>Bridgewater</td> <td>Bridgewate</td> <td>r Bridgewater</td> <td></td> <td>· Bridgewater</td> <td></td> <td>Bridgewate</td> <td>r Bridgewater</td> <td></td> <td>Bridgewater</td> <td>Bridgewater</td>	ß	assel	Cassel	Cassel	Bridgewate	r Ponder	Bridgewater	Bridgewate	r Bridgewater		· Bridgewater		Bridgewate	r Bridgewater		Bridgewater	Bridgewater
FeitonFeitonFeiton $$	Б	sterson	Asiata	Asiata	Asiata	Asiata		McKinnon	McKinnon	McKinnon	McKinnon	McKinnon	Asiata	Asiata	Asiata	Asiata	Asiata
Wight	Ē	elton	1	Felton	1	1	1	Felton	1	I	:	1	1	1	1	;	:
Image: Second	1		1	I	I	Wright	1	1	1	Wright		;	1	Wright	Wright	Wright	;
EllisonFard c_{11} FordFordFordEllisonEllisonEllison c_{11} <	1		;	1	1	1	1	1	1	I	;	1	1	1	;	;	:
	1		Ellison	Ellison	Ford		Ford	Ford	Ford	;	Ford	Ellison	Ellison	;	1	1	Ellison
3 4 5 6 7 8 9 10 11 12 13 14 9/21 9/28 0/2 0/12 10/12 10/12 10/12 11/2 11/13 11/13 11/13 11/13 11/14 11/13 11/14 <th>1</th> <th></th> <th>1</th> <th>1</th> <th>1</th> <th>1</th> <th>1</th> <th>:</th> <th>:</th> <th>1</th> <th>:</th> <th>1</th> <th>1</th> <th>1</th> <th>1</th> <th>1</th> <th>:</th>	1		1	1	1	1	1	:	:	1	:	1	1	1	1	1	:
	ž	GS DEF	ENSE														
9/4 $9/21$ $9/2$ $10/2$ $10/12$ $10/12$ $10/12$ $10/12$ $10/12$ $10/12$ $10/12$ $10/12$ $10/12$ $10/12$ $10/12$ $10/12$ $10/12$ $10/14$ $12/14$ 12	-		2	m	4	5	9	7		6	10	11	12	13	14	15	16
NE eNO ATL eCB DET eBUF eTB WAS CHI CB NY © DET Robison R	6	5	9/14	9/21	9/28	10/2	10/12	10/19	10/26	11/2	11/16	11/23	11/30	12/7	12/14	12/21	12/28
Robison Robison <t< td=""><td>ø</td><td>STL</td><td>NE</td><td>@NO</td><td>ATL</td><td>@CB</td><td>DET</td><td>@BUF</td><td>@TB</td><td>WAS</td><td>@CHI</td><td>89</td><td>CAR</td><td>ίλΝ</td><td>@DET</td><td>@MIA</td><td>E</td></t<>	ø	STL	NE	@NO	ATL	@ CB	DET	@BUF	@ TB	WAS	@CHI	89	CAR	ίλΝ	@DET	@MIA	E
Floyd Ionson Floyd Floyd Floyd Floyd Stephen Stephen Ionson Joseph Joseph Joseph Joseph Joseph Joseph Joseph Joseph Jonson Joseph Joseph Joseph Joseph Joseph Joseph Joseph Joseph Jonson Jonson Joseph Joseph Joseph Joseph Joseph Joseph Joseph Joseph Jonson Jonson Jonson Griffen	Ř	obison	Robison	Robison	Robison	Robison	Robison	Robison	Robison	Robison	Robison	Robison	Robison	Robison	Robison	Robison	Robison
Joseph Joseph<	Ē	byo	Floyd	Johnson	Floyd	Floyd	Floyd	Floyd	Floyd	Floyd	Floyd	Stephen	Stephen	Stephen	Johnson	Floyd	Floyd
Griffen Griffen <t< td=""><td>ē</td><td>seph</td><td>Joseph</td><td>Joseph</td><td>Joseph</td><td>Joseph</td><td>Joseph</td><td>Joseph</td><td>Joseph</td><td>Joseph</td><td>Joseph</td><td>Joseph</td><td>Joseph</td><td>Joseph</td><td>Joseph</td><td>Joseph</td><td>Joseph</td></t<>	ē	seph	Joseph	Joseph	Joseph	Joseph	Joseph	Joseph	Joseph	Joseph	Joseph	Joseph	Joseph	Joseph	Joseph	Joseph	Joseph
ray Greenway Greenway Hodges Hodges Hodges Greenway Green	ъ	iffen	Griffen	Griffen	Griffen	Griffen	Griffen	Griffen	Griffen	Griffen	Griffen	Griffen	Griffen	Griffen	Griffen	Griffen	Griffen
y Binkley Binkley Binkley Binkley Binkley Binkley Binkley Barr Barr Barr Barr Barr Barr Barr Barr Barr Hodges Hodges Hodges rlyn Munnerlyn	ъ	enway.	Greenway	Greenway	Hodges	Hodges	Hodges	Greenway	Greenway	Greenway	Greenway	Greenway	Greenway	Greenway	Greenway	Greenway	Cole
Barr Barr Barr Barr Barr Barr Hodges Rhodes	Ъ	-inkley	Brinkley	1	Brinkley	:	Brinkley	Brinkley	Brinkley	Brinkley	Brinkley	1	1	Brinkley	:	:	Brinkley
riyn Munnerlyn Munne	ä	TIE	Barr	Barr	Barr	Barr	Barr	Barr	Barr	Barr	Barr	Barr	Barr	Hodges	Hodges	Hodges	Hodges
s Rhodes Nodes I Smith S	Σ	unnerlyn	Munnerlyn	Munnerlyn		Munnerlyn	Munnerlyn	Munnerlyn		Munnerlyn	Munnerlyn	Munnerlyn	Munnerlyn		Munnerlyn	Munnerlyn	Munnerlyn
Smith S n Blanton Sendejo S Robinson Robinson Robinson Robinson Robinson Robinson Robinson I	논	hodes	Rhodes	Rhodes	Rhodes	Rhodes	Rhodes	Rhodes	Rhodes	Rhodes	Rhodes	Rhodes	Rhodes	Rhodes	Rhodes	Rhodes	Rhodes
Blanton Sendejo 1 Robinson Robinson Robinson Robinson Robinson I	S	nith	Smith	Smith	Smith	Smith	Smith	Smith	Smith	Smith	Smith	Smith	Smith	Smith	Smith	Smith	Smith
n Robinson Robinson Robinson Robinson I	B	anton	Blanton	Blanton	Blanton	Blanton	Blanton	Blanton	Blanton	Blanton	Blanton	Blanton	Blanton	Blanton	Sendejo	Sendejo	Sendejo
			:	Robinson		Robinson	:	:	;	:	:	Robinson	Robinson	:	Robinson	Robinson	;

KICKOFF

EXECUTIVES

COACHES

STAFF

PLAYERS

ROOKIES

2014 SEASON

RECORDS

PLAYOFF RECORDS

HISTORY

EXTRA POINTS

2014 GAME-BY-GAME STARTERS

THE LAST TIME... (PLAYOFF PERFORMANCES IN ITALICS)

ROOKIES

BY THE VIKINGS	CATEGORY	BY AN OPPONEN
558 yards, vs. Atlanta, 9/28/14	400 Yards Total Offense	512 yards, at Miami, 12/21/
475 yards, at New Orleans, 1/24/10		518 yards, at N.Y. Giants, 1/14/
558 yards, vs. Atlanta, 9/28/14	500 Yards Total Offense	512 yards, at Miami, 12/21/
Has never happened		518 yards, at N.Y. Giants, 1/14/
Teddy Bridgewater, 315 yards, at Detroit, 12/14/14	300 Yards Passing In A Game	Ryan Tannehill, 396 yards, at Miami, 12/21/
Brett Favre, 310 yards, at New Orleans, 1/24/10	By A Player	Donovan McNabb, 300 yards, vs. Philadelphia, 1/4/0
Brett Favre, 446 yards, vs. Arizona, 11/7/10	400 Yards Passing In A Game	Drew Brees, 412 yards, vs. New Orleans, 12/18/
Jeff George, 424 yards, at St. Louis, 1/16/00	By A Player	Has never happen
Brett Favre, vs. New York Giants, 1/3/10	4 TD Passes In A Game	Ryan Tannehill, at Miami, 12/21/
Brett Favre, vs Dallas, 1/17/10	By A Player	Kerry Collins (5), at N.Y. Giants, 1/14/
Jerick McKinnon, 103 yards, at Buffalo, 10/19/14	100 Yards Rushing In A Game	Eddie Lacy, 125 yards, vs. Green Bay, 11/23/
Adrian Peterson, 122 yards, at New Orleans, 1/24/10	By A Player	Terry Kirby, 120 yards, at San Francisco, 1/3/
Adrian Peterson, 211 yards, vs. Chicago 12/1/13	200 Yards Rushing In A Game	Walter Payton, 275 yards, at Chicago, 11/20/
Has never happened	By A Player	Has never happen
Matt Asiata, vs. Washington, 11/2/14	3 TDs Rushing In A Game	Steven Jackson, vs. St. Louis, 12/31/
Adrian Peterson, at New Orleans, 1/24/10	By A Player	Has never happen
Charles Johnson, 103 yards	100 Yards Receiving In A Game	Charles Clay, 114 yards, at Miami, 12/21/
Jarius Wright, 123 yards, vs. New York Jets, 12/7/14	By A Player	Ike Hilliard, 155 yards, at N.Y. Giants, 1/14/
Bernard Berrian, 102 yards, at New Orleans, 1/24/10		
Sidney Rice, 201 yards, vs. Baltimore, 10/18/09	200 Yards Receiving In A Game	Alshon Jeffrey, 249 yards, vs. Chicago, 12/1/
Anthony Carter, 227 yards, at S.F., 1/9/88	By A Player	Has never happen
Marcus Robinson (15, 15, 2), vs. Cleveland, 11/27/05	3 TD Catches In A Game	Jordan Cameron (19, 11, 7), vs. Cleveland, 9/22/
Sidney Rice, (47, 16, 45), vs. Dallas, 1/17/10	By A Player	Has never happen
Matt Asiata, vs. Washington, 11/2/14 (3 rushing)	3 TD In A Game By A Player	Marshawn Lynch, at Seattle, 11/17/13 (2 rushing, 1 receivin
Adrian Peterson, at New Orleans, 1/24/10 (3 rushing)		Mario Bates, vs. Arizona, 1/10/99 (3 rushir
Ahmad Rashad, vs. San Francisco, 9/2/79 (4 receiving)	4 TD In A Game By A Player	Ryan Tannehill, at Miami, 12/21/14 (4 passir
Has never happened		Has never happen
Darren Sharper, at N.Y. Giants, 11/13/05	3 INTs In A Game By A Player	Deltha O'Neal, at Cincinnati, 9/18/
Has never happened		Has never happen
Marcus Sherels, 86 yards, at N.Y. Giants, 10/21/13	Punt Returned For A TD	Micah Hyde, 93 yards, vs. Green Bay, 10/27/
Anthony Carter, 84 yards, at New Orleans, 1/3/88		Golden Richards, 63 yards, at Dallas, 12/30/
Cordarrelle Patterson, 109 yards, vs. Green Bay, 10/27/13	Kickoff Returned For A TD	Jacoby Jones, 77 yards, at Baltimore, 12/8/
Has never happened		Tony Horne, 95 yards, at St. Louis, 1/16/
Gerald Hodges, 27 yards, vs. New York Jets, 12/7/14	INT Returned For A TD	Vincent Rey, 24 yards, at Cincinnati, 12/22/
Reggie Rutland, 27 yards, at San Francisco, 1/9/88		Asante Samuel, 44 yards, vs. Philadelphia, 1/4/
Anthony Barr, 27 yards, at Tampa Bay 10/26/14	Fumble Returned For A TD	Nick Hayden, Recovered in End Zone, at Dallas, 11/3,
Nate Wright, 20 yards, vs. St. Louis, 12/21/74		Kevin Miniefield, 48 yards, vs. Chicago, 1/1/
Adam Thielen and Jasper Brinkley, vs. Carolina 11/30/14	Punt Blocked	Terrence Fede, at Miami, 12/21
Scott Studwell, at L.A. Rams, 12/31/78		Spencer Tillman, at San Francisco, 1/6/
Adam Thielen, 30 yards and Everson Griffen 43 yards vs. Ca	rolina Punt Blocked For TD	Garrett Wolfe, 17 yds, at Chicago, 10/19/
(Blocked by Adam Thielen and Jasper Brinkley, respectively)		(Blocked by Craig Stel
Terry Brown, recovered in end zone,		Doug Rogers recovered blocked kick in end zor
vs. Pittsburgh 1/12/75 (Blocked by Matt Blair)		vs. Atlanta, 1/9/83 (Blocked by Paul Dav
Mike Merriweather, vs. L.A. Rams, 11/5/89	Punt Blocked For Safety	Kevin Miniefield, vs. Chicago, 10/28/
Has never happened		Has never happen
Willis McGahee Tackled in End Zone by Jared Allen, vs. Denver,	12/4/11 Safety Scored	Terrence Fede blocked punt out of end zone, at Miami, 12/21,
Ron Jaworski tackled in end zone by Doug Martin and Matt Blair, a	t Philadelphia, 1/3/81	Fran Tarkenton tackled in end zone, vs. Pittsburgh, 1/12/
Kevin Williams, at Chicago, 11/25/12	Field Goal Blocked	Jason Jones at Detroit, 12/14/
Matt Blair, at Philadelphia, 1/3/81		at Green Bay, 1/9/
Antoine Winfield, 59 yards, at New Orleans, 10/6/08	Blocked FG Returned For A TD	Chandler Jones, 58 yards, vs. New England, 9/14/
Bobby Bryant, 90 yards, vs. L.A. Rams, 12/26/76		Has never happen
Blair Walsh, at Dallas, 11/3/13	PAT Missed (1 pt.)	Jason Hanson (kick aborted), at Detroit, 12/19/
Chuck Nelson, at San Francisco, 1/1/89		Mike Cofer, at San Francisco, 1/6/
Everson Griffen, at New Orleans, 9/21/14	PAT Blocked	Remi Ayodele, at New Orleans, 9/9/
Carl Eller, at Dallas, 1/1/78		Has never happen
Minnesota 50, Jacksonville 10, 12/20/98	50 Points Scored In A Game	San Francisco 51, Minnesota 7, 12/8/
Has never happened		Has never happen
Minnesota 41, Atlanta 28, vs. Atlanta, 9/28/14	40 Points Scored In A Game	Green Bay 42, Minnesota 10, at Green Bay, 10/2/
Minnesota 41, Arizona 21, 1/10/99		N.Y. Giants 41, Minnesota 0, 1/14/
Minnesota 13, Detroit 0, 12/5/93	Shutout Scored	Green Bay 34, Minnesota 0, 11/11/
Has never happened		N.Y. Giants 41, Minnesota 0, 1/14/
Minnesota 30, New York Jets 24, 12/7/14	Overtime Victory	Detroit 26, Minnesota 23, 9/25,
		New Orleans 31, Minnesota 28, 1/24/
Has never happened		
Has never happened Matt Asiata rush, at Miami, 12/21/14	Two-Point Conversion	Nick Foles pass to Riley Cooper, vs. Philadelphia, 12/15,

2014 FINAL NFL STANDINGS

AMERICAN	FUL	Eas		CONFER	ENCE	
Team	w	L	т	Pct.	PF	PA
*-New England	12	4	0	.750	468	313
Buffalo	9	7	0	.563	343	289
Miami	8	8	0	.500	388	373
New York Jets	4	12	0	.250	283	401
		Nor	th			
Team	w	L	т	Pct.	PF	PA
z-Pittsburgh	11	5	0	.688	436	368
y-Cincinnati	10	5	1	.656	365	344
y-Baltimore	10	6	0	.625	409	302
Cleveland	7	9	0	.438	299	337
		Sou	th			
Team	W	L	т	Pct.	PF	PA
z-Indianapolis	11	5	0	.688	458	369
Houston	9	7	0	.563	372	307
Jacksonville	3	13	0	.188	249	412
Tennessee	2	14	0	.125	254	438
		We	st			
Team	w	L	т	Pct.	PF	PA
z-Denver	12	4	0	.750	467	352
Kansas City	9	7	0	.563	353	281
San Diego	9	7	0	.563	348	348
Oakland	3	12	0	.188	253	452

NATIONAL	FOO	TBA		CONFER	ENCE	
		Eas	t			
Team	w	L	т	Pct.	PF	PA
z-Dallas	12	4	0	.750	467	352
Philadelphia	10	6	0	.625	474	400
New York Giants	6	10	0	.375	380	400
Washington	4	12	0	.250	301	438
		Nor	th			
Team	w	L	т	Pct.	PF	PA
z-Green Bay	12	4	0	.750	486	348
v-Detroit	11	5	0	.688	321	282
, Minnesota	7	9	0	.438	325	343
Chicago	5	11	0	.313	319	442
		Sou	th			
Team	w	L	т	Pct.	PF	PA
z-Carolina	7	8	1	.469	339	374
New Orleans	7	9	0	.438	401	424
Atlanta	6	10	0	.375	381	417
Tampa Bay	2	14	0	.125	277	410
		We	st			
Team	w	L	т	Pct.	PF	PA
*-Seattle	12	4	0	.750	394	254
v-Arizona	11	5	0	.688	310	299
, San Francisco	8	8	0	.500	306	340
St. Louis	6	10	0	.375	324	354

x-Clinched Playoff

y-Clinched Wild Card

z-Clinched Division

*-Clinched Division and Homefield Advantage

2014 NFL POSTSEASON

home team in CAPS

AFC Wild Card Playoffs BALTIMORE 30, Pittsburgh 17 INDIANAPOLIS 26, Cincinnati 10

AFC Divisional Playoffs NEW ENGLAND 35, Baltimore 31 Indianapolis 24, DENVER 13

AFC Championship Game NEW ENGLAND 45, Indianapolis 7 NFC Wild Card Playoffs CAROLINA 27, Arizona 16 DALLAS 24, Detroit 20

NFC Divisional Playoffs SEATTLE 31, Carolina 17 GREEN BAY 26, Dallas 21

NFC Championship Game SEATTLE 28, Green Bay 22

Super Bowl XLIX at University of Phoenix Stadium, Glendale, Arizona New England 28, Seattle 24

Unconferenced Pro Bowl at University of Phoenix Stadium, Glendale, Arizona Team Irvin 32, Team Carter 28







KICKOFF

NFL TEAMS OF THE DECADES

All-Decade Teams chosen by the Pro Football Hall of Fame

1970s ALL-DECADE TEAM OFFENSE WR - Harold Carmichael WR - Drew Pearson WR - Lynn Swann WR - Paul Warfield TE - Dave Casper TE - Charlie Sanders T - Dan Dierdorf T - Art Shell T - Rayfield Wright T- RON YARY G - Joe DeLamielleure G - John Hannah G - Larry Little G - Gene Upshaw C - lim Langer C - Mike Webster OB - Terry Bradshaw OB - Ken Stabler OB - Roger Staubach RB - Earl Campbell RB - Franco Harris RB - Walter Payton RB - O.J. Simpson K - Garo Yepremian K - Jim Bakken DEFENSE **DE - CARL ELLER** DE - L.C. Greenwood DE - Harvey Martin DE - Jack Youngblood DT - loe Greene DT - Bob Lilly DT - Merlin Olsen **DT - ALAN PAGE** LB - Bobby Bell LB - Robert Brazile LB - Dick Butkus LB - lack Ham LB - Ted Hendricks LB - lack Lambert CB - Willie Brown CB - limmy lohnson CB - Roger Wehrli CB - Louis Wright

- S Dick Anderson
- S Cliff Harris
- S Ken Houston
- S Larry Wilson

SPECIALISTS

P - Ray Guy

by the Fior ootbuil flui
1980s ALL-DECADE TEAM
OFFENSE
WR - Jerry Rice
WR - Steve Largent
WR - James Lofton
WR - Art Monk
TE - Kellen Winslow
TE - Ozzie Newsome
T - Anthony Munoz
T - Jim Covert
T - GARY ZIMMERMAN
T - Joe Jacoby
G - John Hannah
G - Russ Grimm
G - Bill Fralic
G - Mike Munchak
C - Dwight Stephenson
C - Mike Webster
QB - Joe Montana
QB - Dan Fouts
RB - Walter Payton
RB - Eric Dickerson
RB - Roger Craig
RB - John Riggins
DEFENSE
DE - Reggie White
DE - Howie Long
DE - Lee Roy Selmon
DE - Bruce Smith
DT - Randy White
DT - Dan Hampton
DT - Dave Butz
DT - KEITH MILLARD
LB - Mike Singletary
LB - Lawrence Taylor
LB - Ted Hendricks
LB - Jack Lambert
LB - Andre Tippett
LB - John Anderson
LB - Carl Banks
CB - Mike Haynes
CB - Mel Blount
CB - Frank Minnifield
CB - Lester Hayes
S - Ronnie Lott
S - Kenny Easley
S - Deron Cherry
S - JOEY BROWNER
S - Nolan Cromwell
SPECIALISTS
P - Sean Landeta
P - Reggie Rohy

- P Reggie Roby
- K Morten Andersen
- K Gary Anderson
- K Eddie Murrav
- PR Billy Johnson PR - John Taylor
- KR Mike Nelms
- KR Rick Upchurch
- TE Shannon Sharpe TE - Ben Coates T - William Roaf T - GARY ZIMMERMAN T - Tony Boselli T - Richmond Webb G - Bruce Matthews **G - RANDALL McDANIEL** G - Larry Allen G - Steve Wisniewski C - Dermontti Dawson C - Mark Stepnoski OB - John Elway QB - Brett Favre RB - Barry Sanders RB - Emmitt Smith RB - Terrell Davis RB - Thurman Thomas DEFENSE DE - Bruce Smith DE - Reggie White DE - CHRIS DOLEMAN DE - Neil Smith DT - Cortez Kennedv **DT - IOHN RANDLE** DT - Warren Sapp DT - Brvant Young LB - Kevin Greene LB - Junior Seau LB - Derrick Thomas LB - Cornelius Bennett LB - Hardy Nickerson LB - Levon Kirkland CB - Deion Sanders CB - Rod Woodson CB - Darrell Green CB - Aeneas Williams S - Steve Atwater S - LeRoy Butler S - Carnell Lake S - Ronnie Lott SPECIALISTS P - Darren Bennett P - Sean Landeta K - Morten Andersen **K - GARY ANDERSON** PR - Deion Sanders PR - Mel Grav KR - Michael Bates

1990s ALL-DECADE TEAM

WR - CRIS CARTER

WR - Jerry Rice

WR - Tim Brown

WR - Michael Irvin

OFFENSE

- KR Mel Grav

WR - Torry Holt WR - Terrell Owens TE - Tony Gonzalez TE - Antonio Gates T - Walter Iones T - Ionathan Ogden T - Orlando Pace T - Willie Roaf G - Alan Faneca **G - STEVE HUTCHINSON** G - Larry Allen G - Will Shields C - Kevin Mawae C - Olin Kreutz OB - Tom Brady QB - Peyton Manning RB - LaDainian Tomlinson RB - Edgerrin James RB - Shaun Alexander RB - Jamal Lewis FB - Lorenzo Neal DEFENSE DE - Dwight Freeney DE - Michael Strahan DE - Julius Peppers DE - Jason Taylor DT - Warren Sapp DT - Richard Sevmour DT - La'Roi Glover DT - KEVIN WILLIAMS LB - Derrick Brooks LB - Rav Lewis LB - Brian Urlacher LB - loev Porter LB - Zach Thomas LB - DeMarcus Ware CB - Champ Bailey CB - Charles Woodson CB - Ronde Barber CB - Tv Law S - Ed Dood S - Brian Dawkins S - Troy Polamalu **S - DARREN SHARPER**

SPECIALISTS

- P Shane Lechler P - Brian Moorman K - Adam Vinatieri K - David Akers
- PR Dante Hall
- PR Devin Hester
- KR losh Cribbs
- KR Dante Hall

PLAYERS

PLAYOFF RECORDS

ISTORY

ATTENDANCE RECORDS

TOTAL ATTENDANCE

OACHES

ROOKIES

HISTORY

Year	Home	Average	Away	Pre-Season	Post-Season	Total
1961						595,841
1962	226,535 (7)			103,588 (5)		
1964	274,026 (7)			110,438 (5)		726,437
1967				224,182 (5)		
1968			359,484 (7)	155,591 (5)		
1969						1,142,061
1971			431,452 (7)			
1972						1,033,989
1973						1,184,112
1974				227,435 (5)		1,174,702
1975			443,906 (7)			1,092,626
1976			404,705 (7)			1,187,851
1978				178.682 (4)		1.074.474
1983	466.264 (8)	58,283		202,745 (4)		
1984	444 399 (8)	55 534		193 303 (4)		1 094 384
1985	453 701 (8)	56 713		223 951 (4)		1 072 637
1987	403 095 (8)	50 387		225 608 (4)	185 886	1 121 034
1990	452 064 (8)	56 508		200,033 (4)		1 158 683
2005	509 7/13 (8)	63 718		244 E47 (4)		1 320 012
2012				(4) 25/ 805 //)		1 /20 812
			24.141.720 (410)			
. Otd1	. 22,310,032 (412)		27,171,720 (410/	, 5 12, 554 (245)		01,2/3,00/

LARGEST CROWDS

HOME

 Regular Season

 83,518 vs. Pittsburgh, 9/29/13 (Game played in London at Wembley Stadium)

 64,482 vs. Green Bay, 11/2/03

 64,471 vs. Green Bay, 11/22/98

 Postseason

64,060 vs. Atlanta, 1/17/99 64,056 vs. Dallas, 1/9/00 **Preseason**

63,845 vs. Tennessee, 8/23/02 63,804 vs. Indianapolis, 8/24/01

AWAY

Regular Season 90,608 vs. Washington, 9/11/06 85,360 vs. Dallas, 11/3/13

Postseason 103,438 vs. Oakland (Super Bowl XI in Pasadena), 1/9/77 Preseason 84,236 vs. Atlanta (at Cleveland), 9/2/67

SMALLEST CROWDS

HOME

Regular Season 13,911 vs. Green Bay, 10/4/87 (Metrodome) 26,728 vs. LA Rams, 11/25/62 **Postseason** 44,626 vs. St. Louis, 12/21/74 57,353 vs. Washington, 1/2/93 (Metrodome) **Preseason**

27,982 vs. LA Rams, 9/10/61 34,367 vs. San Diego, 8/3/96 (Metrodome)

AWAY

 Regular Season

 12,929 vs. Dallas 9/24/61

 14,167 vs. Atlanta, 12/15/85

 Postseason

 22,961 vs. Dallas (at Miami), 1/5/69

 54,593 vs. Washington, 1/15/83

 Preseason

 4,954 vs. Dallas (at Sioux Falls), 8/5/61

VIKINGS ALL-TIME LEADERS

RUSHING

	Player	Yards	Att.	Avg.	Long	TD
1.	Peterson, Adrian (2007-14)	10,190	2,054	5.0	82t	86
2.	Smith, Robert (1993-00)	6,818	1,411	4.8	78t	32
З.	Foreman, Chuck (1973-79)	5,887	1,533	3.8	51	52
4.	Brown, Bill (1962-74)	5,757	1,627	3.5	48	52
5.	Brown, Ted (1979-86)	4,546	1,117	4.1	60	40
6.	Osborn, Dave (1965-75)	4,320	1,172	3.7	73	29
7.	Nelson, Darrin (1982-89, '91-92)	4,231	981	4.3	72	18
8.	Mason, Tommy (1961-66)	3,252	761	4.3	71	28
9.	Bennett, Michael (2001-05)	3,174	713	4.5	85t	12
10.	Taylor, Chester (2006-09)	2.797	655	4.3	95t	18

RECEIVING

Player	No.	Yards	Avg.	Long	TD
1. Carter, Cris (1990-01)	1,004	12,383	12.3	78t	110
2. Moss, Randy (1998-04, '10)	587	9,316	15.9	82t	92
3. Jordan, Steve (1982-94)	498	6,307	12.7	68t	29
4. Carter, Anthony (1985-93)	478	7,635	16.0	73t	52
5. Reed, Jake (1991-99, '01)	413	6,433	15.6	82t	33
6. Rashad, Ahmad (1976-82)	400	5,489	13.7	76t	34
7. White, Sammy (1976-86)	393	6,400	16.3	69t	50
8. Brown, Ted (1979-86)	339	2,850	8.4	67t	13
9. Foreman, Chuck (1973-79)		3,057	9.1	66t	23
10. Young. Rickey (1978-83)		2,255	7.6	48	14

Player Rus	hing	Receiving	Total
1. Carter, Cris (1990-01)	24	12,383	12,407
2. Peterson, Adrian (2007-14)10),190	1,715	11,905
3. Moss, Randy (1998-04, '10)	159	9,316	9,475
4. Foreman, Chuck (1973-79)	5,879	3,057	8,936
5. Brown, Bill (1962-74)	5,757	3,177	8,934

PASSER RATING (MINIMUM 1,500 ATTEMPTS)

Player Att	. Cmp.	Pct.	Yards	TD	Int	Lg	Rtg	
 Culpepper, Daunte 2,603 (1999-05) 	7 1,678	64.4	20,162	135	86	82t	91.5	
 Johnson, Brad	1,036	62.0	11,098	65	48	82t	82.5	

	(1352 50, 05 00)								
З.	Tarkenton, Fran 4,569	2,635	57.7	33,098	239	194	89t	80.1	
	(1961-66, 72-78)								

SCORING

Player TD	2 pt.	PAT	FG	Total
1. Cox, Fred (1963-77)	-	519	282	1,365
2. Carter, Cris (1990-01)110	5	-	-	670
3. Longwell, Ryan (2006-11)	-	228	135	633
4. Reveiz, Fuad (1990-95)	-	199	133	598
5. Moss, Randy (1998-04, '10)93	3	-	-	564
6. Peterson, Adrian (2007-14)91	1	-	-	548
7. Anderson, Gary (1998-02)	-	215	109	542
8. Brown, Bill (1962-74)76	-	-	-	456
9. Foreman, Chuck (1973-79)	-	-	-	450
10. Walsh, Blair (2012-14)	-	108	87	369

FIELD GOAL PCT. (MINIMUM 100 MADE)

Player Att.	Made	Pct.	Long
1. Longwell, Ryan (2006-11) 157	135	86.0	55
2. Anderson, Gary (1998-02)129	109	84.5	53
3. Reveiz, Fuad (1990-95)171	133	77.8	52

PUNTING A	/ERAGE	(MINIMU	JM 250)		
Diaver		No	Net Ava	long	BII/

			5		
1. Kluwe, Chris (2005-12)	623	37.2	70	1	
2. Newsome, Harry (1990-93)	. 308	35.1	84	2	
3. Berger, Mitch (1996-01)	. 386	35.0	75	2	

BOLD - Active in 2014 for Vikings

INTERCEPTIONS

Player	No.	Yards	Avg.	Long	TD	
1. Krause, Paul (1968-79)	53	852	16.1	81	2	
2. Bryant, Bobby (1967-80)	51	749	14.7	46t	3	
3. Sharockman, Ed (1962-72)	40	804	20.1	47t	3	
4. Browner, Joey (1983-91)		465	12.6	45	3	
5. Wright, Nate (1971-80)		272	8.5	44	0	
6. Lee, Carl (1983-93)	29	350	12.1	58t	2	
7t. Turner, John (1979-83, 85, 87)	22	227	10.3	36	1	
Thomas, Orlando (1995-01)	22	225	10.2	45t	2	
9. Winfield, Antoine (2004-12)	21	227	10.8	56	2	
10t. McMillian, Audray (1989-93)	19	227	11.9	51t	3	
Kassulke, Karl (1963-72)	19	187	9.8	27	0	

SACKS

Player No.	Yards
1. Eller, Carl (1964-78)	1,015
2. Marshall, Jim (1961-79) 127.0	1,026
3. Randle, John (1990-00)114.0	722
4. Page, Alan (1967-78)108.0	797
5. Doleman, Chris (1985-93, 99)	729

TACKLES (SPECIAL TEAMS AND DEFENSE)

	Player	Solo	Asst.	Total	
1.	Studwell, Scott (1977-90)	1,308	673	1,981	
2.	Blair, Matt (1974-85)	.986	466	1,452	
З.	Siemon, Jeff (1972-82) 1	,008	374	1,382	
4.	Chad Greenway (2007-14)	. 806	413	1,219	
5.	Page, Alan (1967-78)	.868	252	1.120	

PUNT RETURNS (MINIMUM 50 RETURNS)

Player No.	Yards	Avg.	Long	TD	
1. Sherels, Marcus (2010-14)114	1,196	10.5	86t	2	
2. Moore, Mewelde (2004-07) 74	768	10.4	71t	2	
3. Palmer, David (1994-00) 162	1,610	9.9	74t	2	
4. Butler, Bill (1962-64)55	545	9.9	60t	1	
5. Lewis, Leo (1981-91)	1.812	9.3	78t	1	

KICKOFF RETURNS (MINIMUM 50 RETURNS)

Player	No.	Yards	Avg.	Long	TD
1. Patterson, Cordarrelle (2013-14)	77	2,264	29.4	109t	2
2. Harvin, Percy (2009-12)	114	3,183	27.9	105t	5
3. West, Charlie (1968-73)	78	1,991	25.5	82	0
4. Rhymes, Buster (1985-87)	62	1,558	25.1	88	0
5. Jones, Clinton (1967-72)	89	2,209	24.8	96t	1

COMBINED YARDAGE

~~		(DA)						
					Int.	Punt	Kick	Fum.
	Player	Total	Rush	Rec.	Ret.	Ret.	Ret.	Ret.
1.	Carter, Cris (1990-01)	12,410	24	12,383	-	-	-	3
2.	Peterson, Adrian (2007-14)	12,333	10,190	1,715	-	-	428	-
3.	Nelson, Darrin (1982-89, 91-92)	10,365	4,231	2,202	-	313	3,619	-
4.	Moss, Randy (1998-04, '10)	9,670	159	9,316	-	162	33	-
5.	Brown, Bill (1962-74)	9,237	5,757	3,177	-	0	303	-

HISTORY PLAYOFF RECORDS

KICKOFF

EXECUTIVES

COACHES

STAFF

VIKINGS SINGLE SEASON LEADERS

RUSHING

Player	Yards	Att.	Avg.	Long	TD
1. Peterson, Adrian (2012)	2,097	348	6.0	82t	12
2. Peterson, Adrian (2008)	1,760	363	4.8	67t	10
3. Smith, Robert (2000)	1,521	295	5.1	72t	7
4. Peterson, Adrian (2009)	1,383	314	4.4	64t	18
5. Peterson, Adrian (2007)	1,341	238	5.6	73t	12
6. Peterson, Adrian (2010)	1,298	283	4.6	80t	12
7. Bennett, Michael (2002)	1,296	255	5.0	85t	5
8t. Peterson, Adrian (2013)	1,266	279	4.5	78t	10
8t. Smith, Robert (1997)	1,266	232	5.4	78t	6
10. Taylor, Chester (2006)	1,216	303	4.0	95t	6

RECEIVING

	Player	No.	Yards	Avg.	Long	TD
1.	Moss, Randy (2003)	111	1,632	14.7	72	17
2.	Moss, Randy (2000)	77	1,437	18.7	78t	15
З.	Moss, Randy (1999)	80	1,413	17.7	67t	11
4.	Carter, Cris (1995)	122	1,371	11.2	60t	11
5.	Moss, Randy (2002)	106	1,347	12.7	60	7
6.	Reed, Jake (1996)	72	1,320	18.3	82t	7
7.	Moss, Randy (1998)	69	1,313	19.0	61t	17
8.	Rice, Sidney (2009)	83	1,312	15.8	63	8
9.	Carter, Cris (2000)	96	1,274	13.3	53	9
10.	Carter, Cris (1994)	122	1,256	10.3	65t	7

RUSHING-RECEIVING YARDS

	Player	Rushing	Receiving	Total
1.	Peterson, Adrian (2012)	2,097	217	2,314
2.	Peterson, Adrian (2008)	1,760	125	1,885
З.	Smith, Robert (2000)	1,521	348	1,869
4.	Peterson, Adrian (2009)	1,383	438	1,819
5.	Foreman, Chuck (1975)	1,070	691	1,761

PASSER RATING

	Player	Att.	Cmp.	Pct.	Yards	TD	Int Lg Rt	g
1.	Culpepper, Daunte (2004)	. 548	379	69.2	4,717	39	11 82t 110.	9
2.	Favre, Brett (2009)	531	363	68.4	4,202	33	7 63 107.	2
З.	Cunningham, Randall (1998).	. 425	259	60.9	3,704	34	10 67t 106.	0

SCORING

Player TD	2 pt.	PAT	FG	Total
1. Anderson, Gary (1998)	-	59	35	164
2. Walsh, Blair (2012)	-	36	35	141
3t. Foreman, Chuck (1975)22	-	-	-	132
3t. Longwell, Ryan (2009) –	-	54	26	132

FIELD GOAL PCT. (MINIMUM 100 MADE)

	Player	Att.	Made	Pct.	Long
1.	Anderson, Gary (1998)	35	35	100.0	53
2.	Anderson, Gary (2000)	22	23	95.7	49
З.	Longwell, Ryan (2010)	18	17	94.4	48

PUNTING AVERAGE (MINIMUM 250)

Player	No.	Net Avg.	Long	Blk.	
1. Kluwe, Chris (2012)	72	39.7	59	0	
2. Locke, Jeff (2013)	75	39.2	65	0	
3. Kluwe, Chris (2010)	83	38.9	59	0	

BOLD - Active in 2014 for Vikings

INTERCEPTIONS

Player No.	Yards	Avg.	Long	TD
1. Krause, Paul (1975) 10	201	20.1	81	0
2t. Russell, Brian (2003)9	185	20.6	50	0
2t. Sharper, Darren (2005)9	276	30.7	92t	2
2t. Thomas, Orlando (1995)9	108	12.0	45t	1
5t. Bryant, Bobby (1969)8	97	12.1	56	0
5t. Chavous, Corey (2003)8	143	17.9	39	1
5t. Holt, Issiac (1986)8	54	6.8	27	0
5t. Lee, Carl (1988)8	118	14.8	58t	2
5t. McMillian, Audray (1992)8	157	19.6	51t	2
10t. Browner, Joey (1990)7	103	14.7	31	1
10t. Bryant, Bobby (1978)7	69	9.9	23	0
10t. Bryant, Bobby (1973)7	105	15.0	46t	1
10t. Hitchcock, Jimmy (1998)7	242	34.6	79t	3
10t. Krause, Paul (1968)7	82	11.7	29	0
10t. Sharockman, Ed (1970)7	132	18.9	43	1
10t. West, Charlie (1971)7	236	33.7	89	0
10t. Wright, Nate (1976)7	47	6.7	21	0

SACKS

Player	No.	Yards
1. Allen, Jared (2011)	22.0	150
2. Doleman, Chris (1989)	21.0	196
3t. Millard, Keith (1989)	18.0	108
3t. Page, Alan (1976)	18.0	126
5. Randle, John (1997)	15.5	108

TACKLES (DEFENSE ONLY)

Player	Solo	Asst.	Total
1. Studwell, Scott (1981)	156	74	230
2. Siemon, Jeff (1978)	170	59	229
3. Blair, Matt (1981)	146	74	220
4. Studwell, Scott (1983)	132	83	215
5. Studwell, Scott (1984)	142	71	213

PUNT RETURNS (MINIMUM 20 RETURNS/16 GAMES)

Player N	0.	Yards	Avg.	Long	TD
1. Sherels, Marcus (2013)	22	335	15.2	86t	1
2. Palmer, David (1995)	26	342	13.2	74t	1
3. Palmer, David (1997)	34	444	13.1	57	0
4. Lewis, Leo (1987)	22	275	12.5	78t	1
5. Moore, Mewelde (2005)	21	245	11.7	71t	1

KICKOFF RETURNS (MINIMUM 20 RETURNS/16 GAMES)

	Player	No.	Yards	Avg.	Long	TD
1.	Patterson, Cordarrelle (2013)	43	1,393	32.4	109t	2
2.	Allison, Aundrae (2007)	20	574	28.7	104t	1
З.	Harvin, Percy (2009)	42	1,156	27.5	101t	2
4.	West, Charlie (1968)	22	576	26.2	82	0
5.	Rentzel, Lance (1965)	23	602	26.2	101t	1

Int Dunt Kick Euro

COMBINED YARDAGE

				int.	Punt	KICK	Fum.	
	Player Tota	l Rush	Rec.	Ret.	Ret.	Ret.	Ret.	
1.	Peterson, Adrian 2,314 (2012)	4 2,097	217	-	-	-	-	
2.	Harvin, Percy2,08 (2009)	1 135	790	-	-	1,156	-	
3.	Walker, Herschel 2,05 (1990)	1 770	315	-	-	966	-	
4.	Peterson, Adrian 2,02 (2007)	1 1,341	261	-	0	412	-	
5.	Patterson, Cordarrelle2,02 (2012)	0 158	469	-	0	1,393	-	

ROOKIES

PLAYOFF RECORDS

HISTORY

VIKINGS SINGLE GAME LEADERS

RUSHING YARDS

	Player, Game	Yards	Att.	Avg.	Long	TD
1.	Peterson, Adrian, 11/4/07, vs. S.	D 296	30	9.8	64t	3
2.	Peterson, Adrian, 10/14/07, at Cl	ni 224	20	11.2	73t	3
з.	Peterson, Adrian, 12/16/12, at St	l212	24	8.8	82t	1
4.	Peterson, Adrian, 12/1/13, vs. Ch	i 211	35	6.0	23	0
5.	Peterson, Adrian, 12/2/12, at G.B	210	21	10.0	82t	1
6.	Foreman, Chuck, 10/24/76, at Phi	200	28	7.14	46	2
7.	Peterson, Adrian, 12/30/12, vs. 0	.B199	34	5.8	28	1
8.	Peterson, Adrian, 11/9/08, vs. G.	B192	30	6.4	29t	1
9.	Peterson, Adrian, 11/4/12, at Sea	182	17	10.7	74	2
10.	Peterson, Adrian, 9/13/09, at Cle	180	25	7.2	64t	3

RECEIVING YARDS

Player, Game	No.	Yards	Avg.	Long	TD
1. White, Sammy, 11/7/76, vs. Det	7	210	30.0		2
2. Moss, Randy, 11/14/99, at Chi	12	204	17.0	44	0
3. Flately, Paul, 10/24/65, at SF	7	202	28.9		2
4. Rice, Sidney, 11/15/09, vs. Det	7	201	28.7	56	0
5. Moss, Randy, 10/5/98, at G.B	5	190	38.0	52t	2
6. Carter, Anthony, 11/6/88, vs. Det	8	188	23.5		0
7. Carter, Anthony, 11/26/87, at Dal	8	184	23.0		2
8. Jordan, Steve, 11/2/86, at Was	6	179	29.8		1
9. White, Sammy, 11/28/82, vs. Chi	10	177	17.7		3
10. Rice, Sidney, 10/18/09, at Bal	6	176	29.3	63	0

RUSHING-RECEIVING YARDS

Player, Game Rushing	Receiving	Total
1. Peterson, Adrian, 11/4/07, vs. S.D	19	315
2. Foreman, Chuck, 10/24/76, at Phi200	65	265
3. Nelson, Darrin, 11/13/83, vs. G.B 119	137	256
4. Peterson, Adrian, 10/14/07, at Chi224	9	233
5. Brown, Bill, 12/13/64, at Chi98	128	226

PASSER RATING (MINIMUM 20 ATTEMPTS)

Player, Game	Att.	Cmp.	Pct.	Yards	TD	Int	Lg	Rtg
 Frerotte, Gus 9/28/03, vs. SF 	21	16	76.2	267	4	0	59t	157.2
 Tarkenton, Fran 10/13/74, vs. Hou. 	24	18	75.0	274	3	0	80t	151.7
 Culpepper, Daunte 12/24/04, vs. G.B. 	23	16	69.6	285	3	0	68t	151.3
4. Culpepper, Daunte 11/19/00, vs. Car.	29	22	75.9	357	3	0	53t	151.1
 Moon, Warren 11/19/95, vs. N.O. 	32	25	78.1	338	4	0	50	150.3

SCORING

Player, Game TD	2 pt.	PAT	FG	Total
1. Foreman, Chuck, 12/20/75, at Buf4	-	-	-	24
2. Rashad, Ahmad, 9/2/79, vs. SF4	-	-	-	24
3. Karlis, Rich, 11/5/89, vs. LA Rams	-	-	7	21
4t. Moss, Randy, 11/26/98, at Dal	1	-	-	20
4t. Anderson, Gary, 12/13/98, at Bal	-	2	6	20
4t. Asiata, Matt, 11/2/14, vs. Was	1	-	-	20

FIELD GOALS MADE

Player, Game	Att.	Made	Pct.	Long
1. Karlis, Rich, 11/5/89, vs. LA Rams	7	7	100.0	40
2. Anderson, Gary, 12/13/98, at Bal	6	6	100.0	46

3t. 6 tied w/5 made FGs

PUNTING AVERAGE (MINIMUM 4 PUNTS)

Player, Game	No.	Net Avg.	Long	In20	
1. Berger, Mitch, 11/15/98, vs. Cin	4	48.3	66	2	
2. Kluwe, Chris, 10/9/11, vs. Ari	4	47.5	51	2	
3t. Kluwe, Chris, 11/7/10, vs. Ari	4	46.0	56	4	
3t. Locke, Jeff, 9/21/14, at N.O	4	46.0	57	3	
5. Bennett, Darren, 12/12/04, vs. Se	ea4	45.5	51	3	

BOLD - Active in 2014 for Vikings

INTERCEPTIONS

Player, Game	No.	Yards	Avg.	Long	TD	
1t. Winston, Roy, 10/25/64, at SF	3	24	8.0		0	
1t. Mackbee, Earsell, 10/26/69, vs. Det.	3	22	7.3		0	
1t. Bryant, Bobby, 11/9/69, vs. Cle	3	62	20.7		0	
1t. Sharockman, Ed, 12/13/70, at BPA	3	28	9.3		0	
1t. Bryant, Bobby, 12/8/73, at G.B	3	86	28.7		1	
1t. Turner, John, 10/12/80, vs. Chi	3	3	3.0		0	
1t. Teal, Willie, 11/28/82, vs. Chi	3	13	4.3		0	
1t. Scott, Todd, 9/27/92, at Cin	3	15	5.0	11	0	
1t. McMillian, Audray, 11/22/92, vs. Cle.	3	73	24.3	35	0	
1t. Glenn, Vencie, 12/27/92, vs. G.B	3	55	18.3	39	0	
1t. Del Rio, Jack, 12/5/93, at Det	3	3	1.0	3	0	
1t. Williams, Brian, 11/23/03, vs. Det	3	71	23.7	42t	1	
1t. Sharper, Darren, 11/13/05, at NYG	3	123	41.0	92t	1	

SACKS

	Player, Game	No.	Yards
1.	Holloway, Randy, 9/16/84, vs. Atl	5.0	37
2.	Allen, Jared, 10/5/09, vs. G.B.	4.5	19.5
3t.	Doleman, Chris, 12/25/89, vs. Cin	4.0	33.5
Зt.	Martin, Doug, 10/23/83, at G.B	4.0	32
3t.	Millard, Keith, 9/25/88, vs. Phi	4.0	21
3t.	Williams, Kevin, 10/12/08, vs. Det	4.0	28
8t.	Allen, Jared, 1/1/12, vs. Chi	3.5	19.5
8t.	Randle, John, 9/22/96, vs. G.B.	3.5	21.5
8t.	Robison, Brian, 10/21/12, vs. Ari	3.5	18

TACKLES (DEFENSE ONLY)

Player, Game	Solo	Asst.	Total
1. Studwell, Scott, 11/17/85, at Det	16	8	24
2. Greenway, Chad, 11/20/11, vs. Oak	12	10	22
3t. Studwell, Scott, 9/24/89, at Pit	11	10	21
3t. McDaniel, Ed, 9/4/94, at G.B.	15	6	21
5t. Studwell, Scott, 10/2/83, vs. Dal	10	10	20
5t. Studwell, Scott, 12/8/84, at SF	16	4	20
5t. Blair, Matt, 11/13/83, vs. G.B.	9	11	20
5t. Browner, Joey, 10/27/85, at Chi	15	5	20
9. Del Rio, Jack, 12/1/94, vs. Chi	11	8	19
10t. Many tied w/ 18 total tackles			

PUNT RETURNS (MINIMUM 50 RETURNS)

Player, Game No.	Yards	Avg.	Long	TD
1. Sherels, Marcus (2010-14)114	1,196	10.5	86t	2
2. Moore, Mewelde (2004-07) 74	768	10.4	71t	2
3. Palmer, David (1994-00) 162	1,610	9.9	74t	2
4. Butler, Bill (1962-64)55	545	9.9	60t	1
5. Lewis, Leo (1981-91)194	1,812	9.3	78t	1

KICKOFF RETURNS (MINIMUM 50 RETURNS)

Player, Game	No.	Yards	Avg.	Long	TD	
1. Patterson, Cordarrelle (2013-14)	77	2,264	29.4	109t	2	
2. Harvin, Percy (2009-12)	114	3,183	27.9	105t	5	
3. West, Charlie (1968-73)	78	1,991	25.5	82	0	
4. Rhymes, Buster (1985-87)	62	1,558	25.1	88	0	
5. Jones. Clinton (1967-72)	89	2.209	24.8	96t	1	

COMBINED YARDAGE

			Int.	Punt	Kick	Fum.
Player, Game Total	Rush	Rec.	Ret.	Ret.	Ret.	Ret.
1. Carter, Cris 12,410 (1990-01)	24	12,383	-	-	-	3
 Peterson, Adrian 12,333 (2007-14) 	10,190	1,715	-	-	428	-
 Nelson, Darrin10,365 (1982-89, 91-92) 	4,231	2,202	-	313	3,619	-
 Moss, Randy	159	9,316	-	162	33	-
 Brown, Bill9,237 (1962-74) 	5,757	3,177	-	0	303	-

KICKOFF

ROOKIES

PLAYOFF RECORDS

STAFF

EXTRA POINTS


RUS	SHING							PA	SSING
Year	Player	Att.	Yards	Avg.	Lg.	TD‡	#NFL/NFC	Year	Player
1961	McElhenny, Hugh	120	570	4.8	41	3	15	1961	*Tarkento
1962	Mason, Tommy	167	740	4.4	71	2	10	1962	Tarkentor
1963	Mason, Tommy	166	763	4.6	70t	7	5	1963	Tarkentor
1964	Brown, Bill	226	866	3.8	48	7	4	1964	Tarkentor
1965	Brown, Bill	160	699	4.5	40	6	6	1965	Tarkentor
1966	Brown, Bill	251	829	3.3	33t	6	4	1966	Tarkentor
1967	Osborn, Dave	215	972	4.5	73t	2	2	1967	*Kapp, J.
1968	Brown, Bill	222	805	3.6	32	11	8	1968	Kapp, J.
1969	Osborn, Dave	186	643	3.5	58t	7	10	1969	Kapp, J.
1970	Osborn, Dave	207	681	3.2	16	5	13T/8	1970	
1971	Jones, Clinton	180	675	3.7	73t	4	20/10	1971	Cuozzo, C
1972	Reed, Oscar	151	639	4.2	43	2	26/12	1972	Tarkentor
1973	*Foreman, Chuck	182	801	4.4	50t	4	18/9	1973	Tarkentor
1974	Foreman, Chuck	199	777	3.9	32	9	11/4	1974	Tarkento
1975	Foreman, Chuck	280	1,070	3.8	31t	13	5/2	1975	Tarkento
1976	Foreman, Chuck	278	1,155	4.1	46	13	6/4	1976	Tarkento
1977	Foreman, Chuck	270	1,112	4.1	51	6	6/3	1977	Tarkento
1978	Foreman, Chuck	237	749	3.2	21	5	22/8	1978	Tarkento
1979	Young, Rickey	188	708	3.8 4.2	23t	3	22T/10T	1979	Kramer, 1
1980	Brown, Ted	219	912		55t	8	10/7	1980	,
1981 1982	Brown, Ted Brown, Ted	274 120	1,063 515	3.9 4.3	34 30	6 1	15/9 19T/9T	1981 1982	Kramer, 1 Kramer, 1
1982	Nelson, Darrin	120	642	4.3	56t	1	31/16	1982	
1984	*Anderson, Alfred	201	773	3.8	23	2	20/12	1983	Dils, S. Kramer, T
1985	Nelson, Darrin	200	893	4.5	37	5	19/11	1985	Kramer, T
1986	Nelson, Darrin	191	793	4.2	42	4	16/10	1986	Kramer, T
1987	Nelson, Darrin	131	642	4.9	72	2	16/8	1987	Wilson, V
1988	Nelson, Darrin	112	380	3.4	27	1	53/23		Wilson, V
1989	Walker, Herschel	169	669	4.0	47	5	20/10	1989	
1990	Walker, Herschel	184	770	4.2	58t	5	19/9	1990	
1991	Walker, Herschel	198	825	4.2	71t	10	11/5	1991	Gannon, I
1992	Allen, Terry	266	1,201	4.5	51	13	6/3	1992	Gannon, I
1993	Graham, Scottie	118	488	4.1	31	3	34/16	1993	McMahor
1994	Allen, Terry	255	1,031	4.0	45	8	8/4	1994	Moon, W
1995	Smith, Robert	139	632	4.5	58t	5	30/15	1995	Moon, W
1996	Smith, Robert	162	692	4.3	57	3	24/10	1996	Johnson,
1997	Smith, Robert	232	1,266	5.5	78t	6	7/3	1997	Johnson,
1998	Smith, Robert	249	1,187	4.8	74t	6	11/5	1998	Cunningh
1999	Smith, Robert	221	1,015	4.6	70t	2	14/7	1999	George, J.
2000	Smith, Robert	295	1,521	5.2	72t	7	2/1	2000	Culpeppe
2001	*Bennett, Michael	172	682	4.0	31t	2	27/13	2001	Culpeppe
2002	Bennett, Michael	255	1,296	5.1	85t	5	11/3	2002	Culpeppe
2003	Williams, Moe	174	745	4.3	61	5	27/14		Culpeppe
2004	Smith, Onterrio	124	544	4.4	38	2	36/18	2004	Culpeppe
2005	Moore, Mewelde	155	662	4.3	33	1	29/11		Johnson,
2006	Taylor, Chester	303	1,216	4.0	95t	6	9/5		Johnson,
2007	*Peterson, Adrian	238	1,341	5.6	73t	12	2/1		Jackson, 1
2008	Peterson, Adrian	363	1,760	4.8	67t	10	1/1		Frerotte,
2009	Peterson, Adrian	314	1,383	4.4	64t	18	5/2		Favre, B.
2010	Peterson, Adrian	283	1,298	4.6	80t	12	6/2		Favre, B.
2011	Peterson, Adrian	208	970	4.7	54	12	18/8	2011	*Ponder,
2012	Peterson, Adrian	348	2,097	6.0	82t	12	1/1	2012	
2013	Peterson, Adrian	279	1,266	4.5	78t	10	5/4	2013	Cassel, M
2014	Asiata, Matt	164	570	3.5	19	9	32/18	2014	*Bridgewa
*rook	ie								

Year	Player		Cmp.	Pct.	Yds.	TD	Int.		NFL/NF
1961	*Tarkenton, F.		157	56.1	1,997	18	17	74.7	
1962	Tarkenton, F.	329	163	49.5	2,595	22	25	66.9	1
1963	Tarkenton, F.	297	170	57.2	2,311	15	15	78.0	
1964	Tarkenton, F.	306	171	55.9	2,506	22	11	91.8	
1965	Tarkenton, F.	329	171	52.0	2,609	19	11	83.8	
1966	Tarkenton, F.	358	192	53.6	2,561	17	16	73.8	
1967	*Карр, Ј.	214	102	47.7	1,386	8	17	48.2	1
1968	Kapp, J.	248	129	52.1	1,695	10	17	58.8	1
1969	Kapp, J.	237	120	50.6	1,726	19	13	78.5	1
970	Cuozzo, G.	257	128	49.8	1,720	7	10	64.3	20/1
971	Cuozzo, G.	168	75	44.6	842	6	8	52.2	25T/1
972	Tarkenton, F.	378	215	56.9	2,651	18	13	80.2	3/
973	Tarkenton, F.	274	169	61.7	2,113	15	7	93.2	2
974	Tarkenton, F.	351	199	56.7	2,598	17	12	82.1	7/
975	Tarkenton, F.	425	273	64.2	2,994	25	13	91.8	2
976	Tarkenton, F.	412	255	61.8	2,961	17	8	89.3	6
977	Tarkenton, F.	258	155	60.1	1,734	9	14	69.2	9
978	Tarkenton, F.	572	345	60.3	3,468	25	32	68.9	12
979	Kramer, T.	566	315	55.7	3,397	23	24	69.3	17T/6
980	Kramer, T.	522	299	57.3	3,582	19	23	72.2	19
981	Kramer, T.	593	322	54.3	3,912	26	24	72.6	18/
982	Kramer, T.	308	176	57.1	2,037	15	12	77.3	13T/
983	Dils, S.	444	239	53.8	2,840	11	16	66.8	22/
984	Kramer, T.	236	124	52.5	1,678	9	10	70.6	23/
985	Kramer, T.	506	277	54.7	3,522	19	26	67.8	21/
986	Kramer, T.	372	208	55.9	3,000	24	10	92.6	1
987	Wilson, W.	264	140	53.0	2.106	14	13	76.7	16/
988	Wilson, W.	332	204	61.4	2,746	15	9	91.5	3
989	Wilson, W.	342	184	53.8	2,746	9	12	71.1	21/
1990	Gannon, R.	349	182	52.1	2,467	16	12	68.9	23T/
1991	Gannon, R.	354	211	59.6	2,276	12	6	81.5	2517
1992	Gannon, R.	279	159	57.0	1,905	12	13	72.9	18/
1993	McMahon, J.	331	200	60.4	1,968	9	8	76.3	16,
1993			371	61.7		18	8 19	76.3	
1994	Moon, W.	601			4,264	33		/9.9 91.5	13, 7,
	Moon, W.	606	377	62.2	4,228		14		
996	Johnson, B.	311	195	62.7	2,258	17	10	89.4	3,
997	Johnson, B.	452	275	60.8	3,036	20	12	84.5	9/
998	Cunningham, R		259	60.9	3,704	34	10	106.0	1
999	George, J.	329	191	58.1	2,816	23	12	94.2	3,
	Culpepper, D.	474	297	62.7	3,937	33	16	98.0	4,
2001	Culpepper, D.	366	235	64.2	2,612	14	13	83.3	11,
2002	··· F · F F · /	549	333	60.7	3,853	18	23	75.3	26/
	Culpepper, D.	454	295	65.0	3,479	25	11	96.4	3
	Culpepper, D.	548	379	69.2	4,717	39	11	110.9	2
	Johnson, B.	294	184	62.6	1,885	12	4	88.9	11,
	Johnson, B.	439	270	61.5	2,750	9	15	72.0	27/
	Jackson, T.	294	171	58.2	1,911	9	12	70.8	28/
	Frerotte, G.	301	178	59.1	2,157	12	15	73.7	28/
	Favre, B.	531	363	68.4	4,202	33	7	107.2	2,
2010	Favre, B.	358	217	60.6	2,509	11	19	69.9	29/
2011	*Ponder, C.	291	158	54.3	1,853	13	13	70.1	31/
2012	Ponder, C.	483	300	62.1	2,935	18	12	81.2	21/
2013	Cassel, M.	254	153	60.2	1,807	11	9	81.6	25/1
2014	*Bridgewater, T	402	259	64.4	2,919	14	12	85.2	22/

*rookie #rushing yards/QB rating ranks



Dave Osborn was the Vikings leading rusher on the 1969 NFL Championship team and played on 3 Vikings Super Bowl teams. Osborn led the Vikings in rushing for 3 seasons and earned 1 Pro Bowl berth.



Daunte Culpepper set a franchise record with a 110.9 passer rating in 2004. Culpepper threw a club best 39 TDs and finished runner-up in the NFL MVP voting in 2004.

REC	EIVING								ITING					
Year	Plaver	No.	Yds.	Avg.	Long	тп	#NFL/NFC	Year	Plaver	No.	Avg.	Long	Bickd	#NFL/NFC
1961	Reichow, Jerry	50	859	17.2	51t	11	12T	1961	*Mercer, Mike	63	39.0	59	2	12
1962	Reichow, Jerry	39	561	14.4	41	3	22T	1962	Mercer, Mike	19	43.5	77	0	12
1963	Flatley, Paul	51	867	17.0	62	4	10T	1963	Cox, Fred	70	38.7	57	Ō	15
1964	Brown, Bill	48	703	14.6	64	9	11	1964	Walden, Bobby	72	46.4	73	0	1
1965	Flatley, Paul	40 50	896	14.0	58	7	10T	1965	Walden, Bobby	51	42.1	61	Ö	. 8
1965		50	777	17.9	58 41	3	10 T 12T	1966	Walden, Bobby	60	41.1	70	Ö	9
	Flatley, Paul					3 1	121 30T	1967	Walden, Bobby	75	41.6	76	Ö	6
1967	Osborn, Dave	34	272	8.0	29		301	1968	Hill, King	35	41.0	53	0	DNQ
1968	Washington, Gene	46	756	16.3	61	6		1969	Lee, Bob	67	40.0	56	0	10
1969	Washington, Gene	39	821	21.1	83t	9	29	1970	McNeill, Tom	61	38.0	64	0	25/12
1970	Washington, Gene	44	702	15.9	49t	4	16T/11T	1971	Lee. Bob	89	39.6	58	0	20/10
1971	Grim, Bob	45	691	15.3	55t	7	13T/7	1971	Eischeid. Mike	62	42.7	58	1	20/10 5T/2T
1972	Gilliam, John	47	1,035	22.0	66t	7	10T/5T	1972		66	42.7	57	0	21/12
1973	Gilliam, John	42	907	21.6	54t	8	19T/8T		Eischeid, Mike	73		57	1	
1974	Foreman, Chuck	53	586	11.1	66t	6	8/6	1974	Eischeid, Mike		36.1			25/12
1975	Foreman, Chuck	73	691	9.5	33	9	1/1	1975	*Clabo, Neil	73	41.1	62	2	7/4
1976	Foreman, Chuck	55	567	10.3	41t	1	5/2	1976	Clabo, Neil	69	38.8	55	0	19/8
1977	Rashad, Ahmad	51	681	13.4	48t	2	5T/1	1977	Clabo, Neil	83	39.8	69	0	11/7
1978	Young, Rickey	88	705	8.0	48	5	1/1	1978	Coleman, Greg	51	39.0	59	1	14/7
1979	Rashad, Ahmad	80	1,156	14.5	52t	9	2/1	1979	Coleman, Greg	90	39.5	70	1	20/10
1980	Rashad, Ahmad	69	1,095	15.9	76t	5	5/4	1980	Coleman, Greg	81	38.8	67	0	24/13
1981	Brown, Ted	83	694	8.4	63	2	3/2	1981	Coleman, Greg	88	41.4	73	0	12/7
1982	Brown, Ted	31	207	6.7	29	2	32T/17T	1982	Coleman, Greg	58	41.1	67	0	13/9
1983	Nelson, Darrin	51	618	12.1	68	0	33T/18T	1983	Coleman, Greg	91	41.5	65	0	12T/4T
1984	Lewis, Leo	47	830	17.7	56	4	44/23	1984	Coleman, Greg	82	42.4	62	0	7/2
1985	Jordan, Steve	68	795	11.7	32	0	15/7	1985	Coleman, Greg	67	42.8	62	0	7/4
1986	Jordan, Steve	58	859	14.8	68t	6	29T/12	1986	Coleman, Greg	67	41.4	69	0	11/7
1987	Carter, Anthony	38	922	24.3	73t	7	48T/19T	1987	Coleman, Greg	45	39.7	54	1	19/9
1988	Carter, Anthony	72	1.225	17.0	67t	6	9T/7T	1988	Scribner, Bucky	84	40.3	55	2	15T/8
1989	Carter, Anthony	65	1.066	16.4	50	4	17/12	1989	Scribner, Bucky	72	39.8	55	0	19/9
1990	Carter, Anthony	70	1,008	14.4	56t	8	12/6	1990	Newsome, Harry	78	42.3	61	1	7T/5
1991	Carter, Cris	72	962	13.4	50	5	9T/4	1991	Newsome, Harry	68	45.5	65	0	2/1
1992	Carter, Cris	53	681	12.8	44	6	33T/20	1992	Newsome, Harry	72	45.0	84	1	2/1
1993	Carter, Cris	86	1.071	12.5	58	9	4T/4T	1993	Newsome, Harry	90	42.9	64	0	12T/6T
1994	Carter, Cris	122	1,256	10.3	65t	7	1/1	1994	Saxon, Mike	77	42.9	67	0	7T/5
1995	Carter, Cris	122	1,371	11.2	60t	17	2T/2T	1995	Saxon, Mike	72	40.9	60	0	23T/11T
1996	Carter, Cris	96	1,163	12.1	43t	10	5/4	1996	Berger, Mitch	88	41.1	63	2	26/13
1997	Carter, Cris	89	1,165	12.0	43	13	4/3	1997	Berger, Mitch	73	42.9	65	0	13T/5T
1997	Carter, Cris	78	1.011	12.0	43 54t	12	4/3 11T/5	1998	Berger, Mitch	55	44.7	67	Ö	7T/3
1999	Carter, Cris	90	1,241	13.8	68	13	5T/2	1999	Berger, Mitch	61	45.4	75	Ö	2/1
2000		96		13.3	53	9	6/3	2000	Berger, Mitch	62	44.7	60	Ö	4T/1
	Carter, Cris		1,274					2000	Berger, Mitch	47	43.5	67	Ö	7T/2T
2001	Moss, Randy	82	1,233	15.0	73t	10	16/7	2001	Richardson, Kyle	62	39.9	59	1	28T/14
2002	Moss, Randy	106	1,347	12.7	60	7	3/1	2002	*Johnson, Eddie	56	39.1	55	1	201/14
2003	Moss, Randy	111	1,632	14.7	72	17	2/2	2003	Bennett, Darren	57	39.3	61	Ó	29/15
2004	Wiggins, Jermaine	71	705	9.9	39	4	28/14	2004	*Kluwe, Chris	71	44.1	62	0	6/2
2005	Wiggins, Jermaine	69	568	8.2	24	1	29T/12T	2005		93	44.1	68	0	25/14
2006	Taylor, Travis	57	651	11.4	36	3	48T/26T		Kluwe, Chris					
2007	Wade, Bobby	54	647	12.0	40	3	52T/27T	2007	Kluwe, Chris	81 73	44.7 47.6	70 62	0 1	8/4
2008	Wade, Bobby	53	645	12.2	59t	2	56T/24T	2008	Kluwe, Chris					4/3
2009	Rice, Sidney	83	1,312	15.8	63	8	12T/6T	2009	Kluwe, Chris	73	43.9	60	0	15/7
2010	Harvin, Percy	71	868	12.2	53t	5	21T/12T	2010	Kluwe, Chris	83	43.0	59	0	21/11
2011	Harvin, Percy	87	967	11.1	52t	6	6/4	2011	Kluwe, Chris	77	45.7	60	0	13/4
2012	Harvin, Percy	62	677	10.9	45	3	42t/25	2012	Kluwe, Chris	72	45.0	59	0	22/10
2013	Jennings, Greg	68	804	11.8	70t	4	39/21	2013	*Locke, Jeff	75	44.2	65	0	24/12
2014	Jennings, Greg	59	742	12.6	38	6	58t/29t	2014	Locke, Jeff	75	44.2	62	1	23/10
×														

*rookie #receptions/gross punt average ranks



Gene Washington led the Vikings receiving yards for 3 straight seasons and was a member of the 1969 NFL Championship team.



Mitch Berger holds the NFL record for most single-season KO touch-backs from the 30-yard line (112 TBs in 1998).

VIKINGS TEAM GUIDE | 201



Rickey Young snared a Vikings record 15 receptions against New England in 1979 and scored the 1st ever TD in the Metrodome against Tampa Bay (9/12/82).

KICKOFF

EXECUTIVES

COACHES

STAFF

PLAYERS

ROOKIES

2014 SEASON

SCORING

EI	EL	n	GO	Δ	S
		-	uu		

eichow, Jerry hristopherson, Jim ox, Fred ox, Fred ox, Fred ox, Fred ox, Fred	11	-										
ox, Fred ox, Fred ox, Fred			-	66	16T	1961	*Mercer, Mike	21	9	42.9	34	
ox, Fred ox, Fred	-	28	11	61	20	1962	Christopherson, Jim	20	11	55.0	44	6
ox, Fred	-	39	12	75	10	1963	Cox, Fred	24	12	50.0	46	7
	-	40	21	103	6	1964	Cox, Fred	33	21	63.6	47	
	-	44	23	113	3	1965	Cox, Fred	35	23	65.7	53	
	-	34	18	88	11	1966	Cox, Fred	33	18	54.5	44	1
ox, Fred	-	26	17	77	8	1967	Cox, Fred	33	17	51.5	44	
ox. Fred	-	31	19	88	6	1968	Cox, Fred	29	19	65.5	45	
ox, Fred	-	43	26	121	1	1969	Cox, Fred	37	26	70.3	48	
ox, Fred	-	35	30	125	1/1	1970	Cox, Fred	46	30	65.2	47	8/
ox, Fred	-	25	22	91	8T/4T	1971	Cox, Fred	32	22	68.7	47	5/
ox, Fred	-	34	21	97	9T/5T	1972	Cox, Fred	33	21	63.6	43	13T/4
ox, Fred	-	33	21	96	12/8	1973	Cox, Fred	35	21	60.0	41	19T/9
preman. Chuck	15	-	-	90	4T/3	1974	Cox, Fred	20	12	60.0	46	14T/7
preman, Chuck	22	_	-	132	2/1	1975	Cox, Fred	17	13	76.4	52	6/-
ox, Fred	-	32	19	89	5/3	1976	Cox, Fred	31	19	61.3	49	11/
preman, Chuck	9	- 12	-	54	24T/9T	1977	Cox, Fred	17	8	47.1	42	23/1
hite, Sammy	9	_		54	241/91 24T/9T	1978	Danmeier, Rick	19	12	63.2	42	18/1
anmeier, Rick	_	36	12	72	19T/7T	1979	Danmeier, Rick	22	13	59.1	44	22/1
anmeier, Rick	_	28	12	67	30/12	1980	Danmeier, Rick	26	16	61.5	44	18T/
anmeier, Rick	_	33	16	81	16T/7T	1981	Danmeier, Rick	25	21	84.0	45	2/
anmeier, Rick		34	21	97	15/8	1982	Danmeier, Rick	14	8	57.1	43	24T/12
anmeier, Rick		23	21	47	26/15	1983	Ricardo, Benny	33	25	75.8	45	
icardo, Benny	_	23	25	108	13/9	1983	Stenerud, Jan	23	25	75.8 87.0	47 54	14/ 1/
	_	30	20	90	24/12	1985		25	15	57.7	49	25/1
tenerud, Jan	_	30 41	20	90 86			Stenerud, Jan	26	22			
tenerud, Jan					25/14	1986	Nelson, Chuck			78.6	53	4/
elson, Chuck	-	44	22	110	4/3	1987	Nelson, Chuck	24	13	54.2	51	27/1
elson, Chuck	_	36	13	75	20T/10	1988	Nelson, Chuck	25	20	80.0	49	6/2
elson, Chuck		48	20	108	9T/4T	1989	Karlis, Rich	39	31	79.5	51	5/
arlis, Rich	-	27	31	120	3T/3T	1990	lgwebuike, Donald	16	14	87.5	48	4/
webuike, Donald	-	19	14	61	39/21	1991	Reveiz, Fuad	24	17	70.8	50	17/
eveiz, Fuad	-	34	17	85	21T/11T	1992	Reveiz, Fuad	25	19	76.0	52	12/0
eveiz, Fuad	-	45	19	102	12/5	1993	Reveiz, Fuad	35	26	74.3	51	10T/6
eveiz, Fuad	-	27	26	105	14T/7	1994	Reveiz, Fuad	39	34	87.2	51	3/
eveiz, Fuad	-	30	34	132	2T/1T	1995	Reveiz, Fuad	36	26	72.2	51	13T/6
eveiz, Fuad	-	44	26	122	7T/4T	1996	Sisson, Scott	29	22	75.9	44	18T/8
isson, Scott	-	30	22	96	21/9	1997	Murray, Eddie	17	12	70.6	49	28T/1
arter, Cris	13	_	3 (2pt)	84	26T/11T	1998	Anderson, Gary	35	35	100.0	53	2/
nderson, Gary	-	59	35	164	1/1	1999	Anderson, Gary	30	19	63.3	44	23T/9
nderson, Gary	-	46	19	103	20/7	2000	Anderson, Gary	23	22	95.7	49	17T/
nderson, Gary	-	45	22	111	11/6	2001	Anderson, Gary	18	15	83.3	44	29/1
nderson, Gary	-	29	15	74	33T/15	2002	Anderson, Gary	23	18	78.3	53	23/1
nderson, Gary	-	36	18	90	28T/14	2003	Elling, Aaron	25	18	72.0	51	23T/1
lling, Aaron	-	48	18	102	17T/8T	2004	Andersen, Morten	22	18	81.8	48	23T/11
loss, Randy	17	-	-	102	17T/8T	2005	Edinger, Paul	34	25	73.5	56	12T/6
ndersen, Morten	-	45	18	99	20T/7T	2006	Longwell, Ryan	25	21	84.0	49	22T/1
dinger, Paul	-	31	25	106	19/7	2007	Longwell, Ryan	24	20	83.3	55	28/1
ongwell, Ryan	-	27	21	90	31/14	2008	Longwell, Ryan	34	29	85.3	54	8T/5
ongwell, Ryan	-	39	20	99	24T/11T	2009	Longwell, Ryan	28	26	92.9	52	10T/
ongwell, Ryan	-	40	29	127	7T/6T	2010	Longwell, Ryan	18	17	94.4	48	26/1
ongwell, Ryan	-	54	26	132	3/2	2011	Longwell, Ryan	28	22	78.6	53	25T/12
ongwell, Ryan	-	30	17	81	28/15	2012	*Walsh, Blair	38	35	92.1	56	1/
ongwell, Ryan	-	38	22	104		2013		30	26	86.7	54	13t/6
	-	36	35	141	4/3	2014	Walsh, Blair	35	26	74.3	55	15t/
Nalsh, Blair	-	43	26	121						-		,
						*rooki	e					
ongwe	ell, Ryan ell, Ryan ell, Ryan ell, Ryan ı, Blair Blair	ell, Ryan – ell, Ryan – ell, Ryan – a, Blair – Blair –	eli, Ryan – 54 eli, Ryan – 30 eli, Ryan – 38 ı, Blair – 36 Blair – 43	ell, Ryan – 54 26 Ell, Ryan – 30 17 ell, Ryan – 38 22 I, Blair – 36 35 Blair – 43 26	ell, Ryan – 54 26 132 II, Ryan – 30 17 81 ell, Ryan – 38 22 104 Blair – 36 35 141 Blair – 43 26 121	II, Ryan - 54 26 132 3/2 II, Ryan - 30 17 81 28/15 II, Ryan - 38 22 104 23/13 II, Ryan - 38 22 104 23/13 J, Blair - 36 35 141 4/3 Blair - 43 26 121 15/7	zli, Ryan – 54 26 132 3/2 2011 zli, Ryan – 30 17 81 28/15 2012 zli, Ryan – 38 22 104 23/13 2013 jk, Balair – 36 35 144 4/3 2014 Blair – 43 26 121 15/7	eli, Ryan – 54 26 132 3/2 2011 Longwell, Ryan II, Ryan – 30 17 81 28/15 2012 **Walsh, Blair eli, Ryan – 38 22 104 23/13 2013 Walsh, Blair Blair – 36 35 141 4/3 2014 Walsh, Blair Blair – 43 26 121 15/7 ************************************	ell, Ryan – 54 26 132 3/2 2011 Longwell, Ryan 28 ell, Ryan – 30 17 81 28/15 2012 *Walsh, Blair 38 ell, Ryan – 38 22 104 23/13 2013 Walsh, Blair 30 hair – 36 35 141 4/3 2014 Walsh, Blair 35 Blair – 43 26 121 15/7	eli, Ryan – 54 26 132 3/2 2011 Longwell, Ryan 28 22 II, Ryan – 30 17 81 28/15 2012 *Walsh, Blair 38 35 eli, Ryan – 38 22 104 23/13 2013 Walsh, Blair 30 26 , Blair – 36 35 141 4/3 2014 Walsh, Blair 35 26 Blair – 43 26 121 15/7	eli, Ryan – 54 26 132 3/2 2011 Longwell, Ryan 28 22 78.6 II, Ryan – 30 17 81 28/15 2012 "Walsh, Blair 38 35 92.1 eli, Ryan – 38 22 104 23/13 2013 Walsh, Blair 30 26 86.7 Blair – 43 26 121 15/7 tanahir 30 26 74.3	J.I. Ryan - 54 26 132 3/2 2011 Longwell, Ryan 28 22 78.6 53 JI, Ryan - 30 17 81 28/15 2012 *Walsh, Blair 38 35 92.1 56 JI, Ryan - 38 22 104 23/13 2013 Walsh, Blair 30 26 86.7 54 JI, Blair - 36 35 141 4/3 2014 Walsh, Blair 35 26 74.3 55 Blair - 43 26 121 15/7 2014 Walsh, Blair 35 26 74.3 55



Jerry Reichow's team-record 11 TD catches in a season stood from 1961 until Cris Carter broke it in 1995.



Fred Cox led the Vikings in scoring for a team-record 12 seasons.

VIKINGS TEAM GUIDE | 202



Fuad Reveiz led the Vikings in scoring from 1991-95 and earned a Pro Bowl berth in 1994.

COACHES

KICKOFF RETURNS

PUNT RETURNS

Year	Disusa	No.	Yds.	A	Lana	TD	#NFL/NFC	Year	Discos	No.	Yds.	A	Long	TD4	NFL/NFC
Year 1961	Player *Mason, Tommy	25	603	Avg. 24.1	Long 42	0	HNFL/NFC 15	1961	Player *Mason, Tommy	NO. 14	146	Avg. 10.4	23	0	5
1962	Butler, Billy	26	588	22.6	45	0	17	1962	Butler, Billy	12	169	14.1	46	Ö	DNO
1963	Butler, Billy	33	713	21.6	35	0	17	1963	Butler, Billy	21	220	10.5	40 60t	1	4
1964	Butler, Billy	26	597	23.0	34	0	17	1964	Butler, Billy	22	156	7.1	32	Ó	12
1965	*Rentzel, Lance	23	602	26.2	101t	1	10	1965	Mason, Tommy	9	63	7.0	17	õ	DNQ
1966	Fitzgerald, Mike	14	301	21.5	28	0	21	1966	Sharockman, Ed	9	95	10.5	76	Ö	DNQ
1967	Jones, Clinton	25	597	23.8	96t	1	14	1967	Grim. Bob	25	101	4.0	81	Ö	12
1968	*West, Charlie	22	576	26.1	82	0	6	1968	*West, Charlie	20	201	10.0	98t	1	4
1969	Jones, Clinton	17	444	26.1	71	0	7	1969	West, Charlie	39	245	6.3	55	Ó	6
1970	Jones, Clinton	19	452	23.7	41	0	17/7	1970	West, Charlie	29	169	5.8	53	Ö	24/10
1971	West, Charlie	24	556	23.0	36	0	19/13	1971	West, Charlie	18	94	5.2	16	0	24/10
1972	Gilliam, John	14	369	26.3	47	0	8/6	1972	Gilliam, John	16	110	6.8	23	0	13T/6T
1973	McClanahan. Brent	14	410	20.5	47	0	14/5	1973	Bryant, Bobby	25	140	5.6	16	0	26/12
1974	McClanahan, Brent	23	549	23.0	45	0	20/10	1974	Wallace, Jackie	25	140	7.6	30	0	30/12
1975	McClanahan, Brent	17	360	21.2	42	0	30/15	1975	Bryant, Bobby	19	125	6.6	16	0	25/15
1976	*Willis, Leonard	24	552	23.0	42	0	19T/8	1976	*Willis, Leonard	30	207	6.9	29	0	27T/13T
1977	Moore, Manfred	24	523	23.0	48	0	25/15	1977	Moore, Manfred	47	207	5.9	25	0	33/15
1978	*Miller, Kevin	40	856	21.0	38	0	23/13 24T/10T	1978		47	239	5.0	47	0	30/15
1978	Edwards, Jimmy	40 44	1.103	21.4	38 83	0	241/101	1978	*Miller, Kevin Edwards, Jimmy	48	186	5.0	47	0	26/12
1980		53			59	0	14T/7	1980		33	251	7.4	42	0	25/12
1980	Payton, Eddie Payton, Eddie	53 39	1,184 898	22.3 23.0	99t	1	141/7	1980	Payton, Eddie Payton, Eddie	34	303	7.4 8.0	28	0	18/10
1981		39 12	286	23.0	76	0	5/3	1981		22	179	8.0	28 35	0	
	Redwine, Jarvis					0			Payton, Eddie						13/6
1983	Nelson, Darrin	18	445	24.7	50 47	0	3/1	1983	Bess, Rufus	21	158	7.5	23	0	25/13
1984 1985	Nelson, Darrin	39 53	891 1.345	22.8 25.4	88	0	6/3 5/4	1984 1985	Nelson, Darrin	23 16	180 133	7.8 8.3	21 21	0 0	19/9
	*Rhymes, Buster								Nelson, Darrin						DNQ
1986	Bess, Rufus	31	705	22.7	43	0 0	9/4	1986	Bess, Rufus	23	162	7.0	15	0	20/10
1987	Guggemos, Neal	36 39	808 833	22.4 21.4	42 30	0	7T/5T	1987 1988	Lewis, Leo	22 58	275 550	12.5 9.5	78t 64	1 0	5T/3T
1988 1989	*Harris, Darryl	39 14	833 307		30	0	12T/4T	1988	Lewis, Leo		446	9.5	65	0	12/5
1989	Nelson, Darrin	44	307 966	21.9 22.0	52 64	0	DNQ	1989	Lewis, Leo	44 25	446	7.2	30	0	8/7
	Walker, Herschel						7/5		Lewis, Leo						18T/12
1991	Nelson, Darrin	31	682	22.0	50	0	9/6	1991	Lewis, Leo	30	225	7.5	44	0	19/14
1992	Nelson, Darrin	29	626	21.6	53	-	10T/7	1992	Parker, Anthony	33	336	10.2	42	0	9/4
1993 1994	*Ismail, Qadry	42 35	902 807	21.5	47	0 0	10/7	1993	*Guliford, Eric	29 30	212 193	7.3	50 20	0	21/10
	Ismail, Qadry			23.1	61	0	13/10	1994	*Palmer, David			6.4		0	24/11
1995	Ismail, Qadry	42	1,037	24.7	71		7T/2	1995	Palmer, David	26	342	13.2	74t	1	1/1
1996	Ismail, Qadry	28	527	18.8	32	0	38/19	1996	Palmer, David	22	216	9.8	69t	1	12/6
1997	Palmer, David	32	711	22.2	62	0	20/13	1997	Palmer, David	34	444	13.1	57	0	3/1
1998	Palmer, David	50	1,176	23.5	88t	1	18/9	1998	Palmer, David	28	289	10.3	53	0	14/8
1999	Tate, Robert	25	627	25.1	76t	1	4/3	1999	Moss, Randy	17	162	9.5	64t	1	DNQ
2000	*Walters, Troy	30	692	23.1	38	0	18/9	2000	*Walters, Troy	15	217	14.5	63	0	DNQ
2001	Jacquet, Nate	46	1,012	22.0	53	0	24T/13	2001	Jacquet, Nate	29	219	7.6	23	0	22/12
2002	Williams, Moe	24	516	21.5	51	0	32/20	2002	*Davis, Nick	24	190	7.9	57	0	17/12
2003	*Smith, Onterrio	27	588	21.8	46	0	24/13	2003	*Howry, Keenan	35	247	7.1	52	0	25/11
2004	Campbell, Kelly	35	760	21.7	55	0	26/14	2004	Burleson, Nate	25	214	8.6	91t	1	16/7
2005	Robinson, Koren	47	1,221	26.0	86t	1	5/1	2005	Moore, Mewelde	21	245	11.7	71t	1	3/2
2006	Johnson, Bethel	45	1,054	23.4	65	0	21/10	2006	Moore, Mewelde	36	365	10.1	71t	1	11/4
2007	*Allison, Aundrae	20	574	28.7	104t	1	3/1	2007	Moore, Mewelde	13	130	10.0	42	0	DNQ
2008	Hicks, Maurice	29	690	23.8	38	0	24/13	2008	Berrian, Bernard	7	114	16.3	82t	1	DNQ
2009	*Harvin, Percy	42	1,156	27.5	101t	2	4/3T	2009	Reynaud, Darius	30	308	10.3	36	0	9T/4
2010	Harvin, Percy	40	933	23.3	95t	1	21/9	2010	Camarillo, Greg	39	359	9.2	52	0	16/9
2011	Harvin, Percy	16	520	32.5	104	1	DNQ	2011	Sherels, Marcus	33	277	8.4	53	0	23/10
2012	Harvin, Percy	16	574	35.9	105t	1	DNQ	2012	Sherels, Marcus	32	287	9.0	77t	1	17/7
2013	*Patterson, Cordarrell		1,393	32.4	109t	2	1/1	2013	Sherels, Marcus	22	335	15.2	86t	1	2/1
2014	Patterson, Cordarrelle	34	871	25.6	51	0	6/2	2014	Sherels, Marcus	27	297	11.0	35	0	6/3

*rookie

#KR average/PR average ranks



Clinton Jones was inducted into the College Football Hall of Fame in 2015. The former Michigan State standout led the Vikings in kickoff return in 1969-70



Charlie West, a 2nd round selection out of UTEP played his 1st 6 NFL seasons with the Vikings, including Super Bowl IV.

VIKINGS TEAM GUIDE | 203



Mewelde Moore was the leading rusher and led the team in punt returns during the 2005 campaign.

KICKOFF

EXECUTIVES

COACHES

STAFF

PLAYERS

ROOKIES

2014 SEASON

INTERCEPTIONS

TACKLES (DEFENSIVE ONLY)

615 Hurdwins, Rip 50 Hurdwins, Rip 100 25 25 615 Shaodamar, Rid 6 32 7 15 14 155 14 155 14 155 14 155 14 155 14 155 14 155 14 155 15 157 177 157 177 157 177 157	INTE	RCEPTIONS							TAC	KLES (DEFEN	SIVE	ONLY)		
BSD Buckman, Ed 5 92 15.3 82 0 97 Total Number, Spin 72 16 93 94 200 14 654 "Book, Genge 6 48 8.0 22 1 57 154 Hauker, Spin 61 38 99 94 20 93 <td< th=""><th>Year</th><th></th><th></th><th></th><th></th><th></th><th></th><th></th><th></th><th></th><th></th><th></th><th></th><th></th></td<>	Year													
BSS Shorthmar, Ed 5 9 8 6 1 <th1< th=""> <th1< th=""> 1 <</th1<></th1<>	1961													
954 Too, George 6 48 8.0 2.2 1 551 Hank Tr, Bip In 195 Wark L, Lomine 66 3.5 <td></td>														
S55 Sharokhmi, Edi 6 178 170 165 Varack, Lamin 78 100 88 S55 Mackhe, Earall 5 39 116 40 1 37 156 Warkk, Lomine 90 23 113 S57 Mackhe, Earall 5 39 116 37 135 Warkk, Lomine 60 57 135 S57 Mackhe, Earall 7 135 77 137 177 137 177 137														
655 Hatcher, Earell 5 7														
Steff Matches, Earell 5 98 9 9 23 91 13 Step Aussen, Bauly 7 23 13 137 130 Warket, Lonnie 90 23 113 Step Aussen, Bauly 7 133 137 130 137 130 137 130 131 137 133 133 131 137 133 133 132 131 133 132 133 133 133 132 133	1966													
State Ruse, Paul 7 82 Page, Atim 66 30 95 State Parat, Boby 8 7 15 0 77 196 Warkk, Lomine 60 11 77 State 6 13 13 15 177 170 177 170 177 170	1967		5	98	19.6	40	1	13T						
BSB BSR BSF T D1 D2 D3 D	1968		7	82	11.7	29	0	7T						
S170 Standbardmin, Ed. 7 132 108 8 1 57/7 137 Ward, Comie 60 11 7 <th7< th=""> 7 <th7< th=""> <th7< th=""></th7<></th7<></th7<>	1969	Bryant, Bobby	8	97	12.1	56	0	2T						
977 Kause, Paul 6 00 18.1 35 2 77.7 Visual, Paul 99 132 132 978 Brank, Bobby 7 05 6.6 151 55.0 6.6 17.17 179.7 Stemon, Jeff 105 4.6 151 978 Brank, Bobby 7 6.7 179.7 Stemon, Jeff 102 2.4 101 155 978 Brank, Bobby 7 6.8 10.1 2.27 179.7 Stemon, Jeff 102 2.4 10.5 </td <td>1970</td> <td></td> <td></td> <td></td> <td></td> <td></td> <td></td> <td></td> <td>1970</td> <td></td> <td></td> <td>60</td> <td></td> <td></td>	1970								1970			60		
9793 Bernari, Bobby 7 005 15.0 46 1 37.1 97.35 Semon, Jerf 102 45.3 55.2 46.4 15.2 46.4 15.2 46.4 15.2 46.4 15.2 46.4 15.2 46.4 15.2 46.4 15.2 46.4 15.2 46.4 15.2 46.4 15.2 46.4 15.2 46.4 15.2 46.4 15.2 46.4 15.2 46.4 15.0 27.7 17.7 Norma, Hell 12.2 44.4 15.5 27.2 17.7 Norma, Hell 17.7 15.3 27.2 15.3 27.2 15.3 27.2 15.3 27.2 15.3 27.2 17.2 17.3 27.2 17.3 15.3 27.2 17.2 17.3 <th< td=""><td>1971</td><td></td><td></td><td></td><td></td><td></td><td></td><td></td><td>1971</td><td>Hilgenberg, Wally</td><td></td><td>87</td><td>23</td><td>110</td></th<>	1971								1971	Hilgenberg, Wally		87	23	110
974 Wight, Nate 6 91 91 92 44 0 971 Wight, Nate 10 20 131 Stemm, jerr 103 46 120 131 978 Wight, Nate 7 47 65 21 0 61/11 197 Stemm, jerr 120 41 161 978 Wight, Nate 4 44 10 32 0 61/11 197 Stemm, jerr 120 44 195 978 Wight, Nate 4 44 10 32 20 61/11 197 Stemm, jerr 120 44 15 327/107 198 Studwell, Soctt 15 54 37 225 35 327/107 198 Studwell, Soctt 132 83 120 15/17 198 Studwell, Soctt 142 71 212 83 121 17 198 Studwell, Soctt 107 97 224 121 117 198 Studwell, Soctt														
975 Kurize, Paul 10 201 201 Partial Partia Partia Partia														
975 Wight, Natz 7 47 6, 6 71 977 Summ, Jerr 720 74 740 978 Bryart, Bobby 4 43 32 0 67/171 1978 Stemm, Jerr 70 59 23 23 0 67/171 1978 Stemm, Jerr 70 59 23 71 195 980 Tozar, John 4 42 13 30 217/171 198 Studwell. Scott 155 74 205 980 Tozar, John 4 23 58 15 0 217/171 198 Studwell. Scott 155 74 201 81 Hanon, Tommy 4 23 58 15 0 217/171 198 Studwell. Scott 157 174 198 Studwell. Scott 160 77 224 171 198 Studwell. Scott 160 77 224 171 198 Studwell. Scott 160 77 127 178 <td></td>														
977 Brant, Bobby 4 44 10 227/157 1977 Package 97 Brant, Boby 7 65 7 <th7< th=""> 7 8 <th7< th=""></th7<></th7<>														
978 997. 997. 997. 1007. 1078. 1007. 1079. 1007														
979 Hainon, Tommy 4 85 7.1 7.99 979 1314, Matt 102 7.2 130 980 Turris, John 6 22 3.7 13 0 37/147 981 Studwell, Scott 150 54 205 184 144 2.3 5.8 15 0 22/1207 1983 Studwell, Scott 152 2.4 2.9 2.5 2.2 7.7 2.33 2.2 7.7 2.33 2.2 7.7 2.33 2.2 7.7 2.33 2.2 7.7 7.33 3.8 Studwell, Scott 107 7.7 2.4 7.7 0 5.7 7.4 7.7 7.7 1.985 Studwell, Scott 8.0 7.7 7.2 3.7 3.2 7.7 7.7 1.985 Studwell, Scott 8.0 7.7 7.3 8.8 2.7 7.7 7.988 Studwell, Scott 8.0 7.7 7.8 8.0 7.7 7.8 8.0 7.7														
Wright, Natz 4 4 4 4 4 1 32 Statument. Stott 151 57 59 59 1981 Hanon, Tommy 4 28 7.0 28 1371/47 1982 Studwell, Stott 85 7.4 230 1981 Hanon, Tommy 4 15 3.8 10 371/47 1982 Studwell, Stott 132 81.0 85 140.0 85 140.0 85 140.0 1771/47 1984 Studwell, Stott 142 7.7 234 1984 Bstudwell, Stott 10 7.7 7.4 7.0 8777/47 1985 Studwell, Stott 10 47.1 12 23 121 121 123 121 121 123 121 121 123 121 123 121 123 121 123 121 121 123 121 123 121 121 123 121 123 121 121 123 <t< td=""><td>1979</td><td></td><td></td><td></td><td></td><td></td><td></td><td></td><td></td><td></td><td></td><td></td><td></td><td></td></t<>	1979													
B80 Turner, John 6 22 37 18 Statubarti, Scott 126 74 230 Teal, Wille 4 23 5.8 15 9.371/207 1983 Studwell, Scott 132 83 75 22 Teal, Wille 4 23 5.8 15 9.371/207 1983 Studwell, Scott 132 83 77 24 77 213 Statuwell, Scott 5 7 2.4 7 234 78 5300000, Isse 92 22 121 Statuwell, Scott 137 2.4 7 2.3 7 34 121 Biss truner, John 5 6.2 7.4 2.3 0 277/71 1985 Studwell, Scott 81 145 126 Biss truner, John 6 6.7 11.2 2.3 0 277/71 1983 Studwell, Scott 81 145 126 Biss Statuwell, Scott 117/711														
Bit Hanon, Tommy 4 28 7.0 28.2 Studwell, Sort 85.3 7.12 87.2 88.3 7.14 198.4 Studwell, Sort 13.2 87.2 88.3 10.0 97.17 198.4 Studwell, Sort 13.2 87.2 88.3 10.0 97.17 198.4 Studwell, Sort 13.2 87.2 21.2	1980		6	22	3.7	13	0							
Teal, Wille 4 23 5.8 15 0 22/201 983 Studwell, Scott 132 83 212 23 77 73	1981		4	28	7.0	28	0							
Bigs Tarme, John 6 15 3.8 13 0 91/47 1984 Studwell, Scott 142 7 7 213 Baran, John 6 17 2.0 11 0 157/167 1986 Studwell, Scott 107 97 224 Baran, John 6 12 2.0 11 0 157/167 1986 Studwell, Scott 107 72 224 Baran, John 6 6 7 12 2.0 277/17 1987 Studwell, Scott 101 77 172 Baran, John 6 15 13 137/27 1990 Merivacather, Mike 108 88 188 189 Barae, Anthony 4 58 2.0 17/17 1995 McAnnel, Ed 108 57 146 87 2.71/127 1995 McAnnel, Ed 100 55 155 155 Barae, Anthony 4 59 57 144 52		Teal, Willie	4	23	5.8	15	0	32T/20T						
Biss Linter, John b 3 b 2 0 151/81 1986 Studwell, Scott 107 97 204 Bass, Muiss 3 7 2.4 7 0 551/247 1986 Blowmer, Joey 98 41 139 Bass, Muiss 3 7 2.4 7 0 551/247 1986 Blowmer, Joey 97 34 121 Bass, Muiss 3 7 2.4 7 0 571/247 1986 Studwell, Scott 81 45 126 Bass Lex, Carl 8 18 18 2 277/71 1980 Merriweather, Mike 99 54 133 Bass Lex, Law 131/37 131/37 1991 Merriweather, Mike 99 54 133 Bass Lew, Vercle 5 7 14 2 217/17 1993 Del Ris, Jack 108 61 139 Bass Lew, Vercle 5<	1982	Teal, Willie		15	3.8	13	0	9T/4T						
bs/bit Bits/bit Bits/bits Bit	1983													
989 987 102 <td></td>														
Biss Turner, John S E.2 12.4 25 0 21/1101 Browner, Joey 87 34 12 939 Bowmer, Joey 6 67 11.2 23 0 21/17 1998 Studwell, Scott 101 71 77 939 Bowmer, Joey 5 70 14.4 45 0 177 1990 Meriweather, Mike 101 38 183 189 930 Bowmer, Joey 5 70 14.4 45 0 177 1990 Meriweather, Mike 101 38 189 189 931 Bowmer, Joey 5 70 14.4 40 177 1990 Meriveather, Mike 101 38 189 180 119 Del Rio, Jack 118 67 185 932 Lenk Carl 10 105 118 35 127 126 116 119 McCanlel, Ed 71 14.8 34 117 1998	1984													
989 980 101, 1536 8 34 5.8 2/ 0 2/1/1 1988 Studwell, Scott 81 45 126 980 Lec, Carl 8 118 14.8 58 12 127 1999 Merriveather, Muke 99 54 153 981 Browner, Jeey 7 113 14/ 31 131 177 1990 Merriveather, Muke 99 54 153 983 Browner, Jeey 7 113 14/ 31 131 177 1990 Merriveather, Muke 101 88 189 993 Belan, Jeak 118 62 17/ 1993 McDanel, Led 106 56 16 199 993 Findman, Sociano 9 24.8 24.2 217//17 1995 McDanel, Led 100 55 155 995 Findman, D. 4 17.8 29 237//17 1999 McDanel, Led 100 55	1985								1					
Box Dornter, Jery B Box Ji Let, Cat Tot HA Stat 2 2/1/1 Page Studwell, Scott Tot Tot Tot Tot Tot Tot Tot HA Stat Stat Tot HA Stat Stat <th< td=""><td></td><td></td><td></td><td></td><td></td><td></td><td></td><td></td><td>1988</td><td></td><td></td><td></td><td></td><td></td></th<>									1988					
Bits Letty, Laff. Bits L <thl< th=""> <thl< th=""> L</thl<></thl<>														
999 Browner, joey 7 103 14,7 31 1 31/27 199 Merrowearther, Muke 110 38 199 199 919 Browner, joey 5 37 194 6 611 199 1992 Brko, jack 110 39 149 919 Browner, joey 5 37 194 0 110 35 166 100 55 156 919 Parker, Anthony 4 99 24.8 444 2 217/17 1995 McDanel, Ed 100 55 155 9195 Thomas, Orlando 5 71.4 40 0 174 199 McDanel, Ed 100 55 155 919 Washington, 0. 4 71 77.8 277 35 200 271/37 2000 Wong, Kailee 92 44 0 134 104 9199 Gientifth, Robert 2 2 12 12 12 </td <td></td> <td></td> <td></td> <td></td> <td></td> <td></td> <td></td> <td></td> <td>1990</td> <td>Merriweather, Mike</td> <td></td> <td>99</td> <td>54</td> <td>153</td>									1990	Merriweather, Mike		99	54	153
1991 Browner, Joey 5 97 19.4 45 0 87/5T 1992 Del Rio, Jack 110 39 119 2921 McMilan, Audray 8 23 0 147/6T 1994 Del Rio, Jack 108 61 159 993 Clean, Vencie 5 44 2 217/171 1995 Brady, Jeff 95 40 136 993 Thomas, Orlando 9 24.8 44 2 17/171 1998 McDaniel, Ed 100 55 155 995 Thomas, Orlando 5 7 11.4 34 0 117/6T 1998 McDaniel, Ed 100 55 155 996 Griffith, Robert 2 28 6 71,77 2000 Wong, Kallee 94 40 134 996 Griffith, Robert 2 28 0 72,77 2002 Diavaus, Coreg 82 22 108 991 Griffith, Robert									1991	Merriweather, Mike		101	88	189
992 McMillian, Audray 8 157 915. 61 2 171 1993 Del Rio, Jack 108 61 169 993 Glen, Vercle 4 9.8 20 0 147/17 1995 McDaniel, Ed 95 400 136 1994 Parker, Anthony 4 99 24.8 441 2 217/171 1995 Brady, Jeff 89 57 146 1995 Thomas, Orlando 9 108 112.0 451 1 1/1 1997 McDaniel, Ed 100 55 155 1997 Washington, 0. 4 7 17.8 27 0 217/171 1999 McDaniel, Ed 100 55 155 1998 Michtoxin 0 0.0 0 47/11 2001 Wong, Kallee 94 40 134 1999 Glein, Washington, 0. 0.0 0.0 43/12 2001 Wong, Kallee 92 43 125									1992	Del Rio, Jack		110	39	149
993 Glenn, Vencle 5 49 9.8 23 0 147/6T 1994 Delt (a), Date 108 b/ 103 Glenn, Vencle 4 55 13.8 32 0 217/127 1995 Brady, Jeff 985 77 146 1996 Thomas, Orlando 5 57 11.4 34 0 117/6T 1998 McDaniel, Ed 100 55 155 1996 Griffin, Robert 2 28 77 23 57/17 2000 Wong, Kallee 90 26 116 1998 Griffin, Robert 2 28 12 6.0 6.7/147 2002 Delavous, Corey 86 22 108 2001 Griffin, Robert 2 25 0 727/377 2002 Adderson, E L 92 43 104 2002 Biekert, Greg 4 26 6.5 20 727/377 2005 Corwart, Sam 70 34 104									1993	Del Rio, Jack			61	169
1934 Parker, Anthony 4 99 24.8 44t 2 217/171 1995 McDaniel, Ed 95 400 136 01enn, Vercie 4 55 18.8 0 0.217/171 1995 Brady, Jeff 89 77 146 1935 Thomas, Orlando 5 57 14.4 0 117/171 1999 McDaniel, Ed 100 55 155 1936 Michzoh, Jimmy 7 222 242 34.0 0 0.00 0 47/17 2000 Wong, Kallee 94 40 134 1939 Birker, Arike 2 28 14.0 0 65/147 2003 Chavus, Corey 86 22 108 1939 Girfith, Robert 2 2 5 0 0 27/177 2004 Henderson, E, I 92 43 104 1020 Biekert, Creg 7 7 34 104 10 17/17 2005 <td< td=""><td>1993</td><td></td><td></td><td></td><td></td><td></td><td></td><td></td><td></td><td></td><td></td><td></td><td></td><td>185</td></td<>	1993													185
Clem, Vencie 4 55 13.8 32 0 217/12T 1995 Brance, Clando 57 14.6 1995 Thomas, Orlando 5 57 14.4 34 0 117/6T 1998 McDaniel, Ed 170 55 155 1996 Mitcharols, Uman 7 17.8 27.0 22.71/6T 1998 McDaniel, Ed 1100 55 155 1998 Mitcharols, Limmy 7 242 34.6 791.3 357/7T 2000 Wong, Kallee 94 40 134 1999 Griffith, Robert 2 28 14.0 14.0 657/347 2000 Chavous, Corey 86 22 108 103 104 2001 Griffith, Robert 2 2.5 12.0 0 727/37T 2006 Henderson, E.J. 117 38 155 2003 Sharper, Daren 9 27.5 30.7 72.1 270 Fenetway, Chad 103 47	1994													
9995 "Thomas, Orlando 9 108 12.0 45t 1 1/1 1997 McDaniel, Ed 100 55 155 1997 Washington, D. 4 71 77 242 346 77 1999 McDaniel, Ed 100 55 155 1999 Washington, D. 4 71 77 242 346 77 58 155 1999 McLinel, Ed 100 55 156 156 166 120 167/147 2001 Wong, Kailee 94 40 134 1999 McLinel, Kailee 2 2 14.0 657/347 2003 Elekert, Greg 72 75 147 2001 Griffith, Robert 2 25 12 140 222 135 207 217/17 2006 Ecwart, Sam 70 34 104 2002 Biekert, Greg 4 26 15 20 27/171 2006 Feremay, Chad 103 47 142 2003 Biekert, Greg 4 26 50			4	55										
All and a strate of the strate of t	1995		9	108	12.0	45t	1							
And an example of the standard of the s	1996	Thomas, Orlando	5	57	11.4	34	0	11T/6T						
Solution Control of the structure Solution Solut	1997													
D33 Unitality, Railee 2 3 0	1998													
Construct Construct <thconstruct< th=""> <thconstruct< th=""> <thc< td=""><td>1999</td><td></td><td></td><td></td><td></td><td></td><td></td><td></td><td></td><td></td><td></td><td></td><td></td><td></td></thc<></thconstruct<></thconstruct<>	1999													
2001 Griffin, Robert 2 25 14 0 72/1777 2004 Henderson, E.J. 92 43 125 "Kelly, Eric 2 -7 -3.5 2 0 72/1777 2005 Cowart, Sam 70 34 104 2003 Bickert, Greg 4 26 6.5 20 0 71/17 2006 Henderson, E.J. 95 47 142 2004 Winfield, Antoine 89 29.7 56 0 17/17 2006 Greenway, Chad 103 47 150 2005 Smith, Dwight 4 81 20.3 47 0 17/17 2010 Greenway, Chad 104 70 174 Sharper, Daren 4 10 2.5 10 0 187/17 2012 Greenway, Chad 121 70 191 2007 Smith, Jansia 3 1 237/17 2013 Greenway, Chad 121 70 191 31	2000													
**Kelly, Eric 2 -7 -3.5 2 0 727/37T 2005 Covart, Sam 70 34 104 2020 Bickert, Greg 4 26 6.5 20 0 227/17T 2006 Henderson, E.J. 95 47 142 2020 Bickert, Greg 4 26 6.5 20 0 227/17T 2006 Henderson, E.J. 117 38 155 2020 Sharper, Darren 9 27.6 0 487/17T 2000 Greenway, Chad 103 47 150 20205 Sharper, Darren 4 10 2.5 10 0 187/77 2010 Greenway, Chad 121 70 191 2020 Sharper, Darren 4 61 15.3 41 237/117 2012 Greenway, Chad 113 54 167 20205 Srinty, Dwinfield, Antoine 2 2.5 4 0 317/157 Williams, Madieu 2 1 <td>2001</td> <td></td>	2001													
2002 Biekert, Greg 4 26 65 20 0 22/17/T 2006 Henderson, E.J. 95 47 142 2003 Russell, Brian 9 185 20.6 50 0 17/17 38 155 2004 Winfield, Antoine 89 29.7 56 0 487/231 2009 Greenway, Chad 103 47 150 2005 Smith, Dwight 4 81 20.3 47 187/77 2010 Greenway, Chad 106 431 149 2005 Smith, Dwight 4 102 25.1 0 187/77 2010 Greenway, Chad 104 70 174 2007 Smith, Dwight 4 112 28.0 93t 1 231/117 2013 Greenway, Chad 113 54 167 2007 Sinth, Dwight 4 12 4.5 0 317/157 Williams, Madieu 2 14.5 28 317/157	2001													
Name of the second se	2002													
Variate Variate <t< td=""><td></td><td></td><td></td><td></td><td></td><td></td><td></td><td></td><td></td><td></td><td></td><td></td><td></td><td></td></t<>														
Sons Sharper, Darren 9 276 307 927 2 371 2009 Greenway, Chad 88 39 127 2006 Smith, Dwight 4 81 20.3 477 0 187/7T 2010 Greenway, Chad 106 43 149 Winfield, Antoine 4 31 32.5 10 0 187/7T 2010 Greenway, Chad 104 70 174 Sharper, Darren 4 10 2.5 1 237/117 201 Greenway, Chad 113 54 167 Sharper, Darren 4 61 15.3 41 1 237/117 2014 Smith, Harrison 82 38 120 2008 Leber, Ben 2 1.5 1.4 0 317/15T Smith, Harrison 82 38 120 2010 Greenway, Chad 3 2.3 10 317/15T *rookie #interception ranks 2017 Greremway, Chad <t< td=""><td>2004</td><td></td><td></td><td></td><td></td><td></td><td></td><td></td><td>2008</td><td></td><td></td><td>103</td><td>47</td><td>150</td></t<>	2004								2008			103	47	150
Smith, Dwight 4 81 20.3 47 0 1 8T/7T 2010 Greenway, Chad 106 43 149 Sharper, Darren 4 10 2.5 10 1 8T/7T 2010 Greenway, Chad 104 70 174 Sharper, Darren 4 10 2.5 10 1 8T/7T 2012 Greenway, Chad 121 70 191 2007 Smith, Dwight 4 112 2.80 93t 1 2.37/11T 2013 Greenway, Chad 113 54 167 Sabap, Benny 2 13 6.5 14 0 317/15T Smith, Harrison 82 38 120 Villians, Madieu 2 -1 -0.5 0 0 317/2T Addullah, Husain 3 5 1.7 5 0 317/2T Addullah, Husain 3 7 2.3 0 327/14T *rookie #interception ranks 2014 Smith, Harrison 5 <td< td=""><td>2005</td><td></td><td></td><td></td><td></td><td></td><td></td><td></td><td></td><td></td><td></td><td>88</td><td>39</td><td>127</td></td<>	2005											88	39	127
Winfield, Antonine 4 33 8.3 26 1 187/77 2011 Greenway, Chad 104 70 174 2007 Smith, Dwight 4 10 2.5 10 0 187/17 2012 Greenway, Chad 113 54 167 Smith, Dwight 4 11 2.8 93 1 2.37/117 2013 Greenway, Chad 113 54 167 Sharper, Darren 4 61 15.3 41 1 237/117 2014 Smith, Harrison 82 38 120 Winfield, Antoine 2 5 4 0 317/15T Winfield, Antoine 3 10 317/15T V010 Henderson, E.J., Antonia 3 7 2 0 317/2TT *rookie #interception ranks 2011 Sanford, Jamarca 2 63 37.7 23 0 227/17T *rookie #interception ranks 2013 Greenway, Chad 3.23	2006		4	81	20.3	47	0		2010	Greenway, Chad		106	43	149
Value Value <th< td=""><td></td><td></td><td>4</td><td>33</td><td>8.3</td><td>26</td><td>1</td><td></td><td></td><td>Greenway, Chad</td><td></td><td></td><td></td><td></td></th<>			4	33	8.3	26	1			Greenway, Chad				
Sharper, Darren 4 61 15.3 41 1 237/11T 2014 Smith, Harrison 82 38 120 2008 Leber, Ben 2 29 14.5 28 0 317/15T Sapp, Benny 13 6.5 14 0 317/15T Williams, Madieu 2 -1 -0.5 0 0 317/15T Value Smith, Harrison 82 38 120 2009 Criffin, Cedric 4 -2 -0.5 0 0 317/15T Addullah, Husain 5 1.7 5 0 317/12T Addullah, Husain 5 1.7 5 0 317/12T *rookie 2011 Sartor, Jamarca 2 69 34.5 52 0 627/14T *rookie #interception ranks 2013 Greenway, Chad 3 23 7.7 23 0 327/18T #interception ranks 2014 Smith, Harrison 9.0 Marshall, Jim 9.0		Sharper, Darren	4	10	2.5	10	0	18T/7T		Greenway, Chad				191
Value Leber, Ben 2 29 14.5 28 0 317/15T Sapp, Benny 2 13 6.5 14 0 317/15T Williams, Matleu 2 5.2 4 0 317/15T Williams, Matleu 2 -1 -0.5 0 0 317/15T Q00 Griffin, Cedric -2 -0.5 0 0 317/12T Abdullah, Husain 3 5 1.7 5 0 317/2T Vinifeid, Antoine 3 37 12.3 0 297/17T *rookie *tinterception 3 10 311 1 31/2 * 2013 Greenway, Chad 3 23 7.7 2.0 327/18T *tinterception ranks Smith, Harrison 5 150 30.0 81t 1 3t/2t Soft Page, Alan 18.0 1986 Doleman, Chris 11.0 2001 Hovan, Chris 6.0	2007	Smith, Dwight		112	28.0									
Sapp. Benny 2 13 6.5 14 0 317/15T Winfield, Antoine 2 5 2.5 4 0 317/15T Vinfield, Antoine 2 -1 -0.5 0 0 317/15T 2009 Griffin, Cedric 4 -2 -0.5 0 0 317/15T Mollallah, Hussin 3 5 1.7 5 0 317/12T Abdullah, Hussin 3 5 1.7 5 0 317/12T Vinfield, Antoine 3 37 12.3 31 0 297/17T "Trockie #interception ranks 317 23 0 227/17T "Smith, Harrison 5 150 30.0 81t 1 3t/23 SACK Year Player Sacks Year Player Sacks 961 Marshall, Jim 10.5 1976 Player, Alan 15.0 1988 Millard, Ketih 8.0 2001									2014	Smith, Harrison		82	38	120
Winfield, Antoine 2 5 2.5 4 0 317/15T 2009 Griffin, Cedric - - 0.5 0 0 317/15T 2010 Griffin, Cedric - - 0.5 0 0 217/15T 2010 Henderson, E.J. 3 10 0 317/2T Adoullah, Husain 3 5 1.7 5 0 317/2T 2011 Sanford, Jamarca 2 69 34.5 52 0 627/41T *rookie 2013 Greenway, Chad 3 23 7.7 23 0 327/18T #interception ranks 2014 Smith, Harrison 5 150 30.0 81 1 31/2 SACKS Year Player Sacks Year Player Sacks 2001 Hovan, Chris 6.0 1961 Marshall, Jim 6.0 1976 Page, Alan 18.0 1987 Doleman, Chris 2.00 1001	2008													
Williams, Madieu 2 -1 -0.5 0 0 317/15T 2009 Griffin, Cedric 4 -2 -0.5 0 0 237/14T 000 Henderson, E.J., Abdullah, Husain 3 5 1.7 5 0 317/2TT Abdullah, Husain 3 5 1.7 5 0 317/2TT Viinfield, Antoine 3 37 12.3 31 0 297/17T Winfield, Antoine 3 27 7.7 23 0 227/14T Yiinfield, Antoine 3 27 7.7 23 0 227/17T Winfield, Antoine 3 27 7.2 0 327/17T *rookie Year Player Sacks														
V009 Griffin, Cedric 4 -2 -0.5 0 0 237/14T 2010 Henderson, E.J. 3 10 3.3 10 0 317/12T Addullah, Husain 3 5 1.7 5 0 317/12T Vinfield, Antoine 3 37 12.3 31 0 257/17T "rookie 37 12.3 31 0 257/17T "rookie 2014 Smith, Harrison 3 23 7.7 23 0 327/18T #interception ranks 2014 Smith, Harrison 5 150 30.0 81t 1 37/21 2014 Smith, Harrison 5 150 30.0 81t 1 37/21 2016 Marshall, Jim 9.0 1977 Eller, Carl 15.0 1988 Millard, Keith 8.0 2002 Johnstone, Lance 7.0 961 Marshall, Jim 11.5 1979 Mullaney, Mark 8.0 <t< td=""><td></td><td></td><td></td><td></td><td></td><td></td><td></td><td></td><td></td><td></td><td></td><td></td><td></td><td></td></t<>														
Venderson, E.J. 3 10 3.3 10 0 317/217 Abdullah, Husain 3 5 1.7 5 0 317/217 Vision Santoro, Ijamarca 69 34.5 5.2 0 627/417 Vision 3 7 1.3 0 297/171 *rookie Vision 3 23 7.7 23 0 327/187 Smith, Harrison 5 150 30.0 81t 1 3t/21 Sontex Smith, Harrison 5 150 30.0 81t 1 3t/21 Sontex Smith, Harrison 5 150 30.0 81t 1 3t/21 Sontex Sacks Year Player	2000													
Abdullah, Hussin 3 5 1.7 5 0 31T/21T 2011 Sanford, Jamarca 2 69 34.5 52 0 62T/41T 2011 Sanford, Jamarca 2 69 34.5 52 0 62T/41T 2011 Sanford, Jamarca 3 87 29.0 56t 2 29T/17T Winfield, Antoine 3 37 7.2 3 0 22T/17T #trockie 7013 Greenway, Chad 2.3 7.7 2.3 0 32T/18T #trockie Sacks Year Player Sacks Year Player Sacks Year Player Sacks Year Player Sacks 2001 Hovan, Chris 6.0 1976 Page, Alan 15.0 1988 Millard, Keith 8.0 2002 Johnstone, Lance 7.0 961 Marshall, Jim 10.5 1978 Mullaney, Mark 8.0 1988 Doleman, Chris 8.0														
V011 Sanford, Jamarca 2 69 34,5 52 0 62T/41T V012 *Smith, Harrison 3 87 29.0 56t 2 297/17T Winffield, Antoine 3 3 2.3 7.7 2.3 0 327/18T #interception ranks V013 Greenway, Chad 3 2.3 7.7 2.3 0 327/18T #interception ranks SACKUS Sacks Year Player Sacks Year Player Sacks Year Player Sacks 6.6 1961 Marshall, Jim 6.0 1976 Page, Alan 15.0 1988 Millard, Keith 0.0 2001 Howan, Chris 6.6 1962 Marshall, Jim 10.5 1977 Rullaney, Mark 9.0 1988 Doleman, Chris 8.0 2003 "Williams, Kevin 10.5 1964 Marshall, Jim 15.5 1979 Mullaney, Mark 5.0 1980 Doleman, Chris 1.0	2010													
Violation Sacks Value Player Sacks Vear Player	2011													
Winfield, Antoine 3 37 12.3 31 0 29T/NT *rookie 2013 Greenway, Chad 3 23 7.7 23 0 32T/NT *rookie 4 Smith, Harrison 3 23 7.7 23 0 32T/NT *trookie SACKS 5 150 30.0 81t 1 3t/2t *trookie SACKS 5 50 0.0 81t 1 3t/2t *trookie SACK Vear Player Sacks Year Player Sacks Year <td></td>														
Value Sacks Year Player Sacks Year Player <th< td=""><td>2012</td><td></td><td></td><td></td><td></td><td></td><td></td><td></td><td>*rooki</td><td>ie.</td><td></td><td></td><td></td><td></td></th<>	2012								*rooki	ie.				
V2014 Smith, Harrison 5 150 30.0 81t 1 3t/2t SACKS Sacks Year Player Year </td <td>2013</td> <td></td>	2013													
SACKS Year Player Sacks <th< td=""><td>2014</td><td></td><td></td><td></td><td></td><td></td><td></td><td></td><td></td><td></td><td></td><td></td><td></td><td></td></th<>	2014													
Vear Player Sacks Year	SAC	KS												
1961 Marshall, Jim 6.0 1976 Page, Alan 18.0 1987 Doleman, Chris 11.0 2001 Howan, Chris 6.6 1962 Marshall, Jim 9.0 1977 Eller, Carl 15.0 1988 Millard, Keith 8.0 2002 Johnstone, Lance 7.0 963 Huitz, Don 10.5 1978 Mullaney, Mark 9.0 Doleman, Chris 8.0 2002 Johnstone, Lance 7.0 964 Marshall, Jim 10.5 1978 Mullaney, Mark 8.0 1989 Doleman, Chris 2.10 2004 Williams, Kevin 11.3 964 Marshall, Jim 7.5 Mullaney, Mark 5.0 1991 Doleman, Chris 14.5 2005 Scott, Darrion 5.5 966 Marshall, Jim 7.0 Sutherland, Doug 5.0 1992 Doleman, Chris 14.5 2005 Scott, Darrion 5.5 967 *Page, Alan 11.0 Holloway, Randy 6.0 1993 Doleman, Chris 1	-	_												
9952 Marshail, Jim 9.0 1977 Eller, Carl 15.0 1988 Millard, Keith 8.0 2002 Johnstone, Lance 7.7 9963 Hultz, Don 10.5 1978 Mullaney, Mark 8.0 1989 Doleman, Chris 8.0 2002 Johnstone, Lance 7.7 9964 Marshall, Jim 10.5 1978 Mullaney, Mark 8.0 1989 Doleman, Chris 21.0 2004 Williams, Kevin 11.3 9564 Marshall, Jim 7.5 Mullaney, Mark 5.0 1991 Doleman, Chris 1.0 2005 Scothards, Ray 5.5 9566 Marshall, Jim 7.0 Sutherland, Doug 5.0 1992 Doleman, Chris 14.5 2007 Edwards, Ray 5.5 9567 "Page, Alan 11.0 1981 Blair, Mart 6.0 1993 Doleman, Chris 14.5 2007 Edwards, Ray 5.5 9568 Page, Alan 13.0 1982 Martin, Doug 10.5 1994														
1963 Hultz, Don 10.5 1978 Mullaney, Mark 9.0 Doleman, Chris 8.0 2003 *Williams, Kevin 10.5 964 Marshall, Jim 10.5 1979 Mullaney, Mark 8.0 1989 Doleman, Chris 2.0 2004 Williams, Kevin 11.3 964 Marshall, Jim 15.5 1980 *Martin, Doug 5.0 1990 Doleman, Chris 2.0 2004 Williams, Kevin 11.3 965 Marshall, Jim 7.5 Mullaney, Mark 5.0 1991 Randle, John 9.5 2005 Scott, Darion 5.5 966 Marshall, Jim 7.0 Sutherland, Doug 6.0 1993 Doleman, Chris 12.5 Leber, Ben 5.0 966 Page, Alan 11.0 Holloway, Randy 6.0 1993 Doleman, Chris 12.5 Udzez, Kenechi 5.0 969 Eller, Carl 13.0 1982 Martin, Doug 10.5 1994 Randle, John 10.5 2003 Allen, J														
Marshall, Jim 10.5 1979 Mullaney, Mark 8.0 1989 Doleman, Chris 21.0 2004 Williams, Kevin 11.1 1964 Marshall, Jim 11.5 1980 "Martin, Doug 5.0 1990 Doleman, Chris 21.0 2005 Johnstone, Lance 7.1 956 Marshall, Jim 7.5 Mullaney, Mark 5.0 1991 Randle, John 3.5 2005 Scott, Darrion 5.5 966 Marshall, Jim 7.0 Sutherland, Doug 5.0 1992 Doleman, Chris 14.5 2005 Edwards, Ray 5.0 967 *Page, Alan 5.0 1981 Blair, Mart 6.0 1932 Doleman, Chris 14.5 Leber, Ben 5.6 968 Page, Alan 13.0 1982 Martin, Doug 10.5 1994 Randle, John 12.5 Udeze, Kenechi 5.0 970 Eller, Carl 13.0 1982 Martin, Doug 10.5 1994 Randle, John 15.5 2008							Mark		0001					10.5
1954 Marshall, Jim 11.5 1980 *Martin, Doug 5.0 1990 Doleman, Chris 11.0 2005 Johnstone, Lance 7.7 965 Marshall, Jim 7.5 Mullaney, Mark 5.0 1991 Randle, John 9.5 2006 Scott, Darion 5.5 966 Marshall, Jim 7.0 Sutherland, Doug 5.0 1992 Doleman, Chris 12.5 Leber, Ben 5.0 966 Marshall, Jim 7.0 Sutherland, Doug 5.0 1992 Doleman, Chris 12.5 Leber, Ben 5.0 968 Page, Alan 8.5 1981 Blair, Matt 6.0 1993 Doleman, Chris 12.5 Luber, Ben 5.0 969 Eller, Carl 13.0 1982 Martin, Doug 10.5 1994 Randle, John 10.5 2008 Allen, Jared 14.4 970 Eller, Carl 13.0 1982 Martin, Doug 12.0 1995 Randle, John 10.5 2001 Allen, Jared									1989					11.5
1995 Marshall, Jim 7.5 Mullaney, Mark 5.0 191 Randle, John 9.5 2005 Scott, Darrion 5.1 966 Marshall, Jim 7.0 Sutherland, Doug 5.0 1992 Doleman, Chris 14.5 2007 Edwards, Ray 5.0 966 Page, Alan 8.5 1981 Blair, Matt 6.0 1993 Doleman, Chris 14.5 2007 Edwards, Ray 5.0 968 Page, Alan 11.0 Holloway, Randy 6.0 1993 Randle, John 12.5 Udeze, Kenechi 5.0 969 Eller, Carl 13.0 1982 Martin, Doug 10.5 1995 Randle, John 13.5 2008 Allen, Jared 14.5 970 Eller, Carl 13.0 1982 Martin, Doug 10.5 1995 Randle, John 15.5 2010 Allen, Jared 11.0 971 Page, Alan 9.0 1983 Martin, Doug 12.5 1995 Randle, John 15.5 2010	1964													7.5
1966 Marshall, Jim 7.0 Sutherland, Doug 5.0 1932 Doleman, Chris 14.5 2007 Edwards, Ray 5.1 1967 *Page, Alan 8.5 1981 Blair, Matt 6.0 1993 Doleman, Chris 14.5 2007 Edwards, Ray 5.1 1968 Page, Alan 11.0 Holloway, Randy 6.0 1994 Randle, John 12.5 Leber, Bene 5.1 1968 Eller, Carl 15.0 Martin, Doug 6.0 1994 Randle, John 13.5 2008 Allen, Jared 14.5 1970 Eller, Carl 13.0 1982 Martin, Doug 10.5 1995 Randle, John 11.5 2010 Allen, Jared 11.0 1971 Page, Alan 9.0 1983 Martin, Poug 12.0 1996 Randle, John 11.5 2010 Allen, Jared 11.0 1972 Eller, Carl 1.0 Johnson, Charlie 5.0 1998 Randle, John 10.5 2012 Allen	1965													5.5
1987 **Page, Alan 8.5 1981 Blair, Matt 6.0 1993 Doleman, Chris 12.5 Leber, Ben 5.0 1968 Page, Alan 11.0 Holloway, Randy 6.0 1994 Randle, John 12.5 Udeze, Kenechi 5.0 1968 Page, Alan 11.0 Holloway, Randy 6.0 1994 Randle, John 12.5 Udeze, Kenechi 5.0 1970 Eller, Carl 13.0 1982 Martin, Doug 10.5 1995 Randle, John 10.5 2008 Allen, Jared 14.4 1971 Page, Alan 9.0 1982 Martin, Doug 12.0 1995 Randle, John 10.5 2009 Allen, Jared 14.4 1971 Page, Alan 9.0 1983 Martin, Doug 12.0 1996 Randle, John 10.5 2010 Allen, Jared 11.0 1972 Eller, Carl 1.0 Johnson, Charlie 5.0 1998 Randle, John 10.5 2011 Allen, Jared <td< td=""><td>1966</td><td>Marshall, Jim</td><td></td><td>1</td><td></td><td></td><td></td><td></td><td></td><td></td><td></td><td></td><td></td><td>5.0</td></td<>	1966	Marshall, Jim		1										5.0
1969 Eller, Carl 15.0 Martin, Doug 6.0 1994 Randle, John 13.5 2008 Allen, Jared 14.5 1970 Eller, Carl 13.0 1982 Martin, Doug 10.5 1995 Randle, John 10.5 2008 Allen, Jared 14.5 1971 Page, Alan 9.0 1983 Martin, Doug 12.0 1995 Randle, John 10.5 2009 Allen, Jared 11.4.5 1972 Eller, Carl 7.0 1984 Holloway, Randy 5.0 1997 Randle, John 15.5 2011 Allen, Jared 12.6 1972 Eller, Carl 7.0 1984 Holloway, Randy 5.0 1997 Randle, John 15.5 2011 Allen, Jared 12.0 1973 Eller, Carl 11.0 Jøhnson, Charlie 5.0 1998 Randle, John 10.5 2012 Allen, Jared 12.0 1974 Page, Alan 11.0 1985 Millard, Keith 10.0 2013 Allen, Ja	1967	*Page, Alan	8.5	1981	Bla	air, Matt		6.0		Doleman, Chris	12.5		Leber, Ben	5.0
1970 Eller, Carl 13.0 1982 Martin, Doug 10.5 1995 Randle, John 10.5 2009 Allen, Jared 14.9 971 Page, Alan 9.0 1983 Martin, Doug 12.0 1996 Randle, John 11.5 2010 Allen, Jared 11.4 972 Eller, Carl 7.0 1984 Holloway, Randy 5.0 1997 Randle, John 11.5 2010 Allen, Jared 21.2 1972 Eller, Carl 7.0 1984 Holloway, Randy 5.0 1997 Randle, John 10.5 2011 Allen, Jared 22.1 1973 Eller, Carl 11.0 Johnson, Charlie 5.0 1998 Randle, John 10.5 2012 Allen, Jared 12.1 1974 Page, Alan 11.0 1985 Kandle, John 10.0 2013 Allen, Jared 11.2 1975 Page, Alan 13.0 1986 Millard, Keith 10.0 2014 Griffen, Everson 12.1	1968													5.0
1971 Page, Alan 9.0 1983 Martin, Doug 12.0 1996 Randle, John 11.5 2010 Allen, Jared 11.0 1972 Eller, Carl 7.0 1984 Holloway, Randy 5.0 1997 Randle, John 15.5 2011 Allen, Jared 22.0 1973 Eller, Carl 11.0 Johnson, Charlie 5.0 1998 Randle, John 10.5 2012 Allen, Jared 12.0 1973 Eller, Carl 11.0 Johnson, Charlie 5.0 1998 Randle, John 10.5 2012 Allen, Jared 12.0 1974 Page, Alan 11.0 1985 *Millard, Keith 11.0 1998 Randle, John 10.5 2013 Allen, Jared 11.0 1975 Page, Alan 13.0 1986 Millard, Keith 10.5 2000 Randle, John 8.0 2014 Griffen, Everson 12.0	1969			Ι.										14.5
1972 Eller, Carl 7.0 1984 Holloway, Randy 5.0 1997 Randle, John 15.5 2011 Allen, Jared 22.0 973 Eller, Carl 11.0 Johnson, Charlie 5.0 1998 Randle, John 10.5 2011 Allen, Jared 12.0 1974 Page, Alan 11.0 1985 Millard, Keith 11.0 1998 Randle, John 10.0 2013 Allen, Jared 12.0 1975 Page, Alan 13.0 1986 Millard, Keith 10.5 2000 Randle, John 8.0 2014 Griffen, Everson 12.0	1970													14.5
1973 Eller, Carl 11.0 Johnson, Charlie 5.0 1988 Randle, John 10.5 2012 Allen, Jared 12.7 1974 Page, Alan 11.0 1985 *Millard, Keith 11.0 1999 Randle, John 10.0 2013 Allen, Jared 11.9 1975 Page, Alan 13.0 1986 Millard, Keith 10.5 2000 Randle, John 8.0 2014 Griffen, Everson 12.2.	1971													11.0
1974 Page, Alan 11.0 1985 [*] Millard, Keith 11.0 1999 Randle, John 10.0 2013 Allen, Jared 11.9 1975 Page, Alan 13.0 1986 Millard, Keith 10.5 2000 Randle, John 8.0 2014 Griffen, Everson 12.0				1984										
1975 Page, Alan 13.0 ^I 1986 Millard, Keith 10.5 ^I 2000 Randle, John 8.0 ^I 2014 Griffen, Everson 12.0				1005										
	دىد،	i age, Aidli	13.0	1200	IVII	naiu, Në					0.0	2014	Griffen, Eversult	12.0

VIKINGS TEAM GUIDE | 204

HISTORY

EXTRA POINTS

VIKINGS INDIVIDUAL RECORDS

1961-77 - 14 games; 1978-2014 - 16 games

Note: The 1982 regular season was reduced to nine games and the 1987 season to 15 games due to players' strike

COACHES Games 259 Bud Grant, 1967-83, 85 Dennis Green, 1992-01 159 95 Jerry Burns, 1986-91 Wins Bud Grant, 1967-83, 85 158 Dennis Green, 1992-01 97 Jerry Burns, 1986-91 52 **Consecutive Wins** Bud Grant, 1974-75 12 Bud Grant, 1969 10 Dennis Green, 1999-00 9 Bud Grant, 1973 Dennis Green, 1998-99 9 Mike Tice, 2002-03 9 Losses Bud Grant, 1967-83, 85 96 Dennis Green, 1992-01 62 Norm Van Brocklin, 1961-66 51 Consecutive Losses Norm Van Brocklin, 1961 7 Norm Van Brocklin, 1961-62 7 6 Les Steckel 1984 Leslie Frazier, 2011 6 Winning Percentage 62.0 Bud Grant, 1967-83, 85 (158-96-5) Dennis Green, 1992-01 (97-62) 61.0 Jerry Burns, 1986-91 (52-43) 54.7 Brad Childress, 2006-10 (39-35) 52.7 Seasons Bud Grant, 1967-83, 85 18 Dennis Green, 1992-01 10 Norm Van Brocklin, 1961-66 6 Jerry Burns, 1986-91 6 Consecutive Winning Seasons 6 Bud Grant, 1973-78 5 Dennis Green, 1996-00 4 Bud Grant, 1968-71 4 lerry Burns, 1986-89 Division Titles Bud Grant, 1968-71, 73-78, 80 11 Dennis Green, 1992, 94, 98, 2000 Δ Brad Childress, 2008-09 Jerry Burns, 1989 **Consecutive Division Titles** 6 Bud Grant, 1973-78 Bud Grant, 1968-71 4 2 Brad Childress, 2008-09



Jim Marshall played in a Vikings record 270 games in 19 seasons with the team.

SERVICE

- Most Seasons
 - 19 Jim Marshall, 1961-79
 - 17 Mick Tingelhoff, 1962-78
 - Carl Eller, 1964-78 Ron Yary, 1968-82 15
 - 15 Roy Winston, 1962-76
 - Fred Cox, 1963-77 15
- **Most Games Played**
 - 270 Jim Marshall, 1961-79
 - 240 Mick Tingelhoff, 1962-78
 - 210 Fred Cox, 1963-77

209 Carl Eller, 1964-78 202 Scott Studwell, 1977-90 Most Consecutive Games Played 270 lim Marshall, 1961-79 24N Mick Tingelhoff, 1962-78 210 Fred Cox. 1963-77 Most Games Started Jim Marshall, 1961-79 270 Mick Tingelhoff, 1962-78 240 201 Carl Eller, 1964-78 Most Consecutive Games Started 270 Jim Marshall, 1961-79 240 Mick Tingelhoff, 1962-78 181 Tim Irwin, 1982-93 SCORING Most Seasons Leading Team 12 Fred Cox. 1963-73, 1976 Ryan Longwell, 2006-11 6 Rick Danmeier, 1978-82 5 Fuad Reveiz, 1991-95 5 Gary Anderson, 1998-02 Most Consecutive Seasons Leading Team 11 Fred Cox. 1963-73 6 Ryan Longwell, 2006-11 5 Rick Danmeier 1978-82 Fuad Reveiz, 1991-95 5 Gary Anderson, 1998-02 5 POINTS Career 1.365 Fred Cox, 1963-77 (519-pat, 282-fg) 670 Cris Carter 1990-01 (110-td, 5-2 pt) Ryan Longwell 2006-11 (228-pat, 135-fg) 633 Fuad Reveiz 1991-95 (199-pat, 133-fg) 598 564 Randy Moss 1998-04, '10 (93-td, 3-2 pt) Season 164 Gary Anderson, 1998 (59-pat, 35-fg) Blair Walsh, 2012 (36-pat, 35-fg) 141 132 Ryan Longwell, 2009, (54-pat, 26-fg) 132 Fuad Reveiz, 1994 (30-pat, 34-fg) Chuck Foreman 1975 (22-td) 132 Most Seasons, 100 or More Points Fred Cox, 1964-65, 1969-70 4 Fuad Reveiz, 1992-95 Δ Gary Anderson, 1998-2000 3 Ryan Longwell, 2008-09, 2011 Blair Walsh, 2012-14 з Season, Rookie 141 Blair Walsh, 2012 (36-pat, 35-fg) Randy Moss, 1998 (17-td, 2-2 pt) 106 78 Adrian Peterson, 2007 (13-td) Chuck Foreman, @ Buf., 12/20/75 (4-tds) 24 Ahmad Rashad, vs. SF, 9/2/79 (4-tds) 24 Rich Karlis, vs. LA Rams, 11/5/89 (7-fg) 21 Game, Opponent 30 Shaun Alexander, @ Sea., 9/29/02 (5-tds) Paul Hornung, @ G.B., 9/16/62 28 (3-tds, 4-pat, 2-fg) Most Consecutive Games Scoring 151 Fred Cox, 1963-73 TOUCHDOWNS Most Seasons Leading Team Adrian Peterson, 2007-13 5 Bill Brown, 1964, 1966-68, 1972 Ted Brown, 1980-81, 1983-85 5 Cris Carter, 1993, 1995-97, 1999 5 Randy Moss, 1998, 2000-01, 2003-04 5 Most Consecutive Seasons Leading Team 7 Adrian Peterson, 2007-13 4 Chuck Foreman, 1974-77 Career 110 Cris Carter, 1990-01 (110-p) Randy Moss, 1998-04, 10 (92-p, 1-rt) 93 Adrian Peterson, 2007-13 (86-r, 5-p) 91 76 Bill Brown, 1962-74 (52-r, 23-p, 1-rt) 75 Chuck Foreman, 1973-79 (52-r, 23-p) Season Chuck Foreman, 1975 (13-r, 9-p) 22 Adrian Peterson, 2009 (18-r) 18 Cris Carter, 1995 (17-p) 17 17 Randy Moss, 1998 (17-p) Randy Moss, 2003 (17-p) 17 16 Bill Brown, 1964 (7-r, 9-p)

Season, Rookie

17 Randy Moss, 1998 (17-p) 13 Adrian Peterson, 2007 (12-r, 1-p)

- Gam ıe
 - 4 Chuck Foreman, @ Buf.,12/20/75 (2-r, 2-p)

4 Ahmad Rashad, vs. S.F., 9/2/79 (4-p) Game, Opponent 5 Shaun Alexander, @ Sea., 9/29/02 Most Consecutive Games Scoring TD 10 Randy Moss, 2003-04 7 Moe Williams 2002 Cris Carter, 1999 Randy Moss, 1998 Chuck Foreman, 1974 6 Tommy Mason, 1965 6 Bill Brown, 1968 6 Ted Brown, 1980 Cris Carter, 1996-1997 6 Cris Carter, 1998-99 6 6 Adrian Peterson, 2011 Cordarrelle Patterson, 2013-14 POINTS AFTER TOUCHDOWN Most Attempted, Career 538 Fred Cox, 1963-77 233 Ryan Longwell, 2006-11 217 Gary Anderson, 1998-02 Most Attempted, Season 59 Gary Anderson, 1998 55 Ryan Longwell, 2009 Chuck Nelson, 1988 49 Fred Cox, 1975 48 Aaron Elling, 2003 48 Most Attempted, Game Fred Cox, vs. Bal., 9/28/69 7 Fred Cox, vs. Pit., 11/23/69 Fred Cox, vs. Hou., 10/13/74 Chuck Nelson, @ T.B., 10/23/88 Most Made, Career Fred Cox, 1963-77 519 228 Ryan Longwell, 2006-11 215 Gary Anderson, 1998-02 Most Made, Season 59 Gary Anderson, 1998 54 Ryan Longwell, 2009 48 Chuck Nelson, 1988 48 Aaron Elling, 2003 Most Made, Game Fred Cox, vs. Bal., 9/28/69 Fred Cox, vs. Pit., 11/23/69 Chuck Nelson, @ T.B., 10/23/88 Most Made, Game, Opponent 8 Jim Bakken, @ Stl., 10/6/63 Roger LeClerc, @ Chi., 12/17/61 Most Consecutive Made 199 Fred Cox, 1968-74 151 Gary Anderson, 1998-01 133 Fred Cox, 1964-68 Highest Percentage, Career (minimum 200 made) 99.1 Gary Anderson, 1998-02 (215-217) Most Made, No Misses, Season 59 Gary Anderson, 1998 Aaron Elling, 2003 48 46 Gary Anderson, 1999 FIELD GOALS Most Attempted, Career 455 Fred Cox, 1963-77 171 Fuad Reveiz, 1990-95 157 Ryan Longwell, 2006-11 Most Attempted, Season 46 Fred Cox, 1970 39 Rich Karlis, 1989 39 Fuad Reveiz, 1994 Most Attempted, Game 7 Rich Karlis, vs. LA Rams, 11/5/89 6 Fred Cox, vs. N.O., 9/27/70 Fred Cox, @ Chi., 9/23/73 6 6 Fred Cox, vs. Cle., 11/4/73 6 Rich Karlis, vs. Cin., 12/25/89 Fuad Reveiz, vs. G.B., 9/26/93 6 6 Gary Anderson, @ Bal., 12/13/98 Rvan Longwell, vs. Ind., 9/14/08 6 Most Attempted, Game, Opponent Garo Yepremian, vs. Det., 11/13/66 8 7 Jason Hanson, @ Det., 10/17/99 Raul Allegre, vs. NYG, 11/16/86 Most Made, Career 282 Fred Cox, 1963-77 135 Ryan Longwell, 2006-11 133 Fuad Reveiz, 1990-95 Most Made, Season 35 Gary Anderson, 1998 35 Blair Walsh, 2012 34 Fuad Reveiz, 1994

ROOKIES

Most Made, Season, Rookie

q

6

Most Made, Game

35 Blair Walsh. 2012

Most Made, Game, Opponent

Most Made, No Misses, Game

Most Made, One Quarter

Mike Mercer 1961

7 Rich Karlis, vs. LA Rams, 11/5/89

Garo Yepremian, vs. Det., 11/13/66

Jason Hanson, @ Det., 10/17/99

Rich Karlis, vs. LA Rams, 11/5/89

3 Many times, last Blair Walsh,

56 Paul Edinger, vs. G.B., 10/23/05

Blair Walsh @ Hou., 12/23/12

Blair Walsh, vs. Jax., 9/9/12

Blair Walsh, @ Sea., 11/4/12

Blair Walsh, vs. Atl., 9/28/14

Blair Walsh, @Buf., 10/19/14

Jan Stenerud, vs. Atl., 9/16/84

Ryan Longwell, vs. G.B., 11/9/08

Ryan Longwell, @ Jax., 11/23/08

Blair Walsh, vs. G.B., 12/20/12

Mason Crosby, vs. G.B., 10/23/11

Donald Igwebuike, vs. T.B., 11/30/86

Greg Zuerlein, @ Stl., 9/7/14

Kevin Butler, @ Chi., 10/25/93

Dave Raynar, @ Det., 1/2/11

Most Made, 50 or More Yards, Career

Blair Walsh, 2012-14

Fuad Reveiz, 1990-95

Ryan Longwell, 2008

Most Made, 50 or More Yards, Game

Highest Field Goal Percentage, Career

3 Blair Walsh, @ Stl., 12/16/12

86.0 Ryan Longwell, 2006-11 (135-157)

Gary Anderson, 1998-02 (109-129)

Fuad Reveiz, 1990-95 (133-171)

Fred Cox, 1963-77 (282-455)

Gary Anderson, 1998 (35-35) Gary Anderson, 2000 (22-23)

Ryan Longwell, 2010 (17-18)

Ryan Longwell, 2009 (26-28)

Blair Walsh, 2012 (35-38)

Jared Allen, 2008-12

Chris Doleman, 1985-93

Blair Walsh, 2014

10 Blair Walsh, 2012

Rvan Longwell, 2006-11

Most Made, 50 or More Yards, Season

Blair Walsh, vs. Pit., 9/29/13

Longest Field Goal, Opponent

Paul Edinger, vs. Chi., 1/1/06

Ryan Longwell, @ Chi., 10/14/07

@ Stl., 12/16/12 (2nd)

Most Consecutive Field Goals Made

35 Gary Anderson, 1998

31 Fred Cox. 1968-70

Longest Field Goal

56

55

55

55

55

55

54

54

54

54

54

54

58

56

55

55

55

17

6

(100 made)

84 5

77 8

62.0

100.0

95.7

94 4

92.9

92.1

4.0

2.5

Career

31 Fuad Reveiz, 1994-95

Most Consecutive Games Made FG

RECORDS

PLAYOFF RECORDS

- 2 N Carl Eller, 1964-78 2 N Alan Page, 1967-78
- Season
 - Alan Page, 1971 lared Allen, 2008 2
 - Game
 - Many Times, last vs. Den., 12/4/11, Willis 1 McGahee tackled by Jared Allen in EZ

RUSHING

- Most Seasons Leading Team
 - Adrian Peterson, 2007-13
 - Chuck Foreman, 1973-78 6
 - Robert Smith, 1995-00 Darrin Nelson, 1983, 1985-88

Most Consecutive Seasons Leading Team

7 Adrian Peterson, 2007-13 6

- Chuck Foreman, 1973-78 Robert Smith, 1995-00 6
- Darrin Nelson, 1985-88 Δ

ATTEMPTS

- Career
 - 2.054 Adrian Peterson, 2007-14
 - 1 6 2 7 Bill Brown, 1962-74 1 5 2 9
 - Chuck Foreman, 1973-79 Robert Smith, 1993-00 1.411
- Season 363 Adrian Peterson, 2008 348 Adrian Peterson, 2012 Adrian Peterson, 2009 314 303 Chester Taylor, 2006 Season, Rookie Adrian Peterson, 2007 238 201 Alfred Anderson, 1984 Chuck Foreman, 1973 187 Game 35 Adrian Peterson, vs. Chi., 12/1/13 34 Adrian Peterson, vs. G.B., 12/30/12 Chuck Foreman, vs. S.D., 11/23/75 33 Chuck Foreman, @ Det., 12/17/77 Terry Allen, @ Pit., 12/20/92 33 Scottie Graham, vs. K.C., 12/26/93 Game, Opponent 4N Walter Payton, @ Chi., 11/20/77 36 James Jones, vs. Det., 9/7/86 35 Earl Campbell, vs. N.O., 11/24/85 Consecutive Attempts Without Fumble 478 Robert Smith, 1996-98 349 Scottie Graham, 1993-96 YARDS Career 10,190 Adrian Peterson, 2007-14 6 818 Robert Smith, 1993-00 5 887 Chuck Foreman, 1973-79 5.757 Bill Brown, 1962-74 Season 2,097 Adrian Peterson, 2012 Adrian Peterson, 2008 1,760 1 521 Robert Smith, 2000 1.383 Adrian Peterson, 2009 1.341 Adrian Peterson, 2007 1,798 Adrian Peterson, 2010 1.296 Michael Bennett, 2002 Robert Smith, 1997 1.266 Adrian Peterson, 2013 1.266 1.216 Chester Taylor, 2006 1,201 Terry Allen, 1992 Season, Rookie 1,341 Adrian Peterson, 2007 801 Chuck Foreman, 1973 773 Alfred Anderson, 1984 Game 296 Adrian Peterson, vs. S.D., 11/4/07 224 Adrian Peterson, @ Chi., 10/14/07 Adrian Peterson, @ Stl., 12/16/12 212 211 Adrian Peterson, vs. Chi., 12/1/13 210 Adrian Peterson, @ G.B., 12/2/12 200 Chuck Foreman, @ Phi., 10/24/76 199 Adrian Peterson, vs. G.B., 12/30/12 Adrian Peterson, vs. G.B., 11/9/08 192 Adrian Peterson, @ Sea., 11/4/12 182 Adrian Peterson, @ Cle., 9/13/09 180 Game, Rookie Adrian Peterson, vs. S.D., 11/4/07 296 774 Adrian Peterson, @ Chi., 10/14/07 148 Onterrio Smith, @ Chi., 12/14/03 Game, Opponent 275 Walter Payton, @ Chi., 11/20/77 220 Barry Sanders, vs. Det., 11/24/91 219 James Wilder, vs. T.B., 11/6/83 Earl Campbell, @ Hou., 12/21/80 203 Longest Run (All TDs) 95 Chester Taylor, @ Sea., 10/22/06 85 Michael Bennett, @ T.B., 11/3/02 84 Chester Taylor, @ S.F., 12/9/07 87 Adrian Peterson, @ G.B., 12/2/12 82 Adrian Peterson, @ St.L., 12/16/12 Clinton Jones, vs. Chi., 11/2/69 80 Adrian Peterson, vs. Det., 9/26/10 80 Robert Smith, @ Buf., 8/31/97 78 Michael Bennett, vs. NYG, 11/10/02 78 78 Adrian Peterson, vs. Det., 9/8/13 Longest Run, Opponent 99 Tony Dorsett, vs. Dal., 1/3/83 (td) 76 Robert Griffin III, @ Was., 10/14/12 (td) 75 James Wilder, vs. T.B., 11/6/83 (td) 73 Dick Bass, vs. LA Rams, 12/3/61 (td) 73 LaDainian Tomlinson, vs. S.D., 11/9/03 (td) 73 Brandon Jacobs, vs. NYG., 12/13/10 Most Seasons, 1,000+ Yards 6 Adrian Peterson, 2007-10, 2012-13 4 Robert Smith, 1997-00 Chuck Foreman, 1975-77 Terry Allen, 1992, 1994

Most Consecutive Seasons, 1,000+ Yards

- Robert Smith, 1997-00 4 á Adrian Peterson, 2007-10
- 3 Chuck Foreman, 1975-77 Most Games, 100+ Yards, Career 47 Adrian Peterson, 2007-13 Robert Smith, 1993-00 29 Chuck Foreman, 1973-79 9 Michael Bennett, 2001-05 8 Bill Brown, 1962-74 Most Games, 100+ Yards, Season 10 Adrian Peterson, 2008 10 Adrian Peterson, 2012 Robert Smith, 2000 8 6 Robert Smith, 1997 Adrian Peterson, 2007 6 5 Chuck Foreman, 1975 Robert Smith, 1998 5 Michael Bennett, 2002 5 Adrian Peterson, 2010 5 Adrian Peterson, 2013 Most Consecutive Games, 100+ Yards 8 Adrian Peterson, 10/21/12-12/16/12 Robert Smith, 11/6/00-11/30/00 5 4 Michael Bennett, 10/27/02-11/17/02 4 Adrian Peterson, 10/12/08-11/9/08 3 Chuck Foreman, 11/9/75-11/23/75 Adrian Peterson, 9/23/07-10/14/07 з Adrian Peterson, 11/30/08-12/14/08 з AVERAGE GAIN Career (700 att.) 4.96 Adrian Peterson, 2007-14 (2,054-10,190) 4.75 Robert Smith, 1993-99 (1,116-5,297) 4.45 Michael Bennett, 2001-05 (723-3,174) Season (Qualifiers) 6.0 Adrian Peterson, 2012 (348-2,097) 5.6 Adrian Peterson, 2007 (238-1,341) 55 Robert Smith, 1997 (232-1.266) Game (10 att.) Tommy Mason, vs. Bal., 11/17/63 12.2 11.7 Terry Allen, @ G.B., 9/6/62 11.4 Michael Bennett, @ T.B., 11/3/02 Adrian Peterson, @ Chi., 10/14/07 11 7 TOUCHDOWNS Most Seasons Leading Team Adrian Peterson, 2007-13 Chuck Foreman, 1973-78 6 Ted Brown, 1980-81, 1983-86 Most Consecutive Seasons Leading Team Adrian Peterson, 2007-13 Chuck Foreman, 1973-78 6 4 Ted Brown, 1983-86 Career 86 Adrian Peterson, 2007-14 Chuck Foreman, 1973-79 Bill Brown, 1962-74 40 Ted Brown, 1979-86 Season Adrian Peterson, 2009 18 Chuck Foreman, 1975 13 Chuck Foreman, 1976 13 Terry Allen, 1992 13 Season, Rookie 12 Adrian Peterson, 2007 5 Fran Tarkenton, 1961 D.J. Dozier, 1987 Onterrio Smith, 2003 5 Game 3 Tommy Mason, @ S.F., 10/24/65 Clinton Jones, vs. Det., 11/15/70 3 3 Chuck Foreman, @ G.B., 9/15/74 3 Chuck Foreman, vs. S.D., 11/23/75 3 D.J. Dozier, vs. Den., 10/26/87 Herschel Walker, @ Phoe., 10/27/91 3 Daunte Culpepper, vs. Chi., 9/3/00 3 3 Onterrio Smith, vs. K.C., 12/20/03 Artose Pinner, @ Det., 12/10/06 ą з Adrian Peterson, @ Chi., 10/14/07 Adrian Peterson, vs. S.D., 11/4/07 з Chester Taylor, vs. Oak., 11/18/07 3 3 Adrian Peterson, @ Cle., 9/13/09 Adrian Peterson, vs. Buf., 12/5/10 3 Adrian Peterson, vs. Ari., 10/9/11 Matt Asiata, vs. Phi., 12/15/13 Matt Asiata, vs. Atl., 9/28/14 з 3 Matt Asiata, vs. Was., 11/2/14 Game, Opponent 4 Lenny Moore, @ Bal., 10/1/61 4
 - Billy Kilmer, vs. S.F., 10/15/61 4 Barry Sanders, vs. Det., 11/24/91
 - Marshall Faulk, @ St.L, 12/10/00 4
 - Shaun Alexander, @ Sea., 9/29/02 4

HISTORY

KICKOFF EXECUTIVES COACHES STAFF PLAYERS

EXTRA POINTS

Most Consecutive Games w/Rushing TD VARDS GAINED Moe Williams, 2002 Career Bill Brown, 1968 33 098 Fran Tarkenton, 1961-66, 1972-78 Adrian Peterson, 2011 24,775 Tommy Kramer, 1977-89 Tommy Mason, 1965 20.162 Daunte Culpepper, 1999-05 Season Daunte Culpepper, 2004 4,717 Most Seasons Leading Team 4,264 Warren Moon, 1994 Fran Tarkenton, 1961-66, 1972-78 4,228 Tommy Kramer, 1979-82, 1984-86 4 202 **Most Consecutive Seasons** Game 490 Fran Tarkenton, 1972-78 456 Fran Tarkenton, 1961-66 449 Daunte Culpepper, 2000-04 446 Game, Opponent 486 463 Daunte Culpepper, 1999-05 Brad Johnson, 1992-98, 2005-06 5 Δ 19 10 6 6 6 Fran Tarkenton, 1961-66, 1972-78 4 Daunte Culpepper, 1999-05 3 3 Warren Moon, 1995 3 R Rich Gannon, @ N.E., 10/20/91 89 Tommy Kramer, @ N.E., 12/16/79 87 Drew Bledsoe, @ N.E., 11/13/94 Troy Aikman, @ Dal., 11/26/98 86 Doug Williams, vs. T.B., 11/16/80 85 85 Fran Tarkenton, 1961-66, 1972-78 83 Daunte Culpepper, 1999-05 82 Daunte Culpepper, 2004 Warren Moon, 1995 Warren Moon, 1994 87 Brett Favre, 2009 ЯN Tommy Kramer, vs. Cle., 12/14/80 80 Tommy Kramer, vs. G.B., 11/29/81 Steve Dils, @ T.B., 9/5/81 80 Daunte Culpepper, @ Phi., 9/20/04 ne, Opponent 80 Drew Bledsoe, @ N.E., 11/13/94 Ben Roethlisberger, vs. Pit., 9/29/13 Drew Bledsoe, vs. Buf., 9/15/02 Sam Bradford, Stl., 12/16/12 Ryan Tannehill, @ Mia., 12/21/14 94 Consecutive Passes Completed 16 Tommy Kramer, @ G.B., 11/11/79 14 Wade Wilson, vs. Det., 11/6/88 93 COMPLETION PERCENTAGE Career (1,500 att.) Career (1,500 att.) 64.4 Daunte Culpepper, 1999-05 (1,678-2,607) 62.0 Brad Johnson, 1992-98, 2005-06

Warren Moon, 1995 Brett Favre, 2009 Tommy Kramer, @ Was., 11/2/86 (OT) Tommy Kramer, vs. Cle., 12/14/80 Joe Kapp, vs. Bal., 9/28/69 Brett Favre, vs. Ari., 11/7/10 Doug Williams, vs. T.B., 11/16/80 Drew Bledsoe, vs. Buf., 9/15/02 455 Troy Aikman, vs. Dal., 11/26/98 Most Seasons, 3,000+ Passing Yards Tommy Kramer, 1979-81, 1985-86 Daunte Culpepper, 2000, 2002-04 Most Games, 300+ Passing Yards, Career 19 Tommy Kramer, 1977-89 Daunte Culpepper, 1999-05 Warren Moon, 1994-95 Most Games, 300+ Passing Yards, Season Warren Moon, 1994 Daunte Culpepper, 2004 Brett Favre, 2009 Tommy Kramer, 198 Tommy Kramer, 1985 Daunte Culpepper, 2000 Most Consecutive Games, 300+ Passing Yards Daunte Culpepper, 2004 Randall Cunningham, 1998 Warren Moon, 1994 Warren Moon, 1995 Tommy Kramer, 1985 Longest Pass Completion (All TDs) 99 Gus Frerotte (to B. Berrian), vs. Chi., 11/30/08 Fran Tarkenton (to C. Ferguson), @ Chi., 11/11/62 *Teddy Bridgewater (to J. Wright), vs. N.Y.J., 12/7/14 Gus Frerotte (to B. Berrian), vs. Det., 10/12/08 Joe Kapp (to G. Washington), vs. Stl., 10/8/67 Warren Moon (to O. Ismail). vs. Det..9/10/95 Joe Kapp (to G. Washington), vs. Bal., 9/28/69 Brad Johnson (to J. Reed), @ Oak., 11/17/96 Daunte Culpepper (to R. Moss), @ Det., 12/19/04 Fran Tarkenton (to J. Gilliam), vs. Hou., 10/13/74 Jeff George (to M. Hatchette), vs. S.F., 10/24/99 Todd Bouman (to M. Bennett), @ Pit., 12/2/01 Brad Johnson (to K. Robinson), @ Det., 12/4/05 Opponent/Longest Pass Comp. (All TDs) 95 Lynn Dickey (to Steve Odom), vs. G.B., 10/2/77 Ken Anderson (to Billy Brooks), vs. Cin., 11/13/77 Rodney Peete (to Herman Moore), vs. Det., 10/31/93 AVERAGE GAIN

- 7.73 Daunte Culpepper, 1999-05 (2,607-20,162)
- 7 29 Wade Wilson, 1981-91 (1,665-12,135)
- 7.24 Fran Tarkenton, 1961-66, 1972-78 (4.569-33.098) 6.79 Tommy Kramer, 1977-89 (3,648-24,775)

Season (qualifiers)

- 8 72 Randall Cunningham, 1998 (425-3,704)
- 8 61 Daunte Culpepper, 2004 (548-4,717)
- 8 56 Jeff George, 1999 (329-2,816)
- 8.31 Daunte Culpepper, 2000 (474-3,937)

Game (20 att.)

- 14.0 Tommy Kramer, @ Was., 11/2/86 (35-490)
- 13.9
- Fran Tarkenton, vs. Det., 11/7/76 (25-347) Randall Cunningham, @ G.B., 10/5/98 13.8 (32-442)

Four or More Touchdown Passes Tommy Kramer, 1981 2 Warren Moon, 1995 Randall Cunningham, 1998 Randall Cunningham, 1998

Most Consecutive Games,

TOUCHDOWNS

Fran Tarkenton, 1961-66, 1972-78

Tommy Kramer, 1977-89

Daunte Culpepper, 1999-05

Daunte Culpepper, 2004 Randall Cunningham, 1998

Daunte Culpepper, 2000

Joe Kapp, vs. Bal., 9/28/69

Tommy Kramer, vs. G.B., 9/28/86

Tommy Kramer, vs. Chi., 11/28/82

Daunte Culpepper, vs. Dal., 9/12/04

Daunte Culpepper, @ Hou., 10/10/04

Daunte Culpepper, @ N.O., 10/17/04

4 Fran Tarkenton, vs. Chi., 9/17/61
 4 Fran Tarkenton, vs. LA Rams, 12/3/61
 4 Fran Tarkenton, @ Chi., 12/17/61

Gary Cuozzo, vs. Bal., 11/14/65 John Brodie, vs. S.F., 11/28/65

John Elway, @ Den., 11/18/84

Brett Favre, @ G.B., 9/21/97

Brad Johnson, @ T.B., 11/3/02

Drew Brees, vs. N.O., 12/18/11

Fran Tarkenton, 1961-66, 1972-78

Most Games, Four or More Touchdown

Tommy Kramer, 1977-89

6 Daunte Culpepper, 1999-05

Most Games, Four or More Touchdown

Randall Cunningham, 1998

Daunte Culpepper, 2004

Fran Tarkenton, 1961

Tommy Kramer, 1981

Gary Danielson, @ Det., 12/9/78

Warren Moon, 1995

33 Brett Favre, 2009

Career

239

159

135

39

34

33

33

7

6

5

5

5

Game, Rookie

Game, Opponent

5

5

5

5

5

Passes, Career

9

7

Passes, Season

4

4

3

3

Season

Game

Daunte Culpepper, 2004 Most Consecutive Games, Touchdown Pass

24 Daunte Culpepper, 2000-01

- 21 Daunte Culpepper, 2003-04
- 15 Brad Johnson, 1996-97
- 13 Fran Tarkenton, 1974-75
- HAD INTERCEPTED
- Career
 - 194 Fran Tarkenton, 1961-66, 1972-78
 - 157 Tommy Kramer, 1977-89
 - Daunte Culpepper, 1999-2005 86
- Season
 - 32
 - Fran Tarkenton, 1978
 - 26 Tommy Kramer, 1985 25 Fran Tarkenton, 1962
- Game
 - 5 Many Times, last time by Daunte Culpepper, @ Cin., 9/18/05

Game, Opponent

- 6 Vinny Testaverde, @ T.B., 10/23/88
- 5 Billy Wade, @ Chi., 11/11/62
- 5 Kim McQuilken, vs. Atl., 11/9/75
- 5 Eric Hipple, vs. Det., 9/25/83
- Ryan Fitzpatrick, vs. Stl., 12/11/05 5

Consecutive Attempts, No Interceptions

- 193 Warren Moon, 1995
- Randall Cunningham, 1997-98 162
- Brett Favre, 2009 159 156 Rich Gannon, 1990-91
- Most Attempts, No Interceptions, Game 63 Rich Gannon, @ N.E., 10/20/91

Most Attempts, No Interceptions,

- Game, Opponent
- 70 Drew Bledsoe, @ N.E., 11/13/94 LOWEST PERCENTAGE
 - PASSES INTERCEPTED

Career (1,500 att.)

- 2.9 Brad Johnson, 1992-98, 2005-06 (1,670-48)
 - 33 Daunte Culpepper, 1999-05, (2,607-86)
- Fran Tarkenton, 1961-66, 1972-78 4.2
- (4.569-194)
- Season (qualifiers) 1.3
 - Brett Favre, 2009 (531-7)
 - 1.4 Brad Johnson, 2005, (294-4)

* Denotes overtime

VIKINGS TEAM GUIDE | 207

Δ Tommy Kramer, 1979-82 RATING

Highest, Career (1,500 att.)

6

6

PASSING

13

Leading Team

6

5

- 91.5 82 5
- 80.2 Fran Tarkenton, 1961-66, 1972-78
- Highest, Season (qualifiers)
- 110.9 Daunte Culpepper, 2004 107.2 Brett Favre, 2009
- 106.0 Randall Cunningham, 1998
- 98.0 Daunte Culpepper, 2000

Game (20 att.)

- 157.2 Gus Frerotte, vs. S.F., 9/28/03
- Fran Tarkenton, vs. Hou., 10/13/74 151.8
- 151.3 Daunte Culpepper, vs. G.B., 12/24/04
- Daunte Culpepper, vs. Car., 11/19/00 151.1
- Warren Moon, vs. N.O., 11/19/95 150.3

ATTEMPTS Career

- 4.569
- 3.648 Tommy Kramer, 1977-89
- 2 607
- Season
- 606
- Warren Moon, 1994 601
- Tommy Kramer, 1981 593
- Game
 - 63
 - 62 Steve Dils, @ T.B., 9/5/81
 - 61

Game, Opponent

- 70
- 57
- 55
- Sam Bradford, @ Stl., 12/16/12 55

COMPLETIONS Career

Season

379

377

371

363

38

38

37

37

45

36

35

35

35

57.6

69.2

65.0

64.4

84 N

83.9

80.9

Season (qualifiers)

Game (20 attempts)

(1,036-1,670)

(2.635-4.569)

68.4 Brett Favre, 2009 (363-531)

Fran Tarkenton, 1961-66, 1972-78

Daunte Culpepper, 2004 (379-548)

Daunte Culpepper, 2003 (295-454)

Teddy Bridgewater, 2014 (259-402)

Randall Cunningham, @ T.B., 11/1/98 (21-25)

Fran Tarkenton, vs. Sea., 11/14/76 (26-31)

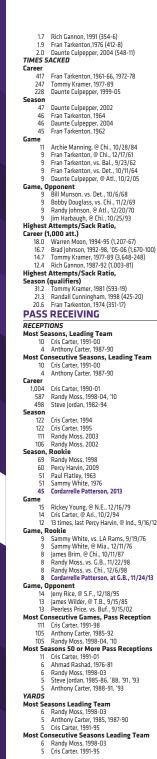
Christian Ponder, vs. Was., 11/7/13 (17-21)

88.0 Brett Favre, vs. Sea., 11/22/09 (22-25) 85.2 Brett Favre, @ Det., 9/20/09 (23-27)

Game

Gam

- 2,635
- 2 011 Tommy Kramer, 1977-89
- 1 678



EXECUTIVES

COACHES

STAFF

PLAYERS

ROOKIES

SEASON

014

RECORD!

PLAYOFF RECORDS

IISTORY

EXTRA POINTS

1,437 1,413	Randy Moss, 2000 Randy Moss, 1999
1,371	Cris Carter, 1995
Season,	
1,313	Randy Moss, 1998
906	Sammy White, 1976
867	Paul Flatley, 1963
Game 210	Sammy White, vs. Det., 11/7/76
204	Randy Moss, @ Chi., 11/14/99
202	Paul Flatley, @ S.F., 10/24/65
201	Sidney Rice, vs. Det., 11/5/09
Game, R	
210	Sammy White, vs. Det., 11/7/76
190	Randy Moss, @ G.B., 10/5/98
	1
in	Id a dd a meril
04.0	
1996	
200	
010	
<u> </u>	
1000	Callen (C)
-160	A A
120	
180	
6.53	
200	and the second se
in the second	
Deul Ele	Alex manufact the first 2000, manufact
	tley recorded the 1st 200+ receiv- game in franchise history.
	-
174 Como 0	Paul Flatley, vs. Det., 11/24/63 pponent
289	Jerry Rice, @ S.F., 12/18/95
249	Alshon Jeffrey, vs. Chi., 12/1/13
207	Calvin Johnson, vs. Det., 11/11/12
	Pass Reception (All TDs)
99	Bernard Berrian (from G. Frerotte),
	vs. Chi., 11/30/08
89	Charley Ferguson (from F. Tarkenton),
87	@ Chi., 11/11/62 Jarius Wright (from T. Bridgewater),
07	vs. N.Y.J., 12/7/14
86	Bernard Berrian (from G. Frerotte),
	vs. Det., 10/12/08
85	
	Gene Washington (from J. Kapp),
	vs. St.L., 10/8/67
85	vs. St.L., 10/8/67 Qadry Ismail (from W. Moon),
	vs. St.L., 10/8/67 Qadry Ismail (from W. Moon), vs. Det., 9/10/95
85 83	vs. St.L., 10/8/67 Qadry Ismail (from W. Moon),

4 Gene Washington, 1967-70

Cris Carter, 1990-01

Randy Moss, 2003

Anthony Carter, 1987-90

Randy Moss, 1998-04, '10

Anthony Carter, 1985-93

4

Career

12.383

9,316

7,635

1,632

Season

- Jake Reed (from B. Johnson), 82 @ Oak., 11/17/96
- 87 Randy Moss (from D. Culnenner) @ Det 12/19/04
- John Gilliam (from F. Tarkenton) 80 vs. Hou., 10/13/74
- Matthew Hatchette (from J. George), 80 vs. S.F., 10/24/99
- 80 Michael Bennett (from T. Bouman). @ Pit., (12/2/01)
- 80 Koren Robinson (from B. Johnson), @ Det., 12/4/05

Most Seasons.

1.000+ Yards Pass Receiving

- 8 Cris Carter, 1993-00
- 6 Randy Moss, 1998-03
- lake Reed, 1994-97 4 Most Games, 100+ Yards, Career

41 Randy Moss, 1998-04

- 40 Cris Carter, 1990-01
- 22 Anthony Carter, 1985-93

Most Games, 100+ Yards, Season

- 8 Randy Moss, 2000
- 8 Randy Moss, 2003
- 7 Randy Moss, 1999

7 Randy Moss. 2002 6 Cris Carter 2000

- Most Consecutive Games, 100+ Yards
 - Jake Reed, 1997 4 4 Cris Carter, 1999
 - 4 Randy Moss, 2000
 - Randy Moss, 2003
- AVERAGE GAÍN

Career (200 receptions)

16.8 Hassan Jones, 1986-92 (222-3,733)

- 16.3 Sammy White, 1976-86 (393-6,400)
- 16.0 Paul Flatley, 1963-67 (202-3,222)
- 16.0 Anthony Carter, 1985-93 (478-7,635) Season (25 receptions)
- 24.3 Anthony Carter, 1987 (38-923)

 - 22.2 John Gilliam, 1974 (26-577) 22.0 John Gilliam, 1972 (47-1.034)
- Game (3 receptions)
 - 54.3 Randy Moss, @ Dal., 11/26/98 (3-163)
 - 53.0 Leo Lewis, @ Was., 11/2/86 (3-159)
 - 44.0 Hassan Jones, @ Dal., 11/13/88 (3-132)
- TOUCHDOWNS
- Career
 - 110 Cris Carter, 1990-01
 - 97 Randy Moss, 1998-04, '10
 - Anthony Carter, 1985-93
 - 50 Sammy White, 1976-86
- Season 17
 - Cris Carter 1995 17 Randy Moss, 1998
 - 17 Randy Moss, 2003
 - Randy Moss, 2000 15
 - 13 Cris Carter, 1997
 - 13 Cris Carter, 1999
 - 13 Randy Moss, 2004
- Season, Rookie

Game

- Randy Moss, 1998 17

 - 4 Ahmad Rashad, vs. S.F., 9/2/79
 - 3 Jerry Reichow, @ Chi., 12/17/61
 - 3 Charley Ferguson, @ Chi., 11/11/62
 - 3 Gene Washington, vs. Cle., 11/9/69 3
 - Sammy White, @ Mia., 12/11/76 R
 - Sammy White, vs. Chi., 11/28/82 3
 - Cris Carter, vs. Mia., 9/25/94 Cris Carter, vs. Ind., 12/21/97 3
 - Randy Moss @ Dal 11/26/98 3
 - Randy Moss. vs. Chi., 12/6/98 3
 - Cris Carter, @ Chi., 11/14/99 3
 - Randy Moss, @ Det., 10/1/00 3

 - Randy Moss, vs. NYG, 11/19/01 3
- 3 Randy Moss, vs. S.F., 9/28/03 3 Marcus Robinson, vs. Cle., 11/27/05
- Game, Opponent
 - 3 Many times, last by Jordan Cameron, vs. Cle., 9/22/13
- Most Consecutive Games, Touchdown
- - Randy Moss, 1998 7
 - Cris Carter, 1999
 - 6 Cris Carter, 1996-97 6 Cris Carter, 1998-99
- RUSHING-RECEIVING
- Most Seasons Leading Team
 - 6 Chuck Foreman, 1973-78
 - Adrian Peterson, 2007-10, 2012-13 6
 - Bill Brown, 1964-66, 1968
- Most Consecutive Seasons Leading Team
 - Chuck Foreman, 1973-78 6
 - 4 Adrian Peterson, 2007-10
 - 3 Bill Brown, 1964-66
 - 3 Ted Brown, 1980-82
 - Anthony Carter, 1987-89 Cris Carter, 1993-95
- 3 ATTEMPTS

Career

- 2,262 Adrian Peterson, 2007-14 (ru-2,054, re-208) 1.911 Bill Brown, 1962-74 (ru-1,627, re-284)
- 1.865 Chuck Foreman, 1973-79 (ru-1,529, re-336) Season
 - 388 Adrian Peterson, 2012 (ru-348, re-40)
 - 384 Adrian Peterson, 2008 (ru-363, re-21)
 - Ted Brown, 1981 (ru-274, re-83) 357
 - Adrian Peterson, 2009 (ru-314, re-43) 357

Chuck Foreman, 1975 (ru-280, re-73) 353

- Season, Rookie
 - Adrian Peterson, 2007 (ru-238, re-19) 257
 - 219 Chuck Foreman, 1973 (ru-182, re-37) 218 Alfred Anderson, 1984 (ru-201, re-17)
- Game 39 Ted Brown, vs. T.B., 11/8/81 (ru-31, re-8) Chuck Foreman, vs. S.D., 11/23/75 37

STAFF COACHES EXECUTIVES

KICKOFF

ROOKIES

HISTI	
INTS	
A PO	

EXTR

37	(ru-33, re-4) Adrian Peterson, vs. Chi., 12/1/13
	(ru-35, re-2)
35	Chuck Foreman, vs. NYJ, 10/12/75 (ru-25, re-9)
35	Scottie Graham, vs. K.C., 12/26/93
35	(ru-33, re-2) Adrian Peterson, vs. G.B., 12/30/12
Concert	(ru-34, re-1) tive Attempts Without Fumble
532	Robert Smith, 9/8/96-10/25/98
399	Ted Brown, 10/18/81-9/8/83
YARDS Career	
12,407	Cris Carter, 1990-01 (ru-24, re-12,383)
11,905 9,475	Adrian Peterson, 2007-14 (ru-10,190, re-1,715) Randy Moss, 1998-04, '10 (ru-159, re-9,316
8,936	Chuck Foreman, 1973-79 (ru-5,879, re-3,05)
8,934	Bill Brown, 1962-74 (ru-5,757,re-3,177)
Season 2,314	Adrian Peterson, 2012 (ru-2,097, re-217
1,885	Adrian Peterson, 2008 (ru-1,760, re-125
1,869 1,819	Robert Smith, 2000 (ru-1,521, re-348) Adrian Peterson, 2009 (ru-1,383, re-436
1,761	Chuck Foreman, 1975 (ru-1,070, re-691)
Season,	Rookie
1,609 1,317	Adrian Peterson, 2007 (ru-1,341, re-268 Randy Moss, 1998 (re-1,313, ru-4)
1,163	Chuck Foreman, 1973 (ru-801, re-362)
Game 315	Adrian Peterson, vs. S.D., 11/4/07
	(ru-296, re-19)
265	Chuck Foreman, @ Phi., 10/24/76 (ru-200, re-65)
256	Darrin Nelson, vs. G.B., 11/13/83
	(ru-119, re-137)
PUNT	ING
PUNTS Career	
720	Greg Coleman, 1978-87
623 386	Chris Kluwe, 2005-12 Mitch Berger, 1996-01
Season	-
93 91	Chris Kluwe, 2006
90	Greg Coleman, 1983 Greg Coleman, 1979
90	Harry Newsome, 1993
Season, 75	Jeff Locke, 2013
73	Neil Clabo, 1975
71 Game	Chris Kluwe, 2005
12	Greg Coleman, @ G.B., 11/21/82
11 10	Bucky Scribner, @ Cle., 12/17/89 Neil Clabo, @ Det., 9/26/76
10	Greg Coleman, vs. Buf., 12/9/79
10 10	Mike Saxon, vs. G.B., 10/20/94
10	Chris Kluwe, @ G.B., 12/21/06 Chris Kluwe, vs. NYG, 12/13/10
Game, O	pponent
12 11	Tom Blanchard, @ N.O., 11/16/75 King Hill, @ Stl., 10/19/69
Longest	Punt
84 77	Harry Newsome, @ Pit., 12/20/92 Mike Mercer, @ G.B., 9/16/62
Longest	Punt, Opponent
82 75	Tommy Davis, @ S.F., 9/30/62 Boyd Dowler, vs. G.B., 10/22/61
AVERAC	E GROSS YARDS
Career (2 44.4	2 00 punts) Chris Kluwe, 2005-12 (623-27,683)
47.0	Ham Neurome 1000 03 (200 12 001)
43.5	Mitch Berger, 1996-01 (386-16,795)
5eason (47.6	(Qualifiers) Chris Kluwe, 2008 (73-3,473)
46.4	Bobby Walden, 1964 (72-3,341)
45.7 Season,	Chris Kluwe, 2011 (77-3,517) Rookie
44.2	Jeff Locke, 2013 (75-3,316)
44.1 41.1	Chris Kluwe, 2005 (71-3,130) Neil Clabo, 1975 (73-2,997)
41.1	punts)
Game (4	Chris Kluwe, @ Det., 9/16/07 (4-230)
Game (4 57.5	
Game (4 57.5 55.8	Mitch Berger, vs. Cin., 11/15/98 (4-223) Chris Kluwe, vs. T.B., 9/11/05 (4-217)
Game (4 57.5 55.8 54.3 Game, 0	Chris Kluwe, vs. T.B., 9/11/05 (4-217) pponent (4 punts)
Game (4 57.5 55.8 54.3 Game, 0 54.9	Chris Kluwe, vs. T.B., 9/11/05 (4-217) pponent (4 punts) Mike Scifres, vs. S.D., 11/4/07
Game (4 57.5 55.8 54.3 Game, 0 54.9 54.8 54.8 54.7	Chris Kluwe, vs. T.B., 9/11/05 (4-217) pponent (4 punts)

37.2	Chris Kluwe, 2005-12 (623-23,210)
35.3	Harry Newsome, 1990-92 (308-10,879)
Season	
41.8	Bobby Walden, 1964 (72-3,010)
39.7	Chris Kluwe, 2012 (72-2,856)
39.2	Jeff Locke, 2013 (75-2,938)
48.3	4 punts) Mitch Berger, vs. Cin., 11/15/98 (4-193)
47.8	Greg Coleman, vs. Pit., 9/21/86 (4-191)
47.5	Chris Kluwe, vs. Ari., 10/9/11 (4-190)
Game, O)pponent (4 punts)
48.8	Britton Colquitt, vs. Den., 12/4/11 (6-293)
HAD BL	DCKED
Career	Crea Calaman 1070 07
3 2	Greg Coleman, 1978-87 Many Players
Season	Mally Players
2	Mike Mercer, 1961
2	Neil Clabo, 1975
2	Mike Wood, 1978
2	Bucky Scribner, 1988
2	Mitch Berger, 1996
MOST LO	nsecutive Punts, None Blocked Greg Coleman, 1979-87
INSIDE	
Career	
198	Chris Kluwe, 2005-12
155	Greg Coleman, 1978-87
109 Season	Mitch Berger, 1996-01
34	Chris Kluwe, 2007
32	Chris Kluwe, 2010
28	Greg Coleman, 1983
28	Mike Saxon, 1994 Chris Kluwe, 2006
28 Game	Chris Kluwe, 2006
5	Fred Cox, vs. LA Rams, 11/3/63
5	Mike Saxon, vs. N.O., 11/6/94
5	Mitch Berger, @ Chi., 9/15/96
5	Mitch Berger, @ Ind., 12/24/00
5 Eowort	Chris Kluwe, vs. Atl., 9/9/07 Touchbacks in a Season
	im 30 punts)
1	King Hill, 1968
2	
2	John McCormick, 1962
2	Bobby Walden, 1967
2 2	Bobby Walden, 1967 Greg Coleman, 1984
2 2 2	Bobby Walden, 1967 Greg Coleman, 1984 Chris Kluwe, 2012
2 2 2 PUNT	Bobby Walden, 1967 Greg Coleman, 1984 Chris Kluwe, 2012 RETURNS
2 2 2 PUNT Most Se	Bobby Walden, 1967 Greg Coleman, 1984 Chris Kluwe, 2012 RETURNS asons Leading Team
2 2 2 PUNT	Bobby Walden, 1967 Greg Coleman, 1984 Chris Kluwe, 2012 RETURNS asons Leading Team Charlie West, 1968-72
2 2 2 PUNT Most Se 5 5	Bobby Walden, 1967 Greg Coleman, 1984 Chris Kluwe, 2012 RETURNS asons Leading Team Charlie West, 1968-72 Leo Lewis, 1987-91 David Palmer, 1994-98
2 2 PUNT Most Se 5 5 Most Co	Bobby Walden, 1967 Greg Coleman, 1984 Chris Kluwe, 2012 * RETURNS asons Leading Team Charlie West, 1968-72 Leo Lewis, 1987-91 David Palmer, 1934-98 nsecutive Seasons Leading Team
2 2 2 PUNT Most Se 5 5 5 Most Co 5	Bobby Walden, 1967 Greg Coleman, 1984 Chris Kluwe, 2012 RETURNS asons Leading Team Charlie West, 1968-72 Leo Lewis, 1987-91 David Palmer, 1994-98 nsecutive Seasons Leading Team Charlie West, 1968-72
2 2 PUNT Most Se 5 5 Most Co 5 5	Bobby Walden, 1967 Greg Coleman, 1984 Chris Kluwe, 2012 RETURNS asons Leading Team Charlie West, 1968-72 Leo Lewis, 1987-91 David Palmer, 1994-98 nsecutive Seasons Leading Team Charlie West, 1968-72 Leo Lewis, 1987-91
2 2 2 PUNT Most Se 5 5 5 Most Co 5	Bobby Walden, 1967 Greg Coleman, 1984 Chris Kluwe, 2012 * RETURNS asons Leading Team Charlie West, 1968-72 Leo Lewis, 1987-91 David Palmer, 1994-98 msecutive Seasons Leading Team Charlie West, 1968-72 Leo Lewis, 1987-91 David Palmer, 1994-98
2 2 PUNT Most Se 5 5 5 Most Co 5 5 5 8 RETURN Career	Bobby Walden, 1967 Greg Coleman, 1984 Chris Kluwe, 2012 RETURNS asons Leading Team Charlie West, 1968-72 Leo Lewis, 1987-91 David Palmer, 1934-98 nsecutive Seasons Leading Team Charlie West, 1968-72 Leo Lewis, 1987-91 David Palmer, 1934-98 <i>U</i> S
2 2 2 PUNT Most Se 5 5 Most Co 5 5 8 <i>RETURN</i> Career 194	Bobby Walden, 1967 Greg Coleman, 1984 Chris Kluwe, 2012 RETURNS asons Leading Team Charlie West, 1968-72 Leo Lewis, 1987-91 David Palmer, 1994-98 <i>US</i> Leo Lewis, 1981-91
2 2 2 PUNT Most Se 5 5 Most Co 5 5 RETURN Career 194 162	Bobby Walden, 1967 Greg Coleman, 1984 Chris Kluwe, 2012 RETURNS asons Leading Team Charlie West, 1968-72 Leo Lewis, 1987-91 David Palmer, 1994-98 VS Leo Lewis, 1987-91 David Palmer, 1994-00
2 2 2 PUNT Most Se 5 5 Most Co 5 5 8 <i>RETURN</i> Career 194 162 123	Bobby Walden, 1967 Greg Coleman, 1984 Chris Kluwe, 2012 * RETURNS asons Leading Team Charlie West, 1968-72 Leo Lewis, 1987-91 David Palmer, 1994-98 mecutive Seasons Leading Team Charlie West, 1968-72 Leo Lewis, 1987-91 David Palmer, 1994-98 US Leo Lewis, 1981-91 David Palmer, 1994-00 Charlie West, 1968-73
2 2 2 PUNT Most Se 5 5 Most Co 5 5 5 RETURN Career 194 162 22 3 5 Season 5 5	Bobby Walden, 1967 Greg Coleman, 1984 Chris Kluwe, 2012 PETURNS asons Leading Team Charlie West, 1968-72 Leo Lewis, 1987-91 David Palmer, 1994-98 VS Leo Lewis, 1987-91 David Palmer, 1994-98 VS
2 2 2 PUNT Most Se 5 5 Most Co 5 5 5 RETURN Career 194 162 22 3 5 Season 5 5	Bobby Walden, 1967 Greg Coleman, 1984 Chris Kluwe, 2012 * RETURNS asons Leading Team Charlie West, 1968-72 Leo Lewis, 1987-91 David Palmer, 1994-98 mecutive Seasons Leading Team Charlie West, 1968-72 Leo Lewis, 1987-91 David Palmer, 1994-98 US Leo Lewis, 1981-91 David Palmer, 1994-00 Charlie West, 1968-73
2 2 2 PUNT Most See 5 5 Most Co 5 5 RETURN Career 194 162 123 Season 58 48	Bobby Walden, 1967 Greg Coleman, 1984 Chris Kluwe, 2012 RETURNS asons Leading Team Charlie West, 1968-72 Leo Lewis, 1987-91 David Palmer, 1994-98 mecutive Seasons Leading Team Charlie West, 1968-72 Leo Lewis, 1987-91 David Palmer, 1994-00 Charlie West, 1968-73 Leo Lewis, 1988 Kevin Miller, 1978 Manfred Moore, 1977
2 2 2 PUNT Most Se 5 5 5 5 5 5 5 5 5 5 5 5 5 5 5 5 5 5 5	Bobby Walden, 1967 Greg Coleman, 1984 Chris Kluwe, 2012 PETURNS asons Leading Team Charlie West, 1968-72 Leo Lewis, 1987-91 David Palmer, 1994-98 VS Leo Lewis, 1987-91 David Palmer, 1994-98 VS Leo Lewis, 1987-91 David Palmer, 1994-00 Charlie West, 1968-73 Leo Lewis, 1988 Kevin Miller, 1978 Manfred Moore, 1977 Pacheia
2 2 2 PUNT Most Se 5 5 5 Most Co 5 5 5 RETURN 194 162 123 3 Season 58 48 47 5 Season , 48	Bobby Walden, 1967 Greg Coleman, 1984 Chris Kluwe, 2012 RETURNS asons Leading Team Charlie West, 1968-72 Leo Lewis, 1987-91 David Palmer, 1994-98 WS Leo Lewis, 1987-91 David Palmer, 1994-98 WS Leo Lewis, 1987-91 David Palmer, 1994-00 Charlie West, 1968-73 Leo Lewis, 1988 Kevin Miller, 1978 Manfred Moore, 1977 Rookie Kevin Miller, 1978
2 2 2 PUNT Most Se 5 5 5 5 5 5 5 5 5 5 5 5 5 5 5 5 5 5 5	Bobby Walden, 1967 Creg Coleman, 1984 Chris Kluwe, 2012 RETURNS asons Leading Team Charlie West, 1968-72 Leo Lewis, 1987-91 David Palmer, 1994-98 ssecutive Seasons Leading Team Charlie West, 1968-72 Leo Lewis, 1987-91 David Palmer, 1994-98 VS Leo Lewis, 1981-91 David Palmer, 1994-90 Charlie West, 1968-73 Leo Lewis, 1988 Kevin Miller, 1978 Manfred Moore, 1977 Rookie Kevin Miller, 1978 Kevin Miller, 1978 Kevin Miller, 1978
2 2 2 2 2 2 2 2 2 2 2 3 5 5 5 5 5 5 5 7 8 8 7 194 162 123 5 8 8 48 47 5 5 8 8 48 47 5 5 30 30 0	Bobby Walden, 1967 Greg Coleman, 1984 Chris Kluwe, 2012 RETURNS asons Leading Team Charlie West, 1968-72 Leo Lewis, 1987-91 David Palmer, 1994-98 WS Leo Lewis, 1987-91 David Palmer, 1994-98 WS Leo Lewis, 1987-91 David Palmer, 1994-00 Charlie West, 1968-73 Leo Lewis, 1988 Kevin Miller, 1978 Manfred Moore, 1977 Rookie Kevin Miller, 1978 Keenan Howry, 2003 Leonard Willis, 1976
2 2 2 PUNT Most Se 5 5 Most Co 5 5 RETURN 194 162 123 Season 5 5 8 48 47 Season 5 5 3 Season 30 Game	Bobby Walden, 1967 Greg Coleman, 1984 Chris Kluwe, 2012 RETURNS asons Leading Team Charlie West, 1958-72 Leo Lewis, 1987-91 David Palmer, 1994-98 US Leo Lewis, 1987-91 David Palmer, 1994-98 US Leo Lewis, 1981-91 David Palmer, 1994-00 Charlie West, 1968-73 Leo Lewis, 1988 Kevin Miller, 1978 Manfred Moore, 1977 Rookie Kevin Miller, 1978 Keenan Howry, 2003 Leonard Willis, 1976 David Palmer, 1994
2 2 2 Most Se 5 5 5 5 5 6 5 5 7 5 7 6 7 7 8 7 8 7 8 7 8 8 8 8 4 7 7 5 8 8 8 4 7 7 5 5 5 5 5 5 5 5 5 5 5 5 5 5 5 5 5	Bobby Walden, 1967 Greg Coleman, 1984 Chris Kluwe, 2012 RETURNS asons Leading Team Charlie West, 1958-72 Leo Lewis, 1987-91 David Palmer, 1994-98 US Leo Lewis, 1987-91 David Palmer, 1994-98 US Leo Lewis, 1981-91 David Palmer, 1994-00 Charlie West, 1968-73 Leo Lewis, 1988 Kevin Miller, 1978 Manfred Moore, 1977 Rookie Kevin Miller, 1978 Keenan Howry, 2003 Leonard Willis, 1976 David Palmer, 1994
2 2 2 PUNT Most Se 5 5 Most Co 5 5 RETURN 194 162 123 Season 5 5 8 48 47 Season 5 5 3 Season 30 Game	Bobby Walden, 1967 Greg Coleman, 1984 Chris Kluwe, 2012 PETURNS asons Leading Team Charlie West, 1968-72 Leo Lewis, 1987-91 David Palmer, 1994-98 <i>US</i> Leo Lewis, 1987-91 David Palmer, 1994-98 <i>US</i> Leo Lewis, 1981-91 David Palmer, 1994-90 <i>US</i> Leo Lewis, 1981-91 David Palmer, 1994-90 Charlie West, 1968-73 Leo Lewis, 1988 Kevin Miller, 1978 Keonan Howry, 2003 Leonand Willis, 1978 David Palmer, 1994 Kevin Miller, 1978 Kevin Miller, 1974 Kevin Miller, 1975 Kevin Miller, 1974 Kevin Miller, 1974 K
2 2 2 PUNT Most Se 5 5 Most Co 5 5 5 8 <i>RETURN</i> 184 162 123 3 Season 5 8 48 47 5 5 30 30 30 Game 8 7 7 7	Bobby Walden, 1967 Greg Coleman, 1984 Chris Kluwe, 2012 RETURNS asons Leading Team Charlie West, 1958-72 Leo Lewis, 1987-91 David Palmer, 1994-98 US Leo Lewis, 1987-91 David Palmer, 1994-98 US Leo Lewis, 1981-91 David Palmer, 1994-00 Charlie West, 1968-73 Leo Lewis, 1988 Kevin Miller, 1978 Manfred Moore, 1977 Rookie Kevin Miller, 1978 Keenan Howry, 2003 Leonard Willis, 1976 David Palmer, 1994
2 2 2 Most Se 5 5 5 8 8 8 8 4 8 4 8 4 8 4 8 4 8 4 8 30 0 6 ame 8 7 7 7 7 7	Bobby Walden, 1967 Greg Coleman, 1984 Chris Kluwe, 2012 PETURNS asons Leading Team Charlie West, 1958-72 Leo Lewis, 1987-91 David Paimer, 1994-98 VS Leo Lewis, 1987-91 David Paimer, 1994-98 VS Leo Lewis, 1987-91 David Paimer, 1994-98 VS Leo Lewis, 1981-91 David Paimer, 1994-00 Charlie West, 1968-73 Leo Lewis, 1988 Kevin Miller, 1978 Manfred Moore, 1977 Rookie Kevin Miller, 1978 Keenan Howny, 2003 Leonard Willis, 1956 David Paimer, 1934 Kevin Miller, 1978 Kerin Miller, 1978 Kerin Miller, 1978 Kerin Miller, 1978 Kerin Miller, 1978 Kevin Miller, 1977 Robie Kevin Miller, 1973 Nafred Moore, vs. G.B., 10/2/77 Kevin Miller, vs. Bur, 12/2/79 Manfred Moore, vs. K. G.B., 10/2/77 Nate Jacque
2 2 2 Most Se 5 5 5 5 5 6 5 5 7 7 7 5 8 8 4 7 7 7 5 8 9 8 9 8 9 9 9 9 9 9 9 9 9 9 9 9 9 9	Bobby Walden, 1967 Greg Coleman, 1984 Chris Kluwe, 2012 RETURNS asons Leading Team Charlie West, 1968-72 Leo Lewis, 1987-91 David Palmer, 1994-98 VS Leo Lewis, 1987-91 David Palmer, 1994-98 VS Leo Lewis, 1987-91 David Palmer, 1994-98 VS Leo Lewis, 1981-91 David Palmer, 1994-00 Charlie West, 1968-73 Leo Lewis, 1988 Kevin Miller, 1978 Manfred Moore, 1977 Rookie Kevin Miller, 1978 Kevin Miller, 1978 Kevin Miller, 1978 Kevin Miller, 1979 Marked Moore, vs. G.B., 10/2/79 Nate Jacquet, vs. Chi., 11/25/01 Gramarillo, vs. Ari., 11/7/10 David Palmer, 1994
2 2 2 PUNT Most Se 5 5 5 Most Co 5 5 5 8 <i>RETUR</i> 194 162 123 162 123 Season 58 48 47 Season , 6 Game , 7 7 7 7 Game , 0	Bobby Walden, 1967 Greg Coleman, 1984 Chris Kluwe, 2012 PETURNS asons Leading Team Charlie West, 1958-72 Leo Lewis, 1987-91 David Palmer, 1994-98 US Leo Lewis, 1987-91 David Palmer, 1994-98 US Leo Lewis, 1987-91 David Palmer, 1994-90 Charlie West, 1968-73 Leo Lewis, 1988 Kevin Miller, 1978 Manfred Moore, 1977 Rookie Kevin Miller, 1978 Keena Howry, 2003 Leonard Willis, 1976 David Palmer, 1994 Kevin Miller, 0, 50, 8, 10/2/77 Kevin Miller, 0, 54, 11/2/701 Greg Camarillo, s, Ad1, 11/710 Jpponent Phillip Eps, © G.B., 11/21/82
2 2 2 PUNT Most Se 5 5 Most Co 5 5 8 <i>RETUR</i> 194 162 123 Season 58 48 47 Season 58 48 47 Season 30 Game 7 7 Game , C	Bobby Walden, 1967 Greg Coleman, 1984 Chris Kluwe, 2012 PETURNS asons Leading Team Chris Kluwe, 1968-72 Leo Lewis, 1987-91 David Palmer, 1994-98 US Leo Lewis, 1987-91 David Palmer, 1994-98 US Leo Lewis, 1987-91 David Palmer, 1994-98 US Leo Lewis, 1988-73 Leo Lewis, 1988-73 Kevin Miller, 1978 Kevin Miller, 1974 Kevin Miller, 1974 Kevin Miller, 1975 David Palmer, 1994 Kevin Miller, 2072 Leonard Willis, 1975 David Palmer, 1994 Philler, Eps, © C.B., 11/21/76 Robbie Martin, vs., Det., 10/21/84
2 2 2 Most Se 5 5 5 6 7 7 7 6 6 8 8 4 8 4 7 7 7 7 6 6 8 7 7 7 7 6 6 8 7 7 7 7 7 7	Bobby Walden, 1967 Greg Coleman, 1984 Chris Kluwe, 2012 RETURNS asons Leading Team Charlie West, 1968-72 Leo Lewis, 1987-91 David Paimer, 1994-98 VS Leo Lewis, 1987-91 David Paimer, 1994-98 VS Leo Lewis, 1987-91 David Paimer, 1994-98 VS Leo Lewis, 1987-91 David Paimer, 1994-00 Charlie West, 1968-73 Leo Lewis, 1988 Kevin Miller, 1978 Manfred Moore, 1977 Rookie Kevin Miller, 1978 Roperet Charle Moore, vs. G.B., 10/2/77 Real Equet, vs. Chi, 11/2/70 Phillip Eps, e. G.B., 11/2/178 Phillip Eps, e. G.B., 11/2/176 Phillip Eps, e. G.B., 11/2/176
2 2 2 PUNT Most Se 5 5 Most Co 5 5 5 8 <i>RETURN</i> 124 123 Season 58 48 47 Season 58 48 47 Season 50 Caree 7 7 7 Game , 0 7 7 7 7 7 7 7	Bobby Walden, 1967 Greg Coleman, 1984 Chris Kluwe, 2012 PETURNS asons Leading Team Charlie West, 1968-72 Leo Lewis, 1987-91 David Palmer, 1994-98 Use Use State Stat
2 2 2 PUNT Most Se 5 5 5 Most Co 5 5 S 5 RETUR 194 162 123 Season 48 47 Season 30 Game 8 7 7 7 Game , C Game , C S 7 5 5 5 5 5 5 5 5 5 5 5 5 5 5 5 5 5 5	Bobby Walden, 1967 Greg Coleman, 1984 Chris Kluwe, 2012 PETURNS asons Leading Team Charlie West, 1968-72 Leo Lewis, 1987-91 David Palmer, 1994-98 Use Use State Stat
2 2 2 PUNT Most Se 5 5 Most Co 5 5 5 8 <i>RETURN</i> 124 123 Season 58 48 47 Season 58 48 47 Season 50 Caree 7 7 7 Game , 0 7 7 7 7 7 7 7	Bobby Walden, 1967 Creg Coleman, 1984 Chris Kluwe, 2012 PETURNS asons Leading Team Charlie West, 1968-72 Leo Lewis, 1987-91 David Palmer, 1994-98 US Leo Lewis, 1987-91 David Palmer, 1994-98 US Leo Lewis, 1987-91 David Palmer, 1994-98 US Leo Lewis, 1981-91 David Palmer, 1994-90 Charlie West, 1968-73 Leo Lewis, 1988 Kevin Miller, 1978 Kevin Miller, 1978 Kevin Miller, 1978 Kevin Miller, 1978 Kevin Miller, 1924 Manfred Moore, USA Leo Lawis, 1981-81 David Palmer, 1994-90 Leo Lewis, 1988 Kevin Miller, 1978 Kevin Miller, 1978 Kevin Miller, 404 Kevin Miller, 404 Kevin Miller, 404 Manfred Moore, vs. C.B., 10/2/77 Kevin Miller, vs. Chi, 11/2/501 Creg Camarillo, vs. Ari, 11/7/10 Deponent Phillip Epsp. C.B., 11/2/176 Robbie Martin, vs. Det., 10/271/84 Evan Coper, e. Phil, 12/1/85 Charles Woodson, @ C.B., 12/21/06 INTERS
2 2 2 PUNT Most Se 5 5 Most Co 5 5 <i>RETURN</i> 162 123 Season 5 8 48 47 5 5 8 6 8 7 7 7 6 Game, 0 8 7 7 7 6 Game, 7 7 7 6 Game, 7 7 7 6 7 7 7 7 6 6 7 7 7 7 6 7 7 7 7 7	Bobby Walden, 1967 Greg Coleman, 1984 Chris Kluwe, 2012 PETURNS asons Leading Team Charlie West, 1968-72 Leo Lewis, 1987-91 David Palmer, 1994-98 Use Use State Stat
2 2 2 PUNT Most Se 5 5 5 Most Co 5 5 S RETUR 194 162 123 Season 58 48 47 Season , 30 Game , C Game , C Game , C Game , C Career 7 7 FAIR CA Career 7 7 7 FAIR CA Career 7 7 7 7	Bobby Walden, 1967 Greg Coleman, 1984 Chris Kluwe, 2012 PETURNS asons Leading Team Charlie West, 1968-72 Leo Lewis, 1987-91 David Palmer, 1994-98 US Leo Lewis, 1987-91 David Palmer, 1994-98 US Leo Lewis, 1981-91 David Palmer, 1994-00 Charlie West, 1968-73 Leo Lewis, 1988 Kevin Miller, 1978 Manfred Moore, 1977 Rookie Kevin Miller, 1978 Keenan Howry, 2003 Leonard Willis, 1976 David Palmer, 1994 Kevin Miller, 1978 Keenan Howry, 2003 Leonard Willis, 1976 David Palmer, 1934 Kevin Miller, 1978 Keenan Howry, S. C.B., 10/2/77 Kevin Miller, 1978 Keynan Miller, vs. Buf, 12/2/79 Manfred Moore, vs. C.B., 10/2/77 Kevin Miller, 0: A. Rams, 12/2/79 Manfred Moore, vs. C.B., 10/2/77 Kevin Miller, 0: A. Rams, 12/2/79 Manfred Moore, vs. C.B., 10/2/77 Kevin Miller, 0: A. Rams, 12/2/79 Manfred Moore, vs. C.B., 10/2/77 Kevin Miller, 0: A. Rams, 12/2/79 Manfred Moore, vs. C.B., 10/2/77 Kevin Miller, 0: A. Rams, 12/2/79 Manfred Moore, vs. C.B., 10/2/77 Kevin Miller, 0: A. Rams, 12/2/79 Manfred Moore, vs. C.B., 10/2/77 Kevin Miller, 0: A. Rams, 12/2/79 Manfred Moore, vs. C.B., 10/2/77 Kevin Miller, 0: A. Rams, 12/2/79 Manfred Moore, vs. C.B., 10/2/77 Kevin Miller, 0: A. Rams, 12/2/79 Manfred Moore, vs. C.B., 10/2/77 Kevin Miller, 0: A. Rams, 12/2/79 Manfred Moore, vs. C.B., 10/2/77 Kevin Miller, 0: A. Rams, 12/2/79 Manfred Moore, vs. C.B., 10/2/77 Kevin Miller, 0: A. Rams, 12/2/79 Manfred Moore, 0: A. Rams, 12/2/79 Manfred Moore, vs. C.B., 10/2/77 Kevin Miller, 0: A. Rams, 12/2/79 Manfred Moore, 0: A. Rams, 12/2/79 Manfred Moore, vs. C.B., 10/2/78 Kevin Miller, 0: A. Rams, 12/2/79 Marcus Sterels, 2010-14

38.2 Bobby Walden, 1964-67 (258-9,856)

76 Bobby Bryant, 1967-80 Season

	27 27	Leo Lewis, 1989 Marcus Sherels, 2012
	27	Marcus Sherels, 2013
	Game	
	5	Billy Butler, vs. Bal., 11/17/63 Anthony Carter, vs. T.B., 9/30/90
	5	Greg Camarillo, @ NYJ, 10/11/10
	5	Marcus Sherels, vs. Chi., 1/1/12 Marcus Sherels, @ Chi., 12/9/12
		pponent
	6	Bobby Engram, @ Chi., 9/15/96
)	YARDS Career	GAINED
	1,812	Leo Lewis, 1981-91
	1,610 1,196	David Palmer, 1994-00 Marcus Sherels, 2010-14
	Season	Harcus Sherens, 2010 14
	550 446	
	446 444	Leo Lewis, 1989 David Palmer, 1997
	Season,	ROOKIE
	247 239	Keenan Howry, 2003 Kevin Miller, 1978
	212	Eric Guliford, 1993
	Game 119	Marrie Charola @ NVC 10/21/12
	107	Marcus Sherels, @ NYG, 10/21/13 Charlie West, vs. Was., 11/3/68
	101	Leo Lewis, vs. T.B., 10/1/89
	Game, 0 176	Ipponent Reggie Bush, @ N.O., 10/6/08
	131	Dexter Carter, @ S.F., 10/3/93 Dexter Carter, @ S.F., 12/18/95
	126	Dexter Carter, @ S.F., 12/18/95 Punt Return
	98	Charlie West, vs. Was., 11/3/68 (td)
	91	Nate Burleson. @ Ind., 11/8/04 (td)
	86 82	Marcus Sherels, @ NYG, 10/21/13 (td) Bernard Berrian, @ Ari., 12/14/08 (td)
	81	Hugh McElhenny, @ Chi., 12/17/61 (td)
	81 78	Bob Grim, vs. NYG, 11/5/67
	77	Leo Lewis, vs. Atl., 11/22/87 (td) Marcus Sherels, @ Det., 9/30/12 (td)
	76	Ed Sharockman, vs. LA Rams, 10/16/66
	74 Longest	David Palmer, @ Det., 11/23/95 (td) Punt Return, Opponent (All TDs)
	93	Micah Hyde, vs. G.B., 10/27/13
	89 87	Devin Hester, @ Chi., 10/14/07 Eddie Payton, @ Det., 12/17/77
		GE YARDAGE
	Career (10.5	50 returns) Marcus Sherels, 2010-14 (114-1,196)
_	10.4	Mewelde Moore, 2004-07 (74-768)
	9.9 9.9	David Palmer, 1994-00 (162-1,610)
		Bill Butler, 1963-64 (55-545) (Qualifiers)
	15.2	Marcus Sherels, 2013 (22-335)
	13.2 13.1	David Palmer, 1995 (26-342) David Palmer, 1997 (34-444)
	Season,	Rookie (Qualifiers)
	10.4 10.0	Tommy Mason, 1961 (14-146)
	7.9	Charlie West, 1968 (20-201) Nick Davis, 2002 (24-190)
		returns) Charlie West, vs. Was., 11/3/68 (3-107)
	35.6 29.8	Marcus Sherels, @ NYG, 10/21/13 (4-119)
	29.0	Mewelde Moore, @ NYG, 11/13/05 (3-87)
	35.2	Pponent (3 returns) Reggie Bush @ N.O., 10/6/08 (5-176)
	TOUCHE	
	Career 2	David Palmer, 1994-00
	2	Mewelde Moore, 2004-07
	2	Marcus Sherels, 2010-14 Billy Butler, 1962-64
	1	Leo Lewis, 1981-91
	1	Hugh McElhenny, 1961-62 Charlie West, 1968-73
	1	Randy Moss, 1998-04, '10
	1	Nate Burleson, 2003-05
	1 Season	Bernard Berrian, 2008-11
	1	Hugh McElhenny, 1961
	1	Billy Butler, 1963 Charlie West, 1968
	1	Leo Lewis, 1987
	1	David Palmer, 1995
	1	David Palmer, 1996 Randy Moss, 1999
	1	Nate Burleson, 2004
	1	Mewelde Moore, 2005 Mewelde Moore, 2006
	i 1	Mewelde Moore, 2006 Bernard Berrian, 2008

1 Marcus Sherels, 2012 1 Marcus Sherels, 2013

25 5

74.8

Charlie West, 1968-73 (78-1,991)

Game Hugh McElhenny, 81 yds, @ Chi., 12/17/61 Billy Butler, 60 yds, vs. S.F., 9/29/63 Charlie West, 98 yds, vs. Was., 11/3/68 Leo Lewis, 78 yds, vs. Atl., 11/22/87 David Palmer, 74 yds, @ Det., 11/23/95 David Palmer, 69 yds, @ NYG, 9/29/96 Randy Moss, 64 yds, @ K.C., 12/12/99 Nate Burleson, 91 yds, @ Ind., 11/8/04 Mewelde Moore, 71 yds, @ NYG, 11/13/05 Mewelde Moore, 71 yds, vs. N.E., 10/30/06 Bernard Berrian, 82 yds, @ Ari., 12/14/08 Marcus Sherels, 77 yds, @ Det., 12/30/12 Marcus Sherels, 86 yds, @ NYG, 10/21/13 **KICKOFF RETURNS** Most Seasons Leading Team Darrin Nelson, 1983-84, '89, '91-92 4 Oadry Ismail. 1993-96 4 Percy Harvin, 2009-12 Most Consecutive Seasons Leading Qadry Ismail, 1993-96 4 Percy Harvin, 2009-12 4 Billy Butler, 1962-64 3 Brent McClanahan, 1973-75 3 RETURNS Career 159 Darrin Nelson, 1982-89, 1991-92 Qadry Ismail, 1993-96 147 145 David Palmer, 1994-00 Season 53 Eddie Payton, 1980 53 George "Buster" Rhymes, 1985 50 David Palmer, 1998 Game 9 Nate Jacquet, @ Phi., 11/11/01 Qadry Ismail, @ Det., 11/23/95 8 Troy Walters, vs. G.B., 12/17/00 Troy Walters, @ N.O., 10/7/01 Nate Jacquet, vs. Jax.., 12/23/01 Bethel Johnson, vs. Stl., 12/31/06 8 Lorenzo Booker, vs. Chi., 12/20/10 Game, Opponent Vernon Turner, @ T.B., 10/30/94 8 Tyrone Hughes, @ N.O., 11/19/95 8 Roell Preston, @ G.B., 10/5/98 8 8 Corey Harris, @ Bal., 12/13/98 Charlie Rogers, vs. Buf., 9/15/02 8 Ahmad Bradshaw, @ NYG, 11/25/07 8 Domenik Hixon, vs. NYG, 1/3/10 8 YARDS Career 3 623 Darrin Nelson, 1982-89, 1991-92 3 274 David Palmer, 1994-00 Oadry Ismail, 1993-96 Season 1.393 Cordarrelle Patterson, 2013 1.345 Buster Rhymes, 1985 1,221 Koren Robinson, 2005 Game 237 Nate Jacquet, @ Phi., 11/11/01 228 Cordarrelle Patterson, vs. G.B., 10/27/13 Bethel Johnson, vs. Stl., 12/31/06 225 Game, Opponent 256 Roell Preston, @ G.B., 10/5/98 249 Devin Hester, @ Chi., 9/15/13 243 Corey Harris, @ Bal., 12/13/98 Longest Kickoff Return 109 Cordarrelle Patterson, vs. G.B., 10/27/13 (td) 105 Percy Harvin. @ Det., 9/30/12 (td) Cordarrelle Patterson, @ Chi., 9/15/13 (td) 105 Aundrae Allison, vs. Det., 12/2/07 (td) 104 Percy Harvin, @ Atl., 11/27/11 104 Percy Harvin, @ S.D., 9/11/11 (td) 103 101 Lance Rentzel, vs. Bal., 11/14/65 (td) Percy Harvin, vs. S.F., 9/27/09 (td) 101 99 Eddie Payton, vs. Oak., 9/14/81 (td) 96 Clinton Jones, vs. NYG 11/5/67 (td) Longest Kickoff Return. Opponent (All TDs) 103 Abe Woodson, @ S.F., 9/29/63 Don McCall, @ Pit., 11/23/69 101 Dave Hampton, @ G.B., 10/4/70 101 101 Roell Preston, @ G.B., 10/5/98

AVERAGE VARDAGE

Career (75 returns)

- 29.4 Cordarrelle Patterson, 2013-14 (77-2,264) 27.9 Percy Harvin, 2009-12 (114-3,183)
- Clinton Jones, 1967-72 (89-2,209) 22.8 Darrin Nelson, 1982-89, '91-92 (159-3.619) Season (Oualifiers) Cordarrelle Patterson, 2013 (43-1,393) 32.4 Aundrae Allison, 2007 (20-574) 28.7 Percy Harvin, 2009 (42-1,156) Game (3 returns) 49.7 Cordarrelle Patterson, @ Chi., 9/15/13 (3-149) 48 N Aundrae Allison, vs. Det., 12/2/07 (3-144) 45.6 Cordarrelle Patterson, vs. G.B., 10/27/13 (5-228) Game, Opponent (3 returns) Tyrone Hughes, vs. N.O., 11/28/93 (3-171) 57.0 Devin Hester, @ Chi., 9/15/13 (5-249) 49.8 TOUCHDOWNS Career 5 Percy Harvin, 2009-12 Season Percy Harvin, 2009 2 Cordarrelle Patterson, 2013 Game Bill Brown, 78 yds, @ LA, 10/20/63 1 Lance Rentzel, 101 yds, vs. Bal., 11/14/65 Clint Jones, 96 yds, vs. NYG, 11/5/67 Keith Nord, 70 yds, @ Was., 11/2/80 Eddie Payton, 99 yds, vs. Oak., 9/14/81 Herschel Walker, 93 yds, @ Phi., 11/19/89 David Palmer, 88 yds, @ Bal., 12/13/98 Robert Tate, 76 yds, @ K.C., 12/12/99 Moe Williams, 85 yds, @ NYG, 12/26/99 Koren Robinson, 86 yds, @ NYG, 11/13/05 Audrae Allison, 104 yds, vs. Det., 12/2/07 Percy Harvin, 101 yds, vs. S.F., 9/27/09 Percy Harvin, 88 yds, @ Pit., 10/25/09 Percy Harvin, 95 yds, vs. Dal., 10/17/10 Percy Harvin, 103 yds, @ S.D., 9/11/11 Percy Harvin, 105 yds, @ Det., 9/30/12 Cordarrelle Patterson, 105 yds, @ Chi., 9/15/13 Cordarrelle Patterson, 109 vds, vs. G.B., 10/27/13 Game, Opponent Many times, last by Jacoby Jones, @ Bal., 12/8/13 COMBINED KICK RETURNS MOST RETURNS Career 307 David Palmer, 1994-00 (p-162, k-145) Leo Lewis, 1981-91 (p-194, k-8) 202 201 Charlie West, 1968-73 (p-123, k-78) Season Kevin Miller, 1978 (p-48, k-40) 88 Eddie Payton, 1980 (p-34, k-53) 87 78 David Palmer, 1998 (p-28, k-50) Game David Palmer, vs. G.B.,12/1/97 (p-5, k-6) 11 10 Darrin Nelson, vs. Chi., 11/25/84 (p-3, k-7) Game, Opponent Tyrone Hughes, vs. Chi., 11/9/97 (p-5, k-5) YARDS GAINED Career David Palmer, 1994-00, (p-1,610, k-3,274) Darrin Nelson, 1982-89, 1991-92 4.884 3.932 (p-313, k-3,619) Qadry Ismail, 1993-96 (k-3,273) 3.273 Season 1.465 David Palmer, 1998 (p-289, k-1,176) 1,435 Eddie Payton, 1980 (p-251, k-1,184) 1,393 Cordarrelle Patterson, 2013 (p-0, k-1,393) Gam 237 Nate lacquet, @ Phi., 11/11/01 (p-0, k-237) 228 Cordarrelle Patterson, vs. G.B., 10/27/13 (n-0, k-228) 225 Bethel Johnson, vs. Stl., 12/31/06 (p-0, k-225) Game, Opponent Eddie Payton, @ Det., 12/17/77 289 (n-105, k-184) TOUCHDOWNS Career 5 Percy Harvin, 2009-12 (p-0, k-5) David Palmer, 1994-00 (p-2, k-1) 3 Mewelde Moore, 2004-07 (p-2, k-0) Marcus Sherels, 2010-13 (p-2, k-0) 2 Cordarrelle Patterson, 2013 (p-0, k-2) 2 Season Percy Harvin, 2009 (k-2) 2 Cordarrelle Patterson, 2013 (k-2) Game Many times, last by Cordarrelle Patterson, vs. G.B., 10/27/13 Game, Opponent

Rushing, receiving, interception returns, kickoff returns, punt returns and fumble returns Most Seasons Leading Team 6 Chuck Foreman, 1973-78 4 Bill Brown, 1964-66, 1968 **Consecutive Seasons Leading Team** 6 Chuck Foreman, 1973-78 Many times, last by Percy Harvin, 2009-11 **ATTEMPTS** Career 2.279 Adrian Peterson, 2007-2014 Bill Brown, 1962-74 1.931 Chuck Foreman, 1973-79 1.867 Season 388 Adrian Peterson, 2012 385 Adrian Peterson, 2008 357 Ted Brown, 1981 357 Adrian Peterson, 2009 Game 39 Ted Brown vs. T.B 11/8/81 (ru-31, re-8) 37 Chuck Foreman vs. S.D., 11/23/75 (ru-33, re-4) Adrian Peterson, vs. Chi. 37 12/1/13 (ru-35, re-2) YARDS Career 12,410 Cris Carter, 1990-01 12,333 Adrian Peterson, 2007-14 10.365 Darrin Nelson, 1982-89, 1991-92 Season 2,314 Adrian Peterson, 2012 (ru-2,097, re-217) 2 081 Percy Harvin 2009 (ru-135 re-790 rt-1 156) 2.051 Herschel Walker, 1990 (ru-770, re-315, rt-966) 2.021 Adrian Peterson, 2007 (ru-1.341, re-268, rt-412) Cordarrelle Patterson, 2013 2.020 (ru-158, re-469, rt-1,393) Season, Rookie Percy Harvin, 2009 2.081 (ru-135, re-790, rt-1.156) 2.021 Adrian Peterson, 2007 (ru-1.341, rt-412, re-268) 2.020 Cordarrelle Patterson, 2013 (ru-158, re-469, rt-1,393) Game 361 Adrian Peterson, @ Chi., 10/14/07 (ru-224, rt-128, re-9) Adrian Peterson, vs. S.D. 315 11/4/07 (ru-296, re-19) 278 Darrin Nelson, vs. G.B. 11/13/83 (ru-119, re-137, rt-22) INTERCEPTIONS BY Most Seasons Leading Team 4 Ed Sharockman, 1962-63, 1965, 1970 4 Bobby Bryant, 1968, 1972, 1977-78 4 Joey Browner, 1987, 1989-91 Antoine Winfield, 2004, '06, '08, '12 4 Most Consecutive Seasons Leading Team Joey Browner, 1989-91 3 3 Darren Sharper, 2005-07 Career 53 Paul Krause, 1968-79 51 Bobby Bryant, 1967-80 Ed Sharockman, 1962-72 40 Season Paul Krause, 1975 10 9 Orlando Thomas, 1995 9 Brian Russell, 2003 9 Darren Sharper, 2005 Bobby Bryant, 1969 8 Issiac Holt, 1986 8 8 Carl Lee. 1988 8 Audray McMillian, 1992 8 Corey Chavous, 2003 Game 3 Many times, last time by Darren Sharper, @ NYG, 11/13/05 Game, Opponent Many times, last time by Deltha O'Neal, 3 @ Cin., 9/18/05 **Consecutive Games With Interception** Paul Krause, 1968 6

2 Eddie Payton, @ Det., 12/17/77 (p-1,k-1)

2 Reggie Bush, @ N.O., 10/6/08 (p-2)

COMBINED NET YARDS

- 6 Brian Russell, 2003
- 4 Issiac Holt, 1986

IISTORY

COACHES

STAFF

PLAYERS

ROOKIES

- PLAYOFF RECORDS

VARDS Career Paul Krause, 1968-79 852 804 Ed Sharockman, 1962-72 Bobby Bryant, 1967-80 749 Season 276 Darren Sharper, 2005 747 Jimmy Hitchcock, 1998 236 Charlie West, 1971 Game 123 Darren Sharper, @ NYG, 11/13/05 Dwight Smith, @ NYG, 11/25/07 112 97 Reggie Rutland, vs. LA Rams, 12/15/91 Game, Opponent 151 Tommy Myers, @ N.O., 9/3/78 116 Marcus Turner, @ NY Jets, 11/20/94 Longest Returns 97 Reggie Rutland, vs. LA Rams, 12/15/91 (td) Walker Lee Ashley, vs. Chi., 12/19/88 (td) Dwight Smith, @ NYG, 11/25/07 (td) 94 93 Darren Sharper, @ NYG, 11/13/05 (td) 92 Issiac Holt, vs. Det., 10/8/89 (td) Charlie West, @ Chi., 12/19/71 90 89 88 Darren Sharper, vs. T.B., 9/11/05 (td) 84 Jack Del Rio, @ Chi., 11/2/92 (td) 81 Dewayne Washington, @ Chi., 9/18/94 (td) 81 Harrison Smith, @ Stl., 9/7/14 (td) Longest Return, Opponent (all TDs) Barry Wilburn, vs. Was., 12/26/87 100 Tommy Myers, @ N.O., 9/3/78 97 TOUCHDOWNS Career 3 Rip Hawkins, 1961-65 3 Ed Sharockman, 1962-72 3 Bobby Bryant, 1967-80 Joey Browner, 1983-91 3 Audray McMillian, 1989-93 R Dewayne Washington, 1994-97 Jimmy Hitchcock, 1998-99 R 3 Darren Sharper, 2005-08 3 R Harrison Smith, 2012-14 Season Jimmy Hitchcock, 1998 3 Rip Hawkins, 1964 Carl Lee, 1988 Audray McMillian, 1992 Anthony Parker, 1994 Dewayne Washington, 1994 Darren Sharper, 2005 Kevin Williams, 2007 Harrison Smith. 2012 PASSES DEFENSED Most Seasons Leading Team 4 Carl Lee 4 Bobby Bryant 4 Antoine Winfield Most Consecutive Seasons Leading Team Nate Wright, 1976-77 Carl Lee, 1987-88 2 Jimmy Hitchcock, 1998-99 Brian Williams, 2002-03 2 Antoine Winfield, 2008-09 Xavier Rhodes, 2013-14 2 Career 128 Carl Lee, 1983-93 99 Antoine Winfield, 2004-12 77 Bobby Bryant, 1968-80 Season Jimmy Hitchcock, 1998 30 Xavier Rhodes, 2013 23 Carl Lee, 1988 Game Nate Wright, vs. N.O., 9/12/76 6 Bobby Bryant, vs. N.O., 11/16/75 9 times, last Fred Smoot, vs. N.O., 9/25/05 **FUMBLES** OPPONENTS' FUMBLES RECOVERED Career 28 Jim Marshall, 1961-79 23 Carl Eller, 1964-78 19 Matt Blair, 1974-85 18 Alan Page, 1967-78

4 Carl Lee 1988

Orlando Thomas 1995

4

Season

- Don Hultz 1963 q
 - Alan Page, 1970 7
 - Fred McNeil, 1978 6

- Game
- 3 Joey Browner, vs. S.F., 9/8/85 Many times, last by Anthony Barr, @ Buf., 10/19/14 Longest Fumble Returns (All TDs) Dwayne Rudd, vs. Chi., 12/6/98 94 Ed Sharockman, @ Det., 12/9/62 88 77 Kevin Williams, vs. Jax.., 11/28/04 70 Paul Krause, @ Det., 12/14/75 65 Alan Page, @ Chi., 10/11/70 65 Willie Teal, @ Phi., 12/1/85 Longest Fumble Returns, Opponents (All TDs) Adrian Wilson, vs. Ari., 11/26/06
 Aeneas Williams, @ Stl., 11/30/03 Bobby Jackson, vs. NY Jets, 12/26/82 80 **OPPONENTS' FUMBLES RETURNED FOR TOUCHDOWNS** Career Roy Winston, 1962-76 2 2 Paul Krause, 1968-79 Charlie Johnson, 1982-84 Chris Martin, 1983-88 Henry Thomas, 1987-92 Anthony Parker, 1992-94 Orlando Thomas, 1995-01 Dwavne Rudd, 1997-00 2 Kevin Williams, 2003-12 Antoine Winfield, 2004-12 Season Dwayne Rudd, 1998 2 SACKS Most Seasons Leading Team q John Randle, 1991, 1993-00 Jim Marshall, 1961-66 Alan Page, 1967-68, 1971, 1975-77 6 6 Chris Doleman. 1987-90. 1992-93 6 lared Allen, 2008-13 Most Consecutive Seasons Leading Team John Randle, 1993-00 8 Jim Marshall, 1961-66 6 6 lared Allen, 2008-13 4 Doug Martin, 1980-83 Chris Doleman, 1987-90 Δ TOTAL SACKS

Career

130.0 Carl Eller, 1964-78

Jim Marshall, 1961-79

- John Randle, 1990-00 114.0
- Season
 - 22.0 Jared Allen, 2011
 - 21.0 Chris Doleman, 1989
 - 18.0 Alan Page, 1976 Keith Millard, 1989
 - 18.0
- Game
 - 5.0 Randy Holloway, vs. Atl., 9/16/84 Jared Allen, vs. G.B., 10/5/09
 - 45 4 N
 - Many times, last by Kevin Williams, vs. Det., 10/12/08
- Game, Rookie
 - 3.0 Kevin Williams, @ Ari., 12/28/03
- 2.5 Gerald Robinson, vs. Chi., 10/19/86 Game, Opponent
 - Many times, last by Peter Boulware, 4.0 @ Bal., 1/7/02

TACKLES

COMBINED TACKLES (DEFENSE & SPECIAL TEAMS TACKLES)

Career

Scott Studwell, 1977-90 1.981

- Matt Blair, 1974-85 1.452 leff Siemon, 1972-82
- 1.382 DEFENSIVE TACKLES

Career

- 1,928 Scott Studwell, 1977-90 1,404 Matt Blair, 1974-85
- 1,375 Jeff Siemon, 1972-82
- Season
 - 230 Scott Studwell, 1981 229 Jeff Siemon, 1978
- 220 Matt Blair, 1981 Game
 - 24 Scott Studwell, @ Det., 11/17/85
 - 77 Chad Greenway, vs. Oak., 11/20/11
 - 21 Scott Studwell, @ Pit., 9/24/89
 - 21 Ed McDaniel, @ G.B., 9/4/94

SOLO COMBINED TACKLES Caree

1,308 Scott Studwell, 1977-90 1.008 Jeff Siemon, 1972-82

986	Matt Blair, 1974-85
Season	
170	Jeff Siemon, 1978
156	Scott Studwell, 1981
153	Scott Studwell, 1980
Game	Scott Stadwell, 1900
18	Dia Haudina un Dat 11/10/CO
	Rip Hawkins, vs. Det., 11/18/62
18	Rip Hawkins, vs. 5.F., 12/2/62
17	Rip Hawkins, vs. Bal., 11/12/61
	D COMBINED TACKLES
Career	
673	Scott Studwell, 1977-90
466	Matt Blair, 1974-85
407	Chad Greenway, 2006-14
Season	
97	Scott Studwell, 1985
88	Mike Merriweather, 1991
83	Scott Studwell, 1983
Game	
13	Wally Hilgenberg, @ Chi., 10/23/72
13	Scott Studwell, vs. T.B., 9/30/90
SPECIAL	TEAMS TACKLES
Career	
147	Chris Walsh, 1994-02
140	Harold Morrow, 1996-02
120	Walker Lee Ashley, 1983-88
113	Keith Nord, 1979-85
113	Heath Farwell, 2005-10
Season	neath annen, 2005 10
38	Joey Browner, 1989
35	Nate Allen, 1977
32	Harold Morrow, 1997
32	Heath Farwell, 2007
	Healii Faiwell, 2007
Game	Used Freedly O NVG # (25/07
7	Heath Farwell, @ NYG, 11/25/07
6	Wymon Henderson, vs. Det., 11/6/88
BLOCI	KED KICKS
Career	
20	Matt Blair, 1974-85
16	Alan Page, 1967-78
10	Tim Irwin, 1981-93
9	Carl Eller, 1964-78
Season	Call Eller, 1904-76
5	Alan Page, 1976
5	Matt Blair, 1979
	Mall Diali, 1979
Game	Alex Deserver D'h 40/4/76
2	Alan Page, vs. Pit., 10/4/76
2	Matt Blair, vs. Dal., 10/7/79
2	Matt Blair, @ G.B., 11/11/79
2	Matt Blair, vs. Oak., 9/14/81
2	Tim Irwin, @ Atl., 12/15/85
2	Neil Elshire, @ Was., 11/2/86
2	Tim Invin, @ Den., 11/14/93
Game, O	
1	Many times, last time by Terrence Fede,
	@ Mia., 12/21/14
Contraction of	
1 march	A COMPANY AND A COMPANY
	A DE DE



KICKOFF

Keith Millard recorded 18 sacks in 1989 en route to earning NFL Defensive Player of the Year.

VIKINGS ROOKIE RECORDS SERVICE

Starts, Season

KICKOFF

EXECUTIVES

DACHES

STAFF

LAVERS

ROOKIES

SEASON

014

RECORDS

PLAYOFF RECORDS

IISTORY

EXTRA POINTS

- 16 Gary Zimmerman, T, 1986
- 16 Todd Steussie, T, 1994
- Dewayne Washington, CB, 1994 16 16 Kevin Williams, DT, 2004
- 16 Matt Kalil, T. 2012
- 16 Harrison Smith, S, 2012

SCORING

- Total Points, Season
- 141 Blair Walsh, 2012 (36-pat, 35-fg)
- 106 Randy Moss, 1998 (17-td, 2-2pt)
- 78 Adrian Peterson, 2007 (13-td) Total Points, Game
- 20 Randy Moss, @ Dal., 11/16/98 (3-rec. td, 1-2pt)
- Sammy White, vs. Cle., 11/9/69 (3-rec. td) 18
- 18 D.J. Dozier, vs. Den., 10/26/87 (3-rush td)
- Randy Moss, vs. Chi., 12/6/98 (3-rec. td) 18
- Onterrio Smith, vs. K.C.,12/20/03 (3-rush td) 18
- Adrian Peterson, @ Chi., 10/14/07 (3-rush td) 18
- 18 Adrian Peterson, vs S.D., 11/4/07 (3 rush td)
- Blair Walsh, @ St.L., 12/16/12 (3-pat, 5-fg) 18
- Touchdowns, Season Randy Moss, 1998#
- 13 Adrian Peterson, 2007
- Sammy White, 1976 10
- 9 Cordarrelle Patterson, 2013
- Touchdowns, Game
 - 3 Randy Moss, @ Dal., 11/16/98 (3-rec. td)
 - Sammy White, vs. Cle., 11/9/69 (3-rec. td)
 - D.J. Dozier, vs. Den., 10/26/87 (3-rush td) 3
 - Randy Moss, vs. Chi., 12/6/98 (3-rec. td) 3
 - Onterrio Smith, vs. K.C., 12/20/03 (3-rush td)
 - Adrian Peterson, @ Chi., 10/14/07 (3-rush td)
- 3 Adrian Peterson, vs S.D., 11/4/07 (3 rush td) Field Goals Made, Season
- 35 Blair Walsh, 2012
- 9 Mike Mercer, 1961
- Field Goals Made, Game
- 5 Blair Walsh, @ Stl., 12/16/12 Longest Field Goal
- 56 Blair Walsh, @ Hou., 12/23/12
- 55 Blair Walsh, vs. Jax., 9/9/12
- 55 Blair Walsh, @ Sea., 11/4/12 Field Goals Attempted, Season
- 38 Blair Walsh, @ Stl., 12/16/12
- Field Goals Attempted, game
- 5 Blair Walsh, @ StL, 12/16/12 Highest Field Goal Percentage, Season (Qualifiers) 92.1 Blair Walsh, 2012 (35-38) 42.9 Mike Mercer, 1961 (9-21)

RUSHING

- Yards, Season 1,341 Adrian Peterson, 2007 801 Chuck Foreman, 1973 773 Alfred Anderson, 1984 Yards, Game 296 Adrian Peterson, vs. S.D., 11/4/07* 224 Adrian Peterson, @ Chi., 10/14/07 148 Onterrio Smith, @ Chi., 12/14/03 **Rushing Attempts, Season** 238 Adrian Peterson, 2007 201 Alfred Anderson, 1984 182 Chuck Foreman, 1973 **Rushing Attempts, Game** 30 Adrian Peterson, vs. S.D., 11/4/07 Onterrio Smith, @ Chi., 12/14/03 77 25 Michael Bennett, @ G.B., 12/30/01 25 Adrian Peterson, @ K.C., 9/23/07 Touchdowns Rushing, Season 12 Adrian Peterson, 2007 5 Onterrio Smith, 2003 5 D.J. Dozier, 1987 5 Fran Tarkenton. 1961 Touchdowns Rushing, Game 3 Adrian Peterson, vs. S.D., 11/4/07 3 Adrian Peterson, @ Chi., 10/14/07 Onterrio Smith, @ Chi., 12/20/03 3 3 D.J. Dozier, vs. Den., 10/26/87 Rushing Average, Season 5.6 Adrian Peterson, 2007 5.4 Onterrio Smith, 2003
- 4.8 Jerick McKinnon, 2014 Rushing Average (Min. 10 Attempts), Game 11.2 Adrian Peterson, @ Chi., 10/14/07 9.9 Adrian Peterson, vs. S.D., 11/4/07

- 9.3 Adrian Peterson, vs. G.B. 9/30/07 Longest Run
- 73 Adrian Peterson, @ Chi., 10/14/07 (td)
- 64 Adrian Peterson, vs. S.D., 11/4/07 (td) Adrian Peterson, vs. G.B., 9/30/07 55
- 55 Jerick McKinnon, vs. Atl., 9/28/14

PASSING

- Passing Yards, Season 2,919 Teddy Bridgewater, 2014 1.997 Fran Tarkenton, 1961 1.853 Christian Ponder, 2011 Passing Yards, Game 381 Christian Ponder, vs. Den., 12/4/11 Teddy Bridgewater, vs. Atl., 9/28/14 317 315 Teddy Bridgewater, @ Det., 12/14/14 Pass Attempts, Season 402 Teddy Bridgewater, 2014 291 Christian Ponder, 2011 280 Fran Tarkenton, 1961 Pass Attempts, Game 47 Christian Ponder, vs. Den., 12/4/11 42 Teddy Bridgewater, @ T.B., 10/26/14 42 Teddy Bridgewater, Was., 11/2/14 Pass Completions, Season 259 Teddy Bridgewater, 2014 158 Christian Ponder, 2011 157 Fran Tarkenton, 1961 Pass Completions, Game Teddy Bridgewater, @ Det., 12/14/14 31 29 Christian Ponder, vs. Den., 12/4/11 26 Teddy Bridgewater, vs. Was., 11/2/14 Touchdown Passes, Season 18 Fran Tarkenton, 1961
- Teddy Bridgewater, 2014
- Christian Ponder, 2011 13
- Touchdown Passes, Game
- 4 Fran Tarkenton, vs. Chi., 9/17/61 Fran Tarkenton, vs. LA Rams, 12/3/61 4 Fran Tarkenton, @ Chi., 12/17/61
- Passes Had Intercepted, Season 17 Fran Tarkenton, 1961
- 13 Christian Ponder, 2011
- Passes Had Intercepted, Game 3 8 times, last Teddy Bridgewater,
- S times, last reday singlewater, vs. bet., 10/12/14 Lowest Percentage Passes Intercepted, Season (qualifiers) 3.0 Teddy Bridgewater, 2014 (402-12) 4.5 Christian Ponder, 2011 (291-13) 6.1 Fran Tarkenton, 1961 (280-17)
- Highest QB Rating, Season 85.2 Teddy Bridgewater, 2014
- 74.7 Fran Tarkenton, 1961
- 70.1 Christian Ponder, 2011 Highest QB Rating, Game
- 148.6 Fran Tarkenton, vs. Chi.,9/17/61 121.1 Fran Tarkenton, L.A., 12/3/61 120.7 Teddy Bridgewater, vs. Car., 11/30/14



WR Randy Moss scorched the NFL during his rookie campaign catching 69 passes for 1,313 yards and 17 TDs.

VIKINGS TEAM GUIDE | 212

PASS RECEIVING

Receptions, Season

- 69 Randy Moss, 1998
- 60 Percy Harvin, 2009
- 51 Paul Flatley, 1963 51 Sammy White, 1976
- 45 Cordarrelle Patterson, 2013

Receptions, Game

- 9 Sammy White, vs. LA Rams, 9/19/76
- 9 Sammy White, @ Mia., 12/11/76
- 8 James Brim, @ Chi., 10/11/87
- Randy Moss, vs. G.B., 11/22/98
 Randy Moss, vs. Chi., 12/6/98
- 8 Cordarrelle Patterson, at G.B., 11/24/13 Receiving Yards, Season
- 1,313 Randy Moss, 1998
- 906 Sammy White, 1976
- 867 Paul Flatley, 1963
- **Receiving Yards, Game**
- 210 Sammy White, vs. Det., 11/7/76
- 190 Randy Moss, @ G.B., 10/5/98
- 174 Paul Flatley, vs. Det., 11/24/63
- Touchdowns Receiving, Season
- Randy Moss, 1998#
- 10 Sammy White, 1967
- 6 Percy Harvin, 2009

Touchdowns Receiving, Game 3 Sammy White, @ Mia., 12/11/76

- - Randy Moss, @ Dal., 11/26/98 3 Randy Moss, vs. Chi., 12/6/98

COMBINED YARDAGE

Yards, Season 2,081 Percy Harvin, 2009 (ru-135, re-790, rt-1,156) 2,021 Adrian Peterson, 2007 (ru-1,341, re-268, rt-412) 2,020 Cordarrelle Patterson, 2013 (ru-158, re-469, rt-1,393) Yards, Game 361 Adrian Peterson, @ Chi., 10/14/07 (ru-248, re-9, rt-128) 315 Adrian Peterson, vs. S.D., 11/4/07 (ru-296, re-19) PUNTING

9 Bobby Walden, vs. L.A., 11/29/64

Punt Average (Min. 4 punts), Game

54.3 Chris Kluwe, vs. T.B., 9/11/05 (4-217)

52.4 Bobby Walden, vs. S.F., 11/8/64 (5-262)

52.0 Bobby Walden, @ Bal., 11/15/64 (4-208)

9 Jeff Locke, @ Bal., 12/8/13

46.4 Bobby Walden, 1964 (72-3,341)

44.2 Jeff Locke, 2013 (75-3,316)

44.1 Chris Kluwe, 2005 (71-3,130)

PUNT RETURNS

Punt Returns, Season

48 Kevin Miller, 1978

35 Keenan Howry, 2003

33 Jimmy Edwards, 1979

6 Kevin Miller, vs. T.B., 9/17/78

107 Charlie West, vs. Was., 11/3/68

81 Bob Grim, vs. NYG, 11/5/67

10.1 Charlie West, 1968 (20-201)

7.9 Nick Davis, 2002 (24-190)

7.6 Jackie Wallace, 1974 (25-191)

Punt Return Average (3 returns), Game

78 Troy Walters, vs. Det., 11/30/00 77 Bob Grim, vs. NYG, 11/5/67

63 Troy Walters, vs. Det., 11/30/00

57 Nick Davis, vs. Chi., 10/27/02 Punt Return Average, Season

6 David Palmer, vs. Det., 9/11/94 Punt Return Yards, Season

Punt Returns, Games

247 Keenan Howry, 2003 239 Kevin Miller, 1978

217 Troy Walters, 2000

Longest Punt Return

Punt Return Yards, Game

8 Chris Kluwe, vs. NYG, 11/13/05

Punts, Season

Punts, Game

75 Jeff Locke, 2013 73 Neil Clabo, 1975 71 Chris Cluwe, 2005

Punt Average, Season

- 35.7 Charlie West, vs. Was., 11/3/68 (3-107)
- 26.0 Troy Walters, vs. Det., 11/30/00 (3-78)
- 25.7 Bob Grim, vs. NYG, 11/5/67 (3-77)

KICKOFF RETURNS

Kickoff Returns, Season 53 Buster Rhymes, 1985 44 limmy Edwards, 1979 43 Cordarrelle Patterson, 2013 Kickoff Returns, Game Troy Walters, vs. G.B., 12/17/00 Jimmy Edwards, @ St.L., 11/4/79 Darryl Harris, vs. G.B., 10/16/88 Kickoff Return Yards, Season 1,393 Cordarrelle Patterson, 2013 1,345 Buster Rhymes, 1985 1.156 Percy Harvin, 2009 Kickoff Return Yards, Game 228 Cordarrelle Patterson, vs. G.B., 10/27/13 182 Buster Rhymes, vs. Chi., 9/19/85 180 Percy Harvin, vs. S.F., 9/27/09 Longest Kickoff Return (All TDs) 109 Cordarrelle Patterson, vs. G.B., 10/27/13* 105 Cordarrelle Patterson, at Chi., 9/15/13 104 Aundrae Allison, vs. Det., 12/2/07 Kickoff Return Average, Season 32.4 Cordarrelle Patterson, 2013 28.7 Aundrae Allison, 2007 27.5 Percy Harvin, 2009

Kickoff Return Average (3 returns), Game 49.7 Cordarrelle Patterson, @ Chi., 9/15/13 (3-149) 48.0 Aundrae Allison, vs. Det., 12/2/07 (3-144)

45.6 Cordarrelle Patterson, vs. G.B., 10/27/13 (5-228)

INTERCEPTIONS

Passes Defensed, Season

- 23 Xavier Rhodes, 2013 19 Orlando Thomas, 1995
- 12 Dewayne Washington, 1994
- 12 Brian Williams, 2002

Interceptions, Season

- 9 Orlando Thomas, 1995
- 6 George Rose, 1961 5 Rin Hawkins, 1961
- Interceptions, Game
- 2 Rip Hawkins, vs. Dal, 9/24/61

2 Jeff Siemon, vs. S.F., 12/16/72

- Interception Return Yards, Season 135 Dewayne Washington, 1994
- 135 Dewayne Washington, 1994 108 Orlando Thomas, 1995
- 108 Orlando Thomas, 1999 87 Harrison Smith, 2012

87 Harrison Smith, 2012 Interception Return Yards, Game

81 Dewayne Washington, @ Chi., 9/18/94

- 80 Mike Nattiel, vs. Sea., 12/7/03
- 70 Orlando Thomas, @ Pit., 9/24/95

Longest Interception Return

- 81 Dewayne Washington, @ Chi., 9/18/94 (td)
- 80 Mike Nattiel, vs. Sea., 12/7/03 (td)
- 63 Tim Newton, @ Buf., 9/25/85

VIKINGS ROOKIE NFL AWARDS

NFL ROOKIE OF THE YEAR

1963-Paul Flatley, WR (AP, UPI, NEA, TSN) 1973-Chuck Foreman, RB (AP, PFWA) 1976-Sammy White, WR (AP, PFWA) 1998-Randy Moss, WR (TSN, FN, PFW, SI) 2007-Adrian Peterson, RB (TSN, PFW, SI, Pepsi)

PEPSI ROOKIE OF THE YEAR

2007-Adrian Peterson, RB 2009-Percy Harvin, WR 2014-Teddy Bridgewater, QB

NFL OFFENSIVE ROOKIE OF THE YEAR

1973-Chuck Foreman, RB, (PFW) 1976-Sammy White, WR, (PFW, PD) 1998-Randy Moss, WR (AP, FD, CPFW) 2007-Adrian Peterson, RB (AP, PFW) 2009-Percy Harvin, WR/KR (AP, PFW)

NFL DEFENSIVE ROOKIE OF THE YEAR

1994-Dewayne Washington, CB (PFN)

1998-Randy Moss, WR (PFWA)

NFC ROOKIE OF THE YEAR 1973-Chuck Foreman, RB (Wheaties, TSN) 1976-Sammy White, WR (UPI, TSN, NEA)

NFC OFFENSIVE ROOKIE OF THE YEAR

1998-Randy Moss, WR (PFWA)

ALL-ROOKIE HONORS (PFW)

1972-leff Siemon, I.B. 1973-Chuck Foreman, RB 1974-Matt Blair, LB 1976-Sammy White, WR 1984-Alfred Anderson, RB 1988-Randall McDaniel, G 1994-Todd Steussie, G Andrew Jordan, TE Dewayne Washington, CB 1995-Orlando Thomas, S 1998-Randy Moss, WR 2000-Chris Hovan, DT 2003-Onterrio Smith, RB Kevin Williams, DT Eddie Johnson, P Brian Robison, DE Percy Harvin, WR/KR

2012-Blair Walsh, K Matt Kalil, T Harrison Smith, S 2013-Cordarrelle Patterson, WR/KR 2014-Teddy Bridgewater, QB

PRO BOWL HONORS

1973-Chuck Foreman, RB 1976-Sammy White, WR 1998-Randy Moss, WR 2007-Adrian Peterson, RB 2009-Percy Harvin 2012-Matt Kalil, T Bilair Walsh, K 2013-Cordarrelle Patterson, WR/KR

1ST-TEAM A.P. ALL-PRO 1998-Randy Moss, WR 2012-Blair Walsh, K 2013-Cordarrelle Patterson, WR/KR





QB Teddy Bridgewater was named to the PFWA All-Rookie team, posting a 6-6 record as a starter, en route to being named Pepsi Rookie of the Year.

TACKLES

- Total Tackles, Season
- 129 Harrison Smith, 2012
- 126 Rip Hawkins, 1961 109 Chris Doleman, 1985
- 102 Tim Newton, 1985
- 99 Anthony Barr, 2014
- Total Tackles, Game

13 Malik Boyd, @ N.E., 11/13/94

- 13 Harrison Smith, vs. T.B., 10/25/12 12 3 times, last Harrison Smith, @ G.B., 12/2/12
- iz 5 tilles, last narrison smith, e U.B., 1/

SACKS

Sacks, Season

- 11.0 Keith Millard, 1985 10.5 Don Hultz, 1963
- 10.5 Don Hultz, 1963 10.5 Kevin Williams, 2003

10.5 Kevin Willia Sacks, Game

- 3.0 Kevin Williams, vs. Ari., 12/28/03
- 2.5 Gerald Robinson, Chi., 10/19/86
- 2.0 8 times, last Brian Robison, vs. Atl., 9/9/07

*NFL Record #NFL Rookie Record EXECUTIVES

EXTRA POINTS

PLAYOFF RECORDS

VIKINGS BIG DAYS

RUSHING

(ICKOFF

EXECUTIVES

STAFF

IAVERS

SEASON

014

RECORDS

PLAYOFF RECORDS

IISTORY

296 Adrian Peterson vs. S.D., 11/4/07 (30 att.) 224 Adrian Peterson © Chi., 10/14/07 (20 att.) 212 Adrian Peterson © Sti., 12/16/12 (24 att.) 211 Adrian Peterson vs. Chi., 12/1/13 (35 att.) 210 Adrian Peterson © G.B., 12/2/12 (21 att.) 200 Adrian Peterson © Phi., 10/24/76 (28 att.) 200 Adrian Peterson © C.B., 21/2/10 (24 att.) Adrian Peterson vs. G.B., 12/30/12 (34 att.)
 Adrian Peterson vs. G.B., 11/9/08 (30 att.)
 Adrian Peterson @ Sea., 11/4/12 (17 att.) 180 Adrian Peterson @ Cle., 9/13/09 (25 att.) Ted Brown @ C.B., 10/23/83 (29 att.) Robert Smith @ St. Louis, 9/13/98 (23 att.) Adrian Peterson vs. G.B., 10/23/11 (24 att.) 179 179 175 Terry Allen @ Pit., 12/20/92 (33 att. Adrian Peterson vs. Det., 11/11/12 (27 att.) Robert Smith @ Chi., 10/15/00 (15 att.) Robert Smith @ Buf., 8/31/97 (16 att.) 171 170 169 Kobert Smith @ bil., 8/3/197 (B att.)
 169 Chester Taylor @ Sea., 10/22/06 (24 att.)
 167 Michael Bennett vs. NVG, 11/10/02 (15 att.)
 166 Scottie Graham vs. K.C., 12/26/93 (33 att.)
 165 Adrian Peterson @ Ari., 12/14/08 (28 att.) Chester Taylor vs. Oak., 11/18/07 (22 att.) 164 160 Robert Smith vs. Ind., 12/21/97 (17 att.)
160 Adrian Peterson vs. Ind., 9/14/08 (29 att.)
160 Adrian Peterson vs. Det., 9/26/10 (23 att.) Terry Allen @ Chi., 9/18/94 (22 att.) Chuck Foreman @ Det., 12/18/77 (33 att.) Dave Osborn vs. G.B., 12/3/67 (21 att.) Clinton Jones vs. Atl., 11/28/71 (22 att.) 159 156 155 155 Linton jones vs. Atl., 11/28/71(22 att.)
 Adrian Peterson vs. Chi., 12/19/12 (31 att.)
 Adrian Peterson vs. Ari., 10/21/12 (23 att.)
 Chuck Foreman vs. Chi., 10/16/77 (26 att.)
 Ka Chuck Foreman vs. Pit., 10/47/6 (27 att.)
 Racher Smith @ Cal., 11/23/00 (21 att.)
 Anterio Smith @ Chi., 12/14/03 (22 att.) 146 Tommy Mason vs. Bal., 11/17/63 (12 att.) Tominy Mason vs. Bai., 11/17/85 (21 att.)
 Haf Darin Neison vs. C.B., 11/17/85 (21 att.)
 Habert Smith @ NVG, 12/26/99 (16 att.)
 Haf Adrian Peterson @ C.B., 11/24/13 (32 att.)
 Adrian Peterson @ Bai., 12/16/22 (20 att.)
 Tommy Mason @ Bai., 12/16/62 (20 att.) Adrian Peterson vs. Bal., 10/18/09 (22 att.) 143 Adrian Peterson vs. Dai., 10/16/05 (22 att.)
 140 Terry Allen @ G.B., 9/6/92 (12 att.)
 140 Adrian Peterson vs. Pit., 9/29/13 (23 att.)
 140 Adrian Peterson @ Dai., 11/3/13 (25 att.)
 133 Dave Osborn vs. Chi., 12/5/70 (29 att.) Scottie Graham @ G.B., 12/19/93 (30 att.) 139 139 Adrian Peterson vs. Hou., 11/2/08 (25 att.) 138 Tommy Mason @ Det., 12/9/62 (16 att.) Bill Brown @ Cle., 10/31/65 (26 att.) 138 138 Mewelde Moore vs. Tenn., 10/24/04 (20 att.) 137 Tommy Mason vs. Bal., 9/13/64 (20 att.) Robert Smith vs. N.O., 11/8/98 (20 att.) Chester Taylor vs. Ari., 11/26/06 (27 att.) 137 136 Lnester I aylor vs. An., 11/26/0b (2/ att.) Jerick McKinnon vs. Att., 9/28/14 (18 att.) Robert Smith vs. Det., 10/25/98 (19 att.) Robert Smith @ Det., 10/100 (16 att.) Chuck Foreman vs. Cinn., 11/13/77 (29 att.) Robert Smith @ T.B., 10/13/96 (18 att.) Adrian Peterson vs. Det., 11/15/09 (18 att.) Robert Smith @ G.B., 9/21/97 (28 att.) 135 134 134 133 133 133 132 Adrian Peterson vs. Chi., 11/30/08 (28 att.) 131 Adrian Peterson @ G.B., 10/24/10 (28 att.) Michael Bennett vs. G.B., 11/17/02 (19 att.) 131 130 129 Ted Brown vs. T.B., 11/8/81 (31 att.) Teu Biown vs. 1.6., 11/6/01 (31 att.) Chuck Foreman vs. 5.0., 11/2/75 (33 att.) Terry Allen vs. T.B., 11/3/91 (14 att.) Herschel Walker @ Att., 9/8/91 (25 att.) Robert Smith vs. Phil, 9/28/97 (22 att.) Artose Pinner @ Det., 12/10/06 (29 att.) 127 126 125 125 124 Tommy Mason vs. Pit., 10/18/64 (20 att.) Oscar Reed vs. Det., 11/12/72 (23 att.) 124 Raymond Hayes vs. LA Rams, 12/3/61 (18 att.) Chester Taylor vs. Det., 10/8/06 (26 att.) 123 123 123 Adrian Peterson vs. T.B., 10/25/12 (15 att.) Chuck Foreman @ N.O., 9/3/78 (18 att.) 122 Darrin Nelson vs. Det., 11/3/85 (25 att.) Robert Smith @ G.B., 11/9/00 (24 att.) 177 122 122 Houbert Smith @ L.B., 11/9/U0 (24 att.) 22 Mewelde Moore @ C.B., 11/21/05 (22 att.) 122 Adrian Peterson vs. Ari., 10/9/11 (29 att.) 121 Adrian Peterson @ C.h., 12/17/61 (5 att.) 121 Adrian Peterson @ C.h., 10/19/08 (22 att.) 120 Adried Anderson @ Det., 9/23/84 (19 att.) 120 Adried Smithur, C.a. (10/21/07 / 23 att.) Robert Smith vs. Car., 10/12/97 (23 att.)
 Michael Bennett @ G.B., 12/8/02 (19 att.)
 Adrian Peterson vs. T.B., 9/18/11 (25 att.)
 120
 Adrian Peterson vs. 1.8., 9/18/11 (25 atr)

 119
 Darrin Nelson vs. C. B., 1/13/83 (16 att.)

 118
 Dave Osborn © Chi., 12/18/66 (19 att.)

 118
 Darrin Nelson vs. Cle., 10/26/86 (22 att.)

 118
 Darrin Nelson © Cla., 11/26/87 (16 att.)

 118
 Darrin Nelson © R. 11/26/87 (16 att.)

 118
 Darrin Nelson © R. 11/26/87 (16 att.)

 118
 Derkerson © R. 11/26/87 (16 att.)

 118
 Advine Detterson © R. 11/26/87 (16 (22 att.))
 Adrian Peterson, @ Phi., 12/26/10 (22 att.) Bill Brown vs. Ci., 10/16/65 (15 att.) 118 117 Chuck Foreman @ N.O., 11/16/75 (24 att.)

117 Robert Smith vs. Ari., 11/12/00 (20 att.) Chuck Foreman vs. Chi., 9/23/73 (16 att.) Adrian Peterson vs. Det., 12/2/07 (15 att.) 116 116 Bill Brown @ Dal., 9/25/66 (20 att.) 115 Dave Osborn vs. NYG, 11/5/67 (16 att.) Robert Smith vs. Det., 10/31/93 (23 att.) 115 Robert Smith @ Pit., 9/24/95 (15 att.) 115 Robert Smith @ Pit., 9/24/95 (15 att.) Scottle Graham @ Cinn., 12/24/95 (25 att.) Robert Smith vs. Det., 11/30/00 (17 att.) Matt Asiata vs. Det., 12/29/13 (14 att.) Chuck Foreman @ Det., 10/7/31 (16 att.) Michael Bennett @ T.B., 11/3/02 (10 att.) Ted Brown @ Chi., 9/21/80 (22 att.) Tere Allone Wise (015 dt.) 115 115 115 114 114 113 Terry Allen vs. Mia., 9/25/94 (15 att.) Terry Allen @ T.B., 10/30/94 (17 att.) 113 113 Robert Smith vs. Det., 9/1/96 (22 att.) Michael Bennett, vs. Tenn., 12/9/01 (16 att.) Chester Taylor, vs. Car., 9/17/06 (24 att.) Adrian Peterson vs. G.B., 9/30/07 (12 att.) 113 112 Robert Smith vs. Det., 9/10/95 (20 att.) Adrian Peterson vs. Det., 10/12/08 (25 att.) Bill Brown vs. Chi., 9/29/68 (12 att.) 111 109 109 Ted Brown @ G.B., 9/27/81 (21 att.)
 109 Robert Smith vs. Chi., 9/3/00 (14 att.)
 109 Mewelde Moore @ N.O., 10/17/04 (15 att.) Toby Gerhart at Was., 12/24/11 (11 att.) 109 109 Joe Webb at Det., 12/11/11 (7 att.) 108 Ted Brown @ Atl., 11/23/81 (16 att.) 108 Leroy Hoard vs. Oak., 11/17/96 (20 att.) 108 Moe Williams vs. Chi., 9/14/03 (21 att.) 108 Adrian Peterson @ Chi., 11/25/12 (18 att.) 107 Chuck Foreman vs. Det., 10/19/75 (22 att.) 107 Robert Smith vs. Chi., 10/10/99 (12 att.) 107 Adrian Peterson vs. Buf., 12/5/10 (16 att.)
 107 Adrian Peterson vs. Butr., 12/5/10 (b att.)

 106 Bill Browne Bal, 11/6/64 (A att.)

 106 Bill Browne Bal, 11/6/64 (A att.)

 106 Dave Osborn @ Chi., 10/12/69 (S att.)

 106 Michael Bennett vs. Chi., 10/27/02 (29 att.)

 105 Adries Anderson @ Phi., 9/9/84 (20 att.)

 105 Alfred Anderson @ Phi., 9/9/84 (20 att.)

 105 Lercy Hoard vs. Fr., 10/2/09 (17 att.)

 105 Lercy Hoard vs. Fr., 10/2/19 (17 att.)
 105 Adrian Peterson @ Det., 12/7/08 (22 att.) Hural Peterson @ Det., 12/1/06 (22 att.)
 Horn Galbreath @ Ch., 10/9/83 (16 att.)
 Hobbert Smith vs. S.D., 11/28/99 (20 att.)
 Michael Bennett @ C.B., 12/30/01 (25 att.)
 Bill Brown vs. Bal., 9/13/64 (20 att.)
 Bill Brown @ NYG, 12/6/64 (18 att.)
 Day De Chem @ Mt J. 00/07 (49 att.) Dave Osborn @ Atl., 10/29/567 (19 att.)
 Dave Osborn @ Atl., 10/29/57 (19 att.)
 Darrin Nelson vs. T.B., 11/15/87 (17 att.)
 Herschel Walker vs. Den., 9/29/91 (12 att.) Robert Smith vs. Was., 10/18/98 (24 att.) Robert Smith vs. Car., 11/19/00 (23 att.) Michael Bennett vs. Sea., 12/7/03 (25 att.) 103 103 103 Michael Belliett VS, Sea, 12/1/05 (25 att.)
 Adrian Peterson vs Att., 9/9/07 (19 att.)
 Adrian Peterson vs. NYG, 12/28/08 (19 att.)
 Adrian Peterson vs. NYG, 12/28/08 (21 att.)
 Adrian Peterson vs. NYG, 12/28/08 (21 att.)
 Linux Kclinnon @ Ext., 10/19/14 (19 att.)
 Linux Foreman @ Chi., 10/27/75 (26 att.)
 Chuck Foreman @ Chi., 10/27/75 (26 att.) Chuck Foreman vs. Atl., 11/9/75 (26 att.) Robert Smith vs. Car., 10/6/96 (27 att.) Moe Williams vs. Buf., 9/15/02 (17 att.) 102 102 102 102 Adrian Peterson @ K.C., 9/23/07 (25 att.) 102 Adrian Peterson @ Det., 9/30/12 (21 att.) 102 Cordarrelle Patterson @ Stl., 9/7/14 (3 att.) Tommy Mason @ G.B., 12/5/65 (21 att.) 101 Clinton Jones vs. Atl., 9/14/68 (17 att.) Bill Brown vs. Det., 11/11/73 (19 att.) Chuck Foreman @ G.B., 11/27/77 (26 att.) Chuck Foreman @ Dal., 10/26/78 (22 att.) Leroy Hoard vs. T.B., 12/15/96 (20 att.) 101 101 101 101 101 Robert Smith vs. Det., 12/14/97 (20 att.) Mewelde Moore vs. N.O., 9/25/05 (23 att.) 101 101 Robert Smith vs. Jax, 12/20/98 (19 att.)
 101 Chester Taylor @ S.F., 12/9/07 (8 att.)
 100 Chuck Foreman vs. G.B., 12/8/73 (19 att.)
 100 Chuck Foreman vs. Sea., 11/14/76 (17 att.) 100 Ted Brown vs. Dal., 1/3/83 (29 att.) 100 Terry Allen vs. G.B., 12/27/92 (20 att.) 100 Adrian Peterson @ Chi., 9/15/13 (26 att.) Career 100-Yard Rushing Games 5-1

NU. Player	AA-F
42Adrian Peterson	.26-15
29 Robert Smith	.22-7
17 Chuck Foreman	.16-1
9 Michael Bennett	
8 Bill Brown	
7 Terry Allen	.7-0
6 Tommy Mason	.2-4
6 Dave Osborn	.3-3
6 Ted Brown	.5-1
6 Darrin Nelson	.3-3
6 Chester Taylor	
4 Herschel Walker	.3-1
4 Mewelde Moore	.4-0
3 Scottie Graham	
3 Leroy Hoard	.3-0
2 Clinton Jones	.2-0
2 Alfred Anderson	.1-1

2 Moe Williams	1-1
2 Onterrio Smith	1-1
2Jerick McKinnon	1-1
1 Ray Hayes	1-0
1 Mel Triplett	0-1
1 Oscar Reed	1-0
1 Tony Galbreath	1-0
1 Artose Pinner	1-0
1 Toby Gerhart	1-0
1 Joe Webb	0-1
1Matt Asiata	1-0
1Cordarrelle Patterson	1-0

PASSING

490 Tommy Kramer @ Was., 11/2/86 (20 of 35) 456 Tommy Kramer vs. Cle., 12/14/80 (38 of 49) 449 Joe Kapp vs. Bal., 9/28/69 (28 of 43) 449 joe Kapp vs. Bal., 9/28/59 (28 of 43) 446 Brett Favre vs. Arit, 117/10 (36 of 47) 444 Tommy Kramer © S.D., 10/11/81 (27 of 43) 442 Randall Cunningham © G.D., 10/15/98 (20 of 32) 436 Tommy Kramer vs. Chi, 9/19/85 (28 of 55) 435 Daunte Culpepper © N.O., 10/17/04 (26 of 37) 20 Warrow Mongure, N.O., 116 (46 (23 of 57) 420 Warren Moon vs. N.O., 11/6/94 (33 of 57) 407 Fran Tarkenton @ S.F., 10/24/65 (21 of 34) 404 Daunte Culpepper @ Det., 12/19/04 (25 of 35) 400 Warren Moon vs. NYJ, 11/20/94 (33 of 50) 396 Daunte Culpepper @ Oak., 11/16/03 (27 of 49) 396 Daunte Culpepper @ Hou., 10/10/04 (36 of 50) 395 Tommy Kramer vs. Atl., 9/7/80 (30 of 42) 366 Tollinity Kaliner @ L.B., 10/7/84 (2/0147) 384 Warren Moon @ Det., 11/23/95 (30 of 47) 384 Tommy Kramer vs. C.B., 11/29/81 (38 of 55) 382 Matt Cassel vs. Phi., 12/15/13 (26 of 35) 381 Christian Ponder vs. Den., 12/4/11 (29 of 47) 374 Wade Wilson @ T.B., 12/16/90 (24 of 33) 374 Wade Wilson @ 1.8, 12/16/90 (24 of 39) 374 [eff Corege Chi, 11/14/93 (32 of 44) 370 Daunte Lulpepper @ S.D., 11/9/03 (32 of 44) 366 Sean Salisbury @ Den, 11/4/93 (19 of 37) 364 Randal Luningham vs. Oak, 9/19/99 (23 of 39) 363 Jerif Ceorge vs. S.D., 11/28/99 (28 of 43) 363 Daunte Lulpepper @ C.B., 11/4/10/4 (27 of 44) 361 Steve Dils @ T.B., 9/5/81 (37 of 62) John Steve Dils (€ 1.8., 9/5/81 (3/ of 5.2) 361 Wade Wilson vs. No., 12, 12/21/86 (24 of 39) 360 Daunte Culpepper vs. Chi., 9/26/04 (19 of 30) 359 Randall Cunningham @ Dal., 11/26/98 (17 of 35) 357 Daunte Culpepper, vs. Car., 11/19/00 (22 of 29) 355 Daunte Culpepper vs. Ma., 9/10/00 (23 of 37) 352 Cuntistian Ponder @ Was., 10/14/12 (35 of 52) 352 Christian Ponder @ Was., 10/14/12 (35 of 52) Warren Moon @ N.E., 11/13/94 (26 of 42) 349 349 Randall Cunningham vs. Chin, 12(5)/80 (21 of 31)
 348 Todd Bouman vs. Tenn., 12(9)(01 (21 of 31)
 347 Fran Tarkenton @ Was., 11/30/75 (27 of 37)
 347 Fran Tarkenton vs. Det., 11/7/76 (17 of 25) 347 Sean Salisbury vs. S.D., 11/7/93 (29 of 47) 345 Randall Cunningham @ Bal., 12/13/98 (32 of 55) 344 Brett Favre vs. Det., 11/15/09 (20 of 29) 343 Tommy Kramer @ St.L., 10/25/81 (25 of 55)
 343 Daunte Culpepper @ Phi., 9/20/04 (37 of 47)
 342 Tommy Kramer vs. Chi., 11/28/82 (26 of 35) Java Tommy Kallett vs. Ltl., 11/26/82 (26 of 35)
 Waren Moon @ Ari, 11/27/95 (24 of 43)
 Wade Wilson vs. T.B., 11/30/86 (22 of 33)
 Warren Moon vs. N.O., 11/19/95 (25 of 32)
 St Wade Wilson @ T.B., 10/23/88 (22 of 30)
 Daunte Culpepper vs. C.B., 12/17/100 (23 of 38)
 Daunte Culpepper vs. C.B., 12/17/100 (23 of 38) 334 Brad Johnson vs. T.B., 9/14/97 (29 of 44) 334 Brat Favre @ Pit., 10/25/09 (34 of 51) 333 Tommy Kramer vs. Det., 9/20/81 (25 of 42) 332 Warren Moon @ T.B., 10/15/95 (33 of 48) 332 Daunte Culpepper @ N.O., 10/7/01 (23 of 34) 330 Tommy Kramer @ Atl., 11/23/81 (24 of 47) 330 Daunte Culpepper @ St.L., 11/30/03 (33 of 47) 330 Daunte Culpepper © St.L., 11/30/03 (33 of 47) 288 Tommy Kramer vs. NY, 12/26/82 (32 of 56) 327 Fran Tarkenton vs. LA Rams, 10/16/66 (21 of 31) 326 Waren Mono vs. Mia, 9/25/94 (26 of 37) 324 Tommy Kramer vs. T.B., 11/16/80 (26 of 41) 322 Daunte Lopper vs. T. B., 9/30/01 (30 of 44) 321 Bertt Faver @ Chi, 12/28/09 (25 of 40) 319 Fran Tarkenton vs. LA Rams, 11/9/72 (14 of 28) 318 Bith Cannon @ Cinn., 9/27/92 (25 of 32) 318 Rich Gannon @ Cinn., 9/27/92 (25 of 32)
 317 Fran Tarkenton vs. N.O., 12/1/74 (20 of 29)
 317 Rich Gannon @ N.E., 10/20/91 (35 of 63)
 317
 Rich Gannon @ N.E., 10/20/91 (35 of 63)

 317
 Teddy Bridgewater vs. Atl., 1/8/14 (19 of 30)

 316
 Frain Tarkenton @ Oak, 1/21/17/8 (23 of 38)

 316
 Braid Johnson vs. NO., 11/8/98 (28 of 38)

 316
 Braid Johnson vs. NO., 11/8/98 (28 of 38)

 316
 Braid Johnson vs. NO., 11/8/98 (28 of 38)

 315
 Tendry Bridgewater vs. Atl., 12/15/85 (22 of 43)

 315
 Tendry Bridgewater @ Det., 12/14/14 (23 of 37)

 313
 Daunte Culpepper @ T.B., 10/29/00 (29 of 53)

 312
 Braid Johnson @ NY, 11/23/97 (24 of 35)

 312
 Daunte Culpepper @ D., 12/15/102 (26 of 35)

 312
 Daunte Culpepper @ D., 12/15/102 (26 of 35)

 312
 Daunte Culpepper @ D., 12/15/102 (26 of 35)

 312
 Daunte Culpepper @ D., 12/15/102 (26 of 35)

 312
 Daunte Culpepper @ D., 12/15/102 (26 of 35)

 312
 Daunte Culpepper @ D., 12/15/102 (26 of 35)

 312
 Daunte Culpepper @ D., 12/15/102 (26 of 35)

 312
 Daunte Culpepper @ D., 12/15/102 (26 of 35)

 312
 Daunte Culpepper @ D., 12/15/102 (26 of 35)

 312
 Daunte Culpepper @ D., 12/15/102 (26 of 35)

 312</

111 Fran Tarkenton vs. Chi, 9/20/64 (22 of 34)
11 Tommy Kramer vs. D., 10/20/85 (31 of 46)
309 Tommy Kramer vs. T. B., 12/8/85 (21 of 36)
309 Wade Wilson @ G.B., 11/26/89 (23 of 38)
309 Randal Cunningham vs. Chi, 10/10/39 (25 of 47)
308 Tommy Kramer @ N.E., 12/16/73 (35 of 61)
308 Tommy Kramer @ N.E., 12/16/73 (35 of 61)
307 Fran Tarkenton @ N.O., 11/16/75 (25 of 39)
303 Wade Wilson vs. Chi, 12/17/34 (27 of 48)
303 Steve Dils vs. G.B., 11/13/83 (21 of 37)
303 Wade Wilson vs. S.F., 12/27(99 (24 of 46))
301 Brett Faver S.F., 9/27(09 (24 of 46))
300 Daunte Culpepper vs. N.O., 9/25/05 (21 of 29)

Career 300-Yard Passing Games

No. Player	Ŵ-L
19 Tommy Kramer	9-10
19 Daunte Culpepper	11-8
10 Warren Moon	5-5
9 Fran Tarkenton	6-3
7 Brett Favre	5-2
7 Wade Wilson	
6 Randall Cunningham	4-2
3 Steve Dils	0-3
3 Brad Johnson	1-2
3Teddy Bridgewater	
2 Rich Gannon	1-1
2 Sean Salisbury	1-1
2 Jeff George	
2 Christian Ponder	
1 Joe Kapp	
1 Todd Bouman	
1 Matt Cassel	1-0

RECEIVING

210 Sammy White vs. Det., 11/7/76 (7 rec.) 204 Randy Moss @ Chi., 11/14/99 (12 rec.) 202 Paul Flatley @ S.F., 10/24/65 (7 rec.) 201 Sidney Rice vs. Det., 11/15/09 (7 rec.) 190 Randy Moss @ G.B., 10/5/98 (5 rec.)
 190
 Railuy M055 e u.b., 107/376 (516C, 1

 188
 Anthony Carter vs. Det., 11/6/88 (8 rec.)

 184
 Anthony Carter e' Dal., 11/26/87 (8 rec.)

 195
 Teve Jordan @ Was., 11/2/86 (6 rec.)

 177
 Sammy White vs. Chi., 11/28/82 (10 rec.)

 176
 Sidney Rice vs. Bal., 10/18/09 (6 rec.)

 176
 Sidney Rice vs. Bal., 10/28/63 (6 rec.)

 177
 Paul Flatley vs. Det., 11/24/63 (6 rec.)
 174 Paul Flatley vs. Det., 11/24/63 (5 rec.) 172 Gene Washington vs. Bal, 3/28/69 (5 rec.) 173 Randy Moss vs. S.F., 9/28/03 (8 rec.) 178 Randy Moss vs. NVC, 11/90/10 (10 rec.) 168 Randy Moss © Pat., 10/10/07 (rec.) 167 Cris Carter Q Ari, 10/2/94 (14 rec.) 164 Anthony Carter vs. S. Di, 11/7/95 (10 rec.) 163 Randy Moss © Pat., 11/1/95 (10 rec.) 163 Carton Science vz. Bbi, 11/26/98 (3 rec.) 164 Carton Science vz. Bbi, 11/26/10 (15 rec.) 163 Greg Jennings vs. Phi., 12/15/13 (11 rec.)
 164 Greg Jennings vs. Phi., 12/15/13 (11 rec.)
 165 Ahmad Rashad vs. Atl., 9/7/80 (11 rec.)
 166 Randy Moss © Stl., 11/30/03 (10 rec.) Ibb Candy Moss & Str. 11/30/03 (0 Fec.)
 Ibs Leo Lewis @ Was., 11/2/86 (3 rec.)
 Randy Moss vs. Tenn, 12/9/01 (7 rec.)
 Cris Carter @ Ari., 11/12/95 (12 rec.)
 Tak Reed vs. N.O., 11/6/94 (8 rec.)
 E Percu Hanie vr. Den 12/4/11 (9 rec.) 156 Percy Harvin vs. Den., 12/4/11 (8 rec.)
 155 Randy Moss vs. Det., 1/2/00 (5 rec.)
 153 Jake Reed vs. Chi., 10/28/96 (11 rec.) Bac Recky Moss Cell., 102030 (816C)
 Randy Moss vs. C.B., 11/22/98 (8 rec.)
 Gene Washington @ NYG, 9/21/69 (7 rec.)
 Ahmad Rashad vs. S.F., 9/2/79 (7 rec.) 151 Ahmad Rashad @ Atl., 11/23/81 (9 rec.) Cris Carter @ Phi., 10/15/90 (6 rec.) Cris Carter vs. N.O., 11/6/94 (12 rec.) Randy Moss vs. Den., 10/19/03 (10 rec.) 151 151 151 Jake Reed @ NYJ, 11/23/97 (8 rec.) Randy Moss @ G.B., 9/7/03 (9 rec.) 150 150 150 Marcus Robinson @ Hou, 10/10/04 (9 rec.) 149 Jake Reed @ Det., 11/23/95 (6 rec.) 148 Jake Reed @ Atl., 9/8/96 (4 rec.) 148 Koren Robinson @ Det, 12/4/05 (4 rec.) 146 Anthony Carter vs. Den., 11/4/90 (5 rec.) 144 Anthony Carter @ Atl., 12/15/85 (7 rec.) 144 James Brim vs. G.B., 10/4/87 (6 rec.) 144 Cris Carter @ Den., 10/31/99 (8 rec.) 144 Randy Moss @ Dal., 11/23/00 (7 rec.) 144 Randy Moss @ Pit., 12/2/01 (8 rec.) 144 Randy Moss © Det., 12/16/01 (7 rec.)
 142 Jim Phillips vs. LA, 10/16/66 (6 rec.)
 142 Ahmad Rashad vs. Cle., 12/14/80 (9 rec.) 142 Ahmad Hashad vs. Lle., 12/14/80 (9 rec.)
 142 Sammy White @ Buf, 9/16/82 (9 rec.)
 142 Qadry Ismail vs. N.O., 11/19/95 (5 rec.)
 143 Cris Carter @ Sea., 11/0/96 (7 rec.)
 141 Anthony Carter @ C.B., 10/28/90 (9 rec.)
 141 Notis Quedecen @ C.B., 11/0/196 (9 rec.)
 141 Notis Quedecen @ C.B., 11/0/196 (17 rec.) 141 Nate Burleson @ G.B., 11/14/04 (11 rec.) 141 Cordarrelle Patterson @ Bal., 12/8/13 (5 rec.) 140 Ted Brown vs. Det., 11/9/80 (9 rec.)

140 Sammy White vs. Oak., 9/14/81 (7 rec.) 140 Hassan Jones vs. Pit., 9/21/86 (6 rec.) 140 Jerome Simpson @ Det., 9/8/13 (7 rec.) John Gilliam vs. Chi., 11/25/73 (5 rec.) 139 John Gilliam @ N.O., 11/16/75 (6 rec.) Sammy White vs. LA Rams, 9/19/76 (9 rec.) 139 Ahmad Rashad @ Det., 12/18/77 (8 rec.) 139 Cris Carter vs. Car., 11/19/00 (8 rec.) Ray Poage vs. S.F., 9/29/63 (4 rec.) 138 137 John Henderson @ Bos., 12/13/70 (8 rec.) 137 Darrin Nelson vs. G.B., 11/13/83 (7 rec.) Cris Carter vs. N.O., 11/19/95 (12 rec.) 137 137 Lins Carter VS. N.O., 11/15/35 (27 EC.)
 Lins Lash vs. C.B., 11/17/74 (6 rec.)
 Ahmad Rashad vs. C.B., 9/23/79 (9 rec.)
 Cris Carter vs. T.B., 12/3/95 (6 rec.)
 Cris Carter vs. S.D., 11/28/99 (11 rec.)
 Cris Carter vs. S.D., 12/29 (11 rec.) 136 136 Randy Moss vs. G.B., 12/17/00 (4 rec.) Visanthe Shiancoe vs. Atl., 12/21/08 (7 rec.) 136 Sidney Rice @ Pit., 10/25/09 (10 rec.) 135 Cris Carter @ Dal., 11/26/98 (7 rec.)
 134 Rickey Young @ N.O., 9/3/78 (12 rec.)
 134 Cris Carter @ Den., 11/14/93 (6 rec.) 134 Cris Carter & Delli, 11/17/96 (4 rec.)
 134 Jake Reed @ Oak., 11/17/96 (4 rec.)
 134 Jake Reed vs. Phi., 9/28/97 (6 rec.)
 134 Randy Moss vs. Atl., 12/1/02 (9 rec.) 134 Randy Moss vs. Att., 12/1/02 (3 rec.)
134 Nate Burleson @ N.O., 10/17/04 (6 rec.)
134 Nate Burleson @ Det., 12/19/04 (5 rec.)
133 Paul Flatley vs. G.B., 11/21/65 (6 rec.) Fadi Platie Vs. C.B., 11/21/55 (5 rec.)
 Gene Washington @ Chi., 10/27/68 (6 rec.)
 Randy Moss vs. Sea., 12/7/03 (8 rec.)
 Percy Harvin @ Was., 10/14/12 (11 rec.) Mike Jones @ LA Raiders, 10/14/84 (5 rec.)
 Anthony Carter vs. Phi., 12/22/85 (6 rec.) Hassan Jones @ Dal., 11/13/88 (3 rec.) 132 Jarius Wright vs. Atl., 9/28/14 (8 rec.)
 Chuck Foreman @ Dal., 10/6/74 (5 rec.)
 Sammy White vs. Dal., 10/7/79 (7 rec.) Sammy White vs. Ual., 10////3 (rec.) Jake Reed vs. T.B., 9/14/97 (5 rec.) Randy Moss vs. G.B., 12/20/99 (5 rec.) Gris Carter @ NYG. B., 12/20/99 (5 rec.) Bernard Berrian vs. Det., 10/12/08 (5 rec.) Loal enview Warc. 11/07/208 (5 rec.) 131 131 131 130 Leo Lewis vs. Was., 11/29/84 (7 rec.)
 Randy Moss @ C.B., 11/6/00 (6 rec.)
 John Henderson @ Atl., 12/20/70 (7 rec.) John Feinderson & A.L., 12/20170 (* 16c.)
 John Gilliam vs. Det., 11/11/73 (5 rec.)
 Jake Reed vs. G.B., 9/22/96 (* rec.)
 Bill Brown @ Chi., 12/13/64 (3 rec.)
 Cris Carter vs. LA Raiders, 12/22/90 (8 rec.) Jake Reed vs. Mia., 9/25/94 (9 rec.) Randy Moss vs. S.D., 11/28/99 (7 rec.) Bob Grim @ Det., 9/20/71 (7 rec.) 127 126 126 Moe Williams @ S.D., 11/9/03 (11 rec.) 126 Percy Harvin vs. Ari., 11/17/10 (9 rec.) 125 Randy Moss @ Det., 10/17/99 (10 rec.) 125 Randy Moss © Dec., 10/17/55 (10 rec.)
 125 Randy Moss vs. NYG, 10/26/03 (7 rec.)
 124 Anthony Carter @ Phi., 12/1/85 (5 rec.) 124 Cris Carter @ Cinn., 9/27/92 (11 rec.) 124 Cris Carter vs. Chi., 12/1/94 (9 rec.) 124 Cris Carter vs. Chi., 12/1/94 (9 rec.) Jerome Simpson, vs. Pit., 9/29/13 (7 rec.)
 Gordon Smith @ S.F., 11/26/61 (3 rec.)
 Anthony Carter @ T.B., 10/23/88 (6 rec.) Anthony Carter vs. Hou., 9/10/89 (7 rec.) 123 Jarius Wright vs. NVJ., 12/7/14 (4 rec.)
 Jarius Wright vs. NVJ., 12/7/14 (4 rec.)
 Cene Washington @ Chi., 10/11/70 (8 rec.)
 Randy Moss vs. Chi., 10/10/99 (8 rec.) Bernard Berrian vs. Chi., 11/30/08 (4 rec.) Ahmad Rashad vs. S.F., 12/4/77 (7 rec.) 122 121 Jake Reed vs. NYJ, 11/20/94 (5 rec.) Cris Carter @ Buf., 8/31/97 (8 rec.) 171 121 Sammy White @ Mia., 12/11/76 (9 rec.) 120 Sammy White e S. T.B., 11/16/80 (6 rec.) 120 Terry LeCount @ S.D., 10/11/81 (6 rec.) 120 Sammy White @ St.L. Cards, 10/25/81 (7 rec.) 120 Randy Moss vs. T.B., 10/3/99 (4 rec.) 120 Randy Moss @ S.D., 11/9/03 (11 rec.) 119 Tommy Mason vs. LA Rams, 11/25/62 (5 rec.) Gene Washington vs. Cle., 11/9/69 (7 rec.) 119 Jake Reed @ G.B., 9/21/97 (9 rec.) Cris Carter @ G.B., 10/5/98 (8 rec.) Cris Carter vs. Ari., 11/12/00 (11 rec.) 119 119 119 Randy Moss vs. Chi., 10/27/02 (9 rec.) Randy Moss vs. Chi., 9/26/04 (7 rec.) 119 119 118 Hugh McElhenny vs. C.B., 10/14/62 (5 rec.) Paul Flatley vs. Chi., 10/2/66 (5 rec.) Sam McCullum @ K.C., 12/14/74 (6 rec.) 118 118 118 Chuck Foreman vs. NYG, 10/17/76 (8 rec.) 118 Anthony Carter vs. Cinn., 12/25/89 (7 rec.) Cris Carter vs. Phoe. Cards, 10/13/91 (6 rec.) 118 Jake Reed @ Chi., 9/7/97 (12 rec.) Randy Moss vs. T.B., 10/9/00 (5 rec.) John Gilliam vs. N.E., 10/27/74 (5 rec.) 118 118 117 117 Ahmad Rashad vs. T.B., 10/28/79 (7 rec.) Anthony Carter @ LA Rams, 9/20/87 (4 rec.) Jake Reed @ T.B., 11/1/98 (6 rec.) Qadry Ismail @ NYG, 10/10/94 (7 rec.) 117 117 117 Bill Brown @ LA Rams, 11/19/72 (5 rec.) 116

116 John Gilliam vs. Phi., 10/21/73 (6 rec.) 116 Rickey Young @ N.E., 12/16/79 (15 rec.) 116 Cris Carter vs. N.E., 11/2/97 (8 rec.) 116 Cris Carter vs. Dal., 11/8/99 (9 rec.) Ahmad Rashad @ Oak., 12/17/78 (5 rec.) Ted Brown vs. Det., 9/20/81 (9 rec.) Joe Senser vs. NYJ, 12/26/82 (10 rec.) 115 115 115 Cris Carter vs. Hou. Oilers, 10/8/95 (12 rec.) Cris Carter @ T.B., 10/29/00 (7 rec.) 115 115 Randy Moss vs. G.B., 11/17/02 (6 rec.) 115 Kelly Campbell @ Oak., 11/16/03 (4 rec.) 115 Percy Harvin vs. Chi., 1/1/12 (10 rec.) Cris Carter @ N.E., 10/20/91 (10 rec.) Tommy Mason vs. Phi., 10/28/62 (4 rec.) Anthony Carter vs. Phi., 9/25/88 (6 rec.) 114 113 113 Cris Carter @ Was., 12/31/33 (7 rec.) Randy Moss @ N.O., 12/15/02 (11 rec.) Jerry Reichow vs. LA Rams, 12/3/61 (6 rec.) 113 113 Jim Lash vs. N.O., 12/1/74 (3 rec.) 112 Sammy White @ Chi., 12/6/81 (8 rec.) Steve Jordan vs. G.B., 9/28/86 (6 rec.) Cris Carter vs. G.B., 12/21/91 (7 rec.) 112 112 112 Sidney Rice vs. NYG., 11/27/91 (7 fec.) John Gilliam vs. N.O., 11/5/72 (4 rec.) John Gilliam vs. Chi., 12/3/72 (5 rec.) Anthony Carter @ Det., 11/9/86 (5 rec.) 112 111 111 111 Anthony Carter @ Det., 11/3/86 (5 rec.) Cris Carter vs. Det., 11/24/91 (7 rec.) Anthony Carter @ Den., 11/14/93 (4 rec.) Cris Carter @ Buf., 12/11/94 (9 rec.) Jake Reed @ Cinn., 12/24/95 (5 rec.) 111 111 111 111 111 Cris Carter @ Chi., 10/15/00 (7 rec.) 111 111 111 111 110 110 110 Terry Allen @ LA Rams, 11/29/92 (10 rec.) Terry Allen @ LA Rams, 11/29/32 (10 rec.)
 Randy Moss vs. But., 10/22/10 (5 rec.)
 Nate Burleson vs. C.B., 12/21/02 (7 rec.)
 Nate Burleson vs. C.B., 12/21/04 (2 rec.)
 Benard Berrian @ N.O., 10/6/08 (6 rec.)
 Bill Brown vs. S.L., 10/8/67 (3 rec.)
 John Gilliam @ Det., 9/24/72 (4 rec.)
 John Gilliam vs. N.O., 21/7/4 (5 rec.)
 To Terd Brank vs. Chi., 10/10/76 (7 rec.)
 To Terd Brank vs. Chi., 10/10/76 (7 rec.) 109 Ted Brown @ S.D., 10/11/81 (5 rec.) 109 Anthony Carter vs. Det., 10/15/92 (5 rec.) 109 Cris Carter vs. Was., 10/18/98 (5 rec. Chi Carlei VS. Wash, 10/10/2016 (Steel.)
 Randy Moss @ Det., 12/29/02 (6 rec.)
 Jake Reed @ G.B., 9/26/99 (6 rec.)
 Percy Harvin vs. Ten., 10/7/12 (8 rec.) Perty Fathin S. Tetr., 107/12 (s Fec.)
 Paul Flattley @ E.B., 117/16/53 (3 rec.)
 John Gilliam @ S.F., 10/14/73 (7 rec.)
 Ahmad Rashad vs. Phi., 12/3/78 (9 rec.)
 Terry LeCount vs. S.F., 9/8/83 (5 rec.)
 Sammy White vs. Dal., 10/2/28 (3 rec.)
 Iso Sammy Lecture Del. 07/2017 (2 rec.) Jake Reed vs. Dal., 9/17/95 (7 rec.)
 Cris Carter @ Chi., 9/7/97 (9 rec.)
 Cris Carter vs. Buf., 10/22/00 (7 rec.) 106 Charley Ferguson @ Pit., 11/3/62 (4 rec.) 106 Ray Poage vs. G.B., 10/13/63 (3 rec.) 106 John Gilliam @ G.B., 10/29/72 (5 rec.) 106 Chuck Foreman @ N.O., 9/12/76 (7 rec.) 106 Hassan Jones vs. G.B., 9/28/86 (6 rec.) 106 Anthony Carter vs. Chi., 12/6/87 (3 rec.)
 106 Anthony Carter @ T.B., 12/16/90 (8 rec.)
 106 Cris Carter @ G.B., 12/19/93 (6 rec.) 106 Randy Moss vs. Chi., 12/19/36 (6 fec.)
 106 Randy Moss vs. Chi., 12/6/98 (8 rec.)
 106 Randy Moss vs. Car., 11/19/00 (5 rec.)
 105 Paul Flatley vs. L.A Rams, 11/19/72 (4 rec.)
 105 John Gilliam @ LA Rams, 11/19/72 (4 rec.) 105 Chuck Foreman vs. NY], 10/12/75 (9 rec.) 105 Cris Carter @ NY], 11/23/97 (6 rec.) 105 Sidney Rice vs. Buf., 12/5/10 (5 rec.) 104 Sammy White vs. Det., 10/9/77 (4 rec.) 104 Mike Jones vs. T.B., 12/8/85 (4 rec.)
 104 Anthony Carter @ T.B., 11/21/93 (9 rec.)
 104 Randy Moss vs. Ari., 11/12/00 (7 rec.) 104 Onterrio Smith vs. Chi., 9/26/04 (6 rec.) 104 Randy Moss vs. Seattle, 12/12/04 (4 rec.) 104 Bernard Berrian vs. Hou., 11/2/08 (2 rec.) 104 Percy Harvin @ N.E., 10/31/10 (6 rec. 104 Percy Harvin @ Ind., 9/16/12 (12 rec.) 103 Jerry Reichow vs. Chi., 9/17/61 (2 rec.) 103 Jerry Reichow vs. Chi., 9/17/61 (3 rec.) 103 Tom Hall @ C.B., 10/4/64 (7 rec.) 103 Ahmad Rashad @ S.F., 11/19/76 (6 rec.) 103 Anthony Carter @ C.B., 11/26/89 (6 rec.) 103 Hassan Jones vs. N.O., 9/16/90 (4 rec.) 103 Charles Johnson vs. NYJ., 12/7/14 (4 rec.) John Gilliam vs. Hou., 10/13/74 (2 rec.)
 John Gilliam vs. Hou., 10/13/74 (2 rec.)
 Anthang Rashad @ LA Rams, 12/2/79 (6 rec.)
 Anthony Carter vs. Chi., 9/19/85 (4 rec.)
 Anthony Carter @ Det., 11/17/85 (6 rec.) 102 Randy Moss @ Det., 12/19/04 (4 rec.) 102 Troy Williamson vs. Car., 9/17/06 (6 rec.)
 101 Gene Washington @ Bos., 12/13/70 (7 rec.)
 101 Bob Grim @ G.B., 10/17/71 (7 rec.)

KICKOFF

HISTORY

101 Joe Senser vs. T.B., 11/8/81 (8 rec.)
101 Leo Lewis @ Det., 9/23/84 (5 rec.)
101 Hassan Jones vs. T.B., 9/30/90 (5 rec.)
101 Adrian Cooper vs. NYJ, 11/20/94 (7 rec.)
101 Qadry Ismail vs. T.B., 11/27/94 (6 rec.)
101 Percy Harvin vs. Chi., 11/29/09 (6 rec.)
100 Sammy White @ Det., 9/30/79 (6 rec.)
100 Joe Senser @ S.D., 10/11/81 (7 rec.)
100 Joe Senser @ St L Cards, 10/25/81 (5 rec.)
100 Hassan Jones vs. N.O., 12/21/86 (5 rec.)
100 Cris Carter vs. NYJ, 11/20/94 (9 rec.)
100 Jake Reed vs. Oak., 9/19/99 (5 rec.)
100 Percy Harvin @ Phi., 12/26/10 (7 rec.)
Career 100-Yard Receiving Games
No. Player W-L

No. Player	VV-L
41 Randy Moss	29-12
40 Cris Carter	30-10
22 Anthony Carter	12-10
18 Jake Reed	7-11
13 John Gilliam	12-1
13 Sammy White	6-6-1
13 Ahmad Rashad	8-5
9 Percy Harvin	5-4
7 Paul Flatley	3-4
7 Hassan Jones	5-2
6 Gene Washington	4-2

5 Sidney Rice	4-1
4 Bernard Berrian	
4 Chuck Foreman	
4 Joe Senser	
4 Nate Burleson	
3 Qadry Ismail	
3 Bill Brown	
3 Ted Brown	
3 Leo Lewis	
3 Mike Jones	
2 Jerry Reichow	
2 Tommy Mason	
2 Charley Ferguson	
2 Ray Poage	1-1
2 John Henderson	2-0
2 Bob Grim	2-0
2 lim Lash	
2 Rickey Young	
2 Terry LeCount	
2 Steve Jordan	
2 Jerome Simpson	
2Jarius Wright	
1 Gordie Smith	
1 Hugh McElhenny	
1 Tom Hall	1.0
1 Jim Phillips	
1 Sam McCullum	

1 Terry Allen1-0
1 Tony Galbreath0-1
1 Darrin Nelson0-1
1 James Brim0-1
1 Adrian Cooper0-1
1 Moe Williams0-1
1 Kelly Campbell0-1
1 Marcus Robinson1-0
1 Onterrio Smith
1 Koren Robinson1-0
1Troy Williamson1-0
1 Visanthe Shiancoe0-1
1 Michael lenkins0-1
1 Greg Jennings1-0
1Cordarrelle Patterson0-1
1Charles Johnson
I Charles Johnson I-0

BOLD indicates current Vikings players

VIKINGS ALL-TIME SCORING

PLAYER	YRS	TDR	TDP	TDRt	FGM/FGA (type of return)	1P			POINTS
Fred Cox, K, 1963-77									
Cris Carter, WR, 1990-2001									
Ryan Longwell, K, 2006-11									
Fuad Reveiz, K, 1990-95									
Randy Moss, WR, 1998-2004, '10									
Adrian Peterson, RB , 2007-14									
Gary Anderson, K, 1998-2002		0	0	0		215/2	217 ()0	
Bill Brown, RB, 1962-74				1	(1 KO)	/·)0	
Chuck Foreman, RB, 1973-79				0	-/-		·)Ö	
Blair Walsh, K. 2012-14									
Rick Danmeier, K. 1978-83									
Anthony Carter, WR. 1985-93									
Ted Brown, RB, 1979-86									
Sammy White, WR, 1976-86									
Chuck Nelson, K. 1986-88									
Tommy Mason, RB. 1961-66									
Robert Smith. RB. 1993-2000									
Dave Oshorn, RB, 1965-75									
Ahmad Rashad. WR. 1965-75									
Ahmad Rashad, WR, 1976-82 lake Reed. WR. 1991-99. 2001									
Daunte Culpepper, QB, 1999-2005									
Jan Stenerud, K, 1984-85									
Percy Harvin, WR, 2009-12									
Steve Jordan, TE, 1982-94									
John Gilliam, WR, 1972-75									
Alfred Anderson, RB, 1984-91									
Leroy Hoard, RB, 1996-99									
Terry Allen, RB, 1990-94									
Moe Williams, RB, 1996-2000, '02-05									
Herschel Walker, RB, 1989-91									
Rickey Young, RB, 1978-83	6		14	0	/	······································	· ()0	144
Hassan Iones, WR, 1986-92	7	0		0	/	/·)0	
Visanthe Shiancoe, TE, 2007-11				0			·)	
Gene Washington, WR, 1967-72	6	0	23		-/-		·)0	
Darrin Nelson, RB, 1982-89, 91-92									
Fran Tarkenton, OB, 1961-66, 72-78									
Chester Taylor, RB, 2006-09									
Clinton lones, RB, 1967-72									
Rich Karlis, K. 1989									
lerry Reichow, WR. 1961-64									
Allen Rice, RB, 1984-90									
Sidnev Rice, WR. 2007-10									
Stu Voigt, TE, 1970-80									
Benny Ricardo, K. 1983-84									
Benny Ricardo, K, 1983-84 Paul Edinger, K. 2005									
Paul Edinger, K, 2005 Marcus Robinson, WR. 2004-06									
Kyle Rudolph, TE, 2011-14									
Paul Flatley, WR, 1963-67									
Leo Lewis, WR, 1981-91									
Michael Bennett, RB, 2001-2005									
Aaron Elling, K, 2003-04									
Morten Andersen, K, 2004									
Joe Senser, TE, 1979-84									
Scott Sisson, K, 1996									
Matt Asiata, RB, 2012-14									
Nate Burleson, WR, 2003-05									
Gordon Smith, TE, 1961-65	5			0		/·	·)	
John Beasley, TE, 1967-73					(1 FR)	/·	·)	
Rick Fenney, RB, 1987-91									

PLAYER	YRS	TDR	TDP	TDRt	FGM/ (type of	return)		2PT	SAF	POINTS
Bernard Berrian, WR, 2008-11 Qadry Ismail, WR, 1993-96	4	0		1		!	·/	0	0	
Vadry Ismail, WR, 1993-96 Mike Mercer, K, 1961-62	4 2	U n	IZ N	U N	/ //	76 39	·/	U N	U n	
lim Lindsey, RB, 1966-72						R)	·/	0	0	
Oscar Reed, RB, 1968-74										
Ed Marinaro, RB, 1972-75 Cordarrelle Patterson, WR, 2013-14										
lim Christopherson, K, 1962										
Donald Igwebuike, K, 1990	1	0	0	0		/1619	/19	0	0	61
Brent McClanahan, RB, 1973-80 Greg Jennings, WR, 2013-14										
Greg Jennings, WR, 2013-14 Eddie Murray, K, 1997		U N	IU N	U N	/ 12/		·/ 1/74	U N	U N	
Onterrio Smith, RB, 2003-04	2	7	2	0	i		·/	2	0	
Bob Grim, WR, 1967-71, 76-77										
John Henderson, WR, 1968-72 Tommy Kramer, QB, 1977-89										
Wade Wilson, QB, 1981-91	11	9	0	0	i		·/	0	0	54
Tony Galbreath, RB, 1981-83										
D.J. Dozier, RB, 1987-91 Andrew Glover, TE, 1997-99	5 2	7 0	2	0 0	/	۱ ۱-	·/	O n	0 0	
Hal Bedsole, TE, 1964-66										
Robert Miller, RB, 1975-80										
Kelly Campbell, WR, 2002-04 Toby Gerhart, RB, 2010-13	3	0	8	0		! '	·/	0	0	
Christian Ponder, OB, 2011-14	4	7	0	0	/		·/	0	0	
Hugh McElhenny, RB. 1961-62	2				(1 F	PR)	·/	0	0	
Tom Hall, WR, 1964-66, 68-69 Jim Phillips, WR, 1965-67	5	0	7	0		!	·/	0	0	
Terry LeCount, WR, 1965-67		0 N		U N	/ -	 	·/	U N	0 N	
Bob Bruer, TE, 1980-84		0		0	/		·/	0	0	
Scottie Graham, RB, 1993-96	4	7	0	0		[·/	0	0	
Amp Lee, RB, 1994-96 Jim Kleinsasser, FB/TE, 1999-2011		2 1		U 0	/	۱ ۱-	·/	U n	U n	
Travis Taylor, WR, 2005-06				0		/	·/	0 0	0	
Jarius Wright, WR, 2012-14		0		0	/		·/	0	0	
Charley Ferguson, WR, 1962 Ed Sharockman, S, 1962-72	1	0	6	0	/		•/	0	0	
Roger Craig, RB, 1992-93					(5 1141, 2 -/	ығ, і гк) /-	·/-	0 0	0	
Roger Craig, RB, 1992-93 Mewelde Moore, RB, 2004-07	4	1		1	(2 F	PR)	·/	0	0	
Jermaine Wiggins, TE, 2004-06 Charles Evans, RB, 1993-98		0	6	0		!	·/	0	0	
Greg Davis, K, 1997	b 1	4 N	I N	U N	/ 7/		·/ 1/10	I N	U N	
Antoine Winfield, CB, 2004-12	9	0	0	5	(2 INT, 2 F	R, 1 BLK)	·/	0	0	
Joe Kapp, QB, 1967-69	3	5	0	0		!	·/	0	0	
Sam McCullum, WR, 1974-75, 82-83 Bob Tucker, TE, 1977-80	4 д	U N		U N	/	·	·/ ./-	U n	U n	
Mike Mularkey, TE, 1983-88	6	0	5	0	/		·/	0	0	
Mike A. Jones, WR, 1983-85		0	5	0			·/	0	0	
Jim Gustafson, WR, 1985-90 David Palmer, RB, 1994-2000	6 7	0 1	5 1	0 3	-// סק כ/		·/	0 n	0 n	
D'Wayne Bates, WR, 2002-2003		0			/		·/	0	0	
Ciatrick Fason, RB, 2005-06										
Bobby Wade, WR, 2007-08 Michael Jenkins, WR, 2011-12	2	0 n	5 c	0	-/	/ /-	·/	0 n	0	
Andrew Jordan, TE, 1994-97, 99-01				0		/	·/	0 2	0	
Tarvaris Jackson, OB, 2006-10		4	0	0	/	۱·	·/	2	0	
Chris Walsh, WR, 1994-2002 Mel Triplett, RB, 1961-62	9	0		0		! '	•/	1	0	
Tom Wilson, RB, 1963				0		/	·/	0 0	0	
Preston Carpenter, WR, 1966	1	0		0	/	۱	·/	0	0	24
Bobby Bryant, CB, 1968-80 Paul Krause, S, 1968-79	13	0	0		(3 INT	, 1 FR)	·/	0	0	24
lim Lash, WR, 1973-76										
Joey Browner, S, 1983-91	9	0	0		(3 INT,	1 FR)	·/	0	0	24
Anthony Parker, CB, 1992-94 Dewayne Washington, CB, 1994-97										
Orlando Thomas, S. 1995-2001										
Matthew Hatchette, WR, 1997-2000										
TEAM, 1961-2014 Kevin Williams, DT, 2003-13	54	0	0		/		·/	0	12	
loe Webb, QB/WR, 2010-13										
Brad Johnson, OB, 1992-98, 2005-06	9	2		0	/		·/	2	0	
Roy Winston, LB, 1962-76		0	0			1	/	0	1	20
Mike Merriweather, LB, 1989-92 Doug Brien, K, 2002		0 n	0 n	3 n		, 1 FR)	·/ :/7	0 n	1 n	20 20
Jared Allen, DE, 2008-13	6	0	0	2	(1 FR,	1 INT)	·/	0	4	20
Rip Hawkins, LB, 1961-65	5	0	0	3	(3	NT)	·/	0	0	18
Carl Hilton, TE, 1986-89 Rich Gannon, QB, 1987-92										
James Brim, WR, 1987-92	в 1			0			·/	0		18
Audray McMillian, CB, 1989-93	5	0	0	3	(3 II	NT)	·/	0	0	18
Jimmy Hitchcock, CB, 1998-99	2	0	o		(3 II	NT)	·/	0	0	
Johnny McWilliams, TE, 2000 Byron Chamberlain, TE, 2001-02										
Koren Robinson, WR, 2005	1	1			(1 K	(R)	·/	0	0	18
Darren Sharper, S, 2005-08										
Troy Williamson, WR, 2005-07 Billy McMullen, WR, 2006										
Artose Pinner, RB, 2006				0	/		, ·/	0	0	

STAFF

PLAYER leff Dugan, TE/FB, 2004-10	YRS	TDR	TDP	TDRt	FGM (type of	return)	1PT	2PT	SAF	POI
ett Dugan, TE/FB, 2004-10 Harrison Smith. S. 2012-14										
Marrison Smith, 5, 2012-14										
Alan Page, DT, 1967-78 Chris Doleman. DE. 1985-93. '99										
Vally Hilgenberg, LB, 1968-79	IZ	U	U		(1 IN I	, I BP)	/	U	····· [•••••
ssiac Holt, CB, 1985-89	5	0	0	2	(1 INT	, 1 BP)	/	0	1	
Henry Thomas, DT, 1987-94	8	0	0	2	(2 F	=R)	/	0	1	
Charles Johnson, WR, 2014	1	0	2	0	/		/	1	0	
Raymond Hayes, RB, 1961	1	2	0	0	/		/	0	0	
Dave Middleton, WR, 1961	1	0	2	0	1		/	0	0	
Doug Mayberry, RB, 1961-62	2					-				
Billy Butler, RB/S, 1962-64	3	Ω	Ω	2	(1 INT	1 PR)	-/-	n	n	
Ray Poage, WR, 1963		n	ס	<u>۲</u>		l - 10 - 10 - 10 - 10 - 10 - 10 - 10 - 1	-1-	0 N	0 N	
Earsell Mackbee, CB, 1965-69			2	ט	/1 INT	1 [D]	/		0	
Phil King, RB, 1965-66										
Dale Hackbart, CB, 1966-70										
Bob Lee, QB, 1969-72, 75-78										
Ferry Brown, S. 1972-75		0	0	2	(1 INT.	1 FR)	/	0	0	
Matt Blair. LB. 1974-85	12	n	n	2	(1 BP	1 FR)	-/-	n	n	
Sammy Johnson, RB, 1976-78										
Willie Teal, CB, 1980-86										
Charlie Johnson, NT, 1982-84										
arl Lee, CB, 1983-93	11	0	0	2		NT)	/	0	0	
Chris Martin, LB, 1983-88	6	0	0	2	(2 F	=R)	/	0	0	
Vajee Mustafaa, CB, 1987-92										
Al Noga, DE, 1988-92	E	n	n		(1 INT	1 FD)	-/-			
Brent Novoselsky, TE, 1989-94	b	U	<u>2</u>	U			······-/·····	U	U	
Aike L. Jones, TE, 1990-91										
arlos Jenkins, LB, 1991-94										
Aike Tice, TE, 1992-93, '95		0	2	0	j		/	0	0	
Barry Word, RB, 1993			n	n		·	-/-	n	n	
Jwayne Rudd, LB, 1997-00	А	¢	0 n	υ γ	ן זר/			0 n	0 n	
ravis Prentice. RB. 2001										
orey Chavous, S, 2002-05										
Vaufahu Tahi, FB, 2006-10										
Marcus Sherels. CB. 2010-14		0	0	2		PR)	/	0	0	
verson Griffen. DE. 2010-14	5	0		2	(1 INT	1 BP)	-1-			
Rhett Ellison. TE. 2012-14										
Adam Thielen, WR, 2012-14		0			/*					
dam Inleien, WR, 2014	······]	U				SP)		······································	U	
eddy Garcia, K, 1989										
arl Eller, DE, 1964-78										
Randy Holloway, DE, 1978-84			0			R)	-/-	0		
im Marshall, DE, 1961-79	19	n	n	1	(1 F	R)	-/-	n	1	
im Prestel, DE, 1961-65	E	0	0	1	(1	NT)	-1-	o n	1	
Tommy Hannon, S, 1977-84	J			······ I		NT/	/			
ommy Hannon, S, 1977-84	8	U	U			NT)	/	U	I	
lunter Goodwin, TE, 1996-98, '02-03	5	0		0			/	1	0	
Randall Cunningham, QB, 1997-99										
Dale Dawson, K. 1987	1	0	0	0	1/	5		0	0	
Bob Schnelker, WR, 1961	1	n	1	n	-	í-	-/-	n	n	
A.D. Williams, WR, 1961										
Dscar Donahue, TE, 1962										
3ob Reed, RB, 1962-63										
Steve Stonebreaker, TE, 1962-63	2	0	1	0			/	0	0	
Oon Hultz, DE, 1963	1	0	0			NT)	/	0	0	
Aike Reilly, LB, 1963			0			3P)	-/-	0	0	
im Boylan, WR, 1963-64										
Ron VanderKelen, QB, 1963-67	5		U	U			······-/·····	U	U	
Bill McWatters, RB, 1964	1	1	0	0		۱	/	0	0	
eorge Rose, CB, 1964-66										
Bill Barnes, RB, 1965-66										
ance Rentzel, WR, 1965-66										
onnie Warwick. LB. 1965-72										
im Hargrove, LB, 1967-70										
IIII naigiuve, LB, 136/-/U		U	U	······	(1 E	pr)		U	U	•••••
Billy Martin, TE, 1968 Aike McGill, LB, 1968-70	1	0	1	0	······	·	/	0	0	
Aike McGill, LB, 1968-70	З	0	0	1	(1 F	-R)	/	0	0	
harlie West, S, 1968-73		0	0		(1 F	PR)	/	0	0	
Cent Kramer, TE, 1969-70										
lorm Snead, OB, 1971										
late Wright, CB, 1971-80	10	n	U			D)	-/		0 n	
vate vvilgili, LD, 15/1-80	IU	U	U	······ I	۱۱)۱۲ م بر	r.j	······-/,-·····	U	U	
mos Martin, LB, 1972-76										
teve Craig, TE, 1974-78		0	1	0			/	0	0	
red McNeill, LB, 1974-85										
late Allen, CB, 1976-78		0	0	1		3P)	/	0	0	
evin Miller, WR, 1978-80										
ohn Turner, S, 1978-83, '85, '87		n	n			мт)	-/		0 n	
onn Turner, S, 1978-83, '85, '87 .urt Knoff. S. 1979-82	ŏ	U	U	······ I	ا))	ч <i>:]</i>	······-/,-·····	U	U	
Ceith Nord, S, 1979-85										
lavid Huffman, G/T, 1979-83, 85-90	11	0	0	1	(1 E	3P)	/	0	0	
loug Paschal, RB, 1980-81										
ddie Payton, RB, 1980-82	2	Ω	n		/1 L	(0)	-/-		0 N	
Valker Lee Ashley, LB, 1983-88, '90										
Wight Collins, WR, 1984										
Jarryl Ingram, TE, 1989	1	0		0	i		/	0	0	
odd Scott, S, 1991-94										
Ceith Henderson, RB, 1992	1	1	n	n			-/-		n	
oe Johnson, WR, 1992		U	1	U	······································	-		U	U	
ack Del Rio, LB, 1992-95	4	0	0	1	(1	NT)	/	0	0	
.amar McGriggs, S, 1993-94	2	0	0	1	(1	NT)	/	0	0	
ames Harris, DE, 1993-95										

HISTORY

KICKOFF

PLAYERS STAFF

ROOKIES PL

2014 SEASON

RECORDS

PLAYER	YRS	TDR	TDP	TDRt	FGM/FGA (type of return)	1PT	2PT	SAF	POINTS
Jeff Brady, LB, 1995-97									
Corey Fuller, CB, 1995-98									
David Frisch, TE, 1996									
Robert Tate, WR/CB, 1997-2001									
Kailee Wong, LB, 1998-01									
Carlester Crumpler, TE, 1999	1	0		0	/	/	0	0	6
lohn Davis. TE. 2000	1	0		0	-/-	/	0	0	6
Tvrone Carter, S. 2000-02	3				(1 FR)				
Doug Chapman, RB, 2000-03									
Lance lohnstone. DE. 2001-05	5	n	Π	1	(1 INT)	-/-	n	n	6
Derrick Alexander, WR. 2002									
Brian Williams, CB. 2002-05									
John Avery, RB, 2003									
Chris Claiborne, LB, 2003-04									
Mike Nattiel, LB, 2003-04									
Gus Frerotte. OB. 2003-04. 2008									
E.J. Henderson, LB, 2003-11									
Richard Owens, FB/TE, 2004-06									
Dovonte Edwards, CB, 2005-06									
Napoleon Harris, LB, 2005-06, 2008		0	0	1	(1 FR)	/	0	0	6
Fred Smoot, CB, 2005-06									
Ray Edwards DE, 2006-10									
Ben Leber, LB, 2006-10		0	0		(1 FR)	/	0	0	6
Cedric Griffin, CB, 2006-11									
Chad Greenway, LB, 2006-14	9	0	0		(1 FR)	/	0	0	6
Dwight Smith. S. 2006-07	2				(1 INT)			0	
Aundrae Allison, WR. 2007-08	2	n	n	1	(1 KO)	-/-	n	n	6
Robert Ferguson, WR, 2007-08									
Greg Lewis, WR. 2009-10	2	0	1	n	-/-	-/-		n	6
Greg Camarillo, WR, 2010-11	<u>2</u> כ	n	1	0 0	-1-	-1-	0 n	0 n	
Donovan McNabb, OB, 2010-11		U	I			/	U	U	
Devin Aromashodu, WR, 2011-12									
Stephen Burton, WR, 2011-12									
Stephen Burton, WR, 2011-12 Brian Robison, DE, 2007-14									
John Carlson, TE, 2012-13									
Jerome Simpson, WR, 2012-13									
Matt Cassel, QB, 2013-14									
Gerald Hodges, LB, 2013-14									
Teddy Bridgewater, QB, 2014									
Anthony Barr, LB, 2014									
Chase Ford, TE, 2013-14									
Jerome Felton, FB, 2012-14									
Jim Leo, DE, 1961-62	2	0	0	0	/-	/	0	1	2
loe Blahak, CB, 1974-75, '77		0	0	0	-/-	/	0		2
Autry Beamon, S. 1975-76			0			······	0		2
Mark Mullanev. DE. 1975-87									
Neil Elshire. DE. 1981-86									
loe Stepanek, DT, 1987			n		-1-	-/-			2
Ray Berry, LB, 1987-92	і с	0 0	U		······································	/=	U	1 1	2 כ
Ray Berry, LB, 1987-92 Mark Dusbabek, LB, 1989-92									
Walt Williams, CB, 1989-92									
Robin Sendlein, LB, 1981-84									
Brooks Bollinger, 2006-07	2	0	0	0	-/	/	1	0	2

VIKINGS ALL-TIME STARTING QB RECORDS

Player	Yrs	Starts	Won	Lost	Tied	%	
Fran Tarkenton, 1961-66, 72-78	13	170	91	73	6	.553	
Tommy Kramer, 1977-89	13	110	54	56	0	.491	
Daunte Culpepper, 1999-05	7	80	38	42	0	.475	
Brad Johnson, 1992-98, 2005-0	69	46	28	18	0	.609	
Wade Wilson, 1981-91	11	48	27	21	0	.563	
Joe Kapp, 1967-69	3	38	23	12	3	.645	
Warren Moon, 1994-96		39	21	18	0	.538	
Rich Gannon, 1987-92	6	35	19	16	0	.543	
Brett Favre, 2009-10	2	29	17	12	0	.586	
Randall Cunningham, 1997-99.		23	16	7	0	.696	
Gary Cuozzo, 1968-71	4	21	16	5	0	.762	
Christian Ponder, 2011-14	4	36	14	21	1	.403	
Tarvaris Jackson, 2006-10	5	20	10	10	0	.500	
Gus Frerotte, 2003-04, 2008	3	13	10	3	0	.769	
Bob Lee, 1969-72, 75-78	8	11	9	2	0	.818	
Jim McMahon, 1993	1	12	8	4	0	.667	
Jeff George, 1999	1	10	8	2	0	.800	

*Sorted by wins

Player	Yrs	Starts	Won	Lost	Tied	%	
Steve Dils, 1979-84	6	15	6	9	0	.400	
Teddy Bridgewater, 2014	1	12	6	6	0	.500	
Sean Salisbury, 1990-94	5	9	5	4	0	.556	
Matt Cassel, 2013-14	2	9	4	5	0	.444	
Norm Snead, 1971	1	2	2	0	0	1.000	
Donovan McNabb, 2011	1	6	1	5	0	.167	
George Shaw, 1961	1	4	1	3	0	.250	
Todd Bouman, 1997-02	6	3	1	2	0	.333	
Ron VanderKelen, 1963-67	5	5	1	4	0	.200	
Bob Berry, 1965-67, 73-76	7	2	1	1	0	.500	
Joe Webb, 2010-13	2	2	1	1	0	.500	
Tony Adams, 1987	1	3	0	3	0	.000	
Kelly Holcomb, 2007	1	3	0	3	0	.000	
Archie Manning, 1983-84	2	2	0	2	0	.000	
Spergon Wynn, 2001	1	2	0	2	0	.000	
Brooks Bollinger, 2006-07	2	1	0	1	0	.000	
Josh Freeman, 2013	1	1	0	1	0	.000	

KICKOFF

EXECUTIVES

COACHES

STAFF

PLAYERS

ROOKIES

2014 SEASON

RECORDS

VIKINGS ALL-TIME PASSING QUALIFIERS - 500+ ATTEMPTS

PLAYER	ATT	COMP	PCT.	YARDS	TD	INT	LG	SK/YDS	RATING
Randall Cunningham (1997-99)			59.9	5,680		23	67t		
Brett Favre (2009-10)			65.2			26	63		92.2
Daunte Culpepper (1999-05)	2,607	1,678	64.4	20,162	135	86	82t		
Warren Moon (1994-96)	1,454		60.7	10,102	58	42	85t		82.9
Brad Johnson (1992-98, 2005-06)	1,670	1,036	62.0	11,098	65		82t	100/673	82.5
Fran Tarkenton (1961-66, '72-78)	4,569	2,635		33,098	239		89t		80.2
Tarvaris Jackson (2006-10)					24				76.6
Christian Ponder (2011-14)			59.8	6,658	38	36	72		75.9
Rich Gannon (1987-92)	1,003	561		6,457	40	36	78t		73.9
Wade Wilson (1981-91)			55.8		66	75	75t	151/1,069	73.4
Tommy Kramer (1977-89)		2,011	55.1		159	157			73.3
Steve Dils (1979-84)					15				
Gary Cuozzo (1968-71)	556		49.6			23	52t		63.7
loe Kapp (1967-69)		351	50.2	4.807	37	47	85t	82/676	

NON-QUALIFIERS - FEW	ER THAN 500 ATTEMPTS	
PLAYER	ATT	C

VUN-QUALIFIERS - FEWER THAN 5 PLAYER	ATT	COMP	PCT.	YARDS	TD	INT	LG	SK/YDS	RATIN
Fodd Bouman (1997-02)			56.8		8	4	80t		
eff George (1999)	329			2,816	23		80t		
Feddy Bridgewater (2014)		259	64.4	2,919	14	12	87t		85.
Brooks Bollinger (2006-07)	68		67.6	537	1		50	13/78	
Donovan McNabb (2011)									
Gus Frerotte (2003-04, 08)	367	216	58.9	2,847	19	17	99t		81
Sean Salisbury (1990-94)									
Aatt Cassel (2013-14)									
im McMahon (1993)									
(elly Holcomb (2007)	83	42	50.6		2	1	40	12/87	
lob Lee (1969-72, '75-78)									
oe Webb (2010-13)									
rchie Manning (1983-84)									
eorge Shaw (1961)									
ony Adams (1987)									
Bob Berry (1965-67, '73-76)									
ton VanderKelen (1963-67)									
osh Freeman (2013)									
lorm Snead (1971)									
lubby Brister (2000)									
ipergon Wynn (2001)									
teve Bono (1985-86)									
ohn McCormick (1962)	18	7	39.0	104	0	5	53		19

FEWER THAN 10 ATTEMPTS

PLAYER	ATT	COMP	PCT	YARDS	TD	INT	LG	SK/YDS	RATING
Keith Henderson (1992)									
Darrin Nelson (1982-89, '91-92)									
Ryan Longwell (2006-11)									
Mewelde Moore (2004-07)									
D.J. Dozier (1987-91)									
Jay Walker (1996-97)									
Hassan Jones (1986-92)									
Chris Kluwe (2005-12)									
Paul Krause (1968-79)									
Phil King (1965-66)									
Randy Moss (1998-04, '10)									
Sidney Rice (2007-10)									
Chester Taylor (2006-09)									
Mike Eischeid (1972-74)									
Bill Cappleman (1970)									
Herschel Walker (1989-91)									
Fred Cox (1963-77)									
Alfred Anderson (1984-90)									
Tommy Mason (1961-66)									
Bill Brown (1962-74)									
Jamie Caleb (1961)									
Anthony Carter (1985-93)									
Greg Coleman (1978-87)									
Bob Grim (1967-71, '76-77)									
Jim Lash (1973-76)									
Terry LeCount (1979-83)									
Hugh McElhenny (1961-62)	1	0	0.0	0	0	0	0	0/0	39.6
Harry Newsome (1990-93)									
Allen Rice (1984-90)									
Mike Saxon (1994-95)									
Joe Senser (1979-84)									
Chris Walsh (1994-02)									
David Palmer (1994-00)									
Jay Fiedler (1998)									
Larry Miller (1987)									
Jerry Reichow (1961-64)									
Mitch Berger (1996-01)									
Ted Brown (1979-86)	1	0	0.0	0	0	1	0	0/0	0.0

VIKINGS ALL-TIME RECEIVING

PLAYER	REC.	YARDS	AVG.	TD	Clinton Jones (1967-72)		306	9.9	0	
Cris Carter (1990-01)		12,383	12.3	110	Rhett Ellison (2012-14)		334	10.8	2	KICKOFF
Randy Moss (1998-04, '10)		9,316	15.9	92	Charles Johnson (2014)		475	15.3	2	8
Steve Jordan (1982-94)		6,307	12.7	28	Dave Middleton (1961)		444	14.8	2	<u> </u>
Anthony Carter (1985-93)		7,635	16.0	52 33	Greg DeLong (1995-98)		205	6.8	0	×
Jake Reed (1991-99, 2001) Ahmad Rashad (1976-82)		6,433 5,489	15.6 13.7	33	Greg Camarillo (2010-11) Preston Carpenter (1966)		361 487	12.4 17.3	1 4	
Sammy White (1976-86)	293	6,400	16.3	50	Jeff Dugan (2004-10)	27	191	7.1	3	
Ted Brown (1979-86)		2,850	8.4	13	Jerick McKinnon (2014)		135	5.0	Ō	
Chuck Foreman (1973-79)	336	3,057	9.1	23	Hal Bedsole (1964-66)		418	16.1	8	ŝ
Rickey Young (1978-83)		2,255	7.6	14	Greg Lewis (2009-10)		293	11.7	1	Ξ
Bill Brown (1962-74)		3,177	11.2	23	Tony Richardson (2006-07)	24	200	8.3	0	Ę
Percy Harvin (2009-12)		3,302	11.8	20	Billy McMullen (2006)		307	13.3	2	5
Darrin Nelson (1982-89, '91-92)	251	2,202	8.8	5	Johnny McWilliams (2000)	22	180	8.2	3	EXECUTIVES
Hassan Jones (1986-92)		3,733	16.8	24	Koren Robinson (2005)		347	15.8	1	
Visanthe Shiancoe (2007-11)	208	2,424	11.7	24	Joe Johnson (1992)	21	211	10.0	1	
Adrian Peterson (2007-14)	208	1,715	8.2	5	Hunter Goodwin (1996-98, '02-03)		147	7.7	1	
Paul Flatley (1963-67)		3,222	16.0	17	Scottie Graham (1993-96)		125	6.6	0	
Jim Kleinsasser (1999-2011)		1,688	8.8	6	James Brim (1987)		282	15.7	2	COACHES
Jermaine Wiggins (2005-06)		1,659	8.9	6	Steve Craig (1974-78)		172	9.6	1	곱
Leo Lewis (1981-91)		2,924	16.1 7.3	16	Aundrae Allison (2007-08) John Davis (2000)		231 202	12.8 11.9	0 1	M
Robert Smith (1993-00) Stu Voigt (1970-80)		1,292 1,919	10.8	6 17	Bob Reed (1962-63)		174	10.2	1	ū
Dave Osborn (1965-75)		1,313	8.2	7	Doug Chapman (2000-03)		1/4	8.4	1	
Gene Washington (1967-72)		3,087	18.0	23	Derek Tennell (1992-93)		134	7.9	Ó	
Amp Lee (1994-96)		1,348	7.9	5	Oscar Donahue (1962)		285	17.8	1	
John Gilliam (1972-75)		3,297	20.0	27	Richard Owens (2004-06)		132	8.3	1	STAFF
Joe Senser (1979-84)		1,822	11.0	16	Raymond Hayes (1961)		121	7.6	0	Z
Chester Taylor (2006-09)		1,357	8.5	3	Ray Poage (1963)		354	23.6	2	S.
Tommy Mason (1961-66)		1,689	11.2	11	Charley Ferguson (1962)		364	26.0	6	
Sidney Rice (2007-10)	146	2,129	14.6	18	Carroll Dale (1973)		192	13.7	0	
Jerry Reichow (1961-64)		2,183	15.2	19	Marlin McKeever (1967)		184	13.1	0	
Bernard Berrian (2008-11)		1,925	14.0	11	Harold Morrow (1996-02)		144	10.3	0	
Kyle Rudolph (2011-14)	133	1,286	9.7	17	Derrick Alexander (2002)		134	9.6	1	S S
Moe Williams (1996-00, '02-05)	131	1,301	9.9	4	Mike Tice (1992-93, '95)		126	9.0	2	<u> </u>
Nate Burleson (2003-05)	127	1,789	14.1	12	Phil King (1965-66)	14	120	8.6	2	A
Greg Jennings (2013-14)	127	1,546	12.2	10	Brent Novoselsky (1989-94)	14	108	7.7	2	PLAYERS
Michael Bennett (2001-05)		1040	8.3	5	A.D. Williams (1961)		174	13.4	1	
Ed Marinaro (1972-75)		1,088	8.1	7	Dave Casper (1983-84)		172	13.2	0	
Qadry Ismail (1993-96)		1,856	15.7	12	Doug Mayberry (1961-62)		118	9.1	1	
Mewelde Moore (2004-07)		1,093	9.4	3	Lorenzo Booker (2010-11)		114	8.8	0	
John Beasley (1967-73)		1,242	10.8	12	Steve Stonebreaker (1962-63)		227	18.9	1	ŝ
Alfred Anderson (1984-91)		1,042	9.1	5	Mel Triplett (1961-62)		71	5.9	1	ROOKIES
Marcus Robinson (2004-06)		1,553	14.5	17	Dwight Collins (1984)		143	13.0	1	ð
Travis Taylor (2005-06)		1,255	11.7	7	Al Denson (1971)		125	12.5	0	2
Brent McClanahan (1973-80)		772	7.2	4	Billy Martin (1968)	10	101	10.1	1	
Bobby Wade (2007-08)		1,292	12.1	5	Joe Banyard (2013-14)	10	73	7.3	0	
Allen Rice (1984-90)		1,066	10.6	6	Bethel Johnson (2006)		156	17.3	0	
Andrew Jordan (1994-97, '99-01) Bob Grim (1967-71, '76-77)		763 1,414	7.9	4 9	Barry Word (1993) Sean Berton (2003-04)	9	105	11.7	0	_
		1,414	14.8 12.9	9			78 72	8.7 8.0	0 0	2014 SEASON
Andrew Glover (1997-99) Bob Tucker (1977-80)		1,227	12.9	5	Jerome Felton (2012-14) Buster Rhymes (1985-87)		149	8.0 18.6	0	\$S
Robert Miller (1975-80)		771	8.1	1	Adam Thielen (2014)	8	137	17.1	1	Ш.
Oscar Reed (1968-74)		676	7.4	3	Doug Kingsriter (1973-75)	7	116	16.6	0	4
Byron Chamberlain (2001-02)		1,055	11.6	3	Tom Wilson (1963)	7	48	6.9	0	Ê
Mike Anthony Jones (1983-85)		1,327	14.7	5	Garrett Mills (2007-09)		91	13.0	Ö	51
Jarius Wright (2012-14)		1,332	14.8	7	Stephen Burton (2011-12)		73	10.4	1	
Herschel Walker (1989-91)		681	7.9	5	Bob Brown (1971)	6	141	20.8	Ó	
John Henderson (1968-72)		1,330	16.2	9	lim Boylan (1963-64)		78	13.0	1	
Tom Hall (1964-66, '68-69)		1,163	14.4	7	Bob Schnelker (1961)	6	70	11.7	1	5
Tony Galbreath (1981-83)		645	8.0	2	Sam Harrell (1980-82, '87)		43	7.2	0	<u> </u>
Terry LeCount (1979-83, '87)	79	1,225	15.5	7	Sammy Johnson (1976-78)		43	7.2	0	Ë
Troy Williamson (2005-07)		1,067	13.5	3	Darryl Harris (1988)	6	30	5.0	0	RECORDS
Charles Evans (1993-98)		531	6.8	1	Charles Stackhouse (2003)		30	5.0	0	2
Michael Jenkins (2011-12)		915	11.7	5	Joe Webb (2010-13)		42	7.0	0	
Cordarrelle Patterson (2013-14)		853	10.9	5	Billy Butler (1962-64)	5	97	19.4	0	
Toby Gerhart (2010-13)	//	600	7.8	3	John Holland (1974)	5	84	16.8	0	
Jim Lash (1973-76)		1,252	16.7	3	Doug Cunningham (1979)	5	50	10.0	0	
Jerome Simpson (2012-13)	/4	1,000	13.5	1 1	Darryl Ingram (1989)		47	9.4	1 1	S
David Palmer (1994-00) Terry Allen (1990-94)		631 675	8.6 9.4	3	Jeff Womack (1987) Mark Kellar (1976-78)		46 17	8.1 3.4	0	PLAYOFF RECORDS
Rick Fenney (1987-91)	/2 71	628	9.4 8.8	2	Keith Henderson (1992)		60	3.4 15.0	0	8
Jim Phillips (1965-67)		1,091	16.0	7	Olanda Truitt (1993)	4	40	10.0	Ö	Ē
Chris Walsh (1994-02)	67	719	10.7	4	Bill Barnes (1965-66)		35	8.8	Ő	<u> </u>
D'Wayne Bates (2002-03)		840	12.9	5	Martin Nance (2006)	4	33	8.3	Ō	<u> </u>
Leroy Hoard (1996-99)	60	577	9.6	1	Steve Finch (1987)	3	54	18.0	0	¥
Gordon Smith (1961-65)	57	1,277	22.4	13	Tom Adams (1962)	3	51	17.0	0	LA
Kelly Campbell (2002-04)	57	1,062	18.6	8	Kent Kramer (1969-70) Ricky Parks (1987)	3	47	15.7	1	۹.
Jim Lindsey (1966-72)		632	11.3	4	Ricky Parks (1987)	3	46	15.3	0	
Hugh McElhenny (1961-62)		474	8.9	3	Dick Haley (1961)		43	14.3	0	
Onterrio Smith (2003-04)		523	10.3	2	Leon Clarke (1963)		34	11.3	0	
Adrian Cooper (1994-95)		570	11.4	0	John Henry Mills (1999)	ž	30	10.0	0	~
Matt Asiata (2012-14)		327	6.5	1	Mardye McDole (1981-83) David Frisch (1996)		29	9.7	0	¥.
Bob Bruer (1980-84)		455 640	9.8 14.9	7	David Frisch (1996) Phil Frve (1987)		27 25	9.0	1 0	HISTORY
Matthew Hatchette (1997-00) Sam McCullum (1974-75, '82-83)		608	14.9 14.4	4 5	Ciatrick Fason (2005-06)		25 19	7.2 6.3	0	SI
Sam McCullum (1974-75, 82-83) Mike Mularkey (1983-88)		ьus 464	14.4	5	Jesse Clarke (1989-90)		19	6.0	0	- <u>-</u>
Roger Craig (1992-93)	42 Л1	464 333	8.1	5	Carl Hilton (1986-89)	د د	18	5.G	3	
John Carlson (2012-13)		333	8.1 9.7	1	Keenan Howry (2003-05)		1/ 18	5.6 6.0	3	
John Carlson (2012-13) Jim Gustafson (1985-90)		491	12.9	5	Will Sherman (1961)		40	20.0	0	
Devin Aromashodu (2011-12)		650	12.5	1	Carlester Crumpler (1999)		35	17.5	1	
Robert Ferguson (2007-08)		416	11.9	1	Willie Gillespie (1987)		28	14.0	Ó	Ĕ
Chase Ford (2013-14)		391	11.5	1	Clint Haslerig (1975)		28	14.0	0	₹.
Naufahu Tahi (2006-10)		150	4.6	2	Rhett Dawson (1973)		24	12.0	0	2
D.I. Dozier (1987-91)				2			22			
	32	298	9.3	2	Gary Ballman (1973)	Z	22	11.0	0	Δ_
b.j. bozici (156/ 51)	32	298	9.3	2	Gary Baliman (1973)	Z	22	11.0	0	IRA
5.j. 562101 (1567 51)	32	298	9.3	2	Gary Baliman (1973)	Z	22	11.0	0	EXTRA POINTS

Ron Daugherty (1987)	2	21	10.5	0	Rich Gannon (1987-92)		7
Robert Tate (1997-01) Doug Paschel (1980-81)		20 18	10.0 9.0	0	Matt Asiata (2012-14) Percy Harvin (2009-12)		7 6
Steve Harris (1987)		17	8.5	0	Wade Wilson (1981-91)		6
Artose Pinner (2006)		15	7.5	Ő	D.J. Dozier (1987-91)		6
Brett Wilson (1987)		14	7.0	ŏ	Christian Ponder (2011-14)		6
Andre Thomas (1987)		13	6.5	0	Amp Lee (1994-96)	149	6
ance Rentzel (1965-66)		10	5.0	0	Mel Triplett (1961-62)	132	5
4ike L. Jones (1990-91)		8	4.0	2	Jim Lindsey (1966-72)		5
Adam Walker (1987)		3	1.5	0	Joe Kapp (1967-69)		5
Bill McWatters (1964)	Z	-1	-0.5	0	Jerick McKinnon (2014)		5
amie Caleb (1961)		-8	-4.0	0	Tarvaris Jackson (2006-10) Roger Craig (1992-93)		5
ohn Avery (2003)		24	12.0	1	Tommy Kramer (1977-89)		5
Albert Young (2009-10)		11	5.5	0	Barry Word (1993)		4
Ryan D'Imperio (2011) Allen Reisner (2011-12)		7 18	3.5 9.0	0 0	Phil King (1965-66)		4
Fric Guliford (1993-94)		45	45.0	0	Charles Evans (1993-98)		3
(evin Miller (1978-80)		35	35.0	1	Sammy Johnson (1976-78)		3
Art Powell (1968)		31	31.0	0 0	Raymond Hayes (1961)	73	3
Ledric James (2002)		29	29.0	Ő	Randall Cunningham (1997-99)	61	3
Harry Washington (1978)		24	24.0	ŏ	Doug Chapman (2000-03)		-
Fed Dean (1964)	1	23	23.0	Ō	Brad Johnson (1992-98, 2005-06)		-
Tommy Kramer (1977-89)	1	23	20.0	1	Doug Mayberry (1961-62)		3
Marc May (1987)		22	22.0	0	Anthony Carter (1985-93)		2
lank Baskett (2010)	1	18	18.0	0	Tom Wilson (1963)		2
/larQueis Gray (2014)		16	16.0	0	Joe Webb (2010-13)		2
Гот Michel (1964)		14	14.0	0	Teddy Bridgewater (2014)		2
arry Vargo (1964-65)		13	13.0	0	Artose Pinner (2006)		1
lill Harris (1969-70)		12	12.0	0	Bill Barnes (1965-66)		1
ichard Angulo (2005)	1	11	11.0	0	Ciatrick Fason (2005-06)		
Ion Hasselbeck (1984)	1	10	10.0	0	Randy Moss (1998-04)		1
ravis Prentice (2001)		10	10.0	0	Darryl Harris (1988)		
d Shenk (1987)		10	10.0	0	Bob Grim (1967-71, '76-77)	7	
obert Steele (1979)		10	10.0	0	Jim Kleinsasser (1999-11)		
mmanuel Arceneaux (2011) arry Ned (2003-04)		10 9	10.0 9.0	0 0	James Stewart (1995)		1
arry ived (2003-04) aymar Johnson (2009-10)		9	9.0	0	Warren Moon (1994-96)		
ay Carroll (1985)		8	8.0	0	John Gilliam (1972-75)		
eonard Moore (1987)		8	8.0	Ő	Tom Michel (1964)		
ach Line (2013-14)		8	8.0	Ő	David Palmer (1994-00)		
homas Tapeh (2008)	1	7	7.0	ŏ	Ron VanderKelen (1963-67)		
late Wright (1971-80)		6	6.0	ŏ	Keith Henderson (1992) Bob Reed (1962-63)		
ob Goodridge (1968)		5	5.0	ō	lesse Clark (1989-90)		
obert Green (1997)		5	5.0	0	Bobby Walden (1964-67)		1
roy Walters (2000-01)		5	5.0	0	Sammy White (1976-86)	18	
Ron Yary (1968-81)		5	5.0	0	Jim McMahon (1993)		
arvis Redwine (1981-83)		4	4.0	0	Terry LeCount (1979-83, '87)		
Danta Whitaker (1992)		4	4.0	0	Joe Banyard (2013-14)		
ohn Gerak (1993-96)		3	3.0	0	Kelly Campbell (2002-04)	14	
3rad Johnson (1992-98)		3	3.0	1	Gary Cuozzo (1968-71)		
ames Stewart (1995)	1	3	3.0	0	Greg Coleman (1978-87)		
immy Edwards (1979)	1	2	2.0	0	Albert Young (2009-10)		
ohn Ward (1970-74)		1	1.0	0	Jarius Wright (2012-14)	7	
Jaunte Culpepper (1999-05)		0	0.0	0	Harold Morrow (1996-02)	1/ דר	
Rich Gannon (1987-92)		0 -1	0.0 -1.0	0 0	Matt Cassel (2013-14) Mark Kellar (1976-78)		
lorey Stringer (1995-00) Irett Favre (2009-10)	1	-2	-2.0	0	Steve Dils (1979-84)		
IELL FAVIE (2003"10)	····· I		-3.0	0	Todd Bouman (1997-02)		
andall Cunningham (1997-99)	1	-2			Jarvis Redwine (1981-83)		
landall Cunningham (1997-99)	1	-3	-15 0				
landall Cunningham (1997-99) hristian Ponder (2011-14)		-15	-15.0 0.0	0			
landall Cunningham (1997-99) hristian Ponder (2011-14) d White (1969-77)	1 1 0	-15 3	-15.0 0.0	0	Spergon Wynn (2001)	8	
landall Cunningham (1997-99) hristian Ponder (2011-14) d White (1969-77)	1 1 0	-15			Spergon Wynn (2001) Mike Anthony Jones (1983-85)		
andall Cunningham (1997-99) hristian Ponder (2011-14) d White (1969-77) ran Tarkenton (1961-66, '72-78)	1 0 0	-15 3 -12	0.0	0	Spergon Wynn (2001)	8 7 14	
landall Cunningham (1997-99) hristian Ponder (2011-14) id White (1969-77) ran Tarkenton (1961-66, '72-78) VIKINGS ALL-TIN		-15 3 -12 5HING	0.0	0	Spergon Wynn (2001) Mike Anthony Jones (1983-85) Bill McWatters (1964) Billy Butler (1962-64) Donovan McNabb (2011)		
andall Cunningham (1997-99) hristian Ponder (2011-14) d White (1969-77) ran Tarkenton (1961-66, '72-78) /IKINGS ALL-TIN LAYER	ME RUS	-15 3 -12 SHING YARDS	0.0 AVG.	0 0 TD	Spergon Wynn (2001) Mike Anthony Jones (1983-85) Bill McWatters (1964) Billy Butler (1962-64) Donovan McNabb (2011) Troy Williamson (2005-07)		
andall Cunningham (1997-99) hristian Ponder (2011-14) ran Tarkenton (1961-66, '72-78) /IKINGS ALL-TIN LAYER drian Peterson (2007-14)		-15 3 -12 5HING YARDS 10,190	0.0 AVG. 5.0	0 0 TD 86	Spergon Wynn (2001) Mike Anthony Jones (1983-85) Bill McWatters (1964) Bill Weitters (1964) Bonovan McNabb (2011) Troy Williamson (2005-07) Doug Paschal (1980-81)		
andall (unningham (1937-99) hristian Ponder (2011-14) ran Tarkenton (1961-66, '72-78) /IKINGS ALL-TIN LAYER drian Peterson (2007-14) 		-15 3 -12 5HING YARDS 10,190 6,818	0.0 AVG. 5.0 4.8	0 0 TD 86 32	Spergon Wynn (2001) Mike Anthony Jones (1983-85) Bill McWatters (1964) Bill Avkatters (1964) Donovan McNabb (2011) Troy Williamson (2005-07) Doug Paschal (1980-81) Hassan Jones (1986-22)		
andall cunningham (1937-99) hitsian Ponder (2011-14) d White (1969-77) man Tarkenton (1961-66, '72-78) JIKINGS ALL-TIN JIKINGS ALL-TIN Aver drian Peterson (2007-14) obert Smith (1937-09) huck Foreman (1973-79)	1 1 0 0 ME RUS ATT. 2,054 1,411 1,529	-15 3 -12 5HING VARDS 10,190 6,818 5,879	0.0 AVG. 5.0 4.8 3.8	0 0 TD 86 32 52	Spergon Wynn (2001) Mike Anthony Jones (1938-85) Bill McWatters (1964) Billy Butler (1962-64) Donovan McNabb (2011) Troy Williamson (2005-07) Doug Paschi (1980-81) Hassan Jones (1986-82) Lorenzo Booker (2010-11)		
andall Cunningham (1997-99) hirstian Ponder (2011-14) d White (1969-77) tran Tarkenton (1961-66, '72-78) /IKINGS ALL-TIN LAYER drian Peterson (2007-14) obert Smith (1993-00). huck Foreman (1973-79) hill Brown (1962-74).		-15 3 -12 5HING YARDS 10,190 6,818 5,879 5,757	0.0 AVG. 4.8 3.8 3.5	0 0 TD 86 32	Spergon Wynn (2001). Mike Anthony Jones (1983-85). Bill McWatters (1964). Billy Butler (1962-64). Donovan McNabb (2011). Troy Williamson (2005-07). Doug Paschal (1980-81). Hassan Jones (1986-92). Lorenzo Booker (2010-11). Andrew Sendejo (2011-14).		
andali Cunningham (1997-99). mistian Ponder (2011-14)	1 1 0 0 ME RUS ATT. 2,054 1,411 1,529 1,627 1,117	-15 3 -12 5HING VARDS 10,190 6,818 5,879	0.0 AVG. 5.0 4.8 3.8	0 0 TD 86 32 52 52 52	Spergon Wynn (2001) Mile Anthony Jones (1983-85). Bill MucWatters (1964). Billy Butter (1962-64). Donovan McNabb (2011). Troy Williamson (2005-07). Doug Paschal (1980-81). Hassan Jones (1986-82). Lorenzo Booker (2010-11). Andrew Sendejo (2011-14). Nate Burleson (2005-05).		
andall Cunningham (1937-99) mistian Ponder (2011-14) d White (1969-77) an Tarkenton (1961-66, 72-78) /IKINGS ALL-TIN /IKINGS ALL-TIN /IKINGS ALL-TIN drian Peterson (2007-14) mobert Smith (1933-00) mobert Smith (1933-79) mill Brown (1973-76) are Osborn (1955-75)	1 0 0 ME RUS ATT. 2,054 1,411 1,529 1,627 1,117 1,117	-15 3 -12 5HING YARDS 10,190 6,818 5,879 5,757 4,546	0.0 AVG. 4.8 3.8 3.5 4.1	0 0 TD 86 32 52 52 52 40	Spergon Wynn (2001) Mike Anthony Jones (1983-85) Bill McWatters (1964) Billy Butler (1962-64) Donovan McNabb (2011) Troy Williamson (2005-07) Doug Paschal (1980-81) Hassan Jones (1986-92) Lorenzo Booker (2010-11) Andrew Sendejo (2011-14) Nate Burleson (2003-05) Archie Manning (1983-84)	8 7 14 22 14 5 5 5 15 5 13 13 11	
andall Cunningham (1937-99) mistian Ponder (2011-14) d White (1969-77) an Tarkenton (1961-66, 72-78) //IKINGS ALL-TIN //IKINGS ALL-TIN //IKINGS ALL-TIN drian Peterson (2007-14) 	1 0 0 0 0 0 0 0 0 0 0 0 0 0 0 0 0 0 0 0	-15 3 -12 5HING YARDS 10,190 6,818 5,879 5,757 4,546 4,320 4,231 3,252	0.0 AVG. 4.8 3.8 3.5 4.1 3.7 4.3 4.3	0 0 86 32 52 52 40 29 18 28	Spergon Wynn (2001) Mile Anthony Jones (1983-85). Bill McWatters (1964). Billy Butter (1962-64). Donovan McNabb (2011). Troy Williamson (2005-07). Doug Pacthal (1980-81). Hassan Jones (1986-92). Lorenzo Booker (2010-11). Andrew Sendejo (2011-14). Nate Burleson (2003-05). Archie Manning (1983-84). Jeff George (1999).		
andall cunningham (1937-99) mistian Ponder (2011-14) d White (1969-77) ran Tarkenton (1961-66, '72-78) /IXFINGS ALL-TIN LAYER drian Peterson (2007-14) obert Smith (1933-00) bert Smith (1933-00) bert Smith (1937-79) ill Brown (1952-74) ave Osborn (1952-75) arin Nelson (1952-75) arin Nelson (1952-75) arin Nelson (1952-75) arin Nelson (1956-75) that Bennett (2001-05)	1 0 0 0 0 0 0 0 0 0 0 0 0 0 0 0 0 0 0 0	-15 3 -12 5HING YARDS 10,190 6,818 5,879 5,757 4,546 4,320 4,231 3,252 3,174	0.0 AVG. 5.0 4.8 3.5 4.1 3.7 4.3 4.3 4.3 4.5	0 0 86 32 52 52 40 29 18 28 12	Spergon Wynn (2001) Mile Anthony Jones (1983-85). Bill McWatters (1964). Billy Butter (1962-64). Donovan McNabb (2011). Troy Williamson (2005-07). Doug Pachal (1980-81). Lorenzo Booker (2010-11). Andrew Sendejo (2011-14). Nate Burleson (2003-05). Archie Manning (1983-84). Jeff George Shaw (1961). Ben Tate (2014).		
andall cunningham (1937-99) mistian Ponder (2011-14) d White (1969-77) //IKINGS ALL-TIN //IKINGS ALL-TIN //IKINGS	1 0 0 0 0 0 0 0 0 0 0 0 0 0 0 0 0 0 0 0	-15 3 -12 SHING (818 5,879 5,757 4,546 4,320 4,231 3,252 3,174 2,797	0.0 AVG. 4.8 3.8 3.5 4.1 3.7 4.3 4.3 4.3 4.5 4.3	0 0 86 32 52 52 40 29 18 28 12 18	Spergon Wynn (2001) Mile Anthony Jones (1983-85). Bill McWatters (1964). Billy Butter (1962-64). Donovan McNabb (2011). Troy Williamson (2005-07). Doug Pachal (1980-81). Lorenzo Booker (2010-11). Andrew Sendejo (2011-14). Nate Burleson (2003-05). Archie Manning (1983-84). Jeff George Shaw (1961). Ben Tate (2014).		
andall cunningham (1937-99) mistian Ponder (2011-14) d White (1969-77) ran Tarkenton (1961-66, '72-78) /IKINGS ALL-TIN LAYER drian Peterson (2007-14) obert Smith (1933-00) bert Smith (1937-79) ill Brown (1957-79) are Osborn (1957-75) arin Nelson (1957-75) arin Nelson (1957-75) arin Nelson (1957-86) hichael Benent (12010-05) hester Taylor (2006-09)	1 1 0 0 ME RUS ATT. 2,054 1,411 1,529 1,627 1,117 1,172 981 761 713 655 641	-15 3 -12 5HING YARDS 10,190 6,818 5,879 5,757 4,546 4,320 4,231 3,252 3,174 2,797 2,795	0.0 AVG. 4.8 3.8 3.5 4.1 3.7 4.3 4.3 4.5 4.3 4.4	0 0 86 32 52 52 40 29 18 28 12 18 23	Spergon Wynn (2001) Mike Anthony Jones (1983-85) Bill McWatters (1964) Billy Butter (1962-64) Donovan McNabb (2011) Troy Williamson (2005-07) Doug Pasch (1980-81) Hassan Jones (1986-82) Lorenzo Booker (2010-11) Andrew Sendejo (2011-14) Nate Burleson (2003-05) Archie Manning (1983-84) Jeff George (1939) George Shaw (1961) Ben Tate (2014) Bob Lee (1965-72, 75-78)		
andali Cunningham (1997-99) mistian Ponder (2011-14)	1 1 0 0 0 0 0 0 0 0 0 0 0 0 0 0 0 0 0 0	-15 3 -12 SHING 5,879 5,879 5,577 4,546 4,320 4,231 3,252 3,174 2,797 2,795 2,548	0.0 AVC. 5.0 4.8 3.8 3.5 4.1 3.7 4.3 4.3 4.3 4.3 4.5 5	0 0 86 32 52 52 40 29 18 28 12 18 23 22	Spergon Wynn (2001) Mile Anthony Jones (1938-85). Bill McWatters (1964). Billy Butler (1962-64). Donovan McNabb (2011). Troy Williamson (2005-07). Doug Paschi (1980-81). Hassan Jones (1986-82). Lorenzo Booker (2010-11). Andrew Sendejo (2011-14). Nate Burleson (2003-05). Artchie Manning (1983-84). Jeff George (1999). George Shaw (1961). Bob Lee (1969-72, 75-78). James Brim (1987). Tomy Adams (1987).	8 7 14 22 14 5 5 15 5 13 13 13 13 13 13 13 13 11 16 10 13 39 22 11	
andall cunningham (1937-99) mistian Ponder (2011-14) d White (1969-77) ran Tarkenton (1961-66, '72-78) /LXFR drian Peterson (2007-14) obert Smith (1933-00). buck Foreman (1973-79) ill Brown (1952-74). ed Brown (1979-86). arin Nelson (1962-88), 91-92). mormy Mason (1961-66). Michael Bennett (2001-05). hester Taylor (2006-09). mery Allen (1930-94). na Tarkenton (1951-66, '72-78).	1 1 0 0 0 0 0 0 0 0 0 0 0 0 0 0 0 0 0 0	-15 3 -22 YARDS 10,190 6,818 5,879 4,546 4,320 4,231 3,252 3,174 2,797 2,548 2,476	0.0 AVG. 4.8 3.8 3.5 4.1 3.7 4.3 4.3 4.3 4.3 4.3 4.5 5.5 5.5	0 0 86 32 52 52 40 29 18 28 12 18 23 22 29 23	Spergon Wynn (2001) Mike Anthony Jones (1983-85)	8 7 14 22 14 5 5 5 13 13 13 13 11 16 10 13 39 22 2 11 5	
andall Cunningham (1937-99). histian Ponder (2011-14)	1 1 1 1 0 0 ATT. 2,054 1,411 1,529 1,527 1,117 1,172 1,172 1,173 761 773 655 655 655 655 655 655 655 655 655 65	-15 3 -12 YARDS 10,190 6,818 5,879 5,757 4,546 4,320 4,231 3,252 4,231 3,252 3,174 2,797 2,548 2,476 2,374	0.0 AVG. 4.8 3.5 4.1 3.7 4.3 4.3 4.3 4.5 5.5 5.5 3.8	0 0 86 32 52 52 52 40 29 18 28 12 18 23 22 29 22	Spergon Wynn (2001) Mile Anthony Jones (1938-85). Bill McWatters (1964). Billy Butler (1952-64). Donovan McNabb (2011). Troy Williamson (2005-07). Doug Paschi (1980-81). Hassan Jones (1986-92). Lorenzo Booker (2010-11). Andrew Sendejo (2011-14). Nate Burleson (2003-05). Archie Manning (1983-84). Jeff George (1999). George Shaw (1961). Bob Lee (1959-72, 75-78). James Brim (1987). Tony Adams (1987). Ted Dean (1964). Koren Robinson (2005).	8 7 14 22 14 5 5 15 15 13 13 13 8 8 11 10 10 13 39 39 2 2 11 13 39 4	
andall cunningham (1937-99) httstan Ponder (2011-14) d White (1969-77) ran Tarkenton (1961-66, '72-78) /LXVER drian Peterson (2007-14) obert Smith (1933-00) buck Foreman (1973-79) ill Brown (1952-86) ave Osborn (1952-88) ave Osborn (1952-88) arin Nelson (1952-88) arin Nelson (1952-88) mmry Mason (1956-66) incheal Bennett (2001-05) hester Taylor (2006-09) rery Allen (1950-94) ran Tarkenton (1961-66, '72-78) and Tackenton (1961-86, '72-78) and Tackenton (1961-66, '72-78) ifred Anderson (1984-91) erschel Wälker (1989-91)	1 1 1 1 1 0 0 ATT. 2,054 1,411 1,529 1,627 1,172 981 761 713 761 444 454 626 551	-15 3 -22 VARDS 10,190 6,818 5,879 4,546 4,220 4,221 3,174 4,546 4,221 3,252 3,174 2,797 2,795 2,548 2,476 2,374 2,264	0.0 AVG. 4.8 3.8 3.5 4.1 3.7 4.3 4.3 4.3 4.5 4.3 4.4 5.5 5.5 3.8 4.1	0 0 86 32 52 52 40 29 18 28 12 18 23 22 29 22 20	Spergon Wynn (2001) Mike Anthony Jones (1983-55) Bill McWatters (1964) Billy Butler (1962-64) Bully Butler (1962-64) Donovan McNabb (2011) Troy Williamson (2005-07) Doug Paschal (1980-81) Hassan Jones (1986-82) Lorenzo Booker (2010-11) Andrew Sendeja (2011-14) Nate Burleson (2003-05) Archie Manning (1983-84) Jeff George (1999) George Shaw (1961) Ben Tate (2014) Bob Lee (1967-72, 75-78) James Brim (1987) Ted Dean (1964) Koren Robinson (2005) Jerone Floto (2012-14)	8 7 14 22 5 5 13 13 13 14 5 5 13 13 11 10 13 39 22 11 13 4 4	
andall Cunningham (1937-99). histian Ponder (2011-14)	1 1 0 0 0 0 0 0 0 0 0 0 0 0 0 0 0 0 0 0	-15 3-2 VAR0S 10,190 6,818 5,879 5,879 4,546 4,320 4,220 4,231 3,252 3,174 2,795 2,548 2,476 2,476 2,374 2,2548 2,374 2,2548	0.0 AVC. 5.0 4.8 3.5 4.1 4.3 4.3 4.3 4.3 4.3 4.3 4.3 4.3	0 0 86 32 52 40 29 18 28 12 18 23 22 29 22 20 19	Spergon Wynn (2001) Mile Anthony Jones (1983-85). Bill MucWatters (1964). Billy Butter (1962-64). Donovan McNabb (2011). Troy Williamson (2005-07). Doug Pasch (1980-81). Hassan Jones (1986-82). Lorenzo Booker (2010-11). Andrew Sendejo (2011-14). Nate Burleson (2003-05). Archie Manning (1983-84). Jeff George (1999). George Shaw (1961). Ben Tate (2014). Bob Lee (1969-72, 75-78). James Brim (1987). Ted Dean (1964). Koren Robinson (2005). Jerome Felton (2012-14). Joe Lon (1964).		
andall Cunningham (1937-99) mistian Ponder (2011-14) d White (1969-77) //IKINGS ALL-TIN //IKINGS ALL-TIN //IKINGS	1 1 1 1 1 1 0 0 ATL 2,054 1,411 1,529 1,627 1,117 1,172 981 751 641 464 454 655 641 645 551 551 551 551 551 551 551 551 551 5	-15 3 -2 VARDS 10,190 6,818 5,879 5,757 4,546 4,320 4,231 3,252 3,174 2,757 2,758 2,458 2,476 2,374 2,254 2,374 2,264 2,008	0.0 AVC. 5.0 4.8 3.8 3.5 4.1 3.7 4.3 4.3 4.3 4.3 4.4 5.5 5.5 3.8 4.1 3.7 4.3 4.3 4.4 5.5 5.4 4.1 3.7 4.3 4.3 4.3 4.4 5.5 5.6 4.1 4.3 4.3 4.3 4.3 4.4 5.5 5.5 5.6 4.1 5.5 5.5 5.5 5.5 5.5 5.5 5.5 5	0 0 86 32 52 52 40 29 18 28 12 18 23 22 29 22 20 19 8	Spergon Wynn (2001) Mike Anthony Jones (1983-85) Bill McWatters (1964) Billy Butler (1962-64) Bully Butler (1962-64) Donovan McNabb (2011) Troy Williamson (2005-07) Doug Paschal (1980-81) Hassan Jones (1986-82) Lorenzo Booker (2010-11) Andrew Sendeja (2011-14) Nate Burleson (2003-05) Archie Manning (1983-84) Jeff George (1999) George Shaw (1961) Ben Tate (2014) Bob Lee (1967-72, 75-78) James Brim (1987) Ted Dean (1964) Koren Robinson (2005) Jerome Felota (2012-14) Jeohnson (1922) Bohty Philins (1945)		
andall Cunningham (1937-99) inistian Ponder (2011-14) d White (1969-77) ran Tarkenton (1961-66, '72-78) //IKINGS ALL-TIN LAYER drian Peterson (2007-14) obert Smith (1939-00) LUKER drian Peterson (2007-14) obert Smith (1939-00) LIB Rown (1952-74) are Osborn (1955-75) arin Nelson (1952-74) arin Nelson (1952-74) mmy Mason (1952-83) netser Taylor (2006-09) rery Allen (1990-94) ran Tarkenton (1961-66, '72-78) aunte Culpepper (1989-05) netser Taylor (2006-09) erschel Walker (1984-91) inton Jones (1987-72) scar Reed (1958-74) ickey Young (1978-83)	1 1 1 1 1 0 0 Xettic state sta	-15 3 -22 YARDS 10,190 6,818 5,879 5,757 4,546 4,320 4,231 3,252 3,174 2,795 2,548 2,476 2,374 2,375 2,374 2,375 2,376 2	0.0 AVG. 5.0 4.8 3.8 3.5 4.1 3.7 4.3 4.3 4.5 4.3 4.5 5.5 5.5 3.8 4.1 3.7 4.2 9 2.9	0 0 86 32 52 52 40 29 18 28 12 18 23 22 20 19 22 20 19 8 8 10	Spergon Wynn (2001) Mile Anthony Jones (1983-85). Bill MucWatters (1964). Billy Butter (1962-64). Donovan McNabb (2011). Troy Williamson (2005-07). Doug Paschal (1980-81). Dusg Paschal (1980-81). Hassan Jones (1986-52). Lorenzo Booker (2010-11). Andrew Sendejo (2011-14). Nate Burleson (2003-05). Archie Manning (1983-84). Jeff George (1999). George Shaw (1961). Beh Lee (1969-72, 75-78). James Brim (1987). Tedy Adams (1987). Ted Dean (1964). Koren Robinson (2005). Jerom Feiton (2012-14). De Johnson (1982). Bob Ley (1959). Ted Verstand (1920).	8 7 14 22 14 5 15 5	
andall Cunningham (1937-99) hitsian Ponder (2011-14) d White (1959-77) //IKINGS ALL-TIN //IKINGS AL	1 1 1 1 1 0 0 4 1 2 ,054 1,411 1,172 1,172 1,177 1,172 1,177 1,172 1,17 1,17	-15 3-2 YARDS 10,190 6,818 5,879 5,757 4,546 4,320 4,231 3,252 3,174 4,246 4,220 3,174 4,246 4,230 4,231 3,252 3,174 2,797 2,795 2,548 2,476 2,374 2,264 2,068 1,968 1,968 1,968	0.0 AVG. 5.0 4.8 3.8 4.1 3.7 4.3 4.3 4.3 4.4 5.5 5.5 3.8 4.4 4.4 5.5 3.8 4.4 4.1 3.7 4.0 2.9 3.9	0 0 86 32 52 52 40 29 18 28 12 18 23 22 20 19 8 10 26	Spergon Wynn (2001) Mike Anthony Jones (1983-85) Bill McWatters (1964) Billy Butler (1962-64) Donovan McNabb (2011) Troy Williamson (2005-07) Doug Pasch (1980-81) Hassan Jones (1986-82) Lorenze Booker (2010-11) Andrew Sendeja (2011-14) Nate Burleson (2005-05) Archie Manning (1983-84) Jeff George (1999) George Shaw (1961) Ben Tate (2014) Bob Lee (1965-72, 75-78) James Brim (1987) Ted Dean (1964) Koren Robinson (2005) Jerome Felton (2012-14) Johnson (1992) Bobby Philips (1985) Tony Richardson (2005-07) Billy Waddy (1984)		
andall cunningham (1937-93) hitsian Ponder (2011-14) d White (1969-77) ran Tarkenton (1961-65, '72-78) //IKINGS ALL-TIP LAYER drian Peterson (2007-14) obert Smith (1933-00) huck Foreman (1973-79) muck Foreman (1973-79) huck Foreman (1973-79) muck For	1 1 1 1 0 0 Xetter of the second seco	-15 3 -12 CHINCC VARDS 10,190 6,818 5,879 5,757 4,546 4,231 3,252 3,174 4,231 3,252 3,174 4,237 3,254 2,548 2,374 2,795 2,548 2,374 2,255 2,257 2,256 2,274 2,275 2,274 2,275 2,274 2,275 2,274 2,275 2,274 2,275 2,274 2,275 2,274 2,275 2,274 2,275 2,274 2,274 2,275 2,274 2,27	0.0 SU 4.8 3.8 3.8 3.7 4.3 4.3 4.3 4.5 5.5 5.5 5.8 4.4 4.4 4.4 4.5 3.8 4.1 3.7 4.3 4.3 4.3 4.4 5.5 5.5 5.8 8 4.1 3.7 4.3 4.3 4.3 4.4 5.8 4.4 4.5 4.4 4.4 5.5 5.5 5.8 8 4.1 3.7 4.3 4.3 4.3 4.3 4.3 4.3 4.3 4.3	0 0 86 32 52 52 52 40 29 18 28 12 18 23 22 20 29 22 20 19 8 10 26 21	Spergon Wynn (2001) Mile Anthony Jones (1983-85). Bill McWatters (1964). Billy Butter (1962-64). Donovan McNabb (2011). Troy Williamson (2005-07). Doug Pachtal (1980-81). Hassan Jones (1986-82). Lorenzo Booker (2010-11). Andrew Sendejo (2011-14). Nate Burleson (2003-05). Archie Manning (1983-84). Jeff George (1993). George Shaw (1961). Beh Lee (1969-72, 75-78). James Brim (1987). Tony Adams (1987). Ted Dean (1964). Koren Robinson (2005). Jerom Feiton (2012-14). Bo buen (1964). Bob Lee (1969). Ber Mile (1987). Ted Dean (1964). Bob Lee (1969). Jerom Feiton (2012-14). Bob Dy Phillips (1955). Tony Rikinson (2005). Jerom Feiton (2012-14). Bob Lee (1967). Bob Lee (1987). Tony Rikinson (2005). Jerome Feiton (2012-14). Bob Lee (1987). Tony Rikinson (2005). Jero	8 7 14 22 14 5 5	
andali Cunningham (1937-93). hitsian Ponder (2011-14)	1 1 1 1 1 1 0 0 0 ATT. 2,054 1,1411 1,529 1,627 1,117 1,172 761 761 761 763 655 664 490 454 454 454 454 454 454 454 454 454 45	-15 3-12 SHINC VARDS 10,190 6.818 5,879 4,526 4,320 4,231 4,231 4,231 4,221 4,221 4,220 4,221 4,220 4,221 2,548 2,476 2,374 2,254 2,476 2,374 2,255 2,576 2,575 2,576 2,5776 2,576 2,576 2,5777 2,5777 2,5777 2,57777 2,5777 2,5777 2,5777 2,5	0.0 AVG. 5.0 4.8 3.8 4.1 3.7 4.3 4.3 4.3 4.3 4.3 4.3 4.3 4.3	0 0 86 32 52 52 52 40 29 18 28 12 18 23 22 20 19 8 10 26 21 11	Spergon Wynn (2001) Mike Anthony Jones (1983-85). Bill McWatters (1964). Billy Butler (1962-64). Donovan McNabb (2011). Troy Williamson (2005-07). Doug Pasch (1980-81). Hassan Jones (1986-82). Lorenze Booker (2010-11). Andrew Sendejo (2011-14). Nate Burleson (2003-05). Artchie Manning (1983-84). Jeff George (1999). George Snaw (1961). Bob Lee (1969-72, 75-78). James Brim (1987). Ted Dean (1964). Koren Robinson (2005). Jerome Felton (2012-14). Joe Johnson (1992). Bobby Philips (1985). Tony Richardson (2006-07). Bill Wy Mady (1984). Adam Walker (1987). Toris Carter (1990-01).	8 7 14 22 14 5 5 5 15 5 13 1 16 10 19 39 2 2 4 4 4 4 4 4 4 3 5 5	
andall cunningham (1937-99) hitsian Ponder (2011-14) d White (1969-77) ran Tarkenton (1961-65, '72-78) //IKINGS ALL-TIN LAYER drian Peterson (2007-14) obert Smith (1933-00) huck Foreman (1973-79) muscle Foreman (1973-79) muscle Bown (1952-74) ave Osborn (1952-75) ave Osborn (1952-75) arin Nelson (1928-83, '91-92) ommy Mason (1951-66) (tichael Bennett (2001-05) hester Taylor (2006-09) erry Allen (1998-91) lifted Anderson (1984-91) lerschel Walker (1988-91) lifted Anderson (1984-91) lerschel (1968-72) scar Reed (1968-72) scar Reed (1968-74) lifted Anderson (1978-83) eroy Hoard (1995-09) low Williams (1965-00, 02-05) ick Fenney (1987-91)	1 1 1 1 0 0 ATL 2,054 1,411 1,529 1,627 1,627 1,627 1,172 973 761 773 654 454 454 454 454 454 454 454 454 454	-15 3 3-12 SHINC VAR90 6.818 5.879 5.757 4.546 4.320 4.231 3.252 3.174 2.795 2.548 2.374 2.795 2.548 1.958 1.508 1.508 1.305	0.0 AVC. 5.0 4.8 3.5 4.1 3.7 4.3 4.3 4.3 4.3 4.3 4.3 4.3 4.3 4.3 4.3	0 0 86 32 52 40 29 18 28 12 29 22 20 19 8 10 26 21 11 5	Spergon Wynn (2001) Mile Anthony Jones (1983-85). Bill MucWatters (1964). Billy Butter (1962-64). Donovan McNabb (2011). Troy Williamson (2005-07). Doug Pachal (1980-81). Hassan Jones (1986-92). Lorenzo Booker (2010-11). Andrew Sendejo (2011-14). Nate Burleson (2003-05). Artchie Manning (1983-84). Jeff George (1999). George Shaw (1961). Ben Tate (2014). Bob Lee (1959-72, 75-78). James Birn (1987). Tord Adams (1987). Tord Vadinson (2005). Jerokolinson (2005).		
andall Cunningham (1937-99). hitsian Ponder (2011-14)	1 1 1 1 1 1 1 1 0 0 0 ATT. 2,054 1,1411 1,529 1,627 1,117 1,172 1,172 1,177 1,172 1,177 1,172 1,175 555 641 454 454 454 454 454 454 454 454 454 4	-15 3-12 SHINC YARDS 5.879 5.757 4.546 4.320 4.231 4.232 3.174 2.795 2.548 2.476 2.795 2.548 2.476 2.795 2.548 2.476 2.008 1.968 1.968 1.968 1.958 1.508 1.305 1.205	0.0 AVG. 5.0 4.8 3.8 4.1 3.7 4.3 4.3 4.3 4.3 4.3 4.3 4.3 4.3	0 0 86 32 52 52 52 40 29 18 28 12 18 23 22 20 19 8 10 26 21 11	Spergon Wynn (2001) Mile Anthony Jones (1938-85). Bill McWatters (1964). Billy Butler (1962-64). Donovan McNabb (2011). Troy Williamson (2005-07). Doug Paschi (1980-81). Hassan Jones (1986-82). Lorenzo Booker (2010-11). Andrew Sendejo (2011-14). Nate Burleson (2005-05). Archie Manning (1983-84). Jeff George (1999). George Shaw (1961). Bob Lee (1959-72, 75-78). James Brim (1987). Tony Adams (1987). Ted Dean (1964). Koren Robinson (2005). Jerome Felton (2012-14). Joe (1959). Tony Kichardson (2006-07). Billy Waddy (1984). Adam Walker (1987). Tork Charman (1991-10). Jer (1990-01). Jer (1990-01). Jer (1990-01). Group Karman (1991-14).	8 7 14 22 14 5 15 5 13 1 16 10 13 39 2 2 11 5 5 5 4 4 14 12 12 3 5 5 0 10	
andall cunningham (1937-93) hirstian Ponder (2011-14)	1 1 1 1 0 0 XATL 2,054 1,411 1,529 1,627 1,627 1,627 1,177 1,172 981 761 773 6641 454 655 6641 454 655 551 554 454 654 654 458 458 438 370 554 439	-15 3 3-12 SHINC VAR90 6,818 5,879 5,757 4,546 4,320 4,231 3,252 3,174 2,795 2,548 2,374 2,795 2,548 1,958 1,508 1,305	0.0 AVG. 5.0 4.8 3.8 4.1 3.7 4.3 4.3 4.3 4.3 4.3 4.3 4.3 4.3	0 0 86 32 52 40 29 28 18 23 22 20 19 8 10 26 21 11 5 1	Spergon Wynn (2001) Mile Anthony Jones (1983-85). Bill MucWatters (1964). Billy Butter (1962-64). Donovan McNabb (2011). Troy Williamson (2005-07). Doug Paschal (1980-81). Hassan Jones (1986-92). Lorenzo Booker (2010-11). Andrew Sendejo (2011-14). Nate Burleson (2003-05). Arthie Manning (1983-84). Jeff George (1999). George Shaw (1961). Ben Tate (2014). Bob Lee (1969-72, 75-78). James Brim (1987). Ted Dean (1984). Koren Robinson (2005). Jerome Robinson (2005). Jerome Robinson (1982). Bobby Philips (1953). Boby Philips (1954). Adar Walker (1987). Cris Carter (1990-01). Jeff Using (1054). Crater (1990-01). Jeff Using (1054).		
andali Cunningham (1937-99). hitsian Ponder (2011-14)	1 1 1 1 1 1 0 0 4TL 2054 4TL 2054 4TL 2054 1529 1527 152 152 1527 157 157 157 157 157 157 157 157 157 15	-15 3 3-12 SHINC (ARDS) 5,757 4,546 4,320 4,231 3,252 4,230 4,231 3,252 4,232 4,231 3,252 4,232 4,231 3,274 2,795 2,548 2,548 2,264 2,264 2,264 2,264 2,264 2,264 2,264 2,264 2,264 2,264 2,264 2,265 2,275 2,548 2,266 2,374 2,265 2,548 2,266 2,374 2,265 2,548 2,266 2,374 2,265 2,575 2,575 2,548 2,266 2,374 2,275 2,548 2,575 2,575 2,575 2,548 2,266 2,274 2,275 2,548 2,266 2,274 2,266 2,274 2,268 2,268 2,274 2,268 2,548 2,268 2,5482 2,548 2,548 2,548 2,5	0.0 AVG. 5.0 4.8 3.8 3.5 4.1 4.3 4.3 4.3 4.3 4.3 4.5 5.5 5.5 5.8 4.1 3.7 4.3 4.4 4.5 4.3 4.4 4.4 5.5 5.5 5.8 4.1 4.7 4.9 4.9 4.1 4.2 4.7 4.9 3.6 5.0 4.1 4.5 5.0 5.0 4.1 4.5 5.0 5.0 4.1 4.5 5.0 5.0 4.1 4.5 5.5 5.5 5.5 5.5 5.5 5.5 5.5	0 0 86 32 52 52 52 29 8 29 20 29 22 20 20 29 8 0 26 21 1 5 1 7 7	Spergon Wynn (2001) Mile Anthony Jones (1938-85). Bill McWatters (1964) Billy Butler (1952-64) Donovan McNabb (2011) Troy Williamson (2005-07) Doug Paschi (1980-81) Hassan Jones (1986-82) Lorenzo Booker (2010-11) Andrew Sendejo (2011-41) Nate Burleson (2005-05) Archie Manning (1983-84) Jeff Gorge (1999) George Shaw (1951) Bob Lee (1959-72, 75-78) James Brim (1987) Tony Adams (1987) Tony Rations (1920) Bob Iby Philips (1959) Torny Rickson (2020-07) Billy Waldy (1984) Bob Hey (1987) Torny Rickson (2020-10) Jer (1992) Bob Hey (1987) Torny Rickson (2020-07) Billy Waldy (1984) Gorge Trans (1987) Chi Sarter (1990-01) Jef Torny (1987) Chi Sarter (1990-01) Jef Torny Rickson (2020-10) Jef Tougan (2024-10) Jef Torny Rickson (1987) Choren (1987) Chi Sarter (1990-0	8 7 14 22 15 .5 13 11 18 11 12 21 13 14 14 14 14 12 12 .5 .6 .6	
andall Cunningham (1937-99) histian Ponder (2011-14) d White (1969-77) ran Tarkenton (1961-65, '72-78) /IKINGS ALL-TIP LAYER drian Peterson (2007-14) obert Smith (1993-00) huck Foreman (1973-79) ill Brown (1952-74) de Brown (1973-86) ave Osborn (1965-75) ave Osborn (1965-75) arin Nelson (1982-89, '91-92) ommy Mason (1961-66). (thchael Bennett (2001-05) hester Taylor (2006-09) erry Allen (1990-94) arn Tarkenton (1961-66, '72-78) aunte Culpepper (1999-05) iffed Anderson (1964-91) erschel Walker (1984-91) erschel Walker (1984-91) erschel Walker (1984-91) erschel Walker (1984-91) ick Fenner (1987-72) scar Reed (1966-74) ick Fenner (1987-93) bew Williams (1995-00, '02-05) ick Fenner (1987-93) bew Hollang (1995-00, '02-05) ick Fenner (1987-93) ter McClanahan (1973-80) enter McClanahan (1973-80) net McClanahan (1973-80) ter McClanahan (1973-80) ter McClanahan (1973-80)	1 1 1 1 1 0 0 Xettic state sta	-15 3-12 SHINC YARDS 5.879 5.757 4.546 4.320 4.231 4.232 3.174 4.232 3.174 2.795 2.548 2.476 2.476 2.476 2.476 2.476 2.478 2.476 2.4787 2.4787 2.478 2.478 2.4787 2.4787 2.4787	0.0 AVG. 5.0 4.8 3.8 3.7 4.3 4.5 5.5 3.4 4.4 5.5 3.4 4.4 5.5 3.8 4.1 3.7 4.2 9.3 9.4 1 4.2 9.3 3.5 3.3 3.5 3.5 3.5 3.5 3.7 4.3 3.7 4.3 3.7 4.3 4.4 5.5 5.5 5.5 5.5 5.5 5.5 5.5	0 0 86 32 52 240 29 18 82 22 29 22 20 19 8 80 20 19 8 80 20 21 11 5 1 7 6	Spergon Wynn (2001) Mike Anthony (nors (1983-85)		
andali Cunningham (1937-93) hirstian Ponder (2011-14)	1 1 1 1 0 0 ATT. 2,054 1,411 1,523 1,627 1,523 1,627 1,523 1,627 1,11 1,117 1,11 1,11 1,11 1,11 1,11 1,11 1,11 1,11 1,1	-15 3-12 SHINC VARDS 10,190 6,818 5,879 4,546 4,231 4,231 4,231 4,231 4,232 3,174 2,795 2,548 2,476 2,374 2,264 2,008 1,768 1,769 1,535 1,535 1,535 1,535 1,535 1,535 1,239 1,207 1,123 1,007 951	0.0 AVG. 5.0 4.8 3.8 3.8 3.8 3.8 3.8 3.7 4.3 4.3 4.3 4.3 4.3 4.3 4.3 4.3	0 0 10 86 32 52 52 40 29 18 8 22 22 20 20 21 8 8 12 23 22 20 20 20 19 9 8 0 26 21 11 5 5 2 5 2 5 2 2 5 2 2 5 2 5 2 5 2	Spergon Wynn (2001) Mile Anthony Jones (1983-85). Bill MucWatters (1964) Billy Butter (1962-64) Donovan McNabb (2011) Troy Williamson (2005-07) Doug Pasch (1980-84) Hassan Jones (1986-82) Lorenzo Booker (2010-11) Andrew Sendejo (2011-14) Nate Burleson (2003-05) Archie Manning (1983-84) Jeff George (1999) George Shaw (1961) Ben Tate (2014) Bob Lee (1969-72, 75-78) James Brim (1987) Ted Quelos (1961) Ben Tate (2014) Bob Lee (1969-72, 75-78) James Brim (1987) Ted Dean (1964) Koren Robinson (2005) Jerome Felton (2012-14) Die Johnson (1922) Bobby Philips (1935) Tony Aldmare (1987) Cris Carter (1990-01) Jeff Durger (2004-10) Crady Alderman (1961-74) Robert Green (1977) Robert Green (1977) Qadry Ismail (1993-86) Naurhanu Tahi (2006-07) Bibly Brister (2000)	8 7 14 22 14 5 5	
andali Cunningham (1937-99). hirstian Ponder (2011-14). d White (1959-77). ran Tarkenton (1961-65, '72-78) JIKINGS ALL-TIN LAYER drian Peterson (2007-14). lobert Smith (1939-00). huck Foreman (1973-9). lill Brown (1952-74). de Brown (1952-76). ave Osborn (1956-75). arin Nelson (1952-78). ave Osborn (1956-76). Hester Taylor (2006-09). entry Allen (1990-94). 	1 1 1 1 1 1 0 0 Xettic state s	-15 3 -12 SHINC VARDS 10,190 6,818 5,879 5,757 4,546 4,231 3,252 3,174 4,231 3,252 3,174 4,231 3,252 3,174 4,237 2,795 2,548 2,374 2,795 2,548 2,374 2,264 4,208 1,525 1,508 1,50	0.0 AVC. 5.0 4.8 3.5 4.1 3.7 4.3 4.3 4.4 4.3 4.4 4.5 5.5 5.8 8.8 8.1 1.7 7.4 1.7 1.7 1.7 1.7 1.7 1.7 1.7 1.7 1.7 1.7 1.7 1.7 1.7 1.7 1.7 1.7 1.7 1.7 1.7 1.7 1.7 1.7 1.7 1.7 1.7 1.7 1.7 1.7 1.7 1.7 1.7 1.7 1.7 1.7 1.7 1.7 1.7 1.7 1.7 1.7 1.7 1.7 1.7 1.7 1.7 1.7 1.7 1.7 1.7 1.7 1.7 1.7 1.7 1.7 1.7 1.7 1.7 1.7 1.7 1.7 1.7 1.7 1.7 1.7 1.7 1.7 1.7 1.7 1.7 1.7 1.7 1.7 1.7 1.7 1.7 1.7 1.7 1.7 1.7 1.7 1.7 1.7 1.7 1.7 1.7 1.7 1.7 1.7 1.7 1.7 1.7 1.7 1.7 1.7 1.7 1.7 1.7 1.7 1.7 1.7 1.7 1.7 1.7 1.7 1.7 1.7 1.7 1.7 1.7 1.7 1.7 1.7 1.7 1.7 1.7 1.7 1.7 1.7 1.7 1.7 1.7 1.7 1.7 1.7 1.7 1.7 1.7 1.7 1.7 1.7 1.7 1.7 1.7 1.7 1.7 1.7 1.7 1.7 1.7 1.7 1.7 1.7 1.7 1.7 1.7 1.7 1.7 1.7 1.7 1.7 1.7 1.7 1.7 1.7 1.7 1.7 1.7 1.7 1.7 1.7 1.7 1.7 1.7 1.7 1.7 1.7 1.7 1.7 1.7 1.7 1.7 1.7 1.7 1.7 1.7 1.7 1.7 1.7 1.7 1.7 1.7 1.7 1.7 1.7 1.7 1.7 1.7 1.7 1.7 1.7 1.7 1.7 1.7 1.7 1.7 1.7 1.7 1.7 1.7 1.7 1.7 1.7 1.7 1.7 1.7 1.7 1.7 1.7 1.7 1.7 1.7 1.7 1.7 1.7 1.7 1.7 1.7 1.7 1.7 1.7 1.7 1.7 1.7 1.7 1.7 1.7 1.7 1.7 1.7 1.7 1.7 1.7 1.7 1.7 1.7 1.7 1.7 1.7 1.7 1.7 1.7 1.7 1.7 1.7 1.7 1.7 1.7 1.7 1.7 1.7 1.7 1.7 1.7 1.7 1.7 1.7 1.7 1.7 1.7 1.7 1.7 1.7 1.7 1.7 1.7 1.7 1.7 1.7 1.7 1.7 1.7 1.7 1.7 1.	0 0 86 32 52 22 29 18 22 22 20 19 8 10 26 21 11 5 1 7 6 7 4 7 13	Spergon Wynn (2001) Mike Anthony (anes (1983-85)	8 7 14 22 24 15 5.5 5 31 1 11 16 16 16 33 2 2 2 4 4 4 4 4 4 12 3 5.5 5 10 10 11 10 0 6 4 4 10 0 5 5 10 0 0 6 4 4 10 0 5 5	
andali Cunningham (1937-99). hirstian Ponder (2011-14). d White (1959-77). ran Tarkenton (1961-65, '72-78) JIKKINGS ALL-TIN LAYER drian Peterson (2007-14) lobert Smith (1939-00) huck Foreman (1973-79) ill Brown (1952-75) ave Osborn (1965-75) ave Osborn (1965-75) hester Taylor (2006-09) erry Allen (1990-94) mar Tarkenton (1961-66, '72-78) aunte Culpepper (1994-91) hester Taylor (2006-09) erry Allen (1990-94) mar Tarkenton (1961-66, '72-78) aunte Culpepper (1994-91) liston Jones (1967-72) listor Ander (1967-72) listor Allen (1986-74) listor Allen (1986-74) listor Allen (1987-83) erry Hoard (1987-93) dev Williams (1985-00, 10-05) list Fenner (1987-93) oby Genart (2010-13) herether (1903-94) nett McClanahan (1973-80) nett McClanahan (1973-80) nett McClanahan (1973-75)	1 1 1 1 0 0 ATT. 2,054 1,411 1,529 1,627 1,627 1,627 1,627 1,627 1,55 5,641 464 454 626 551 544 454 626 551 544 454 626 551 554 546 649 370 370 370 370 370 371 306 375 376 367 321 306 375 376 376 377 31 306 376 377 31 306 376 377 31 306 376 377 31 306 376 377 31 306 376 377 31 306 376 377 31 306 376 377 31 306 376 377 31 306 376 377 31 306 376 377 31 306 376 377 31 306 376 377 31 306 376 377 31 306 376 377 31 306 376 377 31 306 376 376 377 31 306 376 376 377 31 306 376 376 376 377 31 306 376 376 376 377 377 31 376 377 377 377 377 377 377 377 377 377	-15 3-12 SHINC VARDS 10,190 6,818 5,879 4,546 4,231 4,231 4,231 4,231 4,232 3,174 2,795 2,548 2,476 2,374 2,264 2,008 1,768 1,769 1,535 1,535 1,535 1,535 1,535 1,535 1,239 1,207 1,123 1,007 951	0.0 AVG. 5.0 4.8 3.8 3.8 3.8 3.8 3.8 3.7 4.3 4.3 4.3 4.3 4.3 4.3 4.3 4.3	0 0 10 86 32 52 52 40 29 18 8 22 22 20 20 21 8 8 12 23 22 20 20 20 19 9 8 0 26 21 11 5 5 2 5 2 5 2 2 5 2 2 5 2 5 2 5 2	Spergon Wynn (2001) Mile Anthony Jones (1983-85). Bill MucWatters (1964) Billy Butter (1962-64) Donovan McNabb (2011) Troy Williamson (2005-07) Doug Pasch (1980-84) Hassan Jones (1986-82) Lorenzo Booker (2010-11) Andrew Sendejo (2011-14) Nate Burleson (2003-05) Archie Manning (1983-84) Jeff George (1999) George Shaw (1961) Ben Tate (2014) Bob Lee (1969-72, 75-78) James Brim (1987) Ted Quelos (1961) Ben Tate (2014) Bob Lee (1969-72, 75-78) James Brim (1987) Ted Dean (1964) Koren Robinson (2005) Jerome Felton (2012-14) Die Johnson (1922) Bobby Philips (1935) Tony Aldmare (1987) Cris Carter (1990-01) Jeff Durger (2004-10) Crady Alderman (1961-74) Robert Green (1977) Robert Green (1977) Qadry Ismail (1993-86) Naurhanu Tahi (2006-07) Bibly Brister (2000)	8 7 14 22 14 5 5	

 $\begin{array}{c} 5.0\, \textbf{5} \\ \textbf{4} \\ \textbf{4} \\ \textbf{3} \\ \textbf{5} \\ \textbf{5} \\ \textbf{4} \\ \textbf{4} \\ \textbf{3} \\ \textbf{5} \\ \textbf{5} \\ \textbf{5} \\ \textbf{4} \\ \textbf{4} \\ \textbf{5} \\ \textbf{5} \\ \textbf{5} \\ \textbf{5} \\ \textbf{5} \\ \textbf{4} \\ \textbf{4} \\ \textbf{5} \\ \textbf{5}$

HISTORY

EXECUTIVES

KICKOFF

STAFF

ROOKIES

Ron Groce (1976)3	18	6.0	0	Stu Voigt (1970-80)2	3	1.5	1
Darrell Lester (1964) 4	18	4.5	0	Steve Harris (1987) 4	3	0.8	0
Brooks Bollinger (2006-07)5	18	3.6	0	Gordon Smith (1961-65)1	2	2.0	0
Brett Wilson (1987)5	16	3.2	Ó	Jeff Williams (1966)	2	2.0	0
Eddie Payton (1980-82)2	15	7.5	Ō	Willie Spencer (1976) 4	2	0.5	Ō
Eddie Johnson (2003)	15	7.5	Ō	Larry Miller (1987)	1	1.0	ñ
Sam Harrell (1980-82, '87)	15	2.5	õ	Joe Senser (1979-84)2	1	0.5	ñ
Brett Favre (2009-10)	15	0.6	õ	Randall McDaniel (1988-99)2	1	0.5	ñ
Wayne Wilson (1986)	14	1.8	õ	Bob Ferguson (1963)	1	0.3	n
Bob Berry (1965-67, '73-76)5	13	2.6	õ	Sean Salisbury (1990-94)	1	0.1	ñ
Bill Harris (1969-70)	13	2.2	õ	Paul Krause (1968-79)	n	0.0	ñ
Jimmy Smith (1987)7	13	1.9	õ	Al Denson (1971)	ñ	0.0	n
Travis Prentice (2001)	13	0.9	2	leff Siemon (1972-82)1	n	0.0	n
Nick Davis (2002-03)	11	11.0	Ô	Mike Saxon (1994-95)1	n	0.0	n
Jamie Caleb (1961)	11	3.7	ő	Mitch Berger (1996-01)1	n	0.0	0
Leonard Moore (1987)	11	2.8	0	Kyle Richardson (2002)	n	0.0	0
Charles Johnson (2014)1	11	11.0	Ō	John Avery (2003)1	0	0.0	0
Earl Denny (1967-68)	9	4.5	0	Charles Stackhouse (2003)	0	0.0	0
Ahmad Rashad (1976-81)	0	4.5	0	Lance Rentzel (1965-66)	-1	-1.0	0
Travis Tavlor (2005-06)	0	2.7	0	lim Gustafson (1985-89)1	-2	-2.0	0
Bethel Johnson (2006)	õ	2.7	0	Harry Newsome (1990-93)2	-2	-2.0	U
	ő	2.0	1		-2	-1.0	U
Norm Snead (1971)	b			Shaun Hill (2005)	-2	-1.0 -1.0	U
Gus Frerotte (2003-04, 08)	5	0.2		Tom Hall (1964-66, '68-69)	-4 -6		U
Steve Jordan (1982-94)1	4	4.0 4.0	0	Jay Fiedler (1998)	-ь -б	-1.5 -6.0	U
Robert Tate (1997-01)	4			Mike Mularkey (1983-88)	-ь -7		U
Brian Russell (2002-04)1	4	4.0	0	Bucky Scribner (1987-89)2		-3.5	U
John McCormick (1962)2	4	2.0	0	Bobby Wade (2007-08)1	-9	-9.0	U
Jim Young (1965-66)3	4	1.3	0	Preston Carpenter (1966)1	-10	-10.0	U
Phil Frye (1987)	4	1.0	0	Jerry Reichow (1961-64)1	-12	-12.0	0
Andre Thomas (1987) 6	4	0.7	0	Mike Eischeid (1972-74)1	-13	-13.0	0
Aundrae Allison (2007-08)3	4	1.3	0	Dwight Collins (1984)3	-14	-4.7	0
Dave Nelson (1984)1	3	3.0	0	Chris Kluwe (2005-12)3	-19	-6.3	0
Troy Walters (2000-01)1	3	3.0	0	Mike Mercer (1961)1	-32	-32.0	0

VIKINGS TOUCHDOWNS BY SEASON

		Offe	nsive			Defensi	ive			Special	Teams	
Year	Rush	Pass	Fumble		Int	Fumble		Punt		Bik Punt	Blk FG	Total
	14				0							1
1962	7		0		1.			0				
1963	17	16 .	0		2	2	4	1	1	C	0	2
					4							
					2							2
												0
												1
					2							1
					2							
972	11	19 .	0	I30	2	2	4	0	0	C	0	0
973	14	16 .	0	30	2	0	2	0	0	1	0	1
					0							
					0							
	10		0		0	1	1	0	0		0	1
979												
					2							1
	8											1
												0
688	17	15 .	0			1	1	0	0	1	0	1
					1.							
985			0		1.	1	2	0	0	0	0	C
					2							
987	20	21 .	0	41		0	0	1	0	C	0	1
					2							
90			0		2	2	4	0	0	C	0	0
991		16 .	0			0	2	0	0	C	0	0
					6							0
					2							
994					4							
					2							
					1							
	14		0			0	0	0	0	C	0	
												0
200												0
					4.							
					1							
200		18 .	0			0	3	1	1	0	0	2
007	22	12 .	0		6							
800	15		0	37	0	2	2	1	0	C	1	2
					1.							
												1
					0							
014	12		1	I		1		0	0			

KICKOFF

EXECUTIVES

COACHES

STAFF

PLAYERS

ROOKIES

2014 SEASON

RECORDS

VIKINGS TEAM RECORDS

1961-77 - 14 games; 1978-2014 - 16 games *= 16-game record where applicable &= 9 games #= 15 games

Note: The 1982 regular season was reduced to 9 games and the 1987 season to 15 games due to players' strike

GAMES WON

GAMES WUN
Most Consecutive Games Won (Including Postseason)
12 1969
10 1975
9 1973
9 1998
9 2002-03
Most Consecutive Games Won
(Regular Season)
12 1969
10 1975
10 1999-00
9 1973
9 1998-99
9 2002-03
Most Games Won. Season
(Including Postseason)
16 1998
14 1969, 1973
13 1976, 2009
Most Games Won. Season (Regular
Season)
15 1998
12 1969, 1970, 1973, 1975, 2009
11 1976, 1992, 2000
Most Consecutive Games Won.
Start of Season
10 1975
9 1973
7 1998. 2000
Most Consecutive Games Won.
End of Season
8 1998
4 2012
3 1964, 1970, 1974, 1993, 1999, 2002 Most Consecutive Home Games Won
15 1974-76
14 1969-70
13 1988-90
13 1999-00
Most Consecutive Road Games Won 7 1970-71
7 1970-71 7 1973-74
/ 19/3-/4

GAMES LOST

Most Consecutive Games Lost 8 2001-02 7 1961 7 1961-62 Most Consecutive Games Without Victory 8 2001-02 7 1961 7 1961-62 7 1962 Most Games Lost. Season 13 1984 13 2011 11 1961 11 1962 11 2001 Most Consecutive Home Games Lost 5 1966-67 5 2011 Most Consecutive Home Games Without Victory 1966-67 Most Consecutive Away Games Lost 16 2000-02 Most Consecutive Away Games Without Victory 16 2000-02

SCORING

 Most Points, Season

 555 (1998

 470 (2009)

 416 (2003)

 Most Points, Opponent, Season

 484 (1984)

 Fewest Points, Season

 187 (19826)

 259 (1973)*

 Fewest Points, Opponent, Season

 133 (1979)*

Most Points, Game 54 vs. Dal., 10/18/70 52 vs. Pit., 11/23/69 52 vs. Bal., 9/28/69 Most Points, Opponent, Game 56 vs. Stl., 10/6/63 Most Points, Both Teams, Game 89 @ Chi., 10/19/08 (Minn. 41, Chi. 48) 87 @ Chi., 12/17/61 (Minn. 35, Chi. 52) 86 @ LA Rams, 11/19/72 (Minn. 45, LA 41) Fewest Points, Both Teams, Game 3 vs. G.B., 11/14/71 (Minn. 3, G.B. 0) Most Points Overcome To Win Game 24 vs. S.F., 12/4/77 23 @ Phi., 12/1/85 21 @ S.F., 10/24/65 20 vs. Chi., 10/4/92 Most Points. Opponent. **Overcome To Win Game** 21 @ Cin., 12/24/95 20 @ N.E., 11/13/94 20 vs. Det., 9/25/11 Most Points, First Half 35 vs. G.B., 9/28/86 35 vs. Det., 12/2/07 34 vs. Dal., 10/18/70 34 vs. Chi., 11/25/90 Most Points, Opponent, First Half 45 @ Sea., 9/29/02 Most Points, Both Teams, First Half 55 @ Sea., 9/29/02 Most Points. Second Half 38 vs. lax., 12/20/98 35 @ LA Rams, 11/19/72 35 vs. Pit., 11/23/69 Most Points, Opponent, Second Half 35 vs. St.L., 10/6/63 Most Points, Both Teams, Second Half 58 vs. Buf., 9/15/02 Most Points, First Quarter 28 vs. G.B., 9/28/86 28 vs. Ari., 10/9/11 21 vs. Det., 11/15/92 21 @ Dal., 11/26/98 21 vs. T.B., 10/3/99 21 @ Ari., 12/14/08 Most Points, Opponent, First Quarter 21 @ Oak., 12/11/77 21 @ Oak., 12/17/78 21 @ Den., 11/18/84 21 @ Cin., 11/23/86 21 @ S. F., 12/18/95 21 @ Det., 12/11/11 Most Points, Both Teams, First Quarter 31 @ Cin., 11/23/86 Most Points, Second Quarter 28 vs. S.F., 9/29/63 28 vs. Atl., 9/14/68 28 vs. S.D., 11/28/99 28 vs. Det., 12/2/07 24 vs. Det., 10/8/89 24 vs. Chi., 11/29/08 24 vs. NYG., 1/3/10 24 vs. Buf., 12/5/10 Most Points, Opponent, Second Quarter 31 @ Sea., 9/29/02 Most Points, Both Teams, Second Quarter 35 vs. S.F., 9/29/63 35 @ S.F., 10/24/65 35 vs. Det., 12/2/07 Most Points, Third Quarter 24 @ Pit., 9/24/95 21 @ S.F., 10/24/65 21 vs. Phi., 12/22/85 21 vs. Det., 9/13/87 Most Points, Opponent, Third Quarter 24 @ Chi., 9/19/85 Most Points, Both Teams, Third Quarter 31 @ Chi., 12/17/61 Most Points, Fourth Quarter 28 @ Phi., 12/1/85 24 @ Pit., 11/26/67 24 vs. T.B., 11/30/86 24 vs. Jax., 12/20/98 Most Points, Opponent, Fourth Quarter 28 @ Bal., 12/16/62 28 vs. St.L., 10/6/63 28 vs. G.B., 11/21/65 28 @ Chi., 9/17/89

Most Points, Both Teams, Fourth Quarter 42 @ Bal., 12/8/13 41 @ Mia., 12/21/14 35 @ Bal., 12/16/62 35 @ Chi., 12/19/65 35 @ LA Rams, 11/19/72 Most Consecutive Games Scoring 260 1991-2007 161 1962-73 Largest Margin of Victory 48 vs. Cle., 11/9/69 (51-3) 42 vs. N.O., 12/4/88 (45-3) 41 vs. Dal., 10/18/70 (54-13) 41 vs. Hou., 10/13/74 (51-10) 40 vs. Atl., 9/14/68 (47-7) 40 @ Dal., 11/13/88 (43-3) 40 vs. Jax.., 12/20/98 (50-10) 38 vs. Bal., 9/28/69 (52-14) 38 vs. Pit., 11/23/69 (52-14) 38 vs. Atl., 11/9/75 (38-0) Largest Margin of Defeat 44 @ S.F., 12/8/84 (7-51) 38 @ Det., 12/12/81 (7-45) 38 @ G.B., 11/14/11 (7-45) 36 @ LA Rams, 9/22/67 (3-39) 35 vs. Phi., 9/14/80 (7-42) 34 @ G.B., 11/11/07 (0-34) 32 @ L.A. Rams, 10/24/77 (3-35) 32 @ G.B., 10/2/14 (10-42) 31 @ Bal., 12/8/63 (10-41) 31 @ Det., 12/9/78 (14-45) 31 vs. SF., 9/8/83 (17-48) 31 vs. Chi., 11/25/84 (3-34) 31 @ Stl., 11/30/03 (17-48) TOUCHDOWNS Most Touchdowns, Season 64 1998 56 2009 51 2003 50 2004 Most Touchdowns, Opponent, Season 59 1984 Fewest Touchdowns, Season 23 19826 25 1967, 1971 28 1993* Fewest Touchdowns, Opponent, Season 14 1970 14 1971 24 1988 Most Touchdowns, Game 7 vs. Bal., 9/28/69 7 vs. Pit., 11/23/69 7 @ T.B., 10/23/88 Most Touchdowns, Opponent, Game 8 vs. St.L., 10/6/63 7 @ Chi., 12/17/61 Most Touchdowns, Both Teams, Game 12 @ Chi., 12/17/61 Most Consecutive Games Scoring Touchdown 97 1995-2001 55 1962-66 53 2010-14 POINT AFTER TOUCHDOWNS Most Point After Touchdowns, Season 59 1998 54 2009 48 1988 48 2003 Most Point After Touchdowns, **Opponent**, Season 58 1984 Most Point After Touchdowns, Game 7 vs. Bal., 9/28/69 7 vs. Pit., 11/23/69 7 @ T.B., 10/23/88 Most Point After Touchdowns. Opponent, Game 8 @ Stl., 10/6/63 7 @ Chi., 12/17/61 Most Consecutive Point After Touchdowns 199 1968-74 FIELD GOALS Most Field Goals Attempted, Season 45 1970 44 1989 39 1994

IISTORY

RECORDS

Most Field Goals Attempted. **Opponent**, Season 42 1999 Fewest Field Goals Attempted, Season 14 19825 18 2001*, 2010* Most Field Goals Attempted, Game 7 vs. LA Rams, 11/5/89 6 vs. N.O., 9/27/70 6 @ Chi., 9/23/73 6 vs. Cle., 11/4/73 6 vs. Cin., 12/25/89 6 vs G B 9/26/93 6 @ Bal., 12/13/98 6 vs Ind 9/14/08 Most Field Goals Attempted. Opponent, Game 8 vs. Det., 11/13/66 Most Field Goals Attempted Both Teams, Game 10 @ Chi 9/23/73 Most Field Goals. Season 35 1998, 2012 34 1994 32 1989 Most Field Goals, Opponent, Season 34 2006 Fewest Field Goals. Season 8 1977, 1982& 12 1978 Most Field Goals, Game 7 vs. LA Rams, 11/5/89 6 @ Bal., 12/13/98 Most Field Goals, Opponent, Game 6 vs. Det., 11/13/66 6 @ Det., 10/17/99 Most Field Goals, Both Teams, Game 7 vs. Det., 11/13/66 7 @ Chi., 9/23/73 7 vs. NYG, 11/16/86 7 vs. LA Rams, 11/5/89 7 vs. G.B., 9/26/93 7 vs. Det., 9/20/98 7 @ Det., 10/17/99 7 vs. Chi., 9/24/06 7 vs. Oak., 11/18/07 7 vs. Det., 9/25/11 7 vs. lax., 9/9/12 Most Consecutive Games Scoring Field Goal 31 1968-70 SAFETIES Most Safeties, Season 3 1965, 1981, 2008 Most Safeties, Opponent, Season 2 1988, 1995, 1996, 2007, 2014 Most Safeties, Game 2 @ Atl., 10/5/03 2 vs. G.B., 11/9/08

FIRST DOWNS

Most First Downs, Season 351 2004 350 2002 Most First Downs, Opponent, Season 368 2013 Most First Downs, Both Teams, Season 701 2004 Fewest First Downs, Season 167 19826 272 2006 Fewest First Downs, Opponent, Season 158 1969 243 1988 Most First Downs, Game 34 vs. Bal., 9/28/69 33 vs. Det., 11/6/88 32 @ G.B., 11/17/91 32 vs. N.O., 11/19/95 Most First Downs, Opponent, Game 36 vs. N.O., 12/18/11 36 @ Mia., 12/21/14 Most First Downs, Both Teams, Game 58 @ G.B., 11/24/13 Fewest First Downs, Game 3 @ G.B., 12/21/06 Fewest First Downs, Opponent, Game 3 @ Det., 11/24/88 Fewest First Downs, Both Teams, Game 14 @ Atl., 12/21/69

Most First Downs, Rushing, Season 142 1975 Most First Downs, Rushing, Opponent, Season 148 1979 Fewest First Downs, Rushing, Season 52 19826 75 1996* Fewest First Downs, Rushing, Opponent, Season 53 19826 53 2006* Most First Downs, Rushing, Game 19 vs. Chi., 10/17/65 Most First Downs, Rushing, Opponent, Game 20 vs S E 10/15/61 Fewest First Downs, Rushing, Game 0 vs Chi 10/28/96 Fewest First Downs, Rushing, Opponent, Game 0 vs. S.F., 12/14/69 0 @ Det., 11/24/88 0 vs. Det., 1/2/00 0 @ Det., 12/10/06 0 vs. Chi., 11/29/09 Most First Downs Passing, Season 225 2004 Most First Downs Passing, Opponent, Season 247 2013 Fewest First Downs Passing, Season 85 1967 136 1987# 139 2007 Fewest First Downs Passing, Opponent, Season 80 1977 Most First Downs, Passing, Game 24 vs. Bal., 9/28/69 Most First Downs, Passing, Opponent, Game 23 vs. N.O., 12/28/11 23 @ Stl., 12/16/12 23 @ Mia., 12/21/14 Fewest First Downs, Passing, Game 1 @ G.B., 12/21/06 Fewest First Downs, Passing, Opponent, Game 1 vs. Chi., 10/1/67 1 @ S.F., 11/29/76 1 @ Chi., 11/20/77 1 @ Chi., 12/3/06 Most First Downs, Penalty, Season 36 1999 Most First Downs, Penalty, Opponent, Season 36 2003 Fewest First Downs, Penalty, Season 8 1982& 16 1992 1993* Fewest First Downs, Penalty, Opponent, Season 8 1962 10 1974 Most First Downs, Penalty, Game 7 vs. Oak., 11/20/11 6 vs. Oak., 9/14/81 6 vs. S.F., 10/24/99 Most First Downs, Penalty, Opponent, Game 7 @ Chi., 9/25/78

NET YARDS GAINED

Most Yards Gained, Season 6.339 2004 6,294 2003 Most Yards Gained, Opponent, Season 6.362 2013 Fewest Yards Gained, Season 2,879 19826 4.316 2005 Fewest Yards Gained, Opponent, Season 2,720 1969 4,091 1988* Most Yards Gained, Game 622 vs. Bal., 9/28/69 605 @ N.O., 10/17/04 559 vs. S.F., 10/30/66 558 vs. Atl., 9/28/14

Most Yards Gained, Opponent, Game 576 @ Bal., 12/16/62 Most Yards Gained, Both Teams, Game 1.013 @ Was., 11/2/86 Fewest Yards Gained, Game 87 vs. G.B., 11/14/71 Fewest Yards Gained, Opponent, Game 60 vs. Atl., 11/9/75 60 @ N.O., 11/16/75 60 @ Det., 11/24/88 Fewest Yards Gained, Both Teams, Game 272 vs. LA Rams. 10/26/70 Most Consecutive Games. 300+ Yards 36 2002-2004 Most Consecutive Games, 400+ Vards 5 2004

RUSHING

ATTEMPTS Most Rushing Attempts, Season 556 1975 551 1966 Most Rushing Attempts, Opponent, Season 583 1979 Fewest Rushing Attempts, Season 245 1982& 376 2001 Fewest Rushing Attempts, Opponent, Season 260 19826 338 1969 352 1995* Most Rushing Attempts, Game 63 vs. Atl., 11/9/75 Most Rushing Attempts, Opponent, Game 65 vs. LA Rams, 9/19/76 Fewest Rushing Attempts, Game 11 vs. G.B., 11/29/81 11 @ N.O., 10/7/01 Fewest Rushing Attempts, Opponent, Game 6 vs. Ari., 11/26/06 YARDS Most Yards Gained Rushing, Season 2,634 2007, 2012 2,507 2002 2,343 2003 Most Yards Gained Rushing, Opponent, Season 2,667 1961 Fewest Yards Gained Rushing, Season 912 1982& 1,467 2005* Fewest Yards Gained Rushing, Opponent, Season 985 2006* 1,020 1982& 1,089 1969 Most Yards Gained Rushing, Game 378 vs. S.D., 11/4/07 311 @ Chi., 10/14/07 Most Yards Gained Rushing, Opponent, Game 343 vs. Chi., 11/20/70 Most Yards Gained Rushing, Both Teams, Game 548 vs. LA Rams, 11/5/61 486 vs. Chi., 10/17/65 Fewest Yards Gained Rushing, Game 11 vs. Chi., 10/28/96 Fewest Yards Gained Rushing, Opponent, Game -3 @ Det., 12/10/06 4 vs. Sea., 11/22/09 7 @ Mia., 11/19/06 AVERAGE GAIN Highest Average Gain Rushing, Season 5.4 2012 5.3 2002, 2007 5.2 2011 Lowest Average Gain Rushing, Season 3.2 1970 Highest Average Gain Game (Min. 10 att.) 9.0 @ Sea., 11/4/12 TOUCHDOWNS Most Touchdowns, Rushing, Season 26 2002 23 2013

KICKOFF

EXECUTIVES

COACHES

STAFF

PLAYERS

ROOKIES

HISTOR

5 2009 7 2007 Most Touchdowns, Rushing, Game 4 Many times, last time vs. Atl., 12/28/14 Most Touchdowns, Rushing, Opponent, Game 5 vs. S.F., 10/15/61 5 @ St.L, 12/10/00 Most Touchdowns, Rushing, Both Teams, Game 7 vs. S.F., 10/15/61 7 @ Sea., 9/29/02 PASSING ATTEMPTS Most Passes Attempted, Season 709 1981 Most Passes Attempted, Opponent, Season 648 2013 Fewest Passes Attempted, Season 282 1968 432 2007 Fewest Passes Attempted. Opponent. Season 292 19825 312 1977 366 1979* Most Passes Attempted, Game 63 @ T.B., 9/5/81 63 @ N.E., 10/20/91 Most Passes Attempted, Opponent, Game 70 @ N.E., 11/13/94 Most Passes Attempted, Both Teams, Game 112 @ N.E., 11/13/94 Fewest Passes Attempted, Game 8 @ G.B., 11/27/77 Fewest Passes Attempted, Opponent, Game 6 @ Chi., 10/23/72 Fewest Passes Attempted. Both Teams. Game 22 vs. G.B., 11/14/71 COMPLETIONS Most Passes Completed, Season 409 1994 Most Passes Completed, Opponent, Season 419 2013 Fewest Passes Completed, Season 150 1967 232 1987# 249 2007* Fewest Passes Completed, Opponent, Season 149 1967 149 1977 218 1990* Most Passes Completed, Game 38 vs. Cle., 12/14/80 38 vs. G.B., 11/29/81 37 @ T.B., 9/5/81 37 @ Phi., 9/20/04 Most Passes Completed, Opponent, Game 45 @ N.E., 11/13/94 Most Pass Completions, Both Teams, Game 71 @ N.E., 11/13/94 Fewest Passes Completed, Game 2 @ G.B., 10/15/67 Fewest Passes Completed, Opponent, Game 2 vs. Chi., 12/3/72 Fewest Pass Completions, Both Teams, Game 11 vs. G.B., 11/14/71 YARDS Most Yards Gained, Passing, Season 4 516 2004 4 333 1981 4 328 1988 Most Yards Gained, Passing, Opponent,

Most Touchdowns, Rushing, Opponent,

Fewest Touchdowns, Rushing, Season

Fewest Touchdowns, Rushing, Opponent,

Season 4,595 2013 Fewest Yards Gained, Passing, Season 1655 1971 2 745 2007 2.751 2012 Fewest Yards Gained, Passing, Opponent, Season 1 438 1970 2 489 1988* Most Yards Gained, Passing, Game 530 vs. Bal., 9/28/69 Most Yards Gained, Passing, Opponent, Game 486 @ T B 12/7/80 Most Yards Gained, Passing, Both Teams, Game 918 @ S D 11/9/03 Fewest Yards Gained, Passing, Game 21 vs. G.B., 11/14/71 21 vs Det 12/11/71 Fewest Yards Gained, Passing, Opponent, Game -7 @ N.O., 11/16/75 Fewest Yards Gained, Passing, Both Teams. Game 102 vs. Atl., 11/9/75 COMPLETION PERCENTAGE Highest Completion Percentage, Season 68.8 2004 (380-552) Highest Completion Percentage, Opponent, Season 68.2 2011 (367-538) Lowest Completion Percentage, Season 44.6 1967 (150 of 336) Lowest Completion Percentage, Opponent, Season 45.6 1988 (219 of 480) Highest Completion Percentage, Game (10 att.) 87.5 vs. Cin., 11/13/77 (21 of 24) Highest Completion Percentage, Opponent, Game (10 att.) 85.2 @ LA Raiders, 9/5/93 (23 of 27) 84.4 @ St.L., 12/10/13 (27 of 32) **Highest Completion Percentage, Both** Teams. Game 77.6 @ Chi., 9/18/94 (52 of 67) Lowest Completion Percentage, Game (10 att.) 18.2 @ G.B., 10/15/67 (2 of 11) Lowest Completion Percentage, Opponent, Game 15.3 vs. Chi., 12/3/72 (2 of 13) Lowest Completion Percentage, Both Teams. Game 29.8 @ Det., 12/17/67 (14 of 47) TOUCHDOWNS Most Touchdowns, Passing, Season 41 1998 Most Touchdowns, Passing, Opponent, Season 37 2013 Fewest Touchdowns, Passing, Season 9 1971 12 2007 Fewest Touchdowns, Passing, Opponent, Season 6 1970 11 1993* Most Touchdowns, Passing, Game 7 vs. Bal., 9/28/69 6 vs. G.B., 9/28/86 Most Touchdowns, Passing, Opponent, Game 5 8 times, last vs. N.O., 12/18/11 SACKS

TOTAL SACKS Most Sacks, Season 71 1989 S1 1992 Most Sacks, Opponent, Season 64 1984 61 1961 Fewest Sacks, Season 15 1961 25 2013* Fewest Sacks, Opponent, Season 19 1974 25 1998*

9 vs. Chi., 11/2/69 9 @ Atl., 12/20/70 9 @ Chi., 10/25/93 Most Sacks, Opponent, Game 11 @ Chi., 10/28/84 10 vs. Bal., 9/23/62 Most Sacks, Both Teams, Game 14 vs. Chi., 11/2/69 SACK VARDAGE Most Sack Yardage, Season 502 1989 Most Sack Yardage, Opponent, Season 538 1961 465 1984* Most Sack Yardage, Game 78 vs Chi 11/2/69 77 @ Atl 12/20/70 Most Sack Yardage, Opponent, Game 104 @ Chi., 12/17/61 SACK RATIO Highest Attempts/Sack Ratio. Season 24.4 1981 (709-29) 21.7 1994 (673-31) 21.1 1974 (400-19) Highest Attempts/Sack Ratio, Opponent, Season 22.8 1961 (365-16) 20.1 2002 (542-27) 20.0 2006 (599-30) Fewest Attempts/Sack Ratio, Season 6.2 1961 (377-61) 6.8 1964 (326-48) 7.1 1962 (348-49) Fewest Attempts/Sack Ratio, Opponent, Season 6.9 1989 (488-71) 7.0 1963 (404-58) 7.2 1968 (323-45) INTERCEPTIONS TOTAL INTERCEPTIONS Most Interceptions, Season 36 1988 Most Interceptions, Opponent, Season 34 1978 Fewest Interceptions, Season 8 2000, 2001, 2011 Fewest Interceptions, Opponent, Season 7 2009 Most Interceptions, Game 6 @ T.B., 10/23/88 6 @ Pit., 9/24/95 Most Interceptions, Opponent, Game 5 Many Times, last @ Cin., 9/18/05 YARDS Most Yards, Season 693 2003 589 1988 Most Yards, Opponent, Season 445 1962 427 2010*

Most Sacks, Game

9 vs. Det., 10/6/68

43 2009 Fewest Vards, Opponent, Season 37 19826 72 2012 Most Vards, Game 169 @ NVG, 11/25/07 Most Vards, Opponent, Game 176 @ N.O., 9/3/78 TOUCHOWNS Most Touchdowns By Interceptions, Season 6 1992, 2007 Most Touchdowns By Interceptions, Opponent, Season

PUNTING

4 1967, 2006

Fewest Yards, Season

TOTAL PUNTS Most Punts, Season 94 2006 Most Punts, Opponent, Season 100 1969 Most Punts, Game 12 @ G.B., 11/21/82

Season 29 1961

Season

6 1982&

7 1996

2 1971

PLAYOFF RECORDS

IISTORY

EXTRA POINTS

Most Punts, Opponent, Game 12 @ N.O., 11/16/75 Fewest Punts, Both Teams, Game 1 @ T.B., 10/29/00 **Consecutive Punts, No Blocks** 563 1979-87 AVERAGE VARDAGE Highest Average Distance, Punting, Season 46 9 2008 Highest Average Distance, Punting, Opponent, Season 47 1 2011 Highest Average Distance, Punting, Game (4 punts) 57.5 @ Det 9/16/07 Highest Average Distance, Punting, Opponent, Game (4 punts) 54.9 vs. S.D., 11/4/07

PUNT RETURNS

TOTAL RETURNS Most Punt Returns, Season 59 1988 Most Punt Returns, Opponent, Season 52 1978 Most Punt Returns, Game 9 @ LA Rams, 12/2/79 Most Punt Returns, Opponent, Game 9 @ G.B., 12/21/06 YARDS GAINED Most Yards, Punt Returns, Season 553 1988 Most Yards, Punt Returns, Opponent, Season 624 2008 Most Yards, Punt Returns, Game 119 @ NYG, 10/21/13 Most Yards, Punt Returns, Opponent, Game 176 @ N.O., 10/6/08 TOUCHDOWNS Most Touchdowns, Punt Returns, Season 1 14 times, last in 2013 Most Touchdowns, Punt Returns, Opponent, Season 4 2008

KICKOFF RETURNS

TOTAL RETURNS Most Kickoff Returns, Season 86 1984, 2002 Most Kickoff Returns, Opponent, Season 91 2009 Most Kickoff Returns, Game 9 @ Phi., 11/11/01 9 @ Sea., 9/29/02

Most Kickoff Returns, Opponent, Game 10 @ Bal., 12/13/98 VARDS GAINED Most Yards, Kickoff Returns, Season 1.775 1984, 2002 Most Yards, Kickoff Returns, Opponent, Season 2 060 2009 Most Yards, Kickoff Returns, Game 247 vs. G.B., 10/27/13 Most Yards, Kickoff Returns, Opponent, Game 367 @ Bal., 12/13/98 TOUCHDOWNS Most Touchdowns, Kickoff Returns, Season 2 1999, 2009, 2013 Most Touchdowns, Kickoff Returns, Opponent, Season 4 1998

FUMBLES

TOTAL FUMBLES Most Fumbles, Season 44 1963 Most Fumbles, Opponent, Season 50 1963 ewest Fumbles, Season 10 1998 11 2014 Fewest Fumbles, Opponent, Season 16 2002 Most Fumbles, Game 8 @ S.F., 10/24/65 Most Fumbles, Opponent, Game 10 vs Det., 11/12/67 FUMBLES LOST Most Fumbles Lost, Season 25 1965 Most Fumbles Lost, Opponent, Season 31 1963 Fewest Fumbles Lost, Season 2 2014 3 1980 Fewest Fumbles Lost, Opponent, Season 6 2014 7 2002, 2003 Most Fumbles Lost, Game 5 @ Atl., 12/21/69 5 @ Det., 12/9/62 Most Fumbles Lost, Opponent, Game 6 vs. Det., 11/24/63 6 vs. S.F., 10/15/61 Most Consecutive Games without Losing Fumble

10 1998-99

PENALTIES TOTAL PENALTIES Most Penalties, Season 137 2002 Most Penalties, Opponent, Season 137 2005 Fewest Penalties, Season 36 1961 70 2013* Fewest Penalties, Opponent, Season 47 1972 81 1994 Most Penalties. Game 16 @ Det., 12/19/82 Most Penalties, Opponent, Game 17 @ Cin., 9/18/05 **Fewest Penalties.** Game 0 6 times, last vs. Chi., 12/3/72 Fewest Penalties, Opponent, Game 0 @ G.B., 11/27/7 0 @ Chi., 10/23/72 YARDS PENALIZED Most Yards Penalized, Season 1,139 2002 Most Yards Penalized, Opponent, Season 1 167 1998 Fewest Yards Penalized, Season 375 1961 565 1990* Fewest Yards Penalized, Opponent, Season 399 19826 614 1994* Most Yards Penalized, Game 173 @ L.A. Rams, 9/22/67 Most Yards Penalized, Opponent, Game 169 @ Det., 10/25/98 Fewest Yards Penalized, Game 0 6 times, last vs. Chi., 12/3/72 Fewest Yards Penalized, Opponent, Game 0 3 times, last @ NYJ, 11/23/97

BLOCKED KICKS

Most. Season 13 1976, 1979 Most, Season, Opponent 6 1961, 1974 Most, Game 4 @ T.B., 11/25/79 (2 pat, 1-fg, 1 punt) Most, Game, Opponent 2 vs. Dal., 10/20/68 (2-fgs) 2 vs. Buf., 12/9/79 (1-fg, 1 punt) 2 @ Atl., 12/15/85 (2-fgs) 2 vs. Chi., 10/28/96 (1 punt, 1-fg)

HISTOR

Mick Tingelhoff is the 13th player in franchise history to be honored in the Pro Football Hall of Fame. Serving as a key cog on the Vikings

offensive line for nearly two decades, Tingelhoff earned All-Pro honors seven consecutive seasons (1964-1970) and was a Pro Bowl selection six consecutive years (1964-1969). In addition to his duties on offense, Tingelhoff served as the team's long snapper on special teams.

COACHES

STAFF

PLAYERS

ROOKIES

2014 SEASON

RECORDS

PLAYOFF RECORDS

KICKOFF

VIKINGS OPENING DAY RESULTS

DATE OPPONENT (ATTENDANCE)	RESULT	HEAD COACH	STARTING QB	FINAL RECORD
9/17/1961 vs. Chicago (32,236)				
9/16/1962 at Green Bay (38,669)				
9/15/1963 at San Francisco (30,781)				
9/13/1964 vs. Baltimore Colts (35,563)				
9/19/1965 at Baltimore Colts (56,562)				
9/11/1966 at San Francisco (29,312)				
1/17/1967 vs. San Francisco (39,638)				
9/14/1968 vs. Atlanta (45,563)				
1/21/1969 at NY Giants (62,900)				
/20/1970 vs. Kansas City (47,900)				
/20/1971 at Detroit (54,418)	W, 16-13	Bud Grant	Gary Cuozzo	
1/18/1972 vs. Washington (47,900)	L, 21-24	Bud Grant	Fran Tarkenton	
1/16/1973 vs. Oakland (46,619)				
1/15/1974 at Green Bay (56,312)				
/21/1975 vs. San Francisco (48,418)				
9/12/1976 at New Orleans (58,156)				
/18/1977 vs. Dallas (47,678)				
/3/1978 at New Orleans (54,187)				
/2/1979 vs. San Francisco (46,539)				
/7/1980 vs. Atlanta (44,733)				
/5/1981 at Tampa Bay (66,287)	L, 13-21	Bud Grant	Steve Dils	7-9
/12/1982 vs. Tampa Bay (58,440)				
/4/1983 at Cleveland (70,087)				
/2/1984 vs. San Diego (57,276)	L, 13-42	Les Steckel	Tommy Kramer	3-13
/8/1985 vs. San Francisco (57,375)				
/7/1986 vs. Detroit (54,851)				
/13/1987 vs. Detroit (57,061)				
/4/1988 at Buffalo (76,783)				
/10/1989 vs. Houston (54,015)				
/9/1990 at Kansas City (68,363)				
/1/1991 at Chicago (64,112)				
/6/1992 at Green Bay (58,617)				
/5/1993 at LA Raiders (44,120)				
1/4/1994 at Green Bay (59,487)				
/3/1995 at Chicago (63,036)				
I/1/1996 vs. Detroit (52,972)				
/31/1997 at Buffalo (79,139)				
/6/1998 vs. Tampa Bay (62,538)				
/12/1999 at Atlanta (69,555)				
/3/2000 vs. Chicago (64,104)				
/9/2001 vs. Carolina (64,108)				
/8/2002 at Chicago (63,226) *	L, 23-27	Mike Tice	Daunte Culpepper	
/7/2003 at Green Bay (70,505)				
/12/2004 vs. Dallas (64,105)				
/11/2005 vs. Tampa Bay (63,939)				
/11/2006 at Washington (90,608)				
/9/2007 vs. Atlanta (62,815)				
/8/2008 at Green Bay (71,004)				
/13/2009 at Cleveland (70,560)				
/9/2010 at New Orleans (70,051)	L, 9-14	Brad Childress	Brett Favre	
/11/2011 at San Diego (66,716)				
1/9/2012 vs. Jacksonville (56,607)				
1/8/2013 at Detroit (62,461)				
9/7/2014 at St. Louis (55,919)	W, 34-6	Mike Zimmer	Matt Cassel	7-9
*at Champaign, IL #qualified for playoffs				

at Champaign, IL #qualified for playoffs

VIKINGS OPENING DAY HIGHS

PASSING YARDS

395Tommy Kramer	vs. Atl, 9/7/80
361Steve Dils	at T.B., 9/5/81
297Tommy Kramer	vs. S.F., 9/2/79

PASSING TDs

5	Daunte Culpepper vs. Dal., 9/12/04
4	
4	Fran Tarkenton vs. Chi., 9/17/61

RUSHING YARDS

180	.Adrian	Peterson	at	Cle.,	9/13/09
169	.Robert	Smith	at	Buf.,	8/31/97
140	.Terry A	llen	at	K.C.,	9/9/90

RUSHING TDs

3...... Adrian Peterson...... at Cle., 9/13/09 3...... Daunte Culpepper..... vs. Chi., 9/3/00

LONGEST RUNS

78tRobert Smith...... at Buf., 8/31/97 78tAdrian Peterson..... at Det., 9/8/13 73......Dave Osborn vs. S.F., 9/17/67

RECEIVING YARDS

160 Ahmad Rashad	vs. Atl.,	9/7/80
152Gene Washington	at NYG,	9/21/69
152Ahmad Rashad	vs. S.F.,	9/2/79

RECEIVING TDs

4 Ahmad Rashadvs. S.F., 9/2/79 2...... Rickey Youngat N.O., 9/3/78 2...... Herschel Walker......at K.C., 9/9/90

PASS RECEPTIONS

PASS RELEPTIONS
12 Rickey Youngat N.O., 9/3/78
12 Ted Brownat T.B., 9/5/81
11 Ahmad Rashadvs. Atl., 9/7/80

LONGEST RECEPTIONS

73t	Anthony Carter vs. Det., 9/13/87
66	Randy Mossvs. Chi., 9/3/00
63t	Onterrio Smithvs., Dal., 9/12/04

COMBINED NET YARDS

200	Herschel Walker	at K	(.C.,	9/9/90
198	Adrian Peterson	at C	le., !	9/13/09
193	Terry Allen	at K	(.C.,	9/9/90

QB SACKS

3.0 Keith Millardvs. Hou., 9/10/89
2.0 Brian Robisonvs. Atl., 9/9/07
2.0 John Randleat Buf., 8/31/97
2.0 Everson Griffenat Stl., 9/7/14

9 TOTAL TACKLES

21 Ed McDaniel at G.B., 9/4/94
16 Jeff Siemonat N.O., 9/3/78
16 Husain Abdullah at S.D., 9/11/11

INTERCEPTIONS

2Larry Vargo	at Bal., 9/19/65
2Paul Krause	vs. Was., 9/18/72
2leff Siemon	vs. Was., 9/18/72

LONGEST INTERCEPTION RETURNS

88tDarren Sharper	vs.	Т.В.,	9/11/05
81tHarrison Smith	at.	Stl.,	9/7/14
77 Brian Williams	at	G.B.,	9/7/03

LONGEST KICKOFF RETURNS

103tPercy Harvin	at S.D., 9/11/11
71 Clinton Jones	at NYG, 9/21/69
51David Palmer	at Atl., 9/12/99

LONGEST PUNT RETURNS

36Darius Reynaud	at Cle., 9/13/09
29Leonard Willis	at N.O., 9/12/76
27Mewelde Moore	at Was., 9/11/06

LONGEST FIELD GOALS

55Blair Walshvs. Jax., 9/9/12
53Paul Edinger vs. T.B., 9/11/05
52Jan Stenerud vs. S.D., 9/2/84
52Blair Walsh at Det., 9/8/13
52Blair Walshat Stl., 9/7/14

LONGEST PUNTS

77 Mike Mercer at G.B., 9/16/62
65Randall Cunninghamat Buf., 8/31/97
62Chris Kluwe vs. T.B., 9/11/05

HISTORY

KICKOFF

RECORDS

VIKINGS IN FINAL NFL OFFENSIVE/DEFENSIVE RANKINGS (YARDS GAINED/ALLOWED)

		Offense			Defense	
ear	Total	Rush	Pass	Total	Rush	Pas
961		7				1
962						1
				9		1
						1
				7		
				6		
				6		
				*1		*
				*1		*
				5		
				*1		
				6		
178	17		2	14		1
379						1
980						
981	6	28	2		15	
				*1		
				*1		
						2
						2
002	2	*1				2
003	*1					2
)04						2
)05						2
06	23		18		*1	31
				б.		
J I Z	ZU	L		Ib	II	Z

* Led NFL



The Vikings led the NFL in rush defense for 3-straight years from 2006-08. Minnesota allowed just 985 yards rushing on 348 attempts in 2006, holding opponenets to an average of 2.83 yards per carry.

HISTORY

KICKOFF

EXECUTIVES

COACHES

STAFF

PLAYERS

ROOKIES

2014 SEASON

RECORDS

PLAYOFF RECORDS

VIKINGS ALL-TIME PLAYOFF LEADERS

PASSING (MINIMUM 100 ATTEMPTS)

Player G	Att.	Cmp.	Pct.	Yds.	TD	Lg	Int	Rtg
 Cunningham, R 5 (1997-99) 	151	79	52.3	1,036	9	66t	3	85.9
 Kapp, Joe4 (1967-69) 	101	61	60.3	835	3	28	3	84.4
 Culpepper, D4 (1999-05) 	134	73	54.5	980	8	68t	5	82.3
 Wilson, Wade6 (1981-91) 	185	99	53.5	1,322	7	63	6	75.6
 Tarkenton, Fran 11 (1961-66, 72-78) 	292	149	51.0	1,803	11	57	17	58.6

RUSHING

		Att.	Yds.	Avg.	Lg	TD
1.	Foreman, Chuck (1973-79)13	229	860	3.8	62	7
2.	Smith, Robert (1993-00)9	145	590	4.1	27	1
З.	Osborn, Dave (1965-75)13	109	380	3.5	22	5
4.	Peterson, Adrian (2007-14)4	93	367	3.9	40t	5
5.	Reed, Oscar (1968-74)9	56	229	4.1	46	0
6.	Nelson, Darrin (1982-89, '91-92)7	46	170	3.7	14	0
7.	Brown, Ted (1979-86)3	42	160	3.8	18t	3
8.	Kapp, Joe (1967-69)4	27	160	5.9	19	2
9.	Hoard, Leroy (1996-99)6	41	155	3.8	12	4
10.	Brown, Bill (1962-74)12	42	139	3.3	19	1

RECEIVING

Player	G	No.	Yds.	Avg.	Lg	TD
1. Carter, Cris (1990-01)	12	60	842	14.0		8
2. Foreman, Chuck (1973-79)	13	45	447	9.9	57	0
3. Carter, Anthony (1985-93)	8	37	644	17.4	63	1
4. Moss, Randy (1998-04)	8	35	723	20.7	68t	9
5. Voigt, Stu (1970-80)	14	30	362	12.1	28	3
Jordan, Steve (1982-94)	11	26	343	13.2	36	1
7. Henderson, John (1968-72)	6	23	309	13.4	46	0
8. Reed, Jake (1991-99, '01)	8	21	353	16.8	53	2
9t. Rashad, Ahmad (1976-82)	7	20	278	13.9	35	1
9t. Smith, Robert (1993-00)	9	20	153	7.7	32	1
PUNTING (MINIMUM 20 PU	NTS)					

Player G		Avg.	Lg	Bik
1. Kluwe, Chris (2005-12)4			61	0
Berger, Mitch (1996-01)9	41	40.1	63	0
3. Clabo, Neil (1975-77)4	41	38.6	52	0
4. Coleman, Greg (1978-87)4	20	38.3	46	1
5. Eischeid, Mike (1972-74)6	31	38.1	52	1

INTERCEPTIONS

		No.	Yds.	Avg.	Lg	TD	
1.	Bryant, Bobby (1967-80)14	6	80	13.3	63t	1	
2t.	Browner, Joey (1983-91)6	3	40	13.3	26	0	
2t.	Wright, Jeff (1971-77) 12	3	34	11.3	18	0	
2t.	Wright, Nate (1971-80) 12	3	26	8.7	26	0	
2t. '	Turner, John (1979-83, 85, 87)4	3	25	8.3	17	0	
2t.	Krause, Paul (1968-79) 19	3	14	4.7	14	0	
2t.	Griffith, Robert (1994-01)	3	46	15.3	31	0	
	Rutland, Reggie (1987-92)6	2	45	22.5	45t	1	
8t.	Hilgenberg, Wally (1968-79)	2	0	0.0	0	0	
8t.	Tate, Robert (1997-01)5	2	5	2.5	4	0	
		-	-		•	-	

PUNT RETURNS (MINIMUM 10 RETURNS)

Player G	No.	Yds.	Avg.	Lg	TD
1. Carter, Anthony (1985-93)	17	259	15.2	84t	1

KICKOFF RETURNS (MINIMUM 10 RETURNS)

		Yards	Avg.L	.ong	TD
1. Palmer, David (1994-00)6	22	517	23.5	51	0
2. West, Charlie (1968-73) 8	18	387	21.5	51	0
3. Nelson, Darrin (1982-89, 91-92)	11	233	21.2	34	0

SCORING

Player G	TD	PAT	FG	2pt Tot	
1. Cox, Fred (1963-77) 19		38	11	71	
Moss, Randy (1998-04)	9			54	
3. Carter, Cris (1990-01) 12	8			1 50	
4. Anderson, Gary (1998-02)6		17	9	44	
5. Nelson, Chuck (1986-88)5		13	10	43	
6. Foreman, Chuck (1973-79)	6			36	
7t. White, Sammy (1976-86)9	5			30	
7t. Gilliam, John (1972-75)7	5			30	
7t. Osborn, Dave (1965-75)14	5			30	
7t. Hoard, Leroy (1996-99)7	5			30	
7t. Peterson, Adrian (2007-14)4	5			30	

FIELD GOALS (MINIMUM 10 MADE)

Player G	Att.	Made	Pct.	Lg
1. Nelson, Chuck (1986-88)5	11	10	.909	47
2. Cox, Fred (1963-77) 19	18	11	.611	44

BOLD indicates active in 2014

BIG DAYS/PLAYOFFS 100 YARDS RUSHING

- 140 Robert Smith vs. Dal., 1/9/00 124 Robert Smith vs. Ari., 1/10/99
- Adrian Peterson @ N.O., 1/24/10 122
- 118 Chuck Foreman vs. LA Rams, 12/26/76
- Chuck Foreman vs. Stl., 12/21/74 114
- 108 Dave Osborn vs. Cle., 1/4/70
- Chuck Foreman vs. Was., 12/18/76 105
- Brent McClanahan vs. Was., 12/18/76 101
- 101 Chuck Foreman @ LA Rams, 12/26/77

250 YARDS PASSING

- 474 Jeff George @ Stl., 1/16/00
- 331 Randall Cunningham @ S.F., 1/3/98
- Daunte Culpepper @ Phi., 1/16/05 316
- 310 Brett Favre @ N.O., 1/24/10
- 302 Daunte Culpepper vs. N.O., 1/6/01
- 298 Wade Wilson @ S.F., 1/9/88
- 292 Warren Moon vs. Chi.,1/1/95
- 287 loe Kapp @ Balt., 12/22/68
- Daunte Culpepper @ G.B., 1/9/05 284 Randall Cunningham vs Atl 1/17/99
- 266
- 255 Wade Wilson @ S.F., 1/1/89
- 253 Tommy Kramer vs. Atl., 1/9/83
- 253 Wade Wilson vs. LA Rams, 12/26/88 Tommy Kramer @ Was., 1/15/83 252

100 YARDS RECEIVING 227 Anthony Carter @ S.F., 1/9/88

- 188 Randy Moss @ Stl., 1/16/00
- 159 Amn Lee vs. Chi., 1/1/95
- 149 Steve lordan @ S.F., 1/6/90
- 141 Sidney Rice vs. Dal., 1/17/10
- 127 Randy Moss vs. Dal., 1/9/00
- 121 Randy Moss vs. N.O., 1/6/01
- 120 Gene Washington vs. Cle., 1/4/70
- Cris Carter, vs. N.O., 1/6/01 120
- 119 Marcus Robinson @ Phi., 1/19/05
- 114 Jake Reed @ S.F., 1/3/98
- 111 John Henderson vs. K.C., 1/11/70
- 111 Cris Carter @ Stl., 1/16/00
- Anthony Carter vs. LA Rams, 12/26/88 102
- 102 Bernard Berrian @ N.O., 1/24/10

ISTORY

DACHES

RECORDS

INDIVIDUAL PLAYOFF RECORDS

COACHES

- **Playoff Seasons**
 - 12 Bud Grant, 1968-71, 73-78, 80. 82
 - 8 Dennis Green, 1992-94,96-00 3 Jerry Burns, 1987-89

2 Brad Childress, 2008-09 Consecutive Playoff Seasons

- 6 Bud Grant, 1973-78
- 5 Dennis Green, 1996-00
- 4 Bud Grant, 1968-71 3 Dennis Green, 1992-94
- 3 Jerry Burns, 1987-89
- 2 Brad Childress, 2008-09

SERVICE

Most Seasons

- 11 Ron Yary, 1968-71, 1973-78, 80
- 10 Carl Eller, 1968-71, 1973-78
- 10 Wally Hilgenberg, 1968-71, 1973-78
- 10 Paul Krause, 1968-71, 1973-78
- 10 Jim Marshall, 1968-71, 1973-78 10 Mick Tingelhoff, 1968-71, 1973-78

Most Games Played

- 20 Ron Yary, 1968-81 19 Carl Eller, 1964-78
- 19 Wally Hilgenberg, 1968-79
- 19 Paul Krause, 1968-79
- 19 Jim Marshall, 1968-79

19 Mick Tingelhoff, 1968-78

- Most Consecutive Games Played
 - 20 Ron Yary, 1968-80
 - 19 Wally Hilgenberg, 1968-78
 - 19 Jim Marshall, 1968-78 19 Mick Tingelhoff, 1968-78
 - 18 Carl Eller, 1968-78
 - 18 Paul Krause, 1968-78

Most Games Started

- 19 Jim Marshall, 1968-79
- 19 Mick Tingelhoff, 1968-78
- 19 Carl Eller, 1968-78
- 19 Paul Krause, 1968-79

Most Consecutive Games Started

- 19 Carl Eller, 1968-78 19 Jim Marshall, 1968-79 19 Mick Tingelhoff, 1968-78
- 19 Paul Krause, 1968-79

SCORING

Total Points

- 18 Adrian Peterson @ N.O., 1/24/10 18 Sidney Rice vs. Dal., 1/17/10 18 Leroy Hoard vs. Ari., 1/10/99 18 Chuck Nelson @ S.F., 1/9/88
- Touchdowns 3 Adrian Peterson @ N.O., 1/24/10 3 Sidney Rice vs. Dal., 1/17/10
 - 3 Leroy Hoard vs. Ari., 1/10/99

Field Goals Made

- 5 Chuck Nelson @ S.F., 1/9/88 3 Rick Danmeier vs. Atl., 1/9/83 3 Chuck Nelson @ N.O., 1/3/88
- 3 Eddie Murray @ NYG, 12/27/97 Longest Field Goal

52 Fuad Reveiz @ NYG, 1/9/94

- Field Goals Attempted 5 Chuck Nelson @ S.F., 1/9/88 (5 FG)
- Extra Points Attempted-Made
 - 5-5 Fred Cox vs. Wash., 12/18/76
 - 5-5 Chuck Nelson @ N.O., 1/3/88
 - 5-5 Gary Anderson vs. Ari., 1/10/99

RUSHING

Yards

- 140 Robert Smith vs. Dal., 1/9/00 124 Robert Smith vs. Ari., 1/10/99 122 Adrian Peterson @ N.O., 1/24/10
- **Rushing Attempts**
- 31 Chuck Foreman @ LA Rams, 12/26/77
- Touchdowns Rushing 3 Adrian Peterson @ N.O., 1/24/10
 - 2 Dave Osborn vs. LA Rams, 12/27/69
 - 2 Chuck Foreman vs. Was., 12/18/76
 - 2 Alfred Anderson vs. LA Rams, 12/26/88
 - 2 Leroy Hoard vs. Ari., 1/10/99
 - 2 Adrian Peterson vs. Phi., 1/4/09

Rushing Average (Min. 10 Attempts)

- 7.9 Chuck Foreman vs. LA Rams, 12/26/76 (15-118)
- 6.5 Robert Smith vs. Ari., 1/10/99 (19-124) 6.0 Dave Osborn vs. Cle., 1/4/70 (18-108) Longest Run

PUNTING

Punt Returns

Fair Catches

Kickoff Returns

10 Bucky Scribner @ Was., 1/17/88

6 Anthony Carter @ N.O., 1/3/88

84 Anthony Carter @ N.O., 1/3/88 (td)

23.8 Anthony Carter @ N.O., 1/3/88, (6-143)

5 Bobby Bryant vs. S.F., 12/27/70

5 Marcus Sherels @ G.B., 1/5/13

7 Robert Tate @ Stl., 1/16/00

151 Robert Tate @ Stl., 1/16/00

61 Clinton Jones vs. Dal., 12/25/71

26.5 David Palmer @ NYG, 12/27/97, (4-106)

2 Bobby Bryant @ Dal., 12/30/73

2 John Turner vs. Atl., 1/9/83

Interception Return Yardage

Longest Interception Return (All TDs)

Longest Fumble Return (All TDs)

Career Total (solos and assists)

Season Total (solos and assists)

17 Jeff Siemon vs. Oak., 1/9/77

16 Jeff Siemon @ Phi., 1/3/81

16 Wally Hilgenberg vs. Dal., 12/28/75

129 Jeff Siemon

112 Alan Page

123 Wally Hilgenberg

34 Jeff Siemon, 1974

32 Joey Browner, 1987

28 Roy Winston, 1969

28 Jeff Siemon, 1976 Game Total (solos and assists)

10.5 Carl Eller (1964-78)

8.5 Alan Page (1967-78) 7.5 Jim Marshall (1961-79)

4.0 Ray Edwards, 2009

3.0 Bob Lurtsema, 1974

3.0 Chris Doleman, 1987

3.0 Carl Eller vs. Dal., 12/28/75 3.0 Ray Edwards vs. Dal., 1/17/10

2.0 Jim Marshall @ Dal., 1/1/78 2.0 Chris Doleman @ S.F., 1/9/88

2.0 Jason Fisk vs. Atl., 1/17/99 2.0 Jared Allen vs. Phi., 1/4/09

2.0 Carl Eller vs. LA Rams, 12/27/69

2.0 Alan Page vs. Dal., 12/25/71 2.0 Carl Eller vs. LA Rams, 12/26/76

3.0 Carl Eller, 1975

2 Bobby Bryant vs. LA Rams, 12/26/76

2 Joey Browner vs. LA Rams, 12/26/88

2 Robert Griffith vs. Ari., 1/10/99

63 Bobby Bryant @ Dal., 12/30/73

63 Bobby Bryant @ Dal., 12/30/73

45 Reggie Rutland, @ S.F., 1/9/88

22 Paul Krause vs. S.F., 12/27/70

20 Nate Wright vs. Stl., 12/21/74

58 Robert Smith vs. Chi., 1/1/95

Kickoff Return Average (3 returns)

26 Anthony Carter @ Was., 1/17/88

Punt Return Yardage 143 Anthony Carter @ N.O., 1/3/88

Punt Return Average (3 returns)

KICKOFF RETURNS

Kickoff Return Yardage

Longest Kickoff Return

INTERCEPTIONS

Interceptions

FUMBLES

TACKLES

SACKS

Career

Season

Game

Punt Average (Min. 4 punts) 50.8 Mitch Berger vs. Atl., 1/17/99 (4-203)

PUNT RETURNS

Longest Punt Return

Punts

KICKOFF

EXECUTIVES

COACHES

STAFF

PLAYERS

ROOKIES

2014 SEASON

RECORDS

PLAYOFF RECORDS

HISTOR

EXTRA POINTS

- 62 Chuck Foreman vs. LA Rams, 12/26/76 46 Oscar Reed vs. Was., 12/22/73 41 Brent McClanahan vs. Was., 12/18/76 40 Adrian Peterson vs. Phi., 1/4/09 (td)
- 30 Chuck Foreman vs. Was., 12/18/76 (td) 30 Daunte Culpepper vs. N.O., 1/6/01

PASSING

- **Passing Yards** 424 Jeff George @ Stl., 1/16/00 331 Randall Cunningham @ S.F., 1/3/98 316 Daunte Culpepper @ Phi., 1/16/05 310 Brett Favre @ N.O., 1/24/10 302 Daunte Culpepper vs. N.O., 1/6/01 Pass Attempts 52 Warren Moon vs. Chi., 1/1/95 48 Randall Cunningham vs. Atl., 1/17/99 Pass Completions 29 Warren Moon vs. Chi., 1/1/95 29 Randall Cunningham vs. Atl., 1/17/99 29 |eff George @ Stl., 1/16/00 Touchdown Passes 4 Jeff George @ Stl., 1/16/00 4 Daunte Culpepper @ G.B., 1/9/05 4 Brett Favre vs. Dal., 1/17/10 3 Fran Tarkenton vs. Was., 12/18/76
 - 3 Randall Cunningham @ S.F., 1/3/98
 - 3 Randall Cunningham vs. Ari., 1/10/99
 - 3 Jeff George vs. Dal., 1/9/00 3 Daunte Culpepper vs. N.O., 1/6/01
- Passes Had Intercepted
- 5 Tommy Kramer @ Phi., 1/3/81

Completion Percentage

- (Min. 15 attempts) 72.2 Rich Gannon @ S.F., 1/6/90 (13-18)
 - 65.5 Daunte Culpepper @ G.B., 1/9/05 (19-29)
 - 64.3 Fran Tarkenton vs. Mia., 1/13/74 (18-28)

Longest Completion

- 75 Joe Kapp to Gene Washington vs. Cle., 1/4/70, (td)
- 68 Daunte Culpepper to Randy Moss vs. N.O., 1/6/01 (td)
- 68 Daunte Culpepper to Moe Williams, @ G.B., 1/9/05 (td)
- 66 Randall Cunningham to Cris Carter @ S.F., 1/3/98
- Most Times Sacked 8 Wade Wilson @ Was., 1/17/88
- PASS RECEIVING

Receptions

Vards

Vards

- 11 Amp Lee vs. Chi., 1/1/95 10 Anthony Carter @ S.F., 1/9/88
- **Receiving Yards** 227 Anthony Carter @ S.F., 1/9/88
- 188 Randy Moss @ Stl., 1/16/00
- Touchdowns Receiving
 - 3 Sidney Rice vs. Dal., 1/17/10
 - 2 John Gilliam vs. Was., 12/22/73 2 John Gilliam vs. Stl., 12/21/74
 - 2 Sammy White vs. Was., 12/18/76 2 Cris Carter @ S.F., 1/3/98 2 Randy Moss @ Stl., 1/16/00
 - 2 Randy Moss vs. N.O., 1/6/01 2 Randy Moss @ G.B., 1/9/05

RUSHING-RECEIVING

257 Anthony Carter @ S.F. 1/9/88, (ru-30, re-227) 199 Chuck Foreman @ LA Rams,

198 Robert Smith vs. Dal.,

COMBINED YARDAGE

12/26/77, (ru-118, re-81)

1/9/00, (ru-140, re-58)

278 Anthony Carter @ S.F., 1/9/88

(ru-30, re-227, rt-21)

VIKINGS TEAM GUIDE | 231

TEAM PLAYOFF RECORDS

SCORING

Most Points 44 @ N.O., 1/3/88, 44-10 W Fewest Points 0 @ NYG, 1/14/01, 0-41 L **Opponent/Most Points** 49 @ Stl., 1/16/00, 37-49 L **Opponent/Fewest Points** 3 Dal., 1/27/10, 34-3 W Most Decisive Win 34 @ N.O., 1/3/88, 44-10 Most Decisive Loss 41 @ NYG, 1/14/01, 0-41 Most Points Combined 86 @ Stl., 1/16/00, 37-49 L 62 vs. Ari., 1/10/99, 41-21 W Most Points Overcome To Win Game 16 @ NYG. 12/27/97. 23-22 W 10 vs. LA Rams, 12/27/69, 23-20 W 8 vs. Atl., 1/9/83, 30-24 W

FIRST DOWNS

Most First Downs 31 @ N.O., 1/24/10 28 @ N.O., 1/3/88 Fewest First Downs 9 vs. Pit., 1/12/75 9 @ NYG, 1/14/01 **Opponent/Most First Downs** 31 @ S.F., 1/3/98 31 @ NYG, 1/14/01 **Opponent/Fewest First Downs** 9 @ Dal., 12/30/73 9 @ N.O., 1/3/88 9 @ NYG, 1/14/01 MOST FIRST DOWNS BY: Rushing 14 @ Dal., 12/30/73 14 @ N.O., 1/3/88 Passing 20 @ Stl., 1/16/00 19 vs. Atl., 1/17/99 Penalty 4 @ N.O., 1/24/10 4 vs. Atl., 1/9/83 FEWEST FIRST DOWNS BY: Rushing 2 vs. K.C., 1/11/70 2 vs. Oak., 1/9/77 2 @ LA Rams, 12/31/78 2 @ S.F., 1/3/98 2 @ NYG, 1/14/01 Passing 4 vs. Pit., 1/12/75 4 @ LA Rams, 12/26/77 4 vs. Was., 1/2/93 MOST OPP. FIRST DOWNS BY: Rushing 16 @ Dal., 12/28/96 Passing 19 @ NYG, 1/14/01 Penalty 5 @ S.F., 1/3/98 5 vs. Ari., 1/10/99 FEWEST OPP. FIRST DOWNS BY: Rushing 0 @ N.O., 1/3/88 Passing 4 vs. Mia., 1/13/74 4 @ Was., 1/17/88

TOTAL YARDS

Most Net Yards Gained 476 @ Stl., 1/16/00 475 @ N.O., 1/24/10 429 vs. N.O., 1/6/01 Fewest Net Yards Gained 114 @ NYG, 1/14/01 123 vs. Pit., 1/12/75 **Opponent/Most Net Yards Gained** 518 @ NYG, 1/14/01 **Opponent/Fewest Net Yards Gained** 149 @ N.O., 1/3/88

RUSHING

Most Yards Rushing 222 vs. Cle., 1/4/70 210 @ N.O., 1/3/88 **Fewest Yards Rushing** 21 vs. Pit., 1/12/75 **Opponent/Most Yards Rushing** 255 @ Dal., 12/28/96 **Opponent/Fewest Yards Rushing** 31 @ Stl., 1/16/00 50 @ Bal., 12/22/68

PASSING

Most Net Yards Passing 389 @ Stl., 1/16/00 340 vs. Chi., 1/1/95 Fewest Net Yards Passing 45 @ LA Rams, 12/26/77 **Opponent/Most Net Yards Passing** 380 @ NYG, 1/14/01 **Opponent/Fewest Net Yards Passing** 63 @ Dal., 12/30/73 63 vs. Mia., 1/13/74 Most Pass Attempts 61 vs. Chi., 1/1/95 50 @ Stl., 1/16/00 Fewest Pass Attempts 10 @ LA Rams, 12/26/77 13 vs. Cle., 1/4/70 **Opponent/Most Pass Attempts** 48 vs. N.O., 1/6/01 45 vs. LA Rams, 12/26/88 **Opponent/Fewest Pass Attempts** 7 vs. Mia., 1/13/74 Most Pass Completions 33 vs. Chi., 1/1/95 29 vs. Atl., 1/17/99 29 @ Stl., 1/16/00 **Fewest Pass Completions** 5 @ LA Rams, 12/26/77 6 vs. Was., 1/2/93 **Opponent/Most Completions** 30 vs. N.O., 1/6/01 29 @ NYG, 1/14/01 **Opponent/Fewest Completions** 6 vs. Mia., 1/13/74 Most QB Sacks 6 vs. Dal., 1/17/10 **Opponent/Most QB Sacks** 8 @ Was., 1/17/88

INTERCEPTIONS

Most Passes Intercepted 4 @ Dal., 12/30/73 4 @ N.O., 1/3/88 4 @ G.B., 1/9/05 **Opponent/Most Passes Intercepted** 5 @ Phi., 1/3/81



Leroy Hoard tied a Vikings record with 18 points in a playoff game against Arizona on Jan. 10, 1999.

VIKINGS TEAM GUIDE | 232

PENALTIES

Most Penalties 11 vs. Chi., 1/1/95 **Fewest Penalties** 1 vs. S.F., 12/27/70 **Opponent/Most Penalties** 13 vs. Ari., 1/10/99 **Opponent/Fewest Penalties** 0 vs. Was., 12/22/73 Most Yards Penalized 108 @ Phi., 1/16/05 **Fewest Yards Penalized** 5 vs. S.F., 12/27/70 **Opponents/Most Yards Penalized** 107 vs. Pit., 1/12/75

PUNTING

Most Punts 10 @ Was., 1/17/88 **Fewest Punts** 1 vs. Ari., 1/10/99 **Opponent/Most Punts** 8 vs. S.F., 12/27/70 8 @ Dal., 1/1/78 8 @ Was., 1/17/88 8 @ G.B., 1/5/13 **Opponent/Fewest Punts** 1 @ Dal., 12/28/96 1 @ NYG, 1/14/01 Highest Average (4 Punts) 50.8 vs. Atl., 1/17/99 **Opponent/Highest Average (4 Punts)** 51.3 @ N.O., 1/24/10

PUNT RETURNS

Most Punt Returns 6 @ N.O., 1/3/88 Most Punt Return Yards 143 @ N.O., 1/3/88 **Opponent/Most Punt Returns** 7 vs. LA Rams, 12/26/76 **Opponent/Most Punt Return Yards** 109 vs. Phi. 1/4/09

KICKOFF RETURNS

Most Kickoff Returns 8 @ Dal., 12/28/96 8 @ Stl., 1/16/00 8 @ NYG, 1/14/01 Most Kickoff Return Yards 174 @ Stl., 1/16/00 **Opponent/Most Kickoff Returns** 8 @ Was., 1/9/88 **Opponent/Most Kickoff Return Yards** 183 @ N.O., 1/24/10

FUMBLES

Most Fumbles 6 @ N.O., 1/24/10 Most Fumbles Lost 4 @ Dal., 12/28/96 **Opponent/Most Fumbles** 5 vs. S.F., 12/27/70 **Opponent/Most Fumbles Lost** 3 vs. S.F., 12/27/70 3 vs. LA Rams, 12/29/74

EXECUTIVES

COACHES

STAFF

LAVERS

ROOKIES

SEASON

014

RECORDS

PLAYOFF RECORDS

HISTORY

PLAYOFF RESULT	5
1968 (8-6 regular season, NFL Central	Champions)
Western Conference Championship	
at Baltimore (60,238)12	/22/6814-24 L
1969 (12-2 regular season, NFL Central Western Conference Championship	Champions)
vs. L.A. Rams (47,900)12	2/27/69 23-20 W
NFL Championship vs. Cleveland (47.900)	1/4/70 27-7 W
Super Bowl IV (New Orleans, LA)	
vs. Kansas City (80,562)	1/11/70 7-23 L
1970 (12-2 regular season, NFC Central NFC Divisional Playoffs	Champions)
vs. San Francisco (46,050)	2/27/70
1971 (11-3 regular season, NFC Central	Champions)
NFC Divisional Playoffs vs. Dallas (49,100)12	1, 25 <i>(2</i> 1 12 20)
vs. Dallas (49,100)	2/25//112-20 L
1973 (12-2 regular season, NFC Central	Champions)
NFC Divisional Playoffs	
vs. Washington (46,409)12	2/22/7327-20 W
NFC Championship Game at Dallas (60,272)12	27_10 W
Super Bowl VIII (Houston, TX)	/ 50/ / 5 2/-10 W
vs. Miami (68,142)	1/13/747-24 L
1974 (10-4 regular season, NFC Central NFC Divisional Playoffs	l Champions)
vs. St. Louis (44,626)12	2/21/74 30-14 W
NFC Championship Game	./21//4
vs. L.A. Rams (47,404)12	/29/74 14-10 W
Super Bowl IX (New Orleans, LA)	
vs. Pittsburgh (80,997)	1/12/756-16 L
1975 (12-2 regular season, NFC Central	Champions)
NFC Divisional Playoffs	
vs. Dallas (46,425)12	/28/75 14-17 L
4075 (44.2.4	- I Channel and
1976 (11-2-1 regular season, NFC Centra NFC Divisional Playoffs	al Champions)
INFC DIVISIONAL PIAYONS	

NIC DIVISIONAL Flayons		
vs. Washington (47,221)	12/18/76	35-20 W
NFC Championship Game		
vs. L.A. Rams (47,191)	12/26/76	24-13 W
Super Bowl XI(Pasadena, CA)		
vs. Oakland (103.438)		14-32 L

1977	(9-5	regular	season,	NFC	Central	Champions)
NICC	D1.1.	Laura L DI				

NFC Divisional Playoffs		
at L.A. Rams (62,538) 12	/26/77	14-7 W
NFC Championship Game		
at Dallas (61,968)	1/1/78	6-23 L

1978 (8-7-1 regular season, NFC Central Champions)

NFC Divisional Playoff	5
at L.A. Rams (69,631)	12/31/78 10-34 L

1980 (9-7 regular season, NFC Central Champions)

NFC Divisional Playoffs	
at Philadelphia (68,434)	

1982 (5-4 regular season, strike-shortened season)

NFC First-Round Playoffs		
vs. Atlanta (60,560)	1/9/83	30-24 W
NFC Second-Round Playoffs		
at Washington (54, 593)	1/15/83	7-21 L

1987 (8-7 regular season, NFC Central runner-up)

NFC First-Round Playoffs	
at New Orleans (68,127) 1/3/88	W
NFC Divisional Playoffs	
at San Francisco (62,547) 1/9/88	W
NFC Championship Game	
at Washington (55,212) 1/17/88 10-17	'L

1988 (11-5 regular season, NFC Central runner-up) NFC First-Round Playoffs

NFL First-Round Playoffs	
vs. L.A. Rams (57,666)	 28-17 W
NFC Divisional Playoffs	
at San Francisco (61,848)	 9-34 L

	1989 (10-6 regular season, NFC Central Champions) NFC Divisional Playoffs at San Francisco (64,585)1/6/9013-41 L
,	1992 (11-5 regular season, NFC Central Champions) NFC First-Round Playoffs vs. Washington (57,353)7-24 L
	1993 (9-7 regular season, NFC Central runner-up) NFC First-Round Playoffs at N.Y. Giants (75,089)1/9/9410-17 L
	1994 (10-6 regular season, NFC Central Champions) NFC First-Round Playoffs vs. Chicago (60,347)
	1996 (9-7 regular season, NFC Central runner-up) NFC First-Round Playoffs at Dallas (64,682)12/28/9615-40 L
,	1997 (9-7 regular season, NFC Central 4th place) NFC First-Round Playoffs at N.Y. Giants (77,710)
,	ALV.Y. Grants (77,710)
	1998 (15-1 regular season, NFC Central Champions)
	NFC Divisional Playoffs vs. Arizona (63, 760)41-21 W NFC Championship
'	vs. Atlanta (64,060) 1/17/99 27-30 L (OT)
'	1999 (10-6 regular season, NFC Central runner-up) NFC First-Round Playoffs
	vs. Dallas (64,056)
	2000 (11-5 regular season, NFC Central Champions)
	NFC Divisional Playoffs vs. New Orleans (63,881)
'	NFC Championship at NY Giants (79,310)0-41 L
'	2004 (8-8 regular season, NFC North runner-up) NFC First-Round Playoffs
	at Green Bay (71,075)
'	2008 (10-6 regular season, NFC North Champions) NFC First-Round Playoffs
	vs. Philadelphia (61,746)1/4/0914-26 L
	2009 (12-4 regular season, NFC North Champions) NFC Divisional Playoffs vs. Dallas (63,547)
	NFC Championship at New Orleans (71,276)1/24/10
	2012 (10-6 regular season, NFC North runner-up) NFC First-Round Playoffs
,	at Green Bay (71,548) 10-24 L

ALL-TIME PLAYOFF GAMES BY FRANCHISE			
Team	Total Games	W-L	
Dallas Cowboys			
Pittsburgh Steelers	55		
Green Bay Packers			
San Francisco 49ers			
New York Giants			
MINNESOTA VIKINGS			
New England Patriots			
Indianapolis Colts		22-23	
Oakland Raiders		25-18	
St. Louis Rams		19-24	

HISTORY

KICKOFF

EXECUTIVES

COACHES

STAFF

PLAYERS

ROOKIES

2014 SEASON

RECORDS

PLAYOFF RECORDS

٦

HISTORY

KICKOFF

EXTRA POINTS

VIKINGS LORE

FRANCHISE FOUNDED – Minnesota was granted an NFL franchise at the league owners' meetings in Marin oi na. 28, 1960. The team began play in 1961. The founding group consisted of Max Winter, E. William Boyer, H.-P. Skoglund, Ole Haugsrud and Bernard H. Ridder, Jr.

ROSE NAMED GENERAL MANAGER – In August 1960, former Los Angeles Rams Public Relations Director Bert Rose was named the team's first General Manager.

TEAM NICKNAMED – In one of his first moves with the team, Bert Rose recommended the nickname "Vikings" to the Board of Directors. The name was selected because it represented both an aggressive person with the will to win and the Nordic tradition in the northern Midwest.

FIRST COLLEGE DRAFT – On Dec. 27, 1960, RB Tommy Mason of Tulane was taken with the ist overall choice and the first-ever draft pick utilized by the Vikings. Also selected that year were QB Fran Tarkenton (3rd round) and DB Ed Sharockman (5th round).

FIRST HEAD COACH – Norm Van Brocklin was selected as the first head coach in franchise history on Jan. 18, 1961. He retired as a player in 1960 after 12 seasons in the NFL as a Hall of Fame OB who led Philadelphila to the NFL title in his final season on the field in 1960. Known as "The Dutchman" his tenacious style was infamous as a player and coach.

EXPANSION DRAFT – Following the 1960 season, the Vikings were allowed to select 3 players from the roster of each team after each team was allowed to protect 30 of their 38 players. Dallas, a 1960 expansion team, was exempt from this process. Aromog the future Vikings stalwarts selected in the Jan. 26, 1961 Expansion Draft were 0L Grady Alderman (Detroit) and RB Hugh McElhenny (San Francisco).

ASSIGNED CONFERENCE – On April 12, 1961, the NFL assigned the Vikings to the Western Conference. Minnesota Joined Baltimore, Chicago, Detroit, Green Bay, Los Angeles and San Francisco in the conference.

TRAINING CAMP OPENS IN BEMIDJI – The fledgling Vikings opened their debut training camp on the campus of Bemidji State University on July 7, 1961.

FIRST GAME – In the first game in franchise history, the Vikings played the Dallas Cowboys in a preseason game in Sioux Falls, SD, on Aug. 5, 1961. The Cowboys defeated the Vikings, 38-13. FIRST HOME CAME – The Minnesota Vikings played the Los Angeles Rams in preseason action at Metropolitan Stadium in Bloomington, MN, on Sept. 10, 1961, the team's first game in the Twin Citles. The Rams defeated the Vikings, 21-17.

FIRST REGULAR-SEASON GAME - In a stunning upset, the Vikings defeated the Chicago Bears, 37-13, at Metropolitan Stadium in the Vikings first NFL regular-season game on Sept. 17, 1961. Kicker Mike Mercer scored the first points in team history with a 12-yard field goal. Bob Schnelker scored the team's first touchdown on a 14-yard pass from Fran Tarkenton. In his NFL debut Tarkenton came off the bench to complete 17-of-23 passes for 250 yards and 4 touchdowns. FIRST PRO BOWLERS - On Jan. 14, 1962, RB Hugh McElhenny and WR Jerry Reichow became the first Vikings to compete in the Pro Bowl They were part of the Western Conference All-Stars who beat the Eastern Conference squad, 31-30, at the Los Angeles Coliseum.

FIRST ALL-PRO – In 1963 RB Tommy Mason, who was the team's first ever draft choice, was the first Vikings player to earn All-Pro recognition. He was a consensus pick after rushing for 763 yards and 7 touchdowns on 166 carries (4.6 avg.).

FINKS HIRED — On Sept. 11, 1964, Jim Finks was named the team's second general manager, succeeding Betr Rose, who resigned in June, 1964. Finks previously had served as general manager for Calgary of the Canadian Football League for 7 years.

FIRST WINNING SEASON – Minnesota won its final 3 regular-season games in 1964 to achieve the first winning season in team history with an 8-5-1 record. The Vikings tied for 2 nd in the NFL Western Conference behind Baltimore. MET EXPANDED – A new grandstand was constructed on the east side of Metropolitan Stadium that increased capacity from 41,200 to 47,200. The new seats were formally dedicated on Aug. 20, 1965, when Minnesota played Philadelphia in a preseason game.

NFL RE-ALIGNED – On Dec. 2, 1966, Minnesota, Chicago, Detroit and Green Bay were chosen to make up the newly-formed Central Division of the Western Conference of the NFL.

VAN BROCKLIN RESIGNS – After compiling a 29-51-4 record while leading the Vikings in their first six years of existence, Head Coach Norm Van Brocklin resigned in Feb. 11, 1967. His best season was 1964, when he led the team to a tie for 2nd place in the NFL Western Conference with an 8-5-1 record.

TARKENTON TRADED – On March 7, 1967, QB Fran Tarkenton is traded to the NV Giants for a 1st and 2nd-round choice in 1967, a 1st-round choice in '68 and a 2nd-round choice in '69. With the picks Minnesota selected Clinton Jones and Bob Grim in '67, Ron Yary in '68 and Ed White in '69.

GRANT NAMED HEAD COACH – Bud Grant was named the 2nd head coach in Vikings history on March 10, 1967. He came to Minnesota after leading the Winnipeg Blue Bombers to 4 Grey Cup titles in 10 years as head coach. EIDST NUKSION TITLE – On Page 16, 1000 https://

First DIVISION TITLE – On Dec. 15, 1968 the Vikings defeated the Philadelphia Eagles, 24-17, at Franklin Field then retired to the dressing room to listen to the Chicago-Green Bay game on the radio. Winnesota needed the Bears to lose to clinch the Vikings' 1st Division title. Chicago tried to raily from a 28-10 4th quarter deficit but eventually fell 28-17.

FIRST PLAYOFF GAME – On Dec. 22, 1968, in the first playoff game in franchise history, the Colts defeated the Vikings, 24-14, in the Western Conference Championship Game at Baltimore's Memorial Stadium. Minnesota trailed 21-0 in the 4th quarter but a late rally fell short.

SECOND DIVISION TITLE - On Nov. 27, 1969, the Vikings shut out Detroit, 27-0, at Tiger Stadium to clinch the franchise's 2nd division title. The victory over the Lions was the 10th of a 12-game win streak, the longest in the NFL in 35 years. Minnesota finished the season with the NFL's best record (12-2) of '69.

FIRST PLAYOFF WIN – On Dec. 27, 1969, in the first NFL playoff game in Minnesota, the Vikings came from behind to defeat the LA Rams, 23-20, in the Westem Conference Championship Game. Minnesota overcame deficits of 17-7 at halftime and 20-14 in the 4th quarter for the franchise's 1st postseason win.

FIRST NFL CHAMPIONSHIP GAME – The Vikings defeated the Browns, 27-7, in the NFL Championship Game on Jan. 4, 1970, at Metropolitan Stadium. Minnesota became the 1st modern NFL expansion team to win an NFL Championship Game. The Vikings dominated the game, leading 27-0 at one point.

FIRST SUPER BOWL – On Jan. 11, 1970, the Vikings lost to Kansas City, 23-7, in Super Bowl IV at Tulane Stadium in New Orleans. Not only was the game the 1st Super Bowl in franchise history, but it was the 1st Super Bowl played by a modern expansion team.

AFL-NFL MERCER LEADS TO RE-ALIGNMENT – In January 1970 the modern NFL was divided into the American Conference (AFC) and National Conference (NFC) with an Eastern, Central and Western Division in each Conference. Minnesota is assisgned to the NFC Central with foes Chicago, Detroit and Green Bay.

THIRD DIVISION TITLE – On Dec. 5, 1970, the Vikings defeated the Bears, 16-13, at Metropolitan Stadium to clinch their 3rd straight division title. Minnesota hosted San Francisco in a divisional playoff game but lost, 17-4A. For the 2nd consecutive season, the Vikings had the league's best record with a 12-2 mark.

FOURTH DIVISION TITLE - On Dec. 11, 1971, the Vikings defeated the Lions, 29-10, and Metropolitan Stadium to Linch their 4th-straight division title. Minnesota finished the year with an 11-3 mark, which tied Dallas for the league's best record in '71. The Vikings lost to the eventual Super Bowl champion Cowboys, 20-12, in a divisional playoff game at Metropolitan Stadium.

PAGE NÄMED NFL'S MVP – In 1971 Alan Page became the first defensive player to be named the Most Valuable Player of the National Football League by the Associated Press. Page headed a Vikings defense that held opponents to fewer than 10 points a game to lead the league in scoring defense for the 3rd consecutive year.

vikiNCS RE-ACQUIRE TARKENTON – On January 27, 1972 the Vikings traded Norm Snead, Bob Gim, Vince Clements and a 15t-round choice in '72 and '73 to the NY Giants for Fran Tarkenton. BOYER DIES – On February 19, 1973 E. William Boyer passed away. He was one of the prime forces in the drive to bring an NFL franchise to Minnesota. Boyer was president of the Vikings from 1960–64 and sat on the Board of Directors for the first 12 years of the team's existence. He was replaced on the team's board of Directors by his son-in-law Jack Steele.

FIFT DIVISION TITLE – The Vikings began the 73 season with 9 straight victories and clinched the NFC Central championship before they even lost a game. Minnesota clinched the division crown by defeating Detroit, 28-7, at Metropolitan Stadium on Nov. 11, 1973. The Vikings finished with a 12-2 mark, which tied for the best record in the league that year.

SECOND SUPER BOWL – On Jan. 13, 1974, the Vikings played in the 2nd Super Bowl in franchise history against the Miami Dolphins at Rice Stadium in Houston, TX. The Dolphins prevailed, 24-7. Minnesota earned the trip to Super Bowl VIII by defeating Dallas, 27-10, in the NFC Championship game.



Jim Marshall chases down Gale Sayers at Metropolitan Stadium in a matchup vs. the Chicago Bears on Nov. 2, 1969. The Vikings won the contest, 31-14, and went on to win the 2nd division title in team history later that season.

FINKS RESIGNS - After the 1973 season,

Executive Vice President and General Manager Jim Finks resigned. Under Finks, who was hired in 1964, the Vikings won 5 division titles and appeared in 2 Super Bowls. He also hired Bud Grant as head coach in '67.

SIXTH DIVISION TITLE - On Dec. 1, 1974, the Vikings clinched the NFC Central crown by defeating the Saints, 29-9, at Metropolitan Stadium, while the Packers lost, 36-14, at Philadelphia. Minnesota tied for the best record in the NFC with a 10-4 mark.

THIRD SUPER BOWL - The Vikings played in their 2nd straight Super Bowl, losing to the Pittsburgh Steelers, 16-6, at Tulane Stadium in New Orleans on Jan. 12, 1975, Minnesota earned a trip to Super Bowl IX by defeating the Los Angeles Rams, 14-10, at Metropolitan Stadium on Dec. 29, 1974.

FRONT OFFICE CHANGES - In the spring of 1975, Max Winter, one of the team's founders and its president since 1965, took over active management of the franchise. In addition, Mike Lynn, who was hired as an assistant to the president on Aug. 15, 1974, was named the team's general manager.

SEVENTH DIVISION TITLE - The Vikings clinched their 3rd straight NFC Central title and their 7th division championship in 8 years on Thanksgiving Day Nov. 27, 1975, when the Lions lost to the Rams, 20-0. Minnesota won 10 consecutive games to start the season and finished the year with the best record (12-2) in the NFL. The Vikings were upset, 17-14, in the divisional playoffs at Metropolitan Stadium on Dec. 28, 1975, when the Dallas Cowboys scored on a last minute 50-yard touchdown pass.

TARKENTON NAMED LEAGUE MVP - Quarter back Fran Tarkenton was named the NFL's Most Valuable Player for 1975 after leading the Vikings to the league's best record (12-2). He led the NFC and finished 2nd in the NFL in passing with a 91.7 rating. He completed 273-of-425 passes for 2,994 yards and 25 TDs with 13 INTs.

HAUGSRUD DIES – Ole Haugsrud passed away on March 13, 1976. He was one of the prime forces in the drive to bring an NFL franchise to Minnesota. Haugsrud sat on the Board of Directors for 16 years of the team's existence. He was replaced on the team's Board of Directors by his . widow Margaret Haugsrud.

EIGHTH DIVISION TITLE - The Vikings clinched their 4th consecutive NFC Central championship and their 8th division title in 9 years by defeating the Packers, 17-10, at Milwaukee County Stadium on Nov. 21, 1976. Minnesota finished the season with the best record in the NFC at 11-2-1.

FOURTH SUPER BOWL - The Vikings played in their 3rd Super Bowl in 4 years against the Oakland Raiders at the Rose Bowl in Pasadena, CA, on Jan. 9, 1977. Minnesota lost, 32-14. The Vikings earned a trip to Super Bowl XI by defeating the Rams, 24-13, at Metropolitan Stadium on Dec. 26, 1976, in what ended up being the last Vikings playoff game at the Met.

KAPLAN NAMED TO BOARD - In 1977 team attorney Sheldon Kaplan was named to the Vikings Board of Directors. He replaced Bernard H. Ridder, Jr., who was one of the team's 5 founders. NINTH DIVISION TITLE - The Vikings clinched the NFC Central crown on the season's final weekend by defeating the Lions, 30-21, in Detroit on Dec. 17, 1977. Minnesota wrapped up its 5th straight NFC Central title and its 9th division crown in 10 seasons.

FOURTH NFC CHAMPIONSHIP GAME - On Jan. 1, 1978 the Vikings played Dallas in their 4th NFC Championship Game in 5 years at Texas Stadium. Minnesota lost 23-6 to the Super Bowl chamns.

CHANGES ON BOARD - John Skoglund and Vikings General Manager Mike Lynn were named to the team's Board of Directors replacing Margaret Haugsrud and H.P. Skoglund, who was one of the team's founders and nassed away on November 5, 1977. Haugsrud joined the board in 1976, replacing her husband Ole, who passed away 10TH DIVISION TITLE - Despite losing in the regular-season finale to the Raiders, 27-20, on Dec. 17, 1978, at Oakland-Alameda County Coliseum, the Vikings captured the NFC Central title when the Packers, who played at the same

time as Minnesota, lost to the Rams, 31-14, at the LA Coliseum. It was the Vikings' 6th straight NFC Central crown and their 10th division championship in 11 years.

METRODOME GROUND BREAKING - In December, 1979, ground was broken for construction of the Hubert H. Humphrey Metrodome in downtown Minneapolis. The stadium, which will house both the Vikings and Twins, was scheduled to open in April, 1982.

11TH DIVISION TITLE - Minnesota clinched its 7th NFC Central title in 8 years by defeating the Browns, 28-23, at Met Stadium on Dec. 14, 1980. It also was the Vikings' 11th division title in 13 seasons. Minnesota lost to the NEC Champion Eagles, 31-16, at Veterans Stadium on Jan. 3, 1981 in the divisional playoffs.

WINTER PARK OPENS - On May 15, 1981, the Vikings moved into a new facility in Eden Prairie that houses the team's offices. locker room and practice fields. The complex was named "Winter Park" after Max Winter, one of the Vikings founders who served as the team's president from 1965-87.

FAREWELL MET - On Dec. 20, 1981, the Vikings hosted the Chiefs in Minnesota's final game at Metropolitan Stadium. The Vikings lost, 10-6. The final points at the stadium were scored on a 33-yard field goal by Minnesota kicker Rick Danmeier. The last Vikings touchdown at Met Stadium was scored on a 6-yard run by Ted Brown against Green Bay on Nov. 29, 1981.

METRODOME OPENS - The Vikings played their 1st game at the Metrodome in a preseason matchup against Seattle on Aug. 21, 1982. Minnesota prevailed, 7-3. The 1st touchdown in the new facility was scored by Joe Senser on an 11-yard pass from Tommy Kramer. The 1st regular-season game in the Metrodome was the 1982 opener on September 12, when the Vikings defeated Tampa Bay, 17-10. Rickey Young scored the 1st regular-season touchdown in the facility on a 3-yard run in the 2nd quarter.

12TH PLAYOFF APPEARANCE - In a strikeshortened 9-game 1982 season, the Vikings won 3-of-their-last-4 regular-season games to earn a post-season berth

FIRST DOME PLAYOFF GAME - On Jan. 9, 1983, the Vikings defeated Atlanta, 30-24, in a 1stround game that was the 1st playoff matchup in the Metrodome. Minnesota lost to the eventual Super Bowl Champion Redskins, 21-7, in the NFC semi-finals at RFK Stadium on Jan. 15, 1983. GRANT RETIRES - On Jan. 27, 1984, Bud Grant retired as Head Coach of the Vikings. In 17 seasons Grant led Minnesota to 12 playoff appearances, 11 division titles and 4 Super Bowls. His career regular-season record was 151-87-5 (.632)

STECKEL HIRED - Les Steckel, who was an offensive assistant with the Vikings for 5 seasons, was named the 3rd head coach in franchise history on Jan. 29, 1984. Steckel, who came to the Vikings in 1979 after working as an assistant with the 49ers, was the youngest head coach in the NFL in '84 at age 38.

GRANT RETURNS - On Dec. 18, 1984, Bud Grant was re-hired as head coach. He replaced Les Steckel who guided the team in 1984 after Grant retired following the 1983 season.

GRANT RE-RETIRES - On Jan. 6, 1986 following the 1985 season, Bud Grant retired as head coach of the Vikings. He originally retired after the 1983 season but returned in '85. At the time of his retirement he was the 6th winningest coach in NFL history with 168 career wins, including playoffs. In 18 seasons he led the team to a 158-96-5 regular-season record.

BURNS HIRED - Longtime Vikings assistant coach Jerry Burns was named the 4th head coach in team history on Jan. 6, 1986. He served as the Vikings offensive coordinator from 1968-85. when the team won 11 division titles and played in 4 Super Bowls.

TARKENTON ENSHRINED - On Aug. 2, 1986, Fran Tarkenton became the 1st player who spent the majority of his career with the Vikings to be inducted into the Pro Football Hall of Fame. He retired following the 1978 season with then NFL career records for passing yards (47,003), completions (3,686) and touchdown passes

(342). He led the team to 6 NFC Central titles, 4 NFC Championship Games and 3 Super Bowls 13TH PLAYOFF APPEARANCE - Desnite a strike replacement unit that saddled the Vikings with 3 losses, the team made the playoffs as a wildcard entrant with an 8-7 record in 1987. It was the team's 1st postseason appearance under Jerry Burns, who was in his 2nd season as the Vikings head coach.

FIFTH NFC CHAMPIONSHIP GAME - The Vikings played the Redskins in the NFC Championship Game on Jan. 17, 1988, at REK Stadium, Trailing 17-10, the Vikings drove to the Redskins' 6-vard line with a little over a minute left in the game but failed to get the ball into the end zone. Minnesota unset New Orleans, 44-10, at the Superdome and San Francisco, 36-24, at Candlestick Park in the first 2 rounds of the playoffs to earn a trin to the conference title game.

BOARD ADDS MEMBERS - Four people were added to the Vikings Board of Directors in 1988. Joining Max Winter, John Skoglund, Jack Steele, Sheldon Kaplan and Mike Lynn were Wheelock Whitney, Jave Dyer, Irwin Jacobs and Carl Pohlad. PAGE ENSHRINED - On July 30, 1988, Alan Page became the 2nd player who spent the majority of his career with the Vikings to be inducted into the Pro Football Hall of Fame. Drafted by Minnesota in the 1st round in 1967, Page made the Pro Bowl 9 times. In 1971 he became the 1st defensive player to be named the NFL's Most Valuable Player by Associated Press. Page played on teams that won 10 NFC Central titles and played in 4 Super Bowls.

14TH PLAYOFF APPEARANCE - The Vikings won 6-of-their-last-7 games in 1988 to earn a wild-card berth into the playoffs. Minnesota finished with an 11-5 record then defeated the Rams, 28-17, on December 26 in a first-round playoff game at the Metrodome. The Vikings fell the following week to eventual Super Bowl winner San Francisco at Candlestick Park

REMAINING FOUNDER LEAVES BOARD - In 1989, Max Winter, the last of the original 5 Vikings' founders on the team's Board of Directors, left the board. He also served as the team's president from 1965-87. He was replaced on the . board by Gerald Schwalbach.

WALKER ACQUIRED - On Oct. 12, 1989, the Vikings acquired Herschel Walker from Dallas for Issiac Holt, David Howard, Darrin Nelson, Jesse Solomon, Alex Stewart, a 1st-round choice in 1992, conditional 1st-round choices in 1990 and '91, conditional 2nd-round choices in 1990, '91 and '92, and a conditional 3rd-round choice in 1992. The final result of the trade gave the Vikings Walker, a 3rd (Mike Jones), 5th (Reggie Thornton) and 10th-round choice (Pat Newman) in 1990 and a 3rd-round choice in 1991 (Jake Reed), while Dallas received all 5 players, a 1st, 2nd and 6th-round choice in 1990, a 1st and 2ndround choice in 1991 and a 1st, 2nd and 3rd-round choice in 1992

12TH DIVISION TITLE - The Vikings captured their 12th division title since 1968 by defeating the Cincinnati Bengals, 29-21, at the Metrodome in a Monday night game on Christmas Day in 1989. It also was Minnesota's 15th postseason appearance in the past 22 years. The Vikings finished the season with a 10-6 record but lost to eventual Super Bowl Champion San Francisco. 41-13, at Candlestick Park in the divisional playoffs on Jan. 6, 1990.

HEADRICK NAMED TEAM PRESIDENT - On Jan 1, 1991, Roger Headrick became president and CEO of the Vikings. He replaced Mike Lynn as the person in charge of day-to-day operations of the club. In addition Headrick and Philip Maas replaced Jack Steele and Sheldon Kaplan on the board of directors.

BURNS RETIRES - On Dec. 3, 1991, Jerry Burns announced his retirement effective at the end of the season. In 6 seasons as Head Coach of the Vikings, Burns compiled a career record of 52-43 (.547). He also led Minnesota to 3 playoff appearances, including a division title and an NFC Championship Game.

COACHES

PLAYOFF RECORDS

HISTORY

EXTRA POINTS

DS RECORDS

EXTRA POINTS

CHANGES ON BOARD – On Dec. 16, 1991, the team's ownership structure was reorganized. Irwin Jacobs and Carl Pohlad sold their shares to a group consisting of Vikings President/CEO Roger Headrick, John Skoglund, Jaye Dyer, Philip Maas, Mike Lynn, Wheelock Whitney, James

Carol Spery. **GREEN NAMED HEAD COACH** – On Jan. 10, 1992, Dennis Green was named the 5th Head Coach in team history. He came to Minnesota after turning around a struggling Stanford University football program as head coach there from 1889–91.

Binger, Bud Grossman, Elizabeth MacMillan and

13TH DIVISION TITLE – On Dec. 20, 1992 the Vikings defeated the Steelers, 6–3, at Three Rivers Stadium to earn the franchise's 13th division title. It also was Minnesota's 16th playoff easons nince 1968. Dennis Green also posted the most victories (11) and the 1st division title by a 1st-year head coach in team history. The Vikings lost to the defending Super Bowl champion Redskins, 24–7, in a 1st-round playoff game at the Metrodome on Jan. 2, 1993.

17TH PLAYOFF APPEARANCE – In 1993, for the first time since 1974, the Vikings won their final 3 regular-season games to earn a Wild-Card playoff berth. It was the team's 17th postseason appearance since 1968. Minnesota lost to the Giants, 17-10, in Giants Stadium in a first-round playoff game on Jan. 9, 1994.

MOON ACQUIRED – On April 14, 1994 the Vikings traded a 4th-round draft choice in 1994 and a 3rd-round draft choice in 1995 to the Houston Ollers for quarterback Warren Moon, who has thrown for more yardage and touchdowns as a professional than any other player. He set team season records for passing yards (4,264) in '94 and for completions (377) and touchdown passes (33) in '95.

CRANT ENSHRINED – On July 30, 1994, Bud Grant was inducted into the Pro Football Hall of Fame. He coached the Vikings from 1967-83 then again in '85. During his tenure Minnesota made the playoffs 12 times, won 11 division titles and played in 4 Super Bowls. Grant was the first person to be elected to the Pro Football Hall of Fame.

14TH DIVISION TITLE – On the final day of the 1994 regular season, the Vikings defeated the 49ers, 21-4i, an Aonday night game to earn their 2nd NFC Central title in 3 seasons and their 3rd straight playoff berth. It also was Minnesota's 14th division title and 18th postseason appearance since 1968. Dennis Green became only the 7th NFL coach to lead his team to the playoffs in his first 3 seasons.

FINKS ENSHRINED – Former Vikings General Manager jim Finks was inducted into the Pro Forball Hall of Fame on July 25, 1995. During his decade with Minnesota, the team won 5 division titles and appeared in 2 Super Bowls. Finks passed away on May 8, 1994, and was inducted posthumously, represented by his family. WINTER PASES SUMY – Max Winter, who served as the owner and President of the Vikings from 1965-87, passed away on July 26, 1996. He was one of the prime forces bringing an NFL franchise to Minnesota and was a big factor in the building of the Metrodome and attracting Super Bowl XXVI to the Twin Cities.



Max Winter, a Vikings founder and the namesake of Winter Park, helped bring Super Bowl XXVI to the Twin Cities. 19TH PLAYOFF APPEARANCE – On Dec. 15, 1996, the Vikings defeated the Buccaneers, 21-10, in the Metrodome. After a Washington loss to Arizona later that day, Minnesota was guaranteed a palayoff berth for the 19th time since 1968 and the 4th in 5 seasons under Dennis Green. The Vikings lost, 40-15, at Dallas in a first-round game on Dec. 28, 1996.

20TH PLAYOFF APPEARANCE – On Dec. 21, 1997, the Vikings beat the Colts in the regular season finale to reach the playoffs for the 20th time in team history and the 5th time in 6 seasons under Dennis Green. The Vikings went on the road and came back from 16 points down to defeat the NY Giants 23-22 at the Meadowlands on Dec. 27, 1997. It was the biggest to meback on Dec. 27, 1997. It was the biggest to postseason comeback in NFL history. The following week the Vikings lost, 38-22, to the San Francisco 43ers at 3Com Park in the Divisional Playoffs on Jan. 3, 1998.

KRAUSE ENSHRINED – On August 1, 1998, Paul Krause was inducted into the Pro Football Hall of Fame. Krause played free safety with the Vikings from 1968-79 and the Redskins from 1964-67. He holds the NFL record for career interceptions with 81. Krause was selected to 8 Pro Bowls in his 15-year career.

BOARD ACREES TO SELL – On July 3, 1998, The Minnesota Vikings 10 owners voted unanimously to accept the bid of Texas businessman B.J. "Red" McCombs to purchase the Vikings.

Net APPROVES McCOMBS – On July 28, 1998, NEL APPROVES McCOMBS – On July 28, 1998, the NFL owners unanimously approved Red McCombs' purchase of the Vikings, finalizing the change of ownership from the 10 previous owners to sole ownership by McCombs.

GREEN CONTRACT EXTENDED — Head Coach Dennis Green received a 3-year contract extension on September 5, the day before the 1998 opener vs. Tampa Bay.

VIKINGS IS WINS BEST IN TEAM HISTORY – The VIkings won their 15th NFC Central Division title in 1998 and became only the 3rd team in NFL history to go 15-1 through the regular season with their 26-16 win at Tennessee in the regular season finale. The Vikings also established a new NFL scoring record with 556 points, breaking the mark of 541 set by the 1983 Redskins.

SIXTN NFC CHAMPIONSHIP CAME – The Vikings hosted Atlanta in the 6th NFC Championship game in franchise history with a berth in Super Bowl XXXIII on the line. The teams played to a 27-27 dealotcA during regulation, forcing the game into overtime where the Falcons claimed a 30-27 win. It was the first NFC Championship game played in the Metrodome.

22ND PLAYOFF APPEARANCE – The Vikings turned their 1999 season around, winning eight of the final 10 games to finish 10-6 and host a 1st-round playoff game vs. Dallas. Robert Smith set a team post-season record with 140 rushing yards in the 27-10 win over the Cowboys. The Vikings fell 49-37 to eventual Super Bowl XXXIV champion St. Louis in the Divisional Round at the TWA Dome.

CARTER NAMED MAN OF THE YEAR – Cris Carter was honored as the first recipient of the Walter Payton NFL Man of the Year Award for civic involvement, charity work and displaying high charater on January 29, 2000, in a ceremony during Super Bowi week in Atlanta. The award was re-named after Payton, a Hall of Fame running back who died in 1999.

SMITH BREAKS TEAM RUSHING RECORD-Robert Smith surpassed Chuck Foreman's 20-year-old career rushing record in the team's 28-16 win at Chicago (10/15/00). Smith ended his career with 6,818 yards. He also established a new team record with 1,521 rushing yards on the season and held the team record with 29 career 100-yard games at the time of his retirement. 40th ANNIVERSARY TEAM ANNOUNCED - The Vikings celebrated their 40th season of NEL football in 2000, highlighted by a luncheon on November 30 to introduce the Vikings 40th Anniversary Team. That night the Vikings tonned Detroit 24-17 and Cris Carter caught his 1,000th pass on a 4-yard TD from Daunte Culpepper. Carter was only the 2nd player in NFL history to record 1,000 career receptions.

16TH DIVISION TITLE – The Vikings overcame every critic's expectations in 2000 to post an 11-5 regular-season record, win the franchise's 16th NFC Central title and made the 23rd playoff appearance in team history, ending in the 7th NFC Championship game at Clants Stadium. VARY ENSHRINED – On August 4, 2001, Ron Yary was enshrined in the Pro Football Hall of Fame. Yary played 14 seasons with Minnesota and played in 4 Super Bowls and 7 Pro Bowls during his career.

TICE REPLACES GREEN – On January 4, 2002, Mike Tice replaced Dennis Green on the sideline for the Vikings. Tice coached the 2001 regular season finale at Baltimore. Green assembled a 37-62 regular season record at the helm of the Vikings. Green led the team to 4 NFC Central Division titles and twice played in the NFC Championship game. Green's teams made the playoffs in 8 of his 10 seasons.

TICE NAMED HEAD COACH – On January 10, 2002 Mike Tice was named the 6th Head Coach in Vikings history. Tice is the air of the 6 Vikings Head Coaches to be promoted from within the team's coaching ranks but is the 1st Head Coach to have played for the Vikings.

NFL RE-ALIGNS – The 2002 season marked the re-alignment of the NFL as the League expanded to 32 tears when the Houston Texans joined as an expansion franchise. The NFL re-aligned into 8 divisions of 4 teams each. The Vikings moved into the newly-formed NFC North after years in the NFC Central.

VIKINGS LEAD NFL IN RUSHING – The 2002 Vikings led the NFL in rushing for the first time in team history with 2,507 yards for the season, an average of 156.7 yards per game. The team also established an NFL mark by becoming the 1st team to make a successful 2-point conversion to win a game when Daunte Culpepper scored on a 2-point run with .05 remaining in the game to give the Vikings a 32-31 win at New Orleans on December 15, 2002. Culpepper proved to be a dangerous runner himself in 2002, setting team records for attempts (106), yards (609) and rushing TDs (10) by a 08.

VIKINGS OFFENSE RAMKS #1 - The 2003 VIkings became the 1st squad in franchise history to finish the season with the #1 ranked offense in the NFL, averaging 393.4 yards per game and scoring an average of 26.0 points per game. **ELLER ENSHRINED** - On August 8, 2004, Cat Eller was enshrined in the PP of Football Hall of Fame. Eller, the Vikings career sacks leader, was a member of the vaunted Purple People Eaters defense.

WILF FAMILY TAKES OWNERSHIP – An investment group led by brothers Zygmunt and Mark Wilf were unanimously approved as the new owners of the Vikings by their fellow NFL owners on May 25, 2005. The Wilfs, owners of a real estate development company in New Jersey, took ownership in mid-June from former owner Red McCombs, who had owned the club since 1998. Joining the Wilfs ownership group is cousin Leonard Wilf, Reggie Fowler, David Mandelbaum and Alan Landis.

All of the Data Status and Status

franchise made the most dramatic change to its uniforms in the history of the team during the 2006 offseason. The team unveiled the new uniforms before an enthusiastic crowd at Mall of America on April 27, 2006.

VIKINGS SEND 4 LINEMEN TO PRO BOWL — The 2006 Vikings strong play along the defensive and offensive lines was recognized league-wide as C Matt Birk, C Steve Hutchinson, DT Kevin Williams and DT Pat Williams all earned Pro Bowl honors.

ROOKIE RUNS TO RECORDS – In only his 5th NFL game, rookie RB Adrian Peterson broke the team record for rushing yards in a game with 224 at Chicago (10/14/07). Three weeks later he topped that by setting the NFL single-game rushing record with 296 yards vs. San Diego (11/4/07). He went on to lead the NFC in rushing with 1,341 yards, was named All-Pro, NFL Offensive Rookie of the Year, started in the Pro Bowl and took home game MVP honors.

SOLID 7 EARN PRO BOWL TRIPS – The Vikings sent 7 players to Hawaii for the Pro Bowl, the most to earn the honor since the 2000 season. The team was represented by C Matt Birk, G Steve Hutchinson, 5 Darren Sharper, FB Tony Richardson, DT Kevin Williams, DT Pat Williams and RB Adrian Peterson.

BLOCKBUSTER TRADE LANDS ALLEN – The Vikings struck a deal with Kansas City to trade 2007 NFL sack leader DE Jared Allen to the club for the Vikings 1st-round (#17) pick in the 2008 Draft, a pair of 3rd-round picks in 2008 and a swao of 6th-round choices.

VIKINGS CLAIM FIRST NFC NORTH TITLE – The Vikings rattle off 9 wins in their last 12 games to capture their 1st division title since 2000 and the team's 1st NFC North Championship since the NFC Central was realigned in 2002. The Vikings hosted a playoff game for the 1st time since 2000.

PETERSON LEADS NFL IN RUSHING – Secondyear RB Adrian Peterson set a team record with 1760 yards rushing to become the 1st-ever Viking to lead the NFL in rushing. Peterson broke the 100-yard barrier 10 times during the season and became just the Sth player in NFL history to rush for more than 3,000 yards in his 1st 2 seasons (3.10).

RUSHING DEFENSE DYNASTY — The Vikings become the first defense since the 1970 merger to rank No. 1 in the NFL against the run for 3 straight years. Minnesota gave up just 76.9 yards per game to lead the league.

VIKINGS LOSE FOUNDING FATHER – One of the Vikings original stockholders and most-adamant supporters. Don McNeely passed away in March of 2009. In addition to his role in helping build the Vikings tradition, McNeely was revered as one of Minnesota's great philanthropists. McNeely was an ardent supporter of the arts and also donated large gifts to the Minnesota State Fair, SL, John's University, the Warner Nature Center and the Como Conservatory.

McDANIEL ENSHRINED – G Randall McDaniel was inducted in the Pro Football Hall of Fame on August 8, 2009. McDaniel started 12 consecutive Pro Bowls (1989-2000), 202 consecutive games and missed only 2 games his entire career after being a 1st-round pick by the Vikings in 1988. FAVRE SIGNS WITH VIKINGS – A long-time memsis, Brett Favre signed with the Vikings on August 18, 2009. Favre went on to have the best statistical season of his career, throwing for 4,202 yards, 33 TDs and 7 INTs with a 1072 passer rating, while also setting the NFL record for consecutive games started, a mark formerly held by Vikings legend Jim Marshall.

BACK-TO-BACK DIVISION TITLES – The Vikings finished the regular season with a 12-4 mark to capture its 2nd consecutive NFC North title. It marked the first time Minnesota achieved the feat since 1977-78.

HARVIN NAMED ROOKIE OF THE YEAR -

Rookie WR/KR Percy Harvin burst on the scene and earned Associated Press Offensive Rookie of the Year and was also named Pro Football Weekly/PFWA Offensive Rookie of the Year and Pepsi NFL Rookie of the Year. Harvin set team records with 2,081 all-purpose yards and 2 TDs on kick returns, while sharing the NFL rookie lead with 60 receptions for 790 yards. He earned a Pro Bow Derth as a return man.

10 VIKINGS EARN PRO BOWL BERTHS – The Vikings led the NFL and tied a team record with 10 players searning Pro Bowh honors. The unit featured 4 players who made their 1st Pro Bowh-Heath Farwell, Bryant McKinnei, Sidney Rice and Percy Harvin. They were joined by Brett Favre, Steve Hutchinson, Adrian Peterson, Jared Allen, Kevin Williams and Antoine Winfeld. EIGHTN HFC CHAMPIONSHIP CAME – The Vikings traveled to New Orleans in the Bth NFC Championship game in franchise history for

Championship game in tranchise history for a chance to play in Super Bowl XLIV in South Florida. The teams played to a 28-28 tie in regulation, forcing the game into OT where the Saints hit a 40-yard FG in the extra period to claim a 31-28 victory. RANDLE ENSHRINED – DT John Randle was inducted into the Pro Football Hall of Fame on August 7, 2010 following a 14-year career, including 11 years as a Vikings (1990-2000). He was named to NFL Team of the Decade for the 1990s and led or tied for the team lead in sacks 9 times in his 11 Vikings seasons.

FRAZIER REPLACES CHILDRESS AFTER 10 GAMES – Defensive Coordinator/Asst. Head Coach Leslie Frazier took over coaching the team after 10 games in 2010 when Brad Childress was replaced. Frazier won his 1st game as Interim Head Coach on 11/28/10 at Washington.

ROOF COLLAPSE CAUSES CHAOTIC 2010 Heavy snows and inclement weather caused the Metrodome roof to collapse in the early morning hours of December 12, 2010, forcing the final 2 home games of the 2010 season to be moved from the facility. The Vikings played host to the NY Giants in Detroit at Ford Field on 12/13 and the club's final home game was played at the University of Minnesota's TCF Bank Stadium, a Monday Night Football contest against Chicago on 12/20. The team had a road game against Philadelphia postponed due to weather from Sunday night, 12/26, to Tuesday night, 12/28. **50 GREATEST VIKINGS CAPS 50TH SEASON CELEBRATION** – Vikings legends reunited for a celebration of the storied history of the Vikings' franchise during a weekend of activities leading up to the Monday Night Football game versus Chicago on December 20, 2010. The team un-

veiled the 50 greatest Vikings and they were introduced to fans at halftime of the snowy game at TCF Bank Stadium. The snowy atmosphere was fitting and marked the first outdoor home game for the Vikings since the 1981 Met Stadium finale on 12/20/81, 30 years to the day.

FRAZIER NAMED HEAD COACH – After serving as Interim Head Coach for the final 6 games of the 2010 season, Leslie Frazier was named the Head Coach on Monday, January 3, 2011, the day after the 2010 regular season finale. Frazier posted a 3-3 mark in the interim role and during trying times as the team lost its home field due to a weather-related collapse of the Metrodome

MADIEU WILLIAMS NAMED NFL MAN OF THE YEAR – On Feb. 6, 2011 Vikings S Madieu Williams became only the 2nd Vikings player, joining Cris Carter, to earn Walter Payton Man of the Year honors from the NFL.

ALLEN BREAKS TEAM SACK RECORD – DE Jared Allen had one of the best seasons for a pass rusher in NFL, history in 2011. Recording 22.0 sacks, Allen broke Chris Doleman's team record of 21.0 sacks in a season and fell just. 5 sack short of the NFL's single-season sack record.

SPIELMAN NAMED GENERAL MANAGER – On January 3, 2012, Rick Spielman was named the team's General Manager. He had previously been the Vikings Vice President of Player Personnel from 2006-2011.

DOLEMAN ENSHRINED – DE Chris Doleman was inducted into the Pro Football Hall of Fame on August 4, 2015 following a 15-year career, including 10 with the Vikings. His 150.5 sacks was ranked fourth ali-time in the NFL at the time of his retirerment.

NEW STADIUM DEAL APPROVED – In May 2012, a bill for a new Minnesota Vikings stadium was passed through the Minnesota legislature and signed by Governor Mark Dayton. Funded by the Vikings, the State of Minnesota, and the City of Minneapolis, the new stadium will be located on the current Metrodome site. Ground was broke for the stadium in December of 2013.

PETERSON POSTS EPIC SEASON – Adrian Peterson had a season for the ages, coming back from severe knee injury at the end of 2012 to set a franchise record and post the 2nd-best rushing season in NFL history with 2.097 yards. Peterson broke Robert Smith's Vikings career rushing mark in the 1st game of the season. Peterson went on to become only the 3rd Vikings player to earn Associated Press MVP honors for his efforts along with AP Offensive Player of the Year, 1st-Team AII-Pro and Pro Bowl honors.

TURNAROUND EARNS PLAYOFF BERTH – The Vikings rebounded from a 3-13 mark in 2012 to go 10-6 and earn a Wild Card Playoff berth in 2013, the biggest single-season win improvement in team history at +7. CARTER ENSHRINED – WR Cris Carter was inducted into the Pro Football Hall of Fame on August 4, 2013. Carter holds the Vikings career receptions, yards and TDs records. Carter was a 4-time All-Pro and 8-time Pro Bowler during his 16 NFL seasons.

VIKINCS HOST RECULAR SEASON HOME GAME IN LONDON – The Vikings played the 1st regular season game in franchise history outside of the United States in a 34-27 win over Pittsburgh at Londor's Wembley Stadium in the International Series on September 29, 2013. The Vikings had previously played a preseason game at Wembley in 1983 against the St. Louis Cardinals.

ROOKIE CORDARRELLE PATTERSON SETS UNBREAKABLE RECORD – In only his 7th career game, rookie WR/KR Cordarrelle Patterson tied an NFL record for the longest play in league history and set the mark for longest K0 return with his 109-yard TD vs. Green Bay on October 27, 2013. The only other 109-yard play came in 2007 against the Vikings at Mall of America Field when Antonio Cormartie returned a Vikings missed FG 109 yards for a score.

GROUNDBREAKING ON NEW STADIUM – Vikings ownership and management, state leaders and elected officials joined together to officially break ground on the new stadium building project on December 3, 2013.

ALL MALL OF AMERICA FIELD TEAM TEAM – Fan voting on Vikings.com selected a 27-member team and head coach of Vikings alums that played most of their careers with the club at Mall of America Field at HHH Metrodome.

LAST CAME IN THE DOME – After calling Mall of America Field at HHH Metrodome home for 32 seasons, the Vikings played the final game in the stadium in the 2013 season finale. Minnesota topped Detroit 14-13 to send the stadium out on a winning note.

MIKE ZIMMER HIRED AS NINTH COACH IN TEAM HISTORY – Cincinnati Bengals defensive coordinator Mike Zimmer was hired as the 9th coach in Vikings history on January 15, 2014. The veteran defensive coach comes to Minnesota with 20 seasons of NFL experience under his belt and a Super Bowl victory with Dalas.

MINNESOTA AWARDED SUPER BOWL LII AT NEW STADIUM IN 2018 – Minnesota's bid for Super Bowl LII was successful when selected on May 20, 2014 as the host community for the world-renowned event. The game itself will be played at the New Minnesota Stadium but the entire greater Twin Citles metro area will accomdate the week long festivities.

VIKINGS RETURN TO OUTDOOR FOOTBALL On August 8, 2014 in a preseason game vs. the Dakland Ralders, the Vikings returned to the elements playing outdoors for 2 seasons at TCF Bank Stadium on the campus of the University of the Minnesota while the new Minnesota Stadium is being constructed with completion scheduled in time for the 2016 season. The Vikings went 5-3 at home in their first season outdoors since 1981.

ZIMMER ERA BEGINS WITH WIN – On September 7, 2014, Head Coach Mike Zimmer won his first game in dominating fashion beating the St. Louis Rams 34-6.

NEW MINNESOTA STADIUM SELECTED FINAL FOUR SITE IN 2019 – Announced on November 14, 2014, the iconic new Minnesota Stadium was awarded 2019 NCAA Men's Final Four to be held April 6-8, 2019. Minnesota was awarded the high profile event after a multi-year bid process. BUD GRANT WAY UNVELIED – At an unveiling ceremony on December 1, 2014, the Vikings and the city of Minneapolis honored former Head

Coach Bud Grant with a street named in his honor outside of the new Minnesota Stadium. **TINCELHOF ENSIRINEO** – C Mick Tingelhoff was inducted into the Pro Football Hall of Fame on August 8, 2015. Tingelhoff yaava in 240 consecutive games and didn't miss a game in his Ty-year career. Tingelhoff was a 7-time All-League selection and was named to 6 consecutive Pro Bowls. As a part of the Tingelhoff's enshrinement, the Vikings will play the Steelers in the Hall of Fame Game scheduled for August, 9. It will be the 4th time the Vikings have participated in the Hall of Fame Game.


EXTRA POINTS

VIKINGS COACHING HISTORY

Years	Head Coach	Total Games	Regular Season (%)	Playoffs (%)	Overall (%)
1961-66	Norm Van Brocklin			0-0-0 (.000)	
1967-83, '85	Bud Grant		158-96-5 (.620)	10-12-0 (.454)	168-108-5 (.607)
1984	Les Steckel		3-13-0 (.188)	0-0-0 (.000)	
1986-91	Jerry Burns		52-43-0 (.547)		
1992-2001	Dennis Green		97-62-0 (.610)		
2001-05	Mike Tice	67	32-33-0 (.492)		
2006-10	Brad Childress				
2010-13	Leslie Frazier		21-32-1 (.398)	0-1-0 (.000)	
2014	Mike Zimmer		7-9-0 (.438)	0-0-0 (.000)	
Total		868	438-374-10 (.539)	19-27-0 (413)	457-401-10 (.532)
A		A per	Ser		Itings




Norm Van Brocklin





Jerry Burns

Dennis Green





Mike Tice

Brad Childress

Leslie Frazier

Mike Zimmer

Norm Van Brocklin- Named Vikings Head Coach on January 18, 1961...The former quarterback had retired from the NFL following the 1960 season after 12 professional seasons with the Los Angeles Rams (1949-57) and Philadelphia Eagles (1958-60)..."The Dutchman" led the Eagles to the NFL crown in 1960 and was the League MVP... Set an NFL record with 554 passing yards in the 1951 season opener...Threw for 23,611 yards and 173 TDs in his NFL career and played in 10 Pro Bowls...Inducted into the Pro Football Hall of Fame in 1971...Coached & games with the Vikings with a 25-14 record...Went on to coach the Atlanta Falcons from 1968-73...Born March 15, 1926, In Eagle Butte, SD...Died May 2, 1983...Attended the University of Oregon where he was an All-American.

Les Steckel

Bud Grant- Named Vikings Head Coach on March 10, 1967...Came to Minnesota following a successful coaching career in the Canadian Football League with the Bud Grant Marte Vikings nead Color of Marth 10, 1950...Laffe CO Minimesota following a successful coloring clateer in the Calibiant Pooluan League with the Winnipeg Blue Bombers, leading the team to 4 Crey Lop championships and playing in the game 6 times...Coached the Vikings in 2810 total games, retining after the 1983 season only to be coaxed back to coach the team again in 1985 before retring for good...Led Vikings to Super Bow IV, VIII, IX and XI...Won 11 Central Division titles and made 12 appearances in the playoffs...Member of both the CFL and Pro Football Halls of Fame...Born May 20, 1927 in Superior, WI...Resides in Bloomington, MN... An avid outdoorsman who travels the world hunting and fishing.

Les Steckel- Named Vikings Head Coach on January 29, 1984...Coached the Vikings for the 1984 season, finishing 3-13...Served as an offensive assistant with the Vikings for 5 seasons prior to taking over head coaching duties...Came to Minnesota in 1979 after working on the San Francisco 49ers staff...Was the youngest Head Coach in the NFL in 1984 at age 38...Born July 1, 1946, in Whitehall, P.A..Begen his playing career at Kansas as a walk-on, playing 4 seasons for the Jayhawks as a running back...Worked for Senator Robert Kennedy's campaign as a volunteer following his 1968 graduation...Joined the Marine Corps and seved as an infantry Lieutenant. seeing combat in Vietnam...Left the service in 1972 and began his coaching career at Colorado, working with the Buffaloes' from 1972-76, the US Naval Academy in 1977 and the 49ers in 1978.

Jerry Burns- Named Vikings Head Coach on January 6, 1986...Served as Vikings offensive coordinator from 1968-85, guiding the team to 4 Super Bowl berths and 11 Central Division titles...Served as Vikings Head Coach 6 seasons, 1986-91...Coached the team in 101 total games, going 52-43 in the regular season and 3-3 in the playoffs...Led the Vikings to the NFC Championship game in 1987, earning upset wins at New Orleans and San Francisco along the way before falling to the Redskins 17-10 In Washington, Won the INFC Central in 1989. Cached in 6 Super Bowls, 4 as Vikings offensive coordinator and 2 as the Green Bay Packers' defensive backs coach in Super Bowls I and II...Played QB for Michigan on the 1950 Rose Bowl team...Began his coaching career in 1951 at University of Hawaii...Head Coach at the University of Iowa from 1961-65...Born January 24, 1927...Resides in Eden Prairie, MN

Dennis Green- Named Vikings Head Coach on January 10, 1992...Came to Minnesota after reviving the Stanford University football program, serving as Head Coach from 1989-91, the only Vikings Head Coach to come directly from the college ranks...Coached 171 total games in 10 Seasons with the Vikings, leading the team to 4 Central Division titles and the NPAC Offers of the Viking the stand to the Stanford Division titles and the NPAC Offers. 556 points, averaging 34.8 points per game...An advocate of community involvement, Green initiated Community Tuesdays, which had players active in the Twin Cities on their day off, a concept that spread to the entire National Football League...Born February 17, 1949 in Harrisburg, PA...Named NFL Coach of the Year in 1992 by the Washington Touchdown Club and in 1998 by Sports Illustrated and the Maxwell Club.

Mike Tice- Named Vikings Head Coach on January 10, 2002 after serving as the team's coach for the final regular season game of the 2001 season...Became the 1st Vikings player to go on and serve as Head Coach...Énjoyed a 14-year NFL playing career as a TE, including 1992-93, '95 with the Vikings...Played in 177 career games with Seattle, Washington and Minnesota...Originally signed by Seattle as a rookie free agent QB in 1981...Born February 2, 1959, in Bayshore, NY...Began coaching career with Minnesota Vikings as TE coach in 1996...Coached offensive line from 1997-2001 and added title of Assistant Head Coach in 2001.

Brad Childress- Named Vikings Head Coach on January 6, 2006...Led Vikings to consecutive NFC North titles in 2008-09...Won first game with Vikings over Washington on Monday Night Football...joined the Vikings after 7 seasons with Philadelphia, working from 2002-05 as the Eagles' offensive coordinator...Helped guide Eagles to Super Bowl XXXIX...Coached at University of Wisconsin from 1991-98...Cot first taste of NFL coaching with Indianapolis Colts in 1985...Started coaching career at University of Illinois from 1978-84...Born june 27, 1955 and raised in Aurora, Lt

Leslie Frazier- Named Vikings Head Coach on January 3, 2011 after serving as Interim Head Coach for final 6 games of 2010 season, going 3-3... Finished 21-32-1 as Head Coach in the regular season...Made his 1st and only playoff appearance as Vikings head coach in 2012 after going 10-6... Led the team to the biggest single-season turmaround in team history and finished tied for 3rd in Coach of the Year voting...Yoon 1st game as interim coach at Washington (11/28/10)...Spent 2007-10 as Vikings Defensive Coordinator...The 1st Vikings Head Coach to come from a defensive background...Played for Divison rival Chicago from 1981-66, starting at Ce do nBears Super Defensive Coordinator...The 1st Vikings Head Coach to come from a defensive background...Played for Divison rival Chicago from 1981-66, starting at Ce do nBears Super Defensive Coordinator...The 1st Vikings Head Coach to come from a defensive background...Played for Divison rival Chicago from 1981-66, starting at Ce do nBears Super Defensive Coordinator...The 1st Vikings Head Coach to come from a defensive background...Played for Divison rival Chicago from 1981-66, starting at Ce do nBears Super Defensive Coordinator...The 1st Vikings Head Coach to come from 2st Ce do nBears Super Defensive Coordinator...The 1st Vikings Head Coach to come from 2st Ce do nBears Super Defensive Coordinator...The 1st Vikings Head Coach to come from 2st Ce do nBears Super Defensive Coordinator...The 1st Vikings Head Coach to come from 2st Ce do nBears Super Defensive Coordinator...The 1st Vikings Head Coach to come from 2st Ce do nBears Super Defensive Coordinator...The 1st Vikings Head Coach to come from 2st Ce do nBears Super Defensive Coordinator...The 1st Vikings Head Coach to come from 2st Ce do nBears Super Defensive Coordinator...The 1st Vikings Head Coach to come from 2st Ce do nBears Super Defensive Coordinator...The 1st Vikings Head Coach to come from 2st Ce do nBears Super Defensive Coordinator...The 1st Vikings Head Coach to come from 2st Ce do nBears Super Defensive Coordinator...The 1st Vikings Head Coach to come from 2st Ce do nBears Super Defensive Coordinator...The 1st Vikings Head Coach to come from 2st Ce do n Bowl XX championship team... Joined Bears as a rookie free agent in 1981 from Alcorn State... Entered NFL as assistant coach with Philadelphia in 1999... Began coaching career in 1988 at tiny Trinity College in suburban Chicago, starting the football program from the ground up as the 1st coach in program history...Part of Super Bow winner with Chicago as a player and Indianapolis as an assistant coach...Born April 3, 1959 in Columbus, MS.

Mike Zimmer- Named Vikings Head Coach on January 15, 2014... Went 7-9, including a 5-3 record at TCF Bank Stadium, in his first season as a head coach in 2014... A 21-year NFL coaching veteran, had served as a defensive coordinator for the previous 14 seasons for Cincinnati (2008-13), Atlanta (2007) and Dallas (2000-06)... Has been apart of 11 playoff teams in his NFL tenure and teams that have won 7 Division titles...Coached the Cowboys DBs when the team won Super Bow XXX over Pittsburgh aper of the page o profession at Missouri where he served as an assistant from 1979-80. Played QB and then later LB at Illinois State...Has 3 children, son Adam and daughters Corri and Marki. Adam serves as the Vikings LBs coach. Wife, Vikki, passed in 2009...Bom june 5, 1956 in Peoria, IL.

VIKINGS TEAM GUIDE | 239

EXECUTIVES

COACHES

STAFF

PLAVERS

ROOKIES

2014 SEASON

RECORDS

VIKINGS ALL-TIME COACHING STAFFS

ΗΓΑΠ ΓΟΔΓΗ Norm Van Brocklin

1961-66

Walt Yowarsky, Darrel Brewster (1961-63), Harry Gilmer (1961-64), Stan West (1961-63), Tom McCormick (1963-66), Marion Campbell (1964-66), Lew Carpenter (1964-66), Jack Faulkner (1965), Jim Carr (1966). 1967-83

Buster Mertes, John Michels, Jim Carr (1967-68, 1978-81), Bob Hollway 1967-70, '78-83), Jerry Burns (1968-83), Neill Armstrong (1969-77), Jack Patera (1969-75), Jocko Nelson (1971-78), Buddy Ryan (1976-77), Murray Warmath (1978-79), Floyd Reese (1979-83), Les Steckel (1979-83), Tom Cecchini (1980-83), Jed Hughes (1982-83)

Les Steckel 1984

Tom Batta, Raymond Berry, Bud Bjornaraa, Dean Brittenham, Jerry Burns, Ross Fichtner, Bob Hollway, Bob Leahy, Buster Mertes, John Michels, Dan Radakovich, Floyd Reese, Dick Rehbein, Mike Sweatman. 1985

Bud Grant

Tom Batta, Jerry Burns, Pete Carroll, Bob Hollway, John Michels, Floyd Reese, Dick Rehbein, Marc Trestman, Paul Wiggin.

lerry Burns 1986-91

Tom Batta, John Michels, Dick Rehbein, Paul Wiggin, Pete Carroll (1986-89), Bob Hollway (1986), Monte Kiffin (1986-89, '91), Floyd Peters (1986-90), Bob Schnelker (1986-90), Marc Trestman (1986, '89-91), John Brunner (1987-91), Rollie Dotsch (1987), Jerry Brown (1988-91), Maxie Baughan (1989-91), Tom Moore (1989-91).

Dennis Green

1992-2001 (Mike Tice coached last game of 2001)

Dennis Green (1992-01), Steve Wetzel (1992-01), Tom Batta (1992-93), Jack Burns (1992-93), Brian Billick (1992-98), Tony Dungy (1992-95), Monte Kiffin (1992-94), Iohn Michels (1992-93), Tom Moore (1992-93), Willie Shaw (1992-93, 2001), John Teerlinck (1992-94), Tyrone Willingham (1992-94), Mike Wolf (1992-94), Linis Foerster (1993-95), Cail Hargrave (1994-200), Foge Fazio (1995-93), John Levra (1995-97), Chip Myers (1995-98), Ray Sherman (1995-97, '93), Elf Friday (1996-98), Tom Olivaotti (1996-98), Mike Tei (1995-200), Deve Atkins (1997-99), Walde Harman (1979-98), Hubbard Alexander (1983-99), Andre 2000), Deve Atkins (1997-99), Walde Harman (1979-98), Hubbard Alexander (1983-99), Andre 2000), Deven Color, Sherman Lewis (2000-01), Alex Wood (1999-2001), Fed von Appen (2000-01), John Fontes (2000-01), Fed von Appen (2000), Brian Baker (2001), Gary Zauner (1994-01), Trent Walters (1994-01), Keith Rowen (1994-96), Jerry Rhome (1994), Mark Asanovich (1995). Mike Tice

2002-05

2014-15

Charlie Baggett (2002-04), Brian Baker (2002-05), Pete Bercich (2002-05), Ted Cottrell (2004-05), Dean Dalton (2002-05), Mark Ellis (2004-05), Jay Hayes (2002), Chuck Knox, Jr. (2002-05), Daryl Lawrence (2002-03), Scott Linehan (2002-04), Steve Loney (2002-05), George O'Leary (2002-03), Jim Panagos (2002-05), Willie Shaw (2002-03), John Tice (2002-05), Steve Wetzel (2002-03), Alex Wood (2002), Randy Hanson (2003-05), Kevin Ross (2003-05), Kurtis Shultz (2004-05), Rusty Tiliman (2003-05), Wes Chandler (2005), Foge Fazio (2005), Rich Olson (2005), Jerry Rhome (2005).

Brad Childress, Leslie Frazier 2006-10 (Frazier coached last 6 games of 2010)

Juney Barnett (2006-10), Darrell Bevell (2006-10), Eric Bieniemy (2006-10), Brendan Daly (2006-08), Karl Dunbar (2006-10), Paul Ferraro (2006-08), Ryan Ficken (2007-10), Lesie Frazier (2007-10), Jason Glenn (2009), Jim Hueber (2006-10), Jeff Imarrura (2006-10), Imimie Johnson (2006-10), Tom Kanavy (2006-10), Derek Mason (2007-90), Gay Matchett (2006), Paul Morris (2006-10), Brian Murphy (2006-10), Leda O'Shea (2006-08), Fred Pagac (2006-10), Derek Mason (2007-90), Gay Matchett (2006), Paul Morris (2006-10), Brian Murphy (2006-10), Cado O'Shea (2006-08), Fred Pagac (2006-10), Brook Paul 10), Biron Reynolds (2003-10), Kevin Rogers (2006-10), Matt Sheldon (2010), Ryan Silverfield (2008-10), Kevin Stefanski (2006-10), Ceorge Stewart (2007-10), Martin Streight (2006-1), Mitter Tomint (2006), Chris White (2009-10), Dev Woods (2006-10), Darrell Wyatt (2006-) 2011-13

Leslie Frazier

Juney Barnett (2011), Brendan Daly (2012-13), Jeff Davidson (2011-13), Karl Dunbar (2011), Ryan Ficken (2011-13), Jeff Howard (2013) Jeff Imamura (2011-13), Craig Johnson (2011-13), Jimmie Johnson (2011-13), Tom Kanavy (2011-13), Kilnt Kubiak (2013), Aaron McLaurin (2012-13), Bill Musgrave (2011-13), Fied Pagac (2011-13), Mike Priferf (2011-13), Diron Reynolds (2011-13), James Saxon (2011-13), Matt Sheldon (2011), Ryan Siberfield (2011-13), Mike Singletary (2011-13), Kevin Stefanski (2011-13), George Stewart (2011-13), Matti Streight (2011-13), Cameron Turmer (2011-12), Chris White (2011-12), Alan Williams (2012-13), De Woods (2011-13).

Mike Zimmer

Robb Akey (2014), Jeff Davidson, George Edwards, Ryan Ficken, Hank Fraley, Jonathan Gannon, Jerry Gray, Jeff Howard, Jeff Hurd, Andrew Janocko (2015), Klint Kubiak (2014), Evan Marcus, Andre Patterson, Drew Petzing, Mike Priefer, Robert Rodridguez (2015), Kevin Stefanski, George Stewart, Norv Turner, Kirby Turner, Kirby Wilson, Adam Zimmer.

VIKINGS ALL-TIME ASSISTANT COACHES ROSTER

Akey, Robb, 2014 Alexander, Hubbard, 1998-99 Armstrong, Neill, 1969-77 Atkins, Dave, 1997-99 Asanovich, Mark, 1995 Baggett, Charlie, 2000-04 Baker, Brian, 2001-03 Barnett, Juney, 2006-11 Batta, Tom, 1984-93 Baughan, Maxie, 1989-91 Bercich, Pete, 2002-05 Berry, Raymond, 1984 Bevell, Darrell, 2006-10 Bieniemy, Eric, 2006-10 Billick, Brian, 1992-98 Bjornaraa, Bud, 1984 Brewster, Darrel, 1961-63 Brittenham, Dean, 1984 Brown, Jerry, 1988-91 Brunner, John, 1987-91 Burns, Jerry, 1968-85 Burns, Jack, 1992-93 Campbell, Marion, 1964-66 Carpenter, Lew, 1964-66 Carr, Jim, 1966-68; 1978-81 Carroll, Pete, 1985-89 Cecchini, Tom, 1980-83 Cotttrell, Ted, 2004-05 Dalton, Dean, 1999-2005 Daly, Brendan, 2006-08; '12-13 Davidson, leff, 2011-14 Dotsch, Rollie, 1987 Dunbar, Karl, 2006-11 Dungy, Tony, 1992-95 Edwards, George, 2014 Ellis, Mark, 2004-05 Faulkner, Jack, 1965 Fazio, Foge, 1995-99, 2005 Ferraro Paul 2006-08 Fichtner, Ross, 1984 Ficken, Ryan, 2007-14 Foerster, Chris, 1993-95

Fontes, John, 2000 Fraley, Hank, 2014 Frazier, Leslie, 2007-10 Friday, Jeff, 1996-98 Gannon, Ionathan, 2014 Gilmer, Harry, 1961-64 Glenn, Jason, 2009 Gray, Jerry, 2014 Hanson, Randy, 2003-05 Hargrave, Carl, 1994-2001 Harman, Wade, 1997-98 Hayes, Jay, 2002 Hollway, Bob, 1967-70; '78-86 Howard, Jeff, 2013-14 Hueber, Jim, 2006-10 Hughes, Jed, 1982-83 Hurd, Jeff, 2014 Imamura, Jeff, 2006-13 Johnson, Craig, 2011-13 Johnson, limmie, 2006-13 Kanavy, Tom, 2006-13 Kasper, John, 1999 Kiffin, Monte, 1986-89; '91-94 Knox, Jr., Chuck, 2000-05 Kubiak, Klint, 2013-14 Lawrence, Daryl, 2000-03 Leahy, Bob, 1984 Levra, John, 1995-97 Lewis, Sherman, 2000-01 Linehan, Scott, 2002-04 Lonev, Steve, 2002-05 Mason, Derek, 2007-09 Marcus, Evan, 2014 Matchett, Clay, 2006 McCormick, Tom, 1963-66 McLaurin, Aaron, 2012-13 Mertes, Buster, 1967-84 Michels, John, 1967-93 Moore, Tom, 1989-93 Morris, Pat, 2006-10 Murphy, Brian, 2006-10 Musgrave, Bill, 2011-13

Myers, Chip, 1995-98 Nelson, Jocko, 1971-78 O'Leary, George, 2002-03 O'Shea, Chad, 2006-08 Olivadotti, Tom, 1996-99 Olson, Rich, 2005 Pagac, Fred, 2006-13 Panagos, Jim, 2002-05 Patera, Jack, 1969-75 Patterson, Andre, 1998-99, 2014 Peters, Floyd, 1986-90 Petzing, Drew, 2014 Polian, Dennis, 2009-10 Priefer, Mike, 2011-14 Radakovich, Dan, 1984 Reese, Floyd, 1979-85 Rehbein, Dick, 1984-91 Reynolds, Diron, 2009-13 Rhome, Jerry, 1994, 2005 Rogers, Kevin, 2006-10 Ross, Kevin, 2003-05 Rowen, Keith, 1994-96 Ryan, Buddy, 1976-77 Saxon, James, 2011-13 Schnelker, Bob, 1986-90 Sheldon, Matt, 2010-11 Shultz, Kurtis, 2004-05 Shaw, Willie, 1992-93; '01-02 Sherman, Ray, 1995-97; '99 Silverfield, Ryan, 2008-13 Singletary, Mike, 2011-13 Solomon, Richard, 1992-2001 Steckel, Les, 1979-83 Stefanski, Kevin, 2006-14 Stewart, George, 2007-14

Streight, Martin, 2006-13 Sweatman, Mike, 1984 Teerlinck, John, 1992-94 Thomas, Emmitt, 2000-01 Tice, John, 1999-2005 Tice, Mike, 1996-2001 Tillman, Rusty, 2003-05 Tomlin, Mike, 2006 Trestman, Marc, 1985-86; '89-91 Turner, Cameron, 2011-12 Turner, Scott, 2014 Turner, Norv, 2014 von Appen, Fred, 2000 Walters, Trent, 1994-2001 Warmath, Murray, 1978-79 White, Chris, 2009-12 West, Stan, 1961-63 Wetzel, Steve, 1992-2003 Wiggin, Paul, 1985-91 Williams, Alan, 2012-13 Willingham, Tyrone, 1992-94 Wilson, Kirby, 2014 Wolf, Mike, 1992-94 Wood, Alex, 1999-2002 Woods, Joe, 2006-13 Wyatt, Darrell, 2006 Yowarsky, Walt, 1961-66 Zauner, Gary, 1994-2001 Zimmer, Adam, 2014

LONGEST TENURED VIKINGS COACHES					
Years	Coach	Position			
26	. John Michels Offensive Coordinator,	OL, RBs			
24	Jerry Burns Offensive Coordinator,	Head Coach			
18	. Bud Grant	Head Coach			
18	. Buster Mertes	RBs			
14	Bud Grant Buster Mertes Bob HollwayDefensive	Coordinator			

EXECUTIVES

DACHES

ROOKIES

PLAYOFF RECORDS

HISTORY

EXTRA POINTS

VIKINGS RESULTS YEAR-BY-YEAR

ALL-TIME RECORD: REGULAR SEASON 438-374-10 / POST SEASON 19-27 OVERTIME 22.20 10/13 L 28 Green Bay (42,567) 37 24 10

at L.A. Rams (30,555)

at Detroit (44,509)

L.A. Rams (33,567)

Detroit (28,763)

Head Coach: Norm Van Brocklin

8/8 W 21 N.Y. Giants (31,581)

8/29 W 34 at L.A. Rams (39,938)

9/13 W 34 Baltimore Colts (35,563)

10/4 W 24 at Green Bay (42,327)

10/18 W 30 Pittsburgh (39,873)

11/29 W 34 L.A. Rams (31.677)

12/13 W 41 at Chicago (46,486)

355

Preseason (5-0)

Regular Season (7-7)

12/6 W 30 at N.Y. Giants (62,802)

Head Coach: Norm Van Brocklin

8/20 W 35 Philadelphia (43,125)

8/14 W 31 Pittsburgh at Atlanta (39,240)

8/28 W 20 Washington at Charlotte, NC

9/11 W 24 N.Y. Giants at Omaha (14,250)

Finish: Tied 5th in NFL Western Conference 16 at Baltimore Colts (56,562)

at Cleveland (83,505)

21 Baltimore Colts (47,426)

13 Green Bay (47,426)

29 at Detroit (45,420)

12/19 W 24 at Chicago (46,604)

24 San Francisco (40.306)

at Green Bay (40,852)

W 57 Dallas at Birmingham (41,500)

(20 426)

29 Detroit (46.826)

W 38 at L.A. Rams (36,755)

W 40 N.Y. Giants (44,283)

37 Chicago (47,426)

10/24 W 42 at San Francisco (42.680)

W 24 L.A. Rams (47,426)

20 Detroit (40.840)

13 Green Bay (44,278)

W 24 San Francisco (40,408)

23 at Detroit (48,291)

Regular Season (8-5-1)

9/20 L 28 Chicago (41,387)

at Chicago (47,249)

at Green Bay (42,327)

Baltimore Colts (33,136)

at Baltimore Colts (54,122)

at Philadelphia (54,403)

W 24 St. L Cards at Atlanta (9,500)

Finish: Tied 2nd in NFL Western Conference

13 at L.A. Rams (50.009)

at San Francisco (31,845)

14 at Baltimore Colts (60.213)

8/22 W 24 San Fran. at Salt Lake (20,207)

9/5 W 21 Philadelphia at Hershey (9,212)

27

28

13

28

37

31

17

41

13

7

10

21

23

20

74

34

77

23

74

10

77

47

7

17

23

13

21

14

21

21

16

17

9

35

31

35

14

45

41

17

13

41

38

45

24

7

17

403

296

390

10/20 L

10/27 L

11/3 W 21

11/10 L 7

11/17 34

12/1 Т 17

12/8

12/15 W 34

1964

8/15

10/11 I

11/1 1

11/8

11/22 Т

1965

9/3

9/19 1

9/26 1

10/3

10/9

10/17 L

11/7

11/14 L

11/21

10/31 W 27

L 11/28

L 19 12/5

L 12/12 W

383

11/15 L

10/25 W 27

52 9/27 1

407

11/24 W 34

10

309

Preseason (5-0)

1301						
Head Coach: Norm Van Brocklin						
Preseason (0-5)						
8/5	L	13	Dallas at Sioux Falls (4,954)	38		
8/18	L	3	at Baltimore Colts (10,203)	13		
8/26	L	10	San Fran. at Portland (27,044)	14		
9/2	L	7	Chicago at Cedar Rapids (12,50	0) 30		
9/10	L	17	L.A. Rams (27,982)	21		
			son (3-11)			
Finis	h: 7	th ir	n NFL Western Conference			
9/17	W	37		13		
9/24	L	7	at Dallas (12,992)	21		
10/1		33		34		
10/8	L	0	Dallas (33,070)	28		
10/15	L	24	San Francisco (34,415)	38		
10/22		7	Green Bay (42,007)	33		
10/29	L	10	at Green Bay (Milw.) (44,112)	28		
11/5	L	17	at L.A. Rams (38,594)	31		
11/12	W	28	Baltimore Colts (38,010)	20		
11/19	L	10	Detroit (32,296)	37		
11/26	L	28	at San Francisco (43,905)	38		
12/3	W	42	L.A. Rams (30,068)	21		
12/10	L	7	at Detroit (42,655)	13		

12/17 L 1962

285

Head Coach: Norm Van Brocklin Preseason (2-3) ----- -+ Conttle (22 E00)20

35 at Chicago (34,539)

0/11	L	24	Sall Fidilusco di Sedille (22,50	
8/18	L	24	L.A. Rams at Portland (23,544)	
8/25	L	21		0) 24
9/2	W	24	Baltimore Colts (29,544)	13
9/8	W	45	Dallas at Atlanta (12,500)	26
			son (2-11-1)	
Finis	h: 6	th iı	n NFL Western Conference	
9/16	L	7	at Green Bay (38,669)	34
9/23	L	7	Baltimore Colts (30,787)	34
9/30	L	7	at San Francisco (38,407)	21
10/7	L	0	Chicago (33,141)	13
10/14	L	21	Green Bay (41,475)	48
	W	38	at L.A. Rams (33,071)	14
10/28	W	31	Philadelphia (30,071)	21
11/4	L	31	at Pittsburgh (14,642)	39
11/11	L	30	at Chicago (46,984)	31
11/18		6	Detroit (31,257)	17
11/25		24	L.A. Rams (26,728)	24
12/2	L	12	San Francisco (33,076)	35
12/9	L	23	at Detroit (42,256)	37
12/16	L	17	at Baltimore Colts (53,645)	42
	- 2	254		410
1963				
Head	l Co	ach	: Norm Van Brocklin	
Prese	aso	n (4	-1)	
8/10	W	43	San Francisco at Portland, OR (20,837)	28
8/17	W	27	at L.A. Rams (42,966)	3
8/25	W	17	N.Y. Giants (29,815)	16
8/31	L	27	Philadelphia at Hershey, PA (15,8	61)34

8/31	L	27	Philadelphia at Hershey, PA (1	5,861)34
9/6	W	35	at St. Louis (30,842)	0
Regu	lar	Sea	son (5-8-1)	
Finis	h: T	ied -	4th in NFL Western Con	ference
9/15	W	24	at San Francisco (30,781)	20
9/22	L	7	Chicago (33,923)	28
9/29	W	45	San Francisco (28,567)	14
10/6	1	14	St. Louis Cards (30.220)	56



The Vikings went 87-24-1 and played in 4 Super Bowls in a 8-season span from 1969-76.

VIKINGS TEAM GUIDE	241

	ER	ГІМ	IE 22-20-3	
1966		h	Norm Ven Breeklin	
Head Prese			: Norm Van Brocklin	
8/6	T		Detroit at New Orleans (38,500)	6
8/13	W		Pittsburgh at Portland (21,228)	
8/20	W		L.A. Rams (40,270)	10
8/26	W	30	Washington at Clev. (83,414)	27
9/2	Ļ	24	at Dallas (58,316)	28
Regu Finis	h: T	sea: ied	son (4-9-1) 6th in NFL Western Confere	nre
9/11		20	at San Francisco (29,312)	20
9/18	L	23	Baltimore Colts (47,426)	38
9/25 10/2	L	17	at Dallas (64,116)	28
10/2	L	10	Chicago (47,426)	13
10/16	W	35	L.A. Rams (4/,426)	7 20
10/25	Ŵ	28	San Francisco (45 077)	20
11/6	w	20	at Green Bay (50.861)	17
11/13	L	31	Detroit (43,939)	32
11/20	L	6	Lhicago (47,426) L.A. Rams (47,426) at Baltimore Colts (60,238) San Francisco (45,077) at Green Bay (50,861) Detroit (43,939) at L.A. Rams (38,775) Green Bay (47,426)	21
11/27	L			28
12/4 12/11 12/18	L	13	Atlanta (37,117)	20
12/11	VV	28	at Detroit (43,022) at Chicago (45,191)	16 41
12/10		20 292		304
1967				
Head	l Co	ach	: Bud Grant	_
Prese	aso	n (2	!-3)	
8/12	W	34	Philadelphia at Tulsa (24,500) at Denver (31,850) N.Y. Giants at New Haven (43,584	0
8/18	L	9	at Denver (31,850)	14
8/2/ 9/2	W	5 10	N.Y. Giants at New Haven (43,584 Atlanta at Cleveland (84,236)	+) 21 3
9/10	1	14	Atlanta at Cleveland (84,236) Cleveland (40,012)	42
	lar	Sea	son (3-8-3)	
Finis	h: 4	th i	n NFL Central	
	L	21	San Francisco (39,638)	27
9/22	L	3	at L.A. Rams (52,255)	39
10/1	L.	7	at L.A. Kallis (22,255) Chicago (44,868) St. Louis Cards (40,017) at Green Bay (Milw.) (49,601) Baltimore Colts (47,653) at Atlanta (52,855) N.Y. Giants (44,960) Detroit (40,032) at Oleveland (68,431) at Dirtshyndor (23,773)	17 34
10/0	Ŵ	10	at Green Bay (Milw.) (49 601)	7
10/13	т	20	Baltimore Colts (47 693)	20
10/29	Ĺ	20	at Atlanta (52.859)	21
11/5	W	27	N.Y. Giants (44,960)	24
11/12	Т	10	Detroit (40,032)	10
11/19	L W	10	at Cleveland (68,431)	14
, 20	W L		ac mesoargn (Esims)	27
12/3 12/10	T	10	Green Bay (47,693) at Chicago (40,110)	30 10
12/17	Ĺ	3	at Detroit (44,874)	14
		233		294
1968				
			: Bud Grant	
Prese	aso	n (3	Kansas City (AE 229)	12
8/10 8/17	۱۸/	20	Kansas City (45,228) at Denver (20,901)	13 16
8/24	w	52	Philadelphia (41,229)	10
9/1	L	28	at St. Louis Cards (25,233)	31
9/6	W	20	New Orleans	17
_		_	at Shreveport, LA (23,000)	
			son (8-6) Central Champions	
9/14	W	47	Atlanta (45 563)	7
9/22	w	26	Atlanta (45,563) at Green Bay (Milw.) (49,346) Chicago (47,644)	13
9/29	L	17	Chicago (47,644)	27
10/6	W	24	Detroit (44,289)	10
10/13	L	17	at New Orleans (71,105)	20
10/20	L	7	Dallas (47,644)	20
10/2/ 11/2		24 27	at cilledge (40,562) Washington (47 644)	26 14
11/10	W	14	Green Bay (47 644)	14
11/17	w	13	Detroit (44,289) at New Orleans (71,105) Dallas (47,644) at Chicago (46,552) Washington (47,544) Green Bay (47,544) at Detroit (48,654) at Baltimore Colts (60,238)	6
	Ľ			21
12/1	L	3	L.A. Rams (47,644)	31
12/8	W	30	at San Francisco (29,049)	20
12/15		24	at Philadelphia (54,530)	17
Mach		282		242
vvest (Morr	ern 10ri	LOF 1 5+	i ference Championship adium, Baltimore, MD)	
12/22	L	14	Baltimore Colts (60,238)	24
NFL I	Play	off	Bowl	
(Oran	ge l	Bow	I, Miami, FL)	
			Dallas (22,961)* n game do not count	17
15tati	stice	tron	n game do not count	

*Statistics from game do not count.

HISTORY

EXECUTIVES

1969

KICKOFF

EXECUTIVES

COACHES

STAFF

Head	l Co	ach	: Bud Grant	
Prese	aso	n (5	-1)	
8/2	W	45	Miami at Tampa (37,219)	10
8/9	W	26	Denver (45,916)	6
8/23	W	41	St.L. Cards at Memphis (34,417)) 13
8/30	L	21	N.Y. Jets at Winston-Salem (31,50	0)24
9/6	W	28	N.Y. Giants (47,900)	27
9/13	W	23	Cleveland at Akron (28,561)	16
			son (12-2)	
Finis	h: N	IFL (Central Champions	
9/21	L	23		24
9/28		52	Baltimore Colts (47,900)	14
10/5			Green Bay at U. of MN (60,740)	7
10/12			at Chicago (45,757)	0
10/19		27	at St. Louis Cards (49,430)	10
10/26		24	Detroit (47,900)	10
11/2	W		Chicago (47,900)	14
11/9		51	Cleveland (47,900)	3
11/16		9	at Green Bay (Milw.) (48,321)	7
11/23	W	52	Pittsburgh (47,202)	14
11/27	W	27	at Detroit (57,906)	0
12/7	W	20	at L.A. Rams (80,430)	13
12/14	W	10	San Francisco (43,028)	7
12/21	L	3	at Atlanta (52,872)	10
		379		133
West	ern	Cor	ference Championship	

(Metropolitan Stadium, Bloomington, MN) 12/27 W 23 L.A. Rams (47,900) NFL Championship (Metropolitan Stadium, Bloomington, MN)

1/4//0 VV 2/ 1	_ieveland (47,900)
Super Bowl IV	
(Tulane Stadiu	ım, New Orleans, LA)
1/11/70 L 7 I	Cansas City (80,562)



Behind the play of QB Joe Kapp, the 1969 Vikings won the final NFL Championship before the merger and advanced to Super Bowl IV.

1970				
			: Bud Grant	
Prese				
8/8	L		New Orleans at Canton (17,932)	
8/15	L	13		20
			at Houston (44,563)	7
8/30				21
9/5	W			21
9/11	W		at Chicago (46,630)	30
			son (12-2)	
			Central Champions	
9/20		27	Kansas City (47,900)	10
	W	26	New Orleans (47,900)	0
	L	10	at Green Bay (Milw.) (47,967)	13
10/11			at Chicago (45,485)	0
10/18				13
10/26			L.A. Rams (47,900)	3
		30	at Detroit (58,210)	17
11/8			at Washington (50,415)	10
11/15			Detroit (47,900)	20
11/22			Green Bay (47,900)	3
11/29			at N.Y. Jets (62,333)	20
12/5			Chicago (47,900)	13
12/13		35	at Boston (37,819)	14
12/20			at Atlanta (57,992)	7
	2	335		143
NFC I	Divi	sior	al Playoffs	
(Metri	opol	itan	Stadium, Bloomington, MN)	
12/27	L	14	San Francisco (46,050)	17
1971				
Head			: Bud Grant	
8/8				17
	W		New England at U of M (31,813) at San Diego (49,267)	7
8/14				14
8/21	W	34	Chicago (47,900)	14

8/28	W	26	at Pittsburgh (46,276)	21
9/4	L W	7	at Denver (43,000)	14
9/11	W	24	Miami (47,900)	0
Regu			son (11-3) Central Champions	
9/20	N/	16	at Detroit (54 419)	13
9/26	ï	17	at Detroit (54,418) Chicago (47,900)	20
10/3	Ŵ	19	Buffalo (47.900)	0
10/10	W	13	Chicago (47,900) Buffalo (47,900) at Philadelphia (65,258) at Green Bay (55,258) Baltimore Colts (49,784) at N.Y. Giants (62,829)	Ō
10/17	W	24	at Green Bay (56,263)	13
10/25	W	10	Baltimore Colts (49,784)	3
10/31	W	17	at N.Y. Giants (62,829)	10
11/7	L	9	San Francisco (49,784)	13
11/14	W	5	Baltimore Colts (49,784) at N.Y. Giants (62,829) San Francisco (49,784) Green Bay (49,784) at New Orieans (83,130) Atlanta (49,784) at San Diego (54,505) Detroit (49,784) at Chirano (55.049)	0
11/21	W	23	at New Urleans (83,130)	10
11/28 12/5 12/11 12/19	VV I	24	Atlanta (49,784)	7 30
12/1	Ŵ	29	Detroit (49 784)	10
12/19	Ŵ	27	at Chicago (55,049)	10
		245		139
NFC	Divi	sion	al Playoffs	
			Stadium, Bloomington, MN)	
12/25	L	12	Dallas (49,100)	20
1972				
Head	l Co	ach	: Bud Grant	
Prese				
8/12	W		San Diego (47,900)	13
8/18	L		at Buffalo (41,006)	21
8/26			at Cleveland (70,583)	17
9/4 9/10	L	10	Houston (47,900) at Miami (74,298)	14 21
			son (7-7)	21
			n NFC Central	
9/18			Washington (47,900)	24
9/24	W	34	at Detroit (54,418)	10
10/1	L	14		16
10/1 10/8	L	17	Miami (47,900) St. Louis Cards (49,784)	19
10/15	W	23	at Denver (51,656)	20
10/23	L	10	at Chicago (55,701)	13
10/29	W	27	at Green Bay (56,263)	13
11/5	W	37	New Orleans (49,784)	6
11/12	W	16	Detroit (49,/84)	14
11/19	VV	45	at L.A. Rams (77,982)	41 23
12/3	L W	22	St. Louis Cards (49,784) at Denver (51,656) at Chicago (55,701) at Green Bay (56,263) New Orleans (49,784) Detroit (49,784) at L.A. Rams (77,982) at Pittsburgh (50,348) Chicaon (49,784)	10
12/10		23	Chicago (49,784) Green Bay (49,784)	23
	1			20
12/16		17	at San Francisco (61,214)	20 252
12/16				20 252
		17		
12/16 1973		17 301		
12/16 1973	l Co	17 301 ach	at San Francisco (61,214) : Bud Grant	
12/16 1973 Head Prese 8/11	d Co easo W	17 301 ach n (5 10	at San Francisco (61,214) : Bud Grant -0) Pittsburgh (46,619)	252
12/16 1973 Head Prese 8/11 8/18	d Co easo W W	17 301 ach m (5 10 13	at San Francisco (61,214) : Bud Grant -0) Pittsburgh (46,619) at Kansas City (72,676)	252 6 10
12/16 1973 Head <i>Prese</i> 8/11 8/18 8/25	d Co easo W W	17 301 ach <i>n (5</i> 10 13 24	at San Francisco (61,214) : Bud Grant -0) Pittsburgh (46,619) at Kansas City (72,676) at Carlor (27,515)	252 6 10 10
12/16 1973 Head Prese 8/11 8/18 8/25 8/31	d Co easo W W	17 301 ach <i>n (5</i> 10 13 24	at San Francisco (61,214) : Bud Grant -0) Pittsburgh (46,619) at Kansas City (72,676) at Carlor (27,515)	252 6 10 10 17
12/16 1973 Heac Prese 8/11 8/18 8/25 8/31 9/8	d Co easo W W	17 301 ach <i>n (5</i> 10 13 24	at San Francisco (61,214) : Bud Grant -0) Pittsburgh (46,619) at Kansas City (72,676) at Carlor (27,515)	252 6 10 10
12/16 1973 Head Prese 8/11 8/18 8/25 8/31 9/8 Regu	d Co easo W W W W W	17 301 ach 10 13 34 20 24 5eos	at San Francisco (61,214) : Bud Grant -0) Pittsburgh (46,619) at Sanasa City (72,676) at Oakland (57,515) Miami (46,619) at San Diego (42,007) son (12-2)	252 6 10 10 17
12/16 1973 Heac <i>Prese</i> 8/11 8/18 8/25 8/31 9/8 Regu <i>Finis</i>	d Co asa W W W W Iar	17 301 ach 10 13 34 20 24 Seas	at San Francisco (61,214) : Bud Grant -0) Pittsburgh (46,619) at Castas City (72,676) at Castand (57,515) Miami (46,619) at San Diego (42,007) son (12-2) Zentral Champions	6 10 10 17 16
12/16 1973 Head Prese 8/11 8/18 8/25 8/31 9/8 Regu Finis 9/16 9/23	W W W W W W Ular M th: N W W	17 301 ach 10 13 34 20 24 Seas	at San Francisco (61,214) : Bud Grant -0) Pittsburgh (46,619) at Castas City (72,676) at Castand (57,515) Miami (46,619) at San Diego (42,007) son (12-2) Zentral Champions	252 6 10 10 17 16
12/16 1973 Head Prese 8/11 8/18 8/25 8/31 9/8 Regu Finis 9/16 9/23	H Co easa W W W W W M alar W W W W W	17 301 ach n (5 10 13 34 20 24 5eas 1FC (24 22 11	at San Francisco (61,214) : Bud Grant -0) Pittsburgh (46,619) at Kansas City (72,676) at Coaliand (57,515) Miami (46,619) at San Diego (42,007) son (12-2) Central Champions Oakland (46,619) at Chicago (55,701) Creen Bay (48, 503)	252 6 10 10 17 16 13
12/16 1973 Heac Prese 8/11 8/18 8/25 8/31 9/8 Regu Finis 9/16 9/23 9/30 10/7	H Co asa W W W W W W W M I I ar M N W W W W W W W W	17 301 ach n (5 10 13 34 20 24 5eas IFC (24 22 11 23	at San Francisco (61,214) : Bud Grant -0) Pittsburgh (46,619) at Kansas City (72,676) at Coaliand (57,515) Miami (46,619) at San Diego (42,007) son (12-2) Central Champions Oakland (46,619) at Chicago (55,701) Creen Bay (48, 503)	252 6 10 10 17 16
12/16 1973 Heac Prese 8/11 8/18 8/25 8/31 9/8 Regu Finis. 9/16 9/23 9/30 10/7	I Co casa W W W W W Ular M W W W W W W W	17 301 301 301 30 10 13 34 20 24 5eas 17 20 24 22 11 23	at San Francisco (61,214) : Bud Crant -0) Pittsburgh (46,619) at Kansas City (72,676) at Oakland (57,515) Miami (46,619) at San Diego (42,007) son (12-2) Central Champions Oakland (46,619) at Chicago (55,701) Green Bay (48,503) at Detroit (54,418)	252 6 10 10 17 16 13 3 9 13
12/16 1973 Heac Prese 8/11 8/18 8/25 8/31 9/8 Regu Finis. 9/16 9/23 9/30 10/7	I Co casa W W W W W Ular M W W W W W W W	17 301 301 301 30 10 13 34 20 24 5eas 17 20 24 22 11 23	at San Francisco (61,214) : Bud Crant -0) Pittsburgh (46,619) at Kansas City (72,676) at Oakland (57,515) Miami (46,619) at San Diego (42,007) son (12-2) Central Champions Oakland (46,619) at Chicago (55,701) Green Bay (48,503) at Detroit (54,418)	252 6 10 10 17 16 13 3 9 13 21
12/16 1973 Heac <i>Press</i> 8/11 8/18 8/25 8/31 9/8 <i>Regu</i> <i>Finis</i> 9/16 9/23 9/30 10/7 10/14 10/21	H Co casa W W W W W W W W W W W W W W W W W W	17 301 301 301 30 34 20 24 22 24 22 24 22 24 22 11 23 17 28	at San Francisco (61,214) : Bud Grant -0) Pittsburgh (46,619) at Kanasa City (72,676) at Cakland (57,515) Miami (46,619) at San Diego (42,007) son (12-2) Central Champions Dakland (46,619) at Chicago (55,701) Green Bay (48,503) at Detroit (54,418) at San Francisco (59,359) Philadelphia (48,503)	252 6 10 10 17 16 13 3 9 13 21 9
12/16 1973 Heac <i>Press</i> 8/11 8/18 8/25 8/31 9/8 <i>Regu</i> <i>Finis</i> 9/16 9/23 9/30 10/7 10/14 10/21	H Co casa W W W W W W W W W W W W W W W W W W	17 301 301 301 30 34 20 24 22 24 22 24 22 24 22 11 23 17 28	at San Francisco (61,214) : Bud Grant -0) Pittsburgh (46,619) at Kanasa City (72,676) at Cakland (57,515) Miami (46,619) at San Diego (42,007) son (12-2) Central Champions Dakland (46,619) at Chicago (55,701) Green Bay (48,503) at Detroit (54,418) at San Francisco (59,359) Philadelphia (48,503)	252 6 10 10 10 17 16 13 3 9 13 21 9 3
12/16 1973 Heac <i>Press</i> 8/11 8/18 8/25 8/31 9/8 <i>Regu</i> <i>Finis</i> 9/16 9/23 9/30 10/7 10/14 10/21	H Co casa W W W W W W W W W W W W W W W W W W	17 301 301 301 30 34 20 24 22 24 22 24 22 24 22 11 23 17 28	at San Francisco (61,214) : Bud Grant -0) Pittsburgh (46,619) at Kanasa City (72,676) at Cakland (57,515) Miami (46,619) at San Diego (42,007) son (12-2) Central Champions Dakland (46,619) at Chicago (55,701) Green Bay (48,503) at Detroit (54,418) at San Francisco (59,359) Philadelphia (48,503)	252 6 10 10 17 16 13 3 9 13 21 9 3 7 7
12/16 1973 Heac <i>Press</i> 8/11 8/18 8/25 8/31 9/8 <i>Regu</i> <i>Finis</i> 9/16 9/23 9/30 10/7 10/14 10/21	H Co casa W W W W W W W W W W W W W W W W W W	17 301 301 301 30 34 20 24 22 24 22 24 22 24 22 11 23 17 28	at San Francisco (61,214) : Bud Grant -0) Pittsburgh (46,619) at Kanasa City (72,676) at Cakland (57,515) Miami (46,619) at San Diego (42,007) son (12-2) Central Champions Dakland (46,619) at Chicago (55,701) Green Bay (48,503) at Detroit (54,418) at San Francisco (59,359) Philadelphia (48,503)	252 6 10 10 17 16 13 3 9 13 21 9 3 7 20
12/16 1973 Heac <i>Press</i> 8/11 8/18 8/25 8/31 9/8 <i>Regu</i> <i>Finis</i> 9/16 9/23 9/30 10/7 10/14 10/21	H Co casa W W W W W W W W W W W W W W W W W W	17 301 301 301 30 34 20 24 22 24 22 24 22 24 22 11 23 17 28	at San Francisco (61,214) : Bud Grant -0) Pittsburgh (46,619) at Kanasa City (72,676) at Cakland (57,515) Miami (46,619) at San Diego (42,007) son (12-2) Central Champions Dakland (46,619) at Chicago (55,701) Green Bay (48,503) at Detroit (54,418) at San Francisco (59,359) Philadelphia (48,503)	252 6 10 10 17 16 13 3 9 13 21 9 3 3 7 7 20 13
12/16 1973 Heac <i>Press</i> 8/11 8/18 8/25 8/31 9/8 <i>Regu</i> <i>Finis</i> 9/16 9/23 9/30 10/7 10/14 10/21	H Co casa W W W W W W W W W W W W W W W W W W	17 301 301 301 30 34 20 24 22 24 22 24 22 24 22 11 23 17 28	at San Francisco (61,214) : Bud Grant -0) Pittsburgh (46,619) at Kanasa City (72,676) at Cakland (57,515) Miami (46,619) at San Diego (42,007) son (12-2) Central Champions Dakland (46,619) at Chicago (55,701) Green Bay (48,503) at Detroit (54,418) at San Francisco (59,359) Philadelphia (48,503)	252 6 10 10 17 16 13 3 9 13 21 9 3 7 20 3 7 20 13 27
12/16 1973 Heac <i>Press</i> 8/11 8/18 8/25 8/31 9/8 <i>Regu</i> <i>Finis</i> 9/16 9/23 9/30 10/7 10/14 10/21	H Co casa W W W W W W W W W W W W W W W W W W	17 301 301 301 30 34 20 24 22 24 22 24 22 24 22 11 23 17 28	at San Francisco (61,214) : Bud Grant -0) Pittsburgh (46,619) at Kanasa City (72,676) at Cakland (57,515) Miami (46,619) at San Diego (42,007) son (12-2) Central Champions Dakland (46,619) at Chicago (55,701) Green Bay (48,503) at Detroit (54,418) at San Francisco (59,359) Philadelphia (48,503)	252 6 10 10 17 16 13 3 9 13 21 9 3 7 20 3 7 20 13 27
12/16 1973 Heac <i>Press</i> 8/11 8/18 8/25 8/31 9/8 <i>Regu</i> <i>Finis</i> 9/16 9/23 9/30 10/7 10/14 10/21	1 Co 2050 W W W W W W W W W W W W W W W W W W	17 301 34 20 24 22 11 23 17 28 10 24 24 22 11 23 17 28 10 24 24 22 11 23 17 28 10 24 24 23 10 24 24 23 10 24 24 23 10 24 24 23 10 24 24 23 10 24 24 23 10 24 24 23 10 24 24 23 10 24 24 23 10 24 24 23 10 24 23 10 24 24 23 10 26 27 28 20 24 21 23 10 26 28 20 24 21 23 10 26 28 28 20 28 20 28 20 28 20 28 20 28 20 28 20 28 20 28 20 28 20 28 20 28 20 28 20 28 20 28 20 28 20 28 20 28 20 26 28 28 28 28 28 28 28 28 28 28	at San Francisco (61,214) : Bud Crant -0) Pittsburgh (46,619) at Kansas City (72,676) at Oakland (57,515) Miami (46,619) at San Diego (42,007) son (12-2) Central Champions Oakland (46,619) at Chicago (55,701) Green Bay (48,503) at Detroit (54,418)	252 6 10 10 17 16 13 3 9 13 21 9 3 7 20 3 7 20 13 27
12/16 1973 Heac Press 8/11 8/18 8/25 8/31 9/8 Regu Finis 9/23 9/30 10/7 10/14 10/21 11/4 11/11 11/19 12/2 12/8 12/16	1 Co 2050 WWWWWWWWWWWWWWWWWWWWWWWWWWWWWWWWWW	17 301 34 20 24 22 11 23 17 28 10 24 24 22 11 23 17 28 10 24 24 22 11 23 17 28 10 24 24 23 10 24 23 10 24 24 23 10 26 24 23 10 26 24 23 10 26 24 23 10 26 24 23 10 24 23 10 26 26 26 27 28 20 24 23 10 26 26 27 28 20 24 23 10 26 28 28 28 29 20 24 20 26 26 27 28 28 20 26 26 27 28 28 28 28 28 28 28 28 28 28	at San Francisco (61,214) : Bud Grant -0) Pittsburgh (46,619) at Kansas City (72,676) at Cakland (57,515) Miami (46,619) at San Diego (42,007) son (12-2) Central Champions Oakland (46,619) at Chicago (55,701) Green Bay (48,503) at Cartoris (54,418) at San Francisco (59,3159) Philadelphia (48,503) Cleveland (48,503) Cleveland (48,503) at Atlanta (50,850) Chicago (48,503) at Clinicani (59,580) at Clinicani (59,580) at Clinicani (59,580) at Clinicani (59,580) at Creen Bay (56,257) at N.Y. Giants (New Haven) (70, 0)	252 6 10 10 17 16 13 3 9 13 21 9 3 7 7 20 13 3 7 7 7 7 7 7 7 7 7 141) 7 7
12/16 1973 Heac Prese 8/11 8/18 8/25 9/16 9/23 9/30 9/30 9/30 9/10 10/7 10/74 10/74 10/74 11/19 11/25 12/2 12/16 NFC	1 Co 20 20 20 20 20 20 20 20 20 20 20 20 20 20 20 20 20 2	17 301 34 20 34 20 24 22 23 17 28 10 24 22 11 23 17 28 10 24 24 23 17 28 10 24 23 17 28 10 26 28 29 29 29 29 20 29 20 29 29 20 29 20 20 20 20 20 20 20 20 20 20	at San Francisco (61,214) : Bud Grant -0) Pittsburgh (46,619) at Kansas City (72,676) at Cakland (57,515) Miami (46,619) at San Diego (42,007) son (12-2) Centrol Champions Dakland (46,619) at Chicago (48,503) at Chicago (48,503) LA. Rams (48,503) LA. Rams (48,503) LA. Rams (48,503) LA. Rams (48,503) LA. Rams (48,503) Lotroit (48,503) at Atlanta (50,850) Chicago (48,503) at Cirennati (59,580) at Cirennati (59,580) at Cirennati (59,580) at Cirennati (59,580) at Cirennati (59,580)	252 6 10 10 17 16 13 3 9 13 21 9 3 7 7 20 13 3 7 7 7 7 7 7 7 7 7 141) 7 7
12/16 1973 Head 8/11 8/18 8/25 8/31 9/8 8/31 9/8 8/31 9/9 9/13 9/13 9/13 9/13 10/74 10/21 10/44 10/21 10/24 10/21 10/24 10/21 10/24 10/21 10/24 10/21 10/24 10/21 10/24	H Co asa W W W W W W W W W W W W W	17 301 34 34 20 24 24 22 11 23 17 28 10 24 24 22 11 23 17 28 10 26 28 14 31 0 31 4 5 6 5 6 5 6 5 6 5 6 5 6 5 6 5 6 5 6 5 6 5 6 5 6 5 6 5 6 5 6 5 6 6 5 6 6 5 6 6 5 6 6 6 5 6 6 6 6 6 6 6 6 6 6 6 6 6	at San Francisco (61,214) : Bud Grant -0) Pittsburgh (46,619) at Kansas City (72,676) at Cakland (57,515) Miami (46,619) at San Diego (42,007) son (12-2) Central Champions Oakland (46,619) at Chicago (55,701) Green Bay (48,503) at Cartoris (54,418) at San Francisco (59,3159) Philadelphia (48,503) Cleveland (48,503) Cleveland (48,503) at Atlanta (50,850) Chicago (48,503) at Clinicani (59,580) at Clinicani (59,580) at Clinicani (59,580) at Clinicani (59,580) at Creen Bay (56,257) at N.Y. Giants (New Haven) (70, 0)	252 6 10 10 17 16 13 3 9 13 21 9 3 7 7 20 13 3 7 7 7 7 7 7 7 7 7 141) 7 7
12/16 1973 Head 8/11 8/18 8/25 8/31 9/8 9/16 9/23 9/30 10/74 10/21 10/24 10/21 10/24 10/24 11/4 11/19 11/25 12/28 12/16 NFC I (Metr 12/22 NFC I NFC I MFC I NFC I MFC I NFC I N	d Co asso W W W W W W W W W W W W W W W W W W W	17 301 34 20 24 22 24 22 24 22 11 23 17 28 10 26 28 14 31 31 31 31 31 31 27 mitian 31 27 31 31 31 27 28 31 29 29 29 29 29 20 20 20 20 20 20 20 20 20 20	at San Francisco (61,214) : Bud Grant -0) Pittsburgh (46,619) at Kanass City (72,676) at Cakland (57,515) Miami (46,619) at San Diego (42,007) ison (12-2) Cartral Champions Oakland (45,619) at Chicago (55,701) Green Bay (48,503) at Detroit (48,503) Citeveland (48,503) Citeveland (48,503) Citeveland (48,503) Citeveland (48,503) Citeveland (48,503) Citeveland (48,503) Citeveland (48,503) at Cincinat (59,580) at	252 6 10 10 17 16 13 3 9 13 21 9 3 7 20 13 27 7 7 20 13 27 7 7 168
12/16 1973 Head Prese 8/11 8/18 8/25 8/31 9/30 9/30 9/30 9/30 9/16 9/12 9/30 10/7 10/74 10/72 10/74 10	I Co asso W	17 301 301 301 301 301 301 302 302 302 302 302 302 302 302	at San Francisco (61,214) : Bud Crant -0) Pittsburgh (46,619) at Kansas City (72,676) at Oakland (57,515) Miami (46,619) at San Diego (42,007) son (12-2) Central Champions Oakland (46,619) at Chicago (55,701) Green Bay (48,503) at Detroit (54,418) at Detroit (54,418) at San Francisco (53,359) Philadelphia (48,503) LA, Rams (48,503) Detroit (48,503) Detroit (48,503) at Circena Bay (56,267) at N.Y. Giants (New Haven) (70, (14) Playoffs Stadium, Bloomington, MN) Washington (46,409) onship Came um, Irving, TX)	252 6 10 10 17 16 13 3 9 13 21 1 9 3 7 7 20 0 13 27 7 7 7 168 20
12/16 1973 Heac Press 8/11 8/25 8/31 9/8 Regu 9/16 9/23 9/30 10/7 10/21 10/22 11/11 11/25 12/22 12/86 NFC I (Metric NFC I (Metric NFC I 12/22 12/30 12/21 12/30 12/	I Co asa W	17 301 34 20 24 22 11 23 17 28 16 24 22 11 23 17 28 10 24 22 11 23 17 28 10 24 22 11 23 17 28 10 26 28 10 26 28 10 26 28 10 26 28 10 26 28 10 26 28 10 26 28 28 10 26 28 28 10 26 28 28 10 26 28 28 10 26 28 28 10 26 28 28 10 26 28 28 10 26 28 10 26 28 10 26 28 10 26 28 10 26 28 10 26 28 10 26 28 10 10 26 28 10 10 26 28 10 10 26 28 10 10 26 28 10 10 26 28 10 10 26 28 10 10 26 28 10 10 26 28 10 10 26 28 10 10 26 28 10 10 26 28 10 10 26 28 10 10 27 10 26 28 10 27 10 10 10 10 10 10 10 10 10 10	at San Francisco (61,214) : Bud Grant -0) Pittsburgh (46,619) at Kanasa City (72,676) at Cakland (57,515) Miami (46,619) at San Diego (42,007) Son (12-2) Central Champions Dakland (45,619) at Chicago (52,701) Green Bay (48,503) at Detroit (44,418) at Detroit (44,418) at Detroit (44,418) at Detroit (44,503) Cleveland (48,503) Cleveland (48,503) Cleveland (48,503) Detroit (48,503) at Chicago (48,503) at N.Y. Giant (New Haven) (70,0 Stadium, Bloomington, MN) Washington (46,409) onship Came um, Irving, TX) Dallas (60,272)	252 6 10 10 17 16 13 3 9 9 13 21 9 3 3 7 7 20 13 27 7 10 13 220 10
12/16 1973 Heac Prese 8/11 8/18 8/25 8/31 10/7 10/74 10/7 10/72 10/7 10/72 10/7 10/72 10/7 10/72 10/7 10/72 10/7 10/72 10/7 10/72 10/7 10/72 10/7 10/72 10/7 10/72 10/7 10/72 10/7 10/72 10/7 10/72 10/7 10/72 10/7 10/72 10/	I Co asa W W W W W W W W W W W W W W W W W W W	17 301 301 301 301 301 301 302 302 302 302 302 302 302 302	at San Francisco (61,214) : Bud Grant -0) Pittsburgh (46,619) at Kanasa City (72,676) at Cakland (57,515) Miami (46,619) at San Diego (42,007) son (12-2) Central Champions Oakland (46,619) at San Diego (42,007) Green Bay (48,503) at Detroit (54,418) at San Francisco (59,359) Philadelphia (48,503) Cleveland (48,503) Detroit (48,503) Detroit (48,503) Detroit (48,503) at Atlanta (50,850) Chicago (48,503) at Clinicmai (59,580) at Clinicmai (51,580) at Clinicmai (50,580) at	252 6 10 10 17 16 16 13 3 9 13 21 9 9 3 7 7 20 0 13 27 7 7 7 7 16 8 8 20 10 13 27 20 0 13 27 20 0 13 27 20 13 27 20 13 27 14 17 16 10 10 17 17 16 10 10 17 17 16 10 17 17 16 10 10 17 17 16 10 17 17 16 10 17 17 16 10 17 17 16 10 17 17 16 10 17 17 16 10 17 17 16 10 17 17 16 10 17 17 16 10 17 17 16 10 17 17 16 10 17 17 16 10 17 17 16 10 17 17 16 10 17 17 16 10 17 17 16 10 17 17 16 10 17 17 17 16 10 17 17 16 10 17 17 16 10 17 17 17 10 10 17 17 16 10 17 17 17 10 17 17 17 10 17 17 17 17 18 10 17 17 17 10 10 17 17 16 11 13 13 27 17 7 7 7 7 7 7 10 13 27 7 7 7 11 18 12 12 19 19 20 13 27 17 7 11 18 20 13 27 7 7 7 11 18 20 11 17 20 17 17 18 10 17 17 18 10 17 17 18 10 17 17 18 10 17 17 18 10 17 17 18 10 17 17 18 10 17 17 18 11 18 17 17 18 18 11 17 17 18 11 18 17 11 18 18 11 11 18 11 11 11 11 11 11 11
12/16 1973 Heac Press 8/11 8/25 8/31 9/8 Regu 9/16 9/23 9/30 10/7 10/21 10/22 11/11 11/25 12/22 12/86 NFC I (Metric NFC I (Metric NFC I 12/22 12/30 12/21 12/30 12/	I Co asa W W W W W W W W W W W W W W W W W W W	17 301 301 301 301 301 301 302 302 302 302 302 302 302 302	at San Francisco (61,214) : Bud Grant -0) Pittsburgh (46,619) at Kanasa City (72,676) at Cakland (57,515) Miami (46,619) at San Diego (42,007) Son (12-2) Central Champions Dakland (45,619) at Chicago (52,701) Green Bay (48,503) at Detroit (44,418) at Detroit (44,418) at Detroit (44,418) at Detroit (44,503) Cleveland (48,503) Cleveland (48,503) Cleveland (48,503) Detroit (48,503) at Chicago (48,503) at N.Y. Giant (New Haven) (70,0 Stadium, Bloomington, MN) Washington (46,409) onship Came um, Irving, TX) Dallas (60,272)	252 6 10 10 17 16 13 3 9 9 13 21 9 3 7 7 20 13 27 7 20 13 27 7 7 168 20 10
12/16 1973 Heac <i>Prese</i> 8/11 8/18 8/28 <i>Regu</i> 9/30 10/7 10/14 10/21 10/28 11/4 11/19 11/27 12/8 NFC 1 (Metr 12/20 NFC 1 (Metr 12/30 NFC 1 (Metr 12/30 Supe 1/13/7	I Co asa W W W W W W W W W W W W W W W W W W W	17 301 301 301 301 301 301 302 302 302 302 302 302 302 302	at San Francisco (61,214) : Bud Grant -0) Pittsburgh (46,619) at Kanasa City (72,676) at Cakland (57,515) Miami (46,619) at San Diego (42,007) son (12-2) Central Champions Oakland (46,619) at San Diego (42,007) Green Bay (48,503) at Detroit (54,418) at San Francisco (59,359) Philadelphia (48,503) Cleveland (48,503) Detroit (48,503) Detroit (48,503) Detroit (48,503) at Atlanta (50,850) Chicago (48,503) at Clinicmai (59,580) at Clinicmai (50,572) at Clinicmai (50,772) at	252 6 10 10 17 16 16 13 3 9 13 21 9 9 3 7 7 20 0 13 27 7 7 7 7 16 8 8 20 10 13 27 20 0 13 27 20 0 13 27 20 13 27 20 13 27 14 17 16 10 10 17 17 16 10 10 17 17 16 10 17 17 16 10 10 17 17 16 10 17 17 16 10 17 17 16 10 17 17 16 10 17 17 16 10 17 17 16 10 17 17 16 10 17 17 16 10 17 17 16 10 17 17 16 10 17 17 16 10 17 17 16 10 17 17 16 10 17 17 16 10 17 17 16 10 17 17 16 10 17 17 16 10 17 17 17 16 10 17 17 16 10 17 17 16 10 17 17 17 10 10 17 17 16 10 17 17 17 10 17 17 17 10 17 17 17 17 18 10 17 17 17 10 10 17 17 16 11 13 13 27 17 7 7 7 7 7 7 10 13 27 7 7 7 11 18 12 12 19 19 20 13 27 17 7 11 18 20 13 27 7 7 7 11 18 20 11 17 20 17 17 18 10 17 17 18 10 17 17 18 10 17 17 18 10 17 17 18 10 17 17 18 10 17 17 18 10 17 17 18 11 18 17 17 18 18 11 17 17 18 11 18 17 11 18 18 11 11 18 11 11 11 11 11 11 11
12/16 1973 Heac Prese 8/11 8/18 8/28 9/16 9/23 9/30 10/74 10/28 10/14 10/28 12/16 NFC1 12/22 12/8 12/16 NFC1 (Texa 12/30 Supp 1/13/7 1974	I Co 20 So W W W W W W W W W W W W W	17 301 34 10 13 34 20 24 22 11 23 17 28 17 28 17 28 17 28 17 28 10 24 24 22 11 23 17 28 10 24 23 17 28 10 24 27 10 24 24 22 11 23 17 26 28 17 28 10 17 28 17 28 10 17 28 10 17 28 10 17 28 10 17 28 10 17 28 10 17 28 10 27 10 27 10 28 10 27 10 10 10 10 10 10 10 10 10 10	at San Francisco (61,214) : Bud Grant -0) Pittsburgh (46,619) at Kanasa City (72,676) at Cakland (57,515) Miami (46,619) at San Diego (42,007) son (12-2) Central Champions Oakland (46,619) at San Diego (42,007) Green Bay (48,503) at Detroit (54,418) at San Francisco (59,359) Philadelphia (48,503) Cleveland (48,503) Detroit (48,503) Detroit (48,503) at Atlanta (50,850) Chicago (48,503) at Clinicmati (59,580) at Clinicmati (58,580) at Clinicmati (58,580)	252 6 10 10 17 16 16 13 3 9 13 21 9 9 3 7 7 20 0 13 27 7 7 7 7 16 8 8 20 10 13 27 20 0 13 27 20 0 13 27 20 13 27 20 13 27 14 17 16 10 10 17 17 16 10 10 17 17 16 10 17 17 16 10 10 17 17 16 10 17 17 16 10 17 17 16 10 17 17 16 10 17 17 16 10 17 17 16 10 17 17 16 10 17 17 16 10 17 17 16 10 17 17 16 10 17 17 16 10 17 17 16 10 17 17 16 10 17 17 16 10 17 17 16 10 17 17 16 10 17 17 16 10 17 17 17 16 10 17 17 16 10 17 17 16 10 17 17 17 10 10 17 17 16 10 17 17 17 10 17 17 17 10 17 17 17 17 18 10 17 17 17 10 10 17 17 16 11 13 13 27 17 7 7 7 7 7 7 10 13 27 7 7 7 11 18 12 12 19 19 20 13 27 17 7 11 18 20 13 27 7 7 7 11 18 20 11 17 20 17 17 18 10 17 17 18 10 17 17 18 10 17 17 18 10 17 17 18 10 17 17 18 10 17 17 18 10 17 17 18 11 18 17 17 18 18 11 17 17 18 11 18 17 11 18 18 11 11 18 11 11 11 11 11 11 11
12/16 1973 Head Press 8/11 8/25 8/31 9/8 8/31 9/23 9/23 9/23 9/23 9/23 9/23 10/7 10/14 10/21 10/2 10/7 10/2 10/7 10/2 10/7 10/2 10/7 10/2 10/7 10/2 10/7 10/2 10/7 10/2 10/2 10/7 10/2 10/7 10/2 10/2 10/2 10/7 10/2 10/	I Co 200 W W W W W W W W W W W W W	17 301 34 34 320 24 32 32 32 32 32 32 32 31 31 31 31 31 31 31 31 31 31	at San Francisco (61,214) : Bud Grant -0) Pittsburgh (46,619) at Kansas City (72,676) at Cakland (57,515) Miami (46,619) at San Diego (42,007) son (12-2) Centrol Champions Dakland (46,619) at Chicago (48,503) at Chicago (48,503) LA. Rams (48,503) LA. Rams (48,503) LA. Rams (48,503) LA. Rams (48,503) LA. Rams (48,503) LA. Rams (48,503) Lotroit (48,503) at Criennati (59,580) at Green Bay (56,267) at N.Y. Giant (New Haven) (70, (al Playoffs Stadium, Bloomington, MN) Washington (46,409) onship Came um, Irving, TX) Dallas (60,272) JIII (Rice Stadium, Houstor Miami (68,142) : Bud Grant	252 6 10 10 17 16 16 13 3 9 13 21 9 9 3 7 7 20 0 13 27 7 7 7 7 16 8 8 20 10 13 27 20 0 13 27 20 0 13 27 20 13 27 20 13 27 14 17 16 10 10 17 17 16 10 10 17 17 16 10 17 17 16 10 10 17 17 16 10 17 17 16 10 17 17 16 10 17 17 16 10 17 17 16 10 17 17 16 10 17 17 16 10 17 17 16 10 17 17 16 10 17 17 16 10 17 17 16 10 17 17 16 10 17 17 16 10 17 17 16 10 17 17 16 10 17 17 16 10 17 17 16 10 17 17 17 16 10 17 17 16 10 17 17 16 10 17 17 17 10 10 17 17 16 10 17 17 17 10 17 17 17 10 17 17 17 17 18 10 17 17 17 10 10 17 17 16 11 13 13 27 17 7 7 7 7 7 7 10 13 27 7 7 7 11 18 12 12 19 19 20 13 27 17 7 11 18 20 13 27 7 7 7 11 18 20 11 17 20 17 17 18 10 17 17 18 10 17 17 18 10 17 17 18 10 17 17 18 10 17 17 18 10 17 17 18 10 17 17 18 11 18 17 17 18 18 11 17 17 18 11 18 17 11 18 18 11 11 18 11 11 11 11 11 11 11
12/16 1973 Head Prese 8/11 8/18 Regu 9/13 9/16 10 /14 10/21 10/14 10/21 12/16 NFC 1 (Metri 12/26 NFC 1 (Metri 12/37 1774 Head Prese 1974 Head 1974 Head 1974 Head 1974 Head 1974 Head 1974 Head 1974 Head 1974 1974 1974 1974 1974 1974 1974 1974 1975 1974 1974 1975 1974 1974 1975 1974 1974 1974 1974 1975 1974 1974 1974 1974 1974 1974 1975 1974 1975 1974 1975 1974 1975 1974 1975 1974 1974 1975 1974 1975 1974 1975 1974 1975 1974 1975 1977 1974 1974 1975 1977 1974 1975 1977 1977 1974 1977 1974 1975 1977 1977 1977 1977 1977 1977 1977 1977 1977 1977 1977 1977 1977 1977 1977 1977 1977 1977 1977 1977 1977 1977 1977 1977 1977 1977 1977 1977 1977 1977 1977 1977 1977 1977 1977 1977 1977 1977 1977 1977 1977 1977 1977 1977 1977 1977 1977 1977 1977 1977 1977 1977 1977 1977 1977 1977 1977 1977 1977 1977 1977 1977 1977 1977 1977 1977 1977 1977 1977 1977 1977 1977 1977 1977 1977 1977 1977 1977 1977 1977 1977 1977 1977 1977 1977 1977 1977 1977 1977 1977 1977 1977 1977 1977 1977 1977 1977 1977 1977 1977 1977 1977 1977 1977 1977 1977 1977 1977 1977 1977 1977 1977 1977 1977 1977 1977 1977 1977 1977 1977 1977 1977 1977 1977 1977 1977 1977 1977 1977 1977 1977 1977 1977 1977 1977 1977 1977 1977 1977 1977 1977 1977 1977 1977 1977 1977 1977 1977 1977 1977 1977 1977 1977 1977 1977 1977 1977 1977 1977 1977 1977	I Co asso W	17 301 34 34 320 24 5 5 5 5 5 5 5 5 5 5 5 5 5	at San Francisco (61,214) : Bud Grant -0) Pittsburgh (46,619) at Kansas City (72,676) at Kansas City (72,676) at Cakland (57,515) Miami (46,619) at San Diego (42,007) son (12-2) Central Champions Oaklandg (46,619) at Cakland (46,519) at Cakland (46,503) at Detroit (54,418) at San Francisco (59,359) Philadelphia (48,503) Cleveland (48,503) Cleveland (48,503) Cleveland (48,503) Detroit (48,503) at Atlanta (50,850) Chicago (48,503) at Clenen Bay (56,267) at N.Y. Giants (New Haven) (70, (14) Playoffs Stadium, Bloomington, MN) Washington (46,409) Dallas (60,272) Juli (Rice Stadium, Houstor Miami (68,142) : Bud Grant -2)	252 6 10 10 17 16 13 3 9 9 13 21 9 9 3 7 7 20 0 13 27 7 7 20 13 227 20 10 10 17 16 8 20 10 10 17 12 12 12 12 12 12 12 12 12 12 12 12 12
12/16 1973 Head Press 8/11 8/18 8/25 9/16 9/23 9/23 9/23 9/23 9/23 9/23 9/23 9/23 9/23 10/7 10/74 10/28 10/7 10/74 10/28 10/7 10/78 10	I Co ass W W W W W W W W W W W W W	17 301 301 301 302 302 302 302 302 302 302 302	at San Francisco (61,214) : Bud Crant -0) Pittsburgh (46,619) at Kansas City (72,676) at Cakland (57,515) Miami (46,619) at San Diego (42,007) son (12-2) Centrol Chompions Oakland (46,619) at Chicago (48,503) at Chicago (48,503) at Detroit (44,418) at Detroit (44,418) at Detroit (44,418) at Detroit (44,503) Cleveland (48,503) cleveland (48,503) at Atlanta (50,850) Chicago (48,503) at Circen Bay (56,267) at N.Y. Giants (New Haven) (70, (14) at Creen Bay (56,267) at N.Y. Giants (New Haven) (70, (14) b Call Carterian Street 	252 6 6 10 10 17 16 16 13 3 9 9 13 21 9 9 3 3 7 7 7 7 7 7 7 7 7 7 7 7 7 7 7 7
12/16 1973 Heac Prese 8/11 8/25 8/31 9/8 8/25 9/30 9/23 9/24 10/4 10/14 10/28 12/16 10/28 10/7 10/28 12/26 12/26 12/20 8/27 10/29 9/27 9/2 9/2 9/2 9/2 9/2 9/2 9/2 9/2	I Co asa WWWWWWWWWWWWWWWWWWWWWWWWWWWWWWWWWW	17 301 301 301 302 302 302 302 302 302 302 302	at San Francisco (61,214) : Bud Grant -0) Pittsburgh (46,619) at Kanasa City (72,676) at Cakland (57,515) Miami (46,619) at San Diego (42,007) ison (12-2) Cartral Champions Oakland (45,619) at San Diego (42,007) ison (12-2) Cartral Champions Oakland (46,619) at Chicago (52,701) Green Bay (48,503) at Detroit (48,503) Cleveland (48,503) Cleveland (48,503) Cleveland (48,503) Cleveland (48,503) Cleveland (48,503) Cleveland (48,503) Cleveland (48,503) Cleveland (48,503) Chicago (48,503) at Cincinat (59,580) at Cincinat (59,580) at Cincinat (59,580) at Cincinat (52,567) at NY. Giants (New Maven) (70, (12) 101 Playoffs Stadium, Bloomington, MN) Washington (46,409) onship Game um, Irving, TX) Dallas (60,272) /III (Rice Stadium, Houstor Miami (68,142) : Bud Grant -2) at Miami (57,963)	252 6 10 10 17 16 13 3 9 13 21 9 3 3 7 7 7 7 20 13 27 7 7 7 7 20 13 227 7 20 10 0,1,TX) 24 20
12/16 1973 Head Press 8/11 8/18 8/25 9/16 9/23 9/23 9/23 9/23 9/23 9/23 9/23 9/23 9/23 10/7 10/74 10/28 10/7 10/74 10/28 10/7 10/78 10	I Co ass W W W W W W W W W W W W W	17 301 301 301 302 302 302 302 302 302 302 302	at San Francisco (61,214) : Bud Crant -0) Pittsburgh (46,619) at Kansas City (72,676) at Cakland (57,515) Miami (46,619) at San Diego (42,007) son (12-2) Centrol Chompions Oakland (46,619) at Chicago (48,503) at Chicago (48,503) at Detroit (44,418) at Detroit (44,418) at Detroit (44,418) at Detroit (44,503) Cleveland (48,503) cleveland (48,503) at Atlanta (50,850) Chicago (48,503) at Circen Bay (56,267) at N.Y. Giants (New Haven) (70, (14) at Creen Bay (56,267) at N.Y. Giants (New Haven) (70, (14) b Call Carterian Street 	252 6 6 10 10 17 16 16 13 3 9 9 13 21 9 9 3 3 7 7 7 7 7 7 7 7 7 7 7 7 7 7 7 7

8/28 W 26 at Pittsburgh (46,276)

20

7

2

14 8/31 W 21



were led by Paul Krause, Ed Sharockman, Karl Kassulke, and Earsall Mackbee.

Kari	I\d5	suii	(e, and Earsan Mackbee.	
9/7		42		0
			son (10-4)	
			Central Champions	
9/15	W	32	at Green Bay (56,312)	17
9/22 9/29	W	7 11	at Detroit (49,703)	6 7
10/6	Ŵ	72	Chicago (46,619)	21
10/13		51	at Dallas (60,817) Houston (48,490) Detroit (48,501)	10
10/20	ï.	16	Detroit (48.501)	20
10/27	L	14	New England (48,497)	17
11/3	W	17	at Chicago (55,753)	0
11/11	W	28	at St. Louis Cards (51,392)	24
11/17	Ľ	7	Green Bay (48,480)	19
11/24	L	17	at L.A. Rams (90,266) New Orleans (48,456)	20
12/1	W	29	New Orleans (48,456)	9
12/7 12/14	W	23 35	Atlanta (48,480) at Kansas City (72,474)	10 15
12/14		310	at Kallsas City (72,474)	195
NEC			al Playoffs	
			Stadium, Bloomington, MN)	
			St. Louis Cards (44,626)	14
NFC	Cha	mpi	onship Game	
			Stadium, Bloomington, MN)	
12/29				10
Supe				
			lium, New Orleans, LA) 6 Pittsburgh (80,997)	16
1/12/7	2	L	6 PILISDUIgII (60,557)	10
1975				
	1.0	ərh	: Bud Grant	
Prese				
8/9	L	15	N.Y. Jets at Tempe (51,323)	20
8/17	Ĺ		at New England (40,218)	36
8/23	W	16	at Dallas (45,395)	13
9/1	W	20	Miami (47,653)	7
9/6	L		St. Louis Cards (46,975)	13
9/13	Ť	_14	at San Diego (31,642)	14
Finite	L	IFC .	son (12-2) Central Champions	
9/21	n: N	27	Entra Lnampons San Francisco (48,418) at Cleveland (65,419) Chicago (48,446) N.Y. Jets (48,444) Detroit (48,446) at Chicago (56,302) at Green Bay (55,270)	17
9/28	Ŵ	47	at Cleveland (65 419)	10
10/5	w	28	Chicago (48,446)	3
10/12	W	29	N.Y. Jets (48,444)	21
10/19	W	25	Detroit (48,446)	19
10/27	W	13	at Chicago (56,302)	9
11/2	W	28	at Green Bay (55,279)	17
11/9	W	38	Atlanta (48,446)	0 7
11/16 11/23	W	20	at Chicago (56,302) at Green Bay (55,279) Atlanta (48,446) at New Orleans (60,214) San Diego (48,443) at Washington (54,311)	13
11/30	L	30	at Washington (54,311)	31
12/7	Ŵ		Green Bay (48,446)	3
12/14	L	10		17
12/20	W	35	at Buffalo (73,391)	13
		377		180
			al Playoffs	
			Stadium, Bloomington, MN)	47
12/28	L	14	Dallas (46,425)	17
1976				
		e ele	. Dud Creat	
			: Bud Grant	
Prese 7/31	L		at Miami (39,939)	16
8/7	Ŵ		at Kansas City (32,851)	10
8/16	L	7	at Cleveland (44,336)	31
8/22	W	23	Cincinnati (43,784)	17
8/28	W	20	Philadelphia (46,512)	16
9/5	L	17	at Denver (52,129)	30
			son (11-2-1)	
Finis	n: N	FC	Central Champions	

HISTORY



The 1977 Vikings featured Pro Bowlers RB Chuck Foreman (top left), G Ed White (top middle), WR Sammy White (top right), T Ron Yary (#73), LB Matt Blair (#59) and LB Jeff Siemon (#50),

9/12	W	40	at New Orleans (58,156)	9
9/19	Т	10	L.A. Rams (47,310) (OT)	10
9/26	W	10	at Detroit (77,292)	9
10/4	W	17	Pittsburgh (47,809)	6
10/10	W	20	Chicago (47,948)	19
10/17	W	24	N.Y. Giants (47,156)	7
10/24	W	31	at Philadelphia (56,233)	12
10/31	L	13	at Chicago (56,602)	14
11/7	W	31	Detroit (46,735)	23
11/14	W		Seattle (45,087)	21
11/21	W	17	at Green Bay (Mil.) (53,104)	10
11/29	L	16	at San Francisco (56,775)	20
12/5	W	20	Green Bay (43,700)	9
12/11	W	29	at Miami (46,543)	7
	- 3	305		176
			al Playoffs	
(Metro	opol	itan	Stadium, Bloomington, MN)	
12/18	W	35	Washington (47,221)	20
NFC 0	Cha	mpi	onship Game	
(Metro	opol	itan	Stadium, Bloomington, MN)	
12/26		24	L.A. Rams (47,191)	13
Supe	r Bo	wl)	(I	
			Pasadena, CA)	
1/9/77	L	14	Oakland (103,438)	32
1977				
	C n	arh	: Bud Grant	
Prese				
8/6	W	22	at L.A. Rams (55,168)	17
8/13	W	34	Cleveland (45,370)	33
8/19	Ľ		at Baltimore (45,529)	29
8/26	w	33	Miami (44,396)	7
9/3	Ľ	7	at Cincinnati (52,942)	26
9/10	w	30	at Buffalo (35,017)	6
			son (9-5)	-
			Central Champions	
9/18	L	10	Dallas (47,678) (OT)	16
9/24	W	9	at Tampa Bay (66,272)	3
10/2	W		Green Bay (47,143)	7
10/9	W		Detroit (45,860)	7
10/16	W	22	Chicago (47,708) (OT)	16
10/24	L		at L.A. Rams (62,414)	35
10/30	W		at Atlanta (59,257)	7
11/6	L	7	St. Louis (47,066)	27
11/13	w	42	Cincinnati (47,371)	10
11/20	L	7	at Chicago (49,563)	10
11/27	w		at Green Bay (52,267)	6
12/4	W	28		27
12/11	L	13	at Oakland (52,771)	35
12/17	w	30	at Detroit (78,572)	21
		231		227
NFC I	Divi	sior	al Playoffs	
			m, Los Angeles, CA)	
12/26			L.A. Rams (62,538)	7
			onship Game	
			um, Irving, TX)	
1/1/78		6	Dallas (61,968)	23
1978				
	Co	ach	: Bud Grant	
Prese	aso	n (2	-2)	
8/5	W	20		13
8/12	L	13	at Kansas City (41,092)	17

8/18 8/26	L	22 30	at Miami (46,316) Buffalo (45,062)	30 27
			son (8-7-1)	2.
			Central Champions	
9/3	L	24	at New Orleans (54,187)	31
9/11	W	12	Denver (46,508) (OT)	9
9/17	L	10	Tampa Bay (46,152)	16
9/25	W	24	at Chicago (53,561)	20
10/1	W	24	at Tampa Bay (65,972)	7
10/8	L	28	at Seattle (62,031)	29 34
10/15		17	L.A. Rams (46,551) Green Bay (47,411)	34 7
10/22			at Dallas (61,848)	10
11/5	w		Detroit (46,008)	7
11/12	W	17	Chicago (43,286)	14
11/19	L	7	San Diego (38,859)	13
11/26	Т	10	at Green Bay (51,737) (OT)	10
12/3	W		Philadelphia (38,722)	27
12/9	L	14	at Detroit (78,685)	45
12/17	ι.	20	at Oakland (44,643)	27
NEC		294	al Playoffs	306
			m, Los Angeles, CA)	
12/31	L		L.A. Rams (69,631)	34
12/51	-		2.1.1.1(0113 (03)031)	5.
1979				
Head	d Co	ach	: Bud Grant	
Prese	easo			
8/2	L	9	at Seattle (60,881)	12
8/11	L	0	at San Diego (49,037)	19
8/18	L	10	Miami (45,790)	21
8/23	L	0	Kansas City (39,578)	25
Regu	lar	Sea	son (7-9)	25
Regu Finis	ılar h: 3	Sea	son (7-9) 1 NFC Central	
Regu	lar	Sea: rd ii	son (7-9)	25 22 26
Regu Finis 9/2	101 101 101 101 101 101 101 101 101 101	Sea: rd ii 28 7 12	son (7-9) n NFC Central San Francisco (46,539) at Chicago (53,231) Miami (46,187)	22
Regu Finis 9/2 9/9 9/16 9/23	11ar h: 3 W L L W	Sea: rd ii 28 7 12 27	son (7-9) 1 NFC Central San Francisco (46,539) at Chicago (53,231) Miami (46,187) Green Bay (45,524) (OT)	22 26 27 21
Regu Finis 9/2 9/9 9/16 9/23 9/30	101 101 101 101 101 101 101 101 101 101	Sea: rd ii 28 7 12 27 13	son (7-9) n NFC Central San Francisco (46,539) at Chicago (53,231) Miami (46,187) Green Bay (45,524) (OT) at Detroit (75,295)	22 26 27 21 10
Regu Finis 9/2 9/9 9/16 9/23 9/30 10/7	101 101 101 101 101 101 101 101 101 101	5ea: rd ii 28 7 12 27 13 20	son (7-9) n NFC Central San Francisco (46,539) at Chicago (53,231) Miami (46,187) Green Bay (45,524) (0T) at Detroit (75,295) Dallas (47,572)	22 26 27 21 10 36
Regu Finis 9/2 9/9 9/16 9/23 9/30 10/7 10/15	101 101 101 101 101 101 101 101	Sea: rd ii 28 7 12 27 13 20 7	son (7-9) n NFC Central San Francisco (46,539) at Chicago (53,231) Miami (46,187) Green Bay (45,524) (0T) at Detroit (75,295) Dallas (47,572) at N.V. Jets (54,479)	22 26 27 21 10 36 14
Regu Finis 9/2 9/9 9/16 9/23 9/30 10/7 10/15 10/21	11ar W L W U W U W U W U W U W	Sea: rd ii 28 7 12 27 13 20 7 30	son (7-9) NFC Central San Francisco (46,539) at Chicago (53,231) Miami (45,187) Green Bay (45,524) (0T) at Detroit (75,295) Dallas (47,572) at N.Y. Jets (54,479) Chicago (41,164)	22 26 27 21 10 36 14 27
Regu Finis 9/2 9/9 9/16 9/23 9/30 10/7 10/15 10/21 10/28	11 ar 11 ar 12 ar 12 ar 12 ar 13 ar 14	Sea: rd ii 28 7 12 27 13 20 7 30 10	son (7-9) r NFC Central San Francisco (46,539) at Chicago (53,231) Miami (46,187) Green Bay (45,524) (0T) at Detroit (75,295) Dallas (47,572) at N.Y. Jets (54,479) Chicago (41,164) Tampa Bay (46,906)	22 26 27 21 10 36 14 27 12
RegL Finis 9/2 9/9 9/16 9/23 9/30 10/7 10/15 10/21 10/28 11/4	11ar W L W U W U W U W U W U W	Sea: rd ii 28 7 12 27 13 20 7 30 10 7	son (7-9) INFC Central San Francisco (46,539) at Chicago (53,231) Miami (46,182) Green Bay (45,524) (0T) at Detroit (75,295) Dallas (47,572) at N.Y. Jets (54,479) Chicago (41,164) Tampa Bay (46,906) at St. Louis (47,272)	22 26 27 21 10 36 14 27 12 37
Regu Finis 9/2 9/9 9/16 9/23 9/30 10/7 10/15 10/21 10/28	101 101 101 101 101 101 101 101	Sea: rd ii 28 7 12 27 13 20 7 30 10	son (7-9) r NFC Central San Francisco (46,539) at Chicago (53,231) Miami (46,187) Green Bay (45,524) (0T) at Detroit (75,295) Dallas (47,572) at N.Y. Jets (54,479) Chicago (41,164) Tampa Bay (46,906)	22 26 27 21 10 36 14 27 12
RegL Finis 9/2 9/9 9/16 9/23 9/30 10/7 10/15 10/21 10/28 11/4 11/11	11ar 14:33 W L W W L W U L W L L L L	Sea: rd ii 28 7 12 27 13 20 7 30 10 7 7 14 23	son (7-9) INFC Central San Francisco (46,539) at Chicago (53,231) Miami (46,187) Green Bay (45,524) (0T) at Detroit (75,295) Dallas (47,527) at N.Y. Jets (54,479) Chicago (41,164) Tampa Bay (46,906) at St. Louis (47,213) at Green Bay (Milw.) (52,706) Detroit (43,650)	22 26 27 21 10 36 14 27 12 37 19 7 22
Regu Finis 9/2 9/9 9/16 9/23 9/30 10/7 10/15 10/21 10/28 11/4 11/11 11/18 11/25 12/2	lar 3 W L W W L W W L L W W L W W L W W L	Sea: rd ii 28 7 12 27 13 20 7 30 10 7 7 14 23 21	son (7-9) th VFC Central San Francisco (46,539) at Chicago (53,231) Miami (46,187) Green Bay (45,524) (0T) at Detroit (75,295) Dallas (47,572) at N.Y. Jets (54,479) Chicago (41,164) Tampa Bay (46,906) at Creen Bay (Miw) (52,706) Detroit (43,650) at LA. Rams (56,700) (0T)	22 26 27 21 10 36 14 27 12 37 19 7 22 27
Regu Finis 9/2 9/9 9/16 9/23 9/30 10/7 10/15 10/21 10/28 11/4 11/11 11/18 11/25 12/2 12/9	lar 3 W L L W U L L W U L W U L W U L W W L W U L W U L W U L W U L W U L W U L W U U W U W	Sea: rd ii 28 7 12 27 13 20 7 30 10 7 7 14 23 21 10	son (7-9) INFC Central San Francisco (46,539) at Chicago (53,231) Miami (46,187) Green Bay (45,524) (0T) at Detroit (75,295) Dallas (47,572) chicago (41,164) Tampa Bay (46,906) at St. Louis (47,273) at Green Bay (Milw.) (52,706) Detroit (43,650) dt Tampa Bay (70,039) at L.A. Rams (56,700) (0T) Buffalo (42,239)	22 26 27 21 10 36 14 27 12 37 19 7 22 27 3
Regu Finis 9/2 9/9 9/16 9/23 9/30 10/7 10/15 10/21 10/28 11/4 11/11 11/18 11/25 12/2	lar 3 W L W W L L W W L W L W L W L W L W L W	Sea rd ii 28 7 12 27 13 20 7 30 10 7 7 14 23 21 10 23	son (7-9) th VFC Central San Francisco (46,539) at Chicago (53,231) Miami (46,187) Green Bay (45,524) (0T) at Detroit (75,295) Dallas (47,572) at N.Y. Jets (54,479) Chicago (41,164) Tampa Bay (46,906) at Creen Bay (Miw) (52,706) Detroit (43,650) at LA. Rams (56,700) (0T)	22 26 27 21 10 36 14 27 12 37 19 7 22 27 3 27
Regu Finis 9/2 9/9 9/16 9/23 9/30 10/7 10/15 10/21 10/28 11/4 11/11 11/18 11/25 12/2 12/9	lar 3 W L W W L L W W L W L W L W L W L W L W	Sea: rd ii 28 7 12 27 13 20 7 30 10 7 7 14 23 21 10	son (7-9) INFC Central San Francisco (46,539) at Chicago (53,231) Miami (46,187) Green Bay (45,524) (0T) at Detroit (75,295) Dallas (47,572) chicago (41,164) Tampa Bay (46,906) at St. Louis (47,273) at Green Bay (Milw.) (52,706) Detroit (43,650) dt Tampa Bay (70,039) at L.A. Rams (56,700) (0T) Buffalo (42,239)	22 26 27 21 10 36 14 27 12 37 19 7 22 27 3
Regu Finis 9/2 9/9 9/16 9/23 9/30 10/7 10/15 10/21 10/28 11/4 11/11 11/18 11/25 12/2 12/9	11 ar . 3 W L L W W L L W W L L W W L L W W L L W W L L W W L W L W W L W L W W L W W L W L W W L W W L W W L W W W L W	Sea rd ii 28 7 12 27 13 20 7 30 10 7 7 14 23 21 10 23	son (7-9) INFC Central San Francisco (46,539) at Chicago (53,231) Miami (46,187) Green Bay (45,524) (0T) at Detroit (75,295) Dallas (47,572) chicago (41,164) Tampa Bay (46,906) at St. Louis (47,273) at Green Bay (Milw.) (52,706) Detroit (43,650) dt Tampa Bay (70,039) at L.A. Rams (56,700) (0T) Buffalo (42,239)	22 26 27 21 10 36 14 27 12 37 19 7 22 27 3 27
Regu Finis 9/2 9/9 9/16 9/23 9/30 10/7 10/15 10/21 10/28 11/4 11/11 11/18 11/25 12/2 12/9 12/16 1980	1 ar. 3 W L W W L L W W L	Sea: rd ii 28 7 12 27 13 20 7 30 10 7 30 10 7 7 14 23 21 10 23 259	son (7-9) h WFC Central San Francisco (46,539) at Chicago (53,231) Miami (46,187) Green Bay (45,524) (0T) at Detroit (75,295) Dallas (47,572) at N.Y. Jets (54,479) Chicago (41,164) Tampa Bay (46,906) at St. Louis (47,213) at Creen Bay (Miku) (52,706) Detroit (43,550) at Tampa Bay (70,039) at L.A. Rams (56,700) (0T) Buffalo (42,239) at New England (54,710)	22 26 27 21 10 36 14 27 12 37 19 7 22 27 3 27
Regu Finis 9/2 9/9 9/16 9/23 9/30 10/7 10/15 10/21 10/28 11/4 11/11 11/18 11/25 12/2 12/9 12/16 1980	11 ar 13 W L L W W L L W W L L W W L L W W L L W W L L W W L L W W L 1 W W L 1 W W L 1 1 1 1	Sea: rd ii 28 7 12 27 13 20 7 30 10 7 30 10 7 7 14 23 21 10 23 259 259	son (7-9) NFC Central San Francisco (46,539) at Chicago (53,231) Miami (46,187) Green Bay (45,524) (0T) at Detroit (75,295) Dallas (47,572) chicago (41,164) Tampa Bay (46,906) at St. Louis (47,213) at Creen Bay (Milw) (52,706) Detroit (43,650) at Tampa Bay (70,039) at L.A. Rams (56,700) (0T) Buffalo (42,239) at New England (54,710) : Bud Grant	22 26 27 21 10 36 14 27 12 37 19 7 22 27 3 27
Regu Finis 9/2 9/9 9/16 9/23 9/30 10/7 10/15 10/21 10/28 11/4 11/11 11/18 11/25 12/2 12/9 12/16 1980 Head	11 ar 13 W L L W W L L W W L L W W L L W W L L W W L L W W L L W W L 1 W W L 1 W W L 1 1 1 1	Sea: rd ii 28 7 12 27 13 20 7 30 10 7 30 10 7 7 14 23 21 10 23 259 259	son (7-9) NFC Central San Francisco (46,539) at Chicago (53,231) Miami (46,187) Green Bay (45,524) (0T) at Detroit (75,295) Dallas (47,572) chicago (41,164) Tampa Bay (46,906) at St. Louis (47,213) at Creen Bay (Milw) (52,706) Detroit (43,650) at Tampa Bay (70,039) at L.A. Rams (56,700) (0T) Buffalo (42,239) at New England (54,710) : Bud Grant	22 26 27 21 10 36 14 27 12 37 19 7 22 27 3 27
Regu Finis 9/2 9/9 9/16 9/23 9/30 10/7 10/15 10/21 10/21 10/21 10/21 10/22 12/9 12/16 1980 Heat 8/9 8/18	11 ar 11 ar 11 ar 11 ar 11 Co 12 ar 11 Co 12 ar 11 Co 12 ar 11 Co 12 ar 11 Co 12 ar 11 Co	Sea rd ii 28 7 12 27 13 20 7 30 10 7 7 30 10 7 7 14 23 21 10 23 259 259 21 10 10 23 259 21 10 10 23 21 10 23 21 21 10 23 21 21 20 7 10 20 7 10 20 7 10 20 7 20 7	son (7-9) INFC Central San Francisco (46,539) at Chicago (53,231) Miami (46,187) Green Bay (45,524) (0T) at Detroit (75,295) Dallas (47,572) at N.Y. Jets (54,479) Chicago (41,164) Tampa Bay (46,906) at St. Louis (47,213) at Creen Bay (Milw.) (52,706) Detroit (43,650) at Tampa Bay (70,039) at LA. Rams (55,700) (0T) Buffalo (42,239) at New England (54,710) Bud Grant -11 San Diego (45,179) at Kanasz (Ty (39,879)	22 26 27 21 10 36 14 27 7 22 27 7 3 27 337 337
Regu Finis 9/2 9/9 9/16 9/23 10/7 10/15 10/21 10/28 11/4 11/11 11/25 12/2 12/9 12/16 Heat Press 8/9 8/18	nlar h: 3 W L W W W L	Sea rd ii 28 7 12 27 13 20 7 30 10 7 7 30 10 7 7 14 23 21 10 23 259 259 ach ii 10 17 17	son (7-9) hVFC Central San Francisco (46,539) at Chicago (53,231) Miami (46,187) Green Bay (45,524) (0T) at Detroit (75,295) Dallas (47,572) at N.Y. Jets (54,479) Chicago (41,164) Tampa Bay (46,906) at St. Louis (47,213) at Green Bay (Milw.) (52,706) Detroit (43,650) at Tampa Bay (70,039) at L.A. Rams (56,700) (0T) Buffalo (42,239) at New England (54,710) Bud Grant -1) San Diego (45,179) at Mami (51,616)	22 26 27 11 36 14 27 12 37 7 22 27 7 3 27 337 17 14 10
Regu Finis 9/2 9/9 9/16 9/23 10/7 10/15 10/21 10/28 11/4 11/11 11/25 12/2 12/16 1980 Head Press 8/9 8/18 8/23 8/30	1 ar 1	Sea rd ii 28 7 12 27 13 20 7 30 10 7 7 30 10 7 7 14 23 21 10 23 259 259 21 10 17 38	son (7-9) NFC Central San Francisco (46,539) at Chicago (53,231) Miami (46,187) Green Bay (45,524) (0T) at Detroit (75,295) Dallas (47,572) at N.Y. Jets (54,479) Chicago (41,164) Tampa Bay (46,906) at St. Louis (47,213) at Creen Bay (Milw.) (52,706) Detroit (43,650) dat Tampa Bay (70,039) at LA. Rams (56,700) (0T) Buffalo (42,239) at New England (54,710) Budd Crant -7) San Diego (45,179) at Kansas City (39,879) at Manara (36,116) Cleveland (47,262)	22 26 27 21 10 36 14 27 7 22 27 7 3 27 337 337
Regu Finis 9/2 9/9 9/30 0/7 10/15 10/21 10/28 11/4 11/11 11/18 11/25 12/2 12/16 Head Press 8/18 8/23 8/30 8/30	ilar h:3 W L W W L W L W L W L W L W L W L W L W L W L W W L W W L	Sea rd ii 28 7 12 27 13 20 7 30 10 7 7 30 10 7 7 14 23 21 10 23 259 259 259 26 7 12 7 30 7 7 30 10 7 7 7 30 10 7 7 7 30 10 7 7 7 30 10 7 7 7 30 10 7 7 7 7 8 20 7 7 7 8 9 10 7 7 7 7 7 7 7 7 7 7 7 7 7 7 7 7 7 7	son (7-9) INFC Central San Francisco (46,539) at Chicago (53,231) Miami (46,187) Green Bay (45,524) (0T) at Detroit (75,295) Dallas (47,572) at N.Y. Jets (54,479) Chicago (41,164) Tampa Bay (46,906) at St. Louis (47,213) at Green Bay (Milw.) (52,706) Detroit (43,650) Detroit (43,650) Detroit (43,650) at Tampa Bay (70,039) at L.A. Rams (55,700) (0T) Buffalo (42,239) at New England (54,710) EBUG Grant -1) San Diego (45,179) at Kansas CIV (38,879) at Kansar (10, 136,720) at Maimi (36,116) Cleveland (47,262) son (9-7)	22 26 27 11 36 14 27 12 37 7 22 27 7 3 27 337 17 14 10
Regu Finis 9/2 9/3 9/30 9/30 10/71 10/21 10/21 10/21 11/11 11/12 12/2 12/	ilar h:3 W L W L W L W L W L W L W L W L W L W L W L W L W L W L W L W W L W L W W W L W W W W W W W W W W W W W	Sea rd ii 28 7 12 27 13 20 7 30 10 7 7 14 23 21 10 23 259 7 14 23 21 10 23 259 7 10 7 7 7 14 23 21 10 23 259 7 10 23 259 7 10 23 259 7 10 23 259 7 10 23 259 7 10 23 259 7 10 23 259 7 10 23 259 7 26 27 7 30 7 7 30 7 7 30 7 7 30 7 7 30 7 7 30 7 7 30 7 7 30 7 7 7 30 7 7 7 30 7 7 7 30 7 7 7 7	son (7-9) NFC Central San Francisco (46,539) at Chicago (53,231) Miami (46,187) Green Bay (45,524) (0T) at Detroit (75,295) Dallas (47,572) at N.Y. Jets (54,479) Chicago (41,164) Tampa Bay (46,906) at St. Louis (47,213) at Creen Bay (Milw) (52,706) Detroit (43,650) at Tampa Bay (70,039) at LA. Rams (56,700) (0T) Buffalo (42,239) at New England (54,710) : Bud Grant -1) San Diego (45,179) at Miami (36,116) Cleveland (37,622) son (9-7) Central (LAmptions	22 26 27 21 10 36 12 37 12 27 7 22 27 3 3 7 7 22 27 3 7 7 22 27 7 12 12 12 37 12 12 12 12 12 12 12 12 12 12 12 12 12
Regu Finis 9/2 9/9 9/30 0/7 10/15 10/21 10/28 11/4 11/11 11/18 11/25 12/2 12/16 Head Press 8/18 8/23 8/30 8/30	ilar h:3 W L W L W L W L W L W L W L W L W L W L W L W L W L W L W L W W L W L W W W L W W W W W W W W W W W W W	Sea rd ii 28 7 12 27 13 20 7 30 10 7 7 30 10 7 7 14 23 21 10 23 259 259 259 26 7 12 7 30 7 7 30 10 7 7 7 30 10 7 7 7 30 10 7 7 7 30 10 7 7 7 30 10 7 7 7 7 8 20 7 7 7 8 9 10 7 7 7 7 7 7 7 7 7 7 7 7 7 7 7 7 7 7	son (7-9) INFC Central San Francisco (46,539) at Chicago (53,231) Miami (46,187) Green Bay (45,524) (01) at Detroit (75,295) Dallas (47,572) at N.Y. Jets (54,479) Chicago (41,164) Tampa Bay (46,906) at St. Louis (47,213) at Green Bay (Milw.) (52,706) Detroit (43,650) Detroit (43,650) Detroit (43,650) Detroit (43,650) Detroit (43,650) Detroit (43,650) Detroit (43,6570) Detroit (43,670) Detroit (43,6570) Detroit (43,670) Detroit (43,670)	22 26 27 11 36 14 27 12 37 7 22 27 7 3 27 337 17 14 10

9/21				
	W	34	at Chicago (59,983)	14
0.000	vV	J4	at Cilicago (33,303)	
9/28	L	7		27
10/5	L	1/	Pittsburgh (47,583)	23
10/12	W	13	Chicago (46 751)	7
10/10		0	at Cincinnati (44,497)	14
10/15	5	2	at Ciriciniati (44,407)	
10/26	L	3	at Green Bay (44,361)	16
11/2	W	39	at Cincinnati (44,487) at Green Bay (44,361) at Washington (52,060)	14
11/9	w	34	Detroit (46 264)	0
11/16	W	38	Tampa Bay (46.032)	30
11/23	1	13	Green Bay (47 234)	25
11/20	w/	22	Tampa Bay (46,032) Green Bay (47,234) at New Orleans (30,936)	20
11/30	Ŵ	23	at New Orieans (50,550)	
12/7		21	at Tampa Bay (65,649) Cleveland (42,202)	10
12/14	W	28	Cleveland (42,202)	23
12/21	L	16	at Houston (51,064)	20
		317		308
NFC I	Divi	sion	al Playoffs	
			adium, Philadelphia, PA)	
			Philadelphia (68,434)	31
1/5/01	L.	10	Pililaueipilla (00,454)	21
40.04				
1981				
Head	l Co	ach	: Bud Grant	
Prese				
				20
8/8	-	b	Miami (45,165)	20
8/14	L	13	at Washington (44,662)	27
8/22	W	20	Atlanta (42,908)	19
8/27	L	31	Atlanta (42,908) at L.A. Rams (60,141)	34
Reau	lar	Sea	son (7-9)	
0/5	4	17	n NFC Central at Tampa Bay (66,287) Oakland (47,186)	21
3/5	1	13	ac rampa bay (bb,287)	21
9/14	L	10	Uakland (47,186)	36
9/20	W	26	Detroit (45,340)	24
9/27	W	30	at Green Bay (Mil.) (55,012)	13
10/4	Ŵ	24	Chicago (43,827)	21
10/11	10/	27	at San Diogo (F0 700)	31
10/11	vV \//	22	Dhiladalahia (45.450)	
10/18	VV	35	Dakiano (47,18b) Detroit (45,340) at Green Bay (Mil.) (55,012) Chicago (43,827) at San Diego (50,708) Philadelphia (45,459) at St. Louis Cards (48,039) at Denver (74,834) Tampa Bay (47,038) New Orleans (45,215) at 4talant (54,866)	23
10/25	L	1/	at St. Louis Lards (48,039)	30
11/2	L	17	at Denver (74,834)	19
11/8	W	25	Tampa Bay (47,038)	10
11/15	W	20	New Orleans (45,215)	10
11/23	1	30	at Atlanta (54,086)	31
11/29	-		Green Bay (46,025)	35
11/25	5	25	uleeli bay (40,025)	
12/6 12/12	L	9	at Chicago (50,766)	10
12/12	L	/	at Detroit (79,428)	45
12/20	L	6	Kansas City (41,110)	10
		325		369
4000				
1982				
		ach	: Bud Grant	
Head	l Co			
Head Prese	l Co	n (3	-2)	14
Head Prese 8/7	l Co asa W	30	-2)	14
Head Prese 8/7 8/14	l Co asa W	30	- 2) Baltimore at Canton (23,379) at Atlanta (49,831)	20
Head Prese 8/7 8/14 8/21	W L W	7 (3 30 17 7	-2) Baltimore at Canton (23,379) at Atlanta (49,831) Seattle (57,880)	20 3
Head Prese 8/7 8/14	W L W	30 30 17 7 17	-2) Baltimore at Canton (23,379) at Atlanta (49,831) Seattle (57,880) at Denver (73,371)	20
Head Prese 8/7 8/14 8/21	W L W	30 30 17 7 17	-2) Baltimore at Canton (23,379) at Atlanta (49,831) Seattle (57,880) at Denver (73,371)	20 3
Head Prese 8/7 8/14 8/21 8/28 9/3	W L W L W W	30 17 7 17 17 24	-2) Baltimore at Canton (23,379) at Atlanta (49,831) Seattle (57,880) at Denver (73,371) New Orleans (59,810)	20 3 27
Head Prese 8/7 8/14 8/21 8/28 9/3 Regu	U W L W L W Iar	n (3 30 17 7 17 24 Seas	Interpretation (23,379) Head and (49,831) Head (4	20 3 27
Head Prese 8/7 8/14 8/21 8/28 9/3 Regu Finis	U W L W Iar h: 2	n (3 30 17 7 17 24 Seas	-2) Baltimore at Canton (23,379) at Atlanta (49,831) Seattle (57,880) at Denver (73,371) New Orleans (59,810) son (5-4) n NFC Central	20 3 27 21
Head Prese 8/7 8/14 8/21 8/28 9/3 Regu Finiss 9/12	U W L W Iar h: 2	n (3 30 17 7 17 24 Seas	2) Baltimore at Canton (23,379) at Atlanta (49,831) Seattle (57,880) at Denver (73,371) New Orleans (59,810) son (5-4) n NFC Central Tamoa Bay (58,440)	20 3 27 21 10
Head Prese 8/7 8/14 8/21 8/28 9/3 Regu Finiss 9/12 9/12	U W W W Har Har W	n (3 30 17 7 17 24 Seas nd i 17 22	-2) Baltimore at Canton (23,379) at Atlanta (49,831) Seattle (57,880) at Denver (73,371) New Orleans (59,810) son (5-4) n NFC Central Tampa Bay (58,440) at Buffal (77,53)	20 3 27 21 10 23
Head Prese 8/7 8/14 8/21 8/28 9/3 Regu Finiss 9/12 9/16 11/21	U Co casa W W L W Har H H L	n (3 30 17 7 17 24 Seas nd i 17 22	-2) Baltimore at Canton (23,379) at Atlanta (49,831) Seattle (57,880) at Denver (73,371) New Orleans (59,810) son (5-4) Tampa Bay (58,440) at Buffalo (77,753) et Genero B(Miku) (44,661)	20 3 27 21 10 23 26
Head Prese 8/7 8/14 8/21 8/28 9/3 Regu Finiss 9/12	U Co casa W W L W Har H H L	n (3 30 17 7 17 24 Seas nd i 17 22	-2) Baltimore at Canton (23,379) at Atlanta (49,831) Seattle (57,880) at Denver (73,371) New Orleans (59,810) son (5-4) Tampa Bay (58,440) at Buffalo (77,753) et Genero B(Miku) (44,661)	20 3 27 21 10 23 26 7
Head Prese 8/7 8/14 8/21 8/28 9/3 Regu Finiss 9/12 9/16 11/21	U Co casa W W L W Har H H L	n (3 30 17 7 17 24 Seas nd i 17 22	-2) Baltimore at Canton (23,379) at Atlanta (49,831) Seattle (57,880) at Denver (73,371) New Orleans (59,810) son (5-4) Tampa Bay (58,440) at Buffalo (77,753) et Genero B(Miku) (44,661)	20 3 27 21 10 23 26
Head Prese 8/7 8/14 8/21 8/28 9/3 Regu Finisa 9/12 9/12 9/16 11/21 11/28 12/5 12/12	Co aso W L W lar b : 2 W L W L W L W L W L W	<i>n</i> (3 30 17 7 17 24 Seas <i>nd i</i> 17 22 7 35 14 13	-2) Baltimore at Canton (23,379) at Atlanta (49,831) Seattle (57,880) at Denver (73,371) New Orleans (59,810) son (5-4) Tampa Bay (58,440) at Buffalo (77,753) et Genero B(Miku) (44,661)	20 3 27 21 10 23 26 7 22
Head Prese 8/7 8/14 8/21 8/28 9/3 Regu Finisa 9/12 9/12 9/16 11/21 11/28 12/5 12/12	Co aso W L W lar b : 2 W L W L W L W L W L W	<i>n</i> (3 30 17 7 17 24 Seas <i>nd i</i> 17 22 7 35 14 13	-2) Baltimore at Canton (23,379) at Atlanta (49,831) Seattle (57,880) at Denver (73,371) New Orleans (59,810) son (5-4) Tampa Bay (58,440) at Buffalo (77,753) et Genero B(Miku) (44,661)	20 3 27 21 10 23 26 7 22 10
Head Prese 8/7 8/14 8/21 8/28 9/3 Regu Finisa 9/12 9/12 9/16 11/21 11/28 12/5 12/12	Co aso W L W lar b : 2 W L W L W L W L W L W	n (3 30 17 7 17 24 Seas nd i 17 22 7 35 14 13 34	-2) Baltimore at Canton (23,379) at Atlanta (49,831) Seattle (57,880) at Denver (73,371) New Orleans (59,810) son (5-4) n NFC Central Tampa Bay (58,440) at Buffalo (77,753) at Green Bay (Milw.) (44,681) Chicago (54,724) Baltimore (53,981) at Detroit (73,058)	20 3 27 21 10 23 26 7 22 10 31
Head Prese 8/7 8/14 8/21 8/28 9/3 Regu <i>Finisl</i> 9/12 9/16 11/21 11/28 12/5 12/12 12/12 12/19 12/26	W W W W Har H W L W L W L W L W L W L W L	n (3 30 17 7 24 5eas 7 35 14 13 34 14	-2) Baltimore at Canton (23,379) at Atlanta (49,831) Seattle (57,880) at Denver (73,371) New Orleans (59,810) Son (5-4) n NFC Central Tampa Bay (58,440) at Buffalo (77,753) at Green Bay (Milw.) (44,681) Chicago (54,724) at Miami (45,721) Baltimore (53,981) at Detroit (73,058) N.Y. Jets (58,672)	20 3 27 21 10 23 26 7 22 10 31 42
Head Prese 8/7 8/14 8/21 8/28 9/3 Regu Finisa 9/12 9/12 9/16 11/21 11/28 12/5 12/12	W W W W W W W L W U W U W W U W W U W W U W W U W W U W W U W W U W	n (3) 30 17 7 17 24 5eas nd i 17 22 7 35 14 13 34 14 31	-2) Baltimore at Canton (23,379) at Atlanta (49,831) Seattle (57,880) at Denver (73,371) New Orleans (59,810) son (5-4) n NFC Central Tampa Bay (58,440) at Buffalo (77,753) at Green Bay (Milw.) (44,681) Chicago (54,724) Baltimore (53,981) at Detroit (73,058)	20 3 27 21 10 23 26 7 22 10 31 42 27
Head Prese 8/7 8/14 8/21 8/28 9/3 Regu Finisa 9/12 9/16 11/21 11/28 12/12 12/12 12/12 12/12 12/26 1/3/83	E Co W W W W W U W W U W W U W W U W W U W W U W W U W W U W W U W W U W W U W W U W W W U W W W U W W W W W W W W W W W W W	n (3) 30 17 7 17 24 5eas nd i 17 22 7 35 14 13 34 14 31 187	-2) Baltimore at Canton (23,379) at Atlanta (49,831) Seattle (57,880) at Denver (73,371) New Orleans (59,810) son (5-4) n NFC Central Tampa Bay (58,440) at Buffalo (77,753) at Green Bay (Milw.) (44,681) Chicago (54,724) at Miami (45,721) Baltimore (53,381) at Detroit (73,058) N.Y. Jets (56,672) Dallas (60,007)	20 3 27 21 10 23 26 7 22 10 31 42
Head Prese 8/7 8/14 8/21 8/28 9/3 Regu Finisu 9/12 9/16 11/21 11/28 12/5 12/12 12/19 12/26 1/3/83	L W W W W W L W L W W L W W L W W C S W	n (3) 30 17 7 17 24 5eas nd i 17 22 7 35 14 13 34 13 34 13 187 t-Ro	-2) Baltimore at Canton (23,379) at Atlanta (49,831) seattle (57,880) at Denver (73,371) New Orleans (59,810) son (5-4) n NFC Central Tampa Bay (58,440) at Bulffalo (77,753) at Green Bay (Milw.) (44,681) Chriago (54,724) at Bultimore (53,381) at Detroit (73,058) N.Y. Jets (58,672) Dallas (60,007) wund Playoffs	20 3 27 21 10 23 26 7 22 10 31 42 27
Head Prese 8/7 8/14 8/21 8/28 9/3 Regu Finisu 9/12 9/16 11/21 11/28 12/5 12/12 12/19 12/26 1/3/83	L W W W W W L W L W W L W W L W W C S W	n (3) 30 17 7 17 24 5eas nd i 17 22 7 35 14 13 34 13 34 13 187 t-Ro	-2) Baltimore at Canton (23,379) at Atlanta (49,831) seattle (57,880) at Denver (73,371) New Orleans (59,810) son (5-4) n NFC Central Tampa Bay (58,440) at Bulffalo (77,753) at Green Bay (Milw.) (44,681) Chriago (54,724) at Bultimore (53,381) at Detroit (73,058) N.Y. Jets (58,672) Dallas (60,007) wund Playoffs	20 3 27 21 10 23 26 7 22 10 31 42 27
Head Prese 8/7 8/14 8/28 9/3 Regu Finisi 9/12 9/16 11/21 11/28 12/12 12/19 12/26 1/3/83 NFC I (Metri	L W L W Har h:2 W L W L W L W K Firs	nn (3) 30 17 7 17 24 5 5 5 6 6 17 22 7 35 14 13 34 13 34 13 14 7 187 t-Roome,	-2) Baltimore at Canton (23,279) at Atlanta (49,831) Seattle (57,880) at Denver (73,371) New Orleans (59,810) son (5-4) n NFC Central Tampa Bay (58,440) at Buffal (77,753) at Cireen Bay (Milwi,) (44,681) Chicago (647,775) Baltimore (53,881) at Detroit (73,058) N.Y. Jets (58,672) Dallas (60,007) sound Playoffs Minneapolis, MN)	20 3 27 21 10 23 26 7 22 10 31 42 27
Head Prese 8/7 8/14 8/28 9/3 8/29 9/16 11/21 11/28 12/15 12/12 12/19 12/26 1/3/82 NFC I (Metri 1/9/82	L W L W L W L W L W L W L W U L W U L W U L W W L W W L W W L W W L W W L W W L W W L W W L W W L W W L W W W L W W W L W W L W W L W W L W W L W W L W W L W W L W W W L W W L W W L W W L W W W L W W W L W W W W W W W L W	nn (3) 30 17 7 24 5eas nd in 17 22 7 35 14 13 34 13 34 13 34 13 31 187 t-Ro 5000 30	-2) Baltimore at Canton (23,379) at Atlanta (49,831) Seattle (57,880) at Denver (73,371) New Orleans (59,810) son (5-4) n NFC Central Tampa Bay (58,440) at Buffalo (77,753) at Green Bay (Milw.) (44,681) Chicago (54,724) at Miami (45,721) Baltimore (53,981) at Detroit (73,058) N.Y. Jets (54,672) Dallas (60,007) bund Playoffs Minneapolis, MN) Atlanta (60,560)	20 3 27 21 10 23 26 7 22 10 31 42 27 198
Head Prese 8/7 8/14 8/28 9/3 9/12 9/16 11/21 11/28 12/15 12/12 12/19 12/26 1/3/8 ² NFC 1 (Metri 1/9/8 ² NFC 5	E Co asa W W L W L W L W L W L W U L W U L W U L W C C C C C C C C C C C C C C C C C C	nn (3) 30 17 7 24 5 cass 7 24 17 22 7 35 14 13 34 14 31 187 187 t-Roome, 30 0 ond-	-2) Baltimore at Canton (23,279) at Atlanta (49,831) Seattle (57,880) at Denver (73,371) New Orleans (59,810) son (5-4) m NFC Central Tampa Bay (58,440) at Buffalo (77,753) at Green Bay (Milw.) (44,681) Chriago (54,724) at Buffanor (53,981) at Detroit (73,058) N.Y. Jets (58,672) Dallas (60,007) sund Playoffs Minne apolis, MN) Atlanta (60,560) Round Playoffs	20 3 27 21 10 23 26 7 22 10 31 42 27 198
Head Press 8/7 8/14 8/21 8/28 9/3 Regu <i>Finist</i> 9/12 9/16 11/21 11/28 12/12 12/19 12/26 1/3/8: NFC 1 ((Mett 1/9/8): NFC 2 ((RFK	L W L W L W L W L W W L W W L W W L S W S S C C S C C C C C C C C C C C C C	an (3 30 17 7 24 Seas ind i 17 22 7 35 14 13 34 14 31 187 t-Ro 5 ond- 30 ond- diur	-2) Baltimore at Canton (23,379) at Atlanta (49,831) Seattle (57,880) at Denver (73,371) New Orleans (59,810) son (5-4) n NFC Central Tampa Bay (58,440) at Buffalo (77,753) at Green Bay (Milw.) (44,681) Chicago (54,724) at Buffalo (77,753) at Careen Bay (Milw.) (44,681) Chicago (54,724) at Buffalo (77,753) at Careen Bay (Milw.) (44,681) Chicago (54,724) Baltimore (53,381) at Detroit (73,058) N.Y. Jets (58,672) Dallas (60,007) wind Playoffs Round Playoffs Round Playoffs	20 3 27 21 10 23 26 7 22 10 31 42 27 198 24
Head Prese 8/7 8/14 8/28 9/3 9/12 9/16 11/21 11/28 12/15 12/12 12/19 12/26 1/3/8 ² NFC 1 (Metri 1/9/8 ² NFC 5	L W L W L W L W L W W L W W L W W L S W S S C C S C C C C C C C C C C C C C	an (3 30 17 7 24 Seas ind i 17 22 7 35 14 13 34 14 31 187 t-Ro 5 ond- 30 ond- diur	-2) Baltimore at Canton (23,279) at Atlanta (49,831) Seattle (57,880) at Denver (73,371) New Orleans (59,810) son (5-4) m NFC Central Tampa Bay (58,440) at Buffalo (77,753) at Green Bay (Milw.) (44,681) Chriago (54,724) at Buffanor (53,981) at Detroit (73,058) N.Y. Jets (58,672) Dallas (60,007) sund Playoffs Minne apolis, MN) Atlanta (60,560) Round Playoffs	20 3 27 21 10 23 26 7 22 10 31 42 27 198
Head Presse 8/7 8/14 8/21 8/28 9/3 Regu 9/16 11/21 11/28 12/15 12/12 12/19 12/26 1/3/8: NFC 1 (RFK 1/9/8: NFC 1	L W L W L W L W L W W L W W L W W L S W S S C C S C C C C C C C C C C C C C	an (3 30 17 7 24 Seas ind i 17 22 7 35 14 13 34 14 31 187 t-Ro 5 ond- 30 ond- diur	-2) Baltimore at Canton (23,379) at Atlanta (49,831) Seattle (57,880) at Denver (73,371) New Orleans (59,810) son (5-4) n NFC Central Tampa Bay (58,440) at Buffalo (77,753) at Green Bay (Milw.) (44,681) Chicago (54,724) at Buffalo (77,753) at Careen Bay (Milw.) (44,681) Chicago (54,724) at Buffalo (77,753) at Careen Bay (Milw.) (44,681) Chicago (54,724) Baltimore (53,381) at Detroit (73,058) N.Y. Jets (58,672) Dallas (60,007) wind Playoffs Round Playoffs Round Playoffs	20 3 27 21 10 23 26 7 22 10 31 42 27 198 24
Head Press 8/7 8/14 8/21 8/28 9/3 Regu <i>Finist</i> 9/12 9/16 11/21 11/28 12/12 12/19 12/26 1/3/8: NFC 1 ((Mett 1/9/8): NFC 2 ((RFK	L W L W L W L W L W W L W W L W W L S W S S C C S C C C C C C C C C C C C C	an (3 30 17 7 24 Seas ind i 17 22 7 35 14 13 34 14 31 187 t-Ro 5 ond- 30 ond- diur	-2) Baltimore at Canton (23,379) at Atlanta (49,831) Seattle (57,880) at Denver (73,371) New Orleans (59,810) son (5-4) n NFC Central Tampa Bay (58,440) at Buffalo (77,753) at Green Bay (Milw.) (44,681) Chicago (54,724) at Buffalo (77,753) at Careen Bay (Milw.) (44,681) Chicago (54,724) at Buffalo (77,753) at Careen Bay (Milw.) (44,681) Chicago (54,724) Baltimore (53,381) at Detroit (73,058) N.Y. Jets (58,672) Dallas (60,007) wind Playoffs Round Playoffs Round Playoffs	20 3 27 21 10 23 26 7 22 10 31 42 27 198 24
Head Prese 8/7 8/14 8/21 9/3 Regu Finisi 9/12 12/12 12/12 12/12 12/12 12/12 12/13 12/14 1/3/83 NFC 1 (RFK 1/15/8 1983	Coo w W L W L W L W L W L W L W L W C S C C C C C C C C C C C C C	n (3) 30 17 7 24 5eas nd i 17 22 7 35 14 13 34 13 34 14 31 187 t-Roo me, 30 0nd- diur 7	-2) Baltimore at Canton (23,379) at Atlanta (49,831) Seattle (57,880) at Denver (73,371) New Orleans (59,810) son (5-4) n NFC Central Tampa Bay (58,440) at Buffal (77,753) at Green Bay (Milw.) (44,681) Chicago (54,724) Baltimore (53,981) at Detroit (73,058) N.Y. Jets (58,672) Dailas (60,007) wind Playoffs Minneapolis, MN) Atlanta (60,560) Round Playoffs Round Playoffs N, Washington, DC) Washington (54,593)	20 3 27 21 10 23 26 7 22 10 31 42 27 198 24
Head Prese 8/7 8/14 8/21 9/3 8/28 9/3 8/28 9/3 9/12 9/16 11/21 12/5 12/12 12/12 12/12 12/12 12/12 12/26 1/3/85 NFC 1 (RFK 1/15/8 1983 Head	Coordson Control Contr	an (3) 30 17 7 17 24 Sease nd i. 17 22 7 34 17 22 7 14 13 34 14 31 187 t-Roo ond- diur 7 5 5 6 6 7 17 24 5 6 7 17 24 5 6 7 17 24 5 7 17 24 5 7 17 24 5 7 17 24 5 7 17 24 5 7 17 24 5 7 17 24 5 7 14 15 17 22 7 5 14 13 14 15 14 15 14 15 14 15 16 16 17 17 22 16 16 16 17 17 22 14 13 14 15 16 16 17 17 17 17 17 17 17 17 17 17	-2) Baltimore at Canton (23,379) at Atlanta (49,831) Seattle (57,880) at Denver (73,371) New Orleans (59,810) son (5-4) nNFC Central Tampa Bay (58,440) at Buffal (77,753) at Green Bay (Milw) (44,681) Chriago (54,724) at Buffanor (57,753) at Detroit (77,058) N.Y. Jets (58,672) Dallas (60,007) Nund Playoffs Minneapolis, MN) Atlanta (60,560) Round Playoffs n, Washington, DC) Washington (54,593)	20 3 27 21 10 23 26 7 22 10 31 42 27 198 24
Head Prese 8/7 8/14 8/28 9/3 9/12 9/16 11/21 11/21 11/21 12/19 12/26 1/3/8: NFC I (Metri 1/9/8 12/15 NFC I (RFK 1/15/8 1983 Head Prese	U U U U U U U U U U U U U U U U U U U	n (3) 30 17 7 17 24 5 5 17 24 5 17 24 5 17 22 7 35 14 13 34 14 31 187 0 0 14 13 34 14 31 17 17 22 7 35 14 13 34 17 17 22 7 35 14 13 34 17 17 22 17 22 17 22 17 22 17 22 17 22 17 22 17 22 17 22 17 22 17 22 17 22 17 22 17 22 17 22 18 14 13 34 16 16 17 17 22 17 22 17 22 14 13 34 187 187 187 187 187 187 197 197 22 197 197 22 197 197 22 197 197 197 22 14 13 187 187 187 187 187 187 187 187	-2) Baltimore at Canton (23,379) at Atlanta (49,831) Seattle (57,880) at Denver (73,371) New Orleans (59,810) son (5-4) n NFC Central Tampa Bay (58,440) at Buffal (77,753) at Green Bay (Milw.) (44,681) Chicago (54,724) Baltimore (53,981) at Detroit (73,058) N.Y. Jets (58,672) Dallas (60,007) sund Playoffs Minneapolis, MN) Atlanta (60,560) Recond Playoffs m, Washington, DC) Washington, DC) Washington, DC)	20 3 27 11 23 26 7 22 10 31 42 27 198 24 21
Head Prese 8/7 8/14 8/21 8/28 9/3 9/12 9/16 11/21 11/28 12/12 12/19 12/12 12/19 12/26 1/3/8: NFC 1 (Metri 1/9/85 1/15/8 1983 Head Prese 8/6	L W L W L W L W L W L W L W L W L W W W L W W W L W W W L W W W L W W W L W W W W L W	an (3) 30 17 7 17 24 5 5 5 6 17 17 22 7 35 14 13 34 14 13 34 14 13 34 14 13 14 17 5 6 6 7 7 7 22 7 35 14 17 22 7 35 14 17 22 7 35 14 17 22 7 35 14 17 22 7 35 14 17 22 7 35 14 17 22 7 35 14 17 22 7 35 14 17 22 7 35 14 13 34 14 16 17 17 22 7 35 14 17 17 22 7 35 14 13 34 16 16 16 16 16 16 16 16 16 16	-2) Baltimore at Canton (23,379) at Atlanta (49,831) Seattle (57,880) at Denver (73,371) New Orleans (59,810) son (5-4) n NFC Central Tampa Bay (58,440) at Buffalo (77,753) at Green Bay (Milw.) (44,681) Chicago (54,724) at Buffano (77,753) at Oteroit (73,058) N.Y. jets (58,672) Dallas (60,007) wund Playoffs Minneapolis, MN) Atlanta (60,560) Round Playoffs m, Washington, DC) Washington (54,593) St. Louis Cards at London (32,8	20 3 27 21 10 23 26 7 22 10 31 42 27 198 24 21
Head Prese 8/7 8/14 8/28 9/3 9/12 9/16 11/21 11/21 12/12 12/12 12/12 12/19 12/26 1/3/8: NFC 1 (Mett 1/9/8] NFC 1 (RFK 1/15/8 1983 Head Prese 8/63 8/13	L W L W L W L W L W W L W W L W W C S Coo S Coo S Coo S Coo S Coo S Coo S Coo S Coo S Coo S Coo S Coo S C C C C	n (3) 30 17 7 17 24 5 5 5 5 5 5 5 5 14 17 22 7 35 14 13 34 13 34 14 13 34 14 17 17 22 7 35 14 17 24 7 25 17 24 17 22 7 35 14 13 34 14 17 22 7 35 14 13 34 14 17 22 7 35 14 17 24 17 22 7 35 14 17 24 17 25 17 24 17 25 14 13 34 17 17 25 14 17 17 26 17 17 27 35 14 17 17 26 17 17 27 35 14 17 17 17 26 17 17 17 17 27 35 14 13 30 16 17 17 17 17 17 17 17 17 17 17	-2) Baltimore at Canton (23,279) at Atlanta (49,831) Seattle (57,880) at Demer (73,371) New Orleans (59,810) son (5-4) m NFC Central Tampa Bay (58,440) at Buffal (77,753) at Cireen Bay (Milw) (44,681) Chicago (54,727) Baltimore (53,861) at Detroit (73,058) N.Y. Jets (58,672) Dallas (60,007) sound Playoffs Minneapolis, MN) Atlanta (50,560) Round Playoffs m, Washington, DC) Washington, SA) St. Louis Cards at London (32,6 Baltimore (56,061)	20 3 27 21 10 23 26 7 22 10 31 42 27 198 24 21
Head Prese 8/7 8/14 8/21 8/28 9/3 9/12 9/16 11/21 11/28 12/12 12/19 12/12 12/19 12/26 1/3/8: NFC 1 (Metri 1/9/85 1/15/8 1983 Head Prese 8/6	W L W W L W L W W L W W L W W L W W L W W L W W L W W L W W L W W L W W W L W W W L W W W L W W W L W W W W W N W W N W N W N W N N N M N N N N N N N N N N N N N	n (3 30 17 7 17 24 5 6 17 22 7 35 14 13 34 14 31 187 5 6 14 13 34 14 31 187 5 6 14 17 17 22 7 35 14 17 17 24 5 6 17 17 24 5 6 17 17 24 5 6 17 17 24 5 6 17 17 24 5 6 17 17 24 5 6 17 17 24 5 6 17 17 24 5 6 14 13 34 14 13 14 13 14 17 17 17 17 25 14 13 14 13 14 13 14 13 187 187 187 187 187 187 187 187	-2) Baltimore at Canton (23,379) at Atlanta (49,831) Seattle (57,880) at Denver (73,371) New Orleans (59,810) son (5-4) m NFC Centrol Tampa Bay (58,400) at Bulfiao (77,753) at Green Bay (Milw.) (44,681) Chicago (54,724) at Bultimore (53,981) at Detroit (73,058) N.Y. Jets (58,672) Dallas (60,007) wund Playoffs Munneapolis, MN) Atlanta (60,560) Round Playoffs m, Washington, DC) Washington (54,593) Balt Grant -1) St. Louis Cards at London (32,6 Baltimore (56,061) at Seattle (54,402)	20 3 27 21 10 23 26 7 22 10 31 42 27 198 24 21
Head Prese 8/7 8/2 8/2 8/2 8/2 8/2 9/3 Regu Finisi 9/12 12/5 12/12 12/5 12/12 12/5 12/12 12/5 12/26 1/3/8: NFC 1 (Metri 1/9/8) 1983 Head Prese 8/6 8/14 1/5/8 Head Prese 8/6 8/14 1/5/8 Head Prese 8/6 8/14 1/5/8 Head Prese 8/14 1/5/8 Head Prese 8/14 1/5/8 Head Prese 8/14 1/5/8 Head Prese 8/14 1/5/8 Head Prese 1/5/8 Head Prese 1/5/8 Head Prese 1/5/8 Head Prese 1/5/8 Head Prese 1/5/8 Head Prese Pr	W L W W L W L W W L W W L W W L W W L W W L W W L W W L W W L W W L W W W L W W W L W W W L W W W L W W W W W N W W N W N W N W N N N M N N N N N N N N N N N N N	n (3 30 17 7 17 24 5 6 17 22 7 35 14 13 34 14 31 187 5 6 14 13 34 14 31 187 5 6 14 17 17 22 7 35 14 17 17 24 5 6 17 17 24 5 6 17 17 24 5 6 17 17 24 5 6 17 17 24 5 6 17 17 24 5 6 17 17 24 5 6 17 17 24 5 6 14 13 34 14 13 14 13 14 17 17 17 17 25 14 13 14 13 14 13 14 13 187 187 187 187 187 187 187 187	-2) Baltimore at Canton (23,379) at Atlanta (49,831) Seattle (57,880) at Denver (73,371) New Orleans (59,810) son (5-4) m NFC Centrol Tampa Bay (58,400) at Bulfiao (77,753) at Green Bay (Milw.) (44,681) Chicago (54,724) at Bultimore (53,981) at Detroit (73,058) N.Y. Jets (58,672) Dallas (60,007) wund Playoffs Munneapolis, MN) Atlanta (60,560) Round Playoffs m, Washington, DC) Washington (54,593) Balt Grant -1) St. Louis Cards at London (32,6 Baltimore (56,061) at Seattle (54,402)	20 3 27 21 10 23 26 7 22 10 31 42 27 198 24 21
Head Prese 8/7 8/14 8/21 8/28 9/3 7/12 9/16 11/21 11/28 12/12 12/19 12/12 12/19 12/12 12/19 12/12 12/19 12/13 8/15/8 NFC I (RFK 1/15/8 1983 8/19 8/19 8/19 8/19 8/19 8/19 8/19 8/19	W W W W W W W W W W W W W W W W W W W	n (3) 30 17 7 17 24 Sease nd ii 17 22 7 35 14 13 34 14 31 187 t-Re 30 0 nd- 17 22 7 35 14 17 22 7 35 14 17 22 34 17 24 34 17 24 34 17 24 34 17 24 34 17 24 34 17 24 34 17 24 34 17 24 34 17 24 34 17 24 34 17 24 34 17 24 34 17 24 34 17 24 34 17 24 34 17 24 34 17 24 34 17 24 34 17 25 16 17 26 17 17 27 35 14 13 34 17 17 28 28 18 17 17 17 28 28 18 18 18 18 18 18 18 18 18 1	-2) Baltimore at Canton (23,279) at Atlanta (49,831) Seattle (57,880) at Denver (73,371) New Orleans (59,810) son (5-4) mNFC Central Tampa Bay (58,440) at Buffalo (77,753) at Green Bay (Milw.) (44,681) Chriago (54,724) at Buffanor (77,753) at Detroit (73,058) N.Y. Jets (58,672) Dallas (60,007) nund Playoffs Minne apolis, MN) Atlanta (60,560) Round Playoffs m, Washington, DC) Washington (54,593) EBud Grant I-1) St. Louis Cards at London (32,6 Baltimore (56,061) at Seattle (54,402) Denver (54,435)	20 3 27 21 10 23 7 22 10 31 42 27 198 24 21
Head Prese 8/7 8/2 8/2 8/2 8/2 8/2 9/3 Regu <i>Finisi</i> 9/12 9/12 12/5 12/12 12/12 12/12 12/12 12/12 12/13 12/12 12/13 8/14 NFC 1 (Metri 1/9/8) NFC 1 (Metri 1/9/8) 12/15 8/6 8/13 8/19 8/26 Regu	L W L W L W L W L W W L W W L W W L W W L W W L W W L W W L W W L W W L W W L W W L W W L W W L W W M I ar	n (3) 30 17 7 17 24 5 5 6 17 22 35 14 13 34 14 13 34 14 13 34 14 13 34 14 13 34 17 17 24 5 17 25 17 17 24 5 17 17 24 17 25 17 17 24 17 25 17 17 24 17 25 17 17 24 17 25 17 17 25 16 17 17 26 17 17 26 17 17 26 18 17 17 26 18 17 17 26 18 18 18 18 18 18 18 18 18 18	-2) Baltimore at Canton (23,379) at Atlanta (49,831) Seattle (57,880) at Denver (73,371) New Orleans (59,810) son (5-4) n NFC Central Tampa Bay (58,440) at Buffal (77,753) at Green Bay (Milw.) (44,681) Chicago (54,724) baltimore (53,981) at Detroit (73,058) N.Y. Jets (58,672) Dallas (60,007) sund Playoffs Minneapolis, MN) Atlanta (60,550) Round Playoff5 N.Washington, DC) Washington, SC,061) at Seattle (54,402) Denver (59,435) son (8-8)	20 3 27 21 10 23 7 22 10 31 42 27 198 24 21
Head Prese 8/7 8/28 8/14 8/21 8/28 9/13 9/12 9/16 11/21 11/28 12/15 12/12 12/19 12/26 11/3/8: NFC I (Mett 1/9/83 NFC S (RFK 1/9/83 Head Prese 8/16 8/19 8/26 8/19 8/26 8/19 8/26 8/19 8/26 8/19 8/26 8/19 8/26 8/19 8/26 8/19 8/26 8/19 8/26 8/19 8/26 8/19 8/26 8/19 8/26 8/19 8/26 8/26 8/27 8/26 8/27 8/26 8/27 8/26 8/27 8/26 8/27 8/26 8/27 8/26 8/27 8/26 8/27 8/26 8/27 8/26 8/27 8/26 8/27 8/26 8/27 8/26 8/27 8/26 8/27 8/26 8/27 8/26 8/27 8/27 8/27 8/27 8/27 8/27 8/27 8/27	L W L W L W L W L W W L W W L W W L W W L W W L W W L W W L W W L W W L W W L W W L W W L W W L W W L W W L W W L W W W L W W W L W W W L W W W L W W W L W W W L W W W L W W W L W W W L W W W L W W W L W W W L W W W L W W W L W W W L W W W L W W W W L W W W L W	n (3) 30 17 7 17 24 5 5 17 22 7 35 14 13 34 14 13 34 14 13 34 14 13 34 14 17 22 7 35 14 13 34 17 17 25 17 22 7 17 22 7 35 14 13 34 17 17 25 18 17 17 22 7 35 14 13 34 17 17 25 18 17 17 26 18 17 17 26 18 17 17 26 18 18 18 18 18 18 18 18 18 18	-2) Baltimore at Canton (23,379) at Atlanta (49,831) Seattle (57,880) at Denver (73,371) New Orleans (59,810) son (5-4) nNFC Central Tampa Bay (58,440) at Buffalo (77,753) at Green Bay (Milw.) (44,681) Chicago (54,724) at Buffano (77,753) at Detroit (73,058) N.Y. Jets (58,672) Dallas (60,007) vund Playoffs , Minneapolis, MN) Atlanta (60,560) Round Playoffs m, Washington, DC) Washington (54,593) St. Louis Cards at London (32,8 Baltimore (56,061) at Seattle (54,402) Demver (59,435) son (8-8) n KFC Central	20 3 27 21 10 23 26 7 22 10 31 42 27 7 8 7 22 10 31 42 27 7 2 20 7 7 2 1 1 1 2 3 1 2 5 7 7 2 1 1 1 2 3 1 2 5 7 7 2 1 1 1 2 2 1 1 1 1 2 1 1 1 1 1 1 1 1
Head Prese 8/7 8/2 8/2 9/3 Regu 9/12 9/12 9/12 11/21 11/21 12/12 12/12 12/19 12/26 (Mett 1/9/8: NFC 1 (Mett 1/9/82 NFC 1 (Mett 1 /15/8 1 /1	L W L W L W W L W W L W W L W W L W W W L W W W L W W W L W W W L W	a 30 30 17 7 7 17 24 Seas 17 24 35 10 17 22 7 35 14 13 34 14 31 187 t-Reo bmed, 30 0 ddiur 7 34 14 31 187 t-Reo 0 0 0 28 7 19 34 34 27 34 27	-2) Baltimore at Canton (23,279) at Atlanta (49,831) Seattle (57,880) at Demer (73,371) New Orleans (59,810) son (5-4) n NFC Central at Buffal (77,753) at Green Bay (Milw.) (44,681) Chicago (547,7753) at Green Bay (Milw.) (44,681) Chicago (547,721) Baltimore (53,881) at Detroit (73,058) N.Y. Jets (58,672) Dallas (60,007) ound Playoffs Minneapolis, MN) Atlanta (50,560) Round Playoffs m, Washington, DC) Washington, DC) Washington, DC) Washington (54,593) : Buld Grant I-1) St. Louis Cards at London (32,6 Baltimore (56,061) at Seattle (54,402) Denver (59,435) son (8-8) n WE Central at Cleveland (70,087)	20 3 27 21 10 23 26 7 22 10 31 42 27 198 24 21 10 17 3 24 21 24 21 24 21 24 21 24 24 21 24 25 26 27 22 20 22 22 22 22 22 22 22 22
Head Prese 8/7 8/28 8/21 8/28 9/3 9/3 9/3 9/3 9/3 9/3 9/3 9/12 9/12 9/12 12/21 12/21 12/25 12/12 12/26 1/3/8: 1/3/8: 1/9/83 NFC 1 1/9/83 NFC 1 1/9/83 NFC 1 1/9/83 NFC 1 8/14 NFC 1 9/8 NFC 1 9/8 NFC 1 9/8 9/8 8/14 8/19 8/26 NFC 1 9/8 NFC 1 9/8 	L W L W L W W L W W L W W L W W L W W L W W W L W W W L W	an (3) 30 17 7 24 5 5 6 17 17 24 5 5 14 13 22 7 35 14 13 34 14 31 187 5 6 16 17 7 17 24 5 17 17 22 35 14 17 22 34 17 17 22 34 17 17 22 34 17 17 22 34 17 17 17 22 34 17 17 17 22 34 17 17 17 22 34 17 17 17 22 35 14 13 34 14 13 16 16 17 17 17 17 17 17 17 17 17 17	-2) Baltimore at Canton (23,379) at Atlanta (49,831) Seattle (57,880) at Denver (73,371) New Orleans (59,810) son (5-4) n NFC Central Tampa Bay (58,440) at Buffaio (77,753) at Green Bay (Milw.) (44,681) Chicago (54,724) at Buftimor (53,981) at Detroit (73,058) N.Y. Jets (58,672) Dallas (50,1007) wund Playoffs Minneapolis, MN) Atlanta (60,550) Round Playoffs n. Washington, DC) Washington (54,593) St. Louis Cards at London (32,6 Baltimore (56,061) at Seattle (54,402) Denver (59,435) son (8-8) n HFC Centrol At Cleveland (70,087) San Francisco (58,167)	20 3 27 21 10 23 26 7 22 10 31 42 27 7 22 10 31 42 21 24 21 24 21 10 11 10 23 26 7 22 10 21 23 26 7 21 21 20 21 21 21 21 22 25 22 20 21 21 21 22 25 25 25 25 25 25 25 25 25
Head Prese 8/7 8/2 8/2 9/3 Regu 9/12 9/12 9/12 11/21 11/21 12/12 12/12 12/19 12/26 (Mett 1/9/8: NFC 1 (Mett 1/9/82 NFC 1 (Mett 1 /15/8 1 /1	L W L W L W W L W W L W W L W W L W W W L W W W L W W W L W W W L W	m (3) 30 17 7 7 17 24 Seass 17 24 5 5 17 17 24 5 14 13 34 14 31 187 1 187 1 187 1 187 1 187 1 187 1 187 1 187 1 187 1 187 1 187 1 187 1 187 1 187 1 187 1 187 1 187 1 187 1 188 1 188 1 188 1 19 3 31 3 19 3	-2) Baltimore at Canton (23,379) at Atlanta (49,831) Seattle (57,880) at Denver (73,371) New Orleans (59,810) son (5-4) n NFC Central Tampa Bay (58,440) at Buffaio (77,753) at Green Bay (Milw.) (44,681) Chicago (54,724) at Buftimor (53,981) at Detroit (73,058) N.Y. Jets (58,672) Dallais (60,007) wund Playoffs Minneapolis, MNN Atlanta (60,560) Round Playoffs n. Washington, DC) Washington (54,593) St. Louis Cards at London (32,6 Baltimore (56,061) at Seattle (54,402) Denver (59,435) son (8-8) n HFC Centrol At Cleveland (70,087) San Francisco (58,167)	20 3 27 21 10 23 26 7 22 10 31 42 27 198 24 21 10 17 3 24 21 24 21 24 21 24 21 24 24 21 24 25 26 27 22 20 22 22 22 22 22 22 22 22
Head Press 8/7 8/7 8/2 9/3 9/3 9/3 9/12 9/16 9/12 12/2 12/19 12/26 12/12 12/19 12/26 12/12 12/19 12/26 (RFK 1/15/8 Head 8/6 8/13 Heas 8/6 8/14 8/29 Hess 8/29 Hess 8/29 Hess 8/29 Hess 8/29 Hess 8/29 Hess 8/29 Hess 8/29 Hess 8/29 Hess 8/29 Hess 8/29 Hess 8/29 Hess 8/29 Hess 8/29 Hess 8/29 Hess 8/29 Hess 8/29 Hess 8/29 Hess 8/29 Hess 8/29 Hess 8/29 Hess 8/29 Hess 8/29 Hess 8/29 Hess 8/29 Hess 8/29 Hess 8/29 Hess 8/29 Hess 8/29 Hess 8/29 Hess 8/29 Hess 8/29 Hess 8/29 Hess 8/29 Hess 8/29 Hess 8/29 Hess 8/29 Hess 8/29 Hess 8/29 Hess 8/29 Hess 8/29 Hess 8/29 Hess 8/29 Hess 8/29 Hess 8/29 Hess 8/29 Hess 8/29 Hess 8/29 Hess 8/29 Hess 8/29 Hess 8/29 Hess 8/29 Hess 8/29 Hess 8/29 Hess 8/29 8/29 Hess 8/29 8/29 8/29 8/29 8/29 8/29 8/29 8/29	L W L W L W W L W W L W W L W W L W W L W W W L W W W L W	an (3) 30 17 7 24 5 5 17 17 24 5 5 14 13 14 12 27 35 14 13 34 14 31 187 5 5 6 6 17 17 24 5 17 17 24 5 17 17 24 5 17 17 24 5 17 17 24 17 24 5 17 17 24 17 17 24 17 17 24 17 17 22 17 17 24 17 17 22 13 14 14 15 14 14 15 16 16 17 17 22 14 13 14 14 13 14 17 17 17 17 17 17 17 22 14 13 14 14 17 17 17 17 17 17 17 17 17 17	-2) Baltimore at Canton (23,279) at Atlanta (49,831) Seattle (57,880) at Denver (73,371) New Orleans (59,810) son (5-4) mNFC Central Tampa Bay (58,440) at Buffalo (77,753) at Green Bay (Milw.) (44,681) Chriago (54,724) at Miami (45,721) Baltimore (53,981) at Detroit (73,058) N.Y. Jets (58,672) Dallas (60,007) multiple (58,672) Dallas (60,007) multiple (58,672) Dallas (60,007) multiple (58,672) Dallas (60,007) multiple (58,672) Dallas (60,007) multiple (58,672) Dallas (50,007) multiple (58,672) Dallas (60,007) multiple (58,672) Dallas (64,002) Estudio (73,650) The Control at Seattle (54,402) Denver (59,435) son (6-8) m VFC Central at Cleveland (70,087) an Francisco (58,167) at Tampa Bay (47,557) (0T)	20 3 27 27 21 10 23 26 7 22 10 31 42 27 198 24 21 47)10 10 17 3 24 24
Head Press 8/7 8/2 8/2 9/3 9/3 9/3 9/3 9/3 9/3 9/3 9/3 9/3 9/2 9/12 12/2 12/19 12/12 12/19 12/12 12/19 12/12 12/19 12/26 1/3/8 : NFC 1 (Metri 1/9/83 Head Press 8/6 8/13 8/19 8/26 8/26 8/26 8/26 8/26 8/26 8/26 8/26	L W L W L W L W L W L W L W W L W W L W W L W W L W W L W W L W W L W W L W W L W W L W W W L W	and (3) (3) 30 17 17 24 Seases ind 17 24 Seases ind 17 22 7 35 14 13 34 14 187 t-Recome, 30 ond-dium 7 19 28 7 19 34 27 17 19 20 20	-2) Baltimore at Canton (23,379) at Atlanta (49,831) Seattle (57,880) at Denver (73,371) New Orleans (59,810) son (5-4) m NFC Centrol Tampa Bay (58,400) at Buffal (77,753) at Green Bay (Milw.) (44,681) Chicago (54,724) at Buftanor (53,981) at Detroit (73,058) N.Y. Jets (58,672) Dallas (60,007) wund Playoffs Minneapolis, MN) Atlanta (60,560) Round Playoffs m, Washington, DC) Washington (54,593) Es Louis Cards at London (32,6 Baltimore (56,061) at Seattle (54,402) Denver (59,435) son (8-8) at Cleveland (70,087) San Francisco (58,167) at Cleveland (70,087) San Francisco (53,167) at Cleveland (70,087) San Francisco (55,167) at Tampa Bay (47,567) (DT) Detroit (52,564)	20 3 27 27 21 10 23 26 7 22 10 31 42 27 198 24 21 447)10 10 17 3 21 48 16 17 17 27 27 21 20 20 20 20 20 20 20 20 20 20
Head Press 8/7 8/14 8/21 9/3 Regu 9/16 9/12 9/16 11/21 11/28 12/12	L W L W W L W W L W W L W W L W W L W W L W W L W W L W W L W W L W W L W W L W W L W W W L W W W L W W W L W W W L W W W L W W W L W W W L W W W L W W W L W W W L W W W L W W W L W W W L W W W W L W W W L W W W L W W W L W W W L W W W W L W	and (3) 30 17 7 17 24 Sease ind ii 17 22 7 35 14 13 34 14 13 34 14 13 34 14 13 34 14 13 22 7 35 14 13 34 14 13 24 30 17 7 17 22 7 35 14 13 24 30 17 17 22 34 34 17 17 22 7 35 14 13 34 14 13 28 30 16 17 17 22 7 35 14 13 28 30 16 17 17 22 17 17 22 18 17 18 17 18 18 18 18 18 18 18 18 18 18	-2) Baltimore at Canton (23,279) at Atlanta (49,831) Seattle (57,880) at Denver (73,371) New Orleans (59,810) son (5-4) nNFC Central Tampa Bay (58,440) at Buffal (77,753) at Green Bay (Milw) (44,681) Chriago (54,724) at Buffanor (77,753) at Detroit (77,753) at Detroit (77,753) at Detroit (77,058) N.Y. Jets (58,672) Dallas (60,007) nund Playoffs Minneapolis, MN) Atlanta (60,560) Round Playoffs m, Washington, DC) Washington (54,593) St. Louis Cards at London (32,6 Baltimore (56,061) at Seattle (54,402) Denver (59,435) son (76-8) n VFC Central at Cleveland (70,087) San Francisco (58,167) at Tampa Bay (47,567) (OT) Detroit (58,254) Dallas (56,156)	200 3 27 21 10 23 26 7 7 22 10 31 42 27 198 24 21 24 21 21 24 21 24 21 24 21 24 21 25 26 27 27 27 20 27 20 20 20 20 20 20 20 20 20 20
Head Press 8/7 8/14 8/21 9/3 9/16 11/21 11/28 9/16 11/21 12/5 12/12 12/19 12/26 (RFK 1/3/8: NFC I (Mett 1/9/8: NFC I (Mett 1/9/8 NFC I 1/9/8 NFC I 1/15/8 NFC I 1/15/8 NFC I 1/15/8 8/19 8/19 8/19 8/19 8/19 8/19 8/19 8/	LWLWULWWLWWLWWWLWWWWWWWWWWWWWWWWWWWWWW	and (3) 30 17 7 24 5 5 5 17 22 7 34 13 34 13 14 13 14 13 14 13 14 13 14 13 14 13 14 17 17 22 7 5 14 13 14 17 17 17 22 7 5 14 13 24 17 17 17 22 14 13 24 17 17 17 22 14 13 24 17 17 17 22 14 13 28 17 17 17 18 17 17 17 17 17 17 17 17 17 17	-2) Baltimore at Canton (23,279) at Atlanta (49,831) Seattle (57,880) at Demer (73,371) New Orleans (59,810) son (5-4) n NFC Central Tampa Bay (58,440) at Buffal (77,753) at Creen Bay (Milw,) (44,681) Chicago (647,7753) at Creen Bay (Milw,) (44,681) Chicago (647,7753) at Detroit (73,058) N.Y. Jets (58,672) Dallas (60,007) sund Playoffs Minneapolis, MN) Atlanta (50,560) Round Playoffs m, Washington, DC) Washington, DC) Washington (54,593) : Bult Grant I-1) St. Louis Cards at London (32,6 Baltimore (56,061) at Seattle (54,402) Denver (59,435) son (8-8) n NFC Central at Cleveland (70,087) San Francisco (58,167) at Tampa Bay (47,567) (OT) Detroit (58,254) Dallas (c1,316) at Chicago (59,532)	200 3 277 211 101 233 266 7 7 222 101 101 31 42 427 198 24 24 21 177 3 24 24 21 21 24 24 21 21 21 21 21 21 21 21 21 21
Head Press 8/7 8/14 8/21 9/3 Regu 9/16 9/12 9/16 11/21 11/28 12/12	L W L W W L W W L W W L W W L W W L W W L W W L W W L W W L W W L W W L W W L W W L W W W L W W W L W W W L W W W L W W W L W W W L W W W L W W W L W W W L W W W L W W W L W W W L W W W L W W W W L W W W L W W W L W W W L W W W L W W W W L W	an (3) 30 17 7 17 24 5 5 5 5 14 17 22 7 35 14 17 22 7 35 14 13 34 14 13 31 17 22 7 35 14 17 27 7 16 17 27 7 17 27 17 27 17 27 18 18 27 7 19 28 27 19 28 27 19 20 20 21 20 22 23 23 20 27 19 20 20 21 20 22 23 23 27 19 20 23 20 27 19 20 20 23 20 20 21 20 20 20 20 20 20 20 20 20 20	-2) Baltimore at Canton (23,279) at Atlanta (49,831) Seattle (57,880) at Denver (73,371) New Orleans (59,810) son (5-4) nNFC Central Tampa Bay (58,440) at Buffal (77,753) at Green Bay (Milw) (44,681) Chriago (54,724) at Buffanor (77,753) at Detroit (77,753) at Detroit (77,753) at Detroit (77,058) N.Y. Jets (58,672) Dallas (60,007) nund Playoffs Minneapolis, MN) Atlanta (60,560) Round Playoffs m, Washington, DC) Washington (54,593) St. Louis Cards at London (32,6 Baltimore (56,061) at Seattle (54,402) Denver (59,435) son (76-8) n VFC Central at Cleveland (70,087) San Francisco (58,167) at Tampa Bay (47,567) (OT) Detroit (58,254) Dallas (56,156)	200 3 27 21 10 23 26 7 7 22 10 31 42 27 198 24 21 24 21 21 24 21 24 21 24 21 24 21 25 26 27 27 27 20 27 20 20 20 20 20 20 20 20 20 20

HISTORY

KICKOFF

EXECUTIVES

COACHES

STAFF

PLAYERS

ROOKIES

2014 SEASON

RECORDS

316	at St. Louis Cards (38,796) Tampa Bay (59,239) Green Bay (60,113) at NHtsburgh (58,417) at New Orleans (59,502) at Detroit (79,169) Chicago (57,880) Cincinnati (51,565)
1984	. I as Ctashal
Head Loach Preseason (1	1: Les Steckel
8/4 W 37	Atlanta (51,693)
8/11 L 7	Miami (54,003)
8/18 L 10 8/24 L 0	Philadelphia (51,743) at St. Louis Cards (35,864)
Regular Sea	son (3-13)
	n NFC Central San Diego (57,276)
9/9 17	at Philadelphia (55 947)
9/16 W 27	Atlanta (53,955) at Detroit (57,511) Seattle (57,171)
9/23 W 29	at Detroit (57,511)
9/30 L 12 10/7 L 31	Seattle (5/17) at Tampa Bay (47,405) at L.A. Raiders (49,276) Detroit (57,953) at Chicago (57,517) Tampa Bay (54,949) at Green Bay (Milw.) (52,931) at Green Bay (Milw.) (52,931) at Green (74,716) Chicago (56,881) Washinaton (55,017)
10/14 L 20	at L.A. Raiders (49,276)
10/21 L 14	Detroit (57,953)
10/28 L / 11/4 W 27	at Lhicago (57,517) Tampa Bay (54,949)
11/11 L 17	at Green Bay (Milw.) (52,931)
11/18 L 21	at Denver (74,716)
11/25 L 3	Chicago (56,881) Washington (55,017)
	at San Francisco (61,384)
12/16 L 14	
276	
1985	
Head Coach	1: Bud Grant
Preseason (3	3-1)
8/10 W 16 9/17 W /1	at Miami (41,129) Pittsburgh (56,887)
8/24 L 10	Seattle (56,562)
8/30 W 13	at Denver (69.373)
Regular Sea Finish: 3rd i	son (7-9) n NFC Central
9/8 W 28	San Francisco (57,375)
9/15 W 31	at Tampa Bay (46,188)
9/29 W/ 27	at Buffalo (45 667)
9/29 W 27 10/6 L 10	at Buffalo (45,667) at L.A. Rams (61,139)
9/19 L 24 9/29 W 27 10/6 L 10 10/13 L 17	at Buffalo (45,667) at L.A. Rams (61,139) at Green Bay (Mil.) (54,674)
9/29 W 27 10/6 L 10 10/13 L 17 10/20 W 21	at Buffalo (45,667) at L.A. Rams (61,139) at Green Bay (Mil.) (54,674) San Diego (61,670) at Chicago (62,916)
9/13 L 24 9/29 W 27 10/6 L 10 10/13 L 17 10/20 W 21 10/27 L 9 11/3 W 16	at Buffalo (45,657) at L.A. Rams (61,139) at Green Bay (Mil.) (54,674) San Diego (61,670) at Chicago (63,815) Detroit (58,012)
9/13 L 24 9/29 W 27 10/6 L 10 10/13 L 17 10/20 W 21 10/27 L 9 11/3 W 16 11/10 L 17	at Buffalo (45,667) at L.A. Rams (61,139) at Green Bay (Mil.) (54,674) San Diego (51,670) at Chicago (63,815) Detroit (58,012) Green Bay (59,970)
9/13 L 24 9/29 W 27 10/6 L 10 10/13 L 17 10/20 W 21 10/27 L 9 11/3 W 16 11/10 L 17 11/17 L 21	at Burfal (45,667) at LA, Rams (61,139) at Green Bay (Mil.) (54,674) San Diego (51,670) at Chicago (63,815) Detroit (58,012) Green Bay (59,970) at Detroit (54,647)
9/29 W 27 10/6 L 10 10/13 L 17 10/20 W 21 10/20 W 21 11/27 L 9 11/3 W 16 11/10 L 17 11/17 L 21 11/24 L 23 12/1 W 28	son (7-9) n NFC Central San Francisco (57,375) at Tampa Bay (46,188) Chicago (61,242) at Buffalo (45,667) at Lena Bay (1411) (54,674) San Diego (61,670) at Chicago (63,815) Detroit (58,012) Green Bay (59,970) at Detroit (54,647) New Orleans (54,117) at Philadelpoing (54,647)
12/1 W 28 12/8 W 26	at Philadelphia (54,688) Tampa Bay (51,593)
12/1 W 28 12/8 W 26 12/15 L 13	at Philadelphia (54,688) Tampa Bay (51,593) at Atlanta (14,167)
12/1 W 28 12/8 W 26 12/15 L 13 12/22 L 35	at Philadelphia (54,688) Tampa Bay (51,593)
12/1 W 28 12/8 W 26 12/15 L 13 12/22 L 35 346	at Philadelphia (54,688) Tampa Bay (51,593) at Atlanta (14,167)
12/1 W 28 12/8 W 26 12/15 L 13 12/22 L 35 <i>346</i> 1986	at Philadelphia (54,688) Tampa Bay (51,593) at Atlanta (14,167) Philadelphia (49,722)
12/1 W 28 12/8 W 26 12/15 L 13 12/22 L 35 346 1986 Head Coach	at Philadelphia (54,688) Tampa Bay (51,593) at Atlanta (14,167) Philadelphia (49,722)
12/1 W 28 12/8 W 26 12/15 L 13 12/22 L 35 346 1986 Head Coach Preseason (3	at Philadelphia (54,688) Tampa Bay (51,533) at Atlanta (14,167) Philadelphia (49,722) :: Jerry Burns 3-1)
12/1 W 28 12/8 W 26 12/15 L 13 12/22 L 35 346 1986 Head Coact Preseason (3 8/9 W 30	at Philadelphia (54,688) Tampa Bay (51,593) at Atlanta (14,167) Philadelphia (49,722) 1: Jerry Burns 3-7) Miami (52,865) Denver (53,193)
12/1 W 28 12/8 W 26 12/15 L 13 12/22 L 35 346 1986 Head Coact Preseason (3 8/9 W 30	at Philadelphia (54,688) Tampa Bay (51,593) at Atlanta (14,167) Philadelphia (49,722) 1: Jerry Burns 3-7) Miami (52,865) Denver (53,193)
12/1 W 28 12/8 W 26 12/15 L 13 12/22 L 35 346 1986 Head Coach Preseason (8/9 W 30 8/16 W 29 8/22 L 17 8/30 W 23	at Philadelphia (54,688) Tampa Bay (51,533) at Atlanta (14,167) Philadelphia (49,722) h: Jerry Burns 3-1) Miami (52,865) Denver (53,193) at Seattle (57,730) at Indianapolis (57,969)
12/1 W 28 12/8 W 26 12/15 L 13 12/22 L 35 346 1986 Head Coact <i>Preseason</i> (2 8/9 W 30 8/16 W 29 8/22 L 17 8/30 W 23 <i>Regular Sea</i> <i>Finish: 2nd</i>	at Philadelphia (54,688) Tampa Bay (51,533) at Atlanta (14,167) Philadelphia (49,722) :: Jerry Burns 3-1) Miami (52,865) Denver (53,193) at 5eattie (67,700) at Indianapolis (57,969) son (9-7) in NFC Central
12/1 W 28 12/8 W 26 12/15 L 13 12/22 L 35 346 1986 Head Coact <i>Preseason</i> (2 8/9 W 30 8/16 W 29 8/22 L 17 8/30 W 23 <i>Regular Sea</i> <i>Finish: 2nd</i> 1 9/7 L 10	at Philadelphia (54,688) Tampa Bay (51,533) at Atlanta (14,167) Philadelphia (49,722) h: jerry Burns 3-1) Miami (52,865) Denver (53,193) at Seattle (57,730) at Indianapolis (57,963) son (9-7) in NFC Central Detroit (54,4851)
12/1 W 28 12/8 W 26 12/15 L 13 12/22 L 33 346 Head Coact Preseason (? 8/9 W 30 8/16 W 29 8/22 L 17 8/30 W 23 Regular Sea Finish: 2nd i 9/7 L 10	at Philadelphia (54,88) Tampa Bay (51,533) at Atlanta (14,167) Philadelphia (49,722) i: Jerry Burns
12/1 W 28 12/8 W 26 12/15 L 13 12/22 L 33 12/22 L 33 1986 Head Coact Preseason (? 8/9 W 30 8/16 W 29 8/22 L 17 8/30 W 23 Regular Sea Finish: 2nd 4 9/7 L 10 9/14 W 23 9/21 W 31 9/28 W 42	at Philadelphia (54,688) Tampa Bay (51,533) at Atlanta (14,167) Philadelphia (49,722) 1: Jerry Burns 3-1) Miami (52,865) Denver (53,163) at Seattie (57,730) at Indinapolis (57,763) son (9-7) in NFC Central Detvit (54,851) at Tampa Bay (34,579) Pittsburgh (56,795) Green Bay (60,478)
12/1 W 28 12/8 W 26 12/15 L 13 346 1986 Head Coact Preseson (2 8/9 W 30 8/16 W 23 Regular See Finish: 2nd 1 9/7 L 10 9/14 W 23 9/21 W 31 9/21 W 31 9/28 W 42	at Philadelphia (54,688) Tampa Bay (51,533) at Atlanta (14,167) Philadelphia (49,722) b:]erry Burns 3-1) Miami (52,865) Denver (53,193) at Seattle (57,730) at Indianapolis (57,769) at Indianapolis (57,769) son (9-7) in NFC Central Detroit (54,851) at Tampa Bay (35,779) Pittsburgh (55,795) Green Bay (60,478) at Chicago (63,201)
12/1 W 28 12/8 W 26 12/15 L 13 12/22 L 35 346 1986 Head Coact <i>Preseason</i> (2 8/9 W 30 8/16 W 29 8/22 L 17 8/30 W 23 <i>Regular Sea</i> <i>Finish: 2nd</i> 1 9/7 L 10 9/7 L 10 9/74 W 31 9/28 W 42 10/5 L 0 10/12 W 27	at Philadelphia (54,688) Tampa Bay (51,533) at Atlanta (14,167) Philadelphia (49,722) 1: Jerry Burns 3-1) Miami (52,865) Denver (53,193) at Seatte (57,730) at Indianapolis (57,969) son (9-7) in NFC Central Detroit (54,851) at Tampa Bay (34,579) Pittsbugh (56,795) Green Bay (60,478) at Chicago (63,921) at San Francisco (58,637) (0T)
12/1 W 28 12/8 W 26 12/15 L 13 346 1986 Head Coact Preseason (2 8/9 W 30 8/16 W 29 8/22 L 17 8/30 W 23 Regular Sea Finish: 2nd 1 9/7 L 10 9/7 L 10 9/7 L 10 9/14 W 23 9/21 W 31 9/22 W 31 9/22 W 31 9/22 W 31 9/22 W 31 9/21 W 31 9/22 L 0 9/21 U 31 9/21 C 10 9/21 W 31 9/22 L 0 9/21 U 31 9/22 U 1 9/21 U 10 9/21 U 10 9	at Philadelphia (54,688) Tampa Bay (51,533) at Atlanta (14,167) Philadelphia (49,722) it: Jerry Burns 3-7) Miami (52,865) Denver (53,193) at Seatte (57,700) at Indianapolis (57,969) at Indianapolis (57,969) at Indianapolis (57,969) Pittsburgh (56,795) Green Bay (60,478) at Chicago (52,971) at Chicago (52,971) at San Francisco (58,637) (0T) Chicago (62,851) Cleveland (59,133)
12/1 W 28 12/8 W 26 12/15 L 13 346 1986 Head Coact Preseason (8/9 W 30 8/16 W 29 8/22 L 17 8/30 W 23 Regular Sea Finish: 2nd 9/7 L 10 9/14 W 23 9/21 W 31 9/28 W 42 10/5 L 0 10/12 W 27 10/19 W 23 10/26 L 20	at Philadelphia (54,88) Tampa Bay (51,533) at Atlanta (14,167) Philadelphia (49,722) 1: Jerry Burns 3: Miami (52,865) Denver (53,193) at Indianapolis (57,963) son (9-7) <i>in NFC Central</i> Detroit (54,851) at Tampa Bay (34,579) Pittsburgh (56,795) Green Bay (60,478) at Chicago (63,921) at San Francisco (58,637) (0T) Chicago (63,921) at Washington (51,528) (0T)
12/1 W 28 12/8 W 26 12/15 L 13 346 1986 Head Coact Presesson (2 8/9 W 30 8/16 W 29 8/22 L 2 8/9 W 30 8/16 W 29 8/22 L 2 8/9 W 30 8/16 W 23 Regular See Finish: 2nd 1 9/7 L 10 9/14 W 23 9/21 W 31 9/28 W 42 10/5 L 0 10/12 W 23 10/26 L 20 11/2 L 28 11/9 W 24	at Philadelphia (54,88) Tampa Bay (51,533) at Atlanta (14,167) Philadelphia (49,722) 1: Jerry Burns 3: Miami (52,865) Denver (53,193) at Indianapolis (57,963) son (9-7) <i>in NFC Central</i> Detroit (54,851) at Tampa Bay (34,579) Pittsburgh (56,795) Green Bay (60,478) at Chicago (63,921) at San Francisco (58,637) (0T) Chicago (63,921) at Washington (51,528) (0T)
12/1 W 28 12/8 W 26 12/15 L 13 346 1986 1986 1986 1986 1986 1986 1986 198	at Philadelphia (54,688) Tampa Bay (51,533) at Atlanta (14,167) Philadelphia (49,722) 1: Jerry Burns 3-7) Miami (52,865) Denver (53,193) at 5eattie (67,730) at Indianapolis (57,959) 300 (9-7) in NFC Central Detroit (54,851) da Tampa Bay (34,579) Pittsburgh (56,795) Green Bay (63,473) at Chicage (53,271) at Chicage (53,271) at Chicage (53,272) at Ubariot (53,275) N.Y. Giants (62,003) at Clinit (63,003)
12/1 W 28 12/8 W 26 12/15 L 13 346 1986 Head Coact Preseason (2 8/9 W 30 8/16 W 29 8/22 L 17 8/30 W 23 Regular Sea Finish: 2nd 9/7 L 10 9/7 L 10 9/7 L 10 9/7 W 31 9/21 W 31 9/22 W 42 10/5 L 0 10/12 W 27 10/19 W 23 10/26 L 20 10/12 W 31 9/26 L 20 10/12 W 31 9/27 L 10 10/12 W 31 9/21 W 31 9/21 W 31 9/21 W 31 9/22 L 17 10/26 L 20 10/12 W 27 10/26 L 20 10/12 W 28 10/26 L 20 11/2 U 38	ar Philadelphia (54,688) Tampa Bay (51,533) at Atlanta (14,167) Philadelphia (49,722) it: Jerry Burns 3-7) Miami (52,865) Denver (53,193) at Seattle (57,700) at Indianapolis (57,969) at Indianapolis (57,969) at Indianapolis (57,969) Tittsburgh (56,795) Green Bay (60,478) at Chicago (53,921) at Chicago (53,921) at Chicago (53,921) at Chicago (53,921) at Chicago (53,932) at Vashington (51,928) (07) at Detroit (53,725) N.Y. Ciants (62,003) at Clinicnati (53,003) at Cinicnati (53,003)
12/1 W 28 W 26 12/15 L 13 346 12/15 L 13 346 12/15 L 13 346 1986 1986 1986 1986 1986 1986 1986 198	ar Philadelphia (54,688) Tampa Bay (51,533) at Atlanta (14,167) Philadelphia (49,722) it: Jerry Burns 3-7) Miami (52,865) Denver (53,193) at Seattle (57,700) at Indianapolis (57,969) at Indianapolis (57,969) at Indianapolis (57,969) Tittsburgh (56,795) Green Bay (60,478) at Chicago (53,921) at Chicago (53,921) at Chicago (53,921) at Chicago (53,921) at Chicago (53,932) at Vashington (51,928) (07) at Detroit (53,725) N.Y. Ciants (62,003) at Clinicnati (53,003) at Cinicnati (53,003)
12/1 W 28 12/8 W 26 12/15 L 13 346 Head Coact Preseason (8/9 W 30 8/16 W 29 8/22 L 17 8/30 W 23 Regular Sea Finish: 2nd 9/7 L 10 9/7 L 10 9/7 W 32 9/21 W 31 10/25 L 20 10/12 W 27 10/19 W 24 10/5 L 0 21 10/26 L 20 11/23 L 20 11/23 L 20 11/23 U 32 12/7 W 32 12/7 W 32 12/7 W 32	at Philadelphia (54,688) Tampa Bay (51,533) at Atlanta (14,167) Philadelphia (49,722) 1: Jerry Burns 3-7) Miami (52,865) Denver (53,193) at 5eattie (67,730) at Indianapolis (57,959) 300 (9-7) in NFC Central Detroit (54,851) da Tampa Bay (34,579) Pittsburgh (56,795) Green Bay (63,473) at Chicage (53,271) at Chicage (53,271) at Chicage (53,272) at Ubariot (53,275) N.Y. Giants (62,003) at Clinit (63,003)
12/1 W 28 W 26 12/15 L 13 346 12/15 L 13 346 12/15 L 13 346 12/15 L 13 5346 12/15 L 13 54 120 120 120 120 120 120 120 120 120 120	at Philadelphia (54,688) Tampa Bay (51,533) at Atlanta (14,167) Philadelphia (49,722) i: Jerry Burns 3-7) Miami (52,865) Denver (53,193) at Seattle (57,730) at Indianapolis (57,769) at Indianapolis (57,769) at Indianapolis (57,769) at Indianapolis (57,769) at Tampa Bay (56,795) Green Bay (60,478) at Chicago (63,921) at Chicago (63,921) at Chicago (63,921) at Chicago (63,921) at Detroit (53,035) Cleveland (59,133) at Ubertoit (53,035) Tampa Bay (56,235) at Cincarno (15,003) Tampa Bay (56,235) at Cincarno (15,003) Tampa Bay (56,235) at Green Bay (47,637) at Houston (32,781)

41			
17	1987	-	
29 14	Head Coach: Jer Preseason (2-2)	ry Burns	
17 13	8/15 L 17 at N	lew Orleans (52,884) anapolis (49,304)	23 13
19 14	8/29 L 27 Nev	v England (49,339)	38
348	9/3 W 27 at D Regular Season (lenver (74,081) (8-7)	17
	Finish: 2nd in NF	C Central	10
		roit (57,061) .A. Rams (63,367)	19 16
6	10/4 L 16 Gree 10/11 L 7 at C	en Bay (13,911) hicago (32,113)	23 27
29	10/18 L 10 at T	ampa Bay (20,850)	20
31 31	11/1 L 1/ dL3	ver (51,011) eattle (61,134)	27 28
	11/8 W 31 L.A.	Raiders (57,150)	20 17
42	11/22 W 24 Atla	npa Bay (48,605) anta (53,866)	13
19 20		Iallas (54,229) (OT) :ago (62,331)	38 30
28	12/13 L 10 at C	reen Bay (Milw.) (47,059)	16
20 35		letroit (27,693) shington (59,160) (OT)	14 27
23 16	336 NFC First-Round	3	35
16	(Superdome, Nev	v Orleans, LA)	
24 45	1/3/88 W 44 Nev NFC Divisional P	v Orleans (68,127) lavoffs	10
42 34	(Candlestick Park	, San Francisco, CA)	24
34 31	NFC Champions		24
51 38	(RFK Stadium, W 1/17/88 L 10 Was	/ashington, DC)	17
484		sinigton (ssiziz)	.,
	1988 Head Coach: Jer	ry Burns	_
	Preseason (3-1)	-	
13		v Orleans (47,624) ago at Goteburg, Sweden (33,115)	23 21
34	8/21 W 19 at P	hoenix Cards (45,429) (OT)	16
27 9	Regular Season (17
	Finish: 2nd in NF 9/4 L 10 at E	FC Central Buffalo (76,783)	13
21	9/11 W 36 Nev	v England (55,545)	6
16 33	9/18 W 31 at C 9/25 W 23 Phil	hicago (63,990) adelphia (56,012)	7 21
20	10/2 L 7 at N	1iami (59,867)	24
13 20		1pa Bay (55,374) en Bay (59,053)	13 34
17 27	10/23 W 49 at T	ampa Bay (48,020) an Francisco (60,738)	20 24
13	11/6 W 44 Det	roit (55,573)	17
27 41	11/13 W 43 at D 11/20 W 12 Indi	Iallas (57,830) anapolis Colts (58,342)	3 3
30	11/24 W 23 at D	letroit (46,379)	0
23 7		v Orleans (61,215) ireen Bay (48,892)	3 18
14	12/19 W 28 Chic	ago (62,067)	27
37 359	406 NFC First-Round	2 Playoffs	33
	(Metrodome, Mir 12/26 W 28 L.A.	neapolis, MN)	17
	NFC Divisional Pl	ayoffs	17
16		, San Francisco, CA) Francisco (61,848)	34
27	1989		
27 20	Head Coach: Jer	rv Burns	_
	Preseason (3-1)	,	
13		sas City at Memphis (63,528) shington (50,213)	13 13
10 7	8/26 L 14 at L	.A. Rams (45,087) innati (49,867)	24 10
7	Regular Season	(10-6)	10
23 24	Finish: NFC Cent 9/10 W 38 Hou	ral Champions Iston (54,015)	7
7	9/17 L 7 at C	hicago (66,475)	38
23 44	10/1 W 17 Tan	'ittsburgh (50,744) 1pa Bay (54,817)	27 3
10 22	10/8 W 24 Det	roit (55,380)	17
24	10/15 W 26 Gree 10/22 W 20 at D	en Bay (62,075) letroit (51,579)	14 7
13 6	10/30 L 14 at N	I.Y. Giants (76,041)	24
23	11/12 W 24 at T	. Rams (59,600) (OT) ampa Bay (56,271)	21 10
17 273	11/19 L 9 at P	hiladelphia (65,944) ireen Bay (Milw.) (55,592)	10 20
	12/3 W 27 Chio	ago (60,664)	16
		enta (58,116)	17
	VIKINGS	TEAM GUIDE 244	ł

12/17 12/25	L	17 29	at Cleveland (70,777) (OT) Cincinnati (58,829)	23 21
		351		275
			al Playoffs	
(Land 1/6/90			Park, San Francisco, CA) San Francisco (64,585)	41
		.5	541114161565 (51,565)	
1990				
			: Jerry Burns	
Prese 8/11	L	n (3 10	-1) New Orleans (48,154)	13
8/19	W	23	at Cleveland (60.989)	20
8/26	W	22	Houston (46,191) at Miami (44,689)	21
8/31	W	20	at Miami (44,689) son (6-10)	17
Finis	h: 5	th ir	n NFC Central	
9/9 9/16	L	21	at Kansas City (68,363) New Orleans (56,272)	24
0 (22		32	New Orleans (56,272)	3 19
9/23 9/30 10/7	Ĺ	20	at Chicago (65,420) Tampa Bay (54,462) (OT)	23
10/7	L	27	Detroit (57,586)	34
10/15 10/28	L	24	at Philadelphia (66,296) at Green Bay (Milw.) (55,125)	32 24
11/4	Ŵ	27	Denver (57,331)	24
11/11	W	17	at Green Bay (Milw.) (55,125) Denver (57,331) at Detroit (68,264) at Seattle (59,735) Chicago (58,866)	7
11/18	W	24	at Seattle (59,735)	21 13
12/2	W	23	Griene Bay (62,058) at N.Y. Giants (76,121) at Tampa Bay (47,272) L.A. Raiders (53,899)	7
12/9	L	15	at N.Y. Giants (76,121)	23
12/16	L	13	at Tampa Bay (47,272)	26 28
12/22	L	24 17	L.A. Raiders (53,899) San Francisco (51,590)	28
12,50		351	541114161565 (51,556)	326
1991				
		h	I annu Dunna	
Prese			: Jerry Burns	
8/3	L	21	at New Orleans (58,953) Pittsburgh (44,959)	24
8/10	W	34	Pittsburgh (44,959)	24
8/17 8/23	L	24	at Cincinnati (56,358) (OT) Cleveland (45,925)	27 7
Requ	lar	Sea	son (8-8)	,
Finis	h: 3	rd ir	 NFC Central at Chicago (64,112) at Atlanta (50,936) San Francisco (53,148) at New Orleans (68,531) Denvir (55,031) at Detroit (63,423) Phoenix Cards (51,209) at New Dieland (45,367) (017) at Phoenix Cards (45,447) Tampa Bay (85,737) Chicago (59,001) at Green Bay (57,614) Detroit (51,644) at Tampa Bay (41,091) LA. Rams (61,518) Green Bay (52,860) 	
9/1 g/g	L	6 20	at Chicago (64,112)	10 19
9/15	Ŵ	17	San Francisco (59,148)	14
9/22	L	0	at New Orleans (68,591)	26
9/29	L	6	Denver (55,031)	13 24
10/8	Ŵ	34	Phoenix Cards (51.209)	24
10/20	L	23	at New England (45,367) (OT)	26
10/27	W	28	at Phoenix Cards (45,447)	0
11/3	L	28 17	Chicago (59.001)	13 34
11/17	Ŵ	35	at Green Bay (57,614)	21
11/24	L	14	Detroit (51,644)	34
12/8	W	26 20	at Tampa Bay (41,091) L A. Rams (61 518)	24 14
12/21	L	7	Green Bay (52,860)	27
	2	301		306
1992				
	l Co	ach	: Dennis Green	
Prese	aso	n (4	I-O)	
8/8 8/15	W	24 30	Buffalo (36,603) Kansas City (38,132)	3 0
8/24	Ŵ	56	at Cleveland (55,775)	3
8/29	W	30	at Cleveland (55,775) at Washington (55,855)	0
Regu	lar	Sea	son (11-5) Central Champions	
9/6	W	23	at Green Bay (58,617) (OT)	20
9/13		17	at Detroit (57,519)	31
5/15	L	17		
9/20	L W	26	at Green Bay (58,617) (OT) at Detroit (57,519) Tampa Bay (48,113) at Giacianati (53,947)	20
9/2/	W	42	at Lincinnati (53,847)	20 7
9/2/ 10/4 10/15	W W W	42 21 31	at Lincinnati (53,847) Chicago (60,992) Detroit (52,816)	20 7 20 14
9/2/ 10/4 10/15 10/25	W W W L	42 21 31 13	at Lincinnati (53,847) Chicago (60,992) Detroit (52,816) Washington (59,098)	20 7 20 14 15
9/2/ 10/4 10/15 10/25 11/2	W W L W	42 21 31 13 38	at Lincinnati (53,847) Chicago (60,992) Detroit (52,816) Washington (59,098) at Chicago (61,257)	20 7 20 14
9/2/ 10/4 10/15 10/25 11/2 11/8 11/15	W W L W L W L	42 21 13 38 35 13	at Lincinnati (53,847) Chicago (60,992) Detroit (52,816) Washington (59,098) at Chicago (61,257) at Tampa Bay (49,095) Houston (56,726)	20 7 20 14 15 10 7 17
9/2/ 10/4 10/15 10/25 11/2 11/8 11/15 11/22	W W L W W L W	42 21 13 38 35 13 17	at Lincinnati (53,84/) Chicago (60,992) Detroit (52,816) Washington (59,098) at Chicago (61,257) at Tampa Bay (49,095) Houston (56,726) Cleveland (53,323)	20 7 20 14 15 10 7 17 13
9/2/ 10/4 10/15 10/25 11/2 11/8 11/15 11/22 11/29	W W L W W L W W	42 21 13 38 35 13 17 31	at Lincinnati (53,84/) Chicago (60,992) Detroit (52,816) Washington (59,098) at Chicago (61,257) at Tampa Bay (49,095) Houston (56,726) Cleveland (53,323) at L.A. Rams (54,831)	20 7 20 14 15 10 7 17 13 17
9/2/ 10/4 10/15 10/25 11/2 11/8 11/15 11/22 11/29 12/6 12/13	V V V L V V L V V L V V L V V L V V L V V L V V L V V L V V L V V L L	42 21 31 38 35 13 17 31 17 17	at Lincinnati (5.344) Chicago (60.992) Detroit (52,816) Washington (59,098) at Chicago (61,257) at Tampa Bay (49,095) Houston (56,726) Cleveland (53,223) at L.A. Rams (54,831) at Philadelphia (65,280) San Francisco (66,685)	20 7 20 14 15 10 7 17 13 17 28 20
9/2/ 10/4 10/15 10/25 11/2 11/8 11/15 11/22 11/29 12/6 12/13 12/20	V V L V V L V V L V V L V V L V V L V V L V V L V V L V V L V V L V	42 21 13 38 35 13 17 31 17 17 6	at Lincinnati (53,847) Chicago (60,992) Detroit (52,015) Washington (59,008) at Chicago (61,257) at Tampa Bay (49,095) Houston (55,726) Cleveland (53,323) at L.A. Ram (54,831) at Philadelphia (65,280) San Francisco (60,685) at Pittsburgh (53,613)	20 7 20 14 15 10 7 17 13 17 28 20 3
9/2/ 10/4 10/15 10/25 11/2 11/8 11/15 11/22 11/29 12/6 12/13	*** *** ***	42 21 31 38 35 13 17 31 17 17 6 27	at Lincinnati (53,847) Chicago (60,992) Detroit (52,816) Washington (59,098) at Chicago (61,257) at Tampa Bay (49,095) Houston (56,726) Cleveland (53,223) at L.A. Rams (54,831) at Philadelphia (65,280) San Francisco (66,685)	20 7 20 14 15 10 7 17 13 17 28 20
9/2/ 10/4 10/15 10/25 11/2 11/8 11/15 11/22 11/29 12/6 12/13 12/20 12/27 NFC I	WWLWWLWW Firs	42 21 31 13 38 35 13 17 31 17 17 6 27 27 574 t-Rc	at Lincinnati (5.3847) Chicago (60.992) Detroit (52.816) Washington (59.098) at Chicago (61,257) at Tampa Bay (49.095) Houston (55.726) Cleveland (53.322) at L.A. Rams (54.831) at Philadelphia (55.280) San Francisco (60,685) at Pritsburgh (53.613) Green Bay (61,461) wund Playoffs	20 7 20 14 15 10 7 17 13 17 28 20 3 7
9/2/ 10/4 10/15 10/25 11/2 11/8 11/15 11/22 11/29 12/6 12/13 12/20 12/27 NFC I (Metr	W W W W W W U W W L W W Firs	42 21 31 13 38 35 13 17 31 17 17 6 27 27 27 4 	at Lincinnati (53,847) Chicago (60,992) Detroit (52,816) Washington (59,098) at Chicago (61,257) at Tampa Bay (49,095) Houston (55,726) Cleveland (53,323) at L.A. Rams (54,831) at Philadelphia (65,280) San Francisco (60,685) at Pittsburgh (53,613) Green Bay (61,461) winneapolis, MN)	20 7 20 14 15 10 7 17 13 17 28 20 3 7 249
9/2/ 10/4 10/15 10/25 11/2 11/8 11/15 11/22 11/29 12/6 12/13 12/20 12/27 NFC I	W W W W W W U W W L W W Firs	42 21 31 13 38 35 13 17 31 17 17 6 27 27 574 t-Rc	at Lincinnati (5.3847) Chicago (60.992) Detroit (52.816) Washington (59.098) at Chicago (61,257) at Tampa Bay (49.095) Houston (55.726) Cleveland (53.322) at L.A. Rams (54.831) at Philadelphia (55.280) San Francisco (60,685) at Pritsburgh (53.613) Green Bay (61,461) wund Playoffs	20 7 20 14 15 10 7 17 13 17 28 20 3 7

EXECUTIVES

COACHES

STAFF PLAYERS

ROOKIES **2014 SEASON**

RECORDS PLAYOFF RECORDS



The 1998 Vikings went a franchise best 15-1 and were crowned NFC Central Champions. QB Randall Cunningham finished the season with an NFL-best 106.0 passer rating

10

27

13

24

13

38 0 12

30 30 23

23

17

0

37

17

10

9

17

17

30

16

1993 Head Coach: Dennis Green Preseason (4-1) 13 at Dallas (60,110) 8/1 W 8/7 W 20 Buffalo at Berlin, Germany (67,132)6 8/14 W 23 Seattle (42,240) 8/21 20 at Kansas City (73,080) L 8/26 W 30 Pittsburgh (41,512) Regular Season (9-7) Finish: 2nd in NFC Central 7 at L.A. Raiders (44,120) 10 Chicago (57,921) 9/5 L 9/12 W 9/26 W 15 Green Bay (61,746) at San Francisco (63,071) Tampa Bay (54,215) 10/3L 19 10/10 W 15 10/25 W at Chicago (64,677) 19 Detroit (53,428) 10/31 L 27 11/7 17 San Diego (55,527) at Denver (67,329) 11/14 W 26 11/21 L 10 at Tampa Bay (40,848) New Orleans (53,030) at Detroit (63,216) 11/28 14 L. W 13 12/5 12/12 L 20 Dallas (63,321) at Green Bay (Milw.) (54,773) w 21 12/19 12/26 W 30 Kansas City (59,236) Ŵ 14 at Washington (42,836) 12/31 277 290 NFC First-Round Playoffs (Giants Stadium, East Rutherford, NJ) 1/9/94 L 10 N.Y. Giants (75,089) 1994 Head Coach: Dennis Green Preseason (3-2) 7/31 L 9 at Dallas (59,062) 8/7 W 17 Kansas City at Tokyo, Japan (49,555) 9 8/13 W 21 New Orleans (46,067) 8/20 L 19 at Seattle (45,497) 8/26 W 31 Miami (46,933) Regular Season (10-6)

FINISI	1: N	11-L (Lentrai Lnampions	
9/4	L	10	at Green Bay (59,487)	16
9/11	W	10	Detroit (57,349)	3
9/18	W	42	at Chicago (61,073)	14
9/25	W	38	Miami (64,035)	35
10/2	L	7	at Arizona Cards (67,950)	17
10/10	W	27	at N.Y. Giants (77,294)	10
10/20	W	13	Green Bay (63,041) (OT)	10
10/30	W	36	at Tampa Bay (42,110)	13
11/6	W	21	New Orleans (57,564)	20
11/13	L	20	at New England (58,382) (OT)	26
11/20	L	21	N.Y. Jets (60,687)	31
11/27	L	17	Tampa Bay (47,259) (OT)	20
12/1	W	33	Chicago (61,483) (OT)	27
12/11	W	21	at Buffalo (66,501)	17
12/17	L	19	at Detroit (73,881)	41
12/26	W	21	San Francisco (63,326)	14
	2	356		314
NFC F	irs	t-Ro	und Playoffs	

(Metro	dome,	Minneapolis, MN)
1/1/95	. 18	Chicago (60,347)

1995			106.0 passer rating.	
	l Co	ach	: Dennis Green	
Prese				
8/7	W			19
8/12	L	14		21
8/18	W	20	Oakland (45,306)	17
8/26	L	13	Kansas City (39,349)	17
Regu	lar	Sea	son (8-8)	
Finis	h: 4	th i	n NFC Central	
9/3	L	14	at Chicago (63,036)	31
9/10		20	Detroit (52,234)	10
9/17 9/24	L	17		23
9/24	W	44	at Pittsburgh (57,853)	24
10/8				17
10/15		17		20
10/22		21	at Green Bay (60,332)	38
10/30		6	Chicago (61,238)	14
	W		Green Bay (62,839)	24
11/12	W	30	at Arizona Cards (51,342) (OT)	24
11/19			New Orleans (58,108)	24
11/23		38	at Detroit (74,559)	44
12/3		31	Tampa Bay (52,879)	17
12/9	W		Cleveland (47,984)	11
12/18		30	at San Francisco (64,975)	37
12/24		24	at Cincinnati (34,568)	27
		412		385
1996				
			: Dennis Green	
Prese				
8/3	W			20
8/8	L		Buffalo (36,297)	35
8/19			at Miami (55,598)	24
8/23		13		16
			son (9-7) 1d in NFC Central	
9/1	n: 5 W			13
9/8	W			13
5/8	٧V	23	dt Atidiita (42,088)	1/

Finis	h: S	ecoi	nd in NFC Central				
9/1	W	17	Detroit (52,972)				
9/8	W	23	at Atlanta (42,688)				
9/15	W	20	at Chicago (61,301)				
9/22	W	30	Green Bay (64,168)				
9/29	L	10	at N.Y. Giants (70,970)				
10/6	W	14	Carolina (60,894)				
10/13	L	13	at Tampa Bay (32,175)				
10/28	L	13	Chicago (60,774)				
11/3	L	6	Kansas City (59,552)				
11/10	L	23	at Seattle (50,794)				
11/17	W	16	at Oakland (41,183) (OT)				
11/24	L	17	Denver (59,142)				
12/1	W	41	Arizona (45,767)				
12/8	W	24	at Detroit (46,043)				
12/15	W	21	Tampa Bay (49,302)				
12/22	L	10	at Green Bay (59,306)				
	- 2	298					
NFC I	NFC First-Round Playoffs						
(Texa	s S	tadi	um, Irving, TX)				
12/28	L	15	Dallas (64,682)				
1007							

1997

35

Head Coach: Dennis Green Preseason (3-2)						
			Seattle at Canton (23,846)			
8/2	W	26	St. Louis Rams (36,971)			
			at Buffalo (32,559)			
8/16	L	13	at Cincinnati (44,316)			
			San Diego (44,300)			
Regular Season (9-7)						
Finis	h: 4	th i	n NFC Central			

				4.0
8/31	VV	34	at Buttalo (79,139)	13
9//	VV	27	at Chicago (59,263)	24
9/14	L	14	Tampa Bay (63,697)	28
9/21	L	32	at Green Bay (60,115)	38
9/28	W	28	Philadelphia (55,149)	19
10/5	W	20	at Arizona (45,550)	19
10/12	W	21	Carolina (62,625)	14
10/26	W	10	at Tampa Bay (66,815)	6
11/2	W	23	at Buffalo (79,139) at Chicago (59,263) Tampa Bay (63,697) at Green Bay (60,115) Philadelphia (55,149) at Arizona (45,550) Carolina (62,625) at Tampa Bay (66,815) New England (62,917) Chicago (63,443) at Detroit (68,910) at N.Y. Jets (77,716) Green Bay (64,001) at San Francisco (55,761) Detroit (60,982) Indianapolis (54,107)	18
11/9	W	29	Chicago (63,443)	22
11/16	L	15	at Detroit (68,910)	38
11/23	L	21	at N.Y. Jets (77,716)	23
12/1	L	11	Green Bay (64,001)	27
12/7	L	17	at San Francisco (55.761)	28
12/14	L	13	Detroit (60,982)	14
12/21	W	39	Indianapolis (54,107)	28
	з	54		359
NFC F	irst	-Ro	und Playoffs	
			um, East Rutherford, NJ)	
12/27	w	23	N.Y. Giants (77,710)	22
NFC I	livi	sion	al Playoffs	
			San Francisco, CA)	
1/3/98			San Francisco (65,018)	38
1/ 5/ 50	-		San Trancisco (ostorio)	50
1998				
	-			
Head	Со	ach	: Dennis Green	
Prese	aso	n (4	-0)	
			at New England (54,111)	0
8/15	W	34	Kansas City (60,995)	0
8/22	W	25	at Carolina (64,569) (OT)	22
8/28	W	42	at Carolina (64,569) (OT) San Diego (62,127)	28
Requ	lar :	Seas	ion (15-1)	
			Central Champions	
9/6	W	31	Tampa Bay (62,538)	7
9/13	W	38	Tampa Bay (62,538) at St. Louis Rams (56,234)	31
9/20	W	29	Detroit (63,107) at Chicago (57,783) at Green Bay (59,849)	6
9/27	W	31	at Chicago (57,783)	28
10/5	w	37	at Green Bay (59,849)	24
10/18	w	41	Washington (64,004)	7
10/25	W	34	at Detroit (77,885)	13
11/1	Ľ.	24	at Tampa Bay (64,979)	27
11/8	w	31	at Tampa Bay (64,979) New Orleans (63,779)	24
11/8	w	24	Cincinnati (64,232)	3
11/22	w	28	Green Bay (64,471)	14
	•••			
11/26	W/	46	at Dallas (64 366)	36
11/26	W	46	at Dallas (64,366)	36
11/26 12/6	W W	46 48	at Dallas (64,366) Chicago (64,247)	22
11/26 12/6 12/13	W W W	46 48 38	at Dallas (64,366) Chicago (64,247) at Baltimore Ravens (69,074)	22 28
11/26 12/6 12/13 12/20	W W W W	46 48 38 50	at Dallas (64,366) Chicago (64,247) at Baltimore Ravens (69,074) Jacksonville (64,363)	22 28 10
11/26 12/6 12/13	W W W W W	46 48 38 50 26	at Dallas (64,366) Chicago (64,247) at Baltimore Ravens (69,074)	22 28 10 16
11/26 12/6 12/13 12/20 12/26	W W W W	46 48 38 50 26 56	at Dallas (64,366) Chicago (64,247) at Baltimore Ravens (69,074) Jacksonville (64,363) at Tennessee (41,121)	22 28 10
11/26 12/6 12/13 12/20 12/26 NFC E	W W W W W	46 48 50 26 56 56	at Dallas (64,366) Chicago (64,247) at Baltimore Ravens (69,074) Jacksonville (64,363) at Tennessee (41,121) al Playoffs	22 28 10 16
11/26 12/6 12/13 12/20 12/26 NFC E (Metr	W W W W Sivis	46 48 38 50 26 56 56 56 56 50 me,	at Dallas (64,366) Chicago (64,247) at Baltimore Ravens (69,074) Jacksonville (64,363) at Tennessee (41,121) al Playoffs Minneapolis, MN)	22 28 10 16 296
11/26 12/6 12/13 12/20 12/26 NFC E (Metr 1/10/99	W W W W Sivis	46 48 38 50 26 56 56 56 me, 41	at Dallas (64,366) Chicago (64,247) at Baltimore Ravens (69,074) Jacksonville (64,363) at Tennessee (41,121) al Playoffs Minneapolis, MN) Arizona (63,760)	22 28 10 16
11/26 12/6 12/13 12/20 12/26 NFC E (Metr 1/10/99 NFC C	W W W W Divis odo W Char	46 48 38 50 26 556 56 56 me, 41 mpic	at Dallas (64,366) Chicago (64,247) at Baltimore Ravens (69,074) Jacksonville (64,363) at Tennessee (41,121) al Playoffs Minneapolis, MN) Arizona (63,760) onship Game	22 28 10 16 296
11/26 12/6 12/13 12/20 12/26 NFC E (Metr 1/10/99 NFC C (Metr	W W W W Olvisodo W Chan odo	46 48 50 26 56 56 56 56 56 56 56 56 56 56 56 56 56	at Dallas (64,366) Chicago (64,247) at Baltimore Ravens (69,074) Jacksonville (64,363) at Tennessee (41,121) al Playoffs Minneapolis, MN) Arizona (63,760) onship Game Minneapolis, MN)	22 28 10 16 296 21
11/26 12/6 12/13 12/20 12/26 NFC E (Metr 1/10/99 NFC C	W W W W Olvisodo W Chan odo	46 48 50 26 56 56 56 56 56 56 56 56 56 56 56 56 56	at Dallas (64,366) Chicago (64,247) at Baltimore Ravens (69,074) Jacksonville (64,363) at Tennessee (41,121) al Playoffs Minneapolis, MN) Arizona (63,760) onship Game	22 28 10 16 296
11/26 12/13 12/20 12/26 NFC E (Metr 1/10/99 NFC C (Metr 1/17/99	W W W W Olvisodo W Chan odo	46 48 50 26 56 56 56 56 56 56 56 56 56 56 56 56 56	at Dallas (64,366) Chicago (64,247) at Baltimore Ravens (69,074) Jacksonville (64,363) at Tennessee (41,121) al Playoffs Minneapolis, MN) Arizona (63,760) onship Game Minneapolis, MN)	22 28 10 16 296 21
11/26 12/6 12/13 12/20 12/26 NFC C (Metr 1/10/99 NFC C (Metr 1/17/99	W W W Olivis odo W Chai odo	46 48 38 50 26 556 556 me, 41 mpic me, 27	at Dallas (64,366) Chicago (64,247) at Baltimore Ravens (69,074) Jacksonville (64,363) at Tennessee (41,121) al Playoffs Minneapolis, MN) Arizona (63,760) onship Game Minneapolis, MN) Atlanta (64,060) (0T)	22 28 10 16 296 21
11/26 12/6 12/13 12/20 12/26 NFC C (Metr 1/10/99 NFC C (Metr 1/17/99 1999 Head	W W W W Divi: odo W Co	46 48 38 50 26 556 556 mpic me, 27 27 ach	at Dallas (64,366) Chicago (64,247) (59,074) Jacksonville (64,363) at Tennessee (41,121) al Playoffs Minne apolis, MN) Arizona (63,760) onship Game Minne apolis, MN) Atlanta (64,060) (0T) : Dennis Green	22 28 10 16 296 21
11/26 12/6 12/13 12/20 12/26 NFC C (Metr 1/10/99 NFC C (Metr 1/17/99 1999 Head <i>Prese</i>	W W W W Divi: odo W Co aso	46 48 38 50 26 55 55 55 56 me, 41 mpic me, 27 ach n (2	at Dallas (64,366) Chicago (64,247) at Baltimore Ravens (69,074) Jacksonville (64,363) at Tennessee (41,121) al Playoffs Minneapolis, MN) Arizona (63,760) onship Game Minneapolis, MN) Atlanta (64,060) (0T) : Dennis Green -2)	22 28 10 16 296 21 30
11/26 12/6 12/13 12/20 12/26 NFC E (Metr 1/10/99 NFC C (Metr 1/17/99 1999 Head <i>Prese</i> 8/13	W W W W Divi: odo W Co aso L	46 48 50 26 55 55 55 55 55 55 55 55 55 55 55 55 55	at Dallas (64,366) Chicago (64,247) (59,074) Jacksonville (64,363) at Tennessee (41,121) al Playoffs Minneapolis, MN) Arizona (63,760) onship Game Minneapolis, MN) Atlanta (64,060) (0T) : Dennis Green -2) N.Y. Giants (63,434)	22 28 10 16 296 21 30
11/26 12/6 12/13 12/20 12/26 NFC E (Metr 1/10/99 NFC C (Metr 1/17/99 1999 Head <i>Prese</i> 8/13 8/21	W W W W Divisodo W Co aso L W	46 48 38 50 26 55 55 55 55 55 55 55 55 55 55 55 72 7 7 7 7	at Dallas (64,366) Chicago (64,247) at Baltimore Ravens (69,074) Jacksonville (64,363) at Tennessee (41,121) al Playoffs Minneapolis, MN) Arizona (63,760) onship Game Minneapolis, MN) Atlanta (64,060) (0T) : Dennis Green -2) N.Y. Giants (63,434) at Cleveland (73,388)	22 28 10 16 296 21 30 30
11/26 12/6 12/13 12/20 12/26 NFC E (Metr 1/10/99 NFC C (Metr 1/17/99 1999 Head <i>Prese</i> 8/13 8/21	W W W W Divisodo W Co aso L W	46 48 38 50 26 55 55 55 55 55 55 55 55 55 55 55 72 7 7 7 7	at Dallas (64,366) Chicago (64,247) at Baltimore Ravens (69,074) Jacksonville (64,363) at Tennessee (41,121) al Playoffs Minneapolis, MN) Arizona (63,760) onship Game Minneapolis, MN) Atlanta (64,060) (0T) : Dennis Green -2) N.Y. Giants (63,434) at Cleveland (73,388)	22 28 10 16 296 21 30 30 36 17 13
11/26 12/6 12/13 12/20 12/26 NFC L (Metr 1/10/99 1999 Head Prese 8/13 8/21 8/26 9/3	W W W W Divis odo W Co aso L W W L	46 48 38 50 26 55 55 55 mme, 41 mpi me, 27 21 24 17 17	at Dallas (64,366) Chicago (64,247) at Baltimore Ravens (69,074) Jacksonville (64,363) at Tennessee (41,121) al Playoffs Minneapolis, MN) Arizona (63,760) onship Game Minneapolis, MN) Atlanta (64,060) (0T) : Dennis Green -2) N.Y. Giants (63,434) at Cleveland (71,398) Philadelphia (63,387) at N.Y. ptc (76,782)	22 28 10 16 296 21 30 30
11/26 12/6 12/13 12/20 12/26 NFC C (Metr 1/10/9! NFC C (Metr 1/17/99 1999 Head <i>Prese</i> 8/13 8/21 8/26 9/3 <i>Regu</i>	W W W W Divis odo W Co aso L W W L I ar	46 48 38 50 26 55 55 55 55 55 55 55 55 55 55 55 7 7 21 24 17 17 55 55 55 55 7 7 7 7 7 7 7 7 7 7 7	at Dallas (64,366) Chicago (64,247) at Baltimore Ravens (69,074) Jacksonville (64,363) at Tennessee (41,121) al Playoffs Minneapolis, MN) Arizona (63,760) onship Game Minneapolis, MN) Atlanta (64,060) (0T) : Dennis Green -2) N.Y. Giants (63,434) at Cleveland (53,387) at N.Y. Jets (76,782) on (10-6)	22 28 10 16 296 21 30 30 36 17 13
11/26 12/6 12/13 12/20 12/26 NFC L (Metr 1/10/99 NFC (Metr 1/10/99 NFC (Metr 1/17/99 Head Prese 8/13 8/21 8/21 8/23 Regu Finis	W W W W Oivis odo W Codo L W W L Iar 2 in 2 in 2	46 48 38 50 26 55 55 55 55 55 55 55 55 55 55 55 7 7 7 21 24 17 17 55 55 57 7 7 7 7 7 7 7 7 7 7 7 7	at Dallas (64,366) Chicago (64,247) (59,074) Jacksonville (64,363) at Baltimore Ravens (69,074) Jacksonville (64,363) at Tennessee (41,121) al Playoffs Minneapolis, MN) Aritona (63,760) onship Game Minneapolis, MN) Atlanta (64,060) (0T) : Dennis Green -2) N.Y. Giants (63,434) at Cleveland (71,398) Philadelphia (63,387) at N.Y. Jets (76,782) ion (10-6) NFC Central	22 28 10 16 296 21 30 30 36 17 13 38
11/26 12/6 12/13 12/20 12/26 NFC L (Metr 1/10/99 NFC (Metr 1/10/99 NFC (Metr 1/17/99 Head Prese 8/13 8/21 8/21 8/23 Regu Finis	W W W W Oivis odo W Codo L W W L Iar 2 in 2 in 2	46 48 38 50 26 55 55 55 55 55 55 55 55 55 55 55 7 7 7 21 24 17 17 55 55 57 7 7 7 7 7 7 7 7 7 7 7 7	at Dallas (64,366) Chicago (64,247) (59,074) Jacksonville (64,363) at Baltimore Ravens (69,074) Jacksonville (64,363) at Tennessee (41,121) al Playoffs Minneapolis, MN) Aritona (63,760) onship Game Minneapolis, MN) Atlanta (64,060) (0T) : Dennis Green -2) N.Y. Giants (63,434) at Cleveland (71,398) Philadelphia (63,387) at N.Y. Jets (76,782) ion (10-6) NFC Central	22 28 10 296 21 30 36 17 13 38 14
11/26 12/6 12/13 12/20 12/26 NFC L (Metr 1/10/95 NFC C (Metr 1/17/95 1999 Head <i>Prese</i> 8/13 8/21 8/26 9/3 Regu 9/12 9/12	W W W W Divi: odo Co aso L W W L In: 2 W U	46 48 38 50 26 55 55 55 55 55 55 55 55 55 55 55 55 55	at Dallas (64,366) Chicago (64,247) at Baltimore Ravens (69,074) Jacksonville (64,363) at Tennessee (41,121) al Playoffs Minneapolis, MN) Arizona (63,760) onship Game Minneapolis, MN) Atlanta (64,060) (0T) : Dennis Green -2) N.Y. Giants (63,434) at Cleveland (53,387) at N.Y. Jets (76,782) ion (10-6) 1 NFC Central at Atlanta (69,555) Dakland (64,080)	22 28 10 16 296 21 30 30 36 17 13 38 14 22
11/26 12/6 12/13 12/20 12/26 NFC L (Metr 1/10/95 NFC C (Metr 1/17/95 1999 Head <i>Prese</i> 8/13 8/21 8/26 9/3 Regu 9/12 9/12	W W W W Divi: odo Co aso L W W L In: 2 W U	46 48 38 50 26 55 55 55 55 55 55 55 55 55 55 55 55 55	at Dallas (64,366) Chicago (64,247) at Baltimore Ravens (69,074) Jacksonville (64,363) at Tennessee (41,121) al Playoffs Minneapolis, MN) Arizona (63,760) onship Game Minneapolis, MN) Atlanta (64,060) (0T) : Dennis Green -2) N.Y. Giants (63,434) at Cleveland (53,387) at N.Y. Jets (76,782) ion (10-6) 1 NFC Central at Atlanta (69,555) Dakland (64,080)	22 28 10 16 296 21 30 30 36 17 13 38 14 22 23
11/26 12/6 12/13 12/20 12/26 NFC L (Metr 1/10/95 NFC C (Metr 1/17/95 1999 Head <i>Prese</i> 8/13 8/21 8/26 9/3 Regu 9/12 9/12	W W W W Divi: odo Co aso L W W L In: 2 W U	46 48 38 50 26 55 55 55 55 55 55 55 55 55 55 55 55 55	at Dallas (64,366) Chicago (64,247) at Baltimore Ravens (69,074) Jacksonville (64,363) at Tennessee (41,121) al Playoffs Minneapolis, MN) Arizona (63,760) onship Game Minneapolis, MN) Atlanta (64,060) (0T) : Dennis Green -2) N.Y. Giants (63,434) at Cleveland (53,387) at N.Y. Jets (76,782) ion (10-6) 1 NFC Central at Atlanta (69,555) Dakland (64,080)	22 28 10 16 296 21 30 30 36 17 13 38 14 22
11/26 12/6 12/13 12/20 12/26 NFC L (Metr 1/10/95 NFC C (Metr 1/17/95 1999 Head <i>Prese</i> 8/13 8/21 8/26 9/3 Regu 9/12 9/12	W W W W Divi: odo Co aso L W W L In: 2 W U	46 48 38 50 26 55 55 55 55 55 55 55 55 55 55 55 55 55	at Dallas (64,366) Chicago (64,247) at Baltimore Ravens (69,074) Jacksonville (64,363) at Tennessee (41,121) al Playoffs Minneapolis, MN) Arizona (63,760) onship Game Minneapolis, MN) Atlanta (64,060) (0T) : Dennis Green -2) N.Y. Giants (63,434) at Cleveland (53,387) at N.Y. Jets (76,782) ion (10-6) 1 NFC Central at Atlanta (69,555) Dakland (64,080)	22 28 10 16 296 21 30 30 36 17 13 38 4 22 23 38
11/26 12/6 12/13 12/20 12/26 NFC L (Metr 1/10/95 NFC C (Metr 1/17/95 1999 Head <i>Prese</i> 8/13 8/21 8/26 9/3 Regu 9/12 9/12	W W W W Divi: odo Co aso L W W L In: 2 W U	46 48 38 50 26 55 55 55 55 55 55 55 55 55 55 55 55 55	at Dallas (64,366) Chicago (64,247) at Baltimore Ravens (69,074) Jacksonville (64,363) at Tennessee (41,121) al Playoffs Minneapolis, MN) Arizona (63,760) onship Game Minneapolis, MN) Atlanta (64,060) (0T) : Dennis Green -2) N.Y. Giants (63,434) at Cleveland (53,387) at N.Y. Jets (76,782) ion (10-6) 1 NFC Central at Atlanta (69,555) Dakland (64,080)	22 28 10 16 296 21 30 30 36 17 13 38 4 14 22 23 14 42 25
11/26 12/6 12/13 12/13 12/20 12/26 NFC C (Metr 1/10/99 1999 Head 8/13 8/21 8/28 8/21 8/28 9/12 9/19 9/12 9/19 10/13 10/10 10/17	W W W W Oddo Co aso L W W L L W L L W L L W L L W L L W	46 48 38 50 55 55 55 55 55 55 55 55 55 55 55 55	at Dallas (64,366) Chicago (64,247) at Baltimore Ravens (69,074) Jacksonville (64,363) at Tennessee (41,121) al Playoffs Minneapolis, MN) Arizona (63,760) onship Game Minneapolis, MN) Atlanta (64,060) (017) t Dennis Green -2) N.Y. Giants (62,434) at Cleveland (71,388) Philadelphia (63,387) at N.Y. jets (76,782) or (10-6) t NFC Central at Atlanta (59,555) Oakland (64,080) at GS,868) Tampa Bay (59,868) Tampa Bay (54,106) Chicago (64,107) at Detroit (75,516) San Francisco (64,109)	22 28 10 16 296 21 30 30 36 17 13 38 38 14 422 23 14 425 16
11/26 12/6 12/73 12/13 12/13 12/20 12/26 NFC L (Metr 1/10/99 NFC C (Metr 1/17/99 1999 Head <i>Prese</i> 8/13 8/21 8/26 8/3 8/21 8/26 9/3 <i>Reguu</i> <i>Finisl</i> 9/12 9/19 9/26 10/3 10/10 10/17 10/24	W W W W W Shai odo L W W L L W W L L W W L L W W L L W W L L W W L L W W	46 48 38 50 26 55 55 55 55 55 55 55 55 55 55 55 55 55	at Dallas (64,366) Chicago (64,247) at Baltimore Ravens (69,074) Jacksonville (64,363) at Tennessee (41,121) al Playoffs Minneapolis, MNN Arizona (63,760) onship Game Minneapolis, MNN Atlanta (64,060) (0T) : Dennis Green -2) N.Y. Giants (63,434) at Cleveland (71,398) Philadelphia (63,387) at XI.Y. ett (75,782) ion (10-6) th Creen al Yollow th Creen al Yollow th Creen al Yollow th Creen al Yollow th Creen al Yollow th Creen bl Yollow th Collow th Creen bl Yollow th Collow th Collow th Detroit (76,516) San Francisco (64,109) at Detroit (76,2021)	22 28 10 16 296 30 30 30 36 17 13 38 4 22 23 4 22 34 24 25 16 20
11/26 12/6 12/13 12/20 12/26 NFC L (Metr 1/10/95 Head Prese 8/13 8/21 9/3 Regu <i>Finisl</i> 9/12 9/19 9/26 10/3 10/10 10/17 10/24	W W W W W W W W W W W W W W W W W W W	46 48 38 50 26 55 55 55 55 55 55 55 55 55 55 55 55 55	at Dallas (64,366) Chicago (64,4247) (39,074) Jacksonville (64,363) at Tennessee (41,121) al Playoffs Minneapolis, MN) Arizona (63,760) onship Game Minneapolis, MN) Arianta (64,060) (0T) t Dennis Green -2) N.Y. Giants (63,434) at Cleveland (71,398) Philadelphia (63,387) at N.Y. Jets (76,782) ion (10-6) nHFC Centrol at Atlanta (59,555) Oakland (64,000) at Green Bay (59,868) Tampa Bay (64,106) Chicago (64,107) at Detroit (76,516) San Francisco (64,109) at Dellas (64,111)	22 28 10 16 296 21 30 30 36 17 13 38 14 22 23 14 24 25 16 0 17
11/26 12/6 12/13 12/20 12/26 NFC L (Metr 1/17/99 1999 Head Prese 8/13 8/21 8/26 9/3 8/21 8/26 9/3 9/12 9/12 9/12 9/12 9/12 9/12 9/12 10/17 10/24 10/31 10/10	W W W W Sites Cool Cool Cool Cool Cool Cool Cool Coo	46 48 38 50 26 56 56 56 56 56 56 56 56 56 56 56 56 56	at Dallas (64,366) Chicago (64,247) at Baltimore Ravens (69,074) Jacksonville (64,363) at Tennessee (41,121) al Playoffs Minneapolis, MN) Arizona (63,760) onship Game Minneapolis, MN) Atlanta (64,060) (0T) : Dennis Green -2) N.Y. Giants (63,434) at Cleveland (71,398) Philadelphia (63,387) at N.Y. gist (56,782) Dakland (64,080) at Green Bay (64,107) at Denver (75,021) Dallas (64,110) at Dhiage (64,107) at Denver (75,021) Dallas (64,110) at Chicago (64,410) at Chicago (64,410) at Chicago (65,444) (0T)	22 28 10 16 296 21 30 30 30 30 4 21 30 4 22 33 4 4 22 33 4 4 25 16 20 21 17 24
11/26 12/6 12/13 12/20 12/26 NFC L (Metr 1/10/99 1999 Head Prese 8/13 8/26 9/13 9/12 9/19 9/26 10/3 10/10 10/17 10/24 10/31 11/8	W W W W Sold Cool Cool Cool Cool Cool Cool Cool C	46 48 38 50 26 56 56 56 56 56 56 56 56 56 56 72 27 27 27 20 21 24 17 17 20 21 22 23 40 23 27 27 35	at Dallas (64,366) Chicago (64,247) at Baltimore Ravens (69,074) Jacksonville (64,363) at Tennessee (41,121) al Playoffs Minneapolis, MN) Arizona (63,760) onship Game Minneapolis, MN) Atlanta (64,060) (0T) : Dennis Green -2) NY. Giants (63,434) at Cleveland (54,387) at Atlanta (64,387) Philadelphia (63,387) at Atlanta (59,555) Oakland (64,080) at Atlanta (69,555) Oakland (64,080) at Creen Bay (58,68) Tampa Bay (64,106) Chicago (64,107) at Denvir (75,516) San Francisco (64,109) at Denver (75,021) Dallas (64,111) at Chicago (56,344) (0T) San Denvo (75,021) Dallas (64,121)	22 28 10 16 296 21 30 30 36 17 13 38 44 22 23 14 42 23 14 25 16 20 17 24 27
11/26 12/6 12/73 12/20 12/26 NFC L (Metr 1/17/95 Head Prese 8/73 8/21 8/26 9/3 8/21 8/26 9/3 9/19 9/26 10/3 10/10 10/17 10/24 10/31 10/11 10/13 11/4 11/28 12/6 12/3 12/6 10/31 10/31 10/31 10/31 10/31 10/31 11/28 11/26 10/31 10/3	WWWWW WWWWW Divisor Coase LWWLLWLLWWWWWL LWWWWWL	46 48 38 50 26 55 56 56 56 56 56 56 56 56 70 72 72 72 72 72 72 72 72 72 72 72 72 72	at Dallas (64,366) Chicago (64,247) at Baltimore Ravens (69,074) Jacksonville (64,363) at Tennessee (41,121) al Playoffs Minne apolis, MN) Atlanta (64,060) (0T) c Dennis Green 2) N.Y. Giants (63,434) at Cleveland (71,398) Philadelphia (63,387) at N.Y. Bict (76,782) construct at N.Y. Bict (76,782) construct at N.Y. Bict (76,782) construct at Atlanta (69,653) at Creen Bay (59,868) Tampa Bay (64,106) Chicago (64,107) at Dentro (76,516) San Francisco (64,109) at Chicago (64,107) at Dentro (76,516) San Francisco (65,944) (0T) San Diego (64,222) at Tampa Bay (65,741)	22 28 10 16 296 21 30 30 36 17 13 38 14 22 23 14 22 516 20 17 724 24
11/26 12/6 12/13 12/20 12/26 NFC I (Metr 1/10/99 NFC C (Metr 1/17/99 Head Prese 8/13 8/21 9/12 9/12 9/12 9/12 9/12 9/12 9/12 9	WWWWW WWWWW Divisor Coase LWWLLWWWWWWLL LWWWWWWLL	46 48 38 50 26 55 56 56 mme, 41 mpie 27 21 24 7 7 5 6 6 7 7 7 7 7 7 7 7 7 7 7 7 7 7 7	at Dallas (64,366) Chicago (64,247) at Baltimore Ravens (69,074) Jacksonville (64,363) at Tennessee (41,121) al Playoffs Minneapolis, MNN Arizona (63,760) onship Game Minneapolis, MNN Atlanta (64,060) (0T) : Dennis Green -2) N.Y. Gints (63,434) at Cleveland (71,398) Philadelphia (63,387) at Atlanta (69,555) Oakland (64,080) at Creen Bay (58,680) Tampa Bay (64,106) Chicago (64,107) at Detroit (75,161) San Francisco (64,109) at Cheveland (64,010) at Cheveland (55,021) Dallas (64,111) at Chicago (64,232) at Tampa Bay (53,741) at Kanasa City (78,932)	22 28 10 16 296 21 30 30 36 17 13 38 14 22 23 38 14 22 23 4 24 25 16 20 17 7 4 24 25 16 20 72 4 31
11/26 12/6 12/13 12/20 12/26 NFC C (Metr 1/10/93 NFC C (Metr 1/10/93 1999 Head <i>Prese</i> 8/13 8/21 8/26 9/19 9/26 9/19 9/29 9/19 9/21 0/10 10/17 10/24 10/31 11/18 10/24 10/23 11/14 11/28	WWWWW WWWWW Divisod odc Coso LWWL LWWWWWWLL WWWWWLLWWWWWLLWWWWWLLWW	46 48 38 50 26 56 56 56 56 56 70 70 27 27 27 27 20 21 24 17 20 21 22 23 40 22 23 27 27 35 17 28 20 21 22 23 27 25 20 21 20 21 20 20 20 20 20 20 20 20 20 20 20 20 20	at Dallas (64,366) Chicago (64,247) at Baltimore Ravens (69,074) Jacksonville (64,363) at Tennessee (41,121) al Playoffs Minneapolis, MN) Arizona (63,760) nnship Game Minneapolis, MN) Atlanta (64,060) (0T) : Dennis Green -2) N.Y. Giants (62,434) at Cleveland (71,388) Philadelphia (63,387) at N.Y. jets (76,782) ora (10-6) thFC Central at Atlanta (69,555) Oakland (64,080) at G,868) Tampa Bay (64,07) at Dellas (64,110) Chicago (64,107) at Dallas (64,111) at Cleven (75,021) Dallas (64,111) at Cleven Bay (55,411) at Tampa Bay (65,741) at Tampa Bay (65,741) at Tampa Bay (65,741) at Tampa Bay (65,741) at Tampa Bay (64,203)	22 28 10 10 2 29 30 21 30 30 36 17 13 38 38 14 22 23 14 24 25 16 0 17 24 25 16 17 724 31 20
11/26 12/6 12/13 12/20 12/26 NFC I (Metr 11/10/93 NFC C (Metr 11/10/93 1999 Head 8 /13 8/21 8/25 9/3 8 /21 8/26 9/3 8 /21 8/26 9/3 8 /21 10/10 10/10 10/10 10/12 10/24 10/11 11/8 11/14 11/28 11/14 11/28 12/20 12/26	WWWWW WWWW Chodo Cool Cool WWL Cool WWL LWW L WWWWWL LWWWWWL LWWWWWWL LWWWWWW	46 48 38 50 26 56 56 me, 27 21 24 17 7 ach 17 20 21 24 17 17 20 21 22 23 40 23 27 35 17 28 24 34 27 35 17 28 34 27 35	at Dallas (64,366) Chicago (64,247) at Baltimore Ravens (69,074) Jacksonville (64,363) at Tennessee (41,121) al Playoffs Minneapolis, MN) Arizona (63,760) onship Game Minneapolis, MN) Atlanta (64,060) (0T) : Dennis Green -2) N.Y. Giants (63,434) at Cleveland (71,398) Philadelphia (63,387) at Cleveland (71,398) Philadelphia (63,387) at Cleveland (71,398) Philadelphia (63,387) at Cleveland (71,398) Philadelphia (63,387) at Cleveland (71,398) Philadelphia (53,387) at Cleveland (75,782) Dakland (64,080) at Creen Bay (58,555) Dakland (64,080) at Creen Bay (58,568) Tampa Bay (64,107) at Detroit (75,516) San Francisco (64,109) at Detroit (75,516) San Francisco (64,109) at Chicago (66,410) at Chicago (65,410) at Chicago (56,410) at Chicago (56,544) (0T) San Diego (54,232) at Tampa Bay (56,741) at Kanas Ctry (78,932) Creen Bay (54,203) at N.Y. Giants (78,055)	22 28 10 10 2 29 30 30 30 36 17 17 13 38 14 22 23 34 425 16 16 20 017 24 27 431 20 17
11/26 12/6 12/13 12/20 12/26 NFC C (Metr 1/10/93 NFC C (Metr 1/10/93 1999 Head <i>Prese</i> 8/13 8/21 8/26 9/19 9/26 9/19 9/29 9/19 9/21 0/10 10/17 10/24 10/31 11/18 10/24 10/23 11/14 11/28	WWWWW WWWWW Division odo Coo Coo LWWL LWWWWWL LWWWWWL LWWWWWWL LWWWWWWWW	46 48 38 50 26 56 56 me, 27 27 27 27 27 27 27 27 27 20 21 27 27 27 20 21 27 27 27 27 27 27 27 27 27 27 27 27 27	at Dallas (64,366) Chicago (64,247) at Baltimore Ravens (69,074) Jacksonville (64,363) at Tennessee (41,121) al Playoffs Minneapolis, MN) Arizona (63,760) nnship Game Minneapolis, MN) Atlanta (64,060) (0T) : Dennis Green -2) N.Y. Giants (62,434) at Cleveland (71,388) Philadelphia (63,387) at N.Y. jets (76,782) ora (10-6) thFC Central at Atlanta (69,555) Oakland (64,080) at G,868) Tampa Bay (64,07) at Dellas (64,110) Chicago (64,107) at Dallas (64,111) at Cleven (75,021) Dallas (64,111) at Cleven Bay (55,411) at Tampa Bay (65,741) at Tampa Bay (65,741) at Tampa Bay (65,741) at Tampa Bay (65,741) at Tampa Bay (64,203)	22 28 10 10 5 29 21 30 30 36 17 13 38 38 14 22 23 14 22 23 14 22 23 14 22 20 17 7 24 4 20 17 7 24 17 17
11/26 12/6 12/13 12/20 12/26 NFC L (Metr 1/10/99 Head Prese 8/13 8/21 8/26 9/13 9/19 9/19 9/19 9/16 10/10 10/17 10/24 10/13 10/10 10/17 10/24 11/28 10/3 10/10 10/17 10/24 11/28 11/	WWWWW Division Cool Cool WWL Division Cool WWWWWL Division Cool WWWWWWWWWL Division Cool WWWWWWWWWWWWWWWWWWWWWWWWWWWWWWWWWWW	46 48 350 26 550 me, 41 mpi me, 27 21 24 17 27 21 24 17 20 21 22 23 27 27 23 27 27 23 27 27 23 27 27 23 27 27 28 24 24 24 24 24 29 26 50 70 26 50 70 27 50 70 70 70 70 70 70 70 70 70 70 70 70 70	at Dallas (64,366) Chicago (64,247) at Baltimore Ravens (69,074) Jacksonville (64,363) at Tennessee (41,121) al Playoffs Minneapolis, MN) Atizona (63,760) onship Game Minneapolis, MN) Atianta (64,060) (0T) c Dennis Green 2) N.Y. Giants (63,434) at Cleveland (71,398) Philadelphia (63,387) at X.Y. gits (76,782) ion (10-6) 1 MFC Central at Atlanta (59,555) Oakland (64,060) at Creen Bay (59,868) Tampa Bay (64,107) at Detroit (76,516) San Francisco (64,109) at Chicago (64,107) at Chicago (64,222) at Tampa Bay (65,744) (0T) San Tampa San (65,744) (0T) San Tampa San (65,743) at Tampa Bay (64,203) at N.Y. Giants (78,095) Detroit (64,103)	22 28 10 10 2 29 30 30 30 36 17 17 13 38 14 22 23 34 425 16 16 20 017 24 27 431 20 17
11/26 12/6 12/13 12/20 12/26 NFC L (Metr 1/10/99 Head Prese 8/13 8/21 8/26 9 /13 9/12 9/19 9/26 10/3 10/10 10/24 10/24 10/24 11/14 11/28 11/14 11/28 11/14 11/28 11/14 11/28 11/14 11/28 11/24 11/24 12/20 NFC F	WWWWW Division Cool WWL Division Cool WWWWWL Division Cool WWWWWWWWWWWWWWWWWWWWWWWWWWWWWWWWWWW	46 48 350 26 550 mme, 27 27 21 24 17 17 20 21 22 23 40 23 27 27 28 24 24 24 23 27 27 28 24 24 24 24 24 24 24 25 26 56 26 26 26 26 26 26 26 26 26 26 26 26 26	at Dallas (64,366) Chicago (64,247) at Baltimore Ravens (69,074) Jacksonville (64,363) at Tennessee (41,121) al Playoffs Minneapolis, MNN Arizona (63,760) onship Game Minneapolis, MNN Atlanta (64,060) (0T) : Dennis Green -27 N.Y. Giants (63,434) at Cleveland (71,398) Philadelphia (63,387) at Atlanta (65,555) Oakland (64,080) at Atlanta (65,555) Oakland (64,080) at Creen Bay (58,751) at Creen Societ at Atlanta (65,555) Oakland (64,080) at Creen Bay (58,680) at Detroit (76,516) San Francisco (64,109) at Detroit (76,516) San Francisco (64,109) at Chicago (66,344) (0T) San Diego (64,232) at Tampa Bay (56,741) at Xenasa City (78,932) Creen Bay (64,203) at X-X, Ciants (78,095) Detroit (64,103) und Playoffs	22 28 10 10 5 29 21 30 30 36 17 13 38 38 14 22 23 14 22 23 14 22 23 14 22 20 17 7 24 4 20 17 7 24 17 17
11/26 12/13 12/6 12/13 12/20 NFC L (Metr 1/10/93 Head Prese 8/13 8/21 9/19 9/26 10/3 10/10 10/17 10/24 9/19 9/26 10/3 10/10 10/17 10/24 11/14 11/12 12/20 NFC F (Metr	WWWWW iiviodWalool Cool Cool WWLMWWWWWWLLWWW iiriodO iiriodo	46 48 38 50 26 55 6 56 7 7 7 7 7 7 7 7 7 7 7 7 7 7 7	at Dallas (64,366) Chicago (64,247) at Baltimore Ravens (69,074) Jacksonville (64,363) at Tennessee (41,121) al Playoffs Minneapolis, MN) Atizona (63,760) onship Game Minneapolis, MN) Atianta (64,060) (0T) c Dennis Green 2) N.Y. Giants (63,434) at Cleveland (71,398) Philadelphia (63,387) at X.Y. gits (76,782) ion (10-6) 1 MFC Central at Atlanta (59,555) Oakland (64,060) at Creen Bay (59,868) Tampa Bay (64,107) at Detroit (76,516) San Francisco (64,109) at Chicago (64,107) at Chicago (64,222) at Tampa Bay (65,744) (0T) San Tampa San (65,744) (0T) San Tampa San (65,743) at Tampa Bay (64,203) at N.Y. Giants (78,095) Detroit (64,103)	22 28 10 16 295 21 30 30 36 17 13 38 38 14 22 23 14 24 25 16 16 20 17 72 4 31 4 27 24 31 4 27 77 77 73 35
11/26 12/6 12/13 12/20 12/26 NFC L (Metr 1/10/99 Head Prese 8/13 8/21 8/26 9/3 Regun 9/12 9/12 9/12 9/12 9/12 10/10 10/17 10/24 10/13 10/10 10/17 10/24 11/18 11/14 11/28 12/20 1/2/20 12/	WWWWW ivide iv	46 48 38 50 26 56 56 56 56 56 56 56 56 56 56 56 76 27 27 27 24 17 20 21 22 23 27 27 27 28 24 27 27 27 27 28 24 20 26 56 56 56 56 56 56 56 56 56 56 56 56 56	at Dallas (64,366) Chicago (64,247) at Baltimore Ravens (69,074) Jacksonville (64,363) at Tennessee (41,121) al Playoffs Minneapolis, MNN Arizona (63,760) onship Game Minneapolis, MNN Atlanta (64,060) (0T) : Dennis Green -2) N.Y. Giants (63,434) at Cleveland (71,398) Philadelphia (63,387) at Cleveland (75,386) Tampa Bay (64,100) at Detroit (76,516) San Francisco (64,109) at Detroit (76,516) San Francisco (64,109) at Detroit (76,516) San Fiznisco (64,109) at Chicago (66,4107) at Chicago (66,4107) at Chicago (66,4107) at Chicago (56,544) (0T) San Diego (56,544) (0T) San Uny, Ciants (78,085) Detroit (64,103) und Playoffs Minneapolis, MNN) Dallas (64,056)	22 28 10 10 16 29 21 30 30 36 17 13 38 38 14 22 23 14 22 23 14 22 23 14 22 20 17 7 24 4 20 17 7 24 17 17
11/26 12/6 12/13 12/26 (Metr 1/10/93 1999 Head 8 /21 9/13 9/19 9/26 10/3 9/19 9/26 10/3 10/10 10/24 10/	WWWWW ivioo ivioo iodo iodo iodo iodo iodo ivioo	46 48 38 50 26 56 56 56 56 41 mpie, 27 21 22 24 17 17 20 21 22 24 17 17 20 21 22 23 40 27 28 29 57 28 29 20 20 20 20 20 20 20 20 20 20	at Dallas (64,366) Chicago (64,247) at Baltimore Ravens (69,074) Jacksonville (64,363) at Tennessee (41,121) al Playoffs Minneapolis, MN) Arizona (63,760) nnship Game Minneapolis, MN) Atlanta (64,060) (0T) : Dennis Green -2) N.Y. Giants (63,434) at Cleveland (71,398) Philadelphia (63,387) at N.Y. jets (76,782) <i>at</i> (14,080) at Cleveland (71,398) Philadelphia (63,387) at N.Y. jets (76,782) <i>at</i> (14,080) at Cleveland (71,398) Philadelphia (63,387) at N.Y. jets (76,782) <i>at</i> (14,080) at Green Bay (53,461,09) at Delais (64,107) at Delais (64,107) at Tampa Bay (64,060) Chicago (66,244) (0T) San Diego (64,223) at Tampa Bay (65,741) at Tampa Bay (65,741) at Tampa Bay (65,741) at Tampa Bay (64,203) at NY. Giants (78,095) Detroit (76,505) Bartoit (76,055) Detroit (76,051) Bartoit (76,055) Detroit (76,055)	22 28 10 16 295 21 30 30 36 17 13 38 38 14 22 23 14 24 25 16 16 20 17 72 4 31 4 27 24 31 4 27 77 77 73 35
11/26 12/6 12/13 12/26 (Metr 1/10/93 1999 Head 8 /21 9/13 9/19 9/26 10/3 9/19 9/26 10/3 10/10 10/24 10/	WWWWWWWWWWWWWWWWWWWWWWWWWWWWWWWWWWWWWW	464 488 385 5026 556 566 576 727 27 27 27 27 27 27 27 27 27 27 27 27	at Dallas (64,366) Chicago (64,247) at Baltimore Ravens (69,074) Jacksonville (64,363) at Tennessee (41,121) al Playoffs Minneapolis, MNN Arizona (63,760) onship Game Minneapolis, MNN Atlanta (64,060) (0T) : Dennis Green -2) N.Y. Giants (63,434) at Cleveland (71,398) Philadelphia (63,387) at Cleveland (75,386) Tampa Bay (64,100) at Detroit (76,516) San Francisco (64,109) at Detroit (76,516) San Francisco (64,109) at Detroit (76,516) San Fiznisco (64,109) at Chicago (66,4107) at Chicago (66,4107) at Chicago (66,4107) at Chicago (56,544) (0T) San Diego (56,544) (0T) San Uny, Ciants (78,085) Detroit (64,103) und Playoffs Minneapolis, MNN) Dallas (64,056)	22 28 10 16 295 21 30 30 36 17 13 38 38 14 22 23 14 24 25 16 16 20 17 72 4 31 4 27 24 31 4 27 77 77 73 35

14

21 15

12

24

15

21 42 13

21 17

22 10 38

315

40

26 6 19

37 22 KICKOFF

EXECUTIVES

COACHES

STAFF

PLAYERS

RECORDS

HISTORY

KICKOFF

пеаи	Co	ach	: Dennis Green
Prese	aso	n (1	-3)
8/5	L	24	New Orleans (63,445)
8/12	L W	7 35	at San Diego (43,805)
8/18 8/24	L		Arizona Cards (63,563) at Indianapolis (51,337)
		500 500	son (11-5)
Finish	h: N	IFC	Central Champions
			Chicago (64,104)
9/10	W	13	Miami (64,112)
9/17	W		at New England (60,292)
10/1	W	31	at Detroit (76,438)
10/9	W	30	Tampa Bay (64,162)
10/15	W	28	at Unicago (66,944) Buffolo (64,116)
10/22	I I	13	at Detroit (76,438) Tampa Bay (64,162) at Chicago (66,944) Buffalo (64,116) at Tampa Bay (65,589) at Green Bay (59,854) (0T, Arizona (64,223) Carolina (64,228) at Dallas (63,878) Detroit (64, 214)
11/6	ĩ.	20	at Green Bay (59,854) (OT
11/12	w	31	Arizona (64.223)
11/19	W	31	Carolina (64,208)
11/23	W	27	at Dallas (63,878)
11/50	••	24	Decioic (04,214)
12/10			at St. Louis Rams (66,273)
12/17	L	28	Green Bay (64,183)
12/24		10 397	at Indianapolis Colts (56,6
			al Playoffs
			Minneapolis, MN)
1/6/01	W	34	New Orleans (63,881)
			onship
(Giant 1/14/01			m, East Rutherford, NJ) NY Giants (79,310)
2001			
	ſn	ach	: Dennis Green (first '
Head		AA!	a The (final same)
Head game	25),	Mil	(e Tice (final game)
Prese	aso	n (4	I-O)
Prese	es), asa W	Mil n (4 28	1- 0) New Orleans (46,752)
Prese	aso	n (4	I-O) New Orleans (46,752) at San Antonio, TX
Prese 8/11 8/16	asa W	28 28	1- 0) New Orleans (46,752)
Prese 8/11 8/16 8/24 8/31	w W W W W	28 28 24 28 20	I-O) New Orleans (46,752) at San Antonio, TX Pittsburgh (63,790) Indianapolis (63,804) at Miami (60,136)
Prese 8/11 8/16 8/24 8/31 Regu i	W W W W Iar	28 24 28 20 5ea	I-O) New Orleans (46,752) at San Antonio, TX Pittsburgh (63,790) Indianapolis (63,804) at Miami (60,136) son (5-11)
Prese 8/11 8/16 8/24 8/31 Regul Finish	W W W Iar	28 24 28 20 5ea 1th i	I-0) New Orleans (46,752) at San Antonio, TX Pittsburgh (63,790) Indianapolis (63,804) at Miami (60,136) son (5-11) n NFC Central
Prese 8/11 8/16 8/24 8/31 Regul Finish 9/9	W W W Iar	28 24 28 20 Sea 11 13	I-0) New Orleans (46,752) at San Antonio, TX Pittsburgh (63,790) Indianapolis (63,804) at Miami (60,136) son (5-11) in NFC Central Carolina (64,108) at Kitana (C5.044)
Prese 8/11 8/16 8/24 8/31 Regul Finish 9/9 9/23	aso W W W Ior L L	28 24 28 20 Sea 11 13	New Orleans (46,752) at San Antonio, TX Pittsburgh (63,790) Indianapolis (63,804) at Miami (60,136) son (5-11) n NFC Central Carolina (64,108) at Chiane (65,044)
Prese 8/11 8/16 8/24 8/31 Regul Finish 9/9 9/23 9/30	W W W Iar	n (4 28 24 28 20 Sea: 13 10 20	I-0) New Orleans (46,752) at San Antonio, TX Pittsburgh (63,790) Indianapolis (63,804) at Miami (60,136) son (5-11) in NFC Central Carolina (64,108) at Kitana (C5.044)
Prese 8/11 8/16 8/24 8/31 Regul Finish 9/9 9/23 9/30 10/7 10/14	W W W W Iar L L W L	24 28 20 20 20 20 20 20 13 10 20 15 31	-0) New Orleans (46,752) at San Antonio, TX Pittsburgh (63,790) Indianapolis (63,804) at Miami (60,136) son (5-11) n NFC Central Carolina (64,108) at Chicago (65,944) Tampa Bay (64,105) at New Orleans (70,020) Detroit (64,048)
Prese 8/11 8/16 8/24 8/31 Regul Finish 9/9 9/23 9/30 10/7 10/14 10/21	asa W W W Iar L L W L W W W	n (4 28 24 28 20 5ea 10 20 15 31 35	-0) New Orleans (46,752) at San Antonio, TX Pittsburgh (63,790) Indianapolis (63,804) at Miami (60,136) son (5-11) <i>n NFC Central</i> Carolina (64,108) at Chicago (66,944) Tampa Bay (64,105) at New Orleans (70,020) Detroit (64,165)
Prese 8/11 8/24 8/31 Regul Finish 9/9 9/23 9/30 10/7 10/14 10/21 10/28	asa W W W Mar L L W L W U W L	n (4 28 24 28 20 5ea 10 20 15 31 35	-0) New Orleans (46,752) at San Antonio, TX Pittsburgh (63,790) Indianapolis (63,804) at Miami (60,136) son (5-11) <i>n NFC Central</i> Carolina (64,108) at Chicago (66,944) Tampa Bay (64,105) at New Orleans (70,020) Detroit (64,165)
Prese 8/11 8/16 8/24 8/31 Regul Finish 9/9 9/23 9/30 10/7 10/14 10/21 10/28 11/11	aso W W W Mar L L W L W L L W L L	n (4 28 24 28 20 5eas 10 20 15 31 35 14 17	-0) New Orleans (46,752) at San Antonio, TX Pittsburgh (63,790) Indianapolis (63,804) at Miami (60,136) son (5-11) n NFC Central Carolina (64,108) at Chicago (66,944) Tampa Bay (64,948) Green Bay (64,165) at Thiade(bhai (65,558) at Thiade(bhai (65,558) at Philade(bhai (65,583)
Prese 8/11 8/16 8/24 8/31 Regul Finish 9/9 9/23 9/30 10/7 10/14 10/21 10/28 11/11 11/19	asa W W W Iar L U W L W U W U U W	n (4 28 24 28 20 5ea 20 13 10 20 15 31 35 14 17 28	-0) New Orleans (46,752) at San Antonio, TX Pittsburgh (63,790) Indianapolis (63,804) at Miami (60,136) son (5-11) n NFC Centrol Carolina (64,108) at Chicago (65,944) Tampa Bay (64,105) at New Orleans (70,020) Detroit (64,048) Green Bay (64,165) at Tampa Bay (64,558) at Piniadelphia (65,558) at Piniadelphia (65,558)
Prese 8/11 8/16 8/24 8/31 Regul Finish 9/9 9/23 9/30 10/7 10/14 10/21 10/28 11/11 11/19 11/25	W W W W V V V V V V V V V V V V V V V V	n (4 28 24 28 20 5eas 13 10 20 15 31 35 14 17 28 6	-0) New Orleans (46,752) at San Antonio, TX Pittsburgh (53,790) Indianapolis (63,804) at Miami (60,136) son (5-11) n NFC Central Carolina (64,108) at Chicago (66,944) Tampa Bay (64,105) at New Orleans (70,020) Detroit (64,048) Green Bay (64,165) at Tampa Bay (65,588) at Tampa Bay (65,588) At Tampa Bay (65,588) At Tampa Bay (65,588) At Tampa Bay (24,244)
Prese 8/11 8/16 8/24 8/31 Regult 9/9 9/23 9/30 10/7 10/14 10/21 10/28 11/11 11/25 12/2	WWW WW Mar 1 1 1 1 1 1 1 1 1 1 1 1 1 1 1 1 1 1 1	n (4 28 24 28 20 5eas 13 10 20 15 31 35 14 17 28 6	-0) New Orleans (46,752) at San Antonio, TX Pittsburgh (53,790) Indianapolis (63,804) at Miami (60,136) son (5-11) n NFC Central Carolina (64,108) at Chicago (66,944) Tampa Bay (64,105) at New Orleans (70,020) Detroit (64,048) Green Bay (64,165) at Tampa Bay (65,588) at Tampa Bay (65,588) At Tampa Bay (65,588) At Tampa Bay (65,588) At Tampa Bay (24,244)
Prese 8/11 8/16 8/24 8/31 Regui Finist 9/9 9/23 9/30 10/7 10/14 10/21 10/14 10/28 11/11 11/19 11/25 12/2 12/9	W W W W W U C C C C C C C C C C C C C C	n (4 28 24 28 20 5eas 13 10 20 15 31 35 14 17 28 6 16 42	-0) New Orleans (46,752) at San Antonio, TX Pittsburgh (65,790) Indianapolis (590) Indianapolis (590) In NFC Central Carolina (64,108) at Chicago (65,944) Tampa Bay (64,105) at Chicago (65,948) Creen Bay (64,105) at Tampa Bay (64,105) at Tampa Bay (65,588) N.Y. Giants (65,558) N.Y. Giants (64,288) Chicago (64,274) at Pintsburgh (62,661)
Prese 8/11 8/16 8/24 8/31 Regui Finish 9/9 9/23 9/30 10/7 10/14 10/21 10/28 11/11 11/29 12/2 12/9 12/16	WWWW WWW In: A LWWWLLWL WLLWL	n (4 28 24 28 20 Seas 11 13 10 20 15 31 35 14 17 28 6 16 42 24	-0) New Orleans (46,752) at San Antonio, TX Pittsburgh (63,790) Indianapolis (63,804) at Miami (60,136) son (5-11) <i>n NFC Central</i> Carolina (64,108) at Chicago (66,944) Tampa Bay (64,105) at New Orleans (70,020) Detroit (64,048) Creen Bay (64,165) at Tampa Bay (64,558) N.Y. Giants (64,283) Chicago (64,214) at Pittsburgh (62,661) Tennessee (64,271) at Detroit (71,90)
Prese 8/11 8/16 8/24 8/31 Regul Finish 9/9 9/23 9/30 10/7 10/14 10/21 10/28 11/11 11/19	WWWW WWW In: A LWWWLLWL WLLWLLWLL	n (4 28 24 28 20 Seas 11 13 10 20 15 31 35 14 17 28 6 16 42 24	-0) New Orleans (46,752) at San Antonio, TX Pittsburgh (63,790) Indianapolis (63,804) at Miami (60,136) son (5-11) n NFC Centrol Carolina (64,108) at Chicago (65,944) Tampa Bay (64,105) at Chicago (65,944) Creen Bay (64,165) at Tampa Bay (64,165) at Tampa (44,165) at Pittsburgh (64,263) Chicago (64,274) at Pittsburgh (52,651) Tennessee (64,270) at Dettorit (72,190)
Prese 8/11 8/16 8/24 8/31 Regui Finist 9/9 9/23 9/30 10/7 10/74 10/21 10/28 11/11 11/28 11/12 12/2 12/2 12/23	WWW WWW In the second	n (4 28 24 28 20 5ea 13 10 20 15 31 35 14 17 28 6 16 42 24 3 13 3 3	-0) New Orleans (46,752) at San Antonio, TX Pittsburgh (63,790) Indianapolis (63,804) at Miami (60,136) son (5-11) n NFC Centrol Carolina (64,108) at Chicago (65,944) Tampa Bay (64,105) at Chicago (65,944) Creen Bay (64,165) at Tampa Bay (64,165) at Tampa (44,165) at Pittsburgh (64,263) Chicago (64,274) at Pittsburgh (52,651) Tennessee (64,270) at Dettorit (72,190)
Prese 8/11 8/16 8/24 8/31 Reguit 9/9 9/23 9/30 10/7 10/14 10/21 10/28 11/11 11/25 12/2 12/16 12/23	WWW WWW In the second	n (4 28 24 28 20 Sea: 5 13 10 20 15 31 35 14 17 28 6 16 42 24 3 13	-0) we Orleans (46,752) at San Antonio, TX Pittsburgh (53,790) Indianapolis (63,804) at Miami (60,136) son (5-11) n NFC Central Carolina (64,108) at Chicago (65,944) Tampa Bay (64,105) at New Orleans (70,020) Detroit (64,048) Green Bay (64,165) at Tampa Bay (64,165) at Tampa Bay (64,165) at Tampa Bay (65,588) N,Y. Giants (65,283) N,Y. Giants (64,283) N,Y. Giants (64,271) at Green Bay (54,570)

16

41

21

10

21 7

390

Head Coach: Mike Tice							
Preseason (2-2)							
8/10	L	15	Cleveland (63,532)				
8/16	W	24	at Buffalo (46,027)				
8/23	W	14	Tennessee (63,845)				
8/29	L	14	at Pittsburgh (57,062)				

				son (6-10)	
		h: 2		n NFC North	
9/8		L	23	at Chicago (63,226) (Champaign,	
9/1		L	39 14	Buffalo (64,047) (OT)	45 21
9/2 9/2		L I	23	Carolina (63,945) at Seattle (65,212)	48
	/13	Ŵ	31	Detroit (64,013)	24
	/20	L		at N.Y. Jets (78,516)	20
	/27	W		Chicago (64,122)	7
11/		L		at Tampa Bay (65,667)	38
	10 17	L W		N.Y. Giants (64,005) Green Bay (64,153)	27 21
	24			at New England (68,436)	24
12/		Ĺ		Atlanta (63,947) (OT)	30
12/		L		at Green Bay (64,070)	26
	/15	W		at New Orleans (67,851)	31
	/21 /29	W	20 38	Miami (64,285) at Detroit (60,233)	17 36
12/	25		30 190	at Detion (00,255)	442
20	003				
-	-		ach	: Mike Tice	
Pr	ese	aso	n (1	-3)	
8/		L	14	Jacksonville (63,370)	16
8/		L	16 21	at Kansas City (75,634)	26 6
8/3		L	27	at Oakland (37,411) Arizona (63,473)	31
Re	.gu	lar		son (9-7)	5.
Fi	nisl	h: 2	nd i	n NFC North	
9/3		W		at Green Bay (70,505)	25
9/1		\٨/	22	Chicago (64,144) at Detroit (60,865)	13 13
	28	Ŵ	35	San Francisco (64,111) at Atlanta (70,427)	7
10,		W	39	at Atlanta (70,427)	26
	/19	W	28	Denver (64,381) N.Y. Giants (64,114)	20
	/26	L	17	N.Y. Giants (64,114)	29
11/		L		Green Bay (64,482)	30 42
	5 16	Ľ.	20 18	at San Diego (64,738) at Oakland (56,653)	28
	23		24	Detroit (63,946)	14
	30	L	17	at St. Louis (66,134)	48
12/		W		Seattle (63,968)	7
	/14	L W	10	at Chicago (61,804)	13 20
	/20 /28	L	45	Kansas City (64,291) at Arizona (52,734)	20
			416		353
20	04	Ļ			
			ach n (2	: Mike Tice	
8/		W	23	-27 Arizona (63,658)	6
	20	L	24	at Atlanta (70,623)	27
8/		W	23	San Francisco (63,960)	10
9/2		L	21	at Seattle (50,198) son (8-8)	23
				n NFC North	
9/1		W		Dallas (64,105)	17
9/2	20	L	16	at Philadelphia (67,676)	27
9/2		W	27	Chicago (64,163)	22
	/10 /17	W		at Houston (70,718) (OT) at New Orleans (64,900)	28 31
		W	20	at New Orleans (64,900) Tennessee (64,108)	31
		Ľ		N.Y. Giants (64,012)	34
11/	8	L	28	at Indianapolis (57,307)	31
	14	L	31	at Green Bay (70,671)	34
	21	W	22	Detroit (64,156)	19 16
11/	28	L	14	at Chicago (62,051)	16 24
	/12	Ĺ	23	Jacksonville (64,004) at Chicago (62,051) Seattle (64,110)	27
	/19	W	28	at Detroit (62,337)	27
COLOR OF STREET		0.000	2022		

12/24 L	31	Green Bay (64,311)	34
1/2 L	18	at Washington (76,876)	21
4	105		395
		und Playoffs	
(Lambea	u Fi	eld, Green Bay, WI)	
1/9/05 W	31	Green Bay (71,705)	17
		al Playoffs	
		ncial Field, Philadelphia, PA)	
1/16/05 L	14 PI	hiladelphia (67,722)	27
2005			
Head Co	ach	: Mike Tice	
Preseaso			
8/12 W	27	Kansas City (63,621)	16
8/19 L	21	at N.Y. Jets (76,441)	28
8/26 W	19	San Diego (64,172)	16
9/2 W	23	at Seattle (63,746)	21
Regular	Sea		
		n NFC North	
9/11 L	13	Tampa Bay (63,939)	24
9/18 L	8	at Cincinnati (65,763)	37
9/25 W		New Orleans (63,952)	16
10/2 L		at Atlanta (69,552)	30
10/16 L		at Chicago (62,143)	28
10/23 W		Green Bay (64,278)	20
10/30 L		at Carolina (73,502)	38
11/6 W		Detroit (63,813)	14
11/13 W	24	at N.Y. Giants (78,637)	21
11/21 W 11/27 W	20	at Green Bay (70,610) Cleveland (63,814)	17 12
12/4 W	24	at Detroit (61,375)	16
12/4 W		St. Louis (64,005)	13
12/18 L		Pittsburgh (64,136)	18
		11(04,150)	10
	23	at Baltimore (70 246)	30
12/25 L	23 34		30 10
12/25 L 1/1/06 W	23 34	at Baltimore (70,246) Chicago (64,023)	30 10 344
12/25 L 1/1/06 W	34		10
12/25 L 1/1/06 W	34		10
12/25 L 1/1/06 W 3 2006	34 106	Chicago (64,023)	10
12/25 L 1/1/06 W 2006 Head Co	34 06 ach	Chicago (64,023)	10
12/25 L 1/1/06 W 2006 Head Co Preseaso	34 106 ach n (2	Chicago (64,023) : Brad Childress -1-1)	10 344
12/25 L 1/1/06 W 2006 Head Co Preseaso 8/14 L	34 106 ach n (2 13	Chicago (64,023) : Brad Childress -1-1) Oakland (63,278)	10 344 16
12/25 L 1/1/06 W 2006 Head Co Preseaso 8/14 L 8/19 W	34 106 ach n (2	Chicago (64,023) : Brad Childress -7-7) Oakland (63,278) at Pittsburgh (57,813)	10 344
12/25 L 1/1/06 W 2006 Head Co Preseaso 8/14 L 8/19 W	34 06 ach n (2 13 17	Chicago (64,023) : Brad Childress -1-1) Oakland (63,278)	10 344 16 10
12/25 L 1/1/06 W 3 2006 Head Co Preseaso 8/14 L 8/19 W 8/25 W 8/31 T	34 ach n (2 13 17 30 10	Chicago (64,023) : Brad Childress -7-1) Oakland (63,278) at Pittsburgh (57,813) Baltimore (63,257)	10 344 16 10 7
12/25 L 1/1/06 W 2006 Head Co Preseaso 8/14 L 8/19 W 8/25 W 8/25 W 8/25 T Regular 9 Finish: 3	34 ach n (2 13 17 30 10 Seas rd in	Chicago (64,023) : Brad Childress -1-1) Oakland (63,278) at Pittsburgh (57,813) Baitimore (63,257) at Dallas (60,299) son (6-10) NFC North	10 344 16 10 7 10
12/25 L 1/1/06 W 2006 Head Co Preseaso 8/14 L 8/19 W 8/25 W 8/31 T Regular 1 Finish: 3 9/11 W	34 306 ach n (2 13 17 30 10 5eas rd ir 19	Chicago (64,023) : Brad Childress -r-1) Oakland (63,278) at 21Hts Ungh (57,813) Baltimore (63,257) at Dallas (60,299) son (6-10) NFC North at Washington (90,608)	10 344 16 10 7 10 16
12/25 L 1/1/06 W 3 2006 Head Co Preseaso 8/14 L 8/19 W 8/25 W 8/31 T Regular S Finish: 3 9/11 W 9/17 W	34 306 ach n (2 13 17 30 10 5eas rd ir 19 16	Chicago (64,023) : Brad Childress -r-1) Oakland (63,278) at Pittsburgh (57,813) Baltimore (63,257) at Dallas (60,299) son (6-10) NFC North at Washington (90,608) Carolina (63,623) (01)	10 344 16 10 7 10 16 13
12/25 L 1/1/06 W 3 2006 Head Co Preseaso 8/14 L 8/19 W 8/25 W 8/31 T Regular ! Finish: 3 9/11 W 9/17 W 9/12 L	34 36 ach n (2 13 17 30 10 5 5 5 10 10 10 10 10 10 10 10 10 10	Chicago (64,023) : Brad Childress -r-1 Oakland (63,278) at Pittsburgh (57,813) Baltimore (63,257) at Dallas (60,299) ion (6-10) INFC North at Washington (90,608) Carolina (65,623) (017) Chicago (63,754)	10 344 16 10 7 10 16 13 19
12/25 L 1/1/06 W 3 2006 Head Co Preseaso 8/14 L 8/19 W 8/25 W 8/31 T Regular ! Finish: 3 9/11 W 9/11 W 9/12 V 9/12 V	34 36 ach n (2 13 17 30 10 5 5 6 16 12	Chicago (64,023) : Brad Childress - 7-1) Oakland (63,278) at Pittsburgh (75,813) Baltimore (63,257) at Dallas (60,299) son (6-10) • NFC North at Washington (90,608) Carolina (63,623) (07) Chicago (63,754) at Buffalo (79,72)	10 344 16 10 7 10 16 13 19 17
12/25 L 1/1/06 W 3 2006 Head Co <i>Preseaso</i> 8/14 L 8/19 W 8/25 W 8/25 W 8/31 T Regular 1 Finish: 3 9/11 W 9/17 W 9/17 W 9/12 L 10/1 L	34 36 30 30 10 5 5 30 10 5 5 5 5 5 5 5 5 5 5 5 5 5	Chicago (64,023) : Brad Childress 	10 344 16 10 7 10 16 13 19 17 13
12/25 L 1/1/06 W 3 2006 Head Co Preseaso 8/14 L 8/19 W 8/25 W 8/25 W 8/25 W 8/25 W 8/21 W 9/11 W 9/17 W 9/17 W 9/12 L 10/1 L 10/8 W	34 ach n (2 13 17 30 10 5eas rd in 19 16 12 26 31	Chicago (64,023) : Brad Childress -1-1) Oakland (63,278) at Pittsburgh (57,813) Baltimore (63,257) at Dallas (60,299) son (6-10) NFC North at Washington (90,608) Carolina (63,623) (017) Chicago (63,754) Chicago (63,754) at Buffalo (71,972) Detroit (63,906) at Seattie (63,118)	10 344 16 10 7 10 16 13 19 17 13 13
12/25 L 1/1/06 W 2006 Head Co Preseaso 8/14 L 8/19 W 8/25 W 8/31 T Regular: Finish: 3 9/11 W 9/17 W 9/17 W 9/17 W 9/17 W 10/1 L 10/8 W 10/22 W	34 306 ach n (2 13 17 30 10 5eas rd in 19 16 16 12 26 31 7	Chicago (64,023) : Brad Childress -7-1) Oakland (63,278) at Pittsburgh (57,813) Baltimore (63,257) at Dallas (60,299) son (6-10) 1 NFC North at Washington (90,608) Carolina (63,623) (0T) Chicago (63,754) at Buffalo (71,972) Detroit (63,906) at Seattle (63,118) New England (63,819)	10 344 16 10 7 10 16 13 19 17 13 13 31
12/25 L 1/1/06 W 3 2006 Head Co Preseaso 8/14 L 8/19 W 8/31 T Regular 1 8/19 W 8/31 T Regular 1 9/11 W 9/17 W 9/17 W 9/17 L 10/8 W 10/22 W 10/30 L 11/5 L	34 306 ach 7 (2 13 17 30 10 5 5 6 11 19 16 12 26 31 7 3 3	Chicago (64,023) : Brad Childress -r-1) Oakland (63,278) at Pittsburgh (57,813) Batimore (63,257) at Dallas (60,299) ion (6-10) NFC North at Washington (90,608) Carolina (63,623) (017) Chicago (63,754) at Buffalo (71,972) Detroit (63,906) at Seattle (63,118) New England (63,819) at San Francisco (68,0188) te San Francisco (68,018)	10 344 16 10 7 10 16 13 19 17 13 13 31 9
12/25 L 1///06 W 3 2006 Head Co Preseaso 8/14 L 8/19 W 8/31 T Regular 5 Finish: 3 9/11 W 9/17 W 9/17 W 9/17 W 9/14 L 10/1 L 10/8 W 10/22 W 10/22 C	34 306 ach 7 30 10 5 5 5 10 10 10 10 10 10 10 10 10 10	Chicago (64,023) : Brad Childress - 7-1 Oakland (63,278) at PittSurgh (75,813) Baltimore (63,257) at Dallas (60,299) son (6-10) N HFC North at Washington (90,608) Carolina (63,623) (07) Chicago (63,754) at Buffal (71,972) Detroit (63,180) New England (63,819) at Seartie (63,184) New England (63,819) at San Francisco (68,088) Creene Bay (63,924)	10 344 16 10 7 10 16 13 19 17 13 13 31 9 23
12/25 L 1/1/06 W 3 2006 Head Co Preseaso 8/14 L 8/19 W 8/25 W 8/25 W 8/25 W 8/25 W 8/25 W 8/27 H N 9/11 W 9/11 W 9/24 L 10/8 W 10/2 W 10/8 W 10/2 U 10/8 U 10/8 U 10/8 U	34 ach n (2 13 17 30 Seas rd in 19 16 12 26 31 7 3 17 20	Chicago (64,023) : Brad Childress -r-1 Oakland (63,278) at Pittsburgh (57,813) Baltimore (63,257) at Dallas (60,299) ion (6-10) INFC North at Washington (90,608) Carolina (63,623) (017) Chicago (63,754) at Buffalo (71,972) Detroit (63,906) at Seartle (63,118) New England (63,819) at San Francisco (68,088) Green Bay (63,324) at Miami (72,070)	10 344 16 10 7 10 16 13 19 17 13 13 13 13 13 9 23 24
12/25 L 1/1/06 W 3 2006 Head Co <i>Preseaso</i> 8/14 L 8/19 W 8/25 W 8/25 W 8/31 T Regular Finish: 3 9/11 W 9/17 W 9/17 W 9/17 U 9/14 L 10/8 W 10/22 W 10/22 U 10/2 L 11/15 L 11/12 L	34 ach n (2 13 17 30 10 Seas rd in 19 16 12 26 31 7 3 17 20 31	Chicago (64,023) : Brad Childress -r-1) Oakland (63,278) at Pittsburgh (57,813) Baltimore (63,257) at Dallas (60,299) son (6-10) NFC North at Washington (90,608) Carolina (63,623) (0T) Chicago (63,754) at Buffalo (7,972) Detroit (63,906) at Seattie (63,189) New England (63,819) at San Francisco (68,088) Green Bay (63,924) at Mirann (73,070) Atizona (63,483)	10 344 16 10 7 10 16 13 19 17 13 13 31 9 9 23 24 26
12/25 L 17/106 W 3 2006 Head Co Preseaso 8/14 L 8/19 W 8/25 W 8/25 W 8/25 W 8/25 W 8/25 W 8/25 W 8/27 W 9/27 W 9/17 W 9/17 W 9/17 W 9/17 W 9/17 W 9/17 W 9/17 W 10/1 L 10/8 W 10/2 W 10/30 L 11/5 L 11/19 L 11/19 L 11/19 L 11/26 W	34 ach ach ach ach ach ach ach ach ach ach ach ach ach ach ach ach ach ach ach ach ach ach ach ach ach ach ach ach ach ach ach ach ach ach ach ach ach ach ach ach ach ach ach ach ach ach ach ach ach ach ach ach ach ach ach ach ach ach ach ach ach ach ach ach ach ach ach ach ach ach ach ach ach ach ach ach ach ach ach ach ach ach ach ach ach ach ach ach ach ach ach ach ach ach ach ach ach ach ach ach ach ach ach ach ach ach ach ach ach ach ach ach ach ach ach ach ach ach ach ach ach ach ach ach ach ach ach ach ach ach ach ach ach ach ach ach ach ach ach ach ach ach ach ach ach ach ach ach ach ach ach ach ach ach ach ach ach ach ach ach ach ach ach ach ach ach ach ach ach ach ach ach ach ach ach ach ach ach ach ach ach ach ach ach ach ach ach ach ach ach ach ach ach ach ach ach ach ach ach ach ach ach ach ach ach ach ach ach ach ach ach ach ach ach ach ach ach ach ach ach ach ach ach ach ach ach ach ach ach ach ach ach ach ach ach ach ach ach ach ach ach ach ach ach ach ach ach ach ach ach ach ach ach ach ach ach ach ach ach ach ach ach ach ach ach ach ach ach ach ach ach ach ach ach ach ach ach ach ach ach ach ach ach ach ach ach ach ach ach ach ach ach	Chicago (64,023) : Brad Childress 	10 344 16 10 7 10 16 13 19 9 23 24 26 23
12/25 L 1/1/06 W 3 2006 Head Co Preseaso 8/14 L 8/19 W 8/25 W 8/25 W 8/31 T Regular : Finish: 3 9/11 W 9/17 W 9/17 W 9/17 W 9/17 W 9/24 L 10/1 L 10/22 W 10/30 L 11/5 L 11/12 L 11/12 L 11/12 L 11/12 U	34 ach ach ach ach ach ach ach ach ach ach ach ach ach ach ach ach ach ach ach ach ach ach ach ach ach ach ach ach ach ach ach ach ach ach ach ach ach ach ach ach ach ach ach ach ach ach ach ach ach ach ach ach ach ach ach ach ach ach ach ach ach ach ach ach ach ach ach ach ach ach ach ach ach ach ach ach ach ach ach ach ach ach ach ach ach ach ach ach ach ach ach ach ach ach ach ach ach ach ach ach ach ach ach ach ach ach ach ach ach ach ach ach ach ach ach ach ach ach ach ach ach ach ach ach ach ach ach ach ach ach ach ach ach ach ach ach ach ach ach ach ach ach ach ach ach ach ach ach ach ach ach ach ach ach ach ach ach ach ach ach ach ach ach ach ach ach ach ach ach ach ach ach ach ach ach ach ach ach ach ach ach ach ach ach ach ach ach ach ach ach ach ach ach ach ach ach ach ach ach ach ach ach ach ach ach ach ach ach ach ach ach ach ach ach ach ach ach ach ach ach ach ach ach ach ach ach ach ach ach ach ach ach ach ach ach ach ach ach ach ach ach ach ach ach ach ach ach ach ach ach ach ach ach ach ach ach ach ach ach ach ach ach ach ach ach ach ach ach ach ach ach ach ach ach ach ach ach ach ach ach ach ach ach ach ach ach ach ach ach ach ach ach	Chicago (64,023) : Brad Childress 	10 344 16 10 7 10 16 13 19 23 24 23 24 26 23 20
12/25 L 1/1/06 W 3 2006 Head Co Preseaso 8/14 L 8/19 W 8/25 W 8/31 T Regular ! Finish: 3 9/11 W 9/17 W 9/17 W 9/17 W 9/17 W 9/17 U 10/8 W 10/22 W 10/30 L 11/5 L 11/19 L 11/19 L 11/19 L 11/19 L	34 ach n (2 13 17 30 10 Sease rd ii 19 16 16 12 26 31 7 30 7 30 17 20 31 17 20 31 30 13 17 10 10 10 10 10 10 10 10 10 10	Chicago (64,023) : Brad Childress - 7-1) Oakland (63,278) at Pittsburgh (75,813) Baltimore (63,257) at Dallas (60,299) ison (6-10) NFC North at Washington (90,608) Carolina (63,623) (0T) Chicago (63,754) at Buffal (71,972) Detroit (63,906) at Seattle (63,118) New England (63,819) at Sant Francisco (68,088) Creen Bay (63,924) at Sharin (73,070) Atizona (63,443) at Chicago (62,221) at Detroit (60,661) N.Y. Jets (62,677)	10 344 16 10 7 10 16 13 19 17 13 19 17 13 13 19 23 24 26 20 26
12/25 L 1/1/06 W 3 2006 Head Co Preseaso 8/14 L 8/19 W 8/25 W 8/25 W 8/31 T Regular 1 Finish: 3 9/11 W 9/17 W 9/17 W 9/24 L 10/8 W 10/20 L 11/5 L 11/2 L 11/26 W 12/10 W 12/17 L 12/10 W	34 ach n (2 13 17 30 10 Sease rd ii 19 16 16 12 26 31 7 30 7 30 17 20 31 17 20 31 30 13 17 10 10 10 10 10 10 10 10 10 10	Chicago (64,023) : Brad Childress -r-1 Oakland (63,278) at Pittsburgh (57,813) Baltimore (63,257) at Dallas (60,299) ion (6-107) i WFC North at Washington (90,608) Carolina (63,623) (017) Chicago (63,754) at Buffalo (71,972) Detroit (63,906) at Seattle (63,118) New England (63,819) at San Francisco (68,088) Green Bay (63,324) at Miami (70,707) Aritzona (63,483) at Chicago (62,271) at Chicago (62,271) at Green Bay (70,364)	10 344 16 10 7 10 16 13 19 23 24 23 24 26 23 20
12/25 L 1/1/06 W 3 2006 Head Co Preseaso 8/14 L 8/19 W 8/31 T Regular 1 Finish: 3 9/11 W 9/17 W 9/17 W 9/17 W 9/17 W 9/17 W 9/17 U 10/1 L 10/8 W 10/22 W 10/30 L 11/5 L 11/19 L 11/19 L 11/19 L 12/10 W 12/17 L 12/11 U	34 ach n (2 13 17 30 10 Sease rd in 19 16 16 12 26 31 7 30 17 20 31 13 17 20 31 17 20 31 17 20 31 17 20 31 7 20 31 17 20 31 17 20 31 17 10 10 10 10 10 10 10 10 10 10	Chicago (64,023) : Brad Childress -r-1 Oakland (63,278) at Pittsburgh (57,813) Baltimore (63,257) at Dallas (60,299) ion (6-107) i WFC North at Washington (90,608) Carolina (63,623) (017) Chicago (63,754) at Buffalo (71,972) Detroit (63,906) at Seattle (63,118) New England (63,819) at San Francisco (68,088) Green Bay (63,324) at Miami (70,707) Aritzona (63,483) at Chicago (62,271) at Chicago (62,271) at Green Bay (70,364)	10 344 16 10 7 10 16 13 19 17 13 13 13 13 19 23 24 26 23 20 26 9
12/25 L 1/1/06 W 3 2006 Head Co Preseaso 8/14 L 8/19 W 8/31 T Regular 1 Finish: 3 9/11 W 9/17 W 9/17 W 9/17 W 9/17 W 9/17 W 9/17 U 10/1 L 10/8 W 10/22 W 10/30 L 11/5 L 11/19 L 11/19 L 11/19 L 12/10 W 12/17 L 12/11 U	34 36 37 30 13 17 30 10 5 5 5 5 5 5 5 5 5 5 5 5 5	Chicago (64,023) : Brad Childress -r-1 Oakland (63,278) at Pittsburgh (57,813) Baltimore (63,257) at Dallas (60,299) ion (6-107) i WFC North at Washington (90,608) Carolina (63,623) (017) Chicago (63,754) at Buffalo (71,972) Detroit (63,906) at Seattle (63,118) New England (63,819) at San Francisco (68,088) Green Bay (63,324) at Miami (70,707) Aritzona (63,483) at Chicago (62,271) at Chicago (62,271) at Green Bay (70,364)	10 344 16 10 7 10 16 13 19 17 13 31 9 23 31 9 23 24 26 23 20 26 9 41
12/25 L 1/1/06 W 3 2006 Head Co Preseaso 8/14 L 8/19 W 8/31 T Regular 1 Finish: 3 9/11 W 9/17 W 9/17 W 9/17 W 9/17 W 9/17 W 9/17 U 10/1 L 10/8 W 10/22 W 10/30 L 11/5 L 11/19 L 11/19 L 11/19 L 12/10 W 12/17 L 12/11 U	34 36 37 30 13 17 30 10 5 5 5 5 5 5 5 5 5 5 5 5 5	Chicago (64,023) : Brad Childress -r-1 Oakland (63,278) at Pittsburgh (57,813) Baltimore (63,257) at Dallas (60,299) ion (6-107) i WFC North at Washington (90,608) Carolina (63,623) (017) Chicago (63,754) at Buffalo (71,972) Detroit (63,906) at Seattle (63,118) New England (63,819) at San Francisco (68,088) Green Bay (63,324) at Miami (70,707) Aritzona (63,483) at Chicago (62,271) at Chicago (62,271) at Green Bay (70,364)	10 344 16 10 7 10 16 13 19 17 13 31 9 23 31 9 23 24 26 23 20 26 9 41



Robert Smith retired as the Vikings all-time leading rusher, which has since been broken by Adrian Peterson, with 6,818 yards. Playing from 1993-2000, Smith led the team in rushing for 6 consecutive seasons and was selected to the Pro Bowl twice.

2007			
			: Brad Childress
Prese			- 2)
8/10 8/17	W	37	St. Louis (62,666) at N.Y. Jets (75,851)
8/25	Ľ	13	at Seattle (66,723)
8/30	W	23	at Seattle (66,723) Dallas (62,938)
Requ	lar .	Seas	son (8-8)
9/9	n:∠ W	74	n NFC North Atlanta (62,815) at Detroit (61,771) (OT) at Kansas City (78,038) Green Bay (63,779) at Chicago (62,174) at Dallas (63,432) Philadelphia (63,019) San Diego (63,043) at Creen Bay (70,945) Oakland (62,960) at N.Y. Giants (78,591) Detroit (62,954) at San Francisco (68,050) Chicago (63,800) Washington (63,634) at Denver (76,084) (OT)
9/16	L	17	at Detroit (61,771) (OT)
9/23	L	10	at Kansas City (78,038)
9/30	L	16	Green Bay (63,779)
10/21	L	14	at Dallas (63.432)
10/28	L	16	Philadelphia (63,019)
11/4	W	35	San Diego (63,043)
11/18	Ŵ	29	Oakland (62.960)
11/25	W	41	at N.Y. Giants (78,591)
12/2	W	42	Detroit (62,996)
12/9	W	2/	at San Francisco (68,050) Chicago (63,800)
12/23	L	21	Washington (63,634)
12/30	L	19	at Denver (76,084) (OT)
	-	365	
2008			
Head	l Co	ach	: Brad Childress
Prese	aso	m (1	-2)
8/9	L	17	Seattle (62,545)
8/16 8/23	L	23 10	Pittsburgh (62.625)
8/23 8/28	Ē	10	at Baltimore (70,585) Pittsburgh (62,625) at Dallas (60,246)
Regu	lar .	Seas	son (10-6)
P/8	n: N	19	North Champions at Green Bay (71,004) Indianapolis (63,585) Carolina (62,628) at Tennessee (69,143) at New Orleans (70,015) Detroit (62,867) at Chicago (62,235) Houston (62,839) Green Bay (63,245) at Tampa Bay (65,278) at Jacksonville (65,054) Chicago (63,722) at Detroit (50,444) at Arizona (64,457) Atlanta (62,889)
9/14	Ĺ	15	Indianapolis (63,585)
9/21	W	20	Carolina (62,628)
9/28 10/6	L	17 20	at Tennessee (69,143)
10/12	Ŵ	12	Detroit (62,867)
10/19	L	41	at Chicago (62,235)
11/2	W	28	Houston (62,839)
11/16	L	13	at Tampa Bay (65,278)
11/23	W	30	at Jacksonville (65,064)
11/30	W	34	Chicago (63,722)
12/14	W	35	at Detroit (50,444) at Arizona (64,457)
12/21	L	35 17	Atlanta (62,889)
12/28		20 3 79	N.Y. Giants (63,761)
NFC I	First	t-Ro	ound Playoffs
(Meti	odo	me,	, Minneapolis, MN) Philadelphia (61,746)
1/4/0	9 L	14	Philadelphia (61,746)
2009			
Head	l Co	ach	: Brad Childress
Prese	aso	n (3	-1)
8/14 8/21	W	13	at Indianapolis (65,484) Kansas City (62,782)
8/31	w	17	at Houston (70,191)
9/4	Ľ	31	at Indianapolis (65,484) Kansas City (62,782) at Houston (70,191) Dallas (62,334)
	iar .	Seas	son (12-4)
9/13	W	34	North Champions at Cleveland (70,560) at Detroit (56,269) San Francisco (53,398) Green Bay (63,846) at St. Louis (50,166) Baltimore (63,689) at Pittsburgh (55,597) at Green Bay (71,213)
9/20	W	27	at Detroit (56,269)
9/27 10/5	W	27	San Francisco (63,398) Groop Boy (63,846)
10/11	Ŵ	38	at St. Louis (60.166)
10/18	W	33	Baltimore (63,689)
10/25	L	17	at Pittsburgh (65,597) at Green Bay (71,213)
11/1 11/15	W W	38 27	Detroit (63,854)
11/22	W	35	Seattle (63,854)
11/29	W	36	Chicago (63,854)
12/6 12/13	L W	17 30	at Arizona (64,121) Cincinnati (63,854)
12/20	L	7	at Carolina (73,515)
12/28	L	30	at Chicago (62,479) (OT)
1/3/10		44 170	N.Y. Giants (63,854)
NFC I	Divi	sion	al Playoffs
(Meti	odo	me,	, Minneapolis, MN) Dallas (63,547)
1/17/10	W There	34	Dallas (63,547) onship
			New Orleans, LA)
1/24/1	DL	28	New Orleans (71,276) (OT)

2010				
			: Brad Childress (first 10 lie Frazier (final 6 game	
Prese				:5)
			at St. Louis (40,801)	7
8/22			at San Francisco (69,732)	15
			Seattle (63,550)	13
			Denver (63,328)	24
			son (6-10)	
			n NFC North	
9/9			at New Orleans (70,051)	14
9/19	L	10	Miami (63.846)	14
9/26	W	24	Detroit(63,377)	10
10/11	L	20	at N.Y. Jets (77,909)	29
10/17	W	24	Dallas (64,120)	21
			at Green Bay (71,107)	28
10/31	L	18	at New England (68,756)	28
			Arizona (64,120) (OT)	24
			at Chicago (62,206)	27
			Green Bay (64,120)	31
11/28	W	17	at Washington (83,602)	13
			Buffalo (64,012)	14
			N.Y. Giants (45,910)#	21
			Chicago (45,504)*	40
			at Philadelphia (69,144)^	14
1/2/11			at Detroit (57,013)	20
		281		348
			Ford Field, Detroit	
			CF Bank Stadium, Univ. of	MN
^ Dela	yed	from	12/26 by Philadelphia blizzard	
2011				
			: Leslie Frazier	
Prese	aso	on (2	-2)	
8/13	L		at Tennessee (69,143)	14
			at Seattle (65,599)	7
			Dallas (62,800)	23
0.14	14/	20	[[] (C2.440)	

Prese	aso	n (2	-2)								
8/13	L	3	at Tennessee (69,143)								
8/20	W	20	at Seattle (65,599)								
8/27	L	17	Dallas (62,800)								
9/1	W	28	Houston (62,148)								
Regular Season (3-13)											
Finish: 4th in NFC North											
9/11	L	17	at San Diego (66, 716)								
9/18	L	20	Tampa Bay (62, 461)								
9/25	L	23	Detroit (62, 466)								
10/2	L	17	at Kansas City (72, 931)								
10/9	W	34	Arizona (62, 479)								
			at Chicago (62, 322)								
			Green Bay (63, 946)								
			at Carolina (72, 095)								
11/14											
			Oakland (62, 748)								
11/27											
12/4											
12/11											
			New Orleans (62,623)								
12/24											
1/1/12			Chicago (62,867)								
	3	340									

Head Prese			: Leslie Frazier -3)
8/10			at San Francisco (69,732)
			Buffalo (56,430)
			San Diego (56,521)
8/30	L	24	at Houston (71,116)
Requ	lar .	Sea	son (10-6)
Finis	h: 2	nd i	n NFC North
9/9	W	26	Jacksonville (56,607) (OT)
9/16			at Indianapolis (63,912)
9/23	W	24	San Francisco (57,288)
9/30	W	20	at Detroit (63,616)
10/7	W	30	Tennessee (57,652)
10/14	L	26	at Washington (78,476)
10/21	W	21	Arizona (61,068)
10/25	L	17	Tampa Bay (60,860)
11/4	L	20	at Seattle (67,584)
11/11	W	34	Detroit (64,059)
11/25	L	10	at Chicago (62,306)
12/2	L	14	at Green Bay (70,567)
			Chicago (64,134)
			at St. Louis (55,751)
12/23	W	23	
12/30			Green Bay (64,134)
		379	
			ound Playoffs
			eld, Green Bay, WI)
1/5/13	L	10	at Green Bay (71,548)

8/16 L 16 at Buffalo 20 8/25 L 14 at San Francisco 34 8/25 L 14 at San Francisco 34 8/29 W 24 Tennessee 23 Regular Season (5-10-1) Finish: 4th In NFC North 34 9/15 L 24 at Detroit (62,461) 34 9/15 L 30 at Chicago (62,181) 37 9/22 L 27 Cerolina (63,63) 35 9/24 To Carolina (63,963) 35 37 9/25 L 7 at New York Giants (79,314) 23 10/31 L 34 Pittsburgh at London (83,518) 22 10/27 L 37 Green Bay (64,134) 23 10/27 L 31 Green Bay (64,134) 24 11/3 L 23 Dallas (63,560) 22 11/7 L 20 at Seattle (68,235) 41 11/24			
			27
			23
			24
_			
			35
			23
L	31		44
L			27
W	34	Washington (64,011)	27
			41
			26
			20
		Detroit (64,134)	
	391		480
			6
			28
			12
			3
			5
W	34	at St. Louis (55,919)	6
L	7	New England (52,350)	30
L	9	at New Orleans (73,005)	20
W	41	Atlanta (52,173)	28
W L	41 10	Atlanta (52,173) at Green Bay (78,054)	28 42
W L L	41 10 3	Atlanta (52,173) at Green Bay (78,054) Detroit (52,213)	28 42 17
W L L L	41 10 3 16	Atlanta (52,173) at Green Bay (78,054) Detroit (52,213) at Buffalo (68,477)	28 42 17 17
W L L W	41 10 3 16 19	Atlanta (52,173) at Green Bay (78,054) Detroit (52,213) at Buffalo (68,477) at Tampa Bay (56,577) (0T)	28 42 17 17 13
W L L W W	41 10 3 16 19 29	Atlanta (52,173) at Green Bay (78,054) Detroit (52,213) at Buffalo (68,477) at Tampa Bay (56,577) (0T) Washington (64,011)	28 42 17 17 13 26
W L L W W L	41 10 3 16 19 29 13	Atlanta (52,173) at Green Bay (78,054) Detroit (52,213) at Buffalo (68,477) at Tampa Bay (56,577) (0T) Washington (64,011) at Chicago (61,792)	28 42 17 17 13 26 21
W L L W W L L	41 10 3 16 19 29 13 21	Atlanta (52,173) at Green Bay (78,054) Detroit (52,213) at Buffalo (68,477) at Tampa Bay (56,577) (0T) Washington (64,011) at Chicago (51,792) Green Bay (52,386)	28 42 17 17 13 26 21 24
W L L L W W L L W	41 10 3 16 19 29 13 21 31	Atlanta (52,173) at Green Bay (78,054) Detroit (52,213) at Buffalo (68,477) at Tampa Bay (56,577) (OT) Washington (64,011) at Chicago (61,792) Green Bay (52,386) Carolina (52,016)	28 42 17 17 13 26 21 24 13
W L L L W W L L W W	41 10 3 16 19 29 13 21 31 30	Atlanta (52,173) at Green Bay (78,054) Detroit (52,213) at Buffalo (68,477) at Tampa Bay (56,577) (01) Washington (64,011) at Chicago (61,792) Green Bay (52,366) Carolina (52,016) New York Jets (52,152) (01)	28 42 17 17 13 26 21 24 13 24
W L L L W W L L W W L	41 10 3 16 19 29 13 21 31 30 14	Atlanta (52,173) at Green Bay (78,054) Detroit (52,273) at Buffalo (58,477) at Tampa Bay (56,577) (07) Washington (64,011) at Chicago (51,792) Green Bay (52,386) Carolina (52,016) New York Jets (52,152) (07) at Detroit (52,490)	28 42 17 13 26 21 24 13 24 13 24
W L L L W W L L W W	41 10 3 16 19 29 13 21 31 30 14 35	Atlanta (52,173) at Green Bay (78,054) Detroit (52,213) at Buffalo (68,477) at Tampa Bay (65,577) (0T) Washington (64,011) at Chicago (65,578) Green Bay (52,386) Carolina (52,016) New York Jets (52,152) (0T) at Detroit (62,490) at Mami (65,03)	28 42 17 17 13 26 21 24 13 24
$\begin{smallmatrix} \mathbb{W} & \mathbb{L} & \mathbb{L} & \mathbb{W} & \mathbb{W} & \mathbb{L} & \mathbb{W} & \mathbb{W} & \mathbb{L} & \mathbb{W} & \mathbb{W} & \mathbb{U} & \mathbb{W} $	41 10 3 16 19 29 13 21 31 30 14	Atlanta (52,173) at Green Bay (78,054) Detroit (52,273) at Buffalo (58,477) at Tampa Bay (56,577) (07) Washington (64,011) at Chicago (51,792) Green Bay (52,386) Carolina (52,016) New York Jets (52,152) (07) at Detroit (52,490)	28 42 17 13 26 21 24 13 24 13 24 16 37
$\begin{smallmatrix} \mathbb{W} & \mathbb{L} & \mathbb{L} & \mathbb{W} & \mathbb{W} & \mathbb{L} & \mathbb{W} & \mathbb{W} & \mathbb{L} & \mathbb{W} & \mathbb{W} & \mathbb{U} & \mathbb{W} $	41 10 3 16 19 29 13 21 31 30 14 35 13	Atlanta (52,173) at Green Bay (78,054) Detroit (52,213) at Buffalo (68,477) at Tampa Bay (65,577) (0T) Washington (64,011) at Chicago (65,771) Green Bay (52,386) Carolina (52,016) New York Jets (52,152) (0T) at Detroit (62,490) at Mami (65,03)	28 42 17 13 26 21 24 13 24 16 37 9
	L L W L L L W L L L W L L L W L W L W	ason (1) L 13 L 14 L 16 L 14 L 14 L 16 L 14 L 14 L 24 L 24 L 24 L 30 L 24 L 30 L 24 L 30 L 24 L 30 L 31 L 7 L 31 L 7 L 31 L 7 L 31 L 7 L 31 L 7 L 31 L 7 L 7 L 7 L 7 L 7 L 7 L 7 L 7	ason (1-3) L 13 Houston L 14 at San Francisco W 24 Tennessee lar Season (5-10-1) h: 4th in NFC North L 24 at Detroit (62,461) L 24 at Detroit (62,461) L 20 at Chicago (62,181) L 27 Cleveland (63,672) W 34 Pittsburgh at London (83,518) L 7 at New York Giants (79,314) L 31 Green Bay (64,134) L 31 Green Bay (64,134) L 31 Green Bay (64,134) L 31 Green Bay (64,134) L 32 at Delias (85,360) W 34 Washington (64,011) L 25 at Baltimore (70,921) W 48 Philadelphia (64,087) L 4 at Cincinnati (61,555) W 14 Detroit (64,134) 391 I Coach: Mike Zimmer ason (4-0) W 10 Oakland W 38 Arizona W 30 at Kansas City W 19 at Tennessee lar Season (7-9) h: 3rd in NFC North W 34 At St. Louis (55,919)

KICKOFF

EXECUTIVES

COACHES

STAFF

PLAYERS

ROOKIES

2014 SEASON

RECORDS

PLAYOFF RECORDS



Both Head Coach Mike Zimmer and QB Teddy Bridgewater captured their 1st NFC North victory in the 2014 finale vs. the Chicago Bears.

10
~
_
<u> </u>
_
-
-
~
-
111

HISTORY

VIKINGS ALL-TIME RECORD

	Won	Lost	Tied	Pct.	Games
Pre-Season (1961-2014)	144		3	.599	243
Regular Season (1961-2014)		374	10	.539	822
Post-Season (1961-2014)	19		0	.413	46
All Games (1961-2014)	601	497	13	.547	1,112*
NFC Regular Season	357	288	10	.553	655
AFC Regular Season			0	.485	

	Won	Lost	Tied	Pct.	Games
NFC Regular and Post-Season	376		10	.547	697
AFC Regular and Post-Season	81		0	.474	171
All Regular and Post-Season	457	401	10	.532	868

*Vikings faced Dallas in Playoff Bowl on 1/5/69, a post-season exhibition game after being eliminated from playoffs. The game does not count in all-time post-season record and statistics from the game do not count. Total is 1,112 with Playoff Bowl.

NFC North

SERIES VS. NFC NORTH

VIKINGS VS. NFC CENTRAL

***1970-2001 Tampa Bay was not in NFC Central in 1976 and moved to NFC South for the 2002 season

Playoff Appearances (Since 1961) Western Conf./Division Titles (Since 1961)

27- Minnesota Vikings	18- Minnesota Vikings	Team	Total Games (incl. Playoffs)	All-Time Series	Titles
26- Green Bay Packers	17- Green Bay Packers	Chicago Bears.		55-51-2	2
15- Chicago Bears	8-Chicago Bears	Detroit Lions.		69-36-2	0
10-Detroit Lions	3- Detroit Lions	Green Bay Packers.		49-58-2	
6- Tampa Bay Buccaneers					

VIKINGS ALL-TIME RECORDS BY MONTH (REGULAR & POST SEASON)

	Total	August	September	October	November	December	January	
	Games	W-L-T-	W-L-T	W-L-T	W-L-T	W-L-T	W-L-T	Totals
Atlanta		0-0-0	8-0-0	2-2-0	3-3-0		1-1-0	17-11-0
Baltimore	5	0-0-0	0-0-0	1-0-0	0-0-0	1-2-0	0-1-0	
Buffalo	13	1-0-0	1-3-0	2-2-0	0-0-0	4-0-0	0-0-0	
Carolina	12	0-0-0	2-2-0			0-1-0	0-0-0	
Chicago	108	0-0-0	14-14-0	16-17-0	11-8-0	13-10-2	1-2-0	55-51-2
Cincinnati	12	0-0-0	1-1-0	0-1-0	2-1-0	3-3-0	0-0-0	6-6-0
Cleveland	15	0-0-0	3-1-0	1-1-0	4-1-0	2-1-0	1-0-0	11-4-0
Dallas	29	0-0-0	1-4-0	4-5-0		1-4-0		14-15-0
Denver	13	0-0-0	1-1-0	4-0-0	2-3-0	0-2-0	0-0-0	
Detroit		0-0-0	17-7-0			15-12-0	1-1-0	69-36-2
Green Bay	109	0-0-0	10-6-0	14-15-0		9-15-0	1-1-0	49-58-2
Houston		0-0-0	0-0-0		1-0-0	1-0-0	0-0-0	
Indianapolis	24	0-0-0	2-5-0	1-2-1	2-5-0	2-4-0	0-0-0	7-16-1
lacksonville		0-0-0	1-0-0	0-0-0		1-1-0	0-0-0	4-1-0
, Kansas City	11	0-0-0	1-2-0	0-1-0	0-1-0		0-1-0	4-7-0
Miami	12	0-0-0	2-2-0	0-2-0	0-1-0	2-1-0	0-2-0	4-8-0
New England .	12	0-0-0	2-1-0	0-4-0	1-2-0	1-1-0	0-0-0	4-8-0
New Orleans		0-0-0	4-4-0	2-2-0	8-3-0	4-1-0		20-11-0
New York Giar	nts 26	0-0-0	0-2-0	4-4-0	4-2-0	5-2-0	1-2-0	14-12-0
New York Jets	10	0-0-0	0-0-0	1-3-0	0-3-0	1-2-0	0-0-0	2-8-0
Oakland	14	0-0-0	1-3-0	0-1-0	3-2-0	0-3-0	0-1-0	4-10-0
Philadelphia		0-0-0	2-3-0	5-2-0	0-2-0	6-2-0	0-3-0	13-12-0
Pittsburgh		0-0-0	3-1-0	2-2-0	3-2-0	1-2-0	0-1-0	9-8-0
San Diego	11	0-0-0	0-2-0	2-0-0	3-3-0	0-1-0	0-0-0	5-6-0
San Francisco	45	0-0-0	8-3-1	6-3-0	2-5-0	5-8-0	1-3-0	22-22-1
St. Louis		0-0-0		6-4-0		10-5-0	0-1-0	25-16-2
Seattle		0-0-0	0-2-0	1-1-0		1-1-0	0-0-0	5-8-0
Tampa Bay		0-0-0	8-6-0			5-2-0	0-0-0	32-22-0
Tennessee		0-0-0	1-1-0	5-0-0	0-1-0	2-2-0	0-0-0	8-4-0
Washington		0-0-0	1-1-0	1-2-0	6-3-0	4-2-0	0-4-0	12-12-0
Totals		1-0-0	97-79-2	114-101-1		108-100-2	13-25-0	.457-401-10

VIKINGS OVERTIME GAMES

OVERTIME RECORD						10/20/91	L	23	at New England	26	12/30/07	L	19	at Denver	22
Won 22. Lost 20. Tied 3						9/6/92	W	23	at Green Bay	20	12/28/09	L	30	at Chicago	36
	(H: 12-9-1,					10/20/94	W	13	Green Bay	10	1/24/10	L	28	*at New Orleans	31
	9/19/76	Т	10	L.A. Rams	10	11/13/94	L	20	at New England	26	11/7/10	W	27	Arizona	24
	9/18/77	L	10	Dallas	16	11/27/94	L	17	Tampa Bay	20	9/25/11	L	23	Detroit	26
	10/16/77	W	22	Chicago	16	12/1/94	W	33	Chicago	27	9/9/12	W	26	Jacksonville	23
	9/11/78	W	12	Denver	9	9/17/95	L	17	Dallas	23	11/24/13	Т	26	at Green Bay	26
	11/26/78	Т	10	at Green Bay	10	10/8/95	W	23	Houston Oilers	17	12/1/13	W	23	Chicago	20
	9/23/79	W	27	Green Bay	21	10/15/95	L	17	at Tampa Bay	20	10/26/14	W	19	at Tampa Bay	13
	12/2/79	L	21	at L.A. Rams	27	11/12/95	W	30	at Arizona	24	12/7/14	W	30	N.Y. Jets	24
	9/18/83	W	19	at Tampa Bay	16	11/17/96	W	16	at Oakland	13	*NFC Chan	npio	nshi	p game	
	10/23/83	W	20	at Green Bay	17	1/17/99	L	27	*Atlanta	30					
	10/12/86	W	27	at San Francisco	24	11/14/99	W	27	at Chicago	24					
	11/2/86	L	38	at Washington	44	11/6/00	L	20	at Green Bay	26					
	11/26/87	W	44	at Dallas	38	9/15/02	L	39	Buffalo	45					
	12/26/87	L	24	Washington	27	12/1/02	L	24	Atlanta	30					
	11/5/89	W	23	L.A. Rams	21	10/10/04	W	34	at Houston	28					
	12/17/89	L	17	at Cleveland	23	9/17/06	W	16	Carolina	13					
	9/30/90	L	20	Tampa Bay	23	9/16/07	L	17	at Detroit	20					
				. ,											

KICKOFF

HISTORY

VIKINGS PRIME TIME/THANKSGIVING RECORD 12/17/83

3

13

3

24

13

20

24

9

6 20

35

9

20

14

36

19

31

27

13

27

27

24

21

32

34

10

12

10

14

14

37

15 27

24

17

24

20

23

26

16

19

27

31

17

13 31

13

24 27

23

36

29

21 40

MONDAY NIGHT RECORD

Won 26, Lost 30					
(H: 15-9, A					
10/26/70	W	13	L.A. Rams		
9/20/71	W	16	at Detroit		
10/25/71	w	10	Baltimore		
9/18/72	Ĺ	21	Washington		
10/23/72	Ē	10	at Chicago		
11/19/73	Ĺ	14			
11/11/74	w	28	at St. Louis		
10/27/75	w	13	at Chicago		
10/4/76	Ŵ	17	Pittsburgh		
11/29/76	L	16	at San Francisco		
10/24/77	Ľ	3	at L.A. Rams		
9/11/78	Ŵ	12	Denver (OT)		
9/25/78	Ŵ	24	at Chicago		
10/15/79	L	7	at N.Y. Jets		
9/14/81	Ľ	10	Oakland		
11/2/81	Ľ	17			
	Ľ	30			
11/23/81 1/3/83	Ŵ	31			
		2			
12/5/83	L W	34			
10/26/87	W		Denver		
12/19/88 10/30/89		28			
	L W	14 29	at N.Y. Giants		
12/25/89					
10/15/90	L	24	at Philadelphia		
11/11/91	L	17	Chicago		
11/2/92	W	38	at Chicago		
10/25/93	W	19	at Chicago		
10/10/94	W	27	at N.Y. Giants		
12/26/94	w	21	San Francisco		
10/30/95	L	6	Chicago		
12/18/95	L	30			
10/28/96	L	13			
12/1/97	L W	11	Green Bay		
10/5/98	w	37	at Green Bay		
11/8/99		27	Dallas Tomas Davi		
12/6/99	L W	27	Tampa Bay		
12/20/99	W	24	Green Bay		
10/9/00		30	Tampa Bay		
11/6/00	L	20	at Green Bay (OT)		
11/19/01	w	28	N.Y. Giants		
1/7/02	L	3	at Baltimore		
9/20/04	L	16	at Philadelphia		
11/8/04	L	28	at Indianapolis		
11/21/05	W	20	at Green Bay		
9/11/06	w	16	at Washington		
10/30/06	L	7	New England		
12/17/07	w	20			
9/8/08	L	19			
10/6/08	W	30			
10/5/09	w	30			
12/28/09	L	30			
10/11/10	L	20			
12/13/10	L	3	N.Y. Giants*		
12/20/10	L	14	Chicago#		

VIKINGS MONDAY NIGHT BESTS

RUSHING ATTEMPTS

31 Chester Taylor.....at Was., 9/11/06 29.....Ted Brown.....vs. Dal., 1/3/83 27.....Chuck Foreman.....vs. Pit., 10/4/76

RUSHING YARDS

148Chuck Foremanvs. Pit., 10/4/76
122Robert Smith at G.B., 11/6/00
122Mewelde Moore at G.B., 11/21/05

RUSHING TDs

3 D.J. Dozier vs. Den., 10/26/87
2 Chuck Foreman vs. Pit., 10/4/76
2Adrian Petersonat Chi., 12/28/09
2Adrian Petersonvs. Chi., 12/17/07

LONG RUNS

72 Darrin Nelson vs. Den., 10/26/87
34Adrian Petersonat G.B., 9/8/08
30 Adrian Petersonat NYJ, 10/11/10

PASSING ATTEMPTS

53 Josh Freeman at NYG, 10/21/13
48 Tommy Kramer at NYJ, 10/15/79
47Tommy Kramerat Atl., 11/23/81
47Daunte Culpepper at Phi., 9/20/04

PASSING COMPLETIONS

37 Daunte Culpepper at Phi., 9/20/04	
28Tommy Kramerat NYJ, 10/15/79	

11/14/11	L 7	at Green Bay	45
10/21/13 *Game pla		at N.Y. Giants ord Field in Detroit (23 origi-
nally sche	duled for	ord Field in Detroit (12/12/10, moved du etrodome collapse)	e to
#Game pl	ayed at 1	CF Bank Stadium, L	l of M
TUESDA	Y NIGH	T RECORD	
Won 1, (H: 0-0, A	Lost O		
12/28/10	W 24	at Philadelphia	14
THURSD	AY NIC	HT RECORD	
Won 6,			
(H: 5-4, A: 10/26/78	W 21	at Dallas	10
9/16/82	L 22	at Buffalo	23
9/8/83 11/29/84	L 17 L 17	San Francisco Washington	48 31
9/19/85		Chicago	33
10/15/92	W 31	Detroit	14
10/20/94 12/1/94	W 13	Green Bay (OT) Chicago (OT)	10 27
11/30/00	W 24	Detroit	17
12/21/06	L 7	at Green Bay	9
9/9/10 10/25/12	L 9 L 17		14 36
11/7/13	W 34	Washington	27
10/2/14	L 10	at Green Bay	42
FRIDAY	DAY/N	IGHT RECORD	
Won 1,	Lost 2		
(H: 0-1, A: 9/22/67	1-1) L 3	at L.A. Rams	39
12/31/93	W 14	at Washington	9
12/24/04	L 31	Green Bay	34
SATURD	AY DA	Y/NIGHT RECOR	D
Won 17,		-	
Won 17, (H: 9-3, A:	Lost 9 8-6)	1	
Won 17, (H: 9-3, A: 10/9/65	Lost 9 8-6) W 40	N.Y. Giants	14
Won 17, (H: 9-3, A: 10/9/65 9/14/68 12/5/70	Lost 9 8-6)	1	14 7 13
Won 17, (H: 9-3, A: 10/9/65 9/14/68 12/5/70 12/11/71	Lost 9 8-6) W 40 W 47 W 16 W 29	N.Y. Giants Atlanta Chicago Detroit	7 13 10
Won 17, (H: 9-3, A: 10/9/65 9/14/68 12/5/70 12/11/71 12/16/72	Lost 9 8-6) W 40 W 47 W 16 W 29 L 17 W 21	N.Y. Giants Atlanta Chicago Detroit at San Francisco at Green Bay	7 13 10 20
Won 17, (H: 9-3, A: 10/9/65 9/14/68 12/5/70 12/11/71 12/16/72 12/8/73	Lost 9 8-6) W 40 W 47 W 16 W 29 L 17 W 21	N.Y. Giants Atlanta Chicago Detroit at San Francisco at Green Bay	7 13 10 20 7 10
Won 17, (H: 9-3, A: 10/9/65 9/14/68 12/5/70 12/11/71 12/16/72 12/8/73 12/7/74 12/14/74	Lost 9 8-6) W 40 W 47 W 16 W 29 L 17 W 21	N.Y. Giants Atlanta Chicago Detroit at San Francisco at Green Bay	7 13 10 20 7 10 15
Won 17, (H: 9-3, A: 10/9/65 9/14/68 12/5/70 12/11/71 12/16/72 12/8/73 12/7/74 12/14/74 12/14/74	Lost 9 8-6) W 40 W 47 W 16 W 29 L 17 W 21	N.Y. Giants Atlanta Chicago Detroit at San Francisco at Green Bay	7 13 10 20 7 10 15 13
Won 17, (H: 9-3, A: 10/9/65 9/14/68 12/5/70 12/11/71 12/16/72 12/8/73 12/7/74 12/14/74 12/20/75 12/11/76 9/24/77	Lost 9 8-6) W 40 W 47 W 16 W 29 L 17 W 31 W 23 W 35 W 35 W 35 W 35 W 35 W 9	N.Y. Giants Atlanta Chicago Detroit at San Francisco at Green Bay Atlanta at Kansas City at Buffalo at Miami at Tampa Bay	7 13 10 20 7 10 15 13 7 3
Won 17, (H: 9-3, A: 10/9/65 9/14/68 12/5/70 12/11/71 12/16/72 12/8/73 12/7/74 12/14/74 12/20/75 12/11/76 9/24/77 12/17/77	B-67 W 40 W 40 W 47 W 16 W 29 L 17 W 31 W 23 W 35 W 35 W 29 W 9 W 30	N.Y. Giants Atlanta Chicago Detroit at San Francisco at Green Bay Atlanta at Kansas City at Buffalo at Miami at Tampa Bay at Detroit	7 13 10 20 7 10 15 13 7 3 21
Won 17, (H: 9-3, A: 10/9/65 9/14/68 12/5/70 12/11/71 12/16/72 12/8/73 12/7/74 12/14/74 12/20/75 12/11/76 9/24/77 12/17/77 12/9/78	B-67 W 40 W 40 W 47 W 16 W 29 L 17 W 31 W 23 W 35 W 35 W 35 W 29 W 30 L 14	N.Y. Giants Atlanta Chicago Detroit at San Francisco at Green Bay Atlanta at Kansas City at Buffalo at Miami at Tampa Bay at Detroit	7 13 10 20 7 10 15 13 7 3
Won 17, (H: 9-3, A: 10/9/65 9/14/68 12/5/70 12/11/71 12/16/72 12/8/73 12/7/74 12/14/74 12/20/75 12/11/76 9/24/77 12/17/77	B-6) W 40 W 47 W 16 W 29 L 17 W 31 W 23 W 35 W 35 W 29 W 30 L 14	N.Y. Giants Atlanta Chicago Detroit at San Francisco at Green Bay Atlanta at Kansas City at Buffalo at Miami at Tampa Bay at Detroit	7 13 20 7 10 15 13 7 3 21 45
Won 17, (H: 9-3, A: 10/9/55 9/14/68 12/5/70 12/11/71 12/16/72 12/11/74 12/14/74 12/14/74 12/14/74 12/11/76 9/24/77 12/17/78 9/5/81 12/12/81	Lost 9 8-6) W 40 W 47 W 16 W 29 L 17 W 31 W 23 W 35 W 35 W 35 W 29 W 9 W 9 W 9 W 9 U 14 L 13 L 7	N.Y. Giants Atlanta Chicago Detroit at San Francisco at Green Bay Atlanta at Kansas City at Buffalo at Miami at Buffalo at Miami at Tampa Bay at Detroit at Tampa Bay	7 13 20 7 10 15 13 7 3 21 45 21
Won 17, (H: 9-3, A: 10/9/65 9/14/68 12/5/70 12/11/71 12/16/72 12/16/72 12/14/74 12/14/74 12/14/74 12/14/74 12/14/74 12/14/74 12/177 12/9/78 9/5/81 12/12/181 PASSING 442Raf	Lost 9 8-6) W 40 W 47 W 16 W 29 L 17 W 31 W 23 W 35 W 35 W 35 W 30 L 14 L 13 L 7 YARDS Idall Cum	N.Y. Giants Atlanta Chicago Detroit at San Francisco at Green Bay Atlanta at Kansas City at Buffalo at Miami at Tampa Bay at Detroit at Tampa Bay at Detroit at Tampa Bay at Detroit	7 13 10 20 7 10 15 13 7 3 21 45 21 45 21 45
Won 17, (H: 9-3, A: 10/9/65 9/14/68 12/5/70 12/11/71 12/16/72 12/8/73 12/7/74 12/14/74 12/20/75 12/14/74 12/14/74 12/14/74 12/14/74 12/14/74 12/12/81 PASSING 442Rat 343Rat	Lost 9 8-6) W 40 W 47 W 16 W 29 L 17 W 31 W 35 W 35 W 35 W 29 W 30 L 14 L 13 L 7 YARDS midall Cum	N.Y. Giants Atlanta Chicago Detroit at San Francisco at Green Bay Atlanta at Kansas City at Buffalo at Miami at Buffalo at Miami at Tampa Bay at Detroit at Tampa Bay at Detroit at Tampa Bay at Detroit	7 13 10 20 7 10 15 13 7 3 21 45 21 45 21 45 21 45
Won 17, (H: 9-3, A: 10/9/65 9/14/68 12/5/70 12/11/71 12/16/72 12/8/73 12/17/74 12/14/74 12/14/74 12/14/74 12/14/74 12/14/74 12/17/78 9/5/81 12/12/81 PASSINC 442Rar 330Ton	Lost 9 8-6) W 40 W 47 W 16 W 29 L 17 W 31 W 23 W 35 W 35 W 35 W 35 W 39 W 9 W 9 W 30 L 14 L 13 L 7 YARDS idall Cuninte Culp	N.Y. Giants Atlanta Chicago Detroit at San Francisco at Green Bay Atlanta at Kansas City at Buffalo at Miami at Tampa Bay at Detroit at Tampa Bay at Detroit at Tampa Bay at Detroit	7 13 10 20 7 10 15 13 7 3 21 45 21 45 21 45
Won 17, (H: 9-3, A: 10/9/65 9/14/68 12/5/70 12/11/71 12/11/71 12/11/71 12/11/71 12/11/76 9/24/77 12/11/76 9/24/77 12/12/77 12/17/78 9/5/81 12/12/81 PASSINC 442Rat 343Dau 330Tom PASSINC	Lost 9 8-6) W 40 W 47 W 16 W 29 L 17 W 31 W 35 W 35 W 35 W 35 W 30 L 14 L 13 L 7 YARDS midall Cump mmy Krar	N.Y. Giants Atlanta Chicago Detroit at San Francisco at Green Bay Atlanta at Buffalo at Miami at Tampa Bay at Detroit at Detroit at Tampa Bay at Detroit minghamat G.B., 10 epperat Atl., 11/	7 13 10 20 7 10 15 13 7 3 21 45 21 45 21 45 21 45 20/04 20/04
Won 17, (H: 9-3, A: 10/9/65 9/14/68 12/5/70 12/11/71 12/11/71 12/11/71 12/11/71 12/11/76 9/24/77 12/11/76 9/24/77 12/12/77 12/17/78 9/5/81 12/12/81 PASSINC 442Rat 343Dau 330Tom PASSINC	Lost 9 8-6) W 40 W 47 W 16 W 29 L 17 W 31 W 35 W 35 W 35 W 35 W 30 L 14 L 13 L 7 YARDS midall Cump mmy Krar	N.Y. Giants Atlanta Chicago Detroit at San Francisco at Green Bay Atlanta at Buffalo at Miami at Tampa Bay at Detroit at Detroit at Tampa Bay at Detroit minghamat G.B., 10 epperat Atl., 11/	7 13 10 20 7 10 15 13 7 3 21 45 21 45 21 45 21 45 20/04 20/04
Won 17, (H: 9-3, A: 10/9/65 9/14/68 12/5/70 12/5/70 12/11/71 12/11/71 12/11/71 12/11/71 12/11/71 12/11/71 12/11/71 12/11/71 12/11/71 12/17/71 12/17/71 12/17/71 12/17/71 12/17/71 12/17/73 12/17/73 12/17/73 12/17/73 12/17/73 12/17/74 12/17/73 12/17/73 12/17/74 12/17/73 12/17/74 12/17/74 12/17/73 12/17/74 12/17/74 12/17/74 12/17/74 12/17/74 12/17/74 12/17/74 12/17/74 12/17/74 12/17/74 12/17/74 12/17/75	Lost 9 8-6) W 40 W 47 W 16 W 29 L 17 W 31 W 23 W 35 W 29 W 30 L 14 L 13 L 7 YARDS Idall Cum Inte Culp nmy Krandall Cum	N.Y. Giants Atlanta Chicago Detroit at San Francisco at Green Bay Atlanta at Kansas City at Buffalo at Miami at Buffalo at Miami at Tampa Bay at Detroit at Tampa Bay at Detroit at Tampa Bay at Detroit	7 13 10 20 7 7 10 15 13 7 3 21 45 21 45 21 45 20/04 223/81 223/81 223/81
Won 17, (H: 9-3, A: 10/9/55 12/5/70 12/11/71 12/11/71 12/11/71 12/14/74 12/20/75 12/11/71 12/12/11/75 9/24/77 12/11/71 12/12/81 12/12/81 9/5/81 330Ton PASSINC 4Rar 4Rar 4Rar 4Rar	Lost 9 8-6) W 40 W 47 W 16 W 29 U 17 W 31 W 29 W 30 U 17 W 33 W 35 W 35 W 35 U 29 W 30 L 14 L 13 U 17 V 31 U 17 V 31 U 17 V 31 U 17 V 31 U 17 V 31 V 32 V 32 V 32 V 32 V 32 V 32 V 32 V 32	N.Y. Giants Atlanta Chicago Detroit at San Francisco at Green Bay Atlanta at Kansas City at Buffalo at Miami at Buffalo at Miami at Tampa Bay at Detroit at Tampa Bay at Detroit at Tampa Bay at Detroit mingham at G.B., 10 mer at Atl., 11/ mer at Atl., 11/	7 13 10 20 7 7 10 15 13 7 3 21 45 21 45 21 45 20/04 223/81 223/81 223/81
Won 17, (H: 9-3, A: 10/9/65 10/9/65 12/5/70 12/11/71 12/11/71 12/11/71 12/14/74 12/20/75 12/11/71 12/12/11/76 9/24/77 12/11/71 12/12/81 12/12/81 PASSING 4Rar 12	Lost 9 8-6) W 40 W 47 W 16 W 29 U 17 W 31 W 29 U 29 W 30 U 14 U 13 U 13 U 13 U 13 U 13 U 13 U 13 U 13	N.Y. Giants Atlanta Chicago Detroit at San Francisco at Green Bay Atlanta at Kansas City at Buffalo at Miami at Buffalo at Miami at Tampa Bay at Detroit at Tampa Bay at Atl., 11/ ner at Atl., 11/ ninghamat G.B., 10 pper	7 13 10 20 7 10 15 13 7 3 21 45 21 45 21 45 20/04 (23/81 23/81 (/5/98 23/81 (/5/98 23/81 (/5/98) 23/81 (/5/98) 23/81 (/5/98) 23/81 (/5/98) 23/81 (/5/98) 20/81 7 7 10 10 15 15 13 20 7 7 7 10 10 15 13 20 7 7 7 10 15 13 20 20 7 7 7 10 15 15 21 21 21 21 21 21 21 21 21 21 21 21 21
Won 17, (H: 9-3, A: 10/9/65 10/9/65 12/5/70 12/11/71 12/11/71 12/11/71 12/14/74 12/20/75 12/11/71 12/12/11/76 9/24/77 12/11/71 12/12/81 12/12/81 PASSING 4Rar 12	Lost 9 8-6) W 40 W 47 W 16 W 29 U 17 W 31 W 29 U 29 W 30 U 14 U 13 U 13 U 13 U 13 U 13 U 13 U 13 U 13	N.Y. Giants Atlanta Chicago Detroit at San Francisco at Green Bay Atlanta at Kansas City at Buffalo at Miami at Buffalo at Miami at Tampa Bay at Detroit at Ces, 10 peperat Atl., 11/ ninghamat G.B., 10 ppervs. NVG, 1	7 13 10 20 7 10 15 13 7 3 21 45 21 45 21 45 20/04 (23/81 23/81 (/5/98 23/81 (/5/98 23/81 (/5/98) 23/81 (/5/98) 23/81 (/5/98) 23/81 (/5/98) 23/81 (/5/98) 20/81 7 7 10 10 15 15 13 20 7 7 7 10 10 15 13 20 7 7 7 10 15 13 20 20 7 7 7 10 15 15 21 21 21 21 21 21 21 21 21 21 21 21 21
Won 17, (H: 9-3, A: 10/9/65 10/9/65 12/5/70 12/11/71 12/11/71 12/11/71 12/14/74 12/20/75 12/11/71 12/12/11/76 9/24/77 12/11/71 12/12/81 12/12/81 PASSING 4Rar 4Rar 4Rar	Lost 9 8-6) W 40 W 47 W 16 W 29 U 17 W 31 W 29 U 29 W 30 U 14 U 13 U 13 U 13 U 13 U 13 U 13 U 13 U 13	N.Y. Giants Atlanta Chicago Detroit at San Francisco at Green Bay Atlanta at Buffalo at Miami at Tampa Bay at Detroit at Detroit at Tampa Bay at Detroit minghamat G.B., 10 epperat Atl., 11/ merat Atl., 11/ poperat Atl., 11/	7 13 10 20 7 10 15 13 7 3 21 45 21 45 21 45 20/04 (23/81 23/81 (/5/98 23/81 (/5/98 23/81 (/5/98) 23/81 (/5/98) 23/81 (/5/98) 23/81 (/5/98) 23/81 (/5/98) 20/81 7 7 10 10 15 15 13 20 7 7 7 10 10 15 13 20 7 7 7 10 15 13 20 20 7 7 7 10 15 15 21 21 21 21 21 21 21 21 21 21 21 21 21

RECEIVING YARDS

190	Randy Moss	at G.B.,	10/5/98
171	Randy Moss	vs. NYG,	11/19/01
153	Jake Reed	vs. Chi., 1	0/28/96

RECEIVING TDs

3...... Randy Mossvs. NYG, 11/19/01

LONGEST FGs

53 Ryan Longwell	at N.O., 10/6/08
52 Fred Cox	at Chi., 10/27/75

LONG KICKOFF RETURNS

99t Eddie Payton	.vs. Oak., 9/14/81
71 Qadry Ismail	. at S.F., 12/18/95
69 Cordarrelle Patterson	. at NYG, 10/21/13

12/17/83	W	20	Cincinnati	14
12/8/84	L	7	Cincinnati at San Francisco Washington LA Raiders Green Bay at Detroit Cleveland at Tennessee Miami Kansas City	51
12/26/87	Ļ	38	Washington	44 28
12/22/30	Ē.	7	Green Bay	27
12/17/94	Ē	19	at Detroit	41
12/9/95	W	27	Cleveland	11
12/22/90 12/21/91 12/17/94 12/9/95 12/26/98 12/21/02	W	26	at Tennessee	16
12/21/02	VV \//	20 45	Kancac City	17 20
12/20/03 12/24/11	Ŵ	33	Kansas City at Washington	26
	/ NI	GH	T RECORD	
Won 15, (H: 9-8, A:			/	
12/6/87	L,		Chicago	30
11/13/88	W	43	at Dallas	3
12/3/89	W	27	Chicago	16
11/4/90	W	27	Denver	22 7
9/29/91	L	6	Green Bay Denver	13
12/2/90 9/29/91 12/8/91 10/31/93	w	26	at Tampa Bay Detroit at Tampa Bay	24
	L	27	Detroit	30
11/21/93	L	10	at Tampa Bay	23 10
11/21/93 12/26/93 9/17/95 11/17/96 12/8/96 9/28/97 12/6/98 12/12/99 12/12/99 10/15/00 11/25/01 9/29/02	VV I	3U 17	Kansas City Dallas (OT) at Oakland (OT) at Detroit Philadelphia	23
11/17/96	Ŵ	16	at Oakland (OT)	13
12/8/96	W	24	at Detroit	22
9/28/97	W	28	Philadelphia	19
12/6/98	W	48	LINICADO	22 10
12/12/99	L	28	Jacksonville at Kansas City at Chicago	31
10/15/00	w	28	at Chicago	16
11/25/01	L	6	Chicago at Seattle at Green Bay	13
9/29/02	L	23	at Seattle	48
9/14/02	L	22	at ureen Bay Chicago	26 14
9/29/02 12/8/02 9/14/03 11/2/03 10/17/04 12/25/05 12/23/07 11/30/08 12/6/09 12/20/09 10/24/10 10/16/11	Ľ	27	at Green Bay Chicago Green Bay at New Orleans at Baltimore Washington	30
10/17/04	W	38	at New Orleans	31
12/25/05	L	23	at Baltimore	30 32
12/23/07	L			32 14
12/6/09	L	17	at Carolina at Carolina at Green Bay at Chicago	30
12/20/09	L	7	at Carolina	26
10/24/10	L	24	at Green Bay	28
10/16/11 10/27/13	L	10	at Chicago Green Bay	39 44
	-	51	diccir bay	
	c 11/1	NC	DAV DECODD	
	GIVI	NG	DAY RECORD	
THANKS Won 5, L	ost		DAY RECORD	
THANKS Won 5, L (H: 0-0, A: !	ost 5-1)	1		
THANKS Won 5, L (H: 0-0, A: 9 11/27/69	ost 5-1) W	1 27	at Detroit	0
THANKS Won 5, L (H: 0-0, A: !	ost 5-1) W W	27 44	at Detroit at Dallas (OT)	0 38 0
THANKS Won 5, L (H: 0-0, A: 9 11/27/69 11/26/87 11/24/88 11/23/95	ost 5-1) W W W L	27 44 23 38	at Detroit at Dallas (OT) at Detroit at Detroit	38 0 44
THANKS Won 5, L (H: 0-0, A: 9 11/27/69 11/26/87 11/24/88 11/23/95 11/26/98	ost 5-1) W W U U W	27 44 23 38 46	at Detroit at Dallas (OT) at Detroit at Detroit at Dallas	38 0 44 36
THANKS Won 5, L (H: 0-0, A: 9 11/27/69 11/26/87 11/24/88 11/23/95	ost 5-1) W W W L	27 44 23 38 46	at Detroit at Dallas (OT) at Detroit at Detroit	38 0 44
THANKS Won 5, L (H: 0-0, A: 1 11/27/69 11/26/87 11/24/88 11/23/95 11/26/98 11/23/00 LONG PUN	ost 5-1) W W U W W	27 44 23 38 46 27	at Detroit at Dallas (OT) at Detroit at Detroit at Dallas at Dallas RNS	38 0 44 36 15
THANKS Won 5, L (H: 0-0, A: 1 11/27/69 11/26/87 11/24/88 11/23/95 11/26/98 11/23/00 LONG PUN 91t Natu	ost 5-1) W W L W W W	27 44 23 38 46 27 ETUI	at Detroit at Dallas (OT) at Detroit at Detroit at Dallas at Dallas RNS nat Ind., 11	38 0 44 36 15 /8/04
THANKS Won 5, L (H: 0-0, A: 9 11/27/69 11/26/87 11/24/88 11/23/95 11/26/98 11/23/00 LONG PUN 91t Nati 86t Mar	ost 5-1) W W U W W W TT RI	27 44 23 38 46 27 ETUI ileso	at Detroit at Dallas (OT) at Detroit at Detroit at Dallas at Dallas nat Ind., 11 isat N/G, 10.	38 0 44 36 15 /8/04 /21/13
THANKS Won 5, L (H: 0-0, A: 1 11/27/69 11/26/87 11/24/88 11/23/00 11/26/98 11/23/00 LONG PUM 91t Nate 86t Mar 71t Mey	ost 5-1) W W U W W W TT RI	27 44 23 38 46 27 ETUI ileso	at Detroit at Dallas (OT) at Detroit at Detroit at Dallas at Dallas RNS nat Ind., 11	38 0 44 36 15 /8/04 /21/13
THANKS Won 5, L (H: 0-0, A: 1 11/27/69 11/27/69 11/26/87 11/24/88 11/23/95 11/25/98 11/23/95 11/23/95 11/23/98 11/23/98 11/23/98 11/23/98 11/23/98 50.00 91	ost 5-1) W W W W W W U T RI e Bur cus S velde	27 44 23 38 46 27 ETUI ileso ihere	at Detroit at Dallas (OT) at Detroit at Detroit at Dallas at Dallas at Dallas t Dallas RMS nat Ind., 11 isat NYG, 10 revs. N.E., 10/	38 0 44 36 15 /8/04 /21/13 30/06
THANKS Won 5, L (H: 0-0, A: 1 11/27/69 11/27/69 11/23/95 11/24/88 11/23/00 LONG PUN 91t Natt 86t Mar 71t Nets 86t Mar. 91t Natt 86t Mar. 84t Mar.	ost 5-1) W W W W W W IT Ri e Bur cus S velde	1 27 44 23 38 46 27 ETUI ileso ihere e Moo	at Detroit at Dallas (OT) at Detroit at Detroit at Dallas at Dallas RNS nat Ind., 11 rlsat NYC, 10 orevs. N.E., 10/	38 0 44 36 15 /8/04 /21/13 30/06
THANKS Won 5, L (H: 0-0, A: 1 11/27/69 11/27/69 11/23/95 11/24/88 11/23/00 LONG PUN 91t Natt 86t Mar 71t Nets 86t Mar. 91t Natt 86t Mar. 84t Mar.	ost 5-1) W W W W W W IT Ri e Bur cus S velde	1 27 44 23 38 46 27 ETUI ileso ihere e Moo	at Detroit at Dallas (OT) at Detroit at Detroit at Dallas at Dallas at Dallas t Dallas RMS nat Ind., 11 isat NYG, 10 revs. N.E., 10/	38 0 44 36 15 /8/04 /21/13 30/06
THANKS Won 5, L (H: 0-0, A: 1 11/27/69 11/27/69 11/23/95 11/24/88 11/23/00 LONG PUN 91t Natt 86t Mar 71t Nets 86t Mar. 91t Natt 86t Mar. 84t Mar.	ost 5-1) W W W W W W IT RI e Bur cus S velde d All s Do	1 27 44 23 38 46 27 ETUI eso ihere e Moo	at Detroit at Dallas (OT) at Detroit at Detroit at Dallas at Dallas RNS nat Ind., 11 rlsat NYC, 10 orevs. N.E., 10/	38 0 44 36 15 /8/04 /21/13 30/06
THANKS: Won 5, L (H: 0-0, A: 1 11/27/69 11/26/87 11/24/88 11/23/00 LONG PUM 91cNat 86ctNar 86ctNar 4.5Jare 4.5Jare 4.5Jare 2Roh	ost 5-1) W W W W W W W TT RI e Bur cus S velde d All s Do	1 27 44 23 38 46 27 ETUI ileso ihere Mod	at Detroit at Dallas (0T) at Detroit at Detroit at Dallas at Dallas RNS nat Ind., 11 isat NYG, 10 orevs. N.E., 10/, anvs. G.B., 10, anvs. G.B., 10, at G.B., 10,	38 0 44 36 15 /8/04 /21/13 30/06 /5/09 25/89
THANKS: Won 5, L (H: 0-0, A: 1 11/27/69 11/26/87 11/24/88 11/23/00 LONG PUM 91cNat 86ctNar 86ctNar 4.5Jare 4.5Jare 4.5Jare 2Roh	ost 5-1) W W W W W W W TT RI e Bur cus S velde d All s Do	1 27 44 23 38 46 27 ETUI ileso ihere Mod	at Detroit at Dallas (0T) at Detroit at Detroit at Dallas at Dallas RNS nat Ind., 11 isat NYG, 10 orevs. N.E., 10/, anvs. G.B., 10, anvs. G.B., 10, at G.B., 10,	38 0 44 36 15 /8/04 /21/13 30/06 /5/09 25/89
THANKS: Won 5, L (H: 0-0, A: 1 11/27/69 11/26/87 11/24/88 11/23/00 LONG PUM 91cNat 86ctNar 86ctNar 4.5Jare 4.5Jare 4.5Jare 2Roh	ost 5-1) W W W W W W W TT RI e Bur cus S velde d All s Do	1 27 44 23 38 46 27 ETUI ileso ihere Mod	at Detroit at Dallas (0T) at Detroit at Detroit at Dallas at Dallas RNS nat Ind., 11 isat NYG, 10 orevs. N.E., 10/, anvs. G.B., 10, anvs. G.B., 10, at G.B., 10,	38 0 44 36 15 /8/04 /21/13 30/06 /5/09 25/89
THANKS: Won 5, L (H: 0-0, A: 1) 1/27/69 1/26/87 11/24/88 11/24/88 11/24/95 11/26/98 11/23/09 11/24/98 86t	ost 5-1) W W W W W W W TT RI e Bur cus S welde Bur cus S velde d All s Do TIO i ert (cus S to cus S to S to C S to S to S to S to S to S t	27 44 23 38 46 27 ETUI Eleso ihere Mod ihere Eleso ihere Eleso ihere Striffi Rio. en ockn	at Detroit at Dallas (OT) at Detroit at Detroit at Dallas at Dallas TNS nat Ind., 11 lsat NYG, 10 revs. G.B., 10/ vs. G.B., 10, anvs. Cin., 12/3 that G.B., 10, at Chi, 11 vs. Pit., 10 nanvs. Bal., 10/	38 0 44 36 15 /8/04 /21/13 30/06 /5/09 25/89
THANKS: Won 5, L (H: 0-0, A: 1: 11/27/69 11/25/87 11/26/87 11/26/98 11/26/98 11/26/98 11/26/98 11/26/98 11/26/98 11/27/98 11/26/98 11/27/98 11/27/98 11/28/08 5	ost 5-1) W W W W W W W W W TT Ri e Bur cus S welde Bur cus S velde d Alli s Do PTIO eert (: Del e All Shar E	27 44 23 38 46 27 ETUI Eleso ihere Mod ihere Ilemi NS Griffi Rio. en ockn	at Detroit at Dallas (0T) at Detroit at Detroit at Dallas at Dallas at Dallas at Dallas mat Ind., 11 isat NVG, 10 orevs. G.B., 10, vs. G.B., 10, vs. G.B., 10, at G.B., 10, at G.B., 10/ at S. Bal, 10/ NON RETURNS	38 0 44 36 15 /8/04 (21/13 30/06 /5/09 25/89 /5/98 /2/92 /4/76 25/71
THANKS: Won 5, L (H: 0-0, A: 1) 11/27/69 11/26/87 11/26/87 11/26/87 11/26/98 11/23/95 11/23/95 11/23/95 11/23/95 11/23/95 11/23/95 11/23/95 11/23/95 11/23/95 11/23/95 11/23/95 11/23/95 11/23/95 50 SACKS 4.5	ost 5-1) W W W W W W W W W W W W W W W W W W W	1 27 44 23 38 46 27 ETUI leso ihere en lem Soriffi en en eckn EPTI	at Detroit at Dallas (OT) at Detroit at Detroit at Dallas at Dallas RNS nat Ind., 11 lsat NYC, 10 orevs. G.B., 10/. vs. G.B., 10/. at G.B., 10/. that G.B., 10/. vs. Pit., 10 haanvs. Pit., 10 INA RETURNS Ashleyvs. Chi., 12/.	38 0 44 36 15 (8/04 (21/13 30/06 (25/09 25/89 (2/92 (2/92) (4/76 25/71 19/88
THANKS: Won 5, L (H: 0-0, A: 1 11/27/69 11/26/87 11/24/88 11/23/95 11/26/98 11/23/91 11/26/98 11/23/95 11/23/95 11/23/95 91	ost 5-1) W W W W W W W W W W W W W W W W W W W	1 27 44 23 38 46 27 ETUI leso ihere en lem Soriffi en en eckn EPTI	at Detroit at Dallas (0T) at Detroit at Detroit at Dallas at Dallas at Dallas at Dallas mat Ind., 11 isat NVG, 10 orevs. G.B., 10, vs. G.B., 10, vs. G.B., 10, at G.B., 10, at G.B., 10/ at S. Bal, 10/ NON RETURNS	38 0 44 36 15 (8/04 (21/13 30/06 (25/09 25/89 (2/92 (2/92) (4/76 25/71 19/88
THANKS: Won 5, L (H: 0-0, A: 1) 11/27/69 11/27/69 11/24/88 11/24/88 11/24/95 11/25/98 11/25/98 11/27/71t Marg SACKS 4.0 2	ost 5-1) W W W W W W W W W W W M M M M M M M M M M M M M	1 27 44 23 38 46 27 ETUI leso ihere en lema NS Griffi Rio. en pockn EPTI Rio.	at Detroit at Dallas (0T) at Detroit at Detroit at Dallas at Dallas at Dallas at Dallas TMS nat Ind., 11 elsat NYG, 10 mrevs. G.B., 10, mrevs. G.B., 10, mrevs. G.B., 10, mrevs. G.B., 10, mrevs. G.B., 10, mrevs. Bal., 10/ Ithat G.B., 10, morevs. Bal., 10/ ION RETURNS Ashleyvs. Chi., 12/ mreat Chi., 11, 12/	38 0 44 36 15 /8/04 (21/13 30/06 /5/09 25/89 /5/98 (2/92 /4/76 25/71 19/88 /2/92
THANKS: Won 5, L (H: 0-0, A: 1: 11/27/69 11/26/87 11/26/87 11/24/98 11/25/98 11/25/98 11/23/95 11/23/95 11/23/97 11/24/98 11/23/00 91tNatt 86tMar 71tMev SACKS 2Nat 2Nat 2Nat 2Nat 2Nat 94t	ost 5-1) W W W W W W W W W W W W W	1 27 44 23 38 46 27 ETUI lesoi ihere Mod en en cen cen cen Rio. en vor Kiffi Rio. en vor Kiffi Rio. vor Kali Vor Kali Vor Kali Vor Kali Vor Kali Vor Kiffi Rio. vor Kali Vor Kali Vor Kali Vor Kor Vor Kali Vor Kali Vor Kali Vor Kali Vor Kali Vor Vor Kali Vor Kali Vor Kali Vor Kali Vor Kali Vor Kali Vor Kali Vor Kali Vor Kali Vor Kali Vor Kali Vor Kali Vor Kali Vor Kali Vor Kali Vor Kali Vor Kali Vor Vor Kali Vor Kali Vor Vor Vor Vor Vor Vor Vor Vor Vor Vor	at Detroit at Dallas (0T) at Detroit at Detroit at Dallas at Dallas RNS nat Ind., 11 isvs. Q.B., 10, anvs. G.B., 10, anvs. G.B., 10, anvs. Cin., 12/2 that G.B., 10, at Chi., 11 manvs. Pit., 10 MON RETURNS Ashleyvs. Chi., 12/ manat Chi., 11 http://www.chi., 12/2 at Chi., 11 manvs. Pit., 10 Ashleyvs. Chi., 12/3 at Chi., 11	38 0 44 36 15 18 18 18 18 18 19 18 18 19 18 18 18 18 18 18 18 18 18 18
THANKS: Won 5, L (H: 0-0, A: 1) 11/27/69 11/26/87 11/26/87 11/26/87 11/26/98 11/23/95 11/26/98 11/23/91 11/23/95	ost 5-1) W W W W W W W W W W W W W	1 27 44 23 38 46 27 ETUI leso leso lern ern cen	at Detroit at Dallas (0T) at Detroit at Detroit at Dallas at Dallas RNS nat Ind., 11 lsat NYC, 10 orevs. G.B., 10, anvs. G.B., 10, anvs. G.B., 10, at Chi, 11 vs. Pit, 10 haavs. Chi, 12/' vs. Chi, 12/'	38 0 44 36 15 18/04 12/1/13 30/06 15/09 25/89 15/98 12/92 15/98 12/92 19/88 12/92 19/88 12/92 19/88 12/92 19/88 12/92 13/94 10/94 10/94
THANKS: Won 5, L (H: 0-0, A: 1: 11/27/69 11/25/87 11/26/87 11/26/98 11/26/98 11/26/98 11/26/98 11/26/98 11/26/98 11/26/98 11/26/98 11/27/99 SACKS 4.0Chri INTERCEF 2	ost 5-1) W W W W W W W W W W W W W W W W W W W	1 27 44 23 38 46 27 ETUI leso ihere len ockn Rio. en ockn Rio. Rio. aniel	at Detroit at Dallas (0T) at Detroit at Detroit at Dallas at Dallas RNS nat Ind., 11 isvs. Q.B., 10, anvs. G.B., 10, anvs. G.B., 10, anvs. Cin., 12/2 that G.B., 10, at Chi., 11 manvs. Pit., 10 MON RETURNS Ashleyvs. Chi., 12/ manat Chi., 11 http://www.chi., 12/2 at Chi., 11 manvs. Pit., 10 Ashleyvs. Chi., 12/3 at Chi., 11	38 0 44 36 15 15 15 15 15 15 15 15 15 15
THANKS: Won 5, L (H: 0-0, A: 1: 11/27/69 11/25/87 11/26/87 11/26/98 11/26/98 11/26/98 11/26/98 11/26/98 11/26/98 11/26/98 11/26/98 11/27/99 SACKS 4.0Chri INTERCEF 2	ost 5-1) W W W W W W W W W W W W W W W W W W W	1 27 44 23 38 46 27 ETUI leso ihere len ockn Rio. en ockn Rio. Rio. aniel	at Detroit at Dallas (0T) at Detroit at Detroit at Dallas at Dallas at Dallas at Dallas mat Ind., 11 isat NVG, 10/ mvs. G.B., 10, anvs. G.B., 10, anvs. G.B., 10, anvs. G.B., 10, at Chi, 11 st G.B., 10/ that G.B., 10/ Non RETURNS Ashleyvs. Chi, 12/' Mon RETURNS	38 0 44 36 15 15 15 15 15 15 15 15 15 15
THANKS: Won 5, L (H: 0-0, A: 1: 11/27/69 11/25/87 11/26/87 11/26/98 11/26/98 11/26/98 11/26/98 11/26/98 11/26/98 11/26/98 11/26/98 11/27/99 SACKS 4.0Chri INTERCEF 2	ost 5-1) W W W W W W W W W W W W W W W W W W W	1 27 44 23 38 46 27 ETUI leso ihere len ockn Rio. en ockn Rio. Rio. aniel	at Detroit at Dallas (0T) at Detroit at Detroit at Dallas at Dallas at Dallas at Dallas mat Ind., 11 isat NVG, 10/ mvs. G.B., 10, anvs. G.B., 10, anvs. G.B., 10, anvs. G.B., 10, at Chi, 11 st G.B., 10/ that G.B., 10/ Non RETURNS Ashleyvs. Chi, 12/' Mon RETURNS	38 0 44 36 15 15 15 15 15 15 15 15 15 15
THANKS: Won 5, L (H: 0-0, A: 1: 11/27/69 11/25/87 11/26/87 11/26/98 11/26/98 11/26/98 11/26/98 11/26/98 11/26/98 11/26/98 11/26/98 11/27/99 SACKS 4.0Chri INTERCEF 2	ost 5-1) W W W W W W W W W W W W W W W W W W W	1 27 44 23 38 46 27 ETUI leso ihere len ockn Rio. en ockn Rio. Rio. aniel	at Detroit at Dallas (0T) at Detroit at Detroit at Dallas at Dallas at Dallas at Dallas mat Ind., 11 isat NVG, 10/ mvs. G.B., 10, anvs. G.B., 10, anvs. G.B., 10, anvs. G.B., 10, at Chi, 11 st G.B., 10/ that G.B., 10/ Non RETURNS Ashleyvs. Chi, 12/' Mon RETURNS	38 0 44 36 15 15 15 15 15 15 15 15 15 15
THANKS: Won 5, L (H: 0-0, A: 1: 11/27/69 11/25/87 11/26/87 11/26/98 11/26/98 11/26/98 11/26/98 11/26/98 11/26/98 11/26/98 11/26/98 11/27/99 SACKS 4.0Chri INTERCEF 2	ost 5-1) W W W W W W W W W W W W W W W W W W W	1 27 44 23 38 46 27 ETUI leso ihere len ockn Rio. en ockn Rio. Rio. aniel	at Detroit at Dallas (0T) at Detroit at Detroit at Dallas at Dallas at Dallas at Dallas mat Ind., 11 isat NVG, 10/ mvs. G.B., 10, anvs. G.B., 10, anvs. G.B., 10, anvs. G.B., 10, at Chi, 11 st G.B., 10/ that G.B., 10/ Non RETURNS Ashleyvs. Chi, 12/' Mon RETURNS	38 0 44 36 15 15 15 15 15 15 15 15 15 15
THANKS: Won 5, L (H: 0-0, A: 1: 11/27/69 11/25/87 11/26/87 11/26/98 11/26/98 11/26/98 11/26/98 11/26/98 11/26/98 11/26/98 11/26/98 11/27/99 SACKS 4.0Chri INTERCEF 2	ost 5-1) W W W W W W W W W W W W W W W W W W W	1 27 44 23 38 46 27 ETUI leso ihere len ockn Rio. en ockn Rio. Rio. aniel	at Detroit at Dallas (0T) at Detroit at Detroit at Dallas at Dallas at Dallas at Dallas mat Ind., 11 isat NVG, 10/ mvs. G.B., 10, anvs. G.B., 10, anvs. G.B., 10, anvs. G.B., 10, at Chi, 11 st G.B., 10/ that G.B., 10/ Non RETURNS Ashleyvs. Chi, 12/' Mon RETURNS	38 0 44 36 15 15 15 15 15 15 15 15 15 15
THANKS: Won 5, L (H: 0-0, A: 1) 11/27/69 11/25/87 11/26/87 11/26/98 11/26/98 11/26/98 11/26/98 11/26/98 11/26/98 11/26/98 11/26/98 11/27/99 SACKS 4.0Chri INTERCEF 2	ost 5-1) W W W W W W W W W W W W W W W W W W W	1 27 44 23 38 46 27 ETUI leso ihere len ockn Rio. en ockn Rio. Rio. aniel	at Detroit at Dallas (0T) at Detroit at Detroit at Dallas at Dallas at Dallas at Dallas mat Ind., 11 isat NVG, 10/ mvs. G.B., 10, anvs. G.B., 10, anvs. G.B., 10, anvs. G.B., 10, at Chi, 11 st G.B., 10/ that G.B., 10/ Non RETURNS Ashleyvs. Chi, 12/' Mon RETURNS	38 0 44 36 15 15 15 15 15 15 15 15 15 15
THANKS: Won 5, L (H: 0-0, A: 1) 11/27/69 11/25/87 11/26/87 11/26/98 11/26/98 11/26/98 11/26/98 11/26/98 11/26/98 11/26/98 11/26/98 11/27/99 SACKS 4.0Chri INTERCEF 2	ost 5-1) W W W W W W W W W W W W W W W W W W W	1 27 44 23 38 46 27 ETUI leso ihere len ockn Rio. en ockn Rio. Rio. aniel	at Detroit at Dallas (0T) at Detroit at Detroit at Dallas at Dallas at Dallas at Dallas mat Ind., 11 isat NVG, 10/ mvs. G.B., 10, anvs. G.B., 10, anvs. G.B., 10, anvs. G.B., 10, at Chi, 11 st G.B., 10/ that G.B., 10/ Non RETURNS Ashleyvs. Chi, 12/' Mon RETURNS	38 0 44 36 15 15 15 15 15 15 15 15 15 15

W 20 Cincinnati

KICKOFF

EXECUTIVES

COACHES

STAFF

PLAYERS

ERIES STANDINGS

SER	IES	STAN
ARIZON		
Won 15, I Home 9-4		
Home 9-4 1963 (H) 1967 (H) 1969 (A) 1972 (H) 1974 (A) 1974* (H)	St. Louis	56-14
1969 (A)	Minneso	ta 27-10
1972 (H) 1974 (A)	St. Louis Minnesot	19-17 ta 28-24
1974* (H)	Minnesot	ta 30-14
1979 (A)	St. Louis	37-7
1981 (A) 1983 (A)	St. Louis St. Louis	30-1/ 41-31
1991 (H) (A)	Minnesot	ta 34-7 ta 28-0
1994 (A)	Arizona 1 Minnocol	7-7
1996 (H)	Minneso	a 20 24 a 30-14 27-7 30-17 41-31 ta 34-7 ta 28-0 7-7 ta 28-0 7-7 ta 20-19 ta 41-17 ta 20-19 ta 41-17 ta 31-14 8-17 ta 31-14 8-17 ta 35-14 30-17
1997 (A) 1998* (H)	Minneso	ta 20-19 ta 41-21
2000 (H) 2003 (A)	Minneso Arizona 1	ta 31-14 8-17
2006 (H) 2008 (A)	Minnesot	ta 31-26 ta 35-14
2009 (A)	Arizona 3	80-17 ta 27-24 (OT) ta 34-10 ta 21-14
2010 (H) 2011 (H)	Minneso	ta 34-10
2012 (H) *NFC Div	Minneso visional Pl	ta 21-14 ayoff Game
ATLAN	A	
ATLANT Won 17, I Home 11- 1966 (H) 1967 (A) 1967 (A) 1968 (H) 1968 (H) 1968 (H) 1970 (A) 1971 (H) 1971 (H) 1973 (A) 1974 (H) 1977 (A) 1977 (A) 1977 (A) 1980 (H) 1980 (H) 1988 (A) 1988 (H) 1988 (H) 1987	Lost 11, T 4, Awav	ied 0 6-7
1966 (H) 1967 (A)	Atlanta 2 Atlanta 2	20-13 21-20
1968 (H)	Minnesot	ta 47-7 0-3
1970 (A)	Minneso	ta 37-7
1971 (H) 1973 (A)	Atlanta 2	ta 24-7 20-14
1974 (H) 1975 (H)	Minnesot	ta 23-10 ta 38-0
1977 (A) 1980 (H)	Minnesot	ta 14-7 ta 24-23
1981 (A)	Atlanta 3	1-30
1982 (H) 1984 (H)	Minneso	ta 27-20
1985 (A) 1987 (H)	Minneso	4-13 ta 24-13
1989 (H) 1991 (A)	Minnesot	ta 43-17 ta 20-19
1996 (A) 1998**(H)	Minnesot Atlanta 3	ta 23-17 10-27 (OT)
1999 (A)	Minneso	ta 17-14
2002 (H) 2003 (A)	Minneso	ta 39-26
2005 (A) 2007 (H)	Atlanta : Minnesot	ta 24-3
2008 (H) 2011 (A)	Atlanta 2 Atlanta 2	24-17 24-14
1996 (A) 1998**(H) 1999 (A) 2002 (H) 2003 (A) 2003 (A) 2007 (H) 2008 (H) 2011 (A) 2014 (H) *Suner E	Minnesot	ta 41-28
**NFC C	hampions	nament hip Game
BALTIM	ORE	4.0
Won 2, L Home 1-0 1998 (A) 2001 (A) 2005 (A) 2009 (H) 2013 (A)), Away 1 Minnesot	-3 13 38-28
2001 (A)	Baltimor	e 19-3
2003 (A) 2009 (H)	Minneso	ta 33-31
		e 29-26
BUFFAL Won 8, L		ed O
Won 8, L Home 4-1 1971 (H) 1975 (A) 1979 (H) 1982 (A) 1985 (A) 1988 (A) 1994 (A) 1997 (A)	I, Away 4 Minnesot	1 -4 ta 19-0
1975 (A) 1979 (H)	Minnesot	ta 35-13 ta 10-3
1982 (A)	Buffalo 2	3-22
1988 (A)	Minnesot Buffalo 1	3-10
	Minneso	ta 34-13
2000 (H) 2002 (H) 2006 (A)	Minnesot Buffalo 4	ta 31-27 I5-39 (OT) 7-12
2006 (A) 2010 (H)	Buffalo 1 Minnesot	7-12 ta 38-14
2014 (A)	Buffalo 1	7-16
CAROLI		4.0
Won 7, Lo Home 6-3 1996 (H)	3, Away 1	-2 -14 17
199/ (H)	Minneso	ca 21-14
2000 (H) 2001 (H) 2002 (H)	Minnesot	ta 31-17
2002 (H)	Carolina	21-14

2005 2006 2008 2009 2011 2013 2014	(H) (H)	
CHIC	:AG	0
Won	55, e 34	Lost 51, Tied 2 -21, Away 21-30-2 Iampaign, IL)
(0-1)	n Cł	ampaign, IL)
1961	(H) (A)	Chicago 52-35
1962	(H) (A)	Chicago 13-0 Chicago 31-30
1963	(H)	Chicago 28-7
1964	(A) (H)	Chicago 34-28
1965	(A) (H)	Minnesota 41-14 Chicago 45-37
1966	(A) (H)	Minnesota 24-17 Chicago 13-10
	(A)	F21, RWay 21-30-2 Anampaign, IL) Minnesota 37-13 Chicago 52-35 Chicago 13-0 Chicago 13-0 Chicago 13-0 Chicago 13-10 Chicago 23-73 Minnesota 41-14 Chicago 45-37 Minnesota 24-17 Chicago 71-7 Chicago 27-17 Chicago 27-17 Chicago 26-17 Minnesota 31-14 Minnesota 31-14 Minnesota 31-14 Minnesota 24-0 Minnesota 21-13
1967	(A)	Tie, 10-10
1968	(H) (A)	Chicago 27-17 Chicago 26-17
1969	(A)	Minnesota 31-0 Minnesota 31-14
1970	(A)	Minnesota 24-0
1971	(H) (H)	Chicago 20-17
1972	(A) (A)	Minnesota 27-10 Chicago 13-10
1973	(H)	Minnesota 23-10 Minnesota 22-12
	(H)	Minnesota 31-13
1974	(H) (A)	Minnesota 11-7 Minnesota 17-0
1975	(H) (A)	Minnesota 28-3 Minnesota 13-9
1976	(H)	Minnesota 20-19
1977	(H)	Minnesota 22-16 (OT)
1978	(A) (A)	Minnesota 16-13 Chicago 20-17 Minnesota 27-10 Chicago 13-10 Minnesota 23-10 Minnesota 22-13 Minnesota 17-0 Minnesota 17-0 Minnesota 13-9 Minnesota 13-9 Minnesota 20-19 Chicago 14-23 Minnesota 22-16 (OT) Minnesota 24-20 Minnesota 72-14
1979	(H) (A)	Minnesota 17-14 Chicago 26-7
1980	(H)	Minnesota 30-27
	(H)	Minnesota 24-20 Minnesota 17-14 Chicago 26-7 Minnesota 30-27 Minnesota 34-14 Minnesota 13-7 Minnesota 24-21 Chicago 10-9 Minnesota 35-7
1981	(H) (A)	Minnesota 24-21 Chicago 10-9
1982 1983	(H) (∆)	Minnesota 33 /
1984	(H)	Chicago 19-13
	(H)	Chicago 34-3
1985	(H) (A) (A)	Minnesota 23-14 Chicago 19-13 Chicago 16-7 Chicago 34-3 Chicago 33-24 Chicago 23-0 Chicago 23-0
1986	(11)	Chicago 23-0 Minnesota 23-7
1987	(A) (H) (A) (A) (A) (A) (A)	Chicago 23-0 Minnesota 23-7 Chicago 27-7 Chicago 30-24
1988	(A)	Chicago 30-24 Minnesota 31-7 Chicago 38-7 Minnesota 27-16 Chicago 19-16 Minnesota 41-13 Chicago 10-6
1989	(H) (A)	Minnesota 28-27 Chicago 38-7
1990	(H) (A)	Minnesota 27-16
1991	(A) (H) (A) (H)	Minnesota 41-13 Chicago 10-6
	(H)	Chicago 34-17
1992	(H) (A)	Chicago 10-6 Chicago 34-17 Minnesota 21-20 Minnesota 38-10 Minnesota 10-7 Minnesota 19-12
1993	(H) (A)	Minnesota 10-7 Minnesota 19-12
1994	(A)	Minnesota 42-14 Minnesota 33-27(OT) Chicago 35-18 Chicago 11-4 Chicago 14-6 Minnesota 20-14 Chicago 15-13
	*(H)	Chicago 35-18
1995	(A) (H)	Chicago 31-14 Chicago 14-6
1996	(A) (H)	Minnesota 20-14 Chicago 15-13
1997		Minnesota 77-74
1998	(H) (A) (H)	Minnesota 29-22 Minnesota 31-28 Minnesota 48-32
1999	(H)	Chicago 24-22
2000	(A) (H) (A)	Minnecota 27-24 (OT)
2001	(A) (A)	Minnesota 30-27 Minnesota 28-16 Chicago 17-10
	(H)	Chicago 17-10 Chicago 13-6 Chicago 27-23
2002	@(A) (H) (H)	Minnesota 25-7
2003	(A)	Minnesota 25-7 Minnesota 24-13 Chicago 13-10
2004	(H) (A)	Minnesota 27-23 Chicago 24-14

2005	(A)	Chicago 28-3
2005	ίĤ	Chicago 28-3 Minnesota 34-10
2006	ÌΗ)	Chicago 19-16
	(A)	Chicago 28-3 Minnesota 34-10 Chicago 19-16 Chicago 23-13
2007	(A) (H)	Minnesota 34-31 Minnesota 20-13
2008	(A)	Minnesota 34-31 Minnesota 20-13 Chicago 48-41
2009	(H) (H)	Chicago 48-41 Minnesota 34-14 Minnesota 36-10 Chicago 36-30 (OT) Chicago 27-13 Chicago 40-14 Chicago 93-10 Chicago 17-13 Chicago 28-10 Minnesota 21-24 Chicago 21-30 Minnesota 23-20 (OT) Chicago 21-13 Minnesota 13-9
2010	(A)	Chicago 36-30 (OT)
+	ŧ(Ĥ)	Chicago 40-14
2011	(A) (H)	Chicago 39-10 Chicago 17-13
2012	(A)	Chicago 28-10
2013	(A)	Chicago 31-30
2014	(H) (A)	Minnesota 23-20 (OT) Chicago 21-13
	#(H)	Minnesota 13-9 ild Card Game impaign, IL-Memorial
‴NF @ir	L W	IId Lard Game
2		
# in	TCF	Bank Stadium- U of M
CINC	INI	ΙΔΤΙ
Man	<u>c 1</u>	VATI ost 6, Tied 0), Away 1-6 Cincinnati 27-0 Minnesota 42-10 Cincinnati 14-0 Minnesota 20-14 Cincinnati 27-24 Minnesota 29-21 Minnesota 24-3 Cincinnati 37-8 Minnesota 30-10 Cincinnati 42-14
Hom	6, L	
1973	(A)	Cincinnati 27-0
1977	ίнĭ	Minnesota 42-10
1980	(A)	Cincinnati 14-0
1983	ÌΗ)	Minnesota 20-14
1986	(A)	Cincinnati 24-20
1989	(H)	Minnesota 29-21
1992	(A)	Minnesota 42-7
1995	(A)	Cincinnati 27-24
1998	(H)	Minnesota 24-3
2005		Minnocoto 20-10
2005		Cincinnati 47-14
2015	0.0	
CLE\	/EL	AND .ost 4, Tied 0 ., Away 4-2 Minnesota 27-17 (Cleveland 14-10 Minnesota 51-3 Minnesota 27-7 Minnesota 27-7 Minnesota 28-23 Minnesota 28-23 Minnesota 28-23 Minnesota 28-23 Minnesota 28-20 Cleveland 23-20 Cleveland 23-20 Cleveland 23-20 Cleveland 23-20 Cleveland 31-27 Ampionship Game
Won	11. I	.ost 4. Tied 0
Hom	e 7-2	2, Away 4-2
1965	(A)	Minnesota 27-17
1967	(A)	Cleveland 14-10
1969	(H)	Minnesota 51-3
1969	記	Minnesota 26-2
1975		Minnecota 47-10
1980	ίнĭ	Minnesota 28-23
1983	(A)	Minnesota 27-21
1986	(H)	Cleveland 23-20
1989	(A)	Cleveland 23-17 (OT)
1992	(H)	Minnesota 17-13
2005	記	Minnesota 24-11
2005	λ	Minnesota 34-20
2013	ίΗ	Cleveland 31-27
*NF	LĆh	ampionship Game
DAL	LAS	1
Won	14,	Lost 15, Tied 0
Hom	e 7-9	9, Away 7-6
1961	(A)	Dallas 21-7
1000	(H)	Dallas 28-U Dallas 28-17
1968	^(A)	Dallas 20-17 Dallas 20-17
1970	λĤ	Minnesota 54-13
1971*	ÌΗ)	Dallas 20-12
1973*	*(A)	Minnesota 27-10
1974	(A)	Minnesota 23-21
19/5*		
	(H)	Dallas 1/-14
1077*	(H) (H) *(A)	Dallas 17-14 Dallas 16-10 (OT)
1977* 1978	(H) (H) *(A)	Dallas 17-14 Dallas 16-10 (OT) Dallas 23-6 Minnesota 21-10
1977* 1978 1979	(H) (H) *(A) (A) (H)	Dallas 17-14 Dallas 16-10 (OT) Dallas 23-6 Minnesota 21-10 Dallas 36-20
1977* 1978 1979 1982	(H) (H) *(A) (A) (H) (H)	Dallas 17-14 Dallas 16-10 (OT) Dallas 23-6 Minnesota 21-10 Dallas 36-20 Minnesota 31-27
1977* 1978 1979 1982 1983	(H) (H) (A) (H) (H) (H)	Dallas 17-14 Dallas 16-10 (0T) Dallas 23-6 Minnesota 21-10 Dallas 36-20 Minnesota 31-27 Dallas 37-24
1977* 1978 1979 1982 1983 1983	(H) (H) (A) (H) (H) (H) (A)	Dallas 17-14 Dallas 16-10 (0T) Dallas 23-6 Minnesota 21-10 Dallas 36-20 Minnesota 31-27 Dallas 37-24 Minnesota 44-38 (0T)
1977* 1978 1979 1982 1983 1983 1987 1988	(H) (H) (A) (H) (H) (H) (A) (A) (A)	Dallas 17-14 Dallas 16-10 (OT) Dallas 23-6 Minnesota 21-10 Dallas 36-20 Minnesota 31-27 Dallas 37-24 Minnesota 44-38 (OT) Minnesota 43-3 Dallas 27-20
1977* 1978 1979 1982 1983 1983 1987 1988 1993 1995	(H) (H) (A) (H) (H) (A) (H) (A) (H) (A) (H) (A) (H) (A) (H) (A) (H) (H) (A) (H) (A) (H) (H) (H) (A) (H) (H) (H) (A) (H) (H) (H) (A) (H) (H) (H) (H) (A) (H) (H) (H) (A) (H) (H) (H) (A) (H) (H) (H) (H) (A) (H) (H) (H) (H) (H) (H) (H) (H) (H) (H	Dallas 17-14 Dallas 16-10 (OT) Dallas 23-6 Minnesota 21-10 Dallas 36-20 Minnesota 31-27 Dallas 37-24 Minnesota 44-38 (OT) Minnesota 43-3 Dallas 37-17 (OT)
1977* 1978 1979 1982 1983 1983 1987 1988 1993 1995 1996‡	(H) (H) (H) (H) (H) (H) (H) (H) (H) (H)	Dallas 16-10 (OT) Dallas 16-10 (OT) Dallas 23-6 Minnesota 21-10 Dallas 36-20 Minnesota 31-27 Dallas 37-24 Minnesota 43-3 Dallas 37-20 Dallas 23-17 (OT) Dallas 40-15
1977* 1978 1979 1982 1983 1987 1988 1993 1995 1996‡ 1998	(H) (H) (H) (H) (H) (H) (H) (H) (H) (H)	Minnesota 46-36
1977* 1978 1979 1982 1983 1987 1988 1993 1995 1996‡ 1998 1999	(H) (A) (H) (A) (H) (A) (H) (A) (H) (A) (H) (A) (H) (A) (H) (A) (H) (A) (H) (A) (H) (A) (H) (A) (H) (A) (H) (A) (H) (A) (H) (A) (H) (H) (A) (H) (A) (H) (H) (A) (H) (H) (A) (H) (H) (H) (H) (H) (H) (H) (H) (H) (H	
1977* 1978 1979 1982 1983 1987 1988 1993 1995 1996 1998 1999 1999	(H)	
1977* 1978 1979 1982 1983 1987 1988 1993 1995 1996‡ 1996‡ 1996 1999 ‡ 2000	(H)	
1998 1999 2000 2004 2007	(A) (H) (H) (A) (A)	Minnesota 27-17 Minnesota 27-10 Minnesota 27-15 Minnesota 35-17
1998 1999 2000 2004 2007	(A) (H) (H) (A) (A)	Minnesota 27-17 Minnesota 27-10 Minnesota 27-10 Minnesota 27-15 Minnesota 35-17 Dallas 24-14
1998 1999 2000 2004 2007	(A) (H) (H) (A) (A)	Minnesota 27-17 Minnesota 27-10 Minnesota 27-10 Minnesota 27-15 Minnesota 35-17 Dallas 24-14 Minnesota 34-3 Minnesota 24-21
1998 1999 2000 2004 2007 2009 2010 2010	(H) (H) (H) (H) (H) (H) (H) (H) (H) (H)	Minnesota 27-17 Minnesota 27-10 Minnesota 27-15 Minnesota 27-15 Minnesota 27-15 Dallas 24-14 Minnesota 34-3 Minnesota 24-21 Dallas 27-22
1998 1999 2000 2004 2007 2009 2010 2010	(H) (H) (H) (H) (H) (H) (H) (H) (H) (H)	Minnesota 27-17 Minnesota 27-10 Minnesota 27-15 Minnesota 27-15 Minnesota 27-15 Dallas 24-14 Minnesota 34-3 Minnesota 24-21 Dallas 27-22
1998 1999 2000 2004 2007 2009 2010 2010	(H) (H) (H) (H) (H) (H) (H) (H) (H) (H)	Minnesota 27-17 Minnesota 27-10 Minnesota 27-15 Minnesota 27-15 Minnesota 27-15 Dallas 24-14 Minnesota 34-3 Minnesota 24-21 Dallas 27-22
1998 1999 2000 2004 2007 2009 2010 2010	(H) (H) (H) (H) (H) (H) (H) (H) (H) (H)	Minnesota 27-17 Minnesota 27-10 Minnesota 27-10 Minnesota 27-15 Minnesota 35-17 Dallas 24-14 Minnesota 34-3 Minnesota 24-21
1998 1999 2000 2004 2007 2009 2010 2010	(H) (H) (H) (H) (H) (H) (H) (H) (H) (H)	Minnesota 27-17 Minnesota 27-10 Minnesota 27-15 Minnesota 27-15 Minnesota 27-15 Dallas 24-14 Minnesota 34-3 Minnesota 24-21 Dallas 27-22

DEN		
Won	7, L	ost 6, Tied 0 3, Away 3-3
1972	(A)	Minnesota 23-20
1978	(H)	Minnesota 12-9 (OT)
1981 1984	(A) (A)	Denver 19-17 Denver 42-21
1987	(Η)	Denver 42-21 Minnesota 34-27 Minnesota 27-22 Denver 13-6 Minnesota 26-23 Denver 31 17
1990	(H)	Minnesota 27-22
1991 1993	(H) (A)	Denver 13-6 Minnesota 26-23
1996	(H)	Denver 21-17
1999	(A)	Minnesota 23-20 Minnesota 28-20
2003	(H) (A)	Minnesota 28-20 Denver 22-19 (OT)
2007	(H)	Denver 22-19 (OT) Denver 35-32
DETI		_
Won		Lost 36, Tied 2
Home	e 38	-14-1, Away 31-22-1
1961		Detroit 37-10 Detroit 13-7
1962	(H)	Detroit 17-6
	(A)	Detroit 17-6 Detroit 37-23 Detroit 28-10
1963	(A)	Detroit 28-10
1964	(H)	Minnesota 34-31 Detroit 24-20
	(A)	Tie, 23-23 Detroit 31-29
1965		
1966	(A) (H)	Minnesota 29-7 Detroit 32-31
	(A)	Minnesota 28-16
1967	(H)	Detroit 32-31 Minnesota 28-16 Tie, 10-10 Detroit 14-3
1968	(H)	Minnesota 24-10
	(A)	Minnesota 13-6
1969	(H)	
1970	(A)	Minnesota 27-0 Minnesota 30-17
	(H)	Minnesota 24-20
1971	(A) (H)	Minnesota 16-13 Minnesota 29-10
1972	(A)	Minnesota 34-10
		Minnesota 16-14
1973	(A) (H)	Minnesota 23-9 Minnesota 28-7
1974	(A)	Minnesota 7-6
	(H)	Detroit 20-16
1975	(H) (A)	Minnesota 25-19 Detroit 17-10
1976	(A)	Minnesota 10-9
	(H)	Minnesota 31-23
1977		Minnesota 14-7 Minnesota 20-21
1978	(LI)	Minnesota 30-21 Minnesota 17-7
	(A)	Detroit 45-14
1979	(A)	Minnesota 13-10 Minnesota 14-7
1980	(A)	Detroit 27-7
	(H)	Minnesota 34-0
1981	(H) (A)	Minnesota 26-24 Detroit 45-7

		(A)	Detroit 13-7
J of M	1962	(H) (A)	Detroit 17-6 Detroit 37-23 Detroit 28-10
	1963	(A) (A)	Detroit 28-10
	1505	(H)	Minnesota 34-31
	1964	(H)	Detroit 24-20
	10.05	(A) (H)	l ie, 23-23
	1965	(H)	Detroit 31-29 Minnesota 29-7
	1966	(A) (H) (A)	Detroit 32-31
	.500	(A)	Minnesota 28-16
	1967	(H)	Tie, 10-10
	10.00	(A) (H)	Detroit 14-3
	1968	(H)	Minnesota 24-10 Minnesota 13-6
	1969	(A) (H)	Minnesota 24-10
	.505	(A)	Minnesota 27-0
	1970	(A) (A) (H)	Minnesota 27-0 Minnesota 30-17 Minnesota 24-20
	40.74	(H)	Minnesota 24-20
	1971	(A) (H)	Minnesota 16-13 Minnesota 29-10
	1972	(A)	Minnesota 34-10
		(A) (H)	Minnesota 16-14
	1973	(A) (H)	Minnesota 23-9
		(H)	Minnesota 28-7 Minnesota 7-6
	1974	(A)	Minnesota /-6 Detroit 20-16
	1975	(A) (H) (H)	Minnesota 25-19
	1373	(A)	Detroit 17-10
	1976	(A)	Minnesota 10-9
	10.00	(H)	Minnesota 31-23
OT)	1977	(H)	Minnesota 14-7 Minnesota 30-21
01)	1978	(A) (H)	Minnesota 17-7
	.570	(A)	Detroit 45-14
	1979	(A) (A) (H)	Minnesota 13-10 Minnesota 14-7
)	10.00	(H)	Minnesota 14-7
-	1980	(A) (H)	Detroit 27-7
-	1981	(H)	Minnesota 34-0 Minnesota 26-24
		(A) (A) (H) (A) (A) (A) (H)	Detroit 45-7
	1982	(A)	Minnesota 34-31
	1983	(H)	Minnesota 20-17 Detroit 13-2
	1984	(A) (A)	Minnesota 29-28
	1504	ίΗ	Detroit 16-14
	1985	(H) (A)	Minnesota 16-13
		(A)	Detroit 41-21
	1986	(H) (A)	Detroit 13-10
	1987	(A) (H)	Minnesota 24-10 Minnesota 34-19
	1507	(A)	Minnesota 34-19 Minnesota 17-14
	1988	(A) (H)	Minnesota 44-1/
		(A) (H)	Minnesota 23-0 Minnesota 24-17
	1989	(H) (A)	Minnesota 24-1/ Minnesota 20-7
	1990	ίΗ)	Detroit 34-27
		(A)	Minnesota 17-7
3 (OT)	1991	(A) (H)	Detroit 24-20
	1992	(H) (A)	Detroit 34-14 Detroit 31-17
	1552	(H)	Minnesota 31-14
	1993	ίΗ	Detroit 30-27
;		(H) (A)	Minnesota 13-0 Minnesota 10-3
	1994	(H)	Minnesota 10-3
	1005	(A) (H)	Detroit 41-19
	1995	(A)	Minnesota 20-10 Detroit 44-38
	1996	(H)	Minnesota 17-13
		(A) (A) (H)	Minnesota 24-22
	1997	(A)	Detroit 38-15 Detroit 14-13
	1998	(H)	Detroit 14-13
-	1339	(H) (A)	Minnesota 29-6 Minnesota 34-13
ame ne	1999	(A)	Detroit 25-23
		(A) (H)	Minnesota 24-17
	2000	(A) (H)	Minnesota 31-24
		(H)	Minnesota 24-17

HISTORY

RECORDS

2001	(H)	Minnesota 31-26
2002	(A) (H)	Minnesota 31-26 Detroit 27-24 Minnesota 31-24 Minnesota 38-36
2003	(A) (A)	Minnesota 38-36 Minnesota 23-13
2004	(H) (H)	Minnesota 24-14 Minnesota 22-19
2005	(A) (H)	Minnesota 28-27 Minnesota 27-14
2006	(A) (H)	Minnesota 21-16 Minnesota 26-17
2007	(A) (A)	Detroit 27-24 Minnesota 31-24 Minnesota 38-36 Minnesota 28-31 Minnesota 28-31 Minnesota 28-31 Minnesota 28-31 Minnesota 28-27 Minnesota 28-27 Minnesota 28-27 Minnesota 28-27 Minnesota 28-20 Detroit 20-17/017 Minnesota 28-10 Minnesota 28-10 Minnesota 27-10 Minnesota 28-10 Minnesota 28-1
2008	(H) (H)	Minnesota 42-10 Minnesota 12-10
2009	(A) (A)	Minnesota 20-16 Minnesota 27-13
2010	(H) (H)	Minnesota 27-10 Minnesota 24-10
2011	(A) (H)	Minnesota 24-10 Detroit 20-13 Detroit 26-23 (OT) Detroit 34-28 Minnesota 20-13 Minnesota 34-24 Detroit 34-24 Minnesota 14-13 Detroit 12-2
2012	(A) (A)	Detroit 34-28 Minnesota 20-13
2013	(H) (A)	Minnesota 34-24 Detroit 34-24
2014	(11)	Detion 1/-5
	(A)	Detroit 16-14
GRE		
Won	49,	Lost 58, Tied 2 -27, Away 23-31-2 (6-9
in Mi		
1961	(H) (A)	Green Bay 33-7 Green Bay 28-10
1962	(A)	Green Bay 34-7
1963	(H) (H)	Green Bay 37-28
1964	(A) (A)	Teren Bay 33-7 Green Bay 28-10 Green Bay 28-10 Green Bay 48-71 Green Bay 48-71 Green Bay 48-71 Green Bay 28-7 Green Bay 28-7 Green Bay 28-7 Green Bay 28-13 Green Bay 28-13 Green Bay 28-13 Green Bay 28-13 Green Bay 28-13 Green Bay 28-13 Minnesota 20-17 Green Bay 28-13 Minnesota 20-17 Green Bay 20-27 Minnesota 10-7 Green Bay 13-10 Minnesota 3-7 Green Bay 13-7 Minnesota 2-13 Minnesota 3-7 Minnesota 3-
1965	(H) (H)	Green Bay 42-13 Green Bay 38-13
1966	(A) (A)	Green Bay 24-19 Minnesota 20-17
1967	(H) (A)	Green Bay 28-16 Minnesota 10-7
1968	(H) (A)	Minnesota 26-13
1969	(H) (H)	Minnesota 14-10 Minnesota 19-7
1970	(A) (A)	Green Bay 13-10
1971	(H) (A)	Minnesota 10-3 Minnesota 24-13
1972	(H) (A)	Minnesota 3-0 Minnesota 27-13
1973	(H) (H)	Green Bay 23-7 Minnesota 11-3
1974	(A) (A)	Minnesota 32-17 Minnesota 32-17
1975	(H) (A)	Minnesota 28-17
1976	(H) (A)	Minnesota 24-3 Minnesota 17-10
1977	(H) (H)	Minnesota 20-9 Minnesota 19-7
1978	(A) (H)	Minnesota 13-6 Minnesota 21-7
1979	(A) (H)	Minnesota 27-21 (OT)
1980	(A) (A)	Minnesota 27-0 Minnesota 20-9 Minnesota 20-9 Minnesota 19-7 Minnesota 19-7 Minnesota 21-7 Tie, 10-10 (01) Green Bay 19-7 Green Bay 16-3 Green Bay 25-13 Minnesota 20-13 Green Bay 25-7 Minnesota 20-12 Green Bay 45-7 Green Bay 45-7 Green Bay 45-7 Green Bay 45-7 Green Bay 45-7 Green Bay 20-71 Green Bay 20-71 Green Bay 20-71 Green Bay 27-71 Minnesota 42-7
1981	(H) (A)	Minnesota 30-13
1982	(H) (A)	Green Bay 26-7
1983	(A) (H)	Green Bay 29-21
1984	(A) (H)	Green Bay 38-14
1985	(A) (H)	Green Bay 27-17
1986	(A)	
1987 1988	(H) (A)	Green Bay 23-16 Green Bay 16-10
	(A) (H) (A) (H)	Green Bay 34-14 Green Bay 18-6 Missesses 26-14
1989 1990	(H) (A)	Minnesota 26-14 Green Bay 20-19 Green Bay 24-10
	(A) (A) (H)	Minnesota 23-7
1991	(A) (H)	Minnesota 35-21 Green Bay 27-7 Minnesota 22-20 (07)
1992	(A) (H) (H) (A)	Minnesota 23-20 (OT) Minnesota 27-7 Minnesota 15-13 Minnesota 21-17
1993	(H) (A)	Minnesota 15-13 Minnesota 21-17 Groop Bay 16-10
1994	(A) (H) (A) (H)	Green Bay 16-10 Minnesota 13-10 (OT) Green Bay 38-21
1995	(A) (H)	Minnesota 27-24
1996	(H)	Minnesota 30-21

(A) 1997 (A)	Green Bay 38-10	1
(H) 1998 (A)	Green Bay 38-32 Green Bay 27-11 Minnesota 37-24	N
(H) 1999 (A)	Minnesota 28-14 Green Bay 23-20	H
(H)	Minnesota 24-20	19
(H) 2001 (H)	Minnesota 35-13	19
(A) 2002 (H)	Minnesota 31-21	19
(A) 2003 (A)	Green Bay 26-22 Minnesota 30-25	19
(H) 2004 (A) (H)	Green Bay 34-31	2
#(A) 2005 (H)) Minnesota 31-1/ Minnesota 23-20	2
(A) 2006 (H)	Minnesota 20-17 Green Bay 23-17 Green Bay 9-7	
		V
(A) 2008 (A)	Green Bay 34-0 Green Bay 24-19 Minnesota 28-27	H 19
		19
2010 (A)	Green Bay 28-24	19 19 19
2011 (H)	Green Bay 33-27 Green Bay 45-7	19
2012 (A) (H)	Minnesota 38-26 Green Bay 28-24 Green Bay 31-3 Green Bay 33-27 Green Bay 45-7 Green Bay 23-14 Minnesota 37-34 Dreen Bay 24-10	2
2013 (H)	Green Bay 44-31	2
(A) 2014 (A)	Tie, 26-26 (OT) Green Bay 42-10 Green Bay 24-21	N
(H) #NFC Wil	Green Bay 24-21 Id Card Game	N H
HOUST	ON	19
Won 3, L Home 1-0	.ost 0, Tied 0 0. Away 2-0	19 19 19
2004 (A) 2008 (H)	ost O, Tied O D, Away 2-O Minnesota 34-28 (OT) Minnesota 28-21	19
2012 (A)	MillineSold 25=0	19 19 19 19
	APOLIS .ost 16, Tied 1	19
1961 (A)	.ost 16, Tied 1 5-1, Away 0-11 Baltimore 34-13	19
(H) 1962 (H)	Minnesota 28-20 Baltimore 34-7	19
(A) 1963 (H)	Baltimore 42-14 Baltimore 37-34 Baltimore 41-10	19
1964 (H)	Minnesota 34-24 Baltimore 17-14	19 19 19
1965 (A)	Baltimore 35-16	19
1966 (H) (A)	Baltimore 41-21 Baltimore 38-23 Baltimore 20-17 Tie, 20-20 Baltimore 24-9 Baltimore 24-14 Minnecota 52-14	21
1967 (H) 1968 (A)	Tie, 20-20 Baltimore 24-9	2
1505 (11)		2
1971 (H) 1982 (H)	Minnesota 10-3 Minnesota 13-10 Minnesota 12-3 Minnesota 39-28	2
1982 (H) 1988 (H) 1997 (H)	Minnesota 12-3 Minnesota 39-28	2
2000 (A) 2004 (A) 2008 (H)	Indianapolis 31-10 Indianapolis 31-28 Indianapolis 18-15	
2003 (II) 2012 (A) * NEL M	Indianapolis 31-28 Indianapolis 18-15 Indianapolis 23-20 Vestern Conference	N
Champ	ionship Game	
	INVILLE Lost 1, Tied 0	19 19 19
	1, Away 1-0	19
2001 (H) 2004 (H)	lacksonville 33-3	19 19 19
2008 (A) 2012 (H)	Minnesota 27-16 Minnesota 30-12 Minnesota 26-23 (OT)	19
KANSA	S CITY	19
Home 3-	ost 7, Tied 0 2, Away 1-4, Neutral	19
0-1 1969* (N)	Kansas City 23-7	19
1970 (H) 1974 (A)	Minnesota 27-10 Minnesota 35-15	2
1981 (H) 1990 (A) 1993 (H)	Kansas City 10-6 Kansas City 24-21 Minnesota 30-10	2
1993 (H) 1996 (H) 1999 (A)	Kansas City 21-6	21
2003 (H)	Minnesota 45-20	2
2007 (A) 2011 (A)	Kansas City 13-10 Kansas City 22-17	2

*Super Bowl IV, Jan. 11, 1970
MIAMI Won 4. Lost 8. Tied 0
Won 4, Lost 8, Tied 0 Home 3-3, Away 1-4, Neutral 0-1
1972 (H) Miami 16-14 1973* (N) Miami 24-7
1976 (A) Minnesota 29-7
1975 (H) Miami 27-12 1982 (A) Miami 22-14 1988 (A) Miami 24-7 1994 (H) Minnesota 38-35 2000 (H) Minnesota 13-7 2000 (H) Minnesota 13-7
1988 (A) Miami 24-7 1994 (H) Minnesota 38-35
2000 (H) Minnesota 13-7 2002 (H) Minnesota 20-17 2006 (A) Miami 24-20 2010 (H) Miami 14-10 2014 (A) Miami 37-35 *Super Bowl VIII pp 12 1974
2006 (A) Miami 24-20 2010 (H) Miami 14-10
2014 (A) Miami 37-35 *Super Bowl VIII, Jan. 13, 1974
NEW ENGLAND
Won 4, Lost 8, Tied 0
Home 2-3, Away 2-5 1970 (A) Minnesota 35-14 1974 (H) New England 17-14
1975 (A) New England 27-23 1988 (H) Minnesota 36-6 1991 (A) New England 26-23 (OT) 1994 (A) New England 26-20 (OT)
1994 (A) New England 26-20 (OT) 1997 (H) Minnesota 23-18
1997 (H) Minnesota 23-18 2000 (A) Minnesota 21-13 2002 (A) New England 24-17
2000 (A) New England 24-17 2002 (A) New England 24-17 2006 (H) New England 31-7 2010 (A) New England 28-18
2010 (A) New England 30-7
NEW ORLEANS
Won 20, Lost 11, Tied 0 Home 12-3, Away 8-8
1968 (A) New Orleans 20-17 1970 (H) Minnesota 26-0 1971 (A) Minnesota 23-10
1971 (A) Minnesota 23-10
1972 (H) Minnesota 29-9
1971 (A) Minnesota 22-10 1972 (H) Minnesota 27-5 1974 (H) Minnesota 20-7 1975 (A) Minnesota 20-7 1976 (A) Minnesota 20-7 1976 (A) Minnesota 40-9 1978 (A) New Ofeans 3T-24 1980 (H) Minnesota 20-10 1981 (H) Wew Ofeans 17-16 1983 (A) New Ofeans 17-16 1986 (H) Minnesota 43-17 1987 (A) Minnesota 44-10 1988 (H) Minnesota 32-26 1991 (A) New Ofeans 12-60 1994 (H) Minnesota 22-10
1978 (A) New Orleans 31-24 1980 (A) Minnesota 23-20
1981 (H) Minnesota 20-10
1985 (H) New Orleans 30-23
1986 (A) Minnesota 44-10
1988 (H) Minnesota 45-3 1990 (H) Minnesota 32-3
1991 (A) New Orleans 26-0 1993 (H) New Orleans 17-14
1995 (H) Minnesota 43-24
1998 (H) Minnesota 31-24 2000*(H) Minnesota 34-16 2001 (A) New Orleans 28-15
2000 (II) Minnesota 34-10 2001 (A) New Orleans 28-15
2002 (A) Minnesota 32-31 2004 (A) Minnesota 38-31
2005 (H) MINNESOTA 33-16 2008 (A) Minnesota 30-27
2009&(A) New Orleans 31-28 (OT) 2010 (A) New Orleans 14-9
20096(A) New Orleans 31-28 (OT) 2010 (A) New Orleans 14-9 2011 (H) New Orleans 42-20 2014 (A) New Orleans 20-9
#NFC Wild Card Game
*NFC Wild Card Game *NFC Divisional Playoff Game &NFC Championship Game
NEW YORK GIANTS
Won 14, Lost 12, Tied 0 Home 6-5, Away 8-7 1964 (A) Minnesota 30-21 1955 (H) Minnesota 27-24 1965 (A) New York 24-23 1971 (A) Minnesota 17-10
1964 (A) Minnesota 30-21 1965 (H) Minnesota 40-14
1967 (H) Minnesota 27-24 1969 (A) New York 24-23
1971 (A) Minnesota 17-10 1973 (A) Minnesota 31-7
1976 (H) Minnesota 24-7
1986 (H) New York 22-20 1989 (A) New York 24-14
1990 (A) New York 23-15 1993#(A) New York 17-10
1994 (A) Minnesota 27-10 1996 (A) New York 15-10
1997#(A) Minnesota 23-22
2000**(A) New York 41-0
2001 (H) Minnesota 28-16 2002 (H) New York 27-20
2003 (H) New York 29-17 2004 (H) New York 34-13
2005 (A) Minnesota 24-21 2007 (A) Minnesota 41-17
2008 (H) Minnesota 20-19 2009 (H) Minnesota 44-7
2010@(H) New York 21-3

2013 (A) New York 23-7 #NFC Wild Card Game **NFC Championship Game @at Ford Field in Detroit, MI
NEW YORK JETS
Netw YURK JE15 Won 2, Lost 8, Tied 0 Home 2-3, Away 0-5 1970 (A) New York 20-10 1975 (H) Minnesota 29-21 1973 (A) New York 29-21 1974 (A) New York 29-24 1994 (A) New York 29-20 2006 (H) New York 29-20 2014 (H) Minnesota 30-24 (DT)
Home 2-3, Away 0-5
1975 (H) Minnesota 29-21
1979 (A) New York 14-7
1994 (H) New York 31-21
1997 (A) New York 23-21
2002 (A) New York 20-7 2006 (H) New York 26-13
2010 (A) New York 29-20
OAKLAND
Won 4, Lost 10, Tied 0 Home 3-4, Away 1-5, Neutral
0-1
1973 (H) Minnesota 24-16 1976* (N) Oakland 32-14
1977 (A) Oakland 35-13
1978 (A) Oakland 27-20
1984 (A) Los Angeles 23-20
1987 (H) Minnesota 31-20
1993 (A) Los Angeles 24-7
1996 (A) Minnesota 16-13 (OT)
2003 (A) Oakland 28-18
2007 (H) Minnesota 29-22
0-1 1973 (H) Minnesota 24-16 1975 (N) Oakland 32-14 1977 (A) Oakland 32-13 1978 (A) Oakland 27-20 1981 (H) Oakland 27-20 1981 (A) Los Angeles 23-20 1987 (H) Minnesota 31-20 1990 (H) Los Angeles 24-7 1993 (A) Los Angeles 24-7 1993 (A) Los Angeles 24-7 1993 (A) Minnesota 16-13 (OT) 1999 (H) Oakland 22-17 2003 (A) Oakland 22-18 2007 (H) Minnesota 29-22 2011 (H) Oakland X1, Jan. 9, 1977
PHILADELPHIA
PHILAUELPHIA Won 31, Lost 12, Tied 0 Home 7-4, Away 6-8 1962 (H) Minnesota 31-21 1963 (A) Minnesota 34-13 1958 (A) Minnesota 24-17 1977 (A) Minnesota 24-17 1973 (H) Minnesota 28-21 1976 (A) Minnesota 28-27 1978 (H) Minnesota 28-27 1978 (H) Minnesota 28-27
Home 7-4, Away 6-8
1962 (H) Minnesota 31-21 1963 (A) Minnesota 34-13
1968 (A) Minnesota 24-17
1971 (A) Minnesota 13-0 1973 (H) Minnesota 28-21
1976 (A) Minnesota 31-12
1978 (H) Minnesota 28-27 1980 (H) Philadelphia 42-7
1980* (A) Philadelphia 31-16
1981 (H) Minnesota 35-23 1984 (A) Philadelphia 19-17
1985 (A) Minnesota 28-23
(H) Philadelphia 37-351988 (H) Minnesota 23-21
(H) Philadelphia 37-35 1988 (H) Minnesota 23-21 1989 (A) Philadelphia 10-9
 (H) Philadelphia 37-35 1988 (H) Minnesota 23-21 1989 (A) Philadelphia 10-9 1990 (A) Philadelphia 32-24 1992 (A) Philadelphia 28-17
(H) Philadelphia 37-35 1988 (H) Minnesota 23-21 1989 (A) Philadelphia 10-9 1990 (A) Philadelphia 32-24 1992 (A) Philadelphia 32-17 1997 (H) Minnesota 28-19
 (H) Philadelphia 37-35 1988 (H) Minnesota 23-21 1989 (A) Philadelphia 10-9 1990 (A) Philadelphia 32-24 1992 (A) Philadelphia 28-17 1997 (H) Minnesota 28-19 2001 (A) Philadelphia 48-17 2004 (A) Philadelphia 27-16
(H) Philadelphia 37-35 1988 (H) Minnesota 23-21 1989 (A) Philadelphia 10-9 1990 (A) Philadelphia 22-24 1992 (A) Philadelphia 22-14 2001 (A) Philadelphia 28-19 2001 (A) Philadelphia 27-16 (A) Philadelphia 27-16
(H) Philadelphia 37-35 1988 (H) Minnesota 23-21 1989 (A) Philadelphia 10-9 1990 (A) Philadelphia 32-24 1992 (A) Philadelphia 28-17 1997 (H) Minnesota 28-19 2001 (A) Philadelphia 28-17 2004 (A) Philadelphia 27-14 2007 (H) Philadelphia 27-14 2007 (H) Philadelphia 25-16 2008 #(H) Philadelphia 25-14
(H) Philadelphia 37-35 1988 (H) Minnesota 23-21 1999 (A) Philadelphia 10-9 1990 (A) Philadelphia 32-24 1997 (A) Philadelphia 28-17 1997 (H) Minnesota 28-19 2001 (A) Philadelphia 27-16 2003 (A) Philadelphia 27-14 2007 (H) Philadelphia 23-16 2008 #(H) Philadelphia 26-14 2008 (H) Philadelphia 26-14 2008 (A) Minnesota 24-14
 (H) Philadelphia 37-35 1988 (H) Minnesota 23-21 1989 (A) Philadelphia 10-9 1990 (A) Philadelphia 32-24 1992 (A) Philadelphia 28-17 1997 (H) Minnesota 28-19 2001 (A) Philadelphia 48-17 2004 (A) Philadelphia 27-16 "(A) Philadelphia 27-16 "(A) Philadelphia 23-16 2008 (H) Philadelphia 23-16 2008 (H) Philadelphia 25-14 2010 (A) Minnesota 48-30 "MFC Divisional Plavoff Game
 (H) Philadelphia 37-35 1988 (H) Minnesota 23-21 1989 (A) Philadelphia 10-9 1990 (A) Philadelphia 22-24 1992 (A) Philadelphia 28-17 1997 (H) Minnesota 28-19 2001 (A) Philadelphia 27-16 (A) Philadelphia 27-16 (A) Philadelphia 27-16 (A) Philadelphia 23-16 2004 (A) Philadelphia 23-16 2008 (H) Philadelphia 23-16 2008 (H) Philadelphia 23-16 2008 (H) Minnesota 48-30 *NFC Divisional Phyoff Game *NFC Mild Card Playoff Game
B376 (H) Minnesota 28-27 1980 (H) Philadelphia 42-7 1980 (H) Philadelphia 42-7 1980 (A) Philadelphia 31-16 1981 (H) Minnesota 28-23 1984 (A) Philadelphia 19-17 1985 (A) Philadelphia 37-35 1988 (A) Philadelphia 32-34 1989 (A) Philadelphia 32-34 1992 (A) Philadelphia 32-24 2004 (A) Philadelphia 22-71 2004 (A) Philadelphia 22-74 2007 (A) Philadelphia 32-76 2004 (A) Philadelphia 22-71 2007 (H) Philadelphia 22-76 2008 (H) Philadelphia 22-76 2008 (H) Philadelphia 22-76 2008 (H) Philadelphia 23-76 2008 (H) Philadelphia 23-76 2008 (H) Philadelphia 23-76 2013 (H) Minesota 43-30
FILISDORUII
Won 9, Lost 8, Tied 0 Home 4-2 Away 4-5 Neutral
Won 9, Lost 8, Tied 0 Home 4-2 Away 4-5 Neutral
Won 9, Lost 8, Tied 0 Home 4-2 Away 4-5 Neutral
Won 9, Lost 8, Tied 0 Home 4-2 Away 4-5 Neutral
Won 9, Lost 8, Tied 0 Home 4-2 Away 4-5 Neutral
Won 9, Lost 8, Tied 0 Home 4-2 Away 4-5 Neutral
Won 9, Lost 8, Tied 0 Home 4-2 Away 4-5 Neutral
Won 9, Lost 8, Tied 0 Home 4-2 Away 4-5 Neutral
Won 9, Lost 8, Tied 0 Home 4-2 Away 4-5 Neutral
Won 9, Lost 8, Tied 0 Home 4-2 Away 4-5 Neutral
Won 9, Lost 8, Tied 0 Home 4-2 Away 4-5 Neutral
Won 9, Lost 8, Tied 0 Home 4-2, Away 4-5, Neutral

KICKOFF

EXECUTIVES

COACHES

STAFF

PLAYERS

ROOKIES

2014 SEASON

RECORDS

PLAYOFF RECORDS

2013 #(N) Minnesota 34-27 *Super Bowl IX, Jan. 12, 1975 #Played in London at Wembley Stadium. Minnesota designated home team. HISTORY

ST. LOU	IS
Won 25,	Lost 16, Tied 2
Home 14	-3-2, Away 11-13
	Los Angeles 31-17
	Minnesota 42-21
	Minnesota 38-14
(H) 1963 (A)	
	Los Angeles 27-24 Minnesota 21-13
1964 (A)	Los Angeles 22-13
(H)	Minnesota 34-13
	Minnesota 38-35
(H)	Minnesota 24-13
1966 (H)	Minnesota 24-13 Minnesota 35-7
(A)	Los Angeles 21-6
1967 (A)	Los Angeles 39-3
1968 (H)	Los Angeles 31-3
1969 (A)	Minnesota 20-13
1970 (H)	Minnesota 23-20 Minnesota 13-3
	Minnesota 45-41
1973 (H) 1974 (A)	Minnesota 10-9 Los Angeles 20-17
	Minnesota 14-10
1976 (H)	Tie, 10-10 (OT)
1976**(H)	Minnesota 24-13
1977 (A)	Los Angeles 35-3
	Minnesota 14-7 Los Angeles 34-17
	Los Angeles 34-17
1979 (A)	Los Angeles 27-21 (OT)
1985 (A)	Los Angeles 27-21 (OT) Los Angeles 13-10
1987 (A)	Minnesota 21-16
1988\$(H)	Minnesota 28-17
1989 (H)	Minnesota 23-21 (OT) Minnesota 20-14
1991 (H)	Minnesota 20-14
1992 (A)	Minnesota 31-17 Minnesota 38-31
1998 (A)	Minnesola 38-31
2000 (A)	St. Louis 49-37 St. Louis 40-29
	St. Louis 48-17
2005 (H)	Minnesota 27-13
2006 (H)	
2009 (A)	Minnesota 38-10
2012 (A)	Minnesota 36-22
	Minnesota 34-6
	ild Card Game
*NFU UN	visional Playoffs
^^NFL L	hampionship Game
SAN DI	
Won 5, L	ost 6, Tied 0
Home 4-	3, Away 1-3
1971 (A)	San Diego 30-14 Minnocoto 38, 13
1070 (H)	Minnesota 28-13 San Diego 13-7 Minnesota 33-31
1981 (A)	Minnesota 33-31
1984 (H)	San Diego 42-13
100F (U)	

2003	(A)	San Diego 42-28
2007		Minnesota 35-17
2011	(A)	San Diego 24-17
		-
SAN	FR	ANCISCO
Won	77	Lost 22, Tied 1
		-9, Away 8-13-1
1961	(H)	San Francisco 38-24
	(A)	San Francisco 38-28
1962	(A)	San Francisco 38-28 San Francisco 21-7
	(H)	San Francisco 35-12
1963	(A)	Minnesota 24-20
	(H)	Minnesota 45-14
1964	(A)	Minnesota 27-22 Minnesota 24-7
10.55	(H)	Minnesota 24-7
1965		Minnesota 42-41
1000	(H)	San Francisco 45-24
1966	(A) (H)	Tie, 20-20
1967	(H) (H)	Minnesota 28-3 San Francisco 27-21
1968	(A)	
1969	(H)	Minnesota 10-7
1970*	(H)	San Francisco 17-14
1971	(H)	San Francisco 13-9
1972	(A)	San Francisco 20-17
	(A)	
1973 1975	(H)	Minnesota 27-17
1976	(A)	San Francisco 20-16
1977	ÌΗ)	Minnesota 28-27
1979	(H)	
1983	(H)	San Francisco 48-17
1984	(A)	San Francisco 51-7
1985	(H)	Minnesota 28-21
1986	(A)	Minnesota 27-24 (OT)
1987*		Minnesota 36-24
1988 1988*	(A)	San Francisco 24-21 San Francisco 34-9
1989*		San Francisco 41-13
1990	(H)	San Francisco 20-17
1991	(H)	Minnesota 17-14
1992 1993	Ж	San Francisco 20-17
1993		
	(A)	San Francisco 38-19
1994	(A) (H)	San Francisco 38-19 Minnesota 21-14
1994 1995	(H) (A)	Minnesota 21-14 San Francisco 37-30
1994 1995 1997	(H) (A)	Minnesota 21-14 San Francisco 37-30
1994 1995 1997 1997*	(H) (A) (A) (A)	Minnesota 21-14 San Francisco 37-30 San Francisco 28-17 San Francisco 38-22
1994 1995 1997 1997* 1999	(H) (A) (A) (A) (H)	Minnesota 21-14 San Francisco 37-30 San Francisco 28-17 San Francisco 38-22 Minnesota 40-16
1994 1995 1997 1997* 1999 2003	(H) (A) (A) (A) (H) (H)	Minnesota 21-14 San Francisco 37-30 San Francisco 28-17 San Francisco 38-22 Minnesota 40-16 Minnesota 35-7
1994 1995 1997 1997* 1999 2003 2006	(H) (A) (A) (H) (H) (A)	Minnesota 21-14 San Francisco 37-30 San Francisco 28-17 San Francisco 38-22 Minnesota 40-16 Minnesota 35-7 San Francisco 9-3
1994 1995 1997 1997* 1999 2003 2006 2007	(H) (A) (A) (H) (A) (H) (A)	Minnesota 21-14 San Francisco 37-30 San Francisco 28-17 San Francisco 38-22 Minnesota 40-16 Minnesota 35-7 San Francisco 9-3 Minnesota 27-7
1994 1995 1997 1997* 1999 2003 2006 2007 2009	(H) (A) (A) (H) (H) (A) (H) (A) (H) (A) (H) (A) (H) (A) (A) (H) (A) (A) (H) (A) (A) (A) (H) (A) (A) (H) (A) (A) (H) (A) (A) (H) (A) (A) (H) (A) (A) (H) (A) (A) (H) (A) (A) (A) (A) (A) (A) (A) (A) (A) (A	Minnesota 21-14 San Francisco 37-30 San Francisco 28-17 San Francisco 28-12 Minnesota 40-16 Minnesota 35-7 San Francisco 9-3 Minnesota 27-7 Minnesota 27-24
1994 1995 1997 1997* 1999 2003 2006 2007 2009 2012	(H) (A) (A) (H) (H) (A) (H) (H) (H) (H) (H) (H) (H) (H) (H) (H	Minnesota 21-14 San Francisco 37-30 San Francisco 28-17 San Francisco 38-22 Minnesota 40-16 Minnesota 35-7 San Francisco 9-3 Minnesota 27-7 Minnesota 27-24 Minnesota 24-13
1994 1995 1997 1997* 1999 2003 2006 2007 2009 2012	(H) (A) (A) (H) (H) (A) (H) (H) (H) (H) (H) (H) (H) (H) (H) (H	Minnesota 21-14 San Francisco 37-30 San Francisco 28-17 San Francisco 28-12 Minnesota 40-16 Minnesota 35-7 San Francisco 9-3 Minnesota 27-7 Minnesota 27-24
1994 1995 1997 1997* 1999 2003 2006 2007 2009 2012		Minnesota 21-14 San Francisco 37-30 San Francisco 38-27 Minnesota 40-16 Minnesota 40-16 Minnesota 35-7 San Francisco 9-3 Minnesota 27-7 Minnesota 24-13 visional Playoff Game
1994 1995 1997 1997* 1999 2003 2006 2007 2009 2012 *NF SEA	(H) (A) (H) (H) (A) (H) (H) (H) (H) (H) (H) (H) (H) (H) (H	Minnesota 21-14 San Francisco 37-30 San Francisco 38-17 San Francisco 38-22 Minnesota 40-16 Minnesota 40-16 Minnesota 35-7 San Francisco 9-3 Minnesota 27-24 Minnesota 22-32 Visional Playoff Game E
1994 1995 1997 1997* 1999 2003 2006 2007 2009 2012 *NF SEA	(H) (A) (H) (H) (A) (H) (H) (H) (H) (H) (H) (H) (H) (H) (H	Minnesota 21-14 San Francisco 37-30 San Francisco 38-72 San Francisco 38-22 Minnesota 40-16 Minnesota 40-16 Minnesota 27-7 Minnesota 27-24 Minnesota 27-24 Min
1994 1995 1997 1997* 1999 2003 2006 2007 2009 2012 *NF SEA Won Hom	(H) (A) (A) (H) (A) (H) (A) (H) (C Dir TTL 5, L 5, L	Minnesota 21-14 San Francisco 37-30 San Francisco 38-17 San Francisco 38-22 Minnesota 40-16 Minnesota 40-16 Minnesota 35-7 San Francisco 9-3 Minnesota 27-24 Minnesota 22-32 Visional Playoff Game E
1994 1995 1997 1997* 1999 2003 2006 2007 2009 2012 *NF SEA Won Hom 1976	(H) (A) (A) (H) (H) (H) (H) (H) (H) (H) 5, L 5, L (H)	Minnesota 21-14 San Francisco 37-30 San Francisco 38-72 Minnesota 40-16 Minnesota 40-16 Minnesota 35-7 Minnesota 27-24 Minnesota 27-24 Minnesota 27-24 Minnesota 27-24 B Sot 8, Tied 0 2, Away 2-6 Minnesota 27-21
1994 1995 1997 1997* 1999 2003 2006 2007 2009 2012 *NF SEA Won Hom 1976	(H) (A) (A) (H) (H) (H) (H) (H) (H) (H) 5, L 5, L (H)	Minnesota 21-14 San Francisco 37-30 San Francisco 38-72 Minnesota 40-16 Minnesota 40-16 Minnesota 35-7 San Francisco 9-3 Minnesota 27-7 Minnesota 27-7 Minnesota 27-7 Minnesota 27-24 Minnesota 27-8 Minnesota 57-24 Minnesota 57-24 Minnesota 27-7 Minnesota 27-7 Mi

1999 (H) Minnesota 35-27

1990 1996 2002 2003 2004 2006 2009 2012 2013	(A) (A) (H) (H) (A) (H) (A) (H) (A) (A) (A) (A) (A) (A) (A) (A) (A) (A	Minnesota 24-21 Seattle 42-23 Seattle 48-23 Minnesota 34-7 Seattle 27-23 Minnesota 31-13 Minnesota 35-9 Seattle 30-20 Seattle 41-20
TAM	IPA	BAY
Won	32,	Lost 22, Tied 0
Hom	e 18	-9, Away 14-13
1977 1978	(A) (H)	Minnesota 9-3 Tampa Bay 16-10
15/0	(A)	Minnesota 24-7
1979	(H)	Tampa Bay 12-10
1575	(A)	Minnesota 23-22
1980	ίΗ	Minnesota 38-30
	(A)	Minnesota 21-10
1981	(A)	Tampa Bay 21-13
	(H)	Minnesota 25-10
1982	(H)	Minnesota 17-10
1983	(A)	Minnesota 19-16 (OT)
	(H)	Tampa Bay 17-12
1984	(A)	Tampa Bay 35-21 Minnesota 27-24
1985	(H) (A)	
1985	(A) (H)	Minnesota 31-16
1986	(A)	Minnesota 26-7 Minnesota 23-10
1200	(H)	Minnesota 45-13
1987	(A)	Tampa Bay 20-10
1507	ίΗ)	Minnesota 23-17
1988	(H)	Minnesota 14-13
	(A)	Minnesota 49-20
1989	(H)	Minnesota 17-3
	(A)	Minnesota 24-10
1990	(H)	Tampa Bay 23-20
	(A)	Tampa Bay 26-13
1991	(H)	Minnesota 28-13
1000	(A)	Minnesota 26-24
1992	(H)	Minnesota 26-20 Minnesota 35-7
1993	(A) (H)	Minnesota 15-0
1555	(A)	Tampa Bay 23-10
1994	(A)	Minnesota 36-13
	(H)	
1995	(A)	Tampa Bay 20-17 (OT) Tampa Bay 20-17 (OT)
	ÌΗ)	Minnesota 31-17
1996	(A)	Tampa Bay 24-13
	(H)	Minnesota 21-10
1997	(H)	Tampa Bay 28-14
	(A)	Minnesota 10-6
1998	(H)	Minnesota 31-7
1000	(A)	Tampa Bay 27-24 Minnesota 21-14
1999	(H) (A)	Tampa Bay 24-17
2000		Minnesota 30-23
2000	(A)	Tampa Bay 41-13
2001	ίΗ)	Minnesota 20-16
	···/	

1987 (A) Seattle 28-17

(A) 2002 (A) 2005 (H) 2008 (A) 2011 (H) 2012 (H) 2014 (A)	Tampa Bay 36-17
TENNES	SEE
	ost 4, Tied 0 I, Away 1-3
	Minnesota 51-10
1980 (A)	Houston 20-16
1983 (H)	Minnesota 34-14
1986 (A)	Minnesota 34-14 Houston 23-10 Minnesota 38-7 Houston 17-13
1989 (H) 1992 (H)	Minnesold 38-/ Houston 17-13
1995 (H)	Minnesota 23-17 (OT)
1998 (A)	Minnesota 23-17 (OT) Minnesota 26-16 Minnesota 42-24 Minnesota 20-3 Tennessee 30-17
2001 (H)	Minnesota 42-24
2004 (H) 2008 (A)	Minnesota 20-3
2008 (A) 2012 (H)	Minnesota 30-7
WASHI	
Won 12,	Lost 12, Tied 0
Home 6-0 1968 (H)	5, Away 6-6 Minnesota 27-14
1970 (A)	
1972 (H)	Washington 24-21
1973* (H)	Washington 24-21 Minnesota 27-20
1975 (A)	Washington 31-30 Minnesota 35-20
1976* (H)	Minnesota 35-20
1982\$ (A)	Minnesota 39-14 Washington 21-7
1984 (H)	Washington 31-17
1986 (A)	Washington 44-38 (OT)
1987 (H)	Washington 27-24 (OT) Washington 17-10
1992 (H)	Washington 15-13
1992& (H)	Washington 24-7
1993 (A)	Minnesota 14-9
1998 (H) 2004 (A)	Minnesota 41-7 Washington 21-18
2004 (A)	Minnesota 19-16
2007 (H)	Minnesota 19-16 Washington 32-21
2010 (A)	Minnesota 17-13
2011 (A) 2012 (A)	Minnesota 33-26
2012 (A) 2013 (H)	Washington 38-26 Minnesota 34-27
2014 (H)	Minnesota 29-26
\$Super I	Bowl Tournament
8NFC W	'ild Card Game visional Playoff Game
	hampionship Game



The Vikings-Bears rivalry dates back to the 1st game in franchise history when the expansion Vikings topped the Bears 37-13. The teams have had some unique twists in the history of the series, both hosting home games at collegiate stadiums- the 2002 season opener at the University of Illinois and the 2010 home finale for the Vikings at TCF Bank Stadium on the University of Minnesota campus.

COACHES

KICKOFF

RECORDS

PLAYOFF RECORDS

1985 1993

(H) Minnesota 21-17 (H) San Diego 30-17

VIKINGS ALUMNI Players must be on active roster for one game to qualify

39 Abdullah, Husain, S, Washington St	. 2008-11
50 Abrams, Bobby, LB, Michigan	1993-94
53 Ache, Steve, LB, SW Missouri 72 Adams, Scott, G, Georgia	1987 1991-93
72 Adams, Scott, G, Georgia 85 Adams, Tom, WR, MinnDuluth 7 Adams, Tony, QB, Utah State	1962
7 Adams, Tony, QB, Utah State	1987
68 Addickes, John, C, Baylor 57 Adibi, Xavier, LB, Virginia Tech 67 Alderman, Grady, T, Detroit	1989
57 Adibi, Xavier, LB, Virginia Tech	2011
67 Alderman, Grady, T, Detroit	1961-74
53 AIEX, KEITH, U, TEXAS ABM	1995
90 Alexander, Derrick, DE, Florida St. 82 Alexander, Derrick, WR, Michigan	1995-98 2002
57 Alexander, Rufus, LB, Oklahoma	2002
57 Alexander, Rufus, LB, Oklahoma 53 Alipate, Tuineau, LB, Washington S	t. 1995
21 Allen, Asher, CB, Georgia	2009-11
21 Allen, Asher, CB, Georgia 69 Allen, Jared, DE, Idaho State	2008-13
25 Allen, Nate, DB, Texas Southern	1976-79
21 Allen, Terry, RB, Clemson	1991-94
84 Allison, Aundrae, WR, East Carolina	2007-08
 Andersen, Morten, K, Michigan St. Anderson, Alfred, RB, Baylor 	2004 1984-91
	1998-02
56 Anderson, Scott, C. Missouri	1974,1976
 Anderson, Scott, C, Missouri Angulo, Richard, TE, West. New Mex. Anno, Sam, LB, USC Araguz, Leo, P, Stephen F. Austin 	2003-05
53 Anno, Sam, LB, USC	1987-88
2 Araguz, Leo, P, Stephen F. Austin	2003
69 Arbubakrr, Hasson, DE, Texas Tech	1984
16 Arceneaux, Emmanuel, WR, Alcorn	State 2011
16 Archer, R.J., QB, William & Mary	2010
 Aromashodu, Devin, WR, Auburn Arrobio, Chuck, T, USC 	2011-12 1966
44/48 Asiata, Matt, RB, Utah	2012-14
58 Ashley, Walker Lee, LB, Penn St. 1	983-88; '90
79 Asper, Mark, T, Oregon	2012
79 Asper, Mark, T, Oregon 45 Athas, Pete, CB, Tennessee 33 Avery, John, RB, Mississippi	1975
33 Avery, John, RB, Mississippi	2003
6/ Awasom, Adrian, UE, North Texas	2011
 Ayanbadejo, Obafemi, FB, San Diego Avodele, Remi, DT, Oklahoma 	
92 Ayodele, Remi, DT, Oklahoma B B B	2011
60 Baca, Jeff, G, UCLA	2013
74 Badger, Brad, G, Stanford	2000-01
77/60 Baker, Al, DE, Colorado State	1988
91 Baker, Chase, DT, Boise State	2013
28 Baker, Rashad, S, Tennesseee	2006
86 Baker, Robert, WR, Auburn	2003
37 Baldwin, Randy, RB, Mississippi	1991
96 Ball, Jerry, DT, SMU 99 Ballard, Christian, DT/DE, Iowa	1997-99 2011-12
85 Ballman, Gary, TE, Michigan St.	1973
30 Banks, Antonio, S. Virginia Tech	1998-00
23 Banvard, Ioe, RB, Texas-El Paso	2013-14
92 Barker, Roy, DT, No. Carolina 33 Barnes, Bill, RB, Wake Forest	1992-95, 00
33 Barnes, Bill, RB, Wake Forest	1965-66
23 Barnes, Tomur, LB, North Texas	
42 Barnett, Harlon, S, Michigan St. 55 Barr, Anthony, LB, UCLA	1996
	1995-96
55 Barr, Anthony, LB, UCLA	1995-96 2014
19 Baskett, Hank, WR, New Mexico	1995-96 2014 2010
19 Baskett, Hank, WR, New Mexico	1995-96 2014 2010
 Baskett, Hank, WR, New Mexico 32/38 Bass, Anthony, DB, Bethune-Cookn Bates, D'Wayne, WR, Northwestern Battle Iim G. Southern Illinois 	1995-96 2014 2010 1an 1998-99 2002-03
 Baskett, Hank, WR, New Mexico 32/38 Bass, Anthony, DB, Bethune-Cookn Bates, D'Wayne, WR, Northwestern Battle Iim G. Southern Illinois 	1995-96 2014 2010 1998-99 2002-03 1963
 Baskett, Hank, WR, New Mexico 32/38 Bass, Anthony, DB, Bethune-Cookn Bates, D'Wayne, WR, Northwestern Battle Iim G. Southern Illinois 	1995-96 2014 2010 1an 1998-99 2002-03
 Baskett, Hank, WR, New Mexico 32/38 Bass, Anthony, DB, Bethune-Cookn Bates, D'Wayne, WR, Northwestern Battle, Jim, C, Southern Illinois Bavaro, David, LB, Syracuse Bayless, Rick, RB, Iowa Fim, S. Morean State 	1995-96 2014 2010 nan 1998-99 2002-03 1963 1992 1989 1979-80
 Baskett, Hank, WR, New Mexico 32/38 Bass, Anthony, DB, Bethune-Cookn Bates, D'Wayne, WR, Northwestern Battle, Jim, C, Southern Illinois Bavaro, David, LB, Syracuse Bayless, Rick, RB, Iowa Fim, S. Morean State 	1995-96 2014 2010 1998-99 2002-03 1963 1992 1989 1979-80 1975-76
 Baskett, Hank, WR, New Mexico 32/38 Bass, Anthony, DB, Bethune-Cookn Bates, D'Wayne, WR, Northwestern Battle, Jim, C, Southern Illinois Bavaro, David, LB, Syracuse Bayless, Rick, RB, Iowa Fim, S. Morean State 	1995-96 2014 2010 1998-99 2002-03 1963 1992 1989 1979-80 1975-76 1967-73
 Baskett, Hank, WR, New Mexico 32/38 Bass, Anthony, DB, Bethune-Cookn Bates, D'Wayne, WR, Northwestern Battle, Jim, C, Southern Illinois Bavaro, David, LB, Syracuse Bayless, Rick, RB, Iowa Fim, S. Morean State 	1995-96 2014 2010 1998-99 2002-03 1963 1992 1989 1979-80 1975-76 1967-73 1980
19 Baskett, Hank, WR, New Mexico 23/28 Bass, Anthony, DB, Bethune-Cookn 85 Batte, JDWayne, WR, Northwestem 93 Battle, Jin, G, Southern Illinois 22 Bayles, Rick, RB, Iowa 47 Baylor, Tim, S, Morgan State 27 Bearmon, Autry, S, East Texas St. 37 Beasley, John, TE, California 63 Bebout, Nick, T, Wyoming 66 Bedsole, Hal, TE, USC	1995-96 2014 2010 198-99 2002-03 1963 1992 1979-80 1975-76 1967-73 1980 1964-66
19 Baskett, Hank, WR, New Mexico 23/28 Bass, Anthony, DB, Bethune-Cookn 85 Bates, D'Wayne, WR, Northwestem 63 Battle, Jim, G, Southern Illinois 2 Bavaro, David, LB, Syracuse 32 Bayless, Rick, RB, Iowa 47 Baylor, Tim, S, Morgan State 27 Beamon, Autry, S, East Texas St. 47 Basley, John, TE, California 63 Bebout, Nick, T, Wyoming 86 Bedsole, Hai, TE, USC 33 Bell, Rick, RB, St, John's, (Minn.)	1995-96 2014 2010 198-99 2002-03 1963 1992 1979-80 1975-76 1967-73 1980 1964-66 1983
 Baskett, Hank, WR, New Mexico 3/28 Bass, Anthony, DB, Bethune-Cookn 85 Batte, JDWayne, WR, Northwestem 93 Battle, Jin, G, Southern Illinois Bavaro, David, LB, Syracuse Baylos, Rick, PB, Iowa Baylos, Tim, S, Morgan State Bearnon, Autry, S, East Texas St. Bebout, Nick, T, Wyoming Bebout, Nick, T, Wyoming Bebout, Nick, T, Synchman, Man, Te, California Bebout, Nick, T, Synchman, State Bebout, Nick, T, Wyoming Bebout, Nick, T, Uyoming Beln, Rick, RB, St. John's, (Minn.) Bennett, Barry, DE, Concordia 	1995-96 2014 2010 1an 1998-99 2002-03 1963 1992 1989 1979-80 1975-76 1967-73 1980 1964-66 1983 1988
 Baskett, Hank, WR, New Mexico 3/28 Bass, Anthony, DB, Bethune-Cookn 85 Batte, JDWayne, WR, Northwestem 93 Battle, Jin, G, Southern Illinois Bavaro, David, LB, Syracuse Baylos, Rick, PB, Iowa Baylos, Tim, S, Morgan State Bearnon, Autry, S, East Texas St. Bebout, Nick, T, Wyoming Bebout, Nick, T, Wyoming Bebout, Nick, T, Synchman, Man, Te, California Bebout, Nick, T, Synchman, State Bebout, Nick, T, Wyoming Bebout, Nick, T, Uyoming Beln, Rick, RB, St. John's, (Minn.) Bennett, Barry, DE, Concordia 	1995-96 2014 2010 1an 1998-99 2002-03 1963 1992 1989 1979-80 1975-76 1967-73 1980 1964-66 1983 1988
 Baskett, Hank, WR, New Mexico 32/38 Bass, Anthony, DB, Bethune-Cookn 85 Batte, DWayne, WR, Northwestem 93 Battle, Jin, G, Southern Illinois Bavrano, David, LB, Syracuse Bayless, Rick, RB, Iowa Bayless, Rick, RB, Iowa Bayless, Rick, RB, Iowa Bealey, Djohn, TE, California Bebout, Nick, T, Wyoming Bell, Rick, RB, St. John's, (Minn.) Bennett, Barry, SP, Controlia Baptisfi 2 Bennett, Barry, SP, no college Bennett, Darren, P, no college Bennett, Bury, Sne, Sinson 	1995-96 2014 2010 1988-99 2002-03 1992 1999 1979-80 1975-73 1980 1967-73 1980 1967-73 1980 1964-66 1983 1988 1988 2084-05 2001-05
 Baskett, Hank, WR, New Mexico Baskett, Hank, WR, Nethune-Cookn Batte, D'Wayne, WR, Northwestem Battle, Jim, G, Southern Illinois Bavaro, David, LB, Syracuse Bayless, Rick, RB, Iowa Bayless, Rick, RB, Iowa Bayless, Rick, RB, Iowa Bayless, Rick, RB, Iowa Beamon, Autry, S. East Texas St. Beasnent, Autry, S. East Texas St. Bebl, RK, RB, St. John's, (Minn.) Bennent, Barry, DE, Concordia Bennett, Barry, S.P. Quachta Baptisi Bennett, Barry, S.P. Quachta Baptisi Bennett, Darren, P, no college Bennett, Michael, RB, Wisconsin Bennett, Barry, St. Pet Dame 	1995-96 2014 2010 1an 1998-99 2002-03 1995 1999 1979-80 1975-76 1967-73 1980 1975-76 1967-73 1980 1976-78 1988 1978-80 1988-10 1984-00 1984-00 1984-00 1984-00 1984-00 1984-00 1984-00 1985-00
 Baskett, Hank, WR, New Mexico 23/28 Bass, Anthony, DB, Bethune-Cookn 85 Battle, Jim, G, Southern Illinois Bavtle, Jin, G, Southern Illinois Bavaro, David, LB, Syracuse Bayless, Rick, RB, Iowa Bayless, Rick, RB, Iowa Bayless, Rick, RB, Iowa Bayless, Rick, RB, Stanger State Beabout, Nick, T, Wyoming Bebout, Nick, T, Wyoming Bebout, Nick, T, Wyoming Benett, Barry, DE, Concordia Bennett, Barry, S., P, Quachita Baptisi Bennett, Barry, S., P, Quachita Baptisi Bennett, Barry, S., P, Quachita Baptisi Bennett, Barry, DE, Concordia Bennett, Barry, DE, Netsonni Sonsith, Pete, LB, Notre Dame Berger, De, CJC, Michigan Tech 	1995-96 2014 2010 1988-99 2002-03 1995- 1889 1979-80 1975-76 1967-73 1980 1967-65 1967-73 1980 1964-66 1983 1988 1984 1984 1984 2004-05 2001-05 1995-00 2011-13
 Baskett, Hank, WR, New Mexico 32/38 Bass, Anthony, DB, Bethune-Cookn 85 Bates, D'Wayne, WR, Northwestem 3 Battle, Jim, G, Southern Illinois 5 Bavaro, David, LB, Syracuse 23 Bayless, Rick, RB, Iowa 47 Baylor, Tim, S, Morgan State 47 Beasley, John, TE, California 48 Bebout, Nick, T, Wyoming 48 Bedsole, Hal, TE, USC 33 Bell, Rick, RB, St. John's, (Minn.) 78 Bennett, Barry, DF, Concordia 12 Bennett, Barry, SP, Quadhia Baptist 2 Bennett, Darren, P, no college 23 Bennett, Markal, RB, Wisconsin 55/S0 Bercich, Pete, LB, Notre Dame 61 Berger, Joe, G/C, Michigan Tech 7 Berger, Mitch, P, Colorado 	1995-96 2014 2010 1988-99 2002-03 1952 1989 1975-76 1967-73 1980 1956-76 1964-66 1983 1988 1988 1984 2004-05 2001-05 1995-00 2011-13 1996-01
 Baskett, Hank, WR, New Mexico 3/28 Bass, Anthony, DB, Bethune-Cookn 85 Battle, Jim, G, Southern Illinois Basttle, Jim, G, Southern Illinois Bavaro, David, I, B, Svracuse Bayless, Rick, RB, Iowa Baylor, Tim, S, Morgan State Beaven, Dahn, TE, California Bebout, Nick, T, Wyoming Bebout, Nick, T, Wyoming Bebout, Nick, T, Wyoming Bebout, Nick, T, Wyoming Benent, Barry, DE, Concordia Bennett, Barry, DE, Concordia Bennett, Michael, RB, Wisconsin Sfol Bercich, Pete, LB, Notre Dame Berger, Micha, P, Clourado Berger, Mich, P, Fresno State 	1995-96 2014 2010 1988-99 2002-03 1963 1992 1989 1979-80 1975-76 1987-73 1980 1967-73 1980 1967-73 1980 1967-73 1988 1983 1988 1983 1988 1974 2004-05 2001-05 1995-00 2011-13 1996-01 2008-11
 Baskett, Hank, WR, New Mexico 3/28 Bass, Anthony, DB, Bethune-Cookn 85 Batte, JDWayne, WR, Northwestem 9 Battle, Jin, G, Southern Illinois Bavaro, David, LB, Syracuse Baylos, Rick, PB, Iowa Baylos, Rick, PB, Iowa Baylor, Tim, S, Morgan State Beabout, Nick, T, Wyoming Bebout, Nick, T, Wyoming Bebout, Nick, T, Wyoming Bebout, Nick, T, Wyoming Benentt, Barry, DE, Concordia Bennett, Barry, DE, Concordia Bennett, Barry, DE, Nocordia Bennett, Barry, DE, Nocordia Bennett, Barry, DE, Concordia Bennett, Michael, RB, Wisconsin Sof So Bercich, Pete, LB, Notte Dame Berger, Micha, P, Cloiroado Berger, Micha, P, Cloiroado Bernard, WR, Fresno State Berrenz, D, Olgorgon Berny, Bo, OB, Oregon Berny, Bb, OB, Oregon 	1995-96 2014 2010 1988-99 2002-03 1963 1992 1989 1979-80 1979-80 1979-80 1979-80 1967-76 1987-73 1980 1967-76 1983-92 2001-05 1995-00 2011-13 1995-01 2008-11 55-67, 73-76
 Baskett, Hank, WR, New Mexico 3/28 Bass, Anthony, DB, Bethune-Cookn 85 Batte, DWayne, WR, Northwestem 93 Battle, Jin, G, Southern Illinois Bavran, David, LB, Syracuse Baytess, Rick, RB, Iowa Baytess, Rick, RB, Iowa Baytess, Rick, RB, Iowa Bealey, Dyhn, TE, California Bebout, Nick, T, Wyoming Bell, Rick, RB, St. John's, (Minn.) Bennett, Barry, SP, Controlia Baytist Bennett, Barry, SP, Controlia Baytist Bennett, Barry, SP, Controlia Bennett, Barry, SP, Controlia Baytist Bennett, Barry, SP, Controlia Bennett, Darren, P, no college Benrett, Barry, SP, Controlia Telenger, G/C, Michigan Tech Berger, Joe, C/C, Michigan Tech Berger, Mitch, P, Colorado Berrain, Bernard, WR, Fresno State Berry, Ray, LB, Baylor Sloyder, Sen, TE, North Carolinia 	1995-96 2014 2010 1988-99 2002-03 1963 1992 1989 1979-80 1979-80 1979-80 1979-80 1967-76 1987-73 1980 1967-76 1983-92 2001-05 1995-00 2011-13 1995-01 2008-11 55-67, 73-76
 Baskett, Hank, WR, New Mexico 3/28 Bass, Anthony, DB, Bethune-Cookn 85 Batte, JDWayne, UR, Northwestem 9 Battle, Jin, G, Southern Illinois Bavaro, David, LB, Syracuse Baylos, Rick, PB, Jowa Baylor, Tim, S, Morgan State Beanon, Autry, S, East Texas St. Beabut, Nick, T., Wyoming Bebout, Nick, T., Wyoming Bebout, Nick, T., Hyoming Bebout, Nick, T., Hyoming Benentt, Barry, DE, Concordia Bennett, Barry, D.F., Concordia Bennett, Barry, D.F., Concordia Bennett, Michael, RB, Wisconsin Bernett, Berrad, WR, Fresno State Bernett, Deread, P., Fresno State Bernert, De, G/C, Michigan Tech Berry, Bob, OB, Oregon Berry, Bub, OB, Oregon Berry, Rus, UB, Baylor Berry, Bub, OB, Oregon Berry, Bub, OB, Oregon Berry, Bub, OB, Oregon Berry, Rus, UB, Baylor Berry, Rus, UB, Baylor 	1995-96 2014 2010 1an 1998-99 2022-03 1993 1979-80 1975-76 1967-73 1980 1975-76 1967-73 1980 1975-77 1985-00 2011-05 1995-00 2011-05 1995-00 2011-13 1996-01 2008-11 2
 Baskett, Hank, WR, New Mexico 32/38 Bass, Anthony, DB, Bethune-Cookn 85 Batte, JDWayne, WR, Northwestem 93 Battle, Jin, G, Southern Illinois Bavaro, David, LB, Syracuse Bayless, Rick, RB, Iowa Bayless, Rick, RB, Iowa Bayless, Rick, RB, Iowa Bayless, Rick, RB, Iowa Beabeut, Nick, T, Wyoming Bebout, Nick, T, Wyoming Bebout, Nick, T, Wyoming Bebout, Nick, T, Wyoming Benett, Barry, DE, Concordia Bennett, Barry, DE, Concordia Bennett, Barry, DF, Oncordia Bennett, Barry, DF, Oncordia Bennett, Barry, DF, Oncordia Bennett, Michael, RB, Wisconsin So Bercich, Pete, LB, Notre Dame Berger, Michael, RB, Visconsin Sersenta, Bernard, WR, Fresno State Bernerd, DB, Baylor Berny, Ray, LB, Baylor Berny, Ray, LB, Baylor Bern, Kany, NR, South Carolina 	1995-96 2014 2010 1an 1998-99 2022-03 1993 1997-80 1975-76 1967-73 1980 1975-76 1967-73 1980 1975-76 1967-73 1980 1975-76 1987-92 2001-05 1995-00 2001-05 1995-00 2001-05 1995-06 1995-06 2001-05 1995-06 2001-05 2000-05 2001-05 2000-05 2000-05 2000-05 2000
 Baskett, Hank, WR, New Mexico 3/28 Bass, Anthony, DB, Bethune-Cookn 5 Battle, Jin, G, Southern Illinois Basttle, Jin, G, Southern Illinois Bavaro, David, LB, Syracuse Baylos, Rick, PB, Jowa Beabut, Nick, T, Wyoming Bebout, Nick, T, Wyoming Bebout, Nick, T, Wyoming Benentt, Barry, DE, Concordia Bennett, Barry, DF, Concordia Bennett, Barry, DF, Concordia Bennett, Barry, DF, Ocnocrdia Bennett, Michael, RB, Wisconsin Berger, Mich, Pete, LB, Notre Dame Berger, Mich, P, Ciolrado Berger, Mich, P, Ciolrado Berger, Mich, P, Ciolrado Berger, Nick, CB, Surgeri Berger, Mich, P, South Carolina Bess, Rivis, CB, Sourina St. Bess, Rivis, CB, Sourina St. Bethea, Ryan, WK, South Carolina Bethea, Ryan, WK, South Carolina 	1995-96 2014 2010 130 1998-99 2002-03 1992-03 1992-03 1992-00 1975-76 1967-73 1980 1975-76 1988-1933 1988 1974 2001-05 2001-05 2001-05 2001-05 2001-05 2001-05 1995-00 2011-13 1995-01 2008-11 2008-11 2008-11 2008-11 2008-11 2008-11 2008-11 2008-11 2008-11 2008-11 2008-11 2008-11 2008-11 2008-11 2008-11 2008-11 2008-11 2002-03 2002-00
 Baskett, Hank, WR, New Mexico 3/28 Bass, Anthony, DB, Bethune-Cookn 5 Battle, Jin, G, Southern Illinois Basttle, Jin, G, Southern Illinois Bavaro, David, LB, Syracuse Baylos, Rick, PB, Jowa Beabut, Nick, T, Wyoming Bebout, Nick, T, Wyoming Bebout, Nick, T, Wyoming Benentt, Barry, DE, Concordia Bennett, Barry, DF, Concordia Bennett, Barry, DF, Concordia Bennett, Barry, DF, Ocnocrdia Bennett, Michael, RB, Wisconsin Berger, Mich, Pete, LB, Notre Dame Berger, Mich, P, Ciolrado Berger, Mich, P, Ciolrado Berger, Mich, P, Ciolrado Berger, Nick, CB, Surgeri Berger, Mich, P, South Carolina Bess, Rivis, CB, Sourina St. Bess, Rivis, CB, Sourina St. Bethea, Ryan, WK, South Carolina Bethea, Ryan, WK, South Carolina 	1995-96 2014 2010 1998-99 1992 1992 1993-90 1973-80 1975-76 1987-73 1980 1975-76 1987-73 1980 1975-76 1987-73 1988 1995-00 2001-05 1985-00 2001-05 1985-00 2001-05 1985-02 2001-05 1987-92 15 2003-04 1982-87 1988 05 tz 2003-04 1982-87 1988 05 tz 2003-04 2002-03 2002-03
 Baskett, Hank, WR, New Mexico 3/28 Bass, Anthony, DB, Bethune-Cookn 5 Battle, Jin, G, Southern Illinois Basttle, Jin, G, Southern Illinois Bavaro, David, LB, Syracuse Baylos, Rick, PB, Jowa Beabut, Nick, T, Wyoming Bebout, Nick, T, Wyoming Bebout, Nick, T, Wyoming Benentt, Barry, DE, Concordia Bennett, Barry, DF, Concordia Bennett, Barry, DF, Concordia Bennett, Barry, DF, Ocnocrdia Bennett, Michael, RB, Wisconsin Berger, Mich, Pete, LB, Notre Dame Berger, Mich, P, Ciolrado Berger, Mich, P, Ciolrado Berger, Mich, P, Ciolrado Berger, Nick, CB, Surgeri Berger, Mich, P, South Carolina Bess, Rivis, CB, Sourina St. Bess, Rivis, CB, Sourina St. Bethea, Ryan, WK, South Carolina Bethea, Ryan, WK, South Carolina 	1955-96 2014 2010 1988-99 2002-03 1953 1953- 1957-76 1957-73 1980 1954-66 1983 1988 1974-200 1985-00 2011-13 1995-00 2011-13 1995-00 2011-13 1995-00 2011-13 1995-00 2011-13 1995-05 1995-00 2011-13 1995-01 2002-03 1988-05 1998-08
 Baskett, Hank, WR, New Mexico 3/28 Bass, Anthony, DB, Bethune-Cookn 8 Battle, Jin, G, Southern Illinois Basttle, Jin, G, Southern Illinois Bavaro, David, I, B, Syracuse Bayless, Rick, RB, Iowa Paylor, Tim, S, Morgan State Beaven, Dahn, TE, California Bebout, Nick, T, Wyoming Bebout, Nick, T, Wyoming Bebout, Nick, T, Wyoming Benent, Barry, DE, Concordia Bennett, Barry, DE, Concordia Bennett, Barry, D, Quachita Baptis Bennett, Michael, RB, Wisconsin Sfo Bercich, Pete, LB, Notre Dame Berger, Mich, P, Colorado Berger, Mich, P, Colorado Bernard, WR, Fresno State Berger, Mich, P, Colorado Bernert, Barrad, WR, Fresno State Berger, Nuch, B, So, Carolina St. Berser, Neu, B, G, Carolina St. Berser, Neu, B, G, Carolina St. Berthe-Thompson, MCLedd, D, Sacremer Berse, Nuth, CH, Colorado Bennett, Bury, CH, Concolina St. Besthei-Thompson, MCLedd, D, Sacremer Birk, Matt, C, Harvard Birk, Matt, C, Harvard 	1955-96 2014 2010 1988-99 2002-03 1952-9 1957-80 1957-76 1967-73 1980 1975-76 1967-73 1980 1975-76 1967-73 1988 1988 1974-06 1987-92 2001-05 2001-05 2001-05 2001-05 2001-05 1987-92 155-67, 73-76 1987-92 1987-92 1988-05 1988-08 1989-09 1988-08 1989-09 1989-09 1989-09 1989-09 1989-09 1989-09 1989-09 1989-09 1989-00 1999-00 199
 Baskett, Hank, WR, New Mexico 23/28 Bass, Anthony, DB, Bethune-Cookn 85 Batte, DWayne, WR, Northwestem 93 Battle, Jin, G, Southern Illinois Bavtaro, David, LB, Syracuse Baytess, Rick, RB, Iowa Baytess, Rick, RB, Iowa Baytess, Rick, RB, Iowa Babtess, Diohn, TE, California Bebout, Nick, T., Wyoming Bebout, Nick, T., Wyoming Bebout, Nick, T., Wyoming Benett, Barry, DE, Concordia Bennett, Barry, DE, Concordia Bennett, Barry, DE, Concordia Bennett, Barry, DE, Concordia Bennett, Barry, DP, Ouchita Baptisti Bennett, Barry, DP, Ouchita Baptisti Bennett, Darren, P, no college Bennett, Michael, RB, Witsonsin Serger, Go, JC, Michigan Tech Berger, Joe, JC, Michigan Tech Berger, G, JC, Michigan Tech Berger, Mitch, P, Colorado Berger, Ne, Old, CB, Oregon Berger, Nary, UB, Baylor Signetha, Senard, WR, Fresno State Benter, Tary, NP, South Carolina Bethel-Thompson, MCleod, 0B, Sacemen Sishop, Bill, DT, North Texas St. Bishop, Bill, DT, North Texas St. 	1955-96 2014 2010 1988-99 2002-03 1953 1953- 1957-76 1957-73 1980 1954-66 1983 1988 1974-200 1985-00 2011-13 1995-00 2011-13 1995-00 2011-13 1995-00 2011-13 1995-00 2011-13 1995-05 1995-00 2011-13 1995-01 2002-03 1988-05 1998-08
 Baskett, Hank, WR, New Mexico 23/28 Bass, Anthony, DB, Bethune-Cookn 85 Batte, JDWayne, WR, Northwestem 9 Battle, Jin, G, Southern Illinois Bavaro, David, LB, Syracuse Baytes, Rick, RB, Iowa Beabeut, Nick, T, Wyoming Bebout, Nick, T, Wyoming Bebout, Nick, T, Wyoming Benett, Barry, DE, Concordia Bennett, Barry, DF, Concordia Bennett, Barry, DF, Concordia Bennett, Barry, DF, Ouachita Baptist Bennett, Barry, P, no college Bennett, Barry, DF, Colorado Berger, Mitch, P, Colorado Berger, Ray, LB, Baylor Storm, Sean, TE, North Carolina Bethei-Thompson, McCled, DB, Sacenson Sifshop, Bill, DT, North Texas St. Bishop, Kith, OB, Wheaton Bishop, Keith, OB, Wheaton Bishop, Keith, OB, Wheaton Bishop, Keith, OB, Wheaton 	1955-96 2014 2010 1988-99 2002-03 1953 1953- 1959-80 1957-80 1967-73 1967-73 1967-73 1980 1964-66 1983 1988 1978-80 1989-00 2001-10 2001-10 2001-10 2001-10 2001-10 2001-10 2001-10 2001-10 2001-10 2001-10 2001-10 2001-10 2001-10 2001-10 2001-10 2001-10 2001-10 2001-10 2001-10 2002-10 20
 Baskett, Hank, WR, New Mexico 23/28 Bass, Anthony, DB, Bethune-Cookn 85 Batte, JDWayne, WR, Northwestem 9 Battle, Jin, G, Southern Illinois Bavaro, David, LB, Syracuse Baytes, Rick, RB, Iowa Beabeut, Nick, T, Wyoming Bebout, Nick, T, Wyoming Bebout, Nick, T, Wyoming Benett, Barry, DE, Concordia Bennett, Barry, DF, Concordia Bennett, Barry, DF, Concordia Bennett, Barry, DF, Ouachita Baptist Bennett, Barry, P, no college Bennett, Barry, DF, Colorado Berger, Mitch, P, Colorado Berger, Ray, LB, Baylor Storm, Sean, TE, North Carolina Bethei-Thompson, McCled, DB, Sacenson Sifshop, Bill, DT, North Texas St. Bishop, Kith, OB, Wheaton Bishop, Keith, OB, Wheaton Bishop, Keith, OB, Wheaton Bishop, Keith, OB, Wheaton 	1955-96 2014 2010 1988-99 1953- 1953 1952- 1953- 1957-76 1957-73 1980 1975-76 1957-73 1980 1955-76 1988- 1938-00 2004-05 2002-03 1985-00 2002-03 1985-00 2002-03 1985-00 2002-03 1985-00 2004-05 2002-03 1985-00 2004-05 2002-03 1988-05 2004-05 2002-03 1985-06 2002-03 1985-06 2002-03 1985-06 2002-03 1987-05 2002-03 1987-05 2002-03
 Baskett, Hank, WR, New Mexico 23/28 Bass, Anthony, DB, Bethune-Cookn 85 Batte, JDWayne, WR, Northwestem 93 Battle, Jin, G, Southern Illinois Bavaro, David, LB, Syracuse Bayless, Rick, RB, Iowa Bayless, Rick, RB, Iowa Bayless, Rick, RB, Iowa Bayless, Rick, RB, Iowa Beabeut, Nick, T, Wyoming Bebout, Nick, T, Wyoming Bebout, Nick, T, Wyoming Benett, Barry, DE, Concordia Benentt, Barry, DF, Oncordia Bennett, Barry, DF, Concordia Bennett, Barry, DF, Oncordia Bennett, Barry, DF, Oncordia Bennett, Barry, DF, Oncordia Bennett, Bary, DF, Olorado Berger, Mitch, P, Rolorado Berger, D, C/C, Michigan Tech Berger, Nitch, P, Colorado Berger, Ray, JB, Saylor Bernard, WR, Ferso State Bernert, Baylor Berger, Ray, NW, South Carolina Bethel-Thompson, McLed, Saylor Besthel-Thompson, McLed, Sayamer Bishap, Bilh, DT, North Texas St. Bishop, Berth, DE, My Mexton Bishap, Beth, DR, Wheaton Bishap, Leth, DR, Blanka, Bu, Winas State Balari, Yu, LT, Okaloma State 	1955-96 2014 2010 1an 1998-99 2002-03 1953 1953-80 1957-80 1957-76 1967-73 1980 1967-73 1980 1967-73 1980 1967-73 1988 1988 1988 1988 1974-05 1985-00 2001-05 2001-05 2001-05 2001-05 2001-05 2001-05 1987-92 2002-03 2002-03 1988-08 1998-08 1988-08 2012-08 1988-08 1989-08 1999-08
 Baskett, Hank, WR, New Mexico 23/28 Bass, Anthony, DB, Bethune-Cookn 85 Batte, JDWayne, WR, Northwestem 9 Battle, Jin, G, Southern Illinois Bavaro, David, LB, Syracuse Baytes, Rick, RB, Iowa Beabeut, Nick, T, Wyoming Bebout, Nick, T, Wyoming Bebout, Nick, T, Wyoming Benett, Barry, DE, Concordia Bennett, Barry, DF, Concordia Bennett, Barry, DF, Concordia Bennett, Barry, DF, Ouachita Baptist Bennett, Barry, P, no college Bennett, Barry, DF, Colorado Berger, Mitch, P, Colorado Berger, Ray, LB, Baylor Storm, Sean, TE, North Carolina Bethei-Thompson, McCled, DB, Sacenson Sifshop, Bill, DT, North Texas St. Bishop, Kith, OB, Wheaton Bishop, Keith, OB, Wheaton Bishop, Keith, OB, Wheaton Bishop, Keith, OB, Wheaton 	1955-96 2014 2010 1988-99 1953- 1953 1952- 1953- 1957-76 1957-73 1980 1975-76 1957-73 1980 1955-76 1988- 1938-00 2004-05 2002-03 1985-00 2002-03 1985-00 2002-03 1985-00 2002-03 1985-00 2004-05 2002-03 1985-00 2004-05 2002-03 1988-05 2004-05 2002-03 1985-06 2002-03 1985-06 2002-03 1985-06 2002-03 1987-05 2002-03 1987-05 2002-03

20 Blue, Greg, S, Georgia 2006 74 Bobo, Orlando, G, NE Louisiana 1997-98 92/96 Boireau, Michael, DE, Miami (FL) 2000 1968-69 66 Bolin, Bookie, G. Mississippi 9 Bollinger, Brooks, QB, Wisconsin 2006-07 60 Bolston, Conrad, DT, Maryland 2007 3 Bomar, Rhett, QB, Sam Houston St. 2010 13 Bono, Steve, QB, UCLA 1985-86 27 Booker, Lorenzo, RB, Florida State 2010-11 Boone, David, DE, East. Michigan 1974 71 4 Booty, John David, QB, USC 2008 8 Bouman, Todd, OB, St. Cloud State 1997-02 Bowie, Larry, G, Purdue 61 1962-68 62 Boyd, Brent, G, UCLA 1980-86 36 Boyd, Malik, CB, Southern 1994 80 Boylan, Jim, WR, Washington St. 26 Bradford, Ronnie, S, Colorado 1963 2002 50 Brady, Jeff, LB, Kentucky 1995-97 61 Bramlett, Don, DT, Carson-Newman 1987 Braxton, David, LB, Wake Forest 1989-90 75 Breitenstein, Bob, T, Tulsa 1967 42 Brewer, Jack, S, Minnesota 2002-03 5 Bridgwater, Teddy, QB, Louisville 2014 4 Brien, Doug, K, California 43/54 Briggs, Greg, S, Texas Southern 84 Brim, James, WR, Wake Forest 2002 1997-98 1987 44 Brim, Michael, CB, Virginia Union 1989-90 54 Brinkley, Jasper, LB, South Carolina 2009-12,'14 6 Brister, Bubby, QB, NE Louisiana 2000 28 Britt, Charlie, S, Georgia 1964 91 Bromell, Lorenzo, DE, Clemson 2002 30 Brown, Bill, RB, Illinois 1962-74 22 Brown, Ivory Lee, RB, Ark.- Pine Bluff 1993 80 Brown, Larry, WR, Mankato State 1987 86 Brown, Norris, TE, Georgia 1983 Brown, Pat, T, Central Florida 2010-11 79 33 Brown, Ralph, CB, Nebraska 2004-05 1994-96 52 Brown, Richard, LB, San Diego St. Brown, Robert, TE, Alcorn A&M
 Brown, Ted, RB, North Carolina St. 1971 1979-86 24 Brown, Terry, S, Oklahoma St. 1972-75 47 Browner, Joey, S, USC 1983-91 82 Bruer, Bob, TE, Mankato State 1980-84 24 Brune, Larry, S, Rice 13 Brune, Dave, P, Moraine Valley 20 Bryant, Bobby, CB, South Carolina 94 Bryant, Tim, LB, So. Mississippi 1980 1987 1967-80 1987 74 Buetow, Bart, T, Minnesota 1976-77 75 Bundra, Mike, DT, USC 1964 91 Burrough, John, DE, Wyoming 1999-00 36/27Burton, Brandon, CB, Utah 2011-12 71 Burton, Derek, T, Oklahoma St. 1987 86/11Burton, Stephen, WR, West Texas A&M 2011-12 81 Burleson, Nate, WR, Nevada 2003-05 22 Butler, Billy, S/RB, Tenn.-Chattanooga 1962-64 31 Butler, Duane, S, Illinois State 1997-98 66 Byers, Ken, G, Cincinnati 1964-66 60 Bykowski, Carter, T, Iowa State 2014 <u>C C C</u> 53 Caesar, Ivan, LB, Boston College 1991 23 Caleb, Jamie, RB, Grambling 1961 23 Calland, Lee, CB, Louisville 1963-65 85 Camarillo, Greg, WR, Stanford 2010-11 55 Campbell, John, LB, Minnesota 1963-64 16 Campbell, Kelly, WR, Georgia Tech 2002-04 17 Cappleman, Bill, QB, Florida St. 1970 89 Carlson, John, TE, Notre Dame 65 Carman, Jon, T, Georgia Tech 2012-13 2002 40 Carpenter, Preston, TE, Arkansas 1966 36 Carpenter, Ron, S, Miami (Ohio) 1993 84 Carroll, Jay, TE, Minnesota 1985 81 Carter, Anthony, WR, Michigan 80 Carter, Cris, WR, Ohio State 1985-93 1990-01 21 Carter, Dale, CB, Tennessee 2001 Carter, Jason, WR, Texas A&M 11 2006 22/37 Carter, Tyrone, S, Minnesota 2000-02 56 Carson, Malcolm, G, Tenn.-Chatt. 1984 44 Casper, Dave, TE, Notre Dame 1983 16 Cassel, Matt, QB, USC 2013-14 48/89 Cercone, Matt, TE, Arizona St. 2000-02 87 Chamberlain, Byron, TE, Wayne St. 2001-02 23/34 Chapman, Doug, RB, Marshall 2000-03 25 Charles, John, S, Purdue 1970 Chavous, Corey, S/CB, Vanderbilt 2002-05 21 Chealander, Hal, QB, Mississippi St. 16 1974 36 Christopherson, Jim, K/LB, Concordia 1962 62 Christy, Jeff, C, Pittsburgh 1993-99 50 Chukwurah, Patrick, LB/DE, Wyoming 2001-02 50/54 Ciurciu, Vinny, LB, Boston College 2007-08 12 Clabo, Neil, P, Tennessee 1975-77 Claiborne, Chris, LB, USC 2003-04 55 33 Clark, Jesse, RB, Arkansas 1989-90 89 Clark, Kenny, WR, Central Florida 2003-04 71 Clarke, Ken, DT, Syracuse 1989-91

81 Clarke, Leon, WR, USC	1963
92 Clemons, Duane, DE, California	1996-99
26 Cobb, Marvin, S, USC	1980
26 Cobb, Marvin, S, USC 63 Cobb, Robert, DE, Texas 89 Coffman, Paul, TE, Kansas St.	1984
89 Coffman, Paul, TE, Kansas St.	1988
57 Cole, Audie, LB, North Carolina State	2012-14
92 Cole, Colin, DT, Iowa	2003
37 Coleman, Al, CB, Tennessee St.	1967
91 Coleman, Dan, DE, Murray St.	1987
8 Coleman, Greg, P, Florida A&M 99/93 Colinet, Stalin, DE, Boston College 19	19/8-8/
59/93 Colline L, Stalin, DE, Boston College IS	19/-99, UI
 Jos Conner, Joanni, De Dostoffer, Jonge L. Collins, Divight, WR, Pittsburgh Collins, Fabray, LB, So. Illinois Colter, Jeff, CB, Kansas Conter, Billy, C, Vrignia Tech Zoraty, Billy, C, Nignia Tech Conter, Deng T, Nuew Marine 	2001 1984
59 Collins Eshray LB So Illinois	1987
43 Colter leff CB Kansas	1984
63 Conaty, Billy, C. Virginia Tech	2004
20/31 Cook, Chris, CB, Virginia	2010-13
62 LOOK, RVall, T. New Mexico	2006-10
20 Cooks, Kerry, S, Iowa 87 Cooper, Adrian, TE, Oklahoma	1998
87 Cooper, Adrian, TE, Oklahoma	1994-95
68 Cooper, Jon, C, Oklahoma	2009-10
50 Cooper, Marquis, LB, Washington	2006
63 Cornish, Frank, C. UCLA	1994
 Lortez, Jose, K, Uregon State 	2003-04
95 Council, Keith, DE, Hampton	1999
55 Cowart, Sam, LB, Florida State	2005
	1963-77
33 Craig, Roger, RB, Nebraska	1992-93
 Craig, Reger, RB, Nebraska Craig, Steve, TE, Northwestern Crawford, Brian, T, Western Oregon Crichton, Scott, DE, Oregon State Crockett Henri LB, Elorido State 	1974-78
73 Lrawford, Brian, T, Western Uregon	2001
95 Cricnton, Scott, DE, Uregon State	2014
JZ CIUCKELL, HEIIII, LD, HUHUd JLALE	2002-03
 Crumpler, Carlester, TE, E. Carolina Culpepper, Brad, DT, Florida 	1999 1992-93
	1992-93
12/11 Culpepper, Daunte, QB, UCF 71 Culpepper, Ed, DT, Alabama	1961
71 Culpepper, Ed, DT, Alabama	1979
 Cunningham, Doug, WR, Rice Cunningham, Randall, OB, UNLV Cunningham, Rick, T, Texas AGM Cuczo, Gary, OB, Virginia Curtis, Travis, S, West Virginia 	1997-99
67 Cunningham Pick T Tevas A&M	1995
15 Cunzzo Garv OB Virginia	1968-71
49 Curtis, Travis, S. West Virginia	1989
DDD	
71/75 Dafney, Bernard, G, Tennessee	1992-94
84 Dale, Carroll, WR, Virginia Tech	1973
50 Dalton, Antico, LB, Hampton	1999
63 Daniels, Brian, G, Colorado 69 Daniels, LeShun, G, Ohio State	2007
CO. Donielo LoChun C. Ohio State	1997
op Dameis, Leonum, G, Onio State	1997
	1977-83
	1977-83 1998
	1977-83 1998 1987
	1977-83 1998 1987 1994
	1977-83 1998 1987 1994 1966-72
7 Danmeier, Rick, K, Sloux Falls 32/25 Darden, Tony, CB, Texas Tech 82 Daugherty, Ron, WR, Northeastern 34 Davis, Brian, CB, Nebraska 71 Davis, Doug, T, Kentucky 5 Davis, Creg, K, The Citadel	1977-83 1998 1987 1994 1966-72 1997
7 Danmeier, Rick, K, Sloux Falls 32/25 Darden, Tony, CB, Texas Tech 82 Daugherty, Ron, WR, Northeastern 34 Davis, Brian, CB, Nebraska 71 Davis, Doug, T, Kentucky 5 Davis, Creg, K, The Citadel	1977-83 1998 1987 1994 1966-72 1997 1998
7 Danmeier, Rick, K., Sioux Falls 3/2/5 Darden, Tony, CB, Texas Tech 82 Daugherty, Ron, WR, Northeastern 34 Davis, Brian, CB, Nebraska 71 Davis, Doug, T, Kentucky 5 Davis, Greg, K., The Citadel 63 Davis, Isaac, C, Arkansas 86 Davis, John, TE, Emporia St.	1977-83 1998 1987 1994 1966-72 1997 1998 2000
7 Danmeler, Rick, K. Sioux Falls 32/25 Darden, Tony, CB, Texas Tech 82 Daugherty, Ron, WR, Northeastern 34 Davis, Bran, CB, Nebraska 71 Davis, Doug, T, Kentucky 5 Davis, Greg, K. The Citadel 63 Davis, Isaac, G, Arkanasa 86 Davis, John, TE, Emporia St. 17/86 Davis, Nick, WR, Wisconsin	1977-83 1998 1987 1994 1966-72 1997 1998 2000 2002-03
7 Danmeier, Rick, K., Sioux Falls 32/25 Darden, Tony, C. Freas Tech 82 Daugherty, Ron, WR, Northeastern 34 Davis, Brian, CB, Nebraska 71 Davis, Doug, T, Kentucky 5 Davis, Greg, K., The Citadel 63 Davis, Jaac, G, Arkanasa 86 Davis, John, TE, Emporia St. 17/86 Davis, Nick, WR, Wisconsin 58/50 Davis, Rod, LB, Southern Miss.	1977-83 1998 1987 1994 1966-72 1997 1998 2000 2002-03 2004-06
7 Danmeler, Rick, K. Sioux Falls 32/25 Darden, Tony, CB, Texas Tech 82 Daugherty, Ron, WR, Northeastern 34 Davis, Bran, CB, Nebnaska 71 Davis, Daug, T, Kentucky 5 Davis, Greg, K., The Citadel 63 Davis, Isaac, G, Arkanasa 86 Davis, John, TE, Emporia St. 17/86 Davis, Nick, WR, Wisconsin 58/50 Davis, Rod, LB, Southern Miss. 4 Davecon Dale K. F. Kenturky.	1977-83 1998 1987 1994 1966-72 1997 1998 2000 2002-03 2004-06 1987
7 Danmeler, Rick, K. Sioux Falls 32/25 Darden, Tony, CB, Texas Tech 82 Daugherty, Ron, WR, Northeastern 34 Davis, Bran, CB, Nebnaska 71 Davis, Daug, T, Kentucky 5 Davis, Greg, K., The Citadel 63 Davis, Isaac, G, Arkanasa 86 Davis, John, TE, Emporia St. 17/86 Davis, Nick, WR, Wisconsin 58/50 Davis, Rod, LB, Southern Miss. 4 Davecon Dale K. F. Kenturky.	1977-83 1998 1987 1994 1966-72 1997 1998 2000 2002-03 2004-06 1987 1973
7 Danmeler, Rick, K. Sioux Falls 32/25 Darden, Tony, CB, Texas Tech 82 Daugherty, Ron, WR, Northeastern 34 Davis, Davig, T, Kentucky 5 Davis, Greg, K. The Citadel 63 Davis, Isaac, G, Arkanass 86 Davis, John, TE, Emporia St. 17/86 Davis, Nick, WR, Wisconsin 58/50 Davis, Rod, LB, Southern Miss. 4 Davecon Dale K. F. Kenturky.	1977-83 1998 1987 1994 1966-72 1997 1998 2000 2002-03 2004-06 1987 1973 2011-13
 Danmeier, Rick, K., Sioux Falls Z/25 Darden, Tony, CB, Texas Tech Daugherty, Ron, WR, Northeastern Davis, Doug, T, Kentucky Davis, Joag, T, Kentucky Davis, Joac, G, Arkanasa Bavis, Jasa, G, Arkanasa Bavis, Jasa, G, Arkanasa Bavis, John, TE, Emporia St. T/86 Davis, Nick, VM, Wisconsin S/95 Davis, Rod. LB, Southern Miss. Dawson, Rolet, K. E. Kentucky Bawson, Anett, WR, Florida St. Dean, Larry, LB, Valdosta St. Dean, Lary, LB, Valdosta St. Dean, St. 	1977-83 1998 1987 1994 1966-72 1997 1998 2000 2002-03 2004-06 1987 1973 2011-13 1964
 Danmeler, Rick, K., Sioux Falls Z/25 Darden, Tony, CB, Texas Tech Daugherty, Ron, WR, Northeastern Davis, Doug, T, Kentucky Davis, Joag, T, Kentucky Davis, Joag, T, Kentucky Davis, Jsac, G, Arkanass Davis, Jsac, G, Arkanass Davis, John, TE, Emporia St. T/86 Davis, Nick, VR, Wisconsin S/95 Davis, Nick, VR, Wisconsin S/95 Davis, Nick, VR, Visconsin Signason, Alex, K., Kentucky Dawson, Rod. LB, Southern Miss. Dean, Larry, LB, Valdosta St. Deean, Ed, S, Wichta DeGeare, Chris, G, Wake Forest DeR K, SKC 	1977-83 1998 1987 1994 1966-72 1998 2000 2002-03 2004-06 1987 1973 2011-13 1964 2010
 Danmeler, Rick, K., Sioux Falls Z/25 Darden, Tony, CB, Texas Tech Daugherty, Ron, WR, Northeastern Davis, Doug, T, Kentucky Davis, Joag, T, Kentucky Davis, Joag, T, Kentucky Davis, Jsac, G, Arkanass Davis, Jsac, G, Arkanass Davis, John, TE, Emporia St. T/86 Davis, Nick, VR, Wisconsin S/95 Davis, Nick, VR, Wisconsin S/95 Davis, Nick, VR, Visconsin Signason, Alex, K., Kentucky Dawson, Rod. LB, Southern Miss. Dean, Larry, LB, Valdosta St. Deean, Ed, S, Wichta DeGeare, Chris, G, Wake Forest DeR K, SKC 	1977-83 1998 1987 1994 1966-72 1997 1998 2000 2002-03 2004-06 1987 1973 2011-13 1964 2010 1992-95
 Danmeler, Rick, K., Sioux Falls Z/25 Darden, Tony, CB, Texas Tech Daugherty, Ron, WR, Northeastern Davis, Gina, CB, Nebraska Davis, Gueg, T., Kentucky Davis, Gueg, K., The Citadel Davis, Isaar, G, Arkanasa Davis, John, TE, Emporia St. T/86 Davis, Nick, VR, Witsconsin TS/85 Davis, Nick, VR, Witsconsin Solavis, Nick, VR, Witsconsin Davis, Nick, VR, Witsconsin Davis, Rod, LB, Southern Miss. Dawson, Rhett, WR, Florida St. Dean, Lary, LB, Valdocta St. Deane, Cark, LB, VSC Delaney, Jardd, WR, TCU Delaney, Jardd, WR, TCU South Carlina 	1977-83 1998 1997 1997 1997 1998 2000 2002-03 2004-06 1987 1973 2011-13 1964 2010 1992-95 1985-98
 Danmeier, Rick, K., Sioux Falls Z/25 Darden, Tony, C.B., Texas Tech Daugherty, Ron, WR, Northeastern Davis, Brian, C.B., Nebraska Davis, Doug, T., Kentucky Davis, Creg, K., The Citadel Davis, Jasar, G., Arkannasa Bavis, Jasar, G., Arkannasa Bavis, John, TE, Emporia St. T/86 Davis, Nick, VM, Witsonsin S/SD Davis, Rod, LB, Southern Miss. Dawson, Dale, K. E. Kentucky Dawson, Rhett, WR, Florida St. Dean, Larry, LB, Valdosta St. Deceare, Chris, G., Wake Forest Deleney, Larod, WR, TCU Delang, Creg, TE, North Carolina Deteng, Calvin, WR, Anizona St. 	1977-83 1998 1997 1994 1966-72 1997 1998 2000 2002-03 2004-06 1987 1973 2011-13 1964 2010 1992-95 1989 1995-95 1989
 Danmeler, Rick, K., Sioux Falls Z/25 Darden, Tony, CB, Texas Tech Daugherty, Ron, WR, Northeastern Davis, Dray, K., Kentucky Davis, Gueg, K., The Citadel Davis, Isaar, G., Arkanasa Davis, John, TE, Emporia St. T/86 Davis, Nick, VR, Witsonsin S/95 Davis, Nick, VR, Witsonsin Tary, B., Valdota St. Dawon, Rhett, WR, Florida St. Dean, Ted, S., Wichita Dean, Ted, S., Wichita Dean, Cent, LB, USC Delaney, Jarod, WR, TCU Delaney, Jardd, WR, TCU Delaney, Carl, RB, Missouri Demery, Calvin, WR, Arizona St. Demery, Calvin, WR, Arizona St. 	1977-83 1998 1997 1994 1966-72 1997 1998 2000 2002-03 2004-06 1987 1973 2011-13 1964 2010 1992-95 1989 1995-98 1972 1967-68
 Danmeier, Rick, K., Sioux Falls Z/25 Darden, Tony, CB, Texas Tech Daugherty, Ron, WR, Northeastern Davis, Brian, CB, Nebraska Tavis, Bran, CB, Nebraska Davis, Greg, K., The Citadel Davis, Issac, G, Arkannsas Davis, Josa, T., Kentucky Davis, John, TE, Emporia St. T/86 Davis, Nick, VR, Wisconsin S/250 Davis, Nck, LB, Southern Miss. Dawson, Abett, WR, Florida St. Dean, Larry, LB, Valdosta St. Dean, Carry, LB, Valdosta St. Deane, Chris, G, Wake Forest Dellaney, Jarrod, WR, TCU Delaney, Calvin, WR, Arizona St. Denny, Earl, Missouri Denny, Calvin, WR, Anizona St. Denny, Calvin, WR, Missouri Denny, Calvin, WR, Anizona St. Denny, Calvin, WR, Anizona St. Denny, Calvin, WR, Anizona St. Denny, Calvin, WR, Missouri Denny, Alw R, Florida ARM 	1977-83 1998 1997 1994 1966-72 1998 2000 2002-03 2004-06 1987 1957 2011-13 1964 2010 1992-95 1985-98 1972 1967-68
 Danmeier, Rick, K., Sioux Falls Z/25 Darden, Tony, CB, Texas Tech Daugherty, Ron, WR, Northeastern Davis, Brian, CB, Nebraska Tavis, Bran, CB, Nebraska Davis, Greg, K., The Citadel Davis, Issac, G, Arkannsas Davis, Josa, T., Kentucky Davis, John, TE, Emporia St. T/86 Davis, Nick, VR, Wisconsin S/250 Davis, Nck, LB, Southern Miss. Dawson, Abett, WR, Florida St. Dean, Larry, LB, Valdosta St. Dean, Carry, LB, Valdosta St. Deane, Chris, G, Wake Forest Dellaney, Jarrod, WR, TCU Delaney, Calvin, WR, Arizona St. Denny, Earl, Missouri Denny, Calvin, WR, Anizona St. Denny, Calvin, WR, Missouri Denny, Calvin, WR, Anizona St. Denny, Calvin, WR, Anizona St. Denny, Calvin, WR, Anizona St. Denny, Calvin, WR, Missouri Denny, Alw R, Florida ARM 	1977-83 1998 1987 1994 1966-72 1997 2002-03 2004-06 1987 1973 2011-13 1964 2011 1992-95 1989 1995-98 1972 1967-68 1971 1961-64
 Danmeier, Rick, K., Sioux Falls Z/25 Darden, Tony, CB, Texas Tech Daugherty, Ron, WR, Northeastern Davis, Daug, T, Kentucky Davis, Joaug, T, Kentucky Davis, Joaug, T, Kentucky Davis, Jasar, G, Arkannass Bavis, Jasar, G, Arkannass Davis, Nick, WR, Wissonsin S/96 Davis, Nick, WR, Wissonsin S/95 Davis, Nick, WR, Wissonsin S/95 Davis, Net, VL, W, Wissonsin Davis, Nick, WR, Vissonsin Davis, Net, VL, W, Wissonsin Davis, Net, VL, W, Wissonsin Davis, Net, VL, W, Wissonsin Davis, Rod, LB, Southern Miss. Dean, Larry, LB, Valdosta St. Dean, Larry, LB, Valdosta St. Deeare, Chris, G, Wake Forest Delaney, Jardd, VR, TCU DeLaney, Cag, TE, North Carolina Demery, Calvin, WR, Arizona St. Denton, Bob, DE, Pacific Dearb, Dav, BW, Washington 	1977-83 1998 1987 1994 1966-72 1998 2000 2002-03 2004-06 1987 1973 2011-13 1964 2010 1992-95 1989 1992-95 1989 1992-95 1989 1972 1967-68 1971 1961-64
 Danmeler, Rick, K., Sioux Falls Z/25 Darden, Tony, CB, Texas Tech Daugherty, Ron, WR, Northeastern Davis, Dira, CB, Nebraska Davis, Dirag, T., Kentucky Davis, Jora, T., Kentucky Davis, Jora, T., Kentucky Davis, Jora, T., Kentucky Davis, Jorn, TE, Emporia St. 17/86 Davis, Nick. VIR, Witsconsin S8/50 Davis, Nick. VIR, Witsconsin S9/50 Davis, Nick. VIR, Witsconsin S9/50 Davis, Nick. VIR, Witsconsin Davis, Nick. VIR, Witsconsin Davis, Nick. VIR, Witsconsin Davis, Rod, LB, Southern Miss. Dawson, Rhett, WR, Florida St. Dean, Ted, S, Wichita Declong, Creg, TE, North Carolina Demery, Calvin, WR, Arizona St. Denson, AI, WR, Florida A&M Denton, Bob, DE, Pacific Derby, Dean, Bb, Washington To Berch, Sevin CB, California 	1977-83 1998 1987 1994 1966-72 1997 2000 2002-03 2004-06 1987 1973 2011-13 1964 20110 1992-95 1989 1995-98 1972 1967-68 1971 1961-64 1961-62 1999
 Danmeler, Rick, K., Sioux Falls Z/25 Darden, Tony, CB, Texas Tech Daugherty, Ron, WR, Northeastern Davis, Gina, (CB, Nebraska Davis, Gueg, K., The Citadel Davis, Gueg, K., The Citadel Davis, Gueg, K., The Citadel Davis, Siaar, G., Arkanasa Bavis, John, TE, Emporia St. T/86 Davis, Nick, VR, Witsonsin TS/86 Davis, Nick, VR, Witsonsin S/95 Davis, Rod, LB, Southern Miss. Dawson, Rhett, WR, Florida St. Dean, Lary, LB, Valdosta St. Dean, Ted, S, Wichita DeBeare, Chris, G, Wake Forest Delaney, Jardd, WR, TCU Delaney, Care, TE, North Carolina Denson, Al, WR, Florida AEM Denson, Al, WR, Florida AEM Denson, Al, WR, Florida AEM Denton, Bob, DE, Pacific Derkin, E, Kevin, CB, California Dekin, B, Washington Devine, Kevin, CB, California Dekin, B, Noth Dakota St. 	1977-83 1998 1987 1994 1966-72 1997 1998 2000 2002-03 2004-06 1987 1973 2011-13 1964 2010 1992-95 1989 1975-98 1977 1961-64 1961-62 1989 1987
 Danmeler, Rick, K., Sioux Falls Z/25 Darden, Tony, CB, Texas Tech Daugherty, Ron, WR, Northeastern Davis, Brian, CB, Nebraska Tavis, Brian, CB, Nebraska Davis, Greg, K., The Citadel Davis, Issac, G, Arkansas Davis, Josa, T., Kentucky Davis, Josa, C., Hensmass Davis, John, TE, Emporia St. T/86 Davis, Nick, VR, Wisconsin S/50 Davis, Rod, LB, Southern Miss. Dawson, Rhett, WR, Florida St. Dean, Larry, LB, Valdosta St. Deane, C., Ku, Sudwe Forest Delaney, Jarod, WR, TCU Delaney, Calvin, WR, Arizona St. Delaney, Calvin, WR, Anizona St. Denn, Calvin, WR, Anizona St. Denny, Calvin, WR, Anizona St. Denny, Calvin, WR, Anizona St. Denny, Calvin, BM, Mashurida ABM Denton, Bob, DE, Pacific Derky, Dean, DB, Washington Therwin, Kevin, CB, California Dick, Jim, HS, North Dakota St. Dick, Jim, HS, North Dakota St. 	1977-83 1998 1987 1994 1966-72 1997 2002-03 2004-06 1987 2010-1997 2011-13 1964 2010 1992-95 1989 1995-98 1995-98 1997-98 1967-68 1967-64 1961-70 1961-70
 Danmeler, Rick, K., Sioux Falls Z/25 Darden, Tony, CB, Texas Tech Daugherty, Ron, WR, Northeastern Davis, Dira, CB, Nebraska Davis, Cineg, K., The Citadel Davis, Leag, K., The Citadel Davis, Jisaar, C, Arkanasa Davis, Jisaar, C, Arkanasa Davis, Jisaar, C, Arkanasa Davis, John, TE, Emporia St. T/86 Davis, Nick, VR, Witsonsin TS/85 Davis, Nick, VR, Witsonsin Systoma Dale, K., Erkentucky Dawson, Rhett, WR, Florida St. Dean, Larry, LB, Valdocta St. Dean, Jack, LB, Suthern Miss. Deane, Carky, G, Wake Forest Delaney, Jardd, WR, TCU Delaney, Jardd, WR, TCU Delaney, Carl, RB, Missouri Denton, Bob, DE, Pacific Derton, Bob, DE, Pacific Derton, Bob, DE, Pacific Derton, Bob, DE, Pacific Derton, Bob, DE, Pacific Deirle, Kevin, CB, California Dickson, Paul, JT, Baylor Dickson, Paul, JT, Baylor Dilk, Sout T, Memphis 	1977-83 1998 1987 1994 1966-72 1997 1998 2000 2002-03 2004-06 1987 2011-13 1964 2011-03 1964 2011-01 1929-95 1975-98 1975-98 1977-68 1971 1961-64 1961-62 1999 1987 1966-70 1996-77
 Danmeler, Rick, K., Sioux Falls Z/25 Darden, Tony, CB, Texas Tech Daugherty, Ron, WR, Northeastern Davis, Doug, T, Kentucky Davis, Joag, T, Kentucky Davis, Joag, T, Kentucky Davis, Jsac, G, Arkanass Bavis, Jsac, G, Arkanass Bavis, Jsac, G, Arkanass Bavis, Nick, VR, Wissonsin S/96 Davis, Nick, VR, Wissonsin S/95 Davis, Rod, LB, Southern Miss. Dawson, Abet, W. E, Kentucky Dawson, Abet, W. E, Kentucky Dawson, Abet, W. E, Kentucky Dawson, Abet, W. K., Florida St. Dean, Larry, LB, Valdosta St. Deean, Chris, G, Wake Forest Delaney, Jardd, WR, TCU Delaney, Lardy, W., Arizona St. Denny, Earl, RM, Missouri Denton, Bob, DE, Pacific Dervine, Kevin, CB, California Dick, Jim, LB, North Dakota St. Dick, Jim, UB, North Dakota St. Dickson, Paul, DT, Baylor Dill, Scott, T, Memphis Daving, Calvin, WR, Antona St. Dill, Scott, T, Memphis 	1977-83 1998 1987 1994 1966-72 2004-06 1987 20004-06 1987 1973 2004-06 1987 1973 2011-13 1964 2010 1992-95 1989 1995-98 1972 1967-68 1971 1961-64 1961-64 1961-70 1996-97 1966-77 1966-97
 Danmeler, Rick, K., Sioux Falls Z/SD Janden, Tony, CB, Texas Tech Daugherty, Ron, WR, Northeastern Davis, Dira, CB, Nebraska Davis, Gueg, T., Kentucky Davis, Gueg, K., The Citadel Davis, Isaar, C, Arkanasa Davis, John, TE, Emporia St. T/86 Davis, Nick, VR, Witsonsin TS/85 Davis, Nick, VR, Witsonsin S/95 Davis, Nick, VR, Witsonsin Tary, LB, Valdotat St. Dean, Tary, LB, Yaldotat St. Dean, Ted, S., Wichita Dean, Ted, S., Wichita Dean, Lary, LB, Valdotat St. Dean, Lary, LB, Valdotat St. Dean, Lary, LB, Valdotat St. Delaney, Jarod, WR, TCU Delaney, Jardd, WR, TCU Delaney, Carl, RB, Missouri Denson, Al, WR, Florida A&M Denton, Bob, DE, Facific Derby, Dean, DB, Washington Derivne, Kevin, CB, Callfornia Dickson, Paul, D., T, Baylor Dickson, Paul, D., T, Baylor Dillon, Terry, CB, Montana Deils, Deit, T, Menghis 	1977-83 1998 1987 1994 1966-72 2002-03 2004-06 1987 2001-03 2004-06 1987 1973 2011-13 1964 2010-13 1964 2010-13 1964 2010-13 1995-98 1997-88 1997-84 1961-62 1999 1987 1961-70 1963-97 1963
 Danmeler, Rick, K., Sioux Falls Z/25 Darden, Tony, CB, Texas Tech Daugherty, Ron, WR, Northeastern Davis, Daug, T, Kentucky Davis, Joaug, T, Kentucky Davis, Joaug, T, Kentucky Davis, Jasar, G, Arkansas Davis, Jasar, G, Arkansas Davis, Jasar, G, Arkansas Davis, John, TE, Emporia St. T/86 Davis, Nick, VR, Wissonsin S/95 Davis, Net, VL, W. Wissonsin S/95 Davis, Net, VL, W. Wissonsin S/95 Davis, Net, VL, W. Wissonsin Davis, Jasar, G, Arkansas Dawis, Netk, VR, Florida St. Dean, Larry, LB, Valdosta St. Deean, C., G, Wake Forest Delaney, Jardd, WR, TCU Delaney, Jardd, WR, TCU Delaney, Calvin, WR, Arizona St. Denton, Bob, DE, Pacific Derton, Bob, DE, Pacific Derkin, LB, Noth Catol Ta Dickon, Paul, DT, Baylor Dickon, Paul, DT, Baylor Dill, Scott, T, Memphis Dill, Scott, R., Wenphis Dill, Scott, R., Wanghis Dill, Scott, R., Mantana Dill, Scott, T, Memphis Dill, Scott, R., Rutgers 	1977-83 1998 1987 1994 1966-72 2002-03 2004-06 2002-03 2004-06 2004-06 1987 1973 2011-13 1964 2010 1995-98 1995-98 1995-98 1967-68 1961-62 1999 1987-70 1961-70 1996-97 1963 1997-84 2011
 Danmeler, Rick, K., Sioux Falls Z/25 Darden, Tony, CB, Texas Tech Daugherty, Ron, WR, Northeastern Davis, Dira, CB, Nebraska Davis, Joug, T, Kentucky Davis, Gare, K. The Citadel Davis, Isaac, C, Arkansas Bavis, John, TE, Emporia St. T/86 Davis, Nick. VR, Witsonsin TS/85 Davis, Nick. VR, Witsonsin S8/50 Davis, Nick. VR, Witsonsin Davis, Nick. VR, Witsonsin Davis, Nick. VR, Witsonsin Davis, Nick. VR, Witsonsin Davis, Nick. VR, Witsonsin Dawson, Rhett, WR, Florida St. Dean, Larry, LB, Valdota St. Dean, Chris, G, Wake Forest Del Rio, Jack, LB, USC Delaney, Lardd, WR, TCU Delaney, Carl, RJ, Missouri Denson, AJ, WR, Florida A&M Denton, Bob, DE, Pacific Derby, Dean, DB, Washington Deick, T, Mennphis Dillon, Terry, CB, Montana Disk, Steve, QB, Stanford Dimmy, Cris, CB, Murdue 	1977-83 1998 1987 1994 1966-72 1997 1998 2000 2020-03 2004-06 1987 1973 2011-13 1964 2010 1992-95 1987 1955-98 1977-88 1971 1961-64 1961-62 1999 1987 1961-70 1966-97 1961-93 1957-84 2001 2001
 Danmeler, Rick, K., Sioux Falls Z/25 Darden, Tony, CB, Texas Tech Daugherty, Ron, WR, Northeastern Davis, Doug, T., Kentucky Davis, Doug, T., Kentucky Davis, Joan, C. R., Kentucky Davis, Joan, C. R., Kentucky Davis, Jasar, G., Arkansas Davis, Jasar, G., Arkansas Davis, Nick, WR, Wissonsin S/96 Davis, Nick, WR, Wissonsin S/95 Davis, Not, LB, Southern Miss. Daven, Patt, LB, Southern Miss. Daven, Rhett, WR, Florida St. Deean, Ted. S, Wichtia Deeeare, Chris, G, Wake Forest Delaney, Jardd, WR, TCU Delaney, Jardd, WR, TCU Delaney, Care, TE, North Carolina Denny, Earl, RB, Missouri Denny, Barl, RB, Missouri Derton, Bob, DE, Pacific Derton, Ban, M, Washington Dickson, Paul, JN, Baylor Dilkon, Terry, CB, Montana Dilkon, Terry, CB, Montana Dils, Steve, QB, Starford Dishman, Cris, CB, Pardire Dishman, Cis, CB, Pardire 	1977-83 1987 1998 1987 1998 1987 1998 1998 2000 2002-03 2002-03 2002-03 2002-03 2002-03 1972 2001-03 1972 2001-03 1972 1952-95 1982-95 1992-95 1995-98 1995-98 1995-98 1995-98 1995-99
 Danmeler, Rick, K., Sioux Falls Z/25 Darden, Tony, CB, Texas Tech Daugherty, Ron, WR, Northeastern Davis, Dira, CB, Nebraska Davis, Jong, T., Kentucky Davis, Isaac, G, Arkansas Davis, Joreg, K. The Citxdel Davis, Jone, T., Kentucky Davis, Jone, T., Kentucky Davis, Nick, WR, Witsconsin S/850 Davis, Nick, VR, Witsconsin S/950 Davis, Nick, VR, Witsconsin Davis, Nick, VR, Witsconsin Davis, Nick, VR, Witsconsin Davis, Jany, LB, Southern Miss. Dawson, Rhett, WR, Florida St. Dean, Larry, LB, Valdotas St. Dean, Carry, LB, Valdotas St. Deang, Creg, TE, North Carolina Delang, Jard, LB, USC Delang, Jard, MR, Nicsouri Denson, Al, WR, Florida A&M Denton, Bob, DE, Pacific Derby, Dean, DB, Washington Deick, Jim, LB, North Dakota St. Dikon, Terry, CB, Monttana Diino, Terry, CB, Monttana Diino, Terry, CB, Monttana Diino, Terry, CB, Monttana Diskon, An, KB, Sugayor Dixon, Ahmad, S, Baylor Dixon, Ahmad, S, Baylor 	1977-83 1986 1987 1998 1987 1998 1997 1998 2000 2002-03 2004-06 1997 1973 2004-06 1973 1973 2004-06 1973 1973 2004-06 1973 1974 1975 1975 1975 1975 1975 1975 1975 1975
 Danmeler, Rick, K., Sioux Falls 32/25 Darden, Tony, CB, Texas Tech 20 Daugherty, Ron, WR, Northeastern 34 Davis, Brian, CB, Nebraska Davis, Cineg, K., The Citadel 30 Davis, Loaug, T., Kentucky Davis, Careg, K., The Citadel 30 Davis, Isaac, G, Arkanasa Davis, Cineg, K., The Citadel 30 Davis, Isaac, G, Arkanasa Davis, Davis, The Citadel 30 Davis, Isaac, G, Arkanasa Davis, Davis, L. B., Southern Miss. Dawson, Rhett, WR, Florida St. Dean, Lary, LB, Valdocta St. Dean, Tary, LB, Valdocta St. Deane, Lary, LB, Valdocta St. Deane, Lary, LB, Valdocta St. Deleaney, Jardd, WR, TCU Delaney, Jardd, WR, TCU Delaney, Jardd, WR, TCU Delaney, Carl, RB, Missouri Denton, Bob, DE, Pacific Deitron, Bob, DE, Pacific Dickson, Paul, LB, Cathford 32 Dicks, TM, BB, Natsota St. Dillon, Terry, CB, Mantana Diskey, OB, Stanford Dishman, Cits, CB, Purdue Dishman, Cits, CB, Purdue Dishman, Cits, CB, Nithora St. Dishman, Chris, DE, H, Nitsburgh Diskon, David, C, Anizona St. Diskon, Chanad, Saylor Diskon, Chanad, Shaylor Diskon, Chavid, CA, Anizona St. Diskon, Chavid, CA, Anizona St. Diskon, Chanad, Cha, Delaylor Diskon, Chanad, Cha, Delaylor Diskon, Chanad, Cha, Delaylor Diskon, Chavid, CA, Anizona St. Diskon, Chavid, CA, Anizona St. Diskon, Chavid, CA, Anizona St. Diskon, Chanad, Shaylor Diskon, Chanad, Shaylor Diskon, Chavid, CA, Anizona St. Diskon, Chavid, CA, Anizona St. 	1977-83 1986 1987 1998 1987 1998 1997 1998 2000 2002-03 2004-06 1997 1973 2004-06 1973 1973 2004-06 1973 1973 2004-06 1973 1974 1975 1975 1975 1975 1975 1975 1975 1975
 Danmeler, Rick, K., Sioux Falls 32/25 Darden, Tony, CB, Texas Tech 20 Daugherty, Ron, WR, Northeastern 34 Davis, Dira, CB, Nebraska Davis, Doug, T, Kentucky Davis, Jong, T, Kentucky Davis, Iorg, K. The Citzdel Davis, John, TE, Emporia St. 17/86 Davis, Nick. VR, Witsconsin Sky Stranger, St. Kentucky Davis, Nick. VR, Witsconsin Sky St. Kick, WR, Witsconsin Davis, Nick. VR, Witsconsin Davis, Nick. VR, Witsconsin Davis, Nick. VR, Witsconsin Davis, Nick. VR, Witsconsin Davis, Rod, LB, Southern Miss. Dawson, Rhett, WR, Florida St. Dean, Ted, S., Wichita Decong, Creg, TE, North Carolina Deleng, Card, RJ, Missouri Denton, Lard, RB, Missouri Denson, AI, WR, Florida A&M Denton, Bob, DE, Pacific Derby, Dean, DB, Washington Dick, Jim, LB, North Dakota St. Diolon, Terry, CB, Montrana Disk, Staver, OB, Starford Dinkon, Chris, DE/LB, Pittsburgh St. Doleman, Chris, DE/LB, Pittsburgh St. Doleman, Chris, DE/LB, Pittsburgh St. Doneman, Chris, DE/LB, Pittsburgh St. Doneman, Chris, DE/LB, Pittsburgh	1977-83 1987 1998 1987 1998 1987 1998 1998 1998
 Danmeler, Rick, K., Sioux Falls 32/25 Darden, Tony, CB, Texas Tech 20 Daugherty, Ron, WR, Northeastern 34 Davis, Dira, CB, Nebraska Davis, Gueg, T., Kentucky Davis, Gueg, K., The Citadel Davis, Isaac, G, Arkanasa Davis, John, TE, Emporia St. 17/86 Davis, Nick, WR, Witsonsin Davis, Nick, WR, Witsonsin Systo, Nick, WR, Witsonsin Davis, Aury, LB, Valdotata St. Dean, Lary, LB, Valdotata St. Dean, Lary, LB, Valdotata St. Dean, Lary, LB, Valdotata St. Deaney, Jarud, WR, TCU Delaney, Jarud, WR, TCU Delaney, Calvin, WR, Arizona St. Denny, Calvin, WR, Florida A&M Denton, Bob, DE, Pacific Derby, Dean, DB, Washington Dickson, Paul, DT, Baylor Dikky, Cut, T, Menphis Dillon, Terry, CB, Montana Dison, David, C, Arizona St. Dison, Cut, T, Memphis Dixon, David, C, Arizona St. Donahue, Cha, Zon, WR, San Jose Dixon, Navid, S, Baylor Dixon, David, C, Arizona St. Donahue, Oscar, WR, San Jose 	1977-83 1987 1998 1987 1994 1987 1998 1998 1998 2000 1998 2002-03 2002-03 2002-03 2002-03 1998 2000-03 1997-98 1992-95 1995-98 1995-98 1995-98 1995-98 1995-98 1995-98 1995-98 1995-98 1995-98 1995-98 1995-99 1961-64 1996-94 1996-94 1996-94 1996-94 1996-94 1996-95 1997-98 1997-99 1997-98 1997-98 1997-98 1997-98 1997-98 1997-98 1997-98 1997-99
 Danmeler, Rick, K., Sioux Falls 32/25 Darden, Tony, CB, Texas Tech 20 Daugherty, Ron, WR, Northeastern 34 Davis, Dira, CB, Nebraska 71 Davis, Doug, T., Kentucky 5 Davis, Loag, T., Kentucky 6 Davis, John, TE, Emporia St. 17/86 Davis, Nick, WR, Witsonsin 58/50 Davis, Nick, WR, Witsonsin 58/50 Davis, Nick, UR, Witsonsin 58/50 Davis, Nick, UR, Witsonsin 58/50 Davis, Nick, UR, Witsonsin 58/50 Davis, Rod, LB, Southern Miss. 4 Davson, Dale, K. E. Kentucky 86 Davson, Rhett, UR, Florida St. 51 Dean, Lary, LB, Valdota St. 51 Dean, Lary, LB, Valdota St. 51 Dean, Lary, LB, Valdota St. 52 Delaney, Jarod, WR, TCU 53 Delaney, Jarod, WR, TCU 53 Delaney, Jarod, WR, TCU 53 Delaney, Crey, TE, North Carolina 74 Demery, Calvin, WR, Arizona St. 75 Derby, Dean, DB, Washington 75 Devine, Kevin, CB, California 75 Dickson, Paul, DT, Baylor 76 Dill, Soct, T, Memphis 75 Dillon, Terry, CB, Montana 70 Diskev, OB, Stanford 71 Dixon, David, C, Arizona St. 76 Dickson, An, MR, S, Baylor 71 Dixon, David, C, Arizona St. 76 Dixon, Anma, S, Baylor 71 Dixon, David, C, Arizona St. 76 Dixon, Nat, T, Georgia Tech 71 Dixon, David, C, Antona St. 73 Dixon, David, C, Antona St. 74 Donahue, Oscar, WR, San Jose 75 Donsey, Nat, T, Georgia Tech 74 Donahue, Daxen, WR, San Jose 75 Donsey, Nat, T, Georgia Tech 70 Dixon, David, C, Antona St. 70 Dixon, David, C, Antona St. 71 Dixon, David, C, Antona St. 72 Dixon, David, C, Antona St. 73 Dixon, David, C, Antona St. 74 Donahue, Oscar, WR, San Jose 75 Donsey, Nat, T, Georgia Tech 74 Donahue, Daxen, UR, Bort David State 75 Donsey, DL, BP, Pent Nate 	1977-83 1989 1974 11966-72 1997 1998 1998 1998 2000 1998 2002-03 1998 2002-03 2002-03 1997 2001-03 1992-95 1992-95 1992-95 1992-95 1995-98 1995-98 1995-98 1995-98 1995-98 1995-98 1995-98 1995-99 1995-99 1995-99 1995-99 1995-99 1995-99 1995-99 1995-99 1995-99 1995-99 2000 1994-04 2000 2000
 7 Danmeler, Rick, K., Sioux Falls 32/25 Darden, Tory, CB, Texas Tech 82 Daugherty, Ron, WR, Northeastern 84 Davis, Gran, GB, Nebraska 71 Davis, Doug, T, Kentucky 5 Davis, Grag, K., The Citadel 63 Davis, Isaar, G, Arkansas 86 Davis, John, TE, Emporia St. 17/86 Davis, Nick, WR, Wissonsin 58/50 Davis, Rod, LB, Southern Miss. 4 Davson, Oale, K., Ekentucky 86 Davis, John, TE, Hy Valdosta St. 97 Dean, Larry, LB, Valdosta St. 98 Deane, Chris, G, Wake Forest 95 Delaney, Jardd, WR, TCU 98 Delaney, Jardd, WR, TCU 98 Delaney, Cared, TE, North Carolina 97 Dermery, Calvin, WR, Arizona St. 20 Denton, Bob, DE, Pacific 98 Derton, Guan, BL, Washington 27 Devine, Kevin, CB, California 91 Dickson, Paul, DT, Baylor 76 Dilik, Steve, ØB, Stanford 40 Dirkon, CR, CB, Partific 95 Dishman, Cirk, Stepylor 71 Dixon, David, G, Arizona St. 95 Dishman, Cirk, Step Partific 95 Dishman, Cirk, Step Partific 96 Desony, Ray, TE, Rutgers 95 Dishman, Cirk, CB, Partific 96 Discon, Ray, FR, Rutgers 97 Diston, David, G, Arizona St. 96 Doiresy, Nat, T, Georgia Tech 10 Doss, Mike, S. Ohio State 40 Dozier, DJ, RB, Penn State 	1977-83 1987 1998 1987 1998 1987 1998 1998 1995 2000 1987 2002-03 2004-06 1987 2001-03 2004-06 1987 2001-03 1974 2011-03 1954 2011-03 1954 2011-03 1954-92 1957-92 195
 7 Danmeler, Rick, K., Sioux Falls 32/25 Darden, Tory, CB, Texas Tech 82 Daugherty, Ron, WR, Northeastern 84 Davis, Gran, GB, Nebraska 71 Davis, Doug, T, Kentucky 5 Davis, Grag, K., The Citadel 63 Davis, Isaar, G, Arkansas 86 Davis, John, TE, Emporia St. 17/86 Davis, Nick, WR, Wissonsin 58/50 Davis, Rod, LB, Southern Miss. 4 Davson, Oale, K., Ekentucky 86 Davis, John, TE, Hy Valdosta St. 97 Dean, Larry, LB, Valdosta St. 98 Deane, Chris, G, Wake Forest 95 Delaney, Jardd, WR, TCU 98 Delaney, Jardd, WR, TCU 98 Delaney, Cared, TE, North Carolina 97 Dermery, Calvin, WR, Arizona St. 20 Denton, Bob, DE, Pacific 98 Derton, Guan, BL, Washington 27 Devine, Kevin, CB, California 91 Dickson, Paul, DT, Baylor 76 Dilik, Steve, ØB, Stanford 40 Dirkon, CR, CB, Partific 95 Dishman, Cirk, Stepylor 71 Dixon, David, G, Arizona St. 95 Dishman, Cirk, Step Partific 95 Dishman, Cirk, Step Partific 96 Desony, Ray, TE, Rutgers 95 Dishman, Cirk, CB, Partific 96 Discon, Ray, FR, Rutgers 97 Diston, David, G, Arizona St. 96 Doiresy, Nat, T, Georgia Tech 10 Doss, Mike, S. Ohio State 40 Dozier, DJ, RB, Penn State 	1977-83 1998 1994 1995 1994 1995 1994 1995 1997 2000-03 2002-03 2002-03 2002-03 2002-03 2002-03 1997 1997 1992-95 2001-13 1964-62 1995-98 1995-98 1995-98 1995-98 1995-98 1995-98 1995-98 1995-98 1995-98 1995-98 1995-99 1995-99 1995-99 1995-99 1995-99 1995-93 1995
 7 Danmeler, Rick, K., Sioux Falls 32/25 Darden, Tory, CB, Texas Tech 82 Daugherty, Ron, WR, Northeastern 84 Davis, Gran, GB, Nebraska 71 Davis, Doug, T, Kentucky 5 Davis, Grag, K., The Citadel 63 Davis, Isaar, G, Arkansas 86 Davis, John, TE, Emporia St. 17/86 Davis, Nick, WR, Wissonsin 58/50 Davis, Rod, LB, Southern Miss. 4 Davson, Oale, K., Ekentucky 86 Davis, John, TE, Hy Valdosta St. 97 Dean, Larry, LB, Valdosta St. 98 Deane, Chris, G, Wake Forest 95 Delaney, Jardd, WR, TCU 98 Delaney, Jardd, WR, TCU 98 Delaney, Cared, TE, North Carolina 97 Dermery, Calvin, WR, Arizona St. 20 Denton, Bob, DE, Pacific 98 Derton, Guan, BL, Washington 27 Devine, Kevin, CB, California 91 Dickson, Paul, DT, Baylor 76 Dilik, Steve, ØB, Stanford 40 Dirkon, CR, CB, Partific 95 Dishman, Cirk, Stepylor 71 Dixon, David, G, Arizona St. 95 Dishman, Cirk, Step Partific 95 Dishman, Cirk, Step Partific 96 Desony, Ray, TE, Rutgers 95 Dishman, Cirk, CB, Partific 96 Discon, Ray, FR, Rutgers 97 Diston, David, G, Arizona St. 96 Doiresy, Nat, T, Georgia Tech 10 Doss, Mike, S. Ohio State 40 Dozier, DJ, RB, Penn State 	1977-83 (1998) 1987 (1998) 1987 (1998) 1987 (1998) 1998 (1998) 1998 (1998) 2000-03 (1997) 2004-06 1987 (1997) 2004-06 1987 (1997) 2004-06 1997 (1997) 1992-95 1992-95 1992-95 1992-97 1995-98 1995-98 1995-97
 7 Danmeler, Rick, K., Sioux Falls 32/25 Darden, Tony, CB, Texas Tech 22 Daugherty, Ron, WR, Northeastern 34 Davis, Drian, CB, Nebraska 7 Davis, Doug, T, Kentucky 5 Davis, Isaac, G, Arkansas 86 Davis, Jona, T., Kentucky 5 Davis, Greg, K. The Citxdel 63 Davis, Isaac, G, Arkansas 86 Davis, John, TE, Emporia St. 17/86 Davis, Nick. WR, Witsonsin 58/50 Davis, Rod, LB, Southern Miss. 4 Dawson, Dale, K. Le Kentucky 86 Dawson, Rhett, WR, Florida St. 10 Dean, Larry, LB, Valdota St. 20 Deen, Chris, G, Walke Forest 20 Delang, L, Harv, BJ, Valdota St. 20 Delang, Creg, TE, North Carolina 20 Delang, Jardd, BJ, USC 20 Delang, Jardd, WR, TCU 20 Belang, Jardd, WR, TCU 20 Delang, Jardd, WR, TCU 20 Delang, Jardd, MR, Florida A&M 20 Denton, Bob, DE, Pacific 20 Derby, Dean, DB, Washington 20 Deix, Jim, LB, North Dakta St. 20 Dick, Jim, LB, North Dakta St. 20 Dison, Ang, HG, Murtana 20 Dis, Steve, OB, Stanford 21 Dis, Steve, OB, Stanford 22 Doleman, Cris, CB, Pintsuegh 15 23 Dolema, Chris, DE/LB, Pittsburgh 15 24 Donahue, Csar, WR, San Jose 25 Doleman, Chris, DE/LB, Pittsburgh 15 25 D	1977-83 1987 1998 1987 1997 1998 1987 1998 1987 1998 2000 2002-03 2004-06 1987 1998 2000 1997 2004-05 1997 2004-06 1997 2004-06 1992-95 1997 1997 1997-95 1997 1997 1997-95 1997 1997 1997-95 1997 1997 1997 1997
 7 Danmeler, Rick, K., Sioux Falls 32/25 Darden, Tory, CB, Texas Tech 82 Daugherty, Ron, WR, Northeastern 84 Davis, Gina, (EB, Nebraska 7 Davis, Doug, T., Kentucky 5 Davis, Gueg, K., The Citadel 63 Davis, Isaac, G., Arkanass 86 Davis, John, TE, Emporia St. 17/86 Davis, Nick, WR, Witsonsin 58/50 Davis, Nek, UR, Witsonsin 58/50 Davis, Nick, VR, Witsonsin 58/50 Davis, Nick, VR, Witsonsin 59/50 Davis, Rod, LB, Southern Miss. 4 Dawson, Dale, K. E. Kentucky 86 Dawson, Rhett, WR, Florida St. 10 Dean, Lary, LB, Valdotata St. 20 Decare, Chris, G, Wake Forest 50 ER Kio, Jack, LB, USC 89 Delaney, Jardd, WR, TCU 80 Denson, Al, WR, Florida A&M 62 Denton, Bob, DE, Pacific 20 Elek, Davi, CB, California 20 Ekson, Paul, KB, Kaldotata St. 21 Destr, LEH, Kein, CB, California 20 Ekson, Paul, DT, Baylor 21 Diks, CH, T, Menphis 25 Dillon, Terry, CB, Montana 20 Elson, Ani, WR, Florida St. 25 Dillon, Cht, T, Memphis 25 Dillon, Cht, T, Memphis 25 Dillon, Cht, CB, Pardue 26 Donanue, Cris, CB, Pardue 26 Donanue, Chs, Zel, Apidor 21 Dis, Steve, QB, Stanford 24 Dinanue, Oscar, WR, San Jose 25 Dorsey, Nat, T, Georgia Tech 21 Dozs, Mike, S. Ohio State 22 Ducasse, Vladimir, G, Massachusetts 35 Dugan, JEI, G, Parska 30 Dugan, Jeff, TE, Maryland 30 Dugan, Jeff, TE, Maryland 	1977-83 1987 1998 1987 1998 1987 1998 1987 1998 2000 2002-03 2002-03 2002-03 2002-03 2002-03 1973 2002-03 1974 2010-03 1975 1982-95 1995-98 1972-95 1995-98 1975-78 1995-98 1995-98 1975-78 1995-99 19
 7 Danmeler, Rick, K., Sioux Falls 32/25 Darden, Tory, CB, Texas Tech 82 Daugherty, Ron, WR, Northeastern 84 Davis, Gran, CB, Nebraska 71 Davis, Doug, T, Kentucky 5 Davis, Gaug, T, Kentucky 85 Davis, Joaug, T, Kentucky 86 Davis, Joan, TE, Emporia St. 87/86 Davis, Nick, VR, Witsonsin 58/50 Davis, Rod, LB, Southern Miss. 4 Davison, Oale, K., Ekentucky 86 Davis, John, TE, Kentucky 87 Davis, Rod, LB, Southern Miss. 4 Davison, Oale, K., Ekentucky 88 Davis, Ond. LB, Southern Miss. 4 Davison, Oale, K., Ekentucky 89 Davis, Jock, LB, Valdosta St. 90 Eeane, Chris, G, Wake Forest 50 Eel Rio, Jack, LB, USC 89 Delaney, Jardd, WR, TCU 80 Delaney, Creg, TE, North Carolina 27 Dermery, Calvin, WR, Arizona St. 28 Detnon, Bob, DE, Pacific 50 erls, Davis, BM, Missouri 86 Denson, Al, WR, Findia A&M 20 Enct, Jim, LB, North Davina 20 Eick, Jim, RA, NF, Sanjose 20 Eishman, Cris, CB, Pardfrid 20 Eishman, Chris, DE/LB, Pittsburgh 15 40 Donien, LNee, CB, Minnesota 40 Daving, LKee, TM, Kan Jose 41 Donse, Wae, TM, San Jose 42 Dozier, DJ, RB, Penn State 43 Dozier, Ukee, CB, Minnesota 43 Duran, JE, CP, Penn State 44 Durangek, Mark, LB, Minnesota 44 Durangek, Mark, LB, Minnesota 45 Durane, Naek, Mark, LB, Minnesota 45 Durane, State, Mark, Mannesota	1977-83 1987 1998 1987 1997 1998 1987 1998 1987 1998 2000 2002-03 2004-06 1987 1998 2000 1997 2004-05 1997 2004-06 1997 2004-06 1992-95 1997 1997 1997-95 1997 1997 1997-95 1997 1997 1997-95 1997 1997 1997 1997
 7 Danmeler, Rick, K., Sioux Falls 32/25 Darden, Tory, CB, Texas Tech 22 Daugherty, Ron, WR, Northeastern 34 Davis, Dira, CB, Nebraska 7 Davis, Joug, T, Kentucky 5 Davis, Gae, K., The Citadel 63 Davis, Isaac, G, Arkanasa 86 Davis, John, TE, Emporia St. 17/86 Davis, Nick, WR, Witsonsin 58/50 Davis, Nick, VR, Witsonsin 59/50 Davis, Rod, LB, Southern Miss. 4 Dawson, Dale, K., E. Kentucky 86 Dawson, Rhett, WR, Florida St. 51 Dean, Lary, LB, Valdota St. 52 Dearis, Cerg, TE, North Carolina 70 Deenare, Jarvid, WR, TCU 89 Delaney, Jarod, WR, TCU 80 Denson, AI, WR, Florida AKM 62 Denton, Bob, DE, Facific 25 Derly, Dean, DB, Washington 27 Devine, Kevin, CB, California 20 Dick, Jim, LB, North Dakota St. 16 Deinson, AJ, WR, Florida AKM 62 Denton, Bob, DE, Pacific 25 Dillon, Terry, CB, Montana 20 Dick, Jim, LB, North Dakota St. 26 Dickon, Paul, DT, Baylor 71 Dixon, David, G, Arizona St. 26 Dickon, Paul, DT, Baylor 71 Dixon, David, G, Arizona St. 26 Dickon, Paul, DT, Baylor 71 Dixon, David, G, Arizona St. 26 Dollom, Chris, DE/LB, Pittsburgh 15 26 Dolloman, Chris, DE/LB, Pittsburgh 15 26 Dolloman, Chris, DE/LB, Mitsburgh 15 27 David, G, Arizona St. 28 Donahue, Oscar, WR, San Jose 29 Disbabek, Valt, T, Gerogia Tech 20 Dozse, Valdimir, C, Massachusetts 20 Dozse, Valdimir, C, Massachusetts 2	1977-83 1987 1998 1987 1998 1987 1998 1997 1998 2000 2002-03 2002-03 2002-03 2002-03 1997 1997 1997 1997-93 1995-98 1997-98 1995-99 1995-98 1995-99 1995-98 1995-98 19
 7 Danmeler, Rick, K., Sioux Falls 32/25 Darden, Tory, CB, Texas Tech 82 Daugherty, Ron, WR, Northeastern 84 Davis, Gran, CB, Nebraska 71 Davis, Doug, T, Kentucky 5 Davis, Gaug, T, Kentucky 85 Davis, Joaug, T, Kentucky 86 Davis, Joan, TE, Emporia St. 87/86 Davis, Nick, VR, Witsonsin 58/50 Davis, Rod, LB, Southern Miss. 4 Davison, Oale, K., Ekentucky 86 Davis, John, TE, Kentucky 87 Davis, Rod, LB, Southern Miss. 4 Davison, Oale, K., Ekentucky 88 Davis, Ond. LB, Southern Miss. 4 Davison, Oale, K., Ekentucky 89 Davis, Jock, LB, Valdosta St. 90 Eeane, Chris, G, Wake Forest 50 Eel Rio, Jack, LB, USC 89 Delaney, Jardd, WR, TCU 80 Delaney, Creg, TE, North Carolina 27 Dermery, Calvin, WR, Arizona St. 28 Detnon, Bob, DE, Pacific 50 erls, Davis, BM, Missouri 86 Denson, Al, WR, Findia A&M 20 Enct, Jim, LB, North Davina 20 Eick, Jim, RA, NF, Sanjose 20 Eishman, Cris, CB, Pardfrid 20 Eishman, Chris, DE/LB, Pittsburgh 15 40 Donien, LNee, CB, Minnesota 40 Daving, LKee, TM, Kan Jose 41 Donse, Wae, TM, San Jose 42 Dozier, DJ, RB, Penn State 43 Dozier, Ukee, CB, Minnesota 43 Duran, JE, CP, Penn State 44 Durangek, Mark, LB, Minnesota 44 Durangek, Mark, LB, Minnesota 45 Durane, Naek, Mark, LB, Minnesota 45 Durane, State, Mark, Mannesota	1977-83 1987 1984 1987 1998 1987 1998 1995 1995 2000-03 2004-06 1987 1973 2001-03 1954 2001-03 1954 2001-03 1954 2011-03 1954 2011-03 1954-92 1957-95

PLAYERS

KICKOFF

EXECUTIVES

COACHES

STAFF

HISTORY

24 Griffith, Robert, S, San Diego St. 1994-01 73 Grigsby, Otis, DE, Kentucky 2007-08 27/26 Grim, Bob, WR, Oregon St. 1967-71; '76-77 47 Groce, Ron, RB, Macalester 1976 41 Guggemos, Neal, DB, St. Thomas 1986-87 98 Guion, Letroy, DT, Florida State 84 Guliford, Eric, WR, Arizona State 2008-13 1993-94 80 Gustafson, Jim, WR, St. Thomas 1985-90 ннн 72 Haayer, Adam, T, Minnesota 2002, '04 91/74 Habib, Brian, G, Washington 1988-97 49 Hackbart, Dale, S, Wisconsin 1966-70 90 Haines, John, DT, Texas 28 Haley, Dick, WR, Pittsburgh 1984 1961 55 Hall, Lemanski, LB, Alabama 2000-02 23 Hall, Steven, S, Kentucky 1996 86/28 Hall, Tom, WR, Minnesota 1964-66; 68-69 40 Hall, Windlan, S, Arizona St. 1976-77 61 Hamilton, Wes, G, Tulsa 1976-85 23 Hammonds, Shelly, CB, Penn St. 1995 25 Hampton, Alonzo, CB, Pittsburgh 1990 51 Hanks, Ben, LB, Florida 1996 45 Hannon, Tom, S, Michigan St. 1977-84 55 Hansen, Don, LB, Illinois 1966-67 63 Hanson, Mark, G, Mankato St. 1987 50 Hargrove, Jim, LB, Howard Payne 1967-70 8 Harnish, Chandler, QB, Northern Illinois 36 Harrell, Sam, RB, E. Carolina 198 2014 1980-82:87 35 Harris, Bill, RB, Colorado 1969-70 32 Harris, Darryl, RB, Arizona St. 1988 99 Harris, James, DE, Temple 1993-95 52 Harris, Joe, LB, Georgia Tech 1979 44 Harris, John, S, Arizona St. 1985-86 79 Harris, Mike, T, UCLA 2014 58/99Harris, Napoleon, LB, Northwestern2005-06, 08 1978 57 Harris, Paul, LB, USC 90 Harris, Robert, DE, Southern 1992-94 32 Harris, Steve, RB, Northern Iowa 1987 95/91 Harrison, Martin, DE, Washington 1994-96, 99 48 Harrison, Todd, TE, North Carolina St. 1993 78 Hartenstine, Mike, DT, Penn State 1987 86 Hartwig, Keith, WR, Arizona 12 Harvin, Percy, WR, Florida 1977 2009-12 87 Haslerig, Clint, WR, Michigan 1975 88 Hasselbeck, Don, TE, Colorado 1984 89/19 Hatchette, Matthew, WR, Langston 1997-00 37 Hawkins, Mike, CB, Oklahoma 2006 58 Hawkins, Rip, LB, North Carolina 44 Hayden, Leo, RB, Ohio State 1961-65 1971 32 Hayes, Ray, RB, Cent. Oklahoma 1961 90 Hazuga, Jeff, DE, Wisconsin-Stout 2001 56 Henderson, E.J., LB, Maryland 2003-11 50 Henderson, Erin, LB, Maryland 2008-13 80 Henderson, John, WR, Michigan 1968-72 30 Henderson, Keith, RB, Georgia 1997 24 Henderson, Wymon, CB, UNLV 1987-88 1984 60 Hernandez, Matt. T. Purdue 67/64 Herrera, Anthony, G, Tennessee 2004-11 2007-08 58 Herron, David, LB, Michigan State 79 Hicks, Artis, G, Memphis 2006-09 43 Hicks, Maurice, RB, North Carolina A&T 2008 58 Hilgenberg, Wally, LB, Iowa 1968-79 43 Hill, Gary, S, USC 1965 10 Hill, King, P-QB, Rice 12/13 Hill, Shaun, QB, Maryland 1968 2002-05 89 Hillary, Ira, WR, South Carolina 1990 82 Hilton, Carl, TE, Houston 1986-89 85 Hilton, John, TE, Richmond 1970 98 Hinkle, George, DT, Arizona 1992 75/78 Hinton, Chris, T, Northwestern 1994-95 37 Hitchcock, limmy, CB, North Carolina 1998-99 18 Hoag, Ryan, WR, Gustavus Adolphus 2004 44 Hoard, Leroy, RB, Michigan 1996-99 54 Hodges, Gerald, LB, Penn State 2013-14 13 Holcomb, Kelly, QB, Middle Tenn. St. 2007 93 Holland, Darius, DT, Colorado 2002 85 Holland, John, WR, Tennessee St. 1974 75 Holloway, Randy, DE, Pittsburgh 1978-84 51 Holmberg, Rob, LB, Penn State 1999 54 Holmes, Bruce, LB, Minnesota 1993 30 Holt, Issiac, CB, Alcorn State 1985-89 Horan, Mike, P, Long Beach St. 1986 2 1978-86 51 Hough, Jim, G, Utah State 55 Houston, Bobby, LB, North Carolina St. 1998 99 Hovan, Chris, DT, Boston College 24 Howard, Bryan, S, Tennessee St. 2000-04 1982 51/99 Howard, David, LB, Long Beach St. 1985-89 91 Howard, Willie, DL, Stanford 2001-02 92 Howell, Leroy, DT, Appalachian St. 1986 82 Howry, Keenan, WR, Oregon 2003-05 56/72 Huffman, David, G/T, Notre Dame1979-83; 85-90 83 Hultz, Don, DE, Southern Miss. 1963 25/31 Hunter, Will, S. Syracuse 2005-06 Humphrey, Jay, T, Texas 1999 67 76 Hutchinson, Steve, G, Michigan 2006-11

65 Huth, Gary, G, Wake Forest	1961-63
84 Iglesias, Juaquin, WR, Oklahoma	2010
4 Igwebuike, Donald, K, Clemson	1990
86 Ingram, Darryl, TE, California	1989
22 Irvin, Ken, CB/S, Memphis	2003-05
76 Irwin, Tim, T, Tennessee	1981-93
82 Ismail, Qadry, WR, Syracuse	1993-96
37 Israel, Ron, DB, Notre Dame	2003
	2005
25 Jackson, Alfred, CB, San Diego St	. 1995-96
89 Jackson, Harold, WR, Colorado	1982
76 Jackson, Joe, DT, New Mexico St.	1977
7 Jackson, Tarvaris, QB, Alabama S	
83 Jacquet, Nate, WR, San Diego St.	
89/13 James, Cedric, WR, TCU	2002
47 James, Dick, RB, Oregon	1965
99 James, Erasmus, DE, Wisconsin	2005-07
24 Jefferson, A.J., CB, Fresno State	2012-13
52 Jenke, Noel, LB, Minnesota	1971
51 Jenkins, Carlos, LB, Michigan St.	1991-94
28 Jenkins, Izel, CB, North Carolina S	
84 Jenkins, Michael, WR, Ohio State	
15 Jennings, Greg, WR, Western Mic	
57 lobko, Bill, LB, Ohio State	1963-65
81 Johnson, Bethel, WR, Texas A&M	
14 Johnson, Brad, OB, Florida St. 199	
12 Johnson, Charles, WR, Grand Vall	
65 Johnson, Charlie, NT, Colorado	1982-84
74 Johnson, Charlie, G/T, Oklahoma	St. 2011-14
75 Johnson, Chase, T, Wyoming	2007
35 Johnson, Chris, S, San Diego St.	1996
52 Johnson, Dennis, LB, USC	1980-85
4 Johnson, Eddie, P, Idaho State	2003
41 Johnson, Gene, S, Cincinnati	1961
92 Johnson, George, DE, Rutgers	2012-13
53 Johnson, Henry, LB, Georgia Tech	1980-83
11 Johnson, Jaymar, WR, Jackson St.	
89 Johnson, Joe, WR, Notre Dame	1992
22 Johnson, Ken, S, Florida A&M	1989-90
12 Johnson, Lee, P, BYU	2001
72 Johnson, Marcus, T. Mississippi	2005-08
55 Johnson, Olrick, LB, Florida A&M	1999
48 Johnson, Sammy, RB, North Carolir	
97 Johnson, Spencer, DT, Auburn	2004-07
92 Johnson, Tom, DT, Southern Miss	
25 Johnson, Tyrell, S, Arkansas State	
51 Johnstone, Lance, DE, Temple	2001-05



Lance Johnstone

26 84 21 82 89 31 32 69	Jones, Chris, WR, Jackson St. Jones, Clinton, RB, Michigan St. Jones, Hassan, WR, Florida St. Jones, Mike A., WR, Tennessee SJ Jones, Mike A., WR, Tennessee SJ Jones, Rushen, CB, Vanderbilt Jones, Rushen, CB, Vanderbilt Jones, Shawn, S, Georgia Tech Jones, Wayner, T, Utah 43/83/89 Jordan, Andrew, TE, V	1986-92 2001 t. 1983-85 1990-91 2003-04 1993 1987
22	laudan Joff C Tules	1965-67
	Jordan, Jeff, S, Tulsa	
	Jordan, Steve, TE, Brown	1982-94
98	Joseph, Linval, DT, East Carolina	
33	Josey, Henry, RB, Missouri	2014
	Joyce, Don, DE, Tulane	1961
KI		
51		2014
	Kalil, Matt, T, USC	2012-14
69		1988-93
11	Kapp, Joe, QB, California	1967-69
3		1989
29	Kassulke, Karl, DB, Drake	1963-72
48		2011
39	Kellar, Mark, RB, No. Illinois	1976-78
25	Kelly, Eric, CB, Kentucky	2001-03
61	Kelly, Lewis, T/G, South Carolina	
73	Kennedy, Jimmy, DT, Penn State	2008-10

HISTORY

(ICKOFF

EXECUTIVES

COACHES

STAFF

PLAYERS

ROOKIES

2014 SEASON

RECORDS

PLAYOFF RECORDS

83 Kent, Joey, WR, Tennessee 2000 43 Keys, Brady, CB, Colorado St. 1967 80 Kidd, Keith, WR, Arkansas 1987 Killings, Cedric, DT, Carson-Newman 2002-03 95 38 King, Caleb, RB, Georgia 2011 74 King, Phil, RB, Vanderbilt 1965-66 Kingsriter, Doug, TE, Minnesota 1973-75 89 36 Kirby, John, LB, Nebraska 1964-68 52 Kirksey, William, LB, Southern Miss. 1990 40/85 Kleinsasser, Jim, TE/FB, No. Dakota 1999-11 4/5 Kluwe, Chris, P, UCLA 2005-12 25 Knoff, Kurt, S, Kansas 1979-82 Koch, Greg, G, Arkansas Kolodziei, Ross, Wisconsin 68 1987 96 2006 1963 26 Kosens, Terry, S. Hofstra 89 Kramer, Kent, TE, Minnesota 1969-70 q Kramer, Tommy, OB, Rice 1977-89 22 Krause, Paul, S, Iowa 1968-79 78 Kropog, Troy, G, Tulane 2012 Krueger, Todd, QB, Northern Michigan 5 1987 LLL 59 Lacey, Bob, C, North Carolina 1964 26 Lacey, Jacob, CB, Oklahoma State 2013 63 Lacina, Corbin, G, Augustana 1999-02 Lamson, Chuck, S, Wyoming 21 1962-63 58 Langer, Jim, C, South Dakota St. 1980-81 52 Lapham, Bill, C, Iowa 77 Larsen, Gary, DT, Concordia 1961 1965-74 87 Lash, Jim, WR, Northwestern 1973-76 65 Lawson, Steve, G, Kansas 1973-75 51 Leber, Ben, LB, Kansas State 2006-10 80 LeCount, Terry, WR, Florida 1979-83: '87 32 Lee, Amp, RB, Florida State 1994-96 19 Lee, Bob, QB/P, Pacific 1969-72: '75-78 Lee, Carl, CB, Marshall 1983-93 39 57 Leman, I. LB. Illinois 2009 59 Leo, Jim, DE, Cincinnati 1961-62 31 Lester, Darrell, RB, McNeese St. 1964 49 Lewis, Dave, RB, Northern Iowa 1987 17 Lewis, Greg, WR, Illinois 2009-10 87 Lewis, Leo, WR, Missouri 1981-91 43 Liddiard, Brody, TE/LS, Colorado 2001-03 73 Linden, Errol, T. Houston 1962-65 61/62 Lindsay, Everett, OL, Mississippi 1993-98; 2001-03 21 Lindsey, Jim, RB, Arkansas 1966-72 48 Line, Zach, FB, SMU 2013-14 76 Lingenfelter, Bob, T, Nebraska 1978 55 Livingston, Cliff, LB, UCLA 1967 13 Livingston, Mike, QB, SMU 1980 76 Liwienski, Chris, T/G, Indiana 1998-05 71 Loadholt, Phil, T, Oklahoma 2009-14 12/18 Locke, Jeff, P, UCLA 2013-14 46 Loeffler, Cullen, LS, Texas 2004-14 1987 38 Louallen, Fletcher, S. Livingston 8 Longwell, Ryan, K, California 2006-11 75/73Love, DeMarcus, OT, Arkansas 2011-12 23 Love, Terry, S. Murrav State 1987 63 Lowdermilk, Kirk, C, Ohio State 1985-92 25 Lowe, Omare, S, Washington 2004 57 Luce, Derrel, LB, Baylor 1979-80 75 Lurtsema, Bob, DE, West. Michigan 1971-76 Lush, Mike, S, East Stroudsburg 77 1986 35 Lynch, James, FB, Maryland 2003 96 Lyon, Billy, DL, Marshall 2003 MMM 71 MacDonald, Mark, G, Boston Coll. 1985-88 46 Mackbee, Earsell, CB, Utah St. 1965-69 Malano, Mike, G, San Diego St. 2002 69 75 Manley, James, DT, Vanderbilt 1996-97 Mann, Maurice, WR, Washington 2006 Manning, Archie, QB, Mississippi 1983-84 4 Manusky, Greg, LB, Colgate 91 1991-93 Marinaro, Ed, RB, Cornell 49 1972-75 70 Marshall, Jim, DE, Ohio State 1961-79 48 Marshall, Larry, S, Maryland 1974 55 Martin, Amos, LB, Louisville 1972-76 89 Martin, Billy, TE, Georgia Tech 1968 1984-88 56/94/98/57 Martin, Chris, LB, Auburn Martin, Doug, DE, Washington 1980-89 79 90 Martin, Steve, DT, Missouri 2004 20 Mason, Tommy, RB, Tulane 1961-66 66 Maurer, Andy, G, Oregon 1974-75 56 Mauti, Michael, LB, Penn State 2013-14 5 May, Chad, QB, Kansas State 1995 88 May, Marc, TE, Purdue 35 Mayberry, Doug, RB, Utah St. 1987 1961-62 23 Mayes, Mike, CB, LSU 1991 Mays, Kivuusama, LB, North Carolina 53 1998-99 1987-88 73 Mays, Stafford, DT, Washington 31/21 McCauley, Marcus, CB, Fresno St. 2007-08 1973-8N 33 McClanahan, Brent, RB, Arizona St. 96 McClendon, Skip, DE, Arizona St. 1997 McCormick, John, QB/P, Massachusetts 15 1967 84/80 McCullum, Sam, WR, Montana St. 1974-75; 82-83 74 McCurry, Mike, G, Indiana 1987

58 McDaniel, Ed, LB, Clemson 1992-01 64 McDaniel, Randall, G, Arizona St. 1988-99 88 McDole, Mardve, WR, Mississippi St. 1981-83 34 McDonald, Ramos, CB, New Mexico 1998-99 39 McElhenny, Hugh, RB, Washington 1961-62 60 McElroy, Reggie, T, West Texas St. 55 McGill, Mike, LB, Notre Dame 1994 1968-70 37 McGriggs, Lamar, S, West. Illinois 1993-94 86 McKeever, Marlin, TE, USC 1967 McKenzie, Tyrone, LB, South Florida 58 2012 74 McKinnie, Bryant, T, Miami (Fla.) 2002-10 31 McKinnon, Jerick, RB, Georgia Southern 2014 McMahon, Jim, QB, BYU McMillian, Audray, CB, Houston 9 1993 26 1989-93 McMullen, Billy, WR, Virginia 2006 12 5 McNabb, Donovan, QB, Syracuse 2011 12 McNeil, Tom, P, Stephen F. Austin 1970 54 McNeill, Fred, LB, UCLA 1974-85 60 McQuaid, Dan, T, UNLV 1988 McWatters, Bill, RB, North Texas 37 1964 2000 87 McWilliams, Johnny, TE, USC Meamber, Tim, LB, Washington 1985 18 Mercer, Mike, K, Arizona St. 1961-62 57 Merriweather, Mike, LB, Pacific 1989-92 Meylan, Wayne, LB, Nebraska 1970 56 98 Micech, Phil, DE, Wis,-Platteville 1987 21 Michel, Tom, RB, East Carolina 1964 84 Middleton, Dave, WR, Auburn 1961 75 Millard, Keith, DT, Washington St. 1985-91 55/59 Miller, Corey, LB, South Carolina 1999 87 Miller, Kevin, WR, Louisville 1978-80 5 Miller, Larry, QB, Northern Iowa 1987 35 Miller, Robert, RB, Kansas 1975-80 14 Miller, Romaro, QB, Mississippi 64 Million, Ted. G. Duke 2001 1987 2007-09 45 Mills, Garrett, TE, Tulsa 45 Mills, John Henry, FB, Wake Forest 1999 Mincy, Charles, S, Washington 21 1995 92 Mitchell, Jayme, DE, Mississippi 2006-10 Mitchell, Marvin, LB, Tennessee 2012-13 55 68 Mitchell, Mel, G, Tennessee St. 1980 71 Mitrione, Matt. DT. Purdue 2005 2002-04 Mixon, Kenny, DE, LSU 90 Molden, Fred, DT, Jackson State 1987 94 Monty, Pete, LB, Wisconsin 2001 Moon, Warren, QB, Washington 1994-96 45 Moore, Leonard, RB, Jackson St. 1987 36 Moore, Manfred, RB, USC 1977 Moore, Mewelde, RB, Tulane 2004-07 30 31 Morgan, Don, S. Nevada-Reno 1999-01 Morrell, Kyle, S, BYU 35 1985-86 40 Morris, Jack, CB, Oregon 1961 68 Morris, Mike, C, NE Missouri St. 1991-99 1996-07 33 Morrow, Harold, RB, Auburn Mosley, C.J., Missouri Moss. Eric. OL. Ohio State 96 2005 79 1997 1998-04 '10 84 Moss, Randy, WR, Marshall 24 Mostardi, Rich, S, Kent State 1961 Mularkey, Mike, TE, Florida 86 1983-88 Mullaney, Mark, DE, Colorado St. 77 1975-87 24 Munnerlyn, Captain, CB, South Carolina 2014 31 Munsey, Nelson, CB, Wyoming 1978 88 Murphy, Fred, TE, Georgia Tech 1961 68 Murphy, Kevin, T, Harvard 19 Murphy, Yo, WR, Idaho 2013 1999 3 Murray, Eddie, K, Tulane 1997 74 Myers, Frank, T, Texas A&M 1978-80 <u>N N Ń</u> 51/59 Najarian, Pete, LB, Minnesota 1987 15 Nance, Martin, WR, Miami (OH) 2006 59 Nattiel, Mike, LB, Florida 2003-04 28 Ned, Larry, RB, San Diego St. 2003-04 17 Nelson, Ben, WR, Saint Cloud St. 2004 1 Nelson, Chuck, K, Washington 1986-88 1982-89;91-92 20 Nelson, Darrin, RB, Stanford 32 Nelson, David, RB, Heidelberg 1984 2000-02 56 Nelson, Jim, LB, Penn St. 2003-04 38 Nelson, Rhett, CB, Colorado St. Newbill, Richard, LB, Miami (Fla.) 1990 52 Newman, Keith, LB, North Carolina 2004-05 86 Newman, Pat, WR, Utah State 1990 18 Newsome, Harry, P, Wake Forest 96 Newton, Tim, DT, Florida 1990-93 1985-89 71 Niehaus, Steve, DT, Notre Dame 1979 Nix, Roosevelt, DT, Cental St. 79 1994 99 Noga, Al, DE, Hawaii 1988-97 49 Nord, Keith, S, St. Cloud St. 1979-85 97 Norman, Tony, DE, Iowa State 1987 90 Northern, Gabe, DE/LB, LSU 2000 85 Novoselsky, Brent, TE, Pennsylvania 1989-94 000 89 Obee, Terry, WR, Oregon 1991 74 O'Brien Dave G Boston Coll 1963-64 96 O'Neal, Andre, LB, Marshall 2001 7 O'Sullivan, J.T., QB, Cal-Davis 2005

74	Offord Willie S South Carolina	2002-05
55	Offord, Willie, S, South Carolina Onatolu, Kenny, LB, Nebraska-Omaha	2009-11
69	Ori, Frank, G, Northern Iowa	1987
31	Osborne, Clancy, LB, Arizona St.	1961-62
41	Osborn, Dave, RB, North Dakota	1965-75
	49/45 Owens, Richard, TE, Louisville	2004-06
88	Page, Alan, DT, Notre Dame	1967-78
24	Page, Jarrad, S. UCLA	2011
22		1994-00
51	Palmer, Mitch, LS, Colorado St.	2000
27	Parker, Anthony, CB, Arizona St.	1992-94
81	Parks, Rickey, WR, ArkPine Bluff Paschal, Doug, RB, North Carolina	1987 1980-81
	Patterson, Cordarrelle, WR, Tennessee	
79	Patton, Jerry, DT, Nebraska	1971
95	Patton, Jerry, DT, Nebraska Paup, Bryce, DE, Northern Iowa	2000
41	Paymah, Karl, CB, Washington St.	2009
31 24	Paymah, Karl, CB, Washington St. Payton, Eddie, RB, Jackson St. Pearson, Jayice, S, Washington	1980-82 1993
66	Penterost John G LICLA	1967
68	Pentecost, John, G, UCLA Perreault, Pete, G, Long Beach St. Perry, Jason, S, North Carolina St.	1971
31	Perry, Jason, S, North Carolina St.	2002
22	Pesonen, Dick, LB, MinnDuluth	1961
28		2007-14
66 28	Phillips, Anthony, CB, Texas A&M-King	1961 sville 1998
30	Phillips, Bobby, RB, Virginia Union	1995
82	Phillips, Jim, WR, Auburn	1965-67
	(79/91 Phillips, Joe, DT, SMU	1986; '99
22	Pinner, Artose, RB, Kentucky	2006
63	Ploeger, Kurt, DT, Gustavus Adolphus	1987
29	Poage, Ray, TE, Texas Poltl, Randy, S, Stanford	1963 1974
7	Ponder, Christian, QB, Florida St.	2011-14
52	Porter, Ron, LB, Idaho Powell, Art, WR, San Jose St.	1973
24	Powell, Art, WR, San Jose St.	1968
	Powers, John, TE, Notre Dame	1966
2/	Prater, Shaun, CB, Iowa Prentice, Travis, RB, Miami (Ohio)	2013-14 2001
/9	Prestel, IIm, DT, Idano	1961-65
39	Price, Jabari, CB, North Carolina Prior, Anthony, CB, Washington St. Provost, Ted, CB, Ohio State	2014
40	Prior, Anthony, CB, Washington St.	1996-97
28	Provost, Ted, CB, Ohio State	1970
66	Pyle, Palmer, G, Michigan St. 2 0	1964
92	Quinn, Kelly, LB, Michigan St.	1987
R	RR	
64	Rabold, Mike, G, Indiana	1961-62
60	Rabold, Mike, G, Indiana Radovich, Drew, T, USC	2008
60 9	Rabold, Mike, G, Indiana Radovich, Drew, T, USC Ramsev, Patrick, OB, Tulane	2008 2010
60 9 93	Rabold, Mike, G, Indiana Radovich, Drew, T, USC Ramsey, Patrick, QB, Tulane Randle, John, DT, Texas A&I Randoloh, AI, CB, Iowa	2008 2010 1990-00
60 9 93 34 28	Rabold, Mike, G, Indiana Radovich, Drew, T, USC Ramsey, Patrick, QB, Tulane Randle, John, DT, Texas A&I Randolph, AJ, CB, Iowa Rashad, Ahmad, WR, Oregon	2008 2010
60 9 93 34 28	Rabold, Mike, G, Indiana Radovich, Drew, T, USC Ramsey, Patrick, QB, Tulane Randle, John, DT, Texas A&I Randolph, AJ, CB, Iowa Rashad, Ahmad, WR, Oregon	2008 2010 1990-00 1973 1976-82 1987-89
60 93 34 28 52 30	Rabold, Mike, G, Indiana Radovich, Drew, T, USC Ramsey, Patrick, QB, Tulane Randle, John, DT, Texas A&I Randolph, AJ, CB, Iowa Rashad, Ahmad, WR, Oregon Rasmussen, Randy, G, Minnesota 4/4 Raymond, Mistral, S, South Florida	2008 2010 1990-00 1973 1976-82 1987-89 2011-14
60 93 34 28 52 30 11	Rabold, Mike, C, Indiana Radovich, Drew, T, USC Ramsey, Patrick, OB, Tulane Randle, John, DT, Texas AGi Randolph, AI, CB, Iowa Rashad, Ahmad, WR, Oregon Rasmussen, Randy, C, Minnesota /41 Raymond, Mistral, S, South Florida Reaves, John, OB, Florida	2008 2010 1990-00 1973 1976-82 1987-89 2011-14 1979
60 93 34 28 52 30 11 22	Rabold, Mike, G, Indiana Radovich, Drew, T, USC Ramsey, Patrick, QB, Tulane Randle, John, DT, Texas AGI Randlojh, AJ, CB, Iowa Rashad, Ahmad, WR, Oregon Rastmussen, Randy, G, Minnesota /41 Raymond, Mistral, S, South Florida Reaves, John, QB, Florida Redwine, Jarvis, RB, Nebraska	2008 2010 1990-00 1973 1976-82 1987-89 2011-14 1979 1981-83
60 93 34 28 52 30 11	Rabold, Mike, C, Indiana Radovich, Drew, T, USC Ramsey, Patrick, OB, Tulane Randle, John, DT, Texas AGI Randolph, AJ, CB, Iowa Rashad, Ahmad, WR, Oregon Rasmussen, Randy, C, Minnesota (41 Raymond, Mistral, S, South Florida Reaves, John, OB, Florida Redwine, Jarvis, RB, Nebraska Reed, Bob, RB, Pacific	2008 2010 1990-00 1973 1976-82 1987-89 2011-14 1979
60 93 34 28 52 30 11 22 27 91 86	Rabold, Mike, C, Indiana Radovich, Drew, T, USC Ramsey, Patrick, QB, Tulane Randle, John, DT, Texas A&I Randolph, AJ, CB, Iowa Rashad, Ahmad, WR, Oregon Rasmussen, Randy, G, Minnesota 4/4 Raymond, Mistral, S, South Florida Reaves, John, QB, Florida Redwine, Jarvis, RB, Nebraska Reed, Bob, RB, Pacific Reed, JiA, WR, Grambling 1	2008 2010 1990-00 1973 1976-82 1987-89 2011-14 1979 1981-83 1962-63 2011-12 991-99, '01
60 93 34 28 52 30 11 22 27 91 86 32	Rabold, Mike, C, Indiana Radovich, Drew, T, USC Ramsey, Patrick, OB, Tulane Randlei, John, DT, Texas AGi Randolph, AI, CB, Iowa Rashusa, A, Hanad, WR, Oregon Rasmussen, Randy, C, Minnesota 441 Raymond, Mistral, S, South Florida Redwine, Jarvis, RB. Nebraska Reed, Bob, RB, Pacific Reed, Job, RB, Pacific Reed, Jake, WR, Grambling T, Reed, Jake, WR, Grambling T, Reed, Jake, WR, Grambling	2008 2010 1990-00 1973 1976-82 1987-89 2011-14 1979 1981-83 1962-63 2011-12 991-99,'01 1968-74
60 93 34 28 52 30 11 22 27 91 86 32 73	Rabold, Mike, G, Indiana Radovich, Drew, T, USC Ramsey, Patrick, QB, Tulane Randle, John, DT, Texas AGI Randlojh, AJ, CB, Iowa Rashda, Ahmad, WR, Oregon Rastmussen, Randy, G, Minnesota /41 Raymond, Mistral, S, South Florida Reaves, John, QB, Florida Redwine, Jarvis, RB, Nebraska Reed, Bob, RB, Pacific Reed, D'Aundre, DE, Arizona Reed, Jake, WR, Grambling 1 Reed, Joscar, RB, Colorado St. Rehder, Tom, G, Notre Dame	2008 2010 1990-00 1973 1976-82 1987-89 2011-14 1979 1981-83 1962-63 2011-12 2011-12 991-99,'01 1968-74 1992
60 93 34 28 52 30 11 22 27 91 86 32 73 89	Rabold, Mike, C, Indiana Radovich, Drew, T, USC Ramsey, Patrick, OB, Tulane Randle, John, DT, Texas AGi Randolph, AI, CB, Iowa Rashusae, Randy, C, Minnesota 41 Raymond, Mistral, S, South Florida Redwine, Jarvis, RB, Nebraska Reed, Bob, RB, Pacific Reed, D'Aundre, DE, Arizona Reed, Jake, WR, Grambling Reed, Jake, WR, Grambling Reed, Jacar, RB, Colorado St. Rehder, Tom, G, Notre Dame Reichow, Jerry, WR, Iowa	2008 2010 1990-00 1973 1976-82 1987-89 2011-14 1987-89 2011-14 1981-83 2011-12 991-99/01 1968-74 1992 1961-64
60 93 34 28 52 30 11 22 27 91 86 32 73 89 83	Rabold, Mike, C, Indiana Radovich, Drew, T, USC Ramsey, Patrick, OB, Tulane Randlei, John, DT, Texas AGI Randolph, AJ, CB, Iowa Rashdad, Ahmad, WR, Oregon Rasmussen, Randy, C, Minnesota 41 Raymond, Mistral, S, South Florida Reaves, John, OB. Florida Reaves, John, OB. Florida Reed, Dabo, RB, Pacific Reed, DS, RB, Pacific Reed, DB, RB, Pacific Reed, JB, WR, Grambling 1, Reed, Oscar, RB, Colorado St. Rehder, Tom, C, Notre Dame Reichow, Jerry, WR, Iowa (SB Reisner, Allen, TE, Iowa	2008 2010 1990-00 1973 1976-82 1987-89 2011-14 1979 1981-83 1962-63 2011-12 2011-12 991-99,'01 1968-74 1992
60 93 34 28 52 30 11 22 27 91 86 32 73 89 83	Rabold, Mike, C, Indiana Radovich, Drew, T, USC Ramsey, Patrick, OB, Tulane Randlei, John, DT, Texas AGI Randolph, AJ, CB, Iowa Rashdad, Ahmad, WR, Oregon Rasmussen, Randy, C, Minnesota 41 Raymond, Mistral, S, South Florida Reaves, John, OB. Florida Reaves, John, OB. Florida Reed, Dabo, RB, Pacific Reed, DS, RB, Pacific Reed, DB, RB, Pacific Reed, JB, WR, Grambling 1, Reed, Oscar, RB, Colorado St. Rehder, Tom, C, Notre Dame Reichow, Jerry, WR, Iowa (SB Reisner, Allen, TE, Iowa	2008 2010 1990-00 1976-82 1987-89 2011-14 1979 1981-83 1962-63 2011-12 991-99,'01 1968-74 1992 1961-64 2011-12 1969 2013
60 93 34 28 52 30 11 22 27 91 86 32 73 89 83	Rabold, Mike, C, Indiana Radovich, Drew, T, USC Ramsey, Patrick, OB, Tulane Randlei, John, DT, Texas AGI Randolph, AJ, CB, Iowa Rashdad, Ahmad, WR, Oregon Rasmussen, Randy, C, Minnesota 41 Raymond, Mistral, S, South Florida Reaves, John, OB. Florida Reaves, John, OB. Florida Reed, Dabo, RB, Pacific Reed, DS, RB, Pacific Reed, DB, RB, Pacific Reed, JB, WR, Grambling 1, Reed, Oscar, RB, Colorado St. Rehder, Tom, C, Notre Dame Reichow, Jerry, WR, Iowa (SB Reisner, Allen, TE, Iowa	2008 2010 1990-00 1973 1976-82 1987-89 2011-14 1979 1981-83 1962-63 2011-12 2011-12 991-99,'01 1964-64 2011-12 1969 2013 1969
60 93 34 28 52 30 11 22 27 91 86 32 73 89 83	Rabold, Mike, C, Indiana Radovich, Drew, T, USC Ramsey, Patrick, OB, Tulane Randlei, John, DT, Texas AGI Randolph, AJ, CB, Iowa Rashdad, Ahmad, WR, Oregon Rasmussen, Randy, C, Minnesota 41 Raymond, Mistral, S, South Florida Reaves, John, OB. Florida Reaves, John, OB. Florida Reed, Dabo, RB, Pacific Reed, DS, RB, Pacific Reed, DB, RB, Pacific Reed, JB, WR, Grambling 1, Reed, Oscar, RB, Colorado St. Rehder, Tom, C, Notre Dame Reichow, Jerry, WR, Iowa (SB Reisner, Allen, TE, Iowa	2008 2010 1990-00 1973 1976-82 1987-89 2011-14 1979 1981-83 1962-63 2011-12 991-99,01 1968-74 1996-84 2011-12 2011-12 1966-64 2013 1990 1965-66
60 9 93 344 288 522 30 11 22 27 91 866 32 27 73 89 83 83 856 67 67 14 19 7 7	Rabold, Mike, C, Indiana Radovich, Drew, T, USC Ramsey, Patrick, OB, Tulane Randle, John, DT, Texas AGI Randle, John, DT, Texas AGI Rashad, Ahmad, WR, Oregon Rasmussen, Randy, C, Minnesota 441 Raymond, Mistral, S, South Florida Redwine, Jarvis, RB, Nebraska Reed, Bob, RB, Pacific Reed, Joh, WR, Grambling Reed, Jake, WR, Grambling Reed, Jake, WR, Grambling Reed, Jake, WR, Grambling Reiden, Jern, WR, Jowa 78 Reisner, Allen, TE, Iowa Remirre, Mike, LB, Iowa Remirres, Mike, T, Oregon State Rentrog, Gibert, OB, Tennessee St. Rentzel, Lance, WR, Oklahoma	2008 2010 1990-00 1973 1976-82 1987-89 2011-14 1962-63 2011-12 1962-63 2011-12 1962-63 2011-12 1965-64 2013 1990 1965-66 1990-95
60 9 93 344 288 522 30 11 22 27 91 866 32 27 73 89 83 83 856 67 67 14 19 7 7	Rabold, Mike, C, Indiana Radovich, Drew, T, USC Ramsey, Patrick, OB, Tulane Randle, John, DT, Texas AGi Randolph, AI, CB, Iowa Rashda, Ahmad, WR, Oregon Rasmussen, Randy, C, Minnesota 441 Raymond, Mistral, S, South Florida Reaves, John, OB, Florida Reaves, John, OB, Florida Reed, Bob, RB, Pacific Reed, Johndre, DE, Arizona Reed, Jake, WR, Grambling Teed, Oscar, RB, Colorado St. Rehder, Torm, G, Notre Dame Reichow, Jerry, WR, Iowa 789 Reisner, Allen, TE, Iowa Reilly, Mike, LB, Iowa Reilly, Mike, LB, Iowa Reitzel, Lance, WR, Oklahoma Revizi, Fuad, K, Tennessee St. Revaraud, Danius, WR, West Virginia	2008 2010 1990-00 1973 1976-82 1987-89 2011-14 1979 1981-83 1962-63 2011-12 991-99,01 1968-74 1996-84 2011-12 2011-12 1966-64 2013 1990 1965-66
60 99334 28852230 111 22273 73389 893835 6773 144 1997 8229 888	Rabold, Mike, C, Indiana Radovich, Drew, T, USC Ramsey, Patrick, OB, Tulane Randle, John, DT, Texas AGi Randle, John, DT, Texas AGi Rashussen, Randy, C, Minnesota 441 Raymond, Mistral, S, South Florida Redwine, Jarvis, RB, Nebraska Reed, Bb, RB, Pacific Reed, D'Aundre, DE, Arizona Reed, Jake, WR, Cirrambling Reed, Jacar, RB, Colorado St. Rehder, Tom, G, Notre Dame Reichow, Jerry, WR, Iowa 493 Reisner, Allen, TE, Iowa Reimmers, Mike, T. Oregon State Rentrel, Lance, WR, Oklahoma Reviz, Fuad, K, Tennessee Reynaud, Danis, WR, West Virginia Rhodes, Xavier, CB, Florida State Rhvmes, Buster, WR, Oklahoma	2008 2010 1990-00 1973 1976-82 1987-89 2011-14 1987-89 2011-12 991-99,01 1965-66 2011-12 992 1961-64 2011-12 1969 2013 1990 1965-66 9900-95 2008-09 2013-14 1985-87
60 9933 344 28852 300 111 2227 73 899 833 566 67 14 19 7 822 299 888 888 888 888 81	Rabold, Mike, C, Indiana Radovich, Drew, T, USC Ramsey, Patrick, OB, Tulane Randle, John, DT, Texas AGi Randle, John, DT, Texas AGi Rashussen, Randy, C, Minnesota 441 Raymond, Mistral, S, South Florida Redwine, Jarvis, RB, Nebraska Reed, Bb, RB, Pacific Reed, D'Aundre, DE, Arizona Reed, Jake, WR, Cirrambling Reed, Jacar, RB, Colorado St. Rehder, Tom, G, Notre Dame Reichow, Jerry, WR, Iowa 493 Reisner, Allen, TE, Iowa Reimmers, Mike, T. Oregon State Rentrel, Lance, WR, Oklahoma Reviz, Fuad, K, Tennessee Reynaud, Danis, WR, West Virginia Rhodes, Xavier, CB, Florida State Rhvmes, Buster, WR, Oklahoma	2008 2010 1990-00 1973 1976-82 2011-14 1987-89 2011-12 991-99,101 1968-74 1992 2011-12 991-99,101 1965-66 1990-95 2008-09 2003-14 1985-87 1988-87
60 9334 28 522300 11 2227 91 86632 27 33 5667 67 73 898 83 5667 67 782 29 888 83 83 83 83 83 83 83 83 83 83 83 83	Rabold, Mike, C, Indiana Radovich, Drew, T, USC Ramsey, Patrick, OB, Tulane Randle, John, DT, Texas AGi Randle, John, DT, Texas AGi Rasmusen, Randy, C, Minnesota 41 Raymond, Mistral, S, South Florida Redwine, Jarvis, RB, Nebraska Reed, Bob, RB, Pacific Reed, D'Aundre, DE, Arizona Reed, Jake, WR, Grambling Reed, Jake, WR, Grambling Reed, Jake, WR, Grambling Reichow, Jerr, UMR, Jowa 489 Reisner, Allen, TE, Jowa Reithw, Jier, UB, Jowa 89 Reisner, Allen, TE, Jowa Reithy, Mike, T, Oregon State Renfroe, Gilbert, OB, Tennese St. Rentzel, Lance, WR, Oklahoma Reveiz, Fuad, K, Tennesse Reynaud, Darius, WR, West Virginia Rhodes, Xavier, GB, Florida State Rhymes, Buster, WR, Oklahoma Ricardo, Benny, K, San Diego St. Rice, Allen, RB, Baylor	2008 2010 1990-00 1973 1976-82 1987-89 2011-14 1979 1981-83 1962-63 2011-12 2011-12 1961-64 2011-12 1965-66 1990-95 2008-09 2013-14 1995-87 1990-95 2008-09 2013-14 1985-87 1983 1984-90
60 93344 28852 52277 91122 7330 8998 83325 6677 144 19 7 7 8229 8888 81 36671 89988 835667 7 899888 835667 89988 835667 80781 807801 80781 80761 807810000000000	Rabold, Mike, C, Indiana Radovich, Drew, T, USC Ramsey, Patrick, OB, Tulane Randlei, John, DT, Texas AGI Randolph, AI, CB, Iowa Rashda, Ahmad, WR, Oregon Rasmussen, Randy, C, Minnesota 41 Raymond, Mistral, S, South Florida Redwine, Jarvis, RB, Nebraska Reed, Bob, RB, Pacific Reed, D'Andre, DE, Arizona Reed, Jake, WR, Grambling T, Reed, Jozan, RB, Colorado St. Rehder, Tom, C, Notre Dame Reichow, Jerry, WR, Iowa 789 Reisner, Allen, TE, Iowa Reilly, Mike, LB, Iowa Reilly, Mike, CB, Florida State Rentzel, Lance, WR, Oklahoma Reveiz, Fuad, K, Tennessee St. Ricardo, Benny, K, San Diego St. Ricardo, Benny, K, San Diego St. Rice, Vieny, WS, Swith Carolina	2008 2010 1990-00 1973 1976-82 1987-89 2011-14 1987-89 2011-12 291-99,'01 1962-63 2011-12 291-99,'01 1968-74 1992-95 2013 1990-95 2008-09 2013-14 1985-87 1983-1984-90 2007-10
60 9334 28 522300 11 2227 91 86632 27 33 5667 67 73 898 83 5667 67 782 29 888 83 83 83 83 83 83 83 83 83 83 83 83	Rabold, Mike, C, Indiana Radovich, Drew, T, USC Ramsey, Patrick, OB, Tulane Randlei, John, DT, Texas AGI Randolph, AI, CB, Iowa Rashda, Ahmad, WR, Oregon Rasmussen, Randy, C, Minnesota 41 Raymond, Mistral, S, South Florida Redwine, Jarvis, RB, Nebraska Reed, Bob, RB, Pacific Reed, D'Andre, DE, Arizona Reed, Jake, WR, Grambling T, Reed, Jozan, RB, Colorado St. Rehder, Tom, C, Notre Dame Reichow, Jerry, WR, Iowa 789 Reisner, Allen, TE, Iowa Reilly, Mike, LB, Iowa Reilly, Mike, CB, Florida State Rentzel, Lance, WR, Oklahoma Reveiz, Fuad, K, Tennessee St. Ricardo, Benny, K, San Diego St. Ricardo, Benny, K, San Diego St. Rice, Vieny, WS, Swith Carolina	2008 2010 1990-00 1973 1976-82 2011-14 1979 1981-83 2011-12 991-99,101 1962-63 2011-12 991-99,101 1968-74 1969-75 2018-164 2011-12 1969-95 2008-09 2013-14 1985-87 1988-19 1984-90 2007-10 1987-88 2007
600 93344288 522370 1112222773 866374 89383 8335667 144 19977 8229 8888 8113667 144 199778 81888 81889 833567 136677 1445778 11366778 11366778 113778 1137778 113778 1137778 1137778 1137778 1137778 1137778 11377778 1137777	Rabold, Mike, C, Indiana Radovich, Drew, T, USC Ramsey, Patrick, OB, Tulane Randle, John, DT, Texas AGi Randle, John, DT, Texas AGi Rasmusen, Randy, C, Minnesota (41 Raymond, Mistral, S, South Florida Redwine, Jarvis, RB, Nebraska Reed, Bob, RB, Pacific Reed, D'Aundre, DE, Arizona Reed, Jake, WR, Grambling Reed, Jake, WR, Grambling Reed, Jake, WR, Grambling Reichow, Jerry, UNE, Iowa (89 Reisner, Allen, TE, Iowa Reithow, Jerry, UNE, Iowa (89 Reisner, Allen, TE, Iowa Reither, OB, Torgon State Renfroe, Gilbert, OB, Tennese St. Rentzel, Lance, WR, Oklahoma Reveiz, Fuad, K. Tennessee Reynaud, Darius, WR, West Virginia Rhodes, Xavier, CB, Horida State Rhymes, Buster, WR, Oklahoma Ricando, Benny, K, San Diego St. Rice, Allen, RB, Baylor Rice, Sidney, WR, South Carolina Richardson, Kyle, P, Arkansas St. Brichardson, Towy EB Auburn	2008 2010 1990-00 1973 1976-82 2011-14 1979 1981-83 2011-12 1962-63 2011-12 1968-74 1992 1968-74 1992 2013 1990-95 2013-14 1985-87 1985-87 1985-87 1985-87 1985-87 2008-09 2007-10 1987-88 2002
600 93344288 522370 1112222773 866374 89383 8335667 144 19977 8229 8888 8113667 144 199778 81888 81889 833567 136677 1445778 11366778 11366778 113778 1137778 113778 1137778 1137778 1137778 1137778 1137778 11377778 1137777	Rabold, Mike, C, Indiana Radovich, Drew, T, USC Ramsey, Patrick, OB, Tulane Randle, John, DT, Texas AGi Randle, John, DT, Texas AGi Rasmusen, Randy, C, Minnesota (41 Raymond, Mistral, S, South Florida Redwine, Jarvis, RB, Nebraska Reed, Bob, RB, Pacific Reed, D'Aundre, DE, Arizona Reed, Jake, WR, Grambling Reed, Jake, WR, Grambling Reed, Jake, WR, Grambling Reichow, Jerry, UNE, Iowa (89 Reisner, Allen, TE, Iowa Reithow, Jerry, UNE, Iowa (89 Reisner, Allen, TE, Iowa Reither, OB, Torgon State Renfroe, Gilbert, OB, Tennese St. Rentzel, Lance, WR, Oklahoma Reveiz, Fuad, K. Tennessee Reynaud, Darius, WR, West Virginia Rhodes, Xavier, CB, Horida State Rhymes, Buster, WR, Oklahoma Ricando, Benny, K, San Diego St. Rice, Allen, RB, Baylor Rice, Sidney, WR, South Carolina Richardson, Kyle, P, Arkansas St. Brichardson, Towy EB Auburn	2008 2010 1990-00 1973 1975-82 2011-14 1979 1981-83 1962-63 2011-12 1961-64 2011-12 1961-64 2011-12 1960-92 2013-14 1990-95 2008-09 2013-14 1985-87 1988-92 2013-14 1985-87 1988-92 2007-10 1987-88 2002 2006-07 1974-84
60 93344 28852230 1112227 9118633227 91186633227 91186633227 91186633227 91186633227 911866332 91186332 91196332 91196332 91196332 91196332 91196332 91196332 91196332 91196332 91196332 91196332 91196332 91196332 91196332 9119779 91197779 91197779 91197779 91197779 911977779 911977777777	Rabold, Mike, C, Indiana Radovich, Drew, T, USC Ramsey, Patrick, OB, Tulane Randle, John, DT, Texas AGI Randle, John, DT, Texas AGI Rashad, Ahmad, WR, Oregon Rasmussen, Randy, C, Minnesota 441 Raymond, Mistral, S, South Florida Redwine, Jarvis, RB, Nebraska Reed, Bob, RB, Pacific Reed, D'Aundre, DE, Arizona Reed, Jake, WR, Grambling 1 Reed, Joscar, RB, Colorado St. Rehder, Tom, K, Notra Dame Reity, Mike, LB, Iowa Remirre, Ailbert, OB, Tenessee St. Rentroe, Gibert, OB, Honda Rewiz, Fuad, K, Tennessee Reynaud, Darius, WR, West Virginia Ricardo, Benny, K, San Diego St. Ricard, Benny, K, San Diego St. Ricard, Benny, K, San Diego St. Rice, Allen, RB, Baylor Rice, Allen, RB, Baylor Richardson, Kyle, P, Arkansas St. Richardson, Crey, WR, Alabama Richardson, Kyle, P, Arkansas St. Richardson, Tow, FB, Aubum Riley, Stever, T, USC	2008 2010 1990-00 1977-82 2011-14 1987-89 1987-82 2011-14 1987-82 2011-12 1987-82 2011-12 1986-84 2011-12 1986-87 2011-12 1986-87 2013-12 1965-66 2013-14 1985-87 2013-14 1985-87 2013-14 1985-87 2008-09 2013-14 1985-87 2008-09 2013-14 1985-87 2008-09 2013-14 1985-87 2008-09 2013-14 1985-87 2008-09 2013-14 1985-87 2008-09 2007-10 1987-82 2007-10 1987-82 2007-10 1987-82 2007-10 1987-82 2007-10 1987-82 2007-10 1987-82 2007-10 1987-82 2007-10 1987-82 2007-10 1987-82 2007-10 1987-82 2007-10 1987-82 2007-10 1987-82 2007-10 1987-82 2007-10 1987-82 2007-10 1987-82 2007-10 1987-82 2007-10 1987-82 2007-10 1987-82 2011-14 1997-92 2011-14 1997-92 2011-14 1997-92 1997
600 9334 2885 52230 111222 27737 88983 89983 89983 8998 8997 8888 899 8888 899 8888 899 555 499778 8955	Rabold, Mike, C, Indiana Radovich, Drew, T, USC Ramsey, Patrick, OB, Tulane Randle, John, DT, Texas AGi Randle, John, DT, Texas AGi Rashusae, Anmad, WR, Oregon Rasmussen, Randy, C, Minnesota 41 Raymond, Mistral, S, South Florida Redwine, Jarvis, RB, Nebraska Reed, Bob, RB, Pacific Reed, D'Aundre, DE, Arizona Reed, Jake, WR, Grambling Reed, Jake, WR, Grambling Reichow, Jerry, WR, Iowa 489 Reisner, Allen, TE, Iowa Reithw, Jerry, WR, Iowa 89 Reisner, Allen, TE, Iowa Remfroe, Gilbert, OB, Tennessee Reynaud, Darius, WR, West Virginia Rhodes, Xavier, CB, Florida State Ryhmes, Buster, WR, Oklahoma Ricardo, Benny, K, San Diego St. Rice, Allen, RB, Baylor Rice, Allen, RB, Baylor Richardson, Crey, WR, Alabama Richardson, Kyle, P, Arkansas St. Richardson, Kyle, P, Arkansas St. Richardson, Tony, FB, Auburn	2008 2010 1990-00 1997-02 1975-62.2 2011-14 1977-62.2 2011-14 1975-62.2 2011-14 1962-63 2011-14 1962-63 2011-14 1965-65 2011-14 1965-65 2011-1
60 93344 28852230 1112227 9118633227 91186633227 91186633227 91186633227 91186633227 911866332 91186332 91196332 91196332 91196332 91196332 91196332 91196332 91196332 91196332 91196332 91196332 91196332 91196332 91196332 9119779 91197779 91197779 91197779 91197779 911977779 911977777777	Rabold, Mike, C, Indiana Radovich, Drew, T, USC Ramsey, Patrick, OB, Tulane Randle, John, DT, Texas AGI Randle, John, DT, Texas AGI Rashusaen, Anmad, WR, Oregon Rashusaen, Anmad, WR, Oregon Rashusaen, Anmad, WR, Oregon Rasevs, John, OB, Florida Redwine, Jarvis, RB, Nebraska Reed, Jake, WR, Grambling Reed, Jake, WR, Grambling Reed, Jake, WR, Grambling Reed, Jake, WR, Grambling Reichow, Jerry, WR, Iowa 8/8 Reisner, Allen, TE, Iowa Reithwa, Ierry, WR, Iowa 8/8 Reisner, Allen, TE, Iowa Reimfore, Gilbert, OB, Tongon State Renfroe, Gilbert, OB, Tennessee St. Rentzel, Lance, WR, Oklahoma Reveiz, Fuad, K, Tennessee Reynaud, Darius, WR, West Virginia Rhodes, Xavier, GB, Florida State Rhymes, Buster, WR, Oklahoma Ricardo, Benny, K, San Diego St. Rice, Allen, RB, Baylor Rice, Allen, RC, WR, Alabama Richardson, Kyle, P, Atkansas St. Richardson, Sol, CB, Central Florida Robinson, Neron, WR, NC. State	2008 2010 1990-00 1977-82 2011-14 1987-89 1987-82 2011-14 1987-82 2011-12 1987-82 2011-12 1986-84 2011-12 1986-87 2011-12 1986-87 2013-12 1965-66 2013-14 1985-87 2013-14 1985-87 2013-14 1985-87 2008-09 2013-14 1985-87 2008-09 2013-14 1985-87 2008-09 2013-14 1985-87 2008-09 2013-14 1985-87 2008-09 2013-14 1985-87 2008-09 2007-10 1987-82 2007-10 1987-82 2007-10 1987-82 2007-10 1987-82 2007-10 1987-82 2007-10 1987-82 2007-10 1987-82 2007-10 1987-82 2007-10 1987-82 2007-10 1987-82 2007-10 1987-82 2007-10 1987-82 2007-10 1987-82 2007-10 1987-82 2007-10 1987-82 2007-10 1987-82 2007-10 1987-82 2007-10 1987-82 2011-14 1997-92 2011-14 1997-92 2011-14 1997-92 1997
60 93344 28852 300111 227791 866677 14478 893856 677114 1977 8229 8888 118869 556677 144 1977 8229 8888 11889 8995 9888 8995 985 985 211 1887	Rabold, Mike, C, Indiana Radovich, Drew, T, USC Ramsey, Patrick, OB, Tulane Randlei, John, DT, Texas AGi Randolph, AI, CB, Iowa Rashda, Ahmad, WR, Oregon Rasmussen, Randy, C, Minnesota 441 Raymond, Mistral, S, South Florida Reaves, John, OB, Florida Reed, Dab, RB, Pacific Reed, Jake, WR, Grambling Teed, Jake, WR, Grambling Reed, Jake, WR, Granbling Reed, Jake, WR, Granbling Reichow, Jerry, WR, Jouwa 789 Reisner, Allen, TE, Iowa Reilly, Mike, L, Joregon State Remmers, Mike, T, Oregon State Remtree, Gilbert, OB, Tennessee St. Rentzel, Lance, WR, Oklahoma Revizi, Fuad, K, Tennessee Reynaud, Danius, WR, West Virginia Rhodes, Xavier, CB, Florida State Rhymes, Buster, WR, Oklahoma Richardson, Kyle, P, Arkansa St. Richardson, Kyle, P, Arkansa St. Richardson, Kyle, P, Arkansa St. Robbins, Fred, DT, Wake Forest Robinson, Gerald, DE, Auburn Robinson, Josh, CB, Central Florida Robinson, Koren, WR, NLC. State Robinson, Koren, WR, NLC. State	2008 2011 1990-00 2011 1997-00 2011 1997-00 2011 1977-82 2011-14 1979 1973 2011-14 1979 1981-83 30 2011-12 2011-12 2011-12 2011-12 2011-12 2011-12 2011-12 2011-12 2011-12 2011-12 2011-12 2011-12 1955-56 50 2013-14 1955-56 2015-56 2005-56 2005-56 2000-56 2005-56 2005-56 2005-56 2005-56
60 93344 2885 52 300 111 22277 31 868 322 2773 883 32 2773 868 32 2773 866 773 822 298 833 566 677 73 822 298 833 566 677 73 822 298 833 566 773 835 52 298 833 566 773 835 297 14 19 19 19 10 20 20 20 20 20 20 20 20 20 20 20 20 20	Rabold, Mike, C, Indiana Radovich, Drew, T, USC Ramsey, Patrick, OB, Tulane Randle, John, DT, Texas AGI Randle, John, DT, Texas AGI Rashad, Ahmad, WR, Oregon Rasmussen, Randy, C, Minnesota (4) Raymond, Mistral, S, South Florida Redwine, Jarvis, RB, Nebraska Reed, Bob, RB, Pacific Reed, D'Aundre, DE, Arizona Reed, Jake, WR, Grambling Reed, Jake, WR, Grambling Reed, Jake, WR, Grambling Reed, Jake, WR, Grambling Reichaw, Jerry, WR, Jowa (8) Reisner, Allen, TE, Iowa Reithew, Jerry, WR, Jowa (8) Reisner, Allen, TE, Iowa Reithew, Jerry, WR, Jowa Remmers, Mike, T. Oregon State Renfroe, Gilbert, QB, Tennessee St. Rentzel, Lance, WR, Oklahoma Rica, Allen, RB, Baylor Rice, Sidney, WR, South Carolina Richardson, Kyle, P, Arkansas St. Richardson, Josh, CB, Central Florida Robinson, Koren, WR, NC. State Robinson, Koren, WR, NC. State Robinson, Koren, WR, So. Carolina Robison, Brian, DE, Texas	2008 2011 1990-00 1973 1975-82 2011-14 1977-82 2011-14 1979-93 2011-12 1981-83 2011-12 1982-82 2011-12 1985-84 2011-12 1985-84 2011-12 1985-84 2011-12 1985-84 2011-12 1985-84 2011-12 1985-84 2011-12 1987-88 2005-07 1974-84 2005-07 1974-94 2005-07
600 93344 2885 52277 300 11 22277 7398 883 567 7392 832 277 7392 832 833 567 7392 838 899 833 567 788 899 833 557 832 211 16 86 899 833 899 833 833 839 833 839 833 839 833 839 833 839 833 839 833 839 833 839 833 839 833 839 833 839 833 839 833 839 839	Rabold, Mike, C, Indiana Radovich, Drew, T, USC Ramsey, Patrick, OB, Tulane Randle, John, DT, Texas AGI Randle, John, DT, Texas AGI Randba, Ahmad, WR, Oregon Rashussen, Randy, C, Minnesota 441 Raymond, Mistral, S, South Florida Redwine, Jarvis, RB, Nebraska Reed, BD, RB, Pacific Reed, DJ, RB, Pacific Reed, DJ, RB, Pacific Reed, DJ, RB, Pacific Reed, Jola, BR, Pacific Reed, Jola, BR, Pacific Reed, Jola, RB, Pacific Reed, Sang, Sa	2008 2011 1990-00 2011 1990-00 2011 1997-00 2011 1973 2011-14 1979 2011-14 1979 1981-83 2011-12 2011-12 2011-12 2011-12 2011-12 2011-12 2013 1990-93 2013-14 1955-56 2018-09 2013-14 1955-56 2018-09 2013-14 1955-56 2018-09 2013-14 1955-56 2018-09 2013-14 1955-56 2018-09 2013-14 1955-56 2018-09 2013-14 1955-56 2018-09 2013-14 1955-56 2018-09 2013-14 1955-56 2018-09 2013-14 1955-56 2017-14 2010-13 2012 2010-10 1975-56 2017-14 2010-2012 2000-2012 2000-2012 2000-2000-
60 93344 2885 52277 300 111 22277 31 86632 27733 56665 677 782 29988 833 56767 7888 1 36677 7888 1 36899 55211 36899 8985 211 188995 211 188995 211 188995 211 188995 211 188995 211 18955 211 18955 211 18955 211 18955 211 18955 211 18955 211 18955 211 18955 211 18955 211 18955 211 18955 211 19955 211 19955 211 19955 211 19955 211 19955 211 19955 211 19955 211 211 211 211 211 211 211 211 211 2	Rabold, Mike, C, Indiana Radovich, Drew, T, USC Ramsey, Patrick, OB, Tulane Randle, John, DT, Texas AGI Randle, John, DT, Texas AGI Rashad, Ahmad, WR, Oregon Rasmuseen, Randy, C, Minnesota (4) Raymond, Mistral, S, South Florida Redwine, Jarvis, RB, Nebraska Reed, Bob, RB, Pacific Reed, D'Aundre, DE, Arizona Reed, Jake, WR, Grambling Reed, Jake, WR, Grambling Reed, Jake, WR, Grambling Reed, Jake, WR, Grambling Reichaw, Jerry, WR, Jowa (89 Reisner, Allen, TE, Iowa Reithw, Jierr, UR, Iowa (89 Reisner, Allen, TE, Iowa Reinfree, Gilbert, QB, Tennesses St. Rentfree, Gilbert, QB, Tennesses St. Rentfree, Gilbert, QB, Tennesses St. Rentzel, Lance, WR, Oklahoma Rice, Allen, RB, Baylor Rice, Sidney, WR, South Carolina Richardson, Kyle, P, Arkansas St. Richardson, Greg, WR, Alabama Richardson, Kyle, P, Arkansas St. Robinson, Jorow, WR, So. Carolina Robinson, Josn, CB, Carolina Robinson, Marcus, WR, So. Carolina Robinson, Man, DE, Texas Rodenhauser, Mark, C, Illinois St. Rodenhauser, Mark, C, Illinois St.	2008 2011 1990-00 1973 1975-82 2011-14 1977-82 2011-14 1979-93 2011-12 1981-83 2011-12 1981-83 2011-12 1985-84 2011-12 1985-84 2011-12 1985-84 2011-12 1990-95 2013-14 1990-95 2013-14 1987-88 2002-01 1987-88 2006-07 1974-84 2007-10 1974-94 2005-07 1974-94 2005-07 1974-94 2005-07 1974-94 2005-07 1974-94 2005-07 1974-94 2005-07 1974-94 2005-07 1974-94 2005-07 1974-94 2005-07 1974-94 2005-07 1974-94 2005-07 1974-94 2005-07 2007-10 1974-94 2005-07 2007-10 1974-94 2005-07 2007-10 1974-94 2005-07 2007-10
600 93344 282300 11122277 31122277 31122277 31122277 31122277 31122277 31122277 31122277 31122277 3112277 3112277 3112277 3112277 3112777 31127777 31127777777777	Rabold, Mike, C, Indiana Radovich, Drew, T, USC Ramsey, Patrick, OB, Tulane Randle, John, DT, Texas AGI Randle, John, DT, Texas AGI Rashad, Ahmad, WR, Oregon Rasmussen, Randy, C, Minnesota (4) Raymond, Mistral, S, South Florida Redwine, Jarvis, RB, Nebraska Reed, Bob, RB, Pacific Reed, D'Aundre, DE, Arizona Reed, Jake, WR, Grambling 1 Reed, Jake, WR, Grambling 1 Reed, Josar, RB, Colorado St. Rehder, Tom, G, Notre Dame Reichow, Jerry, WR, Jowa (89 Reisner, Allen, TE, Iowa Reithow, Jerry, WR, Jowa (89 Reisner, Allen, TE, Iowa Reinfore, Gilbert, QB, Tennessee St. Rentzel, Lance, WR, Oklahoma Rickad, Benny, K, Tennessee Reynaud, Darius, WR, West Virginia Rice, Allen, RB, Baylor Rice, Sidney, WR, South Carolina Richardson, Kyle, P, Arkansas St. Richardson, Josh, CB, Carolina Richardson, Josh, CB, Carolina Richardson, Kyle, P, Arkansas St. Robinson, Jesn, CB, Carolina Richardson, Kyle, P, Arkansas St. Robinson, Josh, CB, Carolina Richardson, Kyle, D, Auburn Riby, Steve, T, USC	2008 2010 1990-00 1973 1975-62 2011-14 1977-62 1987-68 2011-14 1987-68 2011-14 1987-68 2011-12 1981-83 1984-83 2011-12 1981-84 2011-12 1985-66 2011-14 1985-68 2011-14 1985-88 1984-99 2013-14 1985-88 1984-99 2013-14 1985-88 2002-01 1985-88 1984-99 2007-10 1987-88 2002-01 1987-88 2002-01 1986-88 2002-01 1987-88 2002-01 2003-01 1987-88 2002-01 2003-01 1987-88 2003-01 1987-88 2003-01 1987-88 2003-01 1987-88 2003-01 1987-88 2003-01 1987-88 2003-01 1987-88 2003-01 1987-88 2003-01 1987-88 2003-01 1987-88 2003-01 1987-88 2003-01 1987-88 2003-01 1987-88 2003-01 1987-88 2003-01 1987-88 2003-01 1987-88 2003-01 1997-95 2007-01 1997-95 2007-01 2007-01 2007-01 2007-01 2007-01 2007-01 2007-01 2007-01 2007-00
600 93344 282300 11122277 31122277 31122277 31122277 31122277 31122277 31122277 31122277 31122277 3112277 3112277 3112277 3112277 3112777 31127777 31127777777777	Rabold, Mike, C, Indiana Radovich, Drew, T, USC Ramsey, Patrick, OB, Tulane Randle, John, DT, Texas AGI Randle, John, DT, Texas AGI Rashad, Ahmad, WR, Oregon Rasmussen, Randy, C, Minnesota (4) Raymond, Mistral, S, South Florida Redwine, Jarvis, RB, Nebraska Reed, Bob, RB, Pacific Reed, D'Aundre, DE, Arizona Reed, Jake, WR, Grambling 1 Reed, Jake, WR, Grambling 1 Reed, Josar, RB, Colorado St. Rehder, Tom, G, Notre Dame Reichow, Jerry, WR, Jowa (89 Reisner, Allen, TE, Iowa Reithow, Jerry, WR, Jowa (89 Reisner, Allen, TE, Iowa Reinfore, Gilbert, QB, Tennessee St. Rentzel, Lance, WR, Oklahoma Rickad, Benny, K, Tennessee Reynaud, Darius, WR, West Virginia Rice, Allen, RB, Baylor Rice, Sidney, WR, South Carolina Richardson, Kyle, P, Arkansas St. Richardson, Josh, CB, Carolina Richardson, Josh, CB, Carolina Richardson, Kyle, P, Arkansas St. Robinson, Jesn, CB, Carolina Richardson, Kyle, P, Arkansas St. Robinson, Josh, CB, Carolina Richardson, Kyle, D, Auburn Riby, Steve, T, USC	2008 2011 1990-00 2011 1990-00 2011 1990-00 2011 1975-82 2011-14 1977 1987-83 2011-14 1977 1981-83 83 1982-85 2011-12
600 993344 252300 111222277 311222277 311222277 311222277 311222277 311222277 311222277 311222277 31122277 31122277 31122277 31122277 311222777 31122777 311227777777777	Rabold, Mike, C, Indiana Radovich, Drew, T, USC Ramsey, Patrick, OB, Tulane Randle, John, DT, Texas AGI Randolph, AL, CB, Iowa Rashad, Ahmad, WR, Oregon Rasmussen, Randy, C, Minnesota 441 Raymond, Mistral, S, South Florida Redwine, Jarvis, RB, Nebraska Reed, Bob, RD, Pacific Reed, D'Aundre, DE, Arizona Reed, Jake, WR, Grambling 1 Reed, Josar, KB, Pacific Reed, Joke, WR, Grambling 1 Reed, Josar, RB, Colorado St. Rehder, Tom, C, Notre Dame Reichow, Jerry, WR, Iowa 789 Reisner, Allen, TE, Iowa Remfroe, Gilbert, OB, Tenessee St. Rentroe, Gilbert, OB, Tennessee St. Rentroe, Gibert, OB, Tenessee Reviaud, Danus, WR, West Virginia Richardson, KY, E, P. Aklabama Richardson, Kyle, P, Arkansas St. Rice, Allen, RB, Baylor Rice, Stöney, WR, South Carolina Richardson, Kyle, P, Arkansas St. Richardson, Kyle, P, Arkansas St. Richardson, Kyle, P, Arkansas St. Richardson, Kyle, P, Arkansas St. Richardson, Kyle, P, Arkansas St. Robinson, Gerald, DE, Auburn Riley, Stever, T, USC Robinson, Gerald, DE, Auburn Riey, Steve, MR, South Carolina Robinson, Koren, WR, So. Carolina Robinson, Koren, WR, So. Carolina Robinson, Koren, WR, So. Carolina Robinson, Koren, WR, Nc. State Robinson, Koren, WR, Nc. State Robinson, Koren, WR, So. Carolina Robinson, CD, C, Houtrut Robinson, CD, T, Kentucky Rose, Tels, Sae, OB, Jowa St.	2008 2011 1990-00 2011 1997-00 2011 1997-00 2011 1977-82 2011-14 1979 1973 2011-14 1979 1981-83 30 2011-12 2011-12 2011-12 2013 1981-83 40 2011-12 2013 1980-87 40 1992 2018-01 1980-87 40 2011-12 1955-56 50 2018-00 2013 1940-80 2013 1980-80 2003 11980-80 2009. 11 1980-80 2009. 11 1980-80 2009. 11 1980-80 2009. 11 1980-80 2009. 11 1980-80 2009. 11 1980-80 2009. 11 1980-80 2009. 11 1980-80 2009. 11 1980-80 2003 1980-80 2003 1980-80 2003 10 2009. 11 1980-80 2003 10 2009. 11 1980-80 2003 10 2009. 11 1980-80 2003 10 2009. 11 1980-80 2003 10 2009. 11 1980-80 2003 10 2009. 11 1980-80 2003 10 2009. 11 1980-80 2003 10 2009. 11 1980-80 2003 10 2009. 11 1980-80 2003 10 2009. 11 1980-80 2003 10 2009. 11 10 2005 10 2003 10 2003 10 2003 10 2005 10 2003 10 2003 10 2005 10 2003 10 2003 10 2005 10 2003 10 2003 10 2005 10 2003 10 2003 10 2005 10 2003 100 2003 1000 1000
600 993344 252300 111222277 311222277 311222277 311222277 311222277 311222277 311222277 311222277 31122277 31122277 31122277 31122277 311222777 31122777 311227777777777	Rabold, Mike, C, Indiana Radovich, Drew, T, USC Ramsey, Patrick, OB, Tulane Randle, John, DT, Texas AGI Randolph, AL, CB, Iowa Rashad, Ahmad, WR, Oregon Rasmussen, Randy, C, Minnesota 441 Raymond, Mistral, S, South Florida Redwine, Jarvis, RB, Nebraska Reed, Bob, RD, Pacific Reed, D'Aundre, DE, Arizona Reed, Jake, WR, Grambling 1 Reed, Josar, KB, Pacific Reed, Joke, WR, Grambling 1 Reed, Josar, RB, Colorado St. Rehder, Tom, C, Notre Dame Reichow, Jerry, WR, Iowa 789 Reisner, Allen, TE, Iowa Remfroe, Gilbert, OB, Tenessee St. Rentroe, Gilbert, OB, Tennessee St. Rentroe, Gibert, OB, Tenessee Reviaud, Danus, WR, West Virginia Richardson, KY, E, P. Aklabama Richardson, Kyle, P, Arkansas St. Rice, Allen, RB, Baylor Rice, Stöney, WR, South Carolina Richardson, Kyle, P, Arkansas St. Richardson, Kyle, P, Arkansas St. Richardson, Kyle, P, Arkansas St. Richardson, Kyle, P, Arkansas St. Richardson, Kyle, P, Arkansas St. Robinson, Gerald, DE, Auburn Riley, Stever, T, USC Robinson, Gerald, DE, Auburn Riey, Steve, MR, South Carolina Robinson, Koren, WR, So. Carolina Robinson, Koren, WR, So. Carolina Robinson, Koren, WR, So. Carolina Robinson, Koren, WR, Nc. State Robinson, Koren, WR, Nc. State Robinson, Koren, WR, So. Carolina Robinson, CD, C, Houtrut Robinson, CD, T, Kentucky Rose, Tels, Sae, OB, Jowa St.	2008 2011 1990-00 1973 1975-82 2011-14 1977-82 2011-14 1975-82 2011-12 1981-83 1982-82 2011-12 2011-12 2011-12 2011-12 2011-12 2011-12 1990-95 2011-14 1990-95 2011-14 1990-95 2011-14 1990-95 2011-14 1990-95 2011-14 1990-95 2011-14 1990-95 2011-14 1990-95 2011-14 1990-95 2011-14 1990-95 2011-14 1990-95 2011-14 1990-95 2011-14 1990-95 2011-14 1990-95 2011-14 1990-95 2011-14 1990-95 2011-14 1990-95 2011-14 1990-95 2001-10 2001-10
600 99334448 2885223733 2011 222773 2277332773 229988 11997728 299888 18899552211 36618879988 2019778 20198778 2019878 2019778 2019778 20197777 2019777777777777777777777777777777777777	Rabold, Mike, C, Indiana Radovich, Drew, T, USC Ramsey, Patrick, OB, Tulane Randle, John, DT, Texas AGI Randle, John, DT, Texas AGI Rashad, Ahmad, WR, Oregon Rasmussen, Randy, C, Minnesota (4) Raymond, Mistral, S, South Florida Redwine, Jarvis, RB, Nebraska Reed, Bob, RB, Pacific Reed, D'Aundre, DE, Arizona Reed, Jake, WR, Grambling 1 Reed, Jake, WR, Grambling 1 Reed, Josar, RB, Colorado St. Rehder, Tom, G, Notre Dame Reichow, Jerry, WR, Jowa (89 Reisner, Allen, TE, Iowa Reithow, Jerry, WR, Jowa (89 Reisner, Allen, TE, Iowa Reinfore, Gilbert, QB, Tennessee St. Rentzel, Lance, WR, Oklahoma Rickad, Benny, K, Tennessee Reynaud, Darius, WR, West Virginia Rice, Allen, RB, Baylor Rice, Sidney, WR, South Carolina Richardson, Kyle, P, Arkansas St. Richardson, Josh, CB, Carolina Richardson, Josh, CB, Carolina Richardson, Kyle, P, Arkansas St. Robinson, Jesn, CB, Carolina Richardson, Kyle, P, Arkansas St. Robinson, Josh, CB, Carolina Richardson, Kyle, D, Auburn Riby, Steve, T, USC	2008 2011 1990-00 2011 1997-00 2011 1997-00 2011 1977-82 2011-14 1979 1973 2011-14 1979 1981-83 30 2011-12 2011-12 2011-12 2013 1981-83 40 2011-12 2013 1980-87 40 1992 2018-01 1980-87 40 2011-12 1955-56 50 2018-00 2013 1940-80 2013 1980-80 2003 11980-80 2009. 11 1980-80 2009. 11 1980-80 2009. 11 1980-80 2009. 11 1980-80 2009. 11 1980-80 2009. 11 1980-80 2009. 11 1980-80 2009. 11 1980-80 2009. 11 1980-80 2003 1980-80 2003 1980-80 2003 10 2009. 11 1980-80 2003 10 2009. 11 1980-80 2003 10 2009. 11 1980-80 2003 10 2009. 11 1980-80 2003 10 2009. 11 1980-80 2003 10 2009. 11 1980-80 2003 10 2009. 11 1980-80 2003 10 2009. 11 1980-80 2003 10 2009. 11 1980-80 2003 10 2009. 11 1980-80 2003 10 2009. 11 10 2005 10 2003 10 2003 10 2003 10 2005 10 2003 10 2003 10 2005 10 2003 10 2003 10 2005 10 2003 10 2003 10 2005 10 2003 10 2003 10 2005 10 2003 100 2003 1000 1000

RECORDS

HISTORY

68 Rouse, Curtis, G, TennChattanooga	
	1982-86
89 Rowe, Ray, TE, San Diego State	1994
47 Rowland, Justin, CB, Tex. Christian	1961
54 Rubke, Karl, LB, USC	1961
57 Rudd, Dwayne, LB, Alabama 82 Rudolph, Kyle, TE, Notre Dame 55 Ruether, Mike, C, Texas	1997-00
82 Rudolph, Kyle, TE, Notre Dame	2011-14
65 Ruether, Mike, C, Texas	1994
/5 Russ, Pat, UT, Purdue	1963
 Russell, Brian, S, San Diego St. Rutland, Reggie, CB, Georgia Tech 	2002-04
48 Rutland, Reggle, LB, Georgia Tech S S S	1987-92
12 Salisbury, Sean, QB, USC	1990-94
72 Sams, Ron, C, Pittsburgh	1990-94
89 Sanders, Ken, DE, Howard Payne	1980-81
33 Sanford, Jamarca, S, Mississippi	2009-14
22 Sapp, Benny, CB, Northern Iowa	2008-09, '11
78 Sapp, Bob, G, Washington	1997-98
59 Sauer, Craig, LB, Minnesota	2000
97 Sawver, Talance, DE, UNLV	1999-03
4 Saxon, Mike, P, San Diego St. 78 Scardina, John, T, Lincoln 89 Schenk, Ed, TE, Central Florida	1994-95
78 Scardina, John, T, Lincoln	1987
89 Schenk, Ed, TE, Central Florida	1987
68 Schmidt, Roy, G, Long Beach St.	1971
54 Schmitz, Bob, LB, Montana	1966
85 Schnelker, Bob, TE, Bowling Green 60 Schreiber, Adam, C, Texas	1961
60 Schreiber, Adam, C, Texas	1990-93
53 Schuh, Jeff, LB, Minnesota	1986
 76 Schwartz, Geoff, G, Oregon 41 Scott, Carey, CB, Kentucky St. 	2012
	2002 2004-07
	2004-07
38 Scott, Todd, S. SW Louisiana	1991-94
13 Scribner, Bucky, P, Kansas	1987-89
 Scribner, Bucky, P, Kansas Selesky, Ron, C, North Central 	1987
34 Sendejo, Andrew, S, Rice	2011-14
57 Sendlein, Robin, LB, Texas	1981-84
81 Senser, Ioe, TE, West Chester St.	1979-84
29 Serwanga Wasswa CB LICLA	2000-01
45 Sharockman, Ed, CB, Pittsburgh	1962-72
45 Sharockman, Ed, CB, Pittsburgh 42 Sharper, Darren, S, William & Mary 14 Shaw, George, QB, Oregon	2005-08
14 Shaw, George, QB, Oregon	1961
25 Shaw, Terrance, CB, S.F. Austin	2004
73 Shay, Jerry, DT, Purdue	1966-67
59 Sheppard, Ashley, LB, Clemson 29 Sheppard, Lito, CB, Florida	1993-95
	2010 2010-14
43 Sherman, Will, WR, St. Mary's	1961
81 Shiancoe, Visanthe, TE, Morgan St.	2007-11
43 Sherman, Will, WR, St. Mary's 81 Shiancoe, Visanthe, TE, Morgan St. 77 Shields, Lebron, DE, Tennessee	1961
82/86 Shuler, Mickey, TE, Penn State	2010-11
82/86 Shuler, Mickey, TE, Penn State 50 Siemon, Jeff, LB, Stanford	1972-82
	1967
75 Simpson, Howard, T, Auburn	1967 1964
81 Simpson, Jerome, WR, Coastal Carol	1964 ina 2012-14
	1964 ina 2012-14 1994
	1964 ina 2012-14 1994 1996
	1964 ina 2012-14 1994 1996 1987
	1964 ina 2012-14 1994 1996 1987 1973
 Sinson, Scott, K., Georgia Tech Sisson, Scott, K., Georgia Tech Siaton, Mark, S., South Dakota Smiley, Larry, DE, Texas So. Smith, Cedric, RB, Florida 	1964 ina 2012-14 1994 1996 1987 1973 1973
 Sisson, Scott, K., Georgia Tech Sisson, Scott, K., Georgia Tech Slaton, Mark, S., South Dakota Smith, Lary, DE, Texas So. Smith, Cedric, RB, Florida Smith, Daryl, CB, North Alabama 	1964 ina 2012-14 1994 1996 1987 1973
 Sinsy, Winami, Lu, Sw Qualatana 9. Sisson, Scott, K., Georgia Tech Slaton, Mark, S., South Dakota Smiley, Larry, DE, Texas So. Smith, Cedric, RB, Florida Smith, Daryl, CB, North Alabama 	1964 ina 2012-14 1994 1996 1987 1973 1990 1989 2006-07
 Sinsi, Winkin, Ed. Sir Cousinale Sisson, North, K., Georgia Tech Silaton, Mark, S., South Dakota Smith, Cedric, RB, Florida Smith, Cedric, RB, Florida Smith, David, CB, North Alabama Smith, Dwight, S, Akron 95/92 Smith, Fernando, DE, Jackson St. Smith, Gordon, TE, Missouri 	1964 ina 2012-14 1994 1987 1987 1990 1989 2006-07 1994-97, 00 1961-65
 Simis, Windhin, Ed. Sir Coloradia Sisson, Scott, K., Georgia Tech Silaton, Mark, S., South Dakota Smith, Cardic, RB, Florida Smith, Cedric, RB, Florida Smith, Daryl, CB, North Alabama Smith, Dwight, S., Akron Syly2 Smith, Fernando, DE, Jackson St. Smith, Gordon, TE, Missouri Smith, Greg, DT, Kansas 	1964 ina 2012-14 1994 1987 1987 1990 1989 2006-07 1994-97, 00 1961-65 1984
 Sinsi, Windhin, EJ, Shr Colashala Sisson, Scott, K, Georgia Tech Silaton, Mark, S, South Dakota Smith, Larry, DE, Texas So. Smith, Cedric, RB, Florida Smith, Davi, CB, North Alabama Smith, Dwight, S, Akron Sfy22 Smith, Fernando, DE, Jackson St. Smith, Grodon, TE, Missouri Smith, Grog, DT, Kansas Smith, Harrison, S, Norte Dame 	1964 ina 2012-14 1994 1996 1987 1973 1990 1989 2006-07 1994-97, 00 1961-65 1984 2012-14
 Simis, Windin, Ed. Sir Columbia Sisson, North, K., Georgia Tech Silaton, Mark, S., South Dakota Smith, Ledric, RB, Florida Smith, Cedric, RB, Florida Smith, Daryl, CB, North Alabama Smith, Daryl, CB, North Alabama Smith, Daryl, CB, North Alabama Smith, Fernando, DE, Jackson St. Smith, Greg, DT, Kansas Smith, Harrison, S, Notre Dame Smith, Jim, RB, Elon 	1964 ina 2012-14 1994 1987 1987 1989 2006-07 1994-97, 00 1961-65 1984 2012-14 1987
 Sisson, Kinethin, Ed. Str. Colorshale Sisson, Scott, K., Georgia Tech Siston, Mark, S., South Dakota Smith, Cedric, RB, Florida Smith, Cedric, RB, Florida Smith, David, Et, North Alabama Smith, Divight, S. Akron Sfy2 Smith, Fernando, DC, Jackson St. Smith, Greg, DT, Kansas Smith, Greg, DT, Kansas Smith, Jim, RB, Elon Smith, Khreem, DE, DK Jahoma St. 	1964 ina 2012-14 1996 1987 1973 1990 1989 2006-07 1994-97, 00 1961-65 1984 2012-14 1987 2006
 Sinis, Windlin, EJ, Shr Cousinala Sisson, Scott, K, Georgia Tech Silaton, Mark, S, South Dakota Smith, Lary, DE, Texas So. Smith, Daryl, CB, North Alabama Smith, Davight, S, Akron Spith, Pernando, DE, Jackson St. Smith, Greg, DT, Kansas Smith, Jimrison, S, Notre Dame Smith, Khreem, DE, Oklahoma St. Smith, Kuran, Duke 	1964 ina 2012-14 1996 1987 1973 1990 1989 2006-07 1994-97, 00 1961-65 1984 2012-14 1987 2006 1978
 Sinis, Windlin, EJ, Shr Cousinala Sisson, Scott, K, Georgia Tech Silaton, Mark, S, South Dakota Smith, Lary, DE, Texas So. Smith, Daryl, CB, North Alabama Smith, Davight, S, Akron Spith, Pernando, DE, Jackson St. Smith, Greg, DT, Kansas Smith, Jimrison, S, Notre Dame Smith, Khreem, DE, Oklahoma St. Smith, Kuran, Duke 	1964 ina 2012-14 1994 1996 1987 1973 1990 1989 2006-07 1994-97, 00 1961-65 1984 2012-14 1987 2006 1978 2006
 Sinis, Windin, Ed. Siri Cousinale Sisson, Scott, K., Georgia Tech Silaton, Mark, S., South Dakota Smith, Cedric, RB, Florida Smith, Dayl, CB, Notrk Alabama Smith, Dayl, CB, Notrk Alabama Smith, Dirght, S, Akron Sgrith, Gordon, TE, Missouri Smith, Greg, DT, Kansas Smith, Jim, RB, Elon Smith, Limen, DE, Oklahoma St. Smith, Onterrio, RB, Oregon Smith, Contal, CB, Washington St. 	1964 ina 2012-14 1994 1996 1987 1990 2006-07 1994-97, 00 1961-65 1984 2012-14 1987 2006 1978 2006 1978 2003-04 2002-05
 Simis, Windin, Ed., Sir Coustaina Sisson, North, K., Georgia Tech Silaton, Mark, S., South Dakota Smith, Larry, DE, Texas So. Smith, Daryl, CB, North Alabama Smith, Davyl, CB, North Alabama Smith, Dwight, S, Akron Syg2 Smith, Fernando, DE, Jackson St. Smith, Gordon, TE, Missouri Smith, Greg, DT, Kansas Smith, Harrison, S, Notre Dame Smith, Harrison, S, Notre Dame Smith, Khreem, DE, Oklahoma St. Smith, Otterrio, RB, Oregon Smith, Raonall, LB, Washington St. Z6/20 Smith, Robert, RB, Ohio St. 	1964 ina 2012-14 1994 1996 1887 1973 1989 2006-07 1994-97,00 1961-65 1984 2012-14 1887 2006 1987 2006 1978 2003-04 2002-05 1993-00
 Sinsi, Windin, Ed. SPI Columbia Sisson, Scott, K, Georgia Tech Siaton, Mark, S, South Dakota Smith, Cedric, RB, Florida Smith, Dayl, CB, Noth Alabama Smith, Dayl, CB, Noth Alabama Smith, Dright, S, Akron Sylz Smith, Fernando, DE, Jackson St. Smith, Gordon, TF, Missouri Smith, Greg, DT, Kansas Smith, Jim, RB, Elon Smith, Lyman, DT, Duke Smith, Lyman, DT, Duke Smith, Ronall, LB, Washington St. Zhoth, Robert, RB, Ohio St. Zhambin, Robert, RB, Ohio St. 	1964 ina 2012-14 1994 1996 1987 1973 1990 1989 2006-07 1994-97, 00 1961-65 1984 2012-14 1987 2006 1978 2003-04 2002-05 1993-00 1985
 Simi, Windin, Ed. SPI Columbia Sisson, Scott, K., Georgia Tech Siaton, Mark, S., South Dakota Smith, Cedric, RB, Florida Smith, Cedric, RB, Florida Smith, Davi, CB, North Alabama Smith, Davi, B., Konth Alabama Smith, Divight, S., Akron Sgray Strando, DE, Jackson St. Smith, Gordon, TE, Missouri Smith, Greg, DT, Kansas Smith, Inranson, S., Norte Dame Smith, Iharrison, S., Norte Dame Smith, Khreem, DE, Oklahoma St. Smith, Lyman, DT, Duke Smith, Robert, RB, Ohio St. Smith, Robert, RB, Ohio St. Smith, Rodert, RB, Oliva St. Smith, Roder, RB, Ciambling Smith, Rodney, RB, Florida State 	1964 ina 2012-14 1994 1996 1887 1973 1989 2006-07 1994-97,00 1961-65 1984 2012-14 1887 2006 1987 2006 1978 2003-04 2002-05 1993-00
 Simi, Windin, Ed. SPI Columbia Sisson, Scott, K., Georgia Tech Siaton, Mark, S., South Dakota Smith, Cedric, RB, Florida Smith, Cedric, RB, Florida Smith, Davight, S., Akron Sgrith, Fernando, DE, Jackson St. Smith, Gordon, TE, Missouri Smith, Greg, DT, Kansas Smith, Ingris, D., Norte Dame Smith, Iharrison, S., Norte Dame Smith, Khreem, DE, Dklahoma St. Smith, Lyman, DT, Duke Smith, Robert, RB, Ohio St. Smith, Robert, RB, Ohio St. Smith, Robert, RB, Ohio St. Smith, Rodney, RB, Florida State 	1964 ina 2012-14 1994 1996 1987 1973 1990 1989 2006-07 1994-97, 00 1984-97, 00 1984-97, 00 1984-97, 00 1984-2012-05 1988 2003-04 2003-04 2003-04 2003-04 1985 1996 2013-14
 Simis, Windmin, DJ. Shr Cousinala Sisson, Scott, K., Georgia Tech Siston, Mark, S., South Dakota Smith, Cedric, RB, Florida Smith, Cedric, RB, Florida Smith, Davideh, S., Akron Srinth, Davideh, S., Akron Srinth, Gregon, TE, Missouri Smith, Kneem, DE, Oklahoma St. Smith, Lyman, DT, Duke Smith, Robert, NB, Oho St. Smith, Robert, DE, Oho St. Smith, Roder, UB, Noito Dame Smith, Rodey, UB, Florida State Smith, Rodey, DE, McIoligan Smith, Rodey, DE, McIoligan Smith, Rodey, DE, McIoligan Smith, Rodey, DE, McIoligan Smith, Steve, DE, Michigan 	1964 ina 2012-14 1994 1996 1987 1973 1990 1989 2006-07 1994-97, 00 1984-97, 00 1984-97, 00 1984-97, 00 1987 2003-04 2003-04 2003-04 2003-04 1987 1993-00 1985 1996 2013-14 1968-70 1987
 Sinis, Windley, Ed. St. Georgia Tech Sisson, Scott, K., Georgia Tech Silaton, Mark, S., South Dakota Smith, Cedric, RB, Florida Smith, Dayl, CB, Notrk Alabama Smith, Dayl, CB, Notrk Alabama Smith, Divight, S, Akron Synth, Fernando, DE, Jackson St. Smith, Gordon, TE, Missouri Smith, Greg, DT, Kansas Smith, Larrison, S., Notre Dame Smith, Lyman, DE, Oklahoma St. Smith, Imr, RB, Elon Smith, Lyman, DF, Oklahoma St. Smith, Lyman, DT, Duke Smith, Nonler, DR, Notre Dame Smith, Rodney, WR, Florida State Smith, Roder, QR, Crambling Smith, Roder, CB, Notre Dame Smith, Roder, CB, Notre Dame Smith, Roder, CB, Nichigan Smith, Roder, CB, Purdue Smith, Wayne, CB, Purdue Smith, Wayne, CB, Purdue Smith, Wayne, CB, Purdue 	1964 ina 2012-14 1994 1987 1973 1990 2006-07 1994-97, 00 1961-65 1984 2012-14 1987 2003-04 2003-04 2003-04 1989-00 1985 1996 2013-14 1968-70 1987 2005-06
 Simis, Windlin, Ed. Dir Louisana Sisson, Scott, K., Georgia Tech Siston, Mark, S., South Dakota Smith, Cedric, RB, Florida Smith, Cedric, RB, Florida Smith, Davi, CB, Notrk Jabama Smith, Davi, CB, Notrk Jabama Smith, Davi, CB, Notrk Jabama Smith, Gradon, TE, Missouri Smith, Gradon, TE, Missouri Smith, Gradon, TE, Missouri Smith, Harrison, S, Notre Dame Smith, Lyman, DT, Duke Smith, Kheern, DE, Oklahoma St. Smith, Robert, BB, Olio St. Smith, Robert, DE, Notre Dame Smith, Robert, DE, Rolio St. Smith, Robert, DE, Korida State Smith, Roder, UB, Florida State Smith, Steve, DE, Michigan Smith, Steve, Nervice 	1964 ina 2012-14 1994 1997 1990 1989 2006-07 1994-97, 00 1961-65 1984 2012-14 1987 2006- 1978 2003-04 2012-05 1993-00 1993-00 1993-00 1995 2013-14 1988-70 1987 2005-06
 Simi, Mindin, Ed. Dir Colombiana Sisson, Scott, K., Georgia Tech Silaton, Mark, S., South Dakota Smith, Cedric, RB, Florida Smith, Cedric, RB, Florida Smith, Davi, CB, North Alabama Smith, Davi, CE, North Alabama Smith, Divight, S., Akron Sgrith, Gordon, TE, Missouri Smith, Greg, DT, Kansas Smith, Greg, DT, Kansas Smith, Lyman, DT, Duke Smith, Lyman, DT, Duke Smith, Robert, RB, Ohio St. Smith, Roder, UR, Florida State Smith, Roder, UR, Florida State Smith, Rodney, UR, Florida State Smith, Koder, DE, Michigan Smith, Koder, DE, Michigan Smith, Kengen, DE, Michigan Smith, Roder, UR, Florida State Smith, Koder, UR, Horida State Smith, Koder, DE, Michigan Smith, Roder, UR, Glu, Mississippi St. Snead, Norm, QB, Wake Forest Smith, Matt, FE, Richmond 	1964 ina 2012-14 1994 1987 1973 1990 2006-07 1994-97, 00 1961-65 1984 2012-14 1987 2002-05 1984 2002-05 1995 1996 2003-04 1996 2013-14 1968-70 1997 2005-06 1977 2005-06
 Simis, Windlin, Ed. Dir Lossinale Sisson, Scott, K., Georgia Tech Siston, Mark, S., South Dakota Smith, Cedric, RB, Florida Smith, Cedric, RB, Florida Smith, Davi, CB, Notrk Jabama Smith, Davi, CB, Notrk Jabama Smith, Divight, S, Akron Sfy25 Smith, Fernando, DE, Jackson St. Smith, Gordon, TE, Missouri Smith, Gradon, TE, Missouri Smith, Harrison, S, Notre Dame Smith, Harrison, S, Notre Dame Smith, Lyman, DT, Duke Smith, Robert, AB, Olio St. Smith, Robert, AB, Olio St. Smith, Robert, De, Notre Dame Smith, Robert, DE, Notre Dame Smith, Robert, DE, Notre Jasta Smith, Robert, DE, Notre Jame Smith, Roher, WR, Florida State Smith, Steve, DE, Mchigan Smith, Steve, DE, Mchigan Smith, Roter, CB, Nave Forest Smith, Rott, FB, Richnond Smith, Rott, FB, Richnond Smith, Rott, FB, Richnond 	1964 ina 2012-14 1996 1987 1973 1990 2006-07 1994-97,00 1961-65 1984 2012-14 1987 2003-04 2022-05 1984 2003-04 1985 1993-00 1985 2013-14 1987 2005-06 1977 2005-06
 Simis, Windlin, Ed. Dir Lossinale Sisson, Scott, K., Georgia Tech Siston, Mark, S., South Dakota Smith, Cedric, RB, Florida Smith, Cedric, RB, Florida Smith, Davi, CB, Notrk Jabama Smith, Davi, CB, Notrk Jabama Smith, Divight, S, Akron Sfy25 Smith, Fernando, DE, Jackson St. Smith, Gordon, TE, Missouri Smith, Gradon, TE, Missouri Smith, Harrison, S, Notre Dame Smith, Harrison, S, Notre Dame Smith, Lyman, DT, Duke Smith, Robert, AB, Olio St. Smith, Robert, AB, Olio St. Smith, Robert, De, Notre Dame Smith, Robert, DE, Notre Dame Smith, Robert, DE, Notre Jasta Smith, Robert, DE, Notre Jame Smith, Roher, WR, Florida State Smith, Steve, DE, Mchigan Smith, Steve, DE, Mchigan Smith, Roter, CB, Nave Forest Smith, Rott, FB, Richnond Smith, Rott, FB, Richnond Smith, Rott, FB, Richnond 	1964 ina 2012-14 1996 1987 1973 1990 2006-07 1994-97,00 1961-65 1984 2012-14 1987 2003-04 2022-05 1984 2003-04 1985 1993-00 1985 2013-14 1987 2005-06 1977 2005-06
 Simis, Windlin, Ed. Dir Lossinale Sisson, Scott, K., Georgia Tech Siston, Mark, S., South Dakota Smith, Cedric, RB, Florida Smith, Cedric, RB, Florida Smith, Davi, CB, Notrk Jabama Smith, Davi, CB, Notrk Jabama Smith, Divight, S, Akron Sfy25 Smith, Fernando, DE, Jackson St. Smith, Gordon, TE, Missouri Smith, Gradon, TE, Missouri Smith, Harrison, S, Notre Dame Smith, Harrison, S, Notre Dame Smith, Lyman, DT, Duke Smith, Robert, AB, Olio St. Smith, Robert, AB, Olio St. Smith, Robert, De, Notre Dame Smith, Robert, DE, Notre Dame Smith, Robert, DE, Notre Jasta Smith, Robert, DE, Notre Jame Smith, Roher, WR, Florida State Smith, Steve, DE, Mchigan Smith, Steve, DE, Mchigan Smith, Roter, CB, Nave Forest Smith, Rott, FB, Richnond Smith, Rott, FB, Richnond Smith, Rott, FB, Richnond 	1964 ina 2012-14 1996 1987 1973 1990 2006-07 1994-97,00 1961-65 1984 2012-14 1987 2003-04 2022-05 1984 2003-04 1985 1993-00 1985 2013-14 1987 2005-06 1977 2005-06
 Sins, Vinitalin, Ed. SPI Colorabate Sisson, Scott, K., Georgia Tech Silaton, Mark, S., South Dakota Smith, Cedric, RB, Florida Smith, Cedric, RB, Florida Smith, David, EL, North Alabama Smith, David, EL, North Alabama Smith, Divight, S, Akron Sfy2S Smith, Fernando, DE, Jackson St. Smith, Greg, DT, Kansas Smith, Jim, RB, Elon Smith, Khreem, DE, Oklahoma St. Smith, Khreem, DE, Oklahoma St. Smith, Robert, RB, Ohio St. Smith, Robert, RB, Ohio St. Smith, Robert, RB, Ohio St. Smith, Robert, RB, Orida State Smith, Robert, RB, Ohio St. Smith, Roder, WB, Forlida State Smith, Rodey, WB, Forlida State Smith, Kodney, WR, Florida State Smith, Kad, Ng, Wake Forest Shouron, Jesse, LB, Forlida St. Solomon, Airel, G, Colorado Solomon, Jesse, LB, Forlida State 	1964 ina 2012-14 1996 1987 1973 1990 2006-07 1994-97,00 1961-65 1984 2012-14 1987 2003-04 2022-05 1984 2003-04 1985 1993-00 1985 2013-14 1987 2005-06 1977 2005-06
 Sins, Wink, Ed. SP Coloraba Sisson, Scott, K, Georgia Tech Siston, Mark, S, South Dakota Smith, Cedric, RB, Florida Smith, Cedric, RB, Florida Smith, Dayl, CB, Noth Alabama Smith, Dayl, CB, Noth Alabama Smith, Dreght, F, Missouri Smith, Gordon, TF, Missouri Smith, Greg, DT, Kansas Smith, Ing, Elon Smith, Imano, DF, Dkabama St. Smith, Roden, RB, Clond Smith, Lyman, DT, Duke Smith, Rodent, RB, Ohio St. Smith, Rodent, RB, Ohio St. Smith, Robert, RB, Ohio St. Smith, Rodert, RB, Ohio St. Smith, Rodert, RB, Ohio St. Smith, Rodert, CB, Notre Dame Smith, Rodert, RB, Ohio St. Smith, Rodert, CB, Notre Dame Smith, Rodert, RB, Ohio St. Smith, Rodert, RB, Ohio St. Smith, Rodert, CB, Notre Dame Smith, Rodert, DB, Horida St. Smith, Steve, DE, Michigan Smith, Wayne, CB, Purdue Smith, Steve, DE, Michigan Solomon, Ariel, G, Colorado Solomon, Jesse, LB, Florida St. Spomeer, Willie, RB, no college 44/S Stackhouse, Charles, FB, Mississipi 	1964 ina 2012-14 1996 1987 1973 1990 1989 2006-07 1994-97,00 1961-65 1984 2012-14 1987 2003-04 1987 2003-04 1986-20 1985 2013-14 1986-80 1976 1986-89 1976 1986-89 1976 1976 1976 1976 1976 1976 1976 197
 Sins, Wink, Ed. SPI Coloraba Sisson, Scott, K, Georgia Tech Siston, Mark, S, South Dakota Smith, Cedric, RB, Florida Smith, Cedric, RB, Florida Smith, Davi, CB, Noth Alabama Smith, Davi, CE, Noth Alabama Smith, Dordon, TF, Missouri Smith, Gordon, TF, Missouri Smith, Gordon, TF, Missouri Smith, Greg, DT, Kansas Smith, I, Grag, DT, Kansas Smith, I, Grag, DT, Kansas Smith, I, Greg, DT, Kansas Smith, I, Jim, RB, Elon Smith, I, Jim, RB, Elon Smith, Lyman, DT, Duke Smith, Rodent, RB, Ohegon Smith, Robert, RB, Ohio St. Smith, Robert, RB, Cirambling Smith, Roder, UR, Florida State Smith, Koder, DB, Michigan Smith, Rodery, CB, Horida Smith, Nat, FB, Richmond Solomon, Airel, G, Mississipi St. Snead, Norm, QB, Wake Forest Snioth, Ganda, LG, Wolke Forest Silomon, Airel, G, Lolrado Solomon, Jesse, LB, Roirdia St. Spencer, Willie, RB, no college 44/34 Stackhouse, Charles, FB, Mississipi 	1964 ina 2012-14 1994 1994 1993 1990 2006-07 1994-97,00 1964-97,00 1964-97,00 1984 2012-14 1987 2003-04 2012-15 1993-00 1993-00 1993-00 1985 2013-14 1987 2005-06 2013-14 1987 2005-06 2013-14 1987 2005-06 2013-14 1987 2005-06 2013-14 1987 2005-06 2013-14 1987 2005-06 2005-07 1996 2005-07 1996 2005-07 1997 2005-07 1997 2005-07 1997 2005-07 1997 2005-07 1997 2005-07 1997 2005-07 1997 2005-07 1997 2005-07 2005-07 1997 1997
 Sins, With, DJ, SH Coustaine Sisson, Scott, K, Georgia Tech Siston, Mark, S, South Dakota Smith, Cedric, RB, Florida Smith, Cedric, RB, Florida Smith, Davi, CB, North Alabama Smith, Cordon, TE, Missouri Smith, Gradon, TE, Missouri Smith, Gradon, TE, Missouri Smith, Gradon, TE, Missouri Smith, Harrison, S, Norte Dame Smith, Khreem, DE, Oklahoma St. Smith, Khreem, DE, Oklahoma St. Smith, Robert, NB, Oho St. Smith, Robert, DE, Rolio St. Smith, Roder, UB, Norte Dame Smith, Roder, UB, Florida State Smith, Roder, UB, Florida State Smith, Koter, RB, Florida State Smith, Roder, CB, Nake Forest Smide, Matt, FB, Richmond Solomon, Ariel, G, Clorado Solomon, Ariel, G, Clorado Solomon, Ariel, SE, Rolrada St. Spencer, Willie, RB, no colleges Starks, Tim, CB, Kent, SH, Missasipi St. Spencer, Willie, RB, no colleges 	1964 ina 2012-14 1996 1987 1990 1989 2006-07 1994-97,00 1961-65 1984 2012-14 1987 2003-04 2002-05 1984 2003-04 2003-04 1985 1996 2013-14 1987 2005-06 1987 2005-06 1987 2001-16 1987 2001-17 1987 2005-06 1987 1986 1986-89 1976 1986 1987 1976 1987 1977 2005-07 1977 2005-07 1987 2001-07 1997 2001 2001 2001 2001 2001 2001 2001 200
 Sins, Mich, DJ. SP. Cousing 25 Sisson, Scott, K., Georgia Tech Siston, Mark, S., South Dakota Smith, Cardic, RB, Florida Smith, Cedric, RB, Florida Smith, Davi, CB, North Alabama Smith, Davi, CE, North Alabama Smith, Devight, S., Akron Sgrith, Cordon, TE, Missouri Smith, Greg, DT, Kansas Smith, Greg, DT, Kansas Smith, Greg, DT, Kansas Smith, Lyman, DT, Duke Smith, Noterio, DE, Oklahoma St. Smith, Noter, DR, Bo, Oregon Smith, Robert, RB, Olino St. Smith, Robert, RB, Olino St. Smith, Robert, RB, Olino St. Smith, Roder, UR, Florida State Smith, Roder, DE, Holdanna Smith, Roder, UR, Florida State Sonon, Ariel, G. Florida State Solomon, Airel, G. Florida State Solomon, Airel, G. Florida State Solomon, Airel, G. Kolthond Solomon, Airel, G. Kolthond Solomon, Airel, G. Koltabama Stele, Robert, WN, No. Alabama Steele, Robert, WN, No. Alabama Steele, Robert, Ja, Mennan St. 	1964 ina 2012-14 1994 1996 1996 1997 1993-97,00 1994-97,00 1961-65 1984 2012-01 1984 2013-04 1987 2003-04 2012-01 1986 1996 1997 1996 1996 1997 1997 1997 199
 Jimis, Windley, D. Shi Cousinale Sisson, Scott, K., Georgia Tech Siston, Mark, S., South Dakota Smith, Cedric, RB, Florida Smith, Cedric, RB, Florida Smith, Davi, CB, North Alabama Smith, Davi, CB, North Alabama Smith, Davi, CB, North Alabama Smith, Gordon, TE, Missouri Smith, Gordon, TE, Missouri Smith, Gradon, TE, Missouri Smith, Kheem, DC, Dklahoma St. Smith, Lyman, DT, Duke Smith, Kheem, DC, Oklahoma St. Smith, Robert, RB, Olio St. Smith, Robert, RB, Ohio St. Smith, Robert, DE, Molio State Smith, Rode, UB, Notre Dame Smith, Rod, CB, Notre Dame Smith, Roder, DE, Michigan Smith, Roder, Ne, Nohio St. Smith, Roder, WR, Florida State Smith, Wayne, CB, Purdue Sinder, Matt, FB, Richmond Solomon, Ariel, C, Clorado Soloron, Ariel, G. Clorado Soloron, Ariel, G. Clorado Soloron, Jesse, LB, Florida St. Specencer, Willie, RB, no college Starks, Tim, CB, Kent State Steepes, Robert, CB, Memphis Stenerud, Jan, K, Montana St. Stenerud, Jan, K, Montana St. 	1964 ina 2012-14 1994 1997 1996 1987 2006-07 1994-97, 00 1964-97, 00 1964-97, 00 1964-97, 00 1978 2003-04 2012-14 1987 2003-04 1993-00 1993-00 1993-00 1993-00 1993-00 1993-00 1993-00 1993-00 1993-00 1993-00 1993-00 1993-00 1993-00 1993-00 1993-00 1993-00 1993-00 1993-00 1995-00 1995-00 1995-00 1997 1994-85 1985 1985-10 1987-00 1987-00 1987-00 1987-00 1987-00 1987-00 1987-00 1997-00 1987-00 1997-00 1997-00 1997-00 1987-00 1987-00 1997-00 1987-00 1987-00 1997-00 1987-00 1987-00 1987-00 1987-00 1997-00 1987-00 1
 Sins, Vinitalin, Ed. Str. Coustaina Sisson, Scott, K., Georgia Tech Sistann, Mark, S., South Dakota Smith, Cedric, RB, Florida Smith, Cedric, RB, Florida Smith, Davi, CB, North Alabama Smith, Davi, CB, North Alabama Smith, Davi, CB, North Alabama Smith, Greg, DT, Kansas Smith, Greg, DT, Kansas Smith, Jim, RB, Elon Smith, Kheem, DC, Oklahoma St. Smith, Kheem, DC, Oklahoma St. Smith, Kheem, DC, Oklahoma St. Smith, Robert, RB, Ohio St. Smith, Roder, WB, Forlad State Smith, Roder, UB, Folrida State Smith, Kaden, QB, Purdue Stark, Natt, FB, Rolida Smith, Roder, UB, Folrida State Soniton, Red, G, Bordes Forest Sholmon, Jesse, LB, Folrida State Steeples, Robert, CB, Manaa <!--</td--><td>1964 ina 2012-14 1994 1994 1993 1994 1987 1989 2006-07 1984-97, 00 1984 2002-05 1983-00 1985 1996 1977 2005-06 1977 2005-06 1977 2005-06 1977 2005-06 1977 2005-06 1977 2005-06 1977 2005-06 1977 2005-06 1977 2005-06 1977 2005-06 1977 2005-06 1977 2005-06 1977 2005-07 1984-85 1986 1987 1</td>	1964 ina 2012-14 1994 1994 1993 1994 1987 1989 2006-07 1984-97, 00 1984 2002-05 1983-00 1985 1996 1977 2005-06 1977 2005-06 1977 2005-06 1977 2005-06 1977 2005-06 1977 2005-06 1977 2005-06 1977 2005-06 1977 2005-06 1977 2005-06 1977 2005-06 1977 2005-06 1977 2005-07 1984-85 1986 1987 1
 Jimis, Vinitaria, D. Juri Colarada Sisson, Scott, K., Georgia Tech Sistaton, Mark, S., South Dakota Smith, Cedric, RB, Florida Smith, Cedric, RB, Florida Smith, Davi, CB, Notrk Jabama Smith, Davi, CB, Notrk Jabama Smith, Davi, CB, Notrk Jabama Smith, Davi, CB, Notre Dame Smith, Gordon, TE, Missouri Smith, Gradon, TE, Missouri Smith, Gradon, TE, Missouri Smith, Gradon, TE, Missouri Smith, Kineem, DC, Oklahoma St. Smith, Lyman, DT, Duke Smith, Robert, RB, Olio St. Smith, Robert, RB, Olio St. Smith, Robert, RB, Olio St. Smith, Roder, WR, Florida State Smith, Roder, WR, Florida State Smith, Roder, QE, Muke Forest Smith, Rott, BP, Nordue St. Somot, Fred, CB, Mississippi St. Snode, Math, Roy, RB, Nordo St. Sonon, Ariel, C, Colorado Solomon, Ariel, G. Colorado Solomon, Ariel, G. Kolas State, Robert, VB, No. Alabama Steepelse, Robert, CB, Mensissippi 34 Statek, Jan Kalas, Pim, State, State Stete, Robert, CB, Memphis Stein, Bob, LB, Minnesota Stepanek, Joe, DT, Minnesota Stepanek, De, DT, Minnesota Stepanek, Shara, CL Connerticut 	1964 ina 2012-14 1994 1997 1997 1997 2006-07 1994-97,00 1964-97,00 1984-97,00 1984-97,00 1984 2012-14 1987 2003-04 1973 2003-04 2013-14 1985 1993-00 1985 1993-00 1985 2013-14 1987 2005-06 2013-14 1987 2005-06 2013-14 1987 2005-06 1986-89 1997 1996 1987
 Jimis, Vinitaria, D. Juri Colarada Sisson, Scott, K., Georgia Tech Sistaton, Mark, S., South Dakota Smith, Cedric, RB, Florida Smith, Cedric, RB, Florida Smith, Davi, CB, Notrk Jabama Smith, Davi, CB, Notrk Jabama Smith, Davi, CB, Notrk Jabama Smith, Davi, CB, Notre Dame Smith, Gordon, TE, Missouri Smith, Gradon, TE, Missouri Smith, Gradon, TE, Missouri Smith, Gradon, TE, Missouri Smith, Kineem, DC, Oklahoma St. Smith, Lyman, DT, Duke Smith, Robert, RB, Olio St. Smith, Robert, RB, Olio St. Smith, Robert, RB, Olio St. Smith, Roder, WR, Florida State Smith, Roder, WR, Florida State Smith, Roder, QE, Muke Forest Smith, Rott, BP, Nordue St. Somot, Fred, CB, Mississippi St. Snode, Math, Roy, RB, Nordo St. Sonon, Ariel, C, Colorado Solomon, Ariel, G. Colorado Solomon, Ariel, G. Kolas State, Robert, VB, No. Alabama Steepelse, Robert, CB, Mensissippi 34 Statek, Jan Kalas, Pim, State, State Stete, Robert, CB, Memphis Stein, Bob, LB, Minnesota Stepanek, Joe, DT, Minnesota Stepanek, De, DT, Minnesota Stepanek, Shara, CL Connerticut 	1964 1994 1994 1994 1997 1994-97,00 1987-97,00 1984-97,00 1984-202-16 1987 2005-07 1993-00 1988-70 1995 1995 1995 1995 1995 1996 1997 2005-06 1971 2001 1986-70 1987 2005-06 1971 2001 1986 1977 2005-06 1978 1976 1977 2005-06 1977 1976 1976 1976 1977 2005 1976 1976 1976 1977 2005 1976 1977 2005 1976 1976 1976 1977 1976 1977 1976 1977 1976 1977 1976 1976 1977 1976 1976 1977 1976 1977 1976 1977 1976 1977 1976 1977 1976 1976 1976 1977 1976 1976 1977 1976 1976 1977 1976 1976 1977 1976 1976 1977 1976 1976 1977 1976 1976 1977 1976 1976 1976 1977 1976 1976 1976 1977 1976 1976 1976 1977 1976 1976 1976 1976 1976 1977 1976 1976 1976 1976 1976 1977 1976
 Jimis, Vinitaria, D. Juri Colarada Sisson, Scott, K., Georgia Tech Sistaton, Mark, S., South Dakota Smith, Cedric, RB, Florida Smith, Cedric, RB, Florida Smith, Davi, CB, Notrk Jabama Smith, Davi, CB, Notrk Jabama Smith, Davi, CB, Notrk Jabama Smith, Davi, CB, Notre Dame Smith, Gordon, TE, Missouri Smith, Gradon, TE, Missouri Smith, Gradon, TE, Missouri Smith, Gradon, TE, Missouri Smith, Kineem, DC, Oklahoma St. Smith, Lyman, DT, Duke Smith, Robert, RB, Olio St. Smith, Robert, RB, Olio St. Smith, Robert, RB, Olio St. Smith, Roder, WR, Florida State Smith, Roder, WR, Florida State Smith, Roder, QE, Muke Forest Smith, Rott, BP, Nordue St. Somot, Fred, CB, Mississippi St. Snode, Math, Roy, RB, Nordo St. Sonon, Ariel, C, Colorado Solomon, Ariel, G. Colorado Solomon, Ariel, G. Kolas State, Robert, VB, No. Alabama Steepelse, Robert, CB, Mensissippi 34 Statek, Jan Kalas, Pim, State, State Stete, Robert, CB, Memphis Stein, Bob, LB, Minnesota Stepanek, Joe, DT, Minnesota Stepanek, De, DT, Minnesota Stepanek, Shara, CL Connerticut 	1964 ina 2012-14 1994 1994 1997 1990 2006-07 1994-97,00 1964-97,00 1964-97,00 1984-97,00 1984 2002-05 1993-00 1993-00 1993-00 1993-00 1993-00 1995 2013-14 1987 2005-06 2013-14 1987 2005-06 1966-89 1975 1986-85 1996 1987 1975 1987 19
 Jimis, Winder, DJ, Dir Obishana Sisson, Scott, K., Georgia Tech Siston, Mark, S., South Dakota Smith, Cedric, RB, Florida Smith, Cedric, RB, Florida Smith, Davi, CB, North Alabama Smith, Gragon, TE, Missouri Smith, Gragon, TE, Missouri Smith, Gragon, TE, Missouri Smith, Greg, DT, Kansas Smith, Jim, RB, Elon Smith, Khreem, DE, Oklahoma St. Smith, Khreem, DE, Oklahoma St. Smith, Robert, RB, Norte Dame Smith, Robert, DE, Oklahoma St. Smith, Robert, DE, Oklahoma St. Smith, Robert, DE, Grambling Smith, Roder, UB, Norte Dame Smith, Robert, DE, Horida State Smith, Roder, UB, Florida State Sonich, North, FR, Richmond Solomon, Jesse, LB, Florida St. Solomon, Ariel, G. Clorado State, Stathouse, Charles, FB, Mississippi St. Sneer, Willie, RB, no college Statk, Tim, CB, Kent State Steepels, Robert, CB, Memphis Steine, Moh, LB, Kontana St. Stepanek, Joe, DT, Minnesota Stepanek, Joe, DT, Minnesota Stepanek, Jae, KL, Mismin (Fla.) Stepanek, Jaes, CH, Tilmina St. 	1964 1994 1994 1994 1993 1990 2005-07 1994-97, 00 1984 2002-05 1984 2003-04 2003-04 2003-04 2003-04 2003-04 2003-04 2003-04 1988 1993-00 1986 1997 12005-06 1977 2005-06 1977 2005-06 1977 2005-06 1977 1984 1986 1987 2005-06 1977 2005-06 1977 2005-06 1977 2005-07 1984 1986 1987 1984 1987 1984-00 1989-00 1985 1984-00 1985 1984-00 1985 1984-00 1985 1984-00 1985 1985 1985 1985 1986 1986 1986 1987 1986 1987 1986 1987 1986 1987 1986 1987 1987 1986 1987 1986 1987 1986 1987 1986 1987
 Jimis, United Science, D. S. J. Colorabate Sisson, Scott, K., Georgia Tech Siston, Mark, S., South Dakota Smith, Cedric, RB, Florida Smith, Davi, CB, North Alabama Smith, Davi, CE, North Alabama Smith, Davi, CE, North Alabama Smith, Davi, CE, North Alabama Smith, Derdon, TF, Missouri Smith, Greg, DT, Kansas Smith, Greg, DT, Kansas Smith, Greg, DT, Kansas Smith, Greg, DT, Kansas Smith, Imr, BR, Elon Smith, Imr, BR, Blon Smith, Ihmr, RB, Onegon Smith, Khreem, DE, Oklahoma St. Smith, Robert, RB, Ohio St. Smith, Roder, WR, Florida State Smith, Roder, QB, Purdue Smith, Kady, CB, Natke Forest Shinda, Matt, FB, Richmond Solomon, Airel, G, Kolmana St. Spencer, Willie, RB, no college 44/45 Stackhouse, Chates, FB, Mississippi St. Steplen, Matt, FB, Richmond Steplen, Rate, TB, Minnesota Stephens, Mac, LB, Minnesota Stephens, Mara, LB, Minnesota Stephens, Mara, LB, Minnesota Stephens, Shara, DT, Connecticut Stephens, Mara, LB, Miami (Fla.) Stewart, James, RB, Miami (Fla.) Stewart, Jamk, Ark, Kahimato, Maxington 	1964 ina 2012-14 1994 1994 1993 1990 2006-07 1994-97,00 1961-65 1984 2012-01 1987 2003-04 2012-01 1987 2003-04 2012-01 1986 1976 1977 2005-06 1986-89 1987 1977 1987 1987 1987 1987 1987 1987 1988 1988 19
 Jimis, Winder, DJ, Dir Obishana Sisson, Scott, K., Georgia Tech Siston, Mark, S., South Dakota Smith, Cedric, RB, Florida Smith, Cedric, RB, Florida Smith, Davi, CB, North Alabama Smith, Gragon, TE, Missouri Smith, Gragon, TE, Missouri Smith, Gragon, TE, Missouri Smith, Greg, DT, Kansas Smith, Jim, RB, Elon Smith, Khreem, DE, Oklahoma St. Smith, Khreem, DE, Oklahoma St. Smith, Robert, RB, Norte Dame Smith, Robert, DE, Oklahoma St. Smith, Robert, DE, Oklahoma St. Smith, Robert, DE, Grambling Smith, Roder, UB, Norte Dame Smith, Robert, DE, Horida State Smith, Roder, UB, Florida State Sonich, North, FR, Richmond Solomon, Jesse, LB, Florida St. Solomon, Ariel, G. Clorado State, State, Nort, CB, Manasota Stepener, Willie, RB, no college State, The, Robert, CB, Memphis Stein, Sob, LB, Minnesota Stepener, Mark, Janes, RB, Misnis (Fla) Stepanek, Jaee, DT, Minnesota Stepanek, Jaees, AB, Mismin (Fla) Stepanek, Jaees, CB, Mismis (State) Stepanek, Jaees, CB, Mismis (State) Stepanek, Jaees, AB, Mismin (Fla) Stepanek, Jaees, AB, Mismin (State) Stepanek, Jaes, SR, Mismin (State) Stepanek, Jaes, SR, Mismin (State) 	1964 1994 1994 1994 1993 1990 2005-07 1994-97, 00 1984 2002-05 1984 2003-04 2003-04 2003-04 2003-04 2003-04 2003-04 2003-04 1988 1993-00 1986 1997 12005-06 1977 2005-06 1977 2005-06 1977 2005-06 1977 1984 1986 1987 2005-06 1977 2005-06 1977 2005-06 1977 2005-07 1984 1986 1987 1984 1987 1984-00 1989-00 1985 1984-00 1985 1984-00 1985 1984-00 1985 1984-00 1985 1985 1985 1985 1986 1986 1986 1987 1986 1987 1986 1987 1986 1987 1986 1987 1987 1986 1987 1986 1987 1986 1987 1986 1987
 Jimis, United Science, D. S. J. Colorabate Sisson, Scott, K., Georgia Tech Siston, Mark, S., South Dakota Smith, Cedric, RB, Florida Smith, Cedric, RB, Florida Smith, Davi, CB, North Alabama Smith, Davi, CE, North Alabama Smith, David, FL, Missouri Smith, Greg, DT, Kansas Smith, Jim, RB, Elon Smith, Im, RB, Elon Smith, Khreem, DE, Oklahoma St. Smith, Noter, RB, Oregon Smith, Robert, RB, Ohio St. Smith, Robert, RB, Ohio St. Smith, Robert, RB, Ohio St. Smith, Robert, RB, Ciorabing Smith, Roder, WR, Florida State Smith, Roder, QB, Purdue Smith, Kade, CB, Notre Dame Smith, Roder, QB, Florida State Snith, Roder, QB, Florida State Solomon, Ariel, G, Colorado Solomon, Airel, G, Kontana St. Steener, Wille, RB, no college 44/45 Statchouse, Chates, FB, Mississippi St. Steele, Robert, WN, No. Alabama Stephens, Matr, EB, Kinnesota Stephens, Mara, LB, Minnesota Stephens, Shara, DT, Connecticut Stephens, Shara, CJ, Conecticut Stephens, Mara, LB, Miami (Fla.) Stewart, James, RB, Miami (Fla.) Stewart, Mark, LB, Mianington 	1964 ina 2012-14 1994 1994 1993 1990 2006-07 1994-97,00 1961-65 1984 2012-01 1987 2003-04 2012-01 1987 2003-04 2012-01 1986 1976 1977 2005-06 1986-89 1987 1977 1987 1987 1987 1987 1987 1987 1988 1988 19

	Stringer, Korey, T, Ohio State	1962-63 1989-91 1993 1995-00 1977-90
65	Sullivan, John, C, Notre Dame	2008-14
26		1961-62
64		1964-74
69		1971-81
72	Sutton, Archie, T, Illinois	1965-67
94	Sverchek, Paul, DT, Cal-Poly SLO	1984
52	Swain, Bill, LB, Oregon	1964
29	Swain, John, CB, Miami	1981-84
67		7-83; 85-87
Ц		
	Tahi, Naufahu, FB, BYU	2006-10
55	Talley, Darryl, LB, West Virginia	1996
	Tapeh, Thomas, FB, Minnesota	2008
		61-66; 72-78
	Tate, Ben, RB, Auburn	2014
	/83 Tate, Robert, CB/WR, Cincinnati	1997-01
	Tatman, Pete, RB, Nebraska	1967
66	Tausch, Terry, G, Texas	1982-88
	Taylor, Chester, RB, Toledo	2006-09
	Taylor, Eric, DE, Memphis	2005
	Taylor, Travis, WR, Florida	2005-06
	Teal, Willie, CB, LSU	1980-86
	Teeter, Mike, DT, Michigan	1991
40	Tennell, Derek, TE, UCLA Thibodeaux, Keith, CB, Northwestern	1992-93
2/ 19	Thielen, Adam, WR, Minnesota State	2014 2
19	Thomas, Andre, RB, Mississippi	2014
	Thomas, Broderick, LB, Nebraska	1987
	/55 Thomas, Dontarrious, LB, Auburn	
	Thomas, Henry, DT, LSU	1987-94
	43 Thomas, Orlando, S, SW Louisian	
	Thornton, John, DT, Cincinnati	1993
	/83 Tice, Mike, TE, Maryland	1992-93; 95
511		
		N



Orlando Thomas

74 Tilleman, Mike, DT, Montana	1966
53 Tingelhoff, Mick, C, Nebraska	1962-78
51 Tobey, Dave, LB, Oregon	1966-67
29 Todman, Jordan, RB, Connecticut	2011
13 Torretta, Gino, OB, Miami	1993
94 Trattou, Justin, DE, Florida	2013-14
33 Triplett, Mel, RB, Toledo	1961-62
32 Truelove, Tony, RB, Livingston	1987
89 Truitt, Olanda, WR, Mississippi St.	1993
98/95 Tuaolo, Esera, DT, Oregon St.	1992-96
38 Tucker, Bob, TE, Bloomsburg St.	1977-80
	8-83:85:87
24 Turner, Maurice, RB, Utah St.	1984-85
61 Turner, Mike, T, Louisiana St.	1987
	1507
95 Udeze, Kenechi, DE, USC	2004-08
53 Ulmer, Artie, LB, Valdosta St.	1997
V V V	1557
11/15 VanderKelen, Ron, OB, Wisconsin	1963-67
37 Vanhorse, Sean, CB, Howard	1996
25 Vargo, Larry, S, Detroit	1964-65
69 Vaughn, Ruben, DT, Colorado	1984
71 Vella, John, T, USC	1980
63 Vellone, Jim, G, USC	1966-70
83 Voigt, Stu, TE, Wisconsin	1970-80
W W W	1370 00
88 Waddy, Bill, WR, Colorado	1984
19 Wade, Bobby, WR, Arizona	2007-08
31 Wagoner, Dan, S, Kansas	1984
54 Waiters, Van, LB, Indiana	1992
······································	1552

	39 Walden, Bobby, P, Georgia	1964-67
	49 Walker, Adam, RB, Carthage	1987
	26 Walker, Denard, CB, LSU	2003
	41 Walker, Frank, CB, Tuskegee	2010
	34 Walker, Herschel, RB, Georgia	1989-91
	6 Walker, Jay, QB, Howard	1996-97
	93 Walker, Jimmy, DT, Arkansas	1987
	93 Walker, Jimmy, DT, Arkansas 25 Wallace, Jackie, CB, Arizona	1973-74
	3 Walsh, Blair, K. Georgia	2012-14
		2012-14
	81 Walsh, Chris, WR, Stanford	1994-02
	82 Walters, Troy, WR, Stanford	2000-01
	72 Ward, John, G/DT, Oklahoma St.	1970-75
	59 Warwick, Lonnie, LB, Tenn. Tech	1965-72
	20 Washington, Dewayne, CB, N.C. State	1994-97
	84 Washington, Gene, WR, Michigan St.	1967-72
	80 Washington, Harry, WR, Colorado St.	1978
	96 Washington, Keith, DE, UNLV	1995
	58 Watts, Brandon, LB, Georgia Tech	2014
	CO /72 Webb L'Mersue T. West Teves ACM	2017
	69/73 Webb, J'Marcus, T, West Texas A&M 14 Webb, Joe, QB/WR, UAB	2013-14 2010-13
ł.	14 Webb, Joe, QB/WR, UAB	2010-13
	 Webster, Kevin, C, Northern Iowa Welborne, Tripp, S, Michigan Welch, Thomas, T, Vanderbilt 	1987
	22 Welborne Tripp S Michigan	1992
	52 Weibonie, mpp, 5, Michigan	
	66 Welch, Thomas, T, Vanderbilt	2010
	15 Wells, Mike, QB, Illinois	1973-74
	72 Wentworth, Austin, G, Fresno State	2014
	40 West, Charlie, S, Texas-El Paso	1968-73
	35 West, Ronnie, WR, Pittsburgh St.	1992
	92 Westbrooks, David, DE, Howard	1990
	 Wheeler, Leonard, CB, Troy St. Whitaker, Danta, TE, Miss. Valley St. 	1997
	82 Whitaker, Danta, TE, Miss. Valley St.	1992
	27 Whitaker, Ronyell, CB, Virginia Tech	2006-07
	62 White, Brad, DT, Tennessee	1987
	62 Willie, Didu, DT, Telliessee	
	62 White, Ed, G, California	1969-77
	72 White, James, DT, Oklahoma St.	1976-83
		1995
	85 White, Sammy, WR, Grambling	1976-86
	65 Whittle, Jason, C, SW Missouri St.	2006
	85 Wiggins, Jermaine, TE, Georgia	2004-06
	41 Wilcots, Solomon, S, Colorado	1991
	94 Wiley, Chuck, DE, LSU	2002-04
	82 Williams, A.D., WR, Pacific	1961
	98 Williams, Ben, DE, Minnesota	1998
	29 Williams, Brian, CB, North Carolina St.	2002-05
	23 Williams, Jeff, RB, Oklahoma St.	1966
	58 Williams, Jimmy, LB, Nebraska	1990-91
	93 Williams, Kevin, DT, Oklahoma St.	2003-13
	20 Williams, Madieu, S, Maryland	2008-10
		00,'02-05
	21/20 Williams, Moe, KD, Kellucky 1550-	2005-10
	94 Williams, Pat. DT. Texas AbM	
	25 Williams, Tank, S, Stanford	2006-07
	25 Williams, Tank, S, Stanford 94 Williams, Tony, DT, Memnhis	2006-07
	25 Williams, Tank, S, Stanford 94 Williams, Tony, DT, Memphis	2006-07 1997-00
	25 Williams, Tank, S, Stanford 94 Williams, Tony, DT, Memphis 44 Williams, Walt, CB, New Mexico St.	2006-07 1997-00 1981-82
	 Williams, Pat, DT, Texas AGM Williams, Tank, S, Stanford Williams, Tony, DT, Memphis Williams, Walt, CB, New Mexico St. 19/82 Williamson, Troy, WR, So. Carolina 	2006-07 1997-00
	80 Willis Leonard WR Obio State	2006-07 1997-00 1981-82 2005-07
	80 Willis Leonard WR Obio State	2006-07 1997-00 1981-82 2005-07 1976
	80 Willis Leonard WR Obio State	2006-07 1997-00 1981-82 2005-07 1976 2000-02
	80 Willish, Leonard, WR, Ohio State 59/54 Wilson, Antonio, LB, TX A&M-Comm. 27 Wilson, Brett, RB, Illinois	2006-07 1997-00 1981-82 2005-07 1976
	80 Willish, Leonard, WR, Ohio State 59/54 Wilson, Antonio, LB, TX A&M-Comm. 27 Wilson, Brett, RB, Illinois	2006-07 1997-00 1981-82 2005-07 1976 2000-02 1987
	19762 Williamson, Froy, WR, So. Caronna 80 Willis, Leonard, WR, Ohio State 59/54 Wilson, Antonio, LB, TX AGM-Comm. 27 Wilson, Brett, RB, Illinois 24 Wilson, David, S, California	2006-07 1997-00 1981-82 2005-07 1976 2000-02 1987 1992
	 Yeng Yu, Yu, Yu, Yu, Yu, Yu, Yu, Yu, Yu, Yu,	2006-07 1997-00 1981-82 2005-07 1976 2000-02 1987 1992 1963
	1978 Williamson, rivy, WK, So. Carolina 80 Willis, Leonard, WR, Ohio State 59/54 Wilson, Antonio, LB, TX AGM-Comm. 27 Wilson, Brett, RB, Illinois 24 Wilson, David, S, California 24 Wilson, Tom, RB, no college 11 Wilson, Wade, QB, East Texas St.	2006-07 1997-00 1981-82 2005-07 1976 2000-02 1987 1992 1963 1981-91
	1978 Williamson, rivy, WK, So. Carolina 80 Willis, Leonard, WR, Ohio State 59/54 Wilson, Antonio, LB, TX AGM-Comm. 27 Wilson, Brett, RB, Illinois 24 Wilson, David, S, California 24 Wilson, Tom, RB, no college 11 Wilson, Wade, QB, East Texas St.	2006-07 1997-00 1981-82 2005-07 1976 2000-02 1987 1992 1963
	19782 Williamson, ritoy, WK, So. Larollina 80 Willis, Leonard, WR, Ohio State 59754 Wilson, Antonio, LB, TX AGM-Comm. 27 Wilson, Brett, RB, Illinois 24 Wilson, Javid, S, California 24 Wilson, Tom, RB, no college 11 Wilson, Wayne, RB, Shepherd 55 Wilson, Wayne, RB, Shepherd	2006-07 1997-00 1981-82 2005-07 1976 2000-02 1987 1992 1963 1981-91 1986
	19782 Williamson, Thoy, WK, So, Larollina 80 Willis, Leonard, WK, Dhio State 59754 Wilson, Antonio, LB, TX A6M-Comm. 27 Wilson, Brett, RB, Illinois 24 Wilson, Tom, RB, no college 11 Wilson, Wayne, RB, Shepherd 26 Wilsinel, Antoine, CB, Ohio St.	2006-07 1997-00 1981-82 2005-07 1976 2000-02 1987 1992 1963 1981-91 1986 2004-12
	19782 Williamson, Troy, WK, So. Larollina 80 Willis, Leonard, WR, Ohio State 59754 Wilson, Antonio, LB, TX A6M-Comm. 27 Wilson, David, S. California 24 Wilson, Torm, RB, no college 11 Wilson, Yoade, OB, East Texas St. 45 Wilson, Wayne, RB, Shepherd 26 Winfield, Antoine, CB, Ohio St. 36 Winfrey, Carl, LB, Wisconsin	2006-07 1997-00 1981-82 2005-07 1976 2000-02 1987 1992 1963 1981-91 1986 2004-12 1971
	 19/32 Williamson, Thoy, WK, So. Larollina 80 Willis, Leonard, WR, Ohio State 59/54 Wilson, Antonio, LB, TX A6M-Comm. 27 Wilson, Brett, RB, Illinois 24 Wilson, David, S, California 24 Wilson, Tom, RB, no college 11 Wilson, Wade, OB, East Texas St. 45 Wilson, Wayne, RB, Shepherd 26 Winfrey, Carl, LB, Wilsonsin 30 Winfrey, Carl, LS, Wilsonsin 30 Winfrey, Carl, LSJ 	2006-07 1997-00 1981-82 2005-07 1976 2000-02 1987 1992 1963 1981-91 1986 2004-12 1971
	 19/32 Williamson, Thoy, WK, So. Larollina 80 Willis, Leonard, WR, Ohio State 59/54 Wilson, Antonio, LB, TX A6M-Comm. 27 Wilson, Brett, RB, Illinois 24 Wilson, David, S, California 24 Wilson, Tom, RB, no college 11 Wilson, Wade, OB, East Texas St. 45 Wilson, Wayne, RB, Shepherd 26 Winfrey, Carl, LB, Wilsonsin 30 Winfrey, Carl, LS, Wilsonsin 30 Winfrey, Carl, LSJ 	2006-07 1997-00 1981-82 2005-07 1976 2000-02 1987 1992 1963 1981-91 1986 2004-12 1971 1962-76
	 19/32 Williamson, Thoy, WK, So. Larollina 80 Willis, Leonard, WR, Ohio State 59/54 Wilson, Antonio, LB, TX A6M-Comm. 27 Wilson, Brett, RB, Illinois 24 Wilson, David, S, California 24 Wilson, Tom, RB, no college 11 Wilson, Wade, OB, East Texas St. 45 Wilson, Wayne, RB, Shepherd 26 Winfrey, Carl, LB, Wilsonsin 30 Winfrey, Carl, LS, Wilsonsin 30 Winfrey, Carl, LSJ 	2006-07 1997-00 1981-82 2005-07 1976 2000-02 1987 1992 1963 1981-91 1986 2004-12 1971 1962-76 1977-79
	 19782 Williamson, Thy, WK, So. Larollina 80 Willis, Leonard, WR, Ohio State 59754 Wilson, Antonio, LB, TX A6M-Comm. 27 Wilson, Brett, RB, Illinois 24 Wilson, David, S, California 24 Wilson, Tom, RB, no college 11 Wilson, Wayne, RB, Shepherd 25 Wilfield, Antoine, CB, Ohio St. 36 Winfrey, Carl, LB, Wilsonsin 30 Winsen, Roy, LB, LSU 29 Wise, Phil, S, Nebraska-Omaha 79 Wise, Leny, T, Notre Dame 	2006-07 1997-00 1981-82 2005-07 1976 2000-02 1987 1992 1963 1981-91 1986 2004-12 1971 1962-76 1977-79 2001
	 19782 Williamson, Thy, WK, So. Larollina 80 Willis, Leonard, WR, Ohio State 59754 Wilson, Antonio, LB, TX A6M-Comm. 27 Wilson, Brett, RB, Illinois 24 Wilson, David, S, California 24 Wilson, Tom, RB, no college 11 Wilson, Wayne, RB, Shepherd 25 Wilfield, Antoine, CB, Ohio St. 36 Winfrey, Carl, LB, Wilsonsin 30 Winsen, Roy, LB, LSU 29 Wise, Phil, S, Nebraska-Omaha 79 Wise, Leny, T, Notre Dame 	2006-07 1997-00 1981-82 2005-07 1976 2000-02 1987 1992 1963 1981-91 1986 2004-12 1971 1962-76 1977-79 2001 1999-05
	 19782 Williamson, Thoy, WK, So. Larollina 80 Willis, Leonard, WR, Ohio State 59754 Wilson, Antonio, LB, TX A6M-Comm. 27 Wilson, Brett, RB, Illinois 24 Wilson, David, S, California 24 Wilson, Tom, RB, no college 11 Wilson, Wayne, RB, Shepherd 25 Wilson, Wayne, RB, Shepherd 26 Winfleid, Antoine, CB, Ohio St. 36 Winfrey, Carl, LB, Wilsconsin 36 Winfrey, Carl, LB, Wilsconsin 36 Winfrey, Teyr, T, Notre Dame 36 Withrow, Cory, C, Washington St. 44 Wolford, Lames, RB, UNLV 	2006-07 1997-00 1981-82 2005-07 1976 2000-02 1987 1992 1963 1981-91 1986 2004-12 1971-79 2001 1977-79 2001 1999-05 2005
	 19782 Williamson, Thoy, WK, So. Larollina 80 Willis, Leonard, WR, Ohio State 59754 Wilson, Antonio, LB, TX A6M-Comm. 27 Wilson, Brett, RB, Illinois 24 Wilson, David, S, California 24 Wilson, Tom, RB, no college 11 Wilson, Wayne, RB, Shepherd 25 Wilson, Wayne, RB, Shepherd 26 Winfleid, Antoine, CB, Ohio St. 36 Winfrey, Carl, LB, Wilsconsin 36 Winfrey, Carl, LB, Wilsconsin 36 Winfrey, Teyr, T, Notre Dame 36 Withrow, Cory, C, Washington St. 44 Wolford, Lames, RB, UNLV 	2006-07 1997-00 1981-82 2005-07 1976 2000-02 1987 1992 1963 1981-91 1986 2004-12 1971-79 2001 1977-79 2001 1999-05 2005
	 19782 Williamson, Thoy, WK, So. Larollina 80 Willis, Leonard, WR, Ohio State 59754 Wilson, Antonio, LB, TX A6M-Comm. 27 Wilson, Brett, RB, Illinois 24 Wilson, David, S, California 24 Wilson, Tom, RB, no college 11 Wilson, Wayne, RB, Shepherd 25 Wilson, Wayne, RB, Shepherd 26 Winfleid, Antoine, CB, Ohio St. 36 Winfrey, Carl, LB, Wilsconsin 36 Winfrey, Carl, LB, Wilsconsin 36 Winfrey, Teyr, T, Notre Dame 36 Withrow, Cory, C, Washington St. 44 Wolford, Lames, RB, UNLV 	2006-07 1997-00 1981-82 2005-07 1976 2000-02 1987 1992 1963 1981-91 1986 2004-12 1971-79 2001 1997-79 2001 1999-05 2002 1990-91
	 19782 Williamson, Troy, WK, So. Larollina 80 Willis, Leonard, WR, Dhio State 59754 Wilson, Antonio, LB, TX A6M-Comm. 24 Wilson, David, S, California 24 Wilson, Brett, RB, Illinois 24 Wilson, Wade, QB, East Texas St. 45 Wilson, Wade, QB, East Texas St. 45 Wilson, Wade, QB, East Texas St. 45 Winfrey, Carl, LB, Wisconsin 60 Winston, Roy, LB, LSU 29 Wise, Phil, S, Nebraska-Omaha 79 Wisne, Jerry, T, Notre Dame 60 Wintrow, Cory, C, Washington St. 44 Wolfrord, James, RB, UNLV 73 Wolfley, Craig, C, Syracuse 33 Womack, Jeff, RB, Memphis St. 	2006-07 1997-00 1981-82 2005-07 1976 2000-02 1987 1982 1983 1981-91 1986 2004-12 1971 1962-76 1977-9 2001 1999-05 2002 1990-91 1987
	 19782 Williamson, Thoy, WR, So. Larollina 80 Willis, Leonard, WR, Ohio State 59754 Wilson, Antonio, LB, TX A6M-Comm. 27 Wilson, Brett, RB, Illinois 24 Wilson, Tom, RB, no college 11 Wilson, Wayne, RB, Shepherd 26 Winfrey, Carl, LB, Wilsonsin 20 Winfrey, Carl, LB, Wilsonsin 30 Winster, Nay, LB, LSU 29 Wise, Phil, S, Nebraska-Omaha 29 Wise, Phil, S, Nebraska-Omaha 29 Wise, Phil, S, Rebraska-Omaha 30 Wintrow, Cory, C, Washington St. 44 Wofford, James, RB, UNLV 37 Wolffey, Craig, G, Syracuse 33 Womack, Jeff, RB, Memphis St. 20 Wonack, Jeff, RB, Memphis St. 20 Wonack, Jeff, RB, Menphis St. 	2006-07 1997-00 1981-82 2005-07 1976 2000-02 1987 1992 1963 1981-91 1986 2004-12 1977-79 2001 1977-79 2001 1995-05 2002 1990-91 1987
	 19782 Williamson, Thoy, WR, So. Larollina 80 Willis, Leonard, WR, Ohio State 59754 Wilson, Antonio, LB, TX A6M-Comm. 27 Wilson, Brett, RB, Illinois 24 Wilson, Tom, RB, no college 11 Wilson, Wayne, RB, Shepherd 26 Winfrey, Carl, LB, Wilsonsin 20 Winfrey, Carl, LB, Wilsonsin 30 Winster, Nay, LB, LSU 29 Wise, Phil, S, Nebraska-Omaha 29 Wise, Phil, S, Nebraska-Omaha 29 Wise, Phil, S, Rebraska-Omaha 30 Wintrow, Cory, C, Washington St. 44 Wofford, James, RB, UNLV 37 Wolffey, Craig, G, Syracuse 33 Womack, Jeff, RB, Memphis St. 20 Wonack, Jeff, RB, Memphis St. 20 Wonack, Jeff, RB, Menphis St. 	2006-07 1997-00 1981-82 2005-07 1976 2000-02 1987 1982 1983 1981-91 1986 2004-12 1971 1962-76 1977-9 2001 1999-05 2002 1990-91 1987
	 19/32 Williamson, Thoy, WK, So. Larollina 80 Willis, Loenard, WR, Ohio State 59/54 Wilson, Antonio, LB, TX A6M-Comm. 27 Wilson, Brett, RB, Illinois 24 Wilson, Tom, RB, no college 11 Wilson, Wayne, RB, Shepherd 26 Winfeld, Antoine, CB, Ohio St. 26 Winfrey, Carl, LB, Wisconsin 26 Winfrey, Carl, LB, Wisconsin 29 Wise, Phil, S, Nebraska-Omaha 20 World, James, RB, UNLV 21 Wolfford, James, RB, UNLV 21 Wolfford, James, RB, UNLV 23 Womack, Jeff, RB, Memphis St. 25 Wong, Kailee, LB, Stanford 50 Wond, Kulke, P, Missouri State 	2006-07 1997-00 1981-82 2005-07 1976 2000-02 1987 1992 1963 1981-91 1986 2004-12 1977-79 2001 1992-05 2002 1990-91 1987 1998-01 1987
	 19/32 Williamson, Thoy, WK, So. Larollina 80 Willis, Leonard, WR, Ohio State 59/54 Wilson, Antonio, LB, TX A6M-Comm. 27 Wilson, Brett, RB, Illinois 24 Wilson, Tom, RB, no college 11 Wilson, Wayne, RB, Shepherd 24 Wilson, Wayne, RB, Shepherd 25 Winfrey, Carl, LB, Wilsconsin 26 Winfreid, Antoine, CB, Ohio St. 26 Winfrey, Carl, LB, Wilsconsin 27 Wilson, Roy, LB, LSU 29 Wise, Phil, S, Nebraska-Omaha 29 Wise, Phil, S, Nebraska-Omaha 29 Winterw, Cory, C, Washington St. 24 Wolfley, Craig, G, Syracuse 23 Womack, Jeff, RB, Memphis St. 25 Wong, Kaliee, LB, Stanford 5 Wood, Mike, P, Missouri State 99 Wootton, Grey, CE, Nothwestern 	2006-07 1997-00 1981-82 2005-07 1976 2000-02 1987 1992 1963 1981-91 1986 2004-12 1971 1962-76 1977-79 2001 1999-05 2002 1990-91 1987 1998-01 1987 2011
	 19/32 Williamson, Thoy, WR, So. Larollina 80 Willis, Leonard, WR, Ohio State 59/54 Wilson, Antonio, LB, TX A6M-Comm. 27 Wilson, Brett, RB, Illinois 24 Wilson, Tom, RB, no college 11 Wilson, Wayne, RB, Shepherd 26 Winfey, Carl, LB, Wilsconsin 26 Winfrey, Carl, LB, Wilsconsin 27 Wilson, Roy, LB, LSU 28 Wise, Phil, S, Nebraska-Omaha 29 Wise, Phil, S, Nebraska-Omaha 29 Wise, Phil, S, Nebraska-Omaha 29 Wise, Phil, S, Nebraska-Omaha 20 Winfrey, Carl, CB, Syracuse 20 Womack, Jeff, RB, Memphis St. 21 Wootton, Corey, DE, Northwestern 23 Word, Karv, RB, Kinginia 	2006-07 1997-00 1981-82 2005-07 1976 2000-02 1987 1992 1963 1981-91 1986 2004-12 1971 1962-76 1977-79 2001 1995-2005 2002 1990-91 1987 1998-01 1978 2078
	 19/32 Williamson, Thoy, WR, So. Larollina 80 Willis, Leonard, WR, Ohio State 59/54 Wilson, Antonio, LB, TX A6M-Comm. 27 Wilson, Brett, RB, Illinois 24 Wilson, Tom, RB, no college 11 Wilson, Wayne, RB, Shepherd 26 Winfey, Carl, LB, Wilsconsin 26 Winfrey, Carl, LB, Wilsconsin 27 Wilson, Roy, LB, LSU 28 Wise, Phil, S, Nebraska-Omaha 29 Wise, Phil, S, Nebraska-Omaha 29 Wise, Phil, S, Nebraska-Omaha 29 Wise, Phil, S, Nebraska-Omaha 20 Winfrey, Carl, CB, Syracuse 20 Womack, Jeff, RB, Memphis St. 21 Wootton, Corey, DE, Northwestern 23 Word, Karv, RB, Kinginia 	2006-07 1997-00 1981-82 2005-07 1976 2000-02 1987 1992 1963 1981-91 1986 2004-12 1971 1962-76 1977-79 2001 1995-2005 2002 1990-91 1987 1998-01 1978 2078
	 19/32 Williamson, Thoy, WK, So. Larollina 80 Willis, Loenard, WR, Ohio State 59/54 Wilson, Antonio, LB, TX A&M-Comm. 27 Wilson, Brett, RB, Illinois 24 Wilson, David, S, California 24 Wilson, Tom, RB, no college 11 Wilson, Wayne, RB, Shepherd 25 Winfield, Antoine, CB, Ohio St. 26 Winfledd, Antoine, CB, Ohio St. 26 Winfledd, Antoine, CB, Ohio St. 27 Wilson, Roy, LB, LSU 29 Wise, Phil, S, Nebraska-Omaha 29 Wise, Phil, S, Nebraska-Omaha 29 Wise, Phil, S, Nebraska-Omaha 29 Work, Carl, C, Syracuse 31 Womack, Jeff, RB, Memphis St. 25 Wong, Kallee, LB, Stanford 5 Wood, Mike, P, Missouri State 29 Wootd, Sharv, RB, Virginia 29 Work, Sharv, DRJ, Virginia 	2006-07 1997-00 1981-82 2005-07 1976 2000-02 1987 1992 1963 1981-91 1986 2004-12 1977-99 2001 1997-05 2002 1990-91 1978-01 1978 2001 1978-2014 1978 2014 1973 2001
	 19/32 Williamson, Thoy, WK, So. Larollina 80 Willis, Leonard, WR, Ohio State 59/54 Wilson, Antonio, LB, TX A6M-Comm. 27 Wilson, Brett, RB, Illinois 24 Wilson, Tom, RB, no college 11 Wilson, Wayne, RB, Shepherd 26 Winfrey, Carl, LB, Wilsconsin 26 Winfrey, Carl, LB, Wilsconsin 27 Wilson, Roy, LB, LSU 28 Wise, Phil, S. Nebraska-Omaha 29 Wise, Phil, S. Nebraska-Omaha 29 Wise, Phil, S. Nebraska-Omaha 29 Wise, Phil, S. Nebraska-Omaha 20 Winfrey, Craig, C. Syracuse 20 Womack, Jeff, RB, Memphis St. 20 Wond, Kallee, LB, Stanford 50 Wooton, Corey, DE, Northwestern 23 Word, Barry, RB, Vinginia 25 Worthen, Shawn, DT, TCU 39 Wright, Fearon, LB, RMode Island 	2006-07 1997-00 1981-82 2005-07 1987 1987 1987 1987 1987 1987 1988 2004-12 1977-79 2001 1977-79 2002 1990-91 1987-01 1988-01 1988-01 1987 2014 1993 2001 2001
	 19/32 Williamson, Thoy, WK, So. Larollina 80 Willis, Loenard, WR, Ohio State 59/54 Wilson, Antonio, LB, TX A&M-Comm. 27 Wilson, Bartt, RB, Illinois 24 Wilson, David, S, California 24 Wilson, Tom, RB, no college 11 Wilson, Wayne, RB, Shepherd 26 Winfleid, Antoine, CB, Ohio St. 36 Winfrey, Carl, LB, Wilsconsin 36 Winfrey, Carl, LB, Wilsconsin 36 Winfrey, Carl, LB, Wilsconsin 36 Wilson, Roy, LB, LSU 29 Wise, Phil, S, Nebraska-Omaha 79 Wisne, Lgert, T, Notre Dame 60 Winthow, Cory, C, Washington St. 44 Wolffey, Craig, G, Syracuse 31 Womack, LBF, RB, Memphis St. 32 Wong, Kailee, LB, Stanford 51 Wond, Mike, P, Missouri State 99 Wootton, Corey, DE, Northwestern 23 Word, Barry, RB, Virginia 53 Wortight, Fearon, LB, Rhode Island 24 Wright, Fealis, D, Take 	2006-07 1997-00 1981-82 2005-07 1976 2000-02 1987 1992 1983 1981-91 1986 2004-12 1977-79 2001 1999-05 2002 1990-91 1998-01 1998-01 1998-01 1998-01 1998-02 1998-01 1998-01 1998-01 1998-01 1998-01 1998-01 1998-01 1998-01 1998-01 1998-01 1998-01 1998-01 1998-01 1998-01 1998-01 1998-01 1998-01 1998-01 1998-01 1998-02 1998-01 1998-02 1998-01 1998-02 1999-02 1999-02 1999-02 1999-02 1999-02 1999-02 1999-02 1999-02 1999-02 1999-02 1999-02 1999-02 1999-02 1999-02 1999-02 1999-02 1999-02 1998-02 1999-02 1999-02 1998-02 1998-02 1998-02 1999-02 1999-02 1998-02 1998-02 1998-02 1999-02 1998-02 1999-02 1998-02 1999-02 1990-02 199
	 19/32 Williamson, Thoy, WK, So. Larollina 80 Willis, Leonard, WR, Ohio State 59/54 Wilson, Antonio, LB, TX A6M-Comm. 27 Wilson, Brett, RB, Illinois 24 Wilson, David, S., California 24 Wilson, Tom, RB, no college 11 Wilson, Wayne, RB, Shepherd 26 Winfrey, Carl, LB, Wisconsin 26 Winfrey, Carl, LB, Wisconsin 27 Wise, Phil, S. Nebraska-Omaha 28 Wise, Phil, S. Nebraska-Omaha 29 Wolford, James, RB, UNLV 21 Wolfford, James, RB, UNLV 21 Woolf, Alike, LB, Kanford 21 Wood, Mike, P, Missouri State 29 Wootton, Corey, DE, Northwestern 23 Worthen, Shawn, DT, TCU 29 Wright, Felix, S, Drake 21 Wright, Felix, S, Drake 21 Wright, Felix, S, Drake 	2006-07 1997-00 1981-82 2005-07 1987 1987 1987 1987 1987 1987 1988 2004-12 1977-79 2001 1977-79 2002 1990-91 1987-01 1988-01 1988-01 1987 2014 1993 2001 2001
	 19/32 Williamson, Thoy, WK, So. Larollina 80 Willis, Leonard, WR, Ohio State 59/54 Wilson, Antonio, LB, TX A6M-Comm. 27 Wilson, Brett, RB, Illinois 24 Wilson, David, S., California 24 Wilson, Tom, RB, no college 11 Wilson, Wayne, RB, Shepherd 26 Winfrey, Carl, LB, Wisconsin 26 Winfrey, Carl, LB, Wisconsin 27 Wise, Phil, S. Nebraska-Omaha 28 Wise, Phil, S. Nebraska-Omaha 29 Wolford, James, RB, UNLV 21 Wolfford, James, RB, UNLV 21 Woolf, Alike, LB, Kanford 21 Wood, Mike, P, Missouri State 29 Wootton, Corey, DE, Northwestern 23 Worthen, Shawn, DT, TCU 29 Wright, Felix, S, Drake 21 Wright, Felix, S, Drake 21 Wright, Felix, S, Drake 	2006-07 1997-00 1981-82 2005-07 1976 2000-02 1987 1992 1983 1981-91 1986 2004-12 1977-79 2001 1999-05 2002 1990-91 1998-01 1998-01 1998-01 1998-01 1998-02 1998-01 1998-01 1998-01 1998-01 1998-01 1998-01 1998-01 1998-01 1998-01 1998-01 1998-01 1998-01 1998-01 1998-01 1998-01 1998-01 1998-01 1998-01 1998-01 1998-02 1998-01 1998-02 1998-01 1998-02 1999-02 1999-02 1999-02 1999-02 1999-02 1999-02 1999-02 1999-02 1999-02 1999-02 1999-02 1999-02 1999-02 1999-02 1999-02 1999-02 1999-02 1998-02 1999-02 1999-02 1998-02 1998-02 1998-02 1999-02 1999-02 1998-02 1998-02 1998-02 1999-02 1998-02 1999-02 1998-02 1999-02 1990-02 199
	 19/32 Williamson, Thoy, WK, So. Larollina 80 Willis, Leonard, WR, Ohio State 59/54 Wilson, Antonio, LB, TX A6M-Comm. 27 Wilson, Brett, RB, Illinois 24 Wilson, David, S., California 24 Wilson, Tom, RB, no college 11 Wilson, Wayne, RB, Shepherd 26 Winfrey, Carl, LB, Wisconsin 26 Winfrey, Carl, LB, Wisconsin 27 Wise, Phil, S. Nebraska-Omaha 28 Wise, Phil, S. Nebraska-Omaha 29 Wolford, James, RB, UNLV 21 Wolfford, James, RB, UNLV 21 Woolf, Alike, LB, Kanford 21 Wood, Mike, P, Missouri State 29 Wootton, Corey, DE, Northwestern 23 Worthen, Shawn, DT, TCU 29 Wright, Felix, S, Drake 21 Wright, Felix, S, Drake 21 Wright, Felix, S, Drake 	2006-07 1997-00 1981-82 2005-07 1976 2000-02 1987 1992 1963 1981-91 1986 2004-12 1977-79 2001 1999-05 2002 2002 1990-91 1987-01 1978 2001 1998-01 1998-01 1998-01 1998-01 1998-01 1998-01 1998-01 1998-01 1998-01 1998-02 1998-01 1998-02 1998-01 1998-02 1998-01 1998-02 1998-01 1998-02 1999-02 2002-02 1999-02 1999-02 2002-02 1999-02 1999-02 2002-02 1999-02 1999-02 2002-02 1999-02 1999-02 1999-02 1999-02 1999-02 1999-02 1998-02 1999-02 1999-02 1998-02 1999-02 1999-02 1999-02 1999-02 1998-02 1999
	 19/32 Williamson, TNOY, WK, So. Larollina 80 Willis, Leonard, WR, Ohio State 59/54 Wilson, Antonio, LB, TX A6M-Comm. 27 Wilson, Brett, RB, Illinois 24 Wilson, Tom, RB, no college 11 Wilson, Wade, OB, East Texas St. 45 Wilson, Navne, RB, Shepherd 26 Winfrey, Carl, LB, Wisconsin 50 Winston, Roy, LB, LSU 29 Wise, Phil, S, Nebraska-Omaha 79 Wisen, Pury, T. Notte Dame 60 Winthrow, Cory, C, Washington St. 44 Worfford, James, RB, MINLÝ 73 Wolffery, Craig, G, Syracuse 33 Wormack, Jeff, RB, Memphis St. 29 Wood, Mike, P, Missouri State 39 Word, Barry, RB, Virginia 39 Wordth, Fearon, LB, Rhode Island 20 Wright, Fearon, LB, Rhode Island 20 Wright, Felix, S, Drake 21 Wright, Felix, S, Drake 23 Wright, Jeff, S, Minnesota 20 Wright, Jeff, S, Minnesota 20 Wright, Jeff, S, Minnesota 20 Wright, Jeff, S, Minnesota 	2006-07 1997-00 1981-82 2005-07 1976 2000-02 1977 1992 1963 1981-91 1986 2004-12 1977-79 2004 1977-79 2001 1977-79 2002 1999-05 2002 1999-05 1988-01 1987-70 1988-01 1987-92 2012-14 1993 2001 1991-92 2012-14 1971-78 1999-01
	 19/32 Williamson, TNOY, WK, So. Carolinia 80 Willis, Leonard, WR, Ohio State 59/54 Wilson, Antonio, LB, TX A6M-Comm. 24 Wilson, David, S., California 24 Wilson, Tom, RB, no college 11 Wilson, Wayne, RB, Shepherd 26 Winfrey, Carl, LB, Wilsconsin 26 Winfrey, Carl, LB, Wilsconsin 27 Wilson, Roy, LB, LSU 28 Wise, Phil, S, Nebraska-Omaha 29 Wise, Phil, S, Nebraska-Omaha 29 Wise, Phil, S, Nebraska-Omaha 29 Wise, Phil, S, Nebraska-Omaha 20 Winfrey, Carl, CB, Syracuse 20 Womack, Jeff, RB, Memphis St. 29 Wootton, Corey, C, Washington St. 29 Wootton, Corey, CD, Washingtoni St. 29 Wootton, Corey, DE, Northwestern 20 Worthen, Shawn, DT, TCU 29 Wright, Feix, S, Drake 20 Wright, Jeff, S, Minnesota 20 Wright, Leff, S, Minnesota 20 Wright, Kenny, CB, Northwestern St. 30 Wright, Steny, CB, Northwestern St. 	2006-07 1997-00 1997-00 1997-00 1997-00 1997-00 1997-00 1997-00 1997-00 1992-00 1992-00 1993-01 1998-01 1997-90 2001 2001 2001 2001 2001 2001 2001 20
	 19/32 Williamson, TNOY, WK, So. Carolinia 80 Willis, Leonard, WR, Ohio State 89/54 Wilson, Antonio, LB, TX A6M-Comm. 27 Wilson, Brett, RB, Illinois 24 Wilson, Tom, RB, no college 11 Wilson, Wayne, RB, Shepherd 26 Winfrey, Carl, LB, Wisconsin 26 Winfrey, Carl, LB, Wisconsin 27 Wissen, Roy, LB, LSU 28 Wise, Phil, S, Nebraska-Omaha 29 Words, James, RB, UNLV 29 Wolfley, Craig, G, Syracuse 33 Wormack, Jeff, RB, Memphis St. 29 Wood, Mike, P, Missouri State 39 Woord, Jamry, RB, Virginia 39 Word, Sharry, RJ, Virginia 30 Worth, Favon, CB, Nchwestern 23 Woright, Favon, LB, Rhode Island 20 Wright, Jarius, WR, Arkansas 23 Wright, Jeff, S, Minnesota 20 Wright, Nate, CB, San Diego St. 37 Wright, Blib, DT, Mississippi St. 	2006-07 1997-00 1981-82 2005-07 1976 2000-02 1977 1992 1963 1981-91 1986 2004-12 1977-79 2004 1977-79 2001 1977-79 2002 1999-05 2002 1999-05 1988-01 1987-70 1988-01 1987-92 2012-14 1993 2001 1991-92 2012-14 1971-78 1999-01
	 19/32 Williamson, TNOY, WK, So. Carolinia 80 Willis, Loenard, WR, Ohio State 89/54 Wilson, Antonio, LB, TX A&M-Comm. 27 Wilson, David, S, California 24 Wilson, Tom, RB, no college 11 Wilson, Tom, RB, no college 11 Wilson, Wayne, RB, Shepherd 26 Winfield, Antoine, CB, Ohio St. 36 Winfley, Carl, LB, Wisconsin 36 Winfley, Carl, LB, Wisconsin 36 Winfley, Carl, LB, Wisconsin 37 Wise, Phil, S, Nebraska-Omaha 79 Wise, Pini, S, Nebraska-Omaha 79 Wise, Pini, S, Nebraska-Omaha 79 Wise, LG, TS, Synause 38 Womack, Jeff, RB, Memphis St. 39 Wong, Kailee, LB, Stanford 59 Wootton, Corey, DE, Northwestern 39 Wordt, Shawn, DT, TCU 59 Worthen, Shawn, DT, TCU 59 Woright, Fearon, LB, Rhode Island 20 Wright, Fearon, LB, Rhode Island 20 Wright, Kenny, CB, Northwestern 20 Wright, Kenny, CB, Northwestern 21 Wright, Larkus, WR, Arkansas 20 Wright, Kenny, CB, Northwestern St. 30 Wright, Kenny, CB, Northwe	2006-07 1997-00 1997-00 1997-00 1976-02 1976-02 1976-02 1987-02 1987-02 1987-02 1987-02 1987-02 1997-02 1990-01 1997-02 1990-01 1997-02 1991-92 2001 1991-92 2001 1991-92 2001 1991-92 2001 1991-92 2001 1991-92 2001 1991-92 2001 1991-92 2001 1991-92 2001 1991-92 1991-92 1991-92 1991-92 1991-92 1992-92 1991-92 1991-92 1991-92 1991-92 1992-92 1991-92 1991-92 1991-92 1992-92 1991-92 1991-92 1992-92 1991-92 1991-92 1991-92 1992-92 1992-92 1991-92 1991-92 1992-92 1992-92 1991-92 1991-92 1992-92 1
	 19/32 Williamson, TNOY, WK, So. Carolinia 80 Willis, Loenard, WR, Ohio State 89/54 Wilson, Antonio, LB, TX A&M-Comm. 27 Wilson, David, S, California 24 Wilson, Tom, RB, no college 11 Wilson, Tom, RB, no college 11 Wilson, Wayne, RB, Shepherd 26 Winfield, Antoine, CB, Ohio St. 36 Winfley, Carl, LB, Wisconsin 36 Winfley, Carl, LB, Wisconsin 36 Winfley, Carl, LB, Wisconsin 37 Wise, Phil, S, Nebraska-Omaha 79 Wise, Pini, S, Nebraska-Omaha 79 Wise, Pini, S, Nebraska-Omaha 79 Wise, LG, TS, Synause 38 Womack, Jeff, RB, Memphis St. 39 Wong, Kailee, LB, Stanford 59 Wootton, Corey, DE, Northwestern 39 Wordt, Shawn, DT, TCU 59 Worthen, Shawn, DT, TCU 59 Woright, Fearon, LB, Rhode Island 20 Wright, Fearon, LB, Rhode Island 20 Wright, Kenny, CB, Northwestern 20 Wright, Kenny, CB, Northwestern 21 Wright, Larkus, WR, Arkansas 20 Wright, Kenny, CB, Northwestern St. 30 Wright, Kenny, CB, Northwe	2006-07 1997-00 1997-00 1997-00 1997-00 1997-00 1997-00 1997-00 1997-00 1992-00 1992-00 1993-01 1998-01 1997-90 2001 2001 2001 2001 2001 2001 2001 20
	 19/32 Williamson, TNOY, WK, So. Carolinia 80 Willis, Loenard, WR, Ohio State 89/54 Wilson, Antonio, LB, TX A&M-Comm. 27 Wilson, David, S, California 24 Wilson, Tom, RB, no college 11 Wilson, Tom, RB, no college 11 Wilson, Wayne, RB, Shepherd 26 Winfield, Antoine, CB, Ohio St. 36 Winfley, Carl, LB, Wisconsin 36 Winfley, Carl, LB, Wisconsin 36 Winfley, Carl, LB, Wisconsin 37 Wise, Phil, S, Nebraska-Omaha 79 Wise, Pini, S, Nebraska-Omaha 79 Wise, Pini, S, Nebraska-Omaha 79 Wise, LG, TS, Synause 38 Womack, Jeff, RB, Memphis St. 39 Wong, Kailee, LB, Stanford 59 Wootton, Corey, DE, Northwestern 39 Wordt, Shawn, DT, TCU 59 Worthen, Shawn, DT, TCU 59 Woright, Fearon, LB, Rhode Island 20 Wright, Fearon, LB, Rhode Island 20 Wright, Kenny, CB, Northwestern 20 Wright, Kenny, CB, Northwestern 21 Wright, Larkus, WR, Arkansas 20 Wright, Kenny, CB, Northwestern St. 30 Wright, Kenny, CB, Northwe	2006-07 1997-00 1997-00 1987-82 1976-05 1976-05 1987-05 1987-95 1987-95 1987-95 1987-95 1987-95 2002-12 1997-75 2002-1995-95 2002-1995-95 1997-95 2002-1995-95 1999-95 2001-19
	 19/32 Williamson, TNOY, WK, So. Carolinia 80 Willis, Loenard, WR, Ohio State 89/54 Wilson, Antonio, LB, TX A&M-Comm. 27 Wilson, David, S, California 24 Wilson, Tom, RB, no college 11 Wilson, Tom, RB, no college 11 Wilson, Wayne, RB, Shepherd 26 Winfield, Antoine, CB, Ohio St. 36 Winfley, Carl, LB, Wisconsin 36 Winfley, Carl, LB, Wisconsin 36 Winfley, Carl, LB, Wisconsin 37 Wise, Phil, S, Nebraska-Omaha 79 Wise, Pini, S, Nebraska-Omaha 79 Wise, Pini, S, Nebraska-Omaha 79 Wise, LG, TS, Synause 38 Womack, Jeff, RB, Memphis St. 39 Wong, Kailee, LB, Stanford 59 Wootton, Corey, DE, Northwestern 39 Wordt, Shawn, DT, TCU 59 Worthen, Shawn, DT, TCU 59 Woright, Fearon, LB, Rhode Island 20 Wright, Fearon, LB, Rhode Island 20 Wright, Kenny, CB, Northwestern 20 Wright, Kenny, CB, Northwestern 21 Wright, Larkus, WR, Arkansas 20 Wright, Kenny, CB, Northwestern St. 30 Wright, Kenny, CB, Northwe	2006-07 1997-00 1997-00 1997-00 1976-02 1976-02 1976-02 1987-02 1987-02 1987-02 1987-02 1987-02 1997-02 1990-01 1997-02 1990-01 1997-02 1991-92 2001 1991-92 2001 1991-92 2001 1991-92 2001 1991-92 2001 1991-92 2001 1991-92 2001 1991-92 2001 1991-92 2001 1991-92 1991-92 1991-92 1991-92 1991-92 1992-92 1991-92 1991-92 1991-92 1991-92 1992-92 1991-92 1991-92 1991-92 1992-92 1991-92 1991-92 1991-92 1992-92 1992-92 1991-92 1991-92 1992-92 1992-92 1991-92 1991-92 1992-92 1992-92 1991-92 1992-92 1
	 19/32 Williamson, TNOY, WK, So. Carolinia 80 Willis, Loenard, WR, Ohio State 89/54 Wilson, Antonio, LB, TX A&M-Comm. 27 Wilson, David, S, California 24 Wilson, Tom, RB, no college 11 Wilson, Tom, RB, no college 11 Wilson, Wayne, RB, Shepherd 26 Winfield, Antoine, CB, Ohio St. 36 Winfley, Carl, LB, Wisconsin 36 Winfley, Carl, LB, Wisconsin 36 Winfley, Carl, LB, Wisconsin 37 Wise, Phil, S, Nebraska-Omaha 79 Wise, Pini, S, Nebraska-Omaha 79 Wise, Pini, S, Nebraska-Omaha 79 Wise, LG, TS, Synause 38 Womack, Jeff, RB, Memphis St. 39 Wong, Kailee, LB, Stanford 59 Wootton, Corey, DE, Northwestern 39 Wordt, Shawn, DT, TCU 59 Worthen, Shawn, DT, TCU 59 Woright, Fearon, LB, Rhode Island 20 Wright, Fearon, LB, Rhode Island 20 Wright, Kenny, CB, Northwestern 20 Wright, Kenny, CB, Northwestern 21 Wright, Larkus, WR, Arkansas 20 Wright, Kenny, CB, Northwestern St. 30 Wright, Kenny, CB, Northwe	2006-07 1997-00 1997-00 1987-82 1976-05 1976-05 1987-05 1987-95 1987-95 1987-95 1987-95 1987-95 2002-12 1997-75 2002-1995-95 2002-1995-95 1997-95 2002-1995-95 1999-95 2001-19
	 19/32 Williamson, Thoy, WK, So. Larollina 80 Willis, Leonard, WR, Ohio State 59/54 Wilson, Antonio, LB, TX A6M-Comm. 24 Wilson, David, S., California 24 Wilson, Tom, RB, no college 11 Wilson, Bavid, S., California 24 Wilson, Tom, RB, no college 12 Wilson, Wayne, RB, Shepherd 26 Winfled, Antoine, CB, Ohio St. 36 Winfled, Antoine, CB, Ohio St. 36 Winfled, Antoine, CB, Ohio St. 36 Winfled, Antoine, CB, Ohio St. 37 Wilson, Roy, LB, LSU 29 Wise, Phil, S, Nebraska-Omaha 79 Wisne, Lerry, T. Notre Dame 60 Wintston, Roy, LB, LSU 44 Wolffey, Craig, G, Syracuse 33 Womack, Jeff, RB, Memphis St. 24 Word, Mike, P, Missouri State 99 Wootton, Corey, DE, Northwestern 23 Word, Sharv, RB, Virginia 35 Worthe, Shawn, DT, TCU 59 Wright, Fearon, LB, Rhode Island 22 Wright, Fearon, LB, Rhode Island 22 Wright, Fearon, LB, Rhode Island 20 Wright, Kenny, CB, Northwestern St. 43 Wright, Kenny, CB, Northwesters St. 3 Wynn, Spergon, QB, SW Texas St. YY 44avonis, Ray, OT, E. Stroudsburg 65 Yankey, David, G, Standrod 	2006-07 1997-00 1997-00 1997-00 1997-00 1997-00 1997-00 1997-00 1992-07 1992-07 1992-07 1992-07 1992-07 1997-07 1998-07 1997-07 1997-07 1997-07 1997-07 1997-07 1997-07 1997-07 1997-07 1997-07 1997-07 1997-07 1997-07 1997-07 2001 1997-07 2002 2001 1997-07 2002 2001 1997-07 2002 2001 1997-07 2002 2001 1997-07 2002 2001 1997-07 2002 2002 2002 2002 2002 2002 2002
	 19/32 Williamson, TNOY, WK, So. Carolinia 80 Willis, Leonard, WK, Ohio State 59/54 Wilson, Antonio, LB, TX A6M-Comm. 27 Wilson, Brett, RB, Illinois 24 Wilson, David, S, California 24 Wilson, Tom, RB, no college 11 Wilson, Wayne, RB, Shepherd 26 Winfley, Carl, LB, Wisconsin 26 Winfley, Carl, LB, Wisconsin 27 Wisen, Phys. Rev. B, Shepherd 28 Wise, Phil, S, Nebraska-Omaha 29 Wise, Phil, S, Nebraska-Omaha 20 Wirthrow, Cory, C, Washington St. 44 Wofford, James, RB, UNLV 29 Wolta, Carle, LB, Stanford 20 Wond, Kliee, LB, Stanford 20 Wond, Mike, P, Missouri State 29 Wordton, Grew, DE, Northwestern 29 Wordton, Shawn, DT, TCU 29 Wright, Fearon, LB, Rhode Island 20 Wright, Telix, S, Drake 20 Wright, Nate, CB, San Diego St. 39 Wynn, Spergon, QB, SW Texas St. 30 Wright, Nate, CB, San Diego St. 30 Wynn, Spergon, QB, SW Texas St. 31 Yakavonis, Ray, DT, E. Stroudsburg 66 Yankey, David, C, Stanford 	2006-07 11937-00 11937-00 11937-00 11937-00 11937-00 11937-00 11937-00 11937-00 11937-00 11939-01 11938-01 1195
	 19/32 Williamson, TNOY, WK, So. Carolinia 80 Willis, Loenard, WR, Ohio State 89/54 Wilson, Antonio, LB, TX A&M-Comm. 27 Wilson, Bartt, RB, Illinois 24 Wilson, Tom, RB, no college 11 Wilson, Tom, RB, no college 12 Wilson, Nayne, RB, Shepherd 26 Winfled, Antoine, CB, Ohio St. 36 Winfled, Antoine, CB, Ohio St. 36 Winfled, Antoine, CB, Ohio St. 37 Wison, Roy, LB, LSU 29 Wise, Phil, S, Nebraska-Omaha 79 Wise, Lerry, T, Notre Dame 60 Wintson, Roy, LB, LSU 29 Wise, Phil, S, Nebraska-Omaha 79 Wise, Leff, RB, Memphis St. 37 Wong, Kailee, LB, Stanford 37 Wond, James, RB, UNLV 79 Wond, Leff, RB, Memphis St. 38 Wonack, Leff, RB, Memphis St. 39 Wond, Shawn, DT, TCU 39 Woright, Fearon, LB, Rhode Island 20 Wright, Fearon, LB, Rhode Island 20 Wright, Kenny, CB, Northwestern 30 Wright, Kenny, CB, Northwestern St. 38 Wright, Kenny, CB, Northwestern St. 39 Wryn, Spergon, QB, SW Texas St. 30 Wryns, Ellis, DT, Mississippi St. 30 Wryns, Ellis, DT, Mississippi St. 30 Wryns, Kay, DT, E. Stroudsburg 60 Yankey, Auk, LB, Marshall 	2006-07 11937-00 11937-00 11937-00 11937-00 11937-00 11937-00 11937-00 11932-05 1193
	 19/32 Williamson, TNOY, WK, So. Carolinia 80 Willis, Leonard, WR, Ohio State 89/54 Wilson, Antonio, LB, TX A6M-Comm. 27 Wilson, Brett, RB, Illinois 24 Wilson, David, S., California 24 Wilson, Tom, RB, no college 11 Wilson, Wayne, RB, Shepherd 26 Winfrey, Carl, LB, Wisconsin 26 Winfrey, Carl, LB, Wisconsin 27 Wisen, Phil, S., Nebraska-Omaha 28 Wise, Phil, S., Nebraska-Omaha 29 Wise, Phil, S., Nebraska-Omaha 20 Wirkrow, Cory, C., Washington St. 44 Wofford, James, RB, UNLV 27 Wolffer, Craig, G., Syracuse 23 Womack, Jeff, RB, Memphis St. 20 Word, Blarry, RB, Virginia 29 Wootton, Charv, DE, Northwestern 29 Wordton, Shawn, DT, TCU 29 Wright, Fearon, LB, Rhode Island 20 Wright, Feilx, S., Drake 20 Wright, Nate, CB, San Diego St. 39 Wrynn, Spergon, QB, SW Texas St. YVYW 31 Yakavonis, Ray, DT, E. Stroudsburg 50 Yarkey, David, G., Stanford 37 Vary, Ron, TL, Word 31 Yakavonis, Ray, DT, E. Stroudsburg 34 Yanyen, Mayne, Tawa 	2006-07 11937-00 11937-00 11937-00 11937-00 11937-00 11937-00 11937-00 11937-00 11937-00 11939-01 11938-01 1195
,	 19/32 Williamson, TNOY, WK, So. Carolinia 80 Willis, Leonard, WK, Ohio State 89/54 Wilson, Antonio, LB, TX A6M-Comm. 27 Wilson, Brett, RB, Illinois 24 Wilson, David, S., California 24 Wilson, Tom, RB, no college 11 Wilson, Wage, QB, East Texas St. 45 Wilson, Wage, QB, East Texas St. 45 Wilson, Naye, B, Shepherd 26 Winfrey, Carl, LB, Wisconsin 20 Winfrey, Carl, LB, Wisconsin 20 Winser, Print, S., Nebraska-Omaha 21 Wise, Phil, S, Nebraska-Omaha 21 Wise, Phil, S, Nebraska-Omaha 21 Wise, Phil, S, Nebraska-Omaha 22 Work, Carv, C, Washington St. 44 Wofford, James, RB, UNLV 23 Woolfley, Craig, G, Syracuse 23 Womack, Jeff, RB, Memphis St. 24 Wong James, RB, UNLV 24 Word, Barry, RB, Virginia 25 Word, Kallee, LB, Stanford 25 Word, Kallee, LB, Stanford 26 Word, Barry, RB, Virginia 27 Wright, Fearon, LB, Rhode Island 22 Wright, Feix, S, Drake 23 Wright, Jatius, WR, Arkansas 23 Wright, Nate, CB, San Diego St. 24 Wrym, Spergon, QB, SW Texas St. 24 Wym, Sherr, RJ, Ward, Stanford 26 Warkey, David, G, Stanford 27 Yay, Ron, T, USC 29 Yates, Max, LB, Marshall 24 Yauga, Maker, RB, Jowa 	2006-07 1997-00 1987-00 1987-00 1976-02 1976-02 1976-02 1977-02 1987-02 1987-02 1987-02 1987-02 1987-02 1991-92 2002-1998-01 1998-01 1997-92 2012-14 1997-02 1997-02 1997-02 1997-02 1997-02 1997-02 1997-02 1997-02 1997-02 1997-02 1997-02 1997-02 1997-02 1997-02 1997-02 1997-02 1997-02 1
	 19/32 Williamson, TNOY, WK, So. Carolinia 80 Willis, Loomard, WK, Ohio State 89/54 Wilson, Antonio, LB, TX A&M-Comm. 27 Wilson, David, S, California 24 Wilson, Tom, RB, no college 11 Wilson, Tom, RB, no college 11 Wilson, Wayne, RB, Shepherd 26 Winfield, Antoine, CB, Ohio St. 36 Winfley, Carl, LB, Wisconsin 36 Winfley, Carl, LB, Wisconsin 36 Winfley, Carl, LB, Wisconsin 37 Wison, Roy, LB, LSU 38 Wise, Phil, S, Nebraska-Omaha 39 Wise, Phil, S, Nebraska-Omaha 39 Wise, Phil, S, Nebraska-Omaha 39 Wise, LG, S, Syracuse 31 Wondt, James, RB, UNLV 31 Wondt, James, RB, UNLV 31 Wondt, Jeff, RB, Memphis St. 32 Wong, Kailee, LB, Stanford 35 Worth, Chary, DE, Northwestern 33 Wordt, Jamy, RB, Virginia 39 Wortton, Corey, DE, Northwestern 32 Woright, Fearon, LB, Rhode Island 20 Wright, Kenny, CB, Northwestern St. 34 Wright, Javius, WR, Arkansas 32 Wright, Kenny, CB, Northwestern St. 34 Wright, Kenny, CB, Northwestern St. 34 Wright, Kenny, CB, Northwesters St. 34 Wryms, Ellis, DT, Mississippi St. 34 Wrym, Spergon, QB, SW Texas St. YYY 91 Yakavonis, Ray, DT, E. Stroudsburg 61 Yang, Ma, LB, Marshall 34 Young, Jibert, RB, Iowa 34 Young, Jibert, RB, Iowa 34 Young, Jibert, RB, Iowa 	2006-07 1197-00 1197-00 1197-00 1197-00 197-0 197-0 197-7 1982 1983-91 1984-91 1984-91 1984-91 1984-91 1984-91 1994-05 2004-12 2004-12 1993-91 1984-91 1994-05 2004-12 1993-91 1998-01 1998-01 1998-01 1998-01 1998-01 1998-02 2014-14 1993-05 2004-12 1998-01 1998-01 1998-02 2014-14 1993-05 2004-12 2004-12 1998-01 1998-01 1998-01 1998-02 2014-14 1997-00 1998-02 2014-14 1997-00 2008 2001-14 1997-00 2008 2001-14 1997-00 2008 2001-14 1997-00 2008 2001-14 1997-00 2008 2001-14 1997-00 2008 2001-14 1997-00 2008 2001-14 1997-00 2008 2001-14 1997-00 2008 2001-14 1998-00 19
	 19/32 Williamson, TNOY, WK, So. Carolinia 80 Willis, Loomard, WK, Ohio State 89/54 Wilson, Antonio, LB, TX A&M-Comm. 27 Wilson, David, S, California 24 Wilson, Tom, RB, no college 11 Wilson, Tom, RB, no college 11 Wilson, Wayne, RB, Shepherd 26 Winfield, Antoine, CB, Ohio St. 36 Winfley, Carl, LB, Wisconsin 36 Winfley, Carl, LB, Wisconsin 36 Winfley, Carl, LB, Wisconsin 37 Wison, Roy, LB, LSU 38 Wise, Phil, S, Nebraska-Omaha 39 Wise, Phil, S, Nebraska-Omaha 39 Wise, Phil, S, Nebraska-Omaha 39 Wise, LG, S, Syracuse 31 Wondt, James, RB, UNLV 31 Wondt, James, RB, UNLV 31 Wondt, Jeff, RB, Memphis St. 32 Wong, Kailee, LB, Stanford 35 Worth, Chary, DE, Northwestern 33 Wordt, Jamy, RB, Virginia 39 Wortton, Corey, DE, Northwestern 32 Woright, Fearon, LB, Rhode Island 20 Wright, Kenny, CB, Northwestern St. 34 Wright, Javius, WR, Arkansas 32 Wright, Kenny, CB, Northwestern St. 34 Wright, Kenny, CB, Northwestern St. 34 Wright, Kenny, CB, Northwesters St. 34 Wryms, Ellis, DT, Mississippi St. 34 Wrym, Spergon, QB, SW Texas St. YYY 91 Yakavonis, Ray, DT, E. Stroudsburg 61 Yang, Ma, LB, Marshall 34 Young, Jibert, RB, Iowa 34 Young, Jibert, RB, Iowa 34 Young, Jibert, RB, Iowa 	2006-07 1997-00 1987-00 1976-02 1976-02 1976-02 1976-02 1976-02 1977-02 1987-02 1987-02 1998-01 1998-02 2001-10 1991-92 2012-14 1999-01 1991-92 2012-14 1991-92 2012-14 1991-02 2012-14 1991-02 2012-14 1991-02 2012-14 1991-02 2012-14 1991-02 2012-14 1991-02 2012-14 1991-02 2012-14 1991-02 2012-14 1991-02 2012-14 1991-02 2012-14 1991-02 2012-14 1991-02 2012-14 1991-02 2012-14 1991-02 2012-14 1995-02 2012-14 2012-1
	 19/32 Williamson, TNOY, WK, So. Carolinia 80 Willis, Leonard, WK, Ohio State 89/54 Wilson, Antonio, LB, TX A6M-Comm. 24 Wilson, David, S., California 24 Wilson, David, S., California 24 Wilson, Tom, RB, no college 11 Wilson, Wayne, RB, Shepherd 26 Winfrey, Carl, LB, Wilsconsin 60 Winstro, Roy, LB, LSU 29 Wise, Phil, S. Nebraska-Omaha 79 Wisen, Piry, T., Notre Dame 60 Winthrow, Cory, C. Washington St. 44 Wofford, James, RB, UNLV 73 Wolferg, Craig, C., Syracuse 23 Word, Jailee, LB, Stanford 50 Wonston, Jeff, RB, Memphis St. 29 Wootton, Corey, DE, Northwestern 20 Worthen, Shawn, DT, TCU 59 Wright, Fearon, LB, Rhode Island 20 Wright, Kanny, CB, Northwestern 31 Worthen, Shawn, DT, TCU 59 Wright, Felix, S, Drake 17 Wright, Ipff, S, Minnesota 20 Wright, Kenny, CB, Northwestern 31 Wayns, LB, D, Northwestern 31 Wayns, LB, D, Northwestern 32 Word, Savonis, Ray, DT, E. Stroudsburg 64 Yankey, David, C, Stanford 74 Yay, Ron, T, USC 30 Yankey, David, C, Stanford 31 Yakavonis, Ray, DT, E. Stroudsburg 54 Young, Albert, RB, Iowa 34 Young, Jikey, RB, Jackson St. 34 Young, Kikey, RB, Jackson St. 	2006-07 1197-00 1197-00 1197-00 1197-00 197-0 197-0 197-7 1982 1983-91 1981-91 1984-91 1984-91 1984-91 1984-91 1994-05 2004-12 2004-12 1993-91 1984-91 1994-91 1994-91 1994-91 1994-91 1998-91 1998-91 1998-91 1998-91 1997-80 2001 1991-92 2001 1991-92 2001 1991-92 2001 1991-92 2001 1991-92 2001 1991-92 2001 1991-92 2001 1991-92 2001 1993-93 200
	 19/32 Williamson, TNOY, WK, So. Carolinia 80 Willis, Leonard, WK, Ohio State 89/54 Wilson, Antonio, LB, TX A6M-Comm. 24 Wilson, David, S., California 24 Wilson, David, S., California 24 Wilson, Tom, RB, no college 11 Wilson, Wayne, RB, Shepherd 26 Winfrey, Carl, LB, Wilsconsin 60 Winstro, Roy, LB, LSU 29 Wise, Phil, S. Nebraska-Omaha 79 Wisen, Piry, T., Notre Dame 60 Winthrow, Cory, C. Washington St. 44 Wofford, James, RB, UNLV 73 Wolferg, Craig, C., Syracuse 23 Word, Jailee, LB, Stanford 50 Wonston, Jeff, RB, Memphis St. 29 Wootton, Corey, DE, Northwestern 20 Worthen, Shawn, DT, TCU 59 Wright, Fearon, LB, Rhode Island 20 Wright, Kanny, CB, Northwestern 31 Worthen, Shawn, DT, TCU 59 Wright, Felix, S, Drake 17 Wright, Ipff, S, Minnesota 20 Wright, Kenny, CB, Northwestern 31 Wayns, LB, D, Northwestern 31 Wayns, LB, D, Northwestern 32 Word, Savonis, Ray, DT, E. Stroudsburg 64 Yankey, David, C, Stanford 74 Yay, Ron, T, USC 30 Yankey, David, C, Stanford 31 Yakavonis, Ray, DT, E. Stroudsburg 54 Young, Albert, RB, Iowa 34 Young, Jikey, RB, Jackson St. 34 Young, Kikey, RB, Jackson St. 	2006-07 1997-00 1987-00 1976-02 1976-02 1976-02 1976-02 1976-02 1977-02 1980-02 1990-01 1990-01 1990-01 1990-01 1998-02 2001-10 1991-92 2012-14 1999-01 1991-92 2012-14 1991-92 2012-14 1991-92 2012-14 1991-92 2012-14 1991-92 2012-14 1991-92 2012-14 1991-92 2012-14 1991-92 2012-14 1991-92 2012-14 1991-92 2012-14 1991-92 2012-14 1991-92 2012-14 1991-92 2012-14 1991-92 2012-14 1991-92 2012-14 1991-92 2012-14 1995-01 1991-92 2012-14 1991-92 2012-14 1993-01 1991-92 2012-14 1993-01 1991-92 2012-14 1993-01 1991-92 2012-14 1993-01 1991-92 2012-14 1993-01 1991-92 2012-14 1993-01 1991-92 2012-14 1993-01 1991-92 2012-14 1993-01 1991-92 2012-14 1993-01 1991-92 2012-14 1993-01 1991-92 2012-14 1993-01 1991-92 2012-14 1993-01 1991-92 2012-14 1993-01 1991-92 2012-14 1993-01 1991-92 2012-14 1993-01 1991-92 2012-14 1993-01 1991-92 2012-14 1993-01 1991-92 2012-14 1993-01 1991-92 2012-14 1993-01 1991-92 2002-14 2002-14 2001 2002-14 2001-14 2
	 19/32 Williamson, TNOY, WK, So. Larollina 80 Willis, Leonard, WK, Dhio State 59/54 Wilson, Antonio, LB, TX A6M-Comm. 27 Wilson, David, S, California 24 Wilson, David, S, California 24 Wilson, Tom, RB, no college 11 Wilson, Wayne, RB, Shepherd 25 Wilson, Wayne, RB, Shepherd 26 Winffield, Antoine, EB, Obelberd 20 Winffield, Antoine, CB, Obelberd 20 Winffield, Antoine, CB, Nicosnin 60 Winston, Roy, LB, LSU 129 Wise, Phil, S, Nebraska-Omaha 79 Wise, Phil, S, Nebraska-Omaha 79 Wise, Phil, S, Nebraska-Omaha 79 Wise, Leny, T, Notre Dame 60 Withrow, Cory, C, Washington St. 44 Wofford, James, RB, UNLV 13 Wolfley, Craig, C, Syracuse 33 Womack, Jeff, RB, Memphis St. 50 Wong, Kallee, LB, Stanford 5 Wood, Mike, P, Missouri State 99 Wootton, Corey, CE, Northwestern 23 Word, Barry, RB, Virginia 50 Worthen, Shawn, DT, TCU 19 Wright, Fearon, LB, Rhode Island 22 Wright, Fearon, LB, Rhode Island 23 Wright, Kenny, CB, Northwestern St. 43 Wright, Nate, CB, San Diego St. 37 Wyrms, EIIIS, DT, Missispip St. 3 Wyrn, Spergon, QB, SW Texas St. YYY 11 Yakavonis, Ray, DT, E. Stroudsburg 66 Yankey, David, D, Stanford 73 Yay, Ron, T, USC 19 Yates, Max, LB, Marshall 34 Young, Jim, RB, Queens Ontario 34 Young, Jim, RB, Queens Ontario 34 Young, Kiteky, RB, Jackson St. 72 YOUS, Frank, T, Minnesota 22 	2006-07 1997-00 1997-00 1997-00 1997-00 1976-0 1976-0 1977-0 1992-0 1991-92 2002-0 1990-91 1996-0 1997-78 2001 1999-00 1977-78 2001 1991-92 2002 2002-0 1991-92 2003-0 1991-92 2003-0 1991-92 2003-0 1991-92 2003-0 1991-92 2003-0 1991-92 2003-0 1991-92 2003-0 1991-92 2003-0 2003-0 1991-92 2003-0 2003-0 1991-92 2003-0 2003-0 1991-92 2003-0 2003-0 1991-92 2003-0 2003-0 1995-0 2003-0 2003-0 2003-0 1957-83 2003-0 200-0 2003-0 200-0 200-0 200-0 200-0 200-0 200-0 200-0 200-0 200-0 200-0 200-0 200-0 200-0 200-0
	 19/32 Williamson, TNOY, WK, So. Carolinia 80 Willis, Leonard, WK, Ohio State 89/54 Wilson, Antonio, LB, TX A6M-Comm. 27 Wilson, Brett, RB, Illinois 24 Wilson, David, S., California 24 Wilson, Tom, RB, no college 11 Wilson, Wayne, RB, Shepherd 26 Winfrey, Carl, LB, Wisconsin 26 Winfrey, Carl, LB, Wisconsin 27 Wise, Phil, S., Nebraska-Omaha 28 Wise, Phil, S., Nebraska-Omaha 29 Word, James, RB, UNLV 20 Wolford, James, RB, UNLV 20 Wolford, James, RB, UNLV 21 Wolford, James, RB, UNLV 29 Woold, Nike, P, Missouri State 29 Wood, Mike, P, Missouri State 29 Word, Barry, RB, Virginia 20 Worthen, Shawn, DT, TCU 39 Wright, Fearon, LB, Rhode Island 20 Wright, Felix, S, Orake 20 Wright, Nate, CB, San Diego St. 31 Wyins, Spregon, QB, SW Texas St. 31 Wyins, David, S, Stanford 31 Yakavonis, Ray, DT, E. Stroudsburg 36 Yankey, David, G, Stanford 31 Yakavonis, Ray, DT, E. Stroudsburg 31 Yakavonis, Ray, DT, E. Stroudsburg 34 Young, Albert, RB, Ioakson St. 34 Young, Jinker, RB, Jackson St. 34 Young, Kirkey, RB, Jackson St. 35 Yankey, David, C, Stanford 34 Young, Jinker, KB, Jackson St. 34 Young, Jinker, KB, Jackson St. 34 Young, Jinker, RB, Jackson St. 34 Young, Jinker, KB, Jackson St. 34 Young, Jinkey, KB, Jackson St. 34 Young, Jinkey, KB, Jackson St. 34 Young, Jinkey, KB, Jackson St. 34 Young, Jinke	2006-07 11937-00 11937-00 11937-00 11937-00 11937-00 11937-00 11937-00 11937-00 11937-00 11937-00 11938-01 1195
	 19/32 Williamson, TNOY, WK, So. Larollina 80 Willis, Leonard, WK, Dhio State 59/54 Wilson, Antonio, LB, TX A6M-Comm. 27 Wilson, David, S, California 24 Wilson, David, S, California 24 Wilson, Tom, RB, no college 11 Wilson, Wayne, RB, Shepherd 25 Wilson, Wayne, RB, Shepherd 26 Winffield, Antoine, EB, Obelberd 20 Winffield, Antoine, CB, Obelberd 20 Winffield, Antoine, CB, Nicosnin 60 Winston, Roy, LB, LSU 129 Wise, Phil, S, Nebraska-Omaha 79 Wise, Phil, S, Nebraska-Omaha 79 Wise, Phil, S, Nebraska-Omaha 79 Wise, Leny, T, Notre Dame 60 Withrow, Cory, C, Washington St. 44 Wofford, James, RB, UNLV 13 Wolfley, Craig, C, Syracuse 33 Womack, Jeff, RB, Memphis St. 50 Wong, Kallee, LB, Stanford 5 Wood, Mike, P, Missouri State 99 Wootton, Corey, CE, Northwestern 23 Word, Barry, RB, Virginia 50 Worthen, Shawn, DT, TCU 19 Wright, Fearon, LB, Rhode Island 22 Wright, Fearon, LB, Rhode Island 23 Wright, Kenny, CB, Northwestern St. 43 Wright, Nate, CB, San Diego St. 37 Wyrms, EIIIS, DT, Missispip St. 3 Wyrn, Spergon, QB, SW Texas St. YYY 11 Yakavonis, Ray, DT, E. Stroudsburg 66 Yankey, David, D, Stanford 73 Yay, Ron, T, USC 19 Yates, Max, LB, Marshall 34 Young, Jim, RB, Queens Ontario 34 Young, Jim, RB, Queens Ontario 34 Young, Kiteky, RB, Jackson St. 72 YOUS, Frank, T, Minnesota 22 	2006-07 1997-00 1997-00 1997-00 1997-00 1976-0 1976-0 1977-0 1992-0 1991-92 2002-0 1990-91 1996-0 1997-78 2001 1999-00 1977-78 2001 1991-92 2002 2002-0 1991-92 2003-0 1991-92 2003-0 1991-92 2003-0 1991-92 2003-0 1991-92 2003-0 1991-92 2003-0 1991-92 2003-0 1991-92 2003-0 2003-0 1991-92 2003-0 2003-0 1991-92 2003-0 2003-0 1991-92 2003-0 2003-0 1991-92 2003-0 2003-0 1995-0 2003-0 2003-0 2003-0 1957-83 2003-0 200-0 2003-0 200-0 200-0 200-0 200-0 200-0 200-0 200-0 200-0 200-0 200-0 200-0 200-0 200-0 200-0
	 19/32 Williamson, TNOY, WK, So. Carolinia 80 Willis, Leonard, WK, Ohio State 89/54 Wilson, Antonio, LB, TX A6M-Comm. 27 Wilson, Brett, RB, Illinois 24 Wilson, David, S., California 24 Wilson, Tom, RB, no college 11 Wilson, Wayne, RB, Shepherd 26 Winfrey, Carl, LB, Wisconsin 26 Winfrey, Carl, LB, Wisconsin 27 Wise, Phil, S., Nebraska-Omaha 28 Wise, Phil, S., Nebraska-Omaha 29 Word, James, RB, UNLV 20 Wolford, James, RB, UNLV 20 Wolford, James, RB, UNLV 21 Wolford, James, RB, UNLV 29 Woold, Nike, P, Missouri State 29 Wood, Mike, P, Missouri State 29 Word, Barry, RB, Virginia 20 Worthen, Shawn, DT, TCU 39 Wright, Fearon, LB, Rhode Island 20 Wright, Felix, S, Orake 20 Wright, Nate, CB, San Diego St. 31 Wyins, Spregon, QB, SW Texas St. 31 Wyins, David, S, Stanford 31 Yakavonis, Ray, DT, E. Stroudsburg 36 Yankey, David, G, Stanford 31 Yakavonis, Ray, DT, E. Stroudsburg 31 Yakavonis, Ray, DT, E. Stroudsburg 34 Young, Albert, RB, Ioakson St. 34 Young, Jinker, RB, Jackson St. 34 Young, Kirkey, RB, Jackson St. 35 Yankey, David, C, Stanford 34 Young, Jinker, KB, Jackson St. 34 Young, Jinker, KB, Jackson St. 34 Young, Jinker, RB, Jackson St. 34 Young, Jinker, KB, Jackson St. 34 Young, Jinkey, KB, Jackson St. 34 Young, Jinkey, KB, Jackson St. 34 Young, Jinkey, KB, Jackson St. 34 Young, Jinke	2006-07 11937-00 11937-00 11937-00 11937-00 11937-00 11937-00 11937-00 11937-00 11937-00 11937-00 11938-01 1195
	 19/32 Williamson, TNOY, WK, So. Carolinia 80 Willis, Leonard, WK, Ohio State 89/54 Wilson, Antonio, LB, TX A6M-Comm. 27 Wilson, Brett, RB, Illinois 24 Wilson, David, S., California 24 Wilson, Tom, RB, no college 11 Wilson, Wayne, RB, Shepherd 26 Winfrey, Carl, LB, Wisconsin 26 Winfrey, Carl, LB, Wisconsin 27 Wise, Phil, S., Nebraska-Omaha 28 Wise, Phil, S., Nebraska-Omaha 29 Word, James, RB, UNLV 20 Wolford, James, RB, UNLV 20 Wolford, James, RB, UNLV 21 Wolford, James, RB, UNLV 29 Woold, Nike, P, Missouri State 29 Wood, Mike, P, Missouri State 29 Word, Barry, RB, Virginia 20 Worthen, Shawn, DT, TCU 39 Wright, Fearon, LB, Rhode Island 20 Wright, Felix, S, Orake 20 Wright, Nate, CB, San Diego St. 31 Wyins, Spregon, QB, SW Texas St. 31 Wyins, David, S, Stanford 31 Yakavonis, Ray, DT, E. Stroudsburg 36 Yankey, David, G, Stanford 31 Yakavonis, Ray, DT, E. Stroudsburg 31 Yakavonis, Ray, DT, E. Stroudsburg 34 Young, Albert, RB, Ioakson St. 34 Young, Jinker, RB, Jackson St. 34 Young, Kirkey, RB, Jackson St. 35 Yankey, David, C, Stanford 34 Young, Jinker, KB, Jackson St. 34 Young, Jinker, KB, Jackson St. 34 Young, Jinker, RB, Jackson St. 34 Young, Jinker, KB, Jackson St. 34 Young, Jinkey, KB, Jackson St. 34 Young, Jinkey, KB, Jackson St. 34 Young, Jinkey, KB, Jackson St. 34 Young, Jinke	2006-07 11937-00 11937-00 11937-00 11937-00 11937-00 11937-00 11937-00 11937-00 11937-00 11937-00 11938-01 1195

HISTORY

KICKOFF

EXECUTIVES

ROOKIES

VIKINGS ALL-TIME GAMES PLAYED/STARTED

1111105/			UNITED I EN
	-		Regular Season Games
Player	Pos.	Years	Played/Started
Ron Yary	T	1968-81	
Grady Alderman	T	1961-74	
Roy Winston	LB	1962-76	
Steve Jordan	TE	1982-94	
			2-78 177/171
Kevin Williams	DT	2003-13	
Paul Krause	S	1968-79	
Cullen Loeffler	LS	2004-14	
Carl Lee	СВ	1983-93	
Alan Page	DT	1967-78	
Matt Blair	LB		
Chris Doleman	DE		99154/142
Leo Lewis	W/P	1981-91	
Donnic Swillov	v v i с	1077_02 '0	35-87
Joeve Riley	I	1002 01	
Joey Browner	S דח	1065 74	
Jake Reed	VVR	1991-99, 10	
Antnony Larter	WR	1985-93	
Greg Coleman	P	1878-87	

ED/JIAR			
Darrin Nelson	RB	1982-89, '91-92	129/67
Paul Dickson			
Sammy White	WR	1976-86	
Tommy Kramer	QB	1977-89	127/110
David Huffman			
Chris Kluwe			
Doug Martin	DE	1980-89	
Nate Wright			
Brian Robison			
Ed McDaniel			
E.J. Henderson			
Chad Greenway	LB	2006-14	
Ed White			
Antoine Winfield			
Wes Hamilton	G	1976-85	
Robert Griffith			
Henry Thomas			
Tommy Hannon	S	1977-84	117/103
Moe Williams			
James White			
Kirk Lowdermilk			
Randy Moss	WR	1998-04, '10	
Todd Steussie	T	1994-00	111/111
Jim Hough			
John Sullivan	C	2008-14	109/93
Gary Zimmerman	T	1986-92	
Alfred Anderson	RB	1984-91	
Adrian Peterson	RB	2007-14	
Everett Lindsay	OL	1993-98, '01-03	
Ted Brown	RB		
John Turner	DB	1978-83, '85, '87.	
Randy Holloway	DE	1978-84	
Jeff Christy	C		
Hassan Jones			
Harold Morrow	RB	1996-02	
Ahmad Rashad	WR	1976-82	
Orlando Thomas	S	1995-01	
Robert Smith	RB	1993-00	
Charles Goodrum			
Jared Allen	DE		
, Ryan Longwell	К	2006-11	
Brent McClanahan			
Chuck Foreman	RB		
Fred Evans			
Korev Stringer	T		
Chris Liwienski	G		
Pat Williams	DT		
Larry Bowie	G		
Lonnie Warwick	LB	1965-72	
RTED BY R			
		IEJ	
Nick Rogers			
Fran Tarkenton	OB	1961	D3 (29) 10

VIKINGS ALL-TIME GAMES STARTED BY ROOKIES

Player	Pos.	Year	Acquired	Starts
Gary Zimmerman				
Todd Steussie				
Dewayne Washington				
Kevin Williams				
Matt Kalil	. T		D1a (4)	16
Harrison Smith	. S		D1b (29)	16
Anthony Carter	.WR	. 1985	FA (USFL)	15
Randall McDaniel	. G	. 1988	D1 (19)	15
Korey Stringer				
Kenechi Udeze				
Phil Loadholt				
Rip Hawkins	. LB	. 1961	D2 (15)	14
Chuck Lamson	. S	. 1962	D4 (43)	14
Mick Tingelhoff	. C	. 1962	FA	14
Lee Calland	. CB	. 1963	FA	14
Paul Flatley	.WR	. 1963	D4 (44)	14
Carl Eller	. DE	. 1964	D1 (6)	14
Sammy White	.WR	. 1976	D2 (54)	14
Alfred Anderson	.RB	. 1984	D3 (67)	14
Tim Newton	. DT	. 1985	D6 (164)	14
George Rose				
Jackie Wallace	. CB	. 1973	D2 (34)	13
Chris Doleman	. LB	. 1985	D1b (4)	13
Chris Hovan	. DT	. 2000	D1 (26)	13
Michael Bennett	.RB	. 2001	D1 (27)	13
Karl Kassulke	. S	. 1963	W (Det)	12
Hal Bedsole				
Doug Davis				
Henry Thomas	. DT	. 1987	D3 (72)	12
Everett Lindsay				
Andrew Jordan				
Derrick Alexander				
Kenny Wright				
Anthony Barr				
Teddy Bridgewater				
Joe Kapp				
Chuck Foreman				
Alan Page				
Frank Myers				
Orlando Thomas				
Randy Moss				
Eric Kelly	. CB	. 2001	D3 (69)	11

Nick Rogers	LB	2002	D6 (177)	11
Fran Tarkenton	QB	1961	D3 (29)	10
Corey Fuller	ĊB	1995	D2b (55)	10
Christian Ponder				
Steve Stonebreaker	ŤE	1961	D12 (155)	9
lim Vellone	G	1966	FA	9
, Ted Brown	RB	1979	D1 (16)	9
Brent Boyd	G	1980	D3 (68)	9
Nate Burleson				
Erasmus lames	DE	2005	D1 (18)	9
Adrian Peterson	RB	2007	D1 (7)	9
Marcus McCauley	CB	2007	D3 (72)	9
Gordon Smith				
Don Hansen	LB	1966	D3 (42)	8
Jeff Siemon	LB	1972	D1 (10)	8
Wymon Henderson				
Marcus lohnson	T	2005	D2 (49)	8
Percy Harvin	WR	2009	D1 (22)	8
Kyle Rudolph	TE	2011	D2 (43)	8
Rav Poage	WR	1963	D3 (31)	7
Lonnie Warwick	LB	1965	FA	7
lim Kleinsasser	FB	1999	D2 (44)	7
, Tvrone Carter	S	2000	D4b (118)	7
Brvant McKinnie	T	2002	D1 (7)	7
Brian Williams	CB	2002	D4a (105)	7
Nat Dorsey	T	2004	D4a (115)	7
Spencer Johnson	DT	2004	FA	7
Cedric Griffin				
Tyrell Johnson				
Rhett Ellison	FB/TE	2012	D4b (128)	7
Ed Marinaro	RB	1972	D2 (50)	6
Matt Blair	LB	1974	D2b (51)	6
Hassan Jones	WR	1986	D5 (120)	6
Brad Edwards				
Hunter Goodwin				
Willie Offord				
Josh Robinson				
Cordarrelle Patterson				
Xavier Rhodes				
Jerick McKinnon	RB	2014	D3b (96)	6

BOLD denotes players currently on the roster

HISTORY

VIKINGS ALL-TIME DRAFTS

1961 (Drafted 1st)

- TOMMY MASON (1st overall), RB, Tulane 1.
- RIP HAWKINS (15), LB, North Carolina З. FRAN TARKENTON (29), OB. Georgia
- 5.
- 6
- 8 q
- 10.
- 11
- FRAN TARKENTON (23), 0B, Ceorgia CHUCK LAMSON (43), DB, Womning ED SHAROCKMAN (57), DB, Pittsburgh GERALD BURCH (71), WR, Ceorgia ALLEN FERRIE (85), WR, Wagner PAUL LINDQUIS (99), T, New Hampshire DAN SHEEHAN (113), T, Tenn-Chattanooga DOUG MAYEERRY (127), RS, Utah JERRY MAYS (141), T, SMU STEVE STONERREAKER (155), LB, Detroit RAYMOND HAYES (165), RB, Cent. Oklahoma KPN PETFERSION (1831) T. Litah 12
- 13.
- KEN PETERSON (183), T, Utah MIKE MERCER (197), K, Arizona State 14.
- 15.
- 16 TED KARPOWICZ (211), RB, Detroit 17
- WILLIE JONES (225), RB, Purdue BOB VOIGHT (239), T, Los Angeles State 18.
- BILL HILL (253), RB, Presbyterian
 MIKE McFARLAND (267), OB, Western Illinois

1962 (Drafted 2nd)

EXECUTIVES

DACHES

STAFF

IAVERS

SEASON

014

RECORDS

PLAYOFF RECORDS

HISTORY

EXTRA POINTS

- NO CHOICE, traded to New York for George Shaw. NO CHOICE, traded, along with 10th orange run Cleveland for Jim Prestel, Jim Marshall, Dick Greeni, Jamie Caleb, Billy Gault and Paul Dickson.
 BILL MILLER (30), WR, Miami
 ROY WINSTON (45), LB, LSU
- NO CHOICE, traded to New York for Mel Triplett, Bob Schnelker, and B. Schmidt. LARRY BOWIE (73), G, Purdue 5
- 6.
- NO CHOICE, traded to Philadelphia in Jerry Reichow trade.
- PAUL WHITE (101), RB, Buffalo 8. q
- MARSHALL SHIRK (114), T, UCLA NO CHOICE, traded to Cleveland for Bob Denton. 10
- 11. NO CHOICE, traded to Cleveland along with 2nd rounder in 1962
- 12
- GARY FALLON (157), RB, Syracuse ROGER VAN CLEEF (170), T, SW Oklahoma PAT RUSS (185), T, Purdue 13
- 14.
- 15
- 16
- 18
- PAT RUSS (185), 1, PURDUE LARRY GULFORD (198), RB, Pacific JOHN CONTOULIS (213), T, Connecticut RON STALEY (226), WR, Wisconsin JUNIOR HAWTHORNE (241), T, Kentucky TOMMY MINTER (254), RB, Baylor 19
- TERRY CAGAANEN (269), RB, Utah State 20.

1963 (Drafted 3rd)

- JIM DUNAWAY (3), DT, Mississippi State BOBBY BELL (16), LB, Minnesota RAY POAGE (31), WR, Texas
- з.
- PAUL FLATLEY (44), WR, Northwestern GARY KALTENBACH (59), G, Pittsburgh ۵.
- 5 NO CHOICE, traded to Cleveland for T 6.
- Franckhauser, F. Cox, C. Ferguson and E. Linden. NO CHOICE, traded to New York for Jim Leo.
- 8
- JIM O'MAHONEY (100), LB, Miami BOB HOOVER (115), RB, Florida q
- TERRY KOSENS (128), RB, Hofstra 10.
- 11.
- 13.
- 14
- 16
- 17
- 18
- TERRY KOSENS (128), RB, Hofstra JOHN SAMPBEL (H34), LB, Minnesota JOHN SKUDPAN (156), RB, Southerm Miss. DAWE O'BRIEN (170), G, Boston College RALPH FERRISI (184), RB, So. Conn. St. JOHN MURID (199), WR, Wintworth REX MIRLICH (212), T, Arizona, St.-Hagstaff TOM MUNSEY (227), RB, Concordia TOM MINNTSEY (227), RB, Conceptian FRANK HORVATH (255), RB, Voungstown MILION KERT (258), RB, Voungstown 19
- 20 MAILON KENT (268), OB, Auburn

1964 (Drafted 6th)

- 1. CARL ELLER (6), DE, Minnesota
- HAL BEDSOLE (19), TE, USC GEORGE ROSE (34), DB, Auburn 2.
- 3.
- (A) NO CHOICE, traded to Chicago for Bill Brown.
 (B) TOM KEATING (53), T, Michigan, from N.Y.
 Giants as part of Hugh McElhenny trade. 4 4

- 6
- 8
- Idial Sa bar of nogram Centering Youe. JOHN KIRBY (62), LB, Nebraska BOB LACEY (75), WR, North Carolina WES BRYANT (90), T, Arkansas BILL MCWATTERS (103), RB, North Texas St. DARRELL LESTER (118), RB, MCNeese 9.
- NO CHOICE, traded to L.A. Rams for Tom Wilson. H.D. ESTES (146), G. East Central Okla. WALTER SANDS (159), WR, Texas 10
- 11
- 13
- 14
- RUSS VOLLMER (174), DB, Memphis St. TOM MICHEL (187), RB, East Carolina MONTE KIFFIN (202), T, Nebraska 15.
- 16
- CARLTON OATES (215), DE, Florida A&M JERRY McCLURG (230), DE, Colorado CARL ROBINSON (243), DT, Prairie View 18.
- 19 DICK SCHOTT (258), DE, Louisville
- 20. MILT SUNDE (271), G, Minnesota

1965 (Drafted 8th)

- JACK SNOW (8), WR, Notre Dame
- 2.
- (A) ARCHIE SUTTON (15), T, Illinois, from N.Y. Giants as part of the Hugh McElhenny trade. (B) LANCE RENTZEL (23), RB, Oklahoma

3. NO CHOICE, traded to Pittsburgh for Bob Ferguson

9. MIKE DONOHUE (225), TE, San Francisco

HOWE SMALL (308), C., Rhode Island HOWE SMALL (308), C., Rhode Island DICK WHERRY (333), WR, Northern St. DON EVANS (360), T, Arkansas AMGN JIM HAYNIE (387), OB, West Chester St. LARRY KUHARICH (414), DB, Boston Coll.

(B) BILL HULL (445), G, Tennessee Tech, Choice

(A) ED WHITE (39), G, California. Choice from N.Y.

NO CHOICE, traded to Philadelphia for Phil King.

(A) IIM BARNES (106), G. Arkansas, Choice from Atlanta for Ron VanderKelen.

(b) MIKE O'SHEA (112), WR, Utah State. Choice from Pittsburgh for Bobby Walden. (C) CORNY DAVIS (121), RB, Kansas St. MARION BATES (148), DB, Tex. Southern NO CHOICE, tradeed to Washington along with

NO CHOICE, traded to Washington along wi Marilin McKever for Paul Krause. HARRISON WODD (199), WR, Washington TOM FINK (225), G. Minnesota TOM McCAULEY (253), WR, Wisconsin BRIAN DOWLING (277, 08, Yale NGCL JENKE (303), LB, Minnesota JIM MCYLAN (329), DT, Texas Tech TOMMY HEAD (355), C.S. M. Texas St. EUGENE MOSLEY (381), TE, Jackson St. O CHOICE traded to Detroit for 7th choice

NO CHOICE, traded to Detroit for 17th choice in

WENDELL HOUSLEY (433), DB, Texas A&M

JOHN WARD (25), T, Oklahoma State BILL CAPPLEMAN (51), QB, Florida St. CHUCK BURGOON (77), LB, North Park

HAP FARBER (181), LB, Mississippi

GEORGE MORROW (233), DE, Mississippi

STU VOIGT (260), TE, Wisconsin GODFREY ZAUNBRECHER (286), C, LSU

JAMES HOLLAND (311), DB, Jackson St. ROBERT PEARCE (337), DB, S.F. Austin TOM SPINKS (363), WR, Louisiana Tech

BENNIE FRANCIS (388), DE, Chadron

BRUCE CERONE (417), WR, Emporia St. BRIAN HEALY (441), DB, Michigan

LEO HAYDEN (24), RB, Ohio State NO CHOICE, traded to Philadelphia as part of

NO CHOICE, Choice traded to Pittsburgh for Kent

NO CHOICE, traded to Philadelphia for Norm

Snead. GENE MACK (180), LB, Texas-El Paso JOHN FARLEY (208), DE, J.C. Smith

REGGIE HOLMES (310), DB, Stout State BENNY FRY (336), C, Houston

JIFF WRIGHT (388), DB, Minnesota GREG EDMONDS (413), WR, Penn State KEN DUNCAN (439), P, Tulsa

(A) JEFF SIEMON (10), LB, Stanford. Choice from

(B) NO CHOICE, traded to NY Giants as a part of Tarkenton trade.

ED MARINARO (S0), RB, Cornell (A) BART BUETOW (S9), T, Minnesota, Choice from Green Bay for the rights to Z. Bratkowski. (B) NO CHOICE, traded to Philadelphia as part of

NO C HOICE, traded to Denver for Al Denson.

WILLIE MCKELTON (284), DB, Southern BOB BANAUGH (310), DB, Montana St.

NO CHOICE, traded to LA Rams for Ted Provost. AMOS MARTIN (154), LB, Louisville BILL SLATER (181), DE, Western Michigan CALVIN DEMERY (206), WR, Arizona St. CHARLES GOODRUM (232), G, Florida A&M WILLE ALDRIDEC (258), RB, South Carolina St.

TIM SULLIVAN (232), RB, Iowa CHRIS MORRIS (258), G. Indiana

MIKE WALKER (284), LB, Tulane

JIM GALLAGHER (362), LB, Yale

EDDIE HACKETT (76), WR, Alcorn A&M VINCE CLEMENTS (102), RB, Connecticut

MIKE CARROLL (206) G. Missour

NO CHOICE, traded to New Orleans for Kent

GREG JONES (129), RB, UCLA NO CHOICE, traded to Pittsburgh for Tony Jeter.

NO CHOICE, traded to New Orleans for Gary

Giants as a part of Tarkenton trade. (B) VOLLY MURPHY (43), WR, UTEP

MIKE McCAFFREY (95), LB, California

TOM SAKAL (250), DB, Minnesota BILL HAAS (279), WR, Omaha

(A) BOB LEE (441), QB, Pacific

from Detroit

1969 (Drafted 17th)

FU0770

10

11

12

13

14.

15

16

2.

3.

4

5.

5

6

8

q

10

11

12.

13

14

15

16

17

1.

2.

R

4

7

8

10.

11.

13

14

15

16 17

4

5

6

7

8.

q

10

11.

13.

15.

1.

З.

3.

5

6.

8

9. 10

11

1972 (Drafted 24th)

the Norm Snead trade

Nix

1971 (Drafted 24th)

Norm Snead trade.

1970 (Drafted 25th)

Kramer

- (A) JIM WHALEN (51), WR, Boston Coll.
- (B) JIM HARRIS (55), DT, Utah State, from Cleveland for Mike Bundra. 4.
- NO CHOICE, traded to Detroit for Tom Hall and
- Bruce Zellmer. JIM GRISHAM (79), RB, Oklahoma 6
- NO CHOICE, traded to Detroit for Mike Bundra
- (A) JOHN HANKINSON (100), QB, Minnesota, from San Francisco for Roy Williams. 8
- 8 q
- (ii) [EFF JORDAN (107), DB, Tulsa FRANK McCLENDON (120), DB, Tulsa JERRY SCHWEIGER (135), T, Superior St. JOHN THOMAS (148), WR, USC MIKE TILLEMAN (153), DT, Montana
- 10
- 11
- 12. 13.
- 14
- 15.
- 16

1966 (Drafted 7th)

Palmer Pyle

Larry Kramer.

2.

3.

4.

5.

6

6

8.

q

10

11

13.

14

15

16.

17

18

19.

2.

3.

4.

7.

8

8.

q

10.

11

12. 13.

14.

15 16.

17

1.

2.

3

7.

8

1968 (Drafted 6th)

LIU0770

Breitenstein

Barnes.

N V Giants

- 18
- MIKE IILLEMAN (163), UJ, Montana DAVE OSBORY (175), RB, North Dakota MAX LEETZOW (191), DE, Idaho PHIL MORGAN (204), RB, East Tenn. PAUL LABINSKI (219), DT, St, John's VERAN SMITH (232), LB, Utah State RICHARD KOTITE (247), WB, Wagner ELLIS (JOHNSON (260), RB, SE Louisiana COSMO IACAVAZZI (275), RB, Princeton 19
- 20. JERRY SHAY (7), DT, Purdue JIM LINDSEY (27), RB, Arkansas

DON HANSEN (42), LB, Illinois

N.Y. Giants for Bill Swain.

RON ACKS (57), DB, Illinois (A) DOUG DAVIS (72), T. Kentucky

(B) BOB HALL (76), DB, Brown, from Chicago for

(A) WIBER AYLOR (83), T, S.W. Texas St., from

(B) NO CHOICE traded to Detroit for Mike Bundra

NO CHOICE, traded to Baltimore for the rights to

RON GREEN (134), WR, North Dakota NO CHOICE, traded to Detroit for Gary Lowe.

STAN QUINTANA (162), DB, New Mexico

BOB PETRELLA (181), DB, Tennessee LARRY MARTIN (195), T. San Diego St.

HOWARD TWILLEY (209), WR, Tulsa

1967 (Drafted Alternately 8th and 7th)

NO CHOICE, traded to LA Rams

EARL DENNY (61), RB, Missouri ALVIN COLEMAN (87), DB, Tenn, A&I

HUGH WRIGHT (223), RB, Adams State JIM WILLIAMS (237), DB, Arkansas

MONROE BEARD (256), WR, Virginia Union DALE GRECO (270), T, Illinois JESSE STOKES (284), DB, Corpus Christi

NO CHOICE, traded to Philadelphia for Billy Ray

1. (A) CLINTON JONES (2), RB, Michigan State, from

NY Giants as part of the Tarkenton trade. (B) GENE WASHINGTON (8), WR, Michigan State

(c) ALAN PAGE (15), DT, Notre Dame Choice from L.A. Rams for Hal Bedsole, Tommy Mason and 2nd round draft choice in 1967.

BOB GRIM (28), WR, Oregon State. Choice from

KEN LAST (115), WR, Minnesota NO CHOICE, traded to Pittsburgh for Phil King. BOBBY BRYANT (167), DB, South Carolina

NO CHOICE, traded to Pittsburgh for Dave Tobey.

JOHN BEASLEY (197), TE, California, Choice from

Washington BILL MORRIS (219), G, Holy Cross PETE TATMAN (244), R8, Nebraska BOB TRYGSTAD (274), DT, Washington St. FRED CREMER (296), DT, St. John's CHARLES HARDT (234), DB, Tulsa

JIM HARGROVE (348), LB, Howard Payne JAMES SHEA (375), DB, E. New Mexico GENE BEARD (400), DB, Virginia Union

DICK WAGONER (427), DB, Bowling Green

(A) RON YARY (1), T, USC, Choice from N.Y. Giants as part of Tarkenton trade.

CHARLIE WEST (33), DB, Texas-El Paso

from Dallas for Lance Rentzel. MIKE FREEMAN (89), DB, Fresno State

BOB GOODRIDGE (144), WR, Vanderbilt

(B) LENNY SNOW (171), RB, Georgia Tech HANK URBANOWICZ (198), DT, Miami

NO CHOICE, traded to Washington for Bob

(A) OSCAR REED (167), RB, Colorado State, Choice from Atlanta for Ron VanderKelen.

VIKINGS TEAM GUIDE | 258

(B) NO CHOICE, traded to New Orleans for Gary

(A) NO CHOICE, traded to Pittsburgh for Brady

(B) MIKE McGILL (76), LB, Notre Dame. Choice

and Larry Vargo. BOB MEERS (106), WR, Massachusetts

- FRANKLIN ROBERTS (336), RB, Alcorn A&M MARV OWENS (361), RB, San Diego St. 13.
- MIARY OWENS (56), RB, Sall Diego St. MIKE SIVERT (388), G, East Tennessee St. NEIL GRAFF (414), QB, Wisconsin DICK SCHMALZ (440), WR, Auburn 15.
- 16
- 17

1973 (Drafted Alternately 12th, 13th, 14th)

- 1
- CHUCK FOREMAN (12), RB, Miami (A) JACKIE WALLACE (34), DB, Arizona, Choice 2. from St. Louis in John Gilliam for Gary Cuozzo trade
- (B) NO CHOICE. Traded to NY Giants as a part of Tarkenton trade
- IIM LASH (65), WR, Northwestern
- (A) MIKE WELLS (80), QB, Illinois, Choice from ۵.
- Philadelphia in Bill Cappleman trade. (B) NO CHOICE, traded to Kansas City for Mike 4. Eischeid
- BRENT McCLANAHAN (118), RB, Arizona St. (A) DOUG KINGSRITER (139), TE, Minnesota 5. 6.
- Choice from New Orleans along with 1974 4th choice for Bob Brown.
- (B) FRED ABBOTT (143), LB, Florida JOSH BROWN (168), RB, S.W. Texas St. CRAIG DARLING (196), T, Iowa LARRY DIBBLES (221), DE, New Mexico 7
- 8
- ģ
- (A) RANDY LEE (236), P, Tulane, Choice from Philadelphia for Bill Cody. 10
- 10.
- 11
- 12.
- 13
- 14. 15.
- Philadelphia for Bill Cody. (6) DAVE MASON (745), DB, Nebraska GEARY MURDOCK (274), T, Iowa State ALAM SPENCER (299), WR, Pittburg St. RON JUST (324), G, Minot State EDDIE BISHOP (32), DB, Southern TONY CHANDLER (377), RB, Missouri Valley LARRY SMILEY (402), DE, Feas Southern DAVE WINFIELD (429), TE, Minnesota 1F

1974 (Drafted 25th)

- (A) FRED McNEILL (17), LB, UCLA, Choice from Atlanta along with Bob Berry for Bob Lee and Lonnie Warwick
- (B) STEVE RILEY (25), T, USC
- (A) JOHN HOLLAND (29), WR, Tennessee State. Choice from San Diego along with 3rd choice for 2. C. Jones and C. Gersbach. (B) MATT BLAIR (51), LB. Iowa State
- (A) STEVE CRAIG (64), TE, Northwestern. Choice з. from San Diego (B) SCOTT ANDERSON (77), C, Missouri
- 4 (A) MIKE TOWNSEND (86), DB, Notre Dame, Choice from New Orleans as part of Bob Brown trade
- (B) NO CHOICE, traded to Cincinnati for Steve 4. Lawson.
- (A) JAMES FERGUSON (120), DB, Stanford, Choice 5. from Denver along with Rod Sherman for Gene Washington
- (B) NO CHOICE. Choice from Los Angeles for 5. Charles Stukes. Choice traded to Philadelphia for Ron Porter.
- 5 (C) Choice traded to Baltimore for Charles Stukes in 1973
- MARK KELLAR (155), RB, No. Illinois 6.
- 7
- 8.
- FRED TABRON (181), RB, S.W. Missouri BERL SIMMONS (207), K, TCU SAM McCULLUM (232), WR, Montana St. 9.
- BARRY REED (259), RB, Peru State DAVID BOONE (285), DE, E. Michigan RANDY POLTL (311), DB, Stanford 10. 11.
- 12.
- 13.
- GARY KELLER (337), DT, Utah ALAN DIXON (363), RB, Harding 14.
- 15. KURT WACHTLER (389), DT, St. John's
- 16
- JOHN GOEBEL (415), RB, St. Thomas EARL GARRETT (441), DB, Boston State 17.

1975 (Drafted 25th)

- 1. MARK MULLANEY (25), DE, Colorado St. 2. ART RILEY (52), DT, USC
- NO CHOICE, traded to New Orleans for Andy З.
- Maurer (A) HAROLD HENSON (89), RB. Ohio St. Choice 4 (A) HAROLD HENSON (89), RB, Ohio St. from Detroit for Charlie West. (B) BRUCE ADAMS (103), WR, Kansas ROBERT MILLER (129), RB, Kansas BUBBA BROUSSARD (155), LB, Houston HENRY (GREENE (131), RB, Southern JOE HOLLIMON (207), DB, Arkansas St. JOHN PASSANAMTI (233), G. W, Illinois NEIL CLABO (258), P Tennessee WE SCENEED (2081), DB, Heih.
- 4
- 5.
- 6.
- 8.
- ą
- 10.
- 11 IKE SPENCER (285), RB, Utah
- AUTRY BEAMON (311), DB, East Texas St. MIKE HURD (336), WR, Michigan State 12
- 13.
- MIKE STRICKLAND (363), RB, E. Michigan 14 15
- OLLIE BAKKEN (388), LB, Minnesota TOM GOEDJEN (414), K, Iowa State
- 16. 17 ADOLPH BÉLLIZEARE (441), RB, Penn St.

1976 (Drafted Alternately 25th and 26th)

- JAMES WHITE (25), DT, Oklahoma State
 SAMMY WHITE (54), WR, Grambling
 WES HAMILTON (85), G, Tulsa
 LEONARD WILLIS (118), WR, Ohio State

- (A) STEVE WAGNER (133), DB, Wisconsin. Choice

- from Atlanta for Oscar Reed
- (B) KEITH BARNETTE (150), RB, Boston Coll. TERRY EGERDAHL (180), WR/DB, Minnesota-6

England for Chuck Foreman.

JOHN SWAIN (101), DB, Miami (Fla.)

WENDELL RAY (123), DE, Missouri. Choice from

NO CHOICE, traded to New Orleans in Steve Riley

NO CHOICE, traded to Miami for Jim Langer.

JAMES MURPHY (266), WR, Utah State

WILLIAM STEPHANOS (293), T, Boston Coll. BRIAN WILLIAMS (320), TE, Southern

1982 (Drafted Alternately 7th, 11th, 10th, 9th, 8th, 7th)
1. DARRIN NELSON (7), RB, Stanford
2. TERRY TAUSCH (39), T, Texas

NO CHOICE, traded to New Orleans for Tony

IIM FAHNHORST (92), LB, Minnesota

NO CHOICE, traded to Miami for Langer. GREG STORR (147), LB, Boston College

GREC STORR (147), LB, Boston College STEVE JORDAN (179), TE, Brown KIRK HARMON (206), LB, Pacific BRYAN HOWARD (233), S, Tennesse St, GERALD LUCEAR (260), WR, Temple CURTIS ROUSE (286), G, Chattanooga HOBSON MILNER (318), RB, Cincinnati

1983 (Drafted Alternately 19th, 18th, 17th, 16th, 15th)

NO CHOICE traded to Philadelphia for Charlie

WALKER LEE ASHLEY (73), LB, Penn St.

MARK RUSH (100), RB, Miami (Fla.) MARK STEWART (127), LB, Washington MIKE JONES (159), WR, Tennessee St. CARL LEE (186), DB, Marshall

NORRIS BROWN (213), TE, Georgia ROD ACHTER (239), WR, Toledo (A) MELVIN BROWN (255), DB, Mississippi,

Choice from L.A. Rams for Ron Yary.

MAURICE TURNER (325), RB, Utah St.

1. KEITH MILLARD (13), DE, Washington St

ALFRED ANDERSON (67), RB, Baylor

and 11th choices in 1984

NO CHOICE, traded to Houston for Archie

(B) WALTER TATE (266), C, Tennessee St. BRIAN BUTCHER (298), G, Clemson

1984 (Drafted Alternately 13th, 12th, 11th, 15th, 14th)

NO CHOICE, traded to Houston for Dave Casper. NO CHOICE, traded to LA Raiders for 5th. 7th.

ALLEN RICE (140), RB, Baylor, Choice from L.A.

(A) JOHN HAINES (154), WR, Pittsburgh (A) JOHN HAINES (180), DT, Texas (B) LOYD LEWIS (196), G, Texas A & I, Choice from

PAUL SVERCHECK (208), DT, Cal Poly-SLO KEITH KIDD (235), WR, Arkansas JAMES SPENCER (268), LB, Oklahoma St.

(B) LAWRENCE THOMPSON (308), WR, Miami

(A) NO CHOICE, traded to Atlanta for 1st and 3rd

(B) CHRIS DOLEMAN (4), LB, Pittsburgh. Choice

(B) TIM MEAMBER (60), LB, Washington. Choice

(B) KYLE MORRELL (106), S, BYU, Choice from LA

(A) STEVE BONO (142), QB, UCLA (B) TIM NEWTON (164), NT, Florida. Choice from

NO CHOICE, traded to Green Bay for Jan Stenerud.

TIM WILLIAMS (283), DB, North Carolina A&T BYRON JONES (310), DT, Tulsa

(A) GERALD ROBINSON (14), DE, Auburn. Choice

1986 (Drafted Alternately 9th, 8th, 7th, 11th, 10th)

from San Diego. (B) NO CHOICE, traded to San Diego for San

Diego's 1st and 3rd choice in 1986. 2. (A) NO CHOICE, traded to N.Y. Giants for Gary

(A) EDGAR PICKETT (295) LB Clemson

(Fla.), Choice from LA Raiders. 12. MIKE A. IONES (321), RB. No. Carolina A&T

1985 (Drafted Alternately 2nd, 3rd)

ISSIAC HOLT (30), CB, Alcorn St.

(A) KIRK LOWDERMILK (59), C. Ohio St.

(C) TIM LONG (66), T, Memphis State, Choice from San Diego for John Turner. (A) GEORGE "Buster" RHYMES (85), WR,

Rams for Steve Dils. MARK MacDONALD (115), G, Boston Coll.

NIKITA BLAIR (198), LB, Texas El Paso IAIME COVINGTON (227), RB, Svracuse

JUAN JOHNSON (254), WR, Langston

L.A. Raiders for Brad Van Pelt.

JOEY BROWNER (19), DB, USC

NO CHOICE, traded to Main for Jun 2 angel: DON SHAVER (184), RB, Kutztown St. WADE WILSON (210), QB/P, East Texas St. NO CHOICE, traded to Seattle for Nick Bebout.

KICKOFF

EXECUTIVES

COACHES

STAFF

PLAYERS

ROOKIES

SEASON

2014

RECORDS

PLAYOFF RECORDS

HISTORY

EXTRA POINTS

4.

5.

6.

8.

10

11.

12

4

6

7.

8

9.

10.

11.

12

1.

2

3.

4

5.

6.

7.

q 10.

10

11.

12.

2

4

5.

7.

8

9

10.

11.

3.

3.

3.

4.

5.

6.

6

8

q

10.

11

12.

1.

Zimmerman.

Manning

Rams

A. Raiders

choice in 1985

from Atlanta

from Atlanta.

Oklahoma

Baltimore

Galbreath.

trade

- Duluth 7.
- LARRY BRUNE (206), DB, Rice 8
- NO CHOICE, traded to New England along with 6th choice in 1977 for Doug Dumler.
- ISAAC HAGINS (262), WR/RS, Southern BILL SALMON (289), OB, Northern Iowa STEVE KRACHER (318), RB, Montana St. ۵ 10
- 11
- ROBERT SPARKS (345), DB, San Francisco St. GARY PAULSON (372), DE, Colorado St. JEFF STAPLETON (401), T, Purdue 17
- 13
- 14
- 15.
- RON GROCE (428), RB, Macalester RANDY HICKEL (457), DB, Montana St. DICK LUKOWSKI (484), DT, West Virginia 16

1977 (Drafted 27th)

- 1.
- 2.
- TOMMY KRAMER (27), QB, Rice DENNIS SWILLEY (55), G, Texas A&M TOM HANNON (83), S, Michigan State З. 4 NO CHOICE, traded to Seattle along with Bob
- Lurtsema for Ahmad Rashad. c KEN MOORE (138), TE, Northern Illinois
- NO CHOICE, traded to New England for Doug
- Dumle 7 NO CHOICE, traded to Cincinnati for Orlando Nelson.
- 8 CLINT STROZIER (222), S, USC
- SCOTT STUDWELL (250), LB, Illinois 9.
- 10. DAN BEAVER (278), K, Illinois
- KEITH HERTWIG (306), 11 WR, Arizona
- 12. JIM KELLEHER (335), RB, Colorado

1978 (Drafted Alternately 21st, 20th, 24th, 23rd,

NO CHOICE traded to San Francisco for Nate

MIKE WOOD (204), K, S.E. Missouri. Choice from

Seattle for Amos Martin and Autry Beamon

NO CHOICE, traded to NY Jets for Phil Wise in

MIKE DEUTSCH (240), P, Colorado St. HUGHIE SHAW (272), RB, Texas A&I RON HARRIS (299), RB, Colorado St.

TED BROWN (16), RB, North Carolina St.

JERRY METER (129), LB, Michigan JOE SENSER (152), TE, West Chester St. BOB WINKEL (181), DT, Kentucky NO CHOICE, trade to Baltimore for Frank Myers. BILLY DIGGS (236), WR, Winston-Salem

NO CHOICE, traded to NY Jets for Phil Wise. BRIAN NELSON (291). WR. Texas Tech

DOUG MARTIN (9), DT, Washington
 (A) WILLIE TEAL (30), CB, LSU, Choice from San

(B) NO CHOICE, traded to San Francisco for 2nd

(A) NO CHOICE, traded to San Francisco for 2nd

(B) BRENT BOYD (68), G/C, UCLA, Choice from

RAY YAKAVONIS (149), DE, East Stroudsburg St. HENRY JOHNSON (174), LB, Georgia Tech NO CHOICE, traded along with Carl Eller to

NO CHOICE, traded to Baltimore for two 2nd and

(b) ROBIN SENDLEIN (45), LB, Texas
 (c) JARVIS REDWINE (52), RB, Nebraska. Choice

NO CHOICE, to New Orleans in Steve Riley trade,

3. TIM IRWIN (74), T, Tennessee, Choice from New

VIKINGS TEAM GUIDE | 259

(A) MARDYE McDOLE (39), WR, Mississippi

Seattle for Steve Niehaus. DENNIS MOSLEY (232), RB/WR, Iowa KEN BROWN (258), WR/RS, Nebraska

SAM HARRELL (288), RB, East Carolina THOMAS LANE (315), S, Florida A&M

1981 (Drafted Alternately 18th, 17th, 16th)

a 5th round choice in 1981.

from Baltimore

Francisco for 2nd and 3rd choice in 1980

DAVID STEPHENS (317), LB, Kentucky

1980 (Drafted Alternately 9th, 10th, 11th)

rounder in 1980.

rounder in 1980.

DAVE HUFFMAN (43), C, Notre Dame

12. JEFF MORROW (326), T. Minnesota

1979 (Drafted Alternately 16th and 17th)

STEVE DILS (97), OB, Stanford

NO CHOICE, traded to Philadelphia for Bill

- 22nd)
- RANDY HOLLOWAY (21), DE, Pittsburgh JOHN TURNER (48), CB, Miami WHIP WALTON (75), LB, San Diego St. JIM HOUGH (100), C, Utah State NO CHOICE, traded to the NY Giants for Bob 2.

4.

6

7

8

q

10.

11

2.

4

5

6.

8

10

17

2.

3.

7.

8.

q

10.

11.

12.

2.

Tucker

Aller

1977

Forfeited

Bradley

2. (B) NO CHOICE, traded to Miami for Anthony

trade to NV Giants for Gary Zimmerman

JOE PHILLIPS (93), DT, SMU HASSAN JONES (120), WR, Florida St. THOMAS ROOKS (147), RB, Illinois

MIKE SLATON (232), DB, South Dakota

JESSE SOLOMON (318), LB, Florida St.

Miami for 1st and 5th choices in 1987.

(B) NO CHOICE, traded to Miami. RAY BERRY (44), LB, Baylor HENRY THOMAS (72), NT, LSU REGGIE RUTLAND (100), S, Georgia Tech

GREG RICHARDSON (156), WR/KR, Alabama NO CHOICE, traded to Seattle for John Harris.

1988 (Drafted Alternately 19th, 15th, 16th, 17th, 18th)

(B) BRAD EDWARDS (54), S, South Carolina,

(A) NO CHOICE, to New England along with 11th

(B) TODD KALIS (108), G, Arizona State. Choice

(A) NO CHOICE, traded to Miami for Greg Koch.

(B) DERRICK WHITE (164), CB, Oklahoma. Choice

BRIAN HABIB (264), DT, Washington NORMAN FLOYD (296), S, South Carolina. Choice from New England for 9th rounder in 1989.

DARRELL FULLINGTON (124), S. Miami

BRAD BECKMAN (183), TE, Neb.-Omaha

JOE CAIN (210), LB, Oregon Tech PAUL McGOWAN (237), LB, Florida State

NO CHOICE, traded to New England in

NO CHOICE, traded to Pittsburgh for Mike

DAVID BRAXTON (52), LB, Wake Forest

Exercised in 1988 Supplemental Draft for Ryan

BENJI ROLAND (191), NT, Auburn ALEX STEWART (219), DE, Cal. State-Fullerton

NO CHOICE, traded to New England for 11th

choice in 1988. NO CHOICE, traded to Miami for Greg Koch. BRAD BAXTER (303), RB, Alabama State

JOHN HUNTER (80), T, BYU DARRYL INGRAM (108), TE, California

Bethea, WR, South Carolina. JEFF MICKEL (163), T, E. Washington

(A) NO CHOICE, to Denver for Denver's 2nd, 4th,

RICK FENNEY (211), RB, Washington

LEONARD JONES (239), S, Texas Tech ROBERT RILEY (267), T Indiana BRENT PEASE (295), QB, Montana

1. RANDALL McDANIEL (19), G, Arizona St.

12. KEITH WILLIAMS (323), DT, Florida

and 6th choices in 1988

Choice from Denver. AL NOGA (71), DT, Hawaii

from Denver

from Denver

Rich Gannon trade.

1989 (Drafted 24th)

Merriweather

12. NO CHOICE, traded to NY Giants.

choice in Rich Gannon trade

NO CHOICE, traded to Miami.

JOE CORMIER (259), TE/WR, USC JOHN ARMSTRONG (286), WR, Richmond

NO CHOICE, traded to San Diego.

CARL HILTON (179), TE, Houston

(C) Choice from L.A. Raiders for Brad Van Pelt

GARY SCHIPPANG (206), T, West Chester St.

(A) D.J. DOZIER (14), RB, Penn State. Choice from

Carter

2.

4.

5.

6

8

q

10.

12.

1.

2.

3.

4.

5

6

8.

q

10

11

2

З.

4.

4.

5.

6

8

q.

11.

11.

1.

3 4.

5

6.

7

8.

9.

10

11

1987 (Drafted 16th)

- EXECUTIVES

- IAVERS

- **HISTORY** EXTRA POINTS

- (A) SHAWN WOODSON (331), LB, James Madison (B) EVERETT ROSS (335), WR/KR, Ohio State, Choice from LA Raiders for 11th choice in 1990. 1990 (Drafted Alternately 23rd, 22nd, 21st)
 - NO CHOICE, traded to Dallas in Herschel Walker 1. trade 2. NO CHOICE, traded to Dallas in Herschel Walker
 - trade (A) MIKE JONES (54), TE, Texas A&M, Choice
 - from Dallas in Herschel Walker trade
 - (B) MARION HOBBY (74), DE, Tennessee 3
 - ALONZO HAMPTON (104), CB, Pittsburgh (A) REGGIE THORNTON (116), WR, Bowling Green. 4. 5 Choice from San Diego through Dallas in Herschel Walker trade
 - (B) CEDRIC SMITH (131), RB Florida **5.** 6.
 - NO CHOICE, traded to Dallas in Herschel Walker trade

 - 9.
 - trade. JOHN LEVELIS (188), LB, C.W. Post CRAIG SCHLICHTING (214), DE, Wyoming TERRY ALLEN (241), RB, Clemson (A) PAT NEWMAN (249), WR, Utah St., Choice 10. from Dallas in Herschel Walker trade.
 - 10 (B) DONALD SMITH (271), CB, Liberty NO CHOICE, traded to LA Raiders for 12th choice 11. in 1000
 - 12 RON GOETZ (324) LB Minnesota

1991 (Drafted Alternately 12th, 11th, 10th, 9th, 8th, 7th)

1. NO CHOICE, traded to Dallas in Herschel Walker

- trade
- NO CHOICE, traded to Dallas in Herschel Walker 2. trada
- (A) CARLOS JENKINS (65), LB, Michigan St. (B) JAKE REED (68), WR, Grambling, Choice from 3.
- Dallas in Herschel Walker trade RANDY BALDWIN (92), RB, Mississippi
- 5
- CHRIS THOME (119), C/G, Minnesota NO CHOICE, traded to L.A. Raiders.
- 6. TODD SCOTT (163), S, SW Louisiana, Choice from
- (A) SCOTT REAGAN (179), DT, Humboldt (B) TRIPP WELBORNE (180), S, Michigan. Choice 7.
- from LA Raiders. REGGIE JOHNSON (206), DE, Arizona 8
- 10
- GERALD HUDSON (220), DE, Alizona GERALD HUDSON (232), RB, Oklahoma St BRADY PIERCE (259), T, Wisconsin IVAN CAESAR (286), LB, Boston College 11.
- DARREN HUGHES (313), WR. Carson-Newman

1992 (Drafted Alternately 13th, 12th, 15th, 14th)

- NO CHOICE, to Dallas in Herschel Walker trade. 2. ROBERT HARRIS (39), DE, Southern. Choice from
 - Seattle in Keith Millard trade. NO CHOICE to Dallas in Herschel Walker trade
- NO CHOICE, to Dallas in Herschel Walker trade.
- 4.
- 5.
- ROY BARKER (98), DT, North Carolina ED McDANIEL (125), LB, Clemson MIKE GADDIS (152), RB, Oklahoma 6
- DAVID WILSON (183), S, California
- LUKE FISHER (210), TE, East Carolina 8.
- CADE BATER (201), FE, East Catomia (A) BRAD (DINSON (227), OB, Florida St., Choice from Tampa Bay in Jimmy Williams trade. (B) RONNIE WEST (237), WR, Pittsburg St BRAD CULPEPPER (264), DT, Florida CHARLES EVANS (295), RB, Clark 9.
- 10 11.
- JOE RANDOLPH (322), WR, Elon

1993 (Drafted Alternately 21st, 24th, 23rd, 22nd, 21st, 20th)

- ROBERT SMITH (21), RB, Ohio St. QADRY ISMAIL (52), WR, Syracuse 1.
- (A) JOHN GERAK (57), G, Penn St., Choice from Seattle in Keith Millard trade. (B) GILBERT BROWN (79), DT, Kansas
- 4.
- ASHLEY SHEPPARD (106), LB, Clemson EVERETT LINDSAY (133), T, Mississippi 5.
- NO CHOICE, traded to Washington for George 6. Hinkle and loe Johnson
- 7. GINO TORRETTA (192), QB, Miami
- 8. NO CHOICE, traded to San Francisco for Keith Henderson.
- 1994 (Drafted Alternately 19th, 18th, 17th, 16th, 20th)
- (A) DEWAYNE WASHINGTON (18), CB, North arolina St. Choice from Denver in Gary Zimmerman trade.
- (B) TODD STEUSSIE (19), T, California (A) DAVID PALMER (40), WR/RB, Alabama. Choice from Atlanta in Chris Doleman trade. 2.
- (B) NO CHOICE. Compensation choice to Atlanta
- in Chris Doleman trade. (C) NO CHOICE. To LA Raiders for 2nd and 4th
- choices in 1994 (D) FERNANDO SMITH (55), DE, Jackson St. 2. Choice from L.A. Raiders in exchange of draft
- nicks NO CHOICE. To Pittsburgh in Adrian Cooper trade. (A) NO CHOICE. To Houston in Warren Moon 4
- trade Δ
- (B) MIKE WELLS (125), DT, Iowa. Choice from LA Raiders in exchange of draft picks.
- (A) SHELLY HAMMONDS (134), CB, Penn State. Choice from Washington in Rich Gannon trade. 5. (B) NO CHOICE. To Kansas City in Barry Word
- trade. 6.
- (A) ANDREW JORDAN (179), TE, Western Carolina. Choice from Denver in Gary Zimmerman trade. (B) NO CHOICE. To Pittsburgh in Adrian Cooper 6
- trade
- 7. PETE BERCICH (211), LB, Notre Dame

1995 (Drafted Alternately 24th, 23rd, 25th)

- (A) DERRICK ALEXANDER (11), DE, Florida State. Choice from Denver through Atlanta in Chris Doleman trade
- (B) KOREY STRINGER (24), T, Ohio State (A) ORLANDO THOMAS (42), S, SW Louisiana. 2.
- Choice from Denver in Gary Zimmerman trade. (B) COREY FULLER (55), CB, Florida State
- NO CHOICE. To Houston in Warren Moon trade. (A) CHAD MAY (121), QB, Kansas St. Choice from 4.
- Denver for 4th and 6th choices in 1995. 4
- (B) NO CHOICE, traded to Denver. JAMES STEWART (157), RB, Miami 5.
- (A) NO CHOICE, traded to Denver.
- (B) IOHN SOLOMON (196), LB, Sam Houston 6 State. Choice from NY Giants in Vencie Glenn trade

VIKINGS TEAM GUIDE | 260

(A) JOSE WHITE (232), DT, Howard (B) JASON FISK (243), DT, Stanford. 7.

Compensatory Selection.

1996 (Drafted Alternately 16th, 15th, 14th, 17th)

- DUANE CLEMONS (16), LB, California JAMES MANLEY (45), DT, Vanderbilt MOE WILLIAMS (75), RB, Kentucky 1 2.
- 4.
- (A) HUNTER GOODWIN (97), TE, Texas A&M. Choice from Arizona in exchange of draft picks.

from NY Giants in Vencie Glenn trade

7. JON MERRILL (223), OL, Duke.

Compensatory Selection

RANDY MOSS (21), WR, Marsha

KAILEE WONG (51), LB, Stanford

KERRY COOKS (144), SS, Iowa MATT BIRK (173), OT, Harvard

Compensatory Selection.

1999 (Drafted 29th)

of draft picks

Hitchcock in 1998

5

4.

5.

6.

7.

1.

2.

З.

4.

5.

6.

7.

2.

4

5

5

6.

2.

з.

4

5

5.

6

7.

З.

3.

4

4.

5

6.

Lindsay.

2000 (Drafted 26th)

l indsav

Lindsay

election

2001 (Drafted 27th)

Compensatory Selection

Compensatory Selection.

exchange of draft picks.

Johnson trade

draft picks.

trade.

(B) NO CHOICE. Traded to Arizona in exchange of 4 draft picks. (A) SEAN BOYD (137), S, North Carolina. Choice 5

(B) NO CHOICE. Traded to Arizona in exchange of

6. NO CHOICE. Traded to NY Giants in Vencie Glenn

1997 (Drafted Alternately 20th, 19th, 18th, 17th, 21st) DWAYNE RUDD (20), LB, Alabama
 TORRIAN GRAY (49), S, Virginia Tech

STALIN COLINET (78), DE, Boston College ANTONIO BANKS (113), CB, Virginia Tech TONY WILLIAMS (151), DT, Memphis

ROBERT TATE (183), WR, Cincinnati (A) ARTIE ULMER (220), LB, Valdosta St.

(B) MATTHEW HATCHETTE (235), WR, Langston.

1998 (Drafted Alternately 21st, 20th, 19th, 18th, 21st)

RAMOS McDONALD (80), DB, New Mexico KIVUUSAMA MAYS (110), LB, North Carolina

(A) CHESTER BURNETT (208), LB, Arizona

1. (A) DAUNTE CULPEPPER (11), QB, Central Florida.

(A) JIM KLEINSASSER (44), TE, North Dakota.

Choice from Washington in Brad Johnson trade. (B) DIMITRIUS UNDERWOOD (29), DE, Michigan St.

Choice from Pittsburgh in exchange of draft picks. (B) NO CHOICE. Traded to Pittsburgh in exchange

of draft picks. (A) NO CHOICE. Traded to Pittsburgh in exchange

(B) NO CHOICE. Traded to New England for Jimmy

(A) KENNY WRIGHT (120), DB, Northwestern St.

Compensatory Selection. (A) TALANCE SAWYER (185), DL, UNLV, Choice

from Tampa Bay through Baltimore for Everett

CHRIS HOVAN (26), DT, Boston College (A) FRED ROBBINS (55), DT, Wake Forest. Choice from Washington in Brad Johnson trade.

(B) MICHAEL BOIREAU (56), DE, Miami (Fla.) DOUG CHAPMAN (88), RB, Marshall

(A) ANTONIO WILSON (106), LB, Texas A&M-

Commerce. Choice from Baltimore for Everett

(A) NO CHOICE. Traded to Washington in Brad

(B) TYRONE CARTER (118), DB, Minnesota

(B) TROY WALTERS (165), WR, Stanford

NO CHOICE. Traded to Baltimore for Everett

Colinet for Jerry Ball in 1999. Compensatory

(B) MIKE MALANO (240), C, San Diego St.

1. MICHAEL BENNETT (27), RB, Wisconsin

WILLIE HOWARD (57), DT, Stanford

(A) NO CHOICE. Traded to Cleveland with Stalin

Compensatory Selection. (C) GILES COLE (244), TE, Texas A&M-Kingsville.

(D) LEWIS KELLY (248), OL, South Carolina St.

(A) ERIC KELLY (69), CB, Kentucky. Choice from

New England in exchange of draft picks. (B) NO CHOICE. Traded to New England in

exchange of draft picks. (A) NO CHOICE. Traded to New England in

(B) SHAWN WORTHEN (130), DT, TCU. (C) CEDRIC JAMES (131), WR, TCU.

PATRICK CHUKWURAH (157), LB, Wyoming CAREY SCOTT (189), CB, Kentucky State

BRIAN CRAWFORD (225), T, Western Oregon

(B) ANTICO DALTON (199), LB, Hampton

NOEL SCARLETT (236), DL, Langston

Choice from Miami for Hunter Goodwin. (B) JAY HUMPHREY (125), T, Texas

(A) NO CHOICE. Traded to Pittsburgh. (B) CHRIS IONES (169), LB. Clemson.

(B) TONY DARDEN (225), CB. Texas Tech.

2002 (Drafted 7th)

- 1
- 2.
- RYANT McKINNIE (7), T, Miami (Fla.) RAONALL SMITH (38), LB, Washington St. WILLIE OFFORD (70), DB, South Carolina 3. 4.
- (A) BRIAN WILLIAMS (105), DB, North Carolina State
- (B) ED TA'AMU (132), G, Utah 4
- NO CHOICE. Traded to Cleveland for Travis
- Prentice and Spergon Wynn. NICK ROGERS (177), LB, Georgia Tech 6.
- CHAD BEASLEY (218), DT, Virginia Tech

2003 (Drafted 7th)

- KEVIN WILLIAMS (9), DT, Oklahoma State
- 2. E.J. HENDERSON (40), LB, Maryland NATE BURLESON (71), WR, Nevada-Reno
- Ξ.
- ONTERRIO SMITH (105), RB, Oregon NO CHOICE. Traded to Cleveland for Everett 4.
- Lindsay and Stalin Colinet.
- (A) EDDIE JOHNSON (180), P. Idaho State (B) MICHAEL NATTIEL (190), LB, Florida. Choice from New Orleans for Todd Bouman. 6.
- 7. KEENAN HOWRY (221), WR, Oregon

2004 (Drafted 19th)

- (A) NO CHOICE. Traded to Miami in exchange of draft picks
- (B) KENECH UDEZE (20), DE, USC. Choice from Miami in exchange of draft picks. (A) DONTARRIOUS THOMAS (48), LB, Auburn. 1.
- 2.
- Choice from New Orleans. (B) NO CHOICE. Traded to New Orleans for 2a (A) NO CHOICE. To Baltimore for 2a.
- 2
- DARRION SCOTT (88), DE, Ohio State, Choice 3.
- obtained from Baltimore. (A) NAT DORSEY(115). T. Georgia Tech
- 4 (B) MEWELDE MOORE (119), RB, Tulane. Choice obtained from Miami in exchange of draft picks.
- ROD DAVIS (155), LB, Southern Mississippi. Choice obtained from Baltimore. 5
- DEANDRE' EILAND (184), DB, South Carolina
 JEFF DUGAN (220), TE, Maryland

2005 (Drafted 18th)

- 1. (A) TROY WILLIAMSON (7), WR, South Carolina. Choice from Oakland in Randy Moss trade (B) ERASMUS JAMES (18), DE, Wisconsin

- (A) ERABIOS JANES (18), DE, WISCONSIT MARCUS JOHNSON (49), G, Mississippi DUSTIN FOX (80), S, Ohio State (A) CIATRICK FASON (112), RB, Florida. Choice 4. from Washingon in exchange of picks. (B) NO CHOICE. To Washington for 4a.
- 4
- NO CHOICE. Traded to Washington in exchange 5. of draft picks. **C.J. MOSLEY** (191), DT, Missouri (A) ADRIAN WARD (219), CB, Texas-El Paso.
- 6.
- Choice from Oakland in Randy Moss trade.
- 7 (B) NO CHOICE. Traded to NY Jets in Sam Cowart trade.

2006 (Drafted 17th)

- 1. CHAD GREENWAY (17), LB, Iowa 2. (A) CEDRIC GRIFFIN (48), CB, Texas
- (B) RYAN COOK (51), C, New Mexico. Choice from 2.
- Miami in Daunte Culpepper trade. (C) TARVARIS JACKSON (64), QB, Alabama State. 2.
- Choice from Pittsburgh in exchange of picks. (A) NO CHOICE. Compensatory selection traded 3. to Pittsburgh in exchange of picks.
- 3 (B) NO CHOICE. Traded to Pittsburgh in exchange of picks.
- (A) Traded to Philadelphia for 4b and G Artis 4. Hicks
- (B) RAY EDWARDS (127), DE, Purdue. Choice 4. from Philadelphia in exchange of draft picks. GREG BLUE (149), S. Georgia 5.
- NO CHOICE. Traded to Philadelphia for Artis 6. Hicks
- 7 NO CHOICE. Traded to San Diego for G Toniu Fonoti

2007 (Drafted 7th)

- ADRIAN PETERSON (7), RB, Oklahoma
 (A) NO CHOICE. Pick to Atlanta for 2b and Denver Broncos 4r
- 2.
- Broncos 44. (B) SIDNEY RICE (44), WR, South Carolina. Choice from Atlanta in exchange of draft picks. MARCUS MCAULEY (72), CB, Fresno State. (A) BRIAN ROBISON (102), DE, Texas. Choice from Tampa Bay in exchange of draft picks. (D) NO CHUCE. Traded to Tampa Bay Ke 4a. 3 4.
- л
- (B) NO CHOICE. Traded to Tampa Bay for 4a. (C) NO CHOICE. Pick from Denver traded back to 4
- AUNDRAE ALLISON (146), WR, East Carolina. (A) RUFUS ALEXANDER (176), LB, Oklahoma. 5. 6.
- hoice from Denver in exchange of draft picks.
- 6. 7.
- (B) NO CHOICE. Traded to Tampa Bay for 4a. (A) TYLER THIGPEN (217), QB, Coastal Carolina. (B) CHANDLER WILLIAMS (233), WR, Florida International. Choice from Denver in exchange of picks

2008 (Drafted 17th)

NO CHOICE. Traded to Kansas City for DE Jared Δllon

Choice from Cleveland for 1A.

Choice from Cleveland for 1A.

from Detroit for 5A.

Moss trade

2013 (Drafted 23rd)

4a, 7o

for 6A

2014 (Drafted 8th)

leveland for 1A

from Cleveland for 1A.

Choice from Atlanta for 50

oice from Carolina for 5B.

2015 (Drafted alternately 11th, 13th, 12th)

ERIC KENDRICKS (45), LB, UCLA

from Detroit for 3b

Choice from Detroit for 3b

from Atlanta for 5a.

from Atlanta for 5a.

Kansas City for 3a.

(A) NO CHOICE. Traded to Washington for D.

MCNabd (B) **BLAIR WALSH** (175), K, Georgia. Choice from Cleveland in the Jayme Mitchell trade. (A) **AUDIE COLE** (210), LB, NC State. (B) NO CHOICE. Traded to Tennessee for 7th in '13.

(C) TREVOR GUYTON (219), DL, California. Choice

(D) NO CHOICE. Traded to Detroit for 5A and 4th

in '13. Choice from New England in the Randy

(A) SHARRIF FLOYD (23), DT, Florida. (B) XAVIER RHODES (25), CB, Florida State. Choice fom Seattle for Percy Harvin.

Tennessee. Choice from New England for 2, 3,

(A) NO CHOICE. Traded to New England for 1C. (B) GERALD HODGES (120), LB, Penn State.

(A) MICHAEL MAUTI (213), LB, Penn State.

7. (D) EVERETT DAWKINS (229), DT, Florida State.

from Seattle for Percy Harvin. (C) NO CHOICE. Traded to New England for 1C. Choice from Tennessee for 7B in 2012.

Choice from Seattle for 2 and 4.

NO CHOICE. Traded to Seattle for 1C (A) SCOTT CRICHTON (72), DE, Oregon State.
(B) JERICK MCKINNON (96), RB, Georgia Southern.
Choice from Seattle for Percy Harvin.

NO CHOICE. Traded to Seattle for 1C

(b) GERALD HOUGES (120), LD, Penn State. JEFF LOCKE (155), P, UCLA. (A) NO CHOICE. Traded to Tampa Bay for 6B, 7D (B) JEFF BACA (196), G, UCLA. Choice from Tampa

(B) TRAVIS BOND (214), G, North Carolina. Choice

(A) NO CHOICE. Traded to Clevlenad for 1B and 5A.

(B) ANTHONY BARR (9), LB, UCLA. Choice from

(C) TEDDY BRIDGEWATER (32), QB, Louisville.

(A) DAVID YANKEY (145), G, Stanford. Choice

(B) NO CHOICE. Traded to Carolina for 5C and 7C. (C) NO CHOICE. Traded to Atlanta for 6A and 7A. (A) **ANTONE EXUM** (182), S, Virginia Tech. Choice

(B) BRANDON WATTS (223), LB, Georgia Tech.

(A) NO CHOICE. Traded to Kansas City for 3b and 6c. (B) NO CHOICE. Traded to Detroit for 3c and 5b.

(C) DANIELLE HUNTER (88), DE, LSU. Choice

(A) NO CHOICE. Traded to Atlanta for 5c and 6a. Choice from Buffalo via Tampa Bay for Matt

Cassel trade. (B) MyCOLE PRUITT (143), TE, Southern Illinois.

(C) STEFON DIGGS (146), WR, Maryland. Choice

(D) NO CHOICE. Traded to Miami for Mike Wallace

(A) TYRUS THOMPSON (185) T Oklahoma Choice

(B) NO CHOICE. Traded to Buffalo for 5a and Matt

(C) B.J. DUBOSE (193), DE, Louisville. Choice from

(A) Austin Shepherd (228), T. Alabama. (B) Edmond Robinson (232), LB, Newberry. Choice

BOLD denotes players who made the Vikings active roster at some point in their career.

from Miami for Mike Wallace trade.

(C) JABARI PRICE (225), CB, North Carolina.

TRAE WAYNES (11), CB. Michigan State.

T.J. CLEMMINGS (110), DE, Pittsburgh

(C) CORDARRELLE PATTERSON (29). WR.

NO CHOICE. Traded to New England for 1C NO CHOICE. Traded to New England for 1C

KICKOFF

EXECUTIVES

COACHES

STAFF

PLAYERS

ROOKIES

SEASON

2014

RECORDS

PLAYOFF RECORDS

HISTORY

EXTRA POINTS

6.

6

7

7

1.

3

Ā

۵.

5.

6

6.

7.

2

à

6

6

3

3

4

5

5.

5

6

6

6.

and 7b

Cassel

McNabb

- 2. (A) TYRELL JOHNSON (43), S, Arkansas State Choice from Carolina in exchange of draft picks. (B) NO CHOICE. Traded to Philadelphia for 2a, 5c
- (A) NO CHOICE. Traded to Kansas City for DE 3 lared Allen
- (B) NO CHOICE. Traded to Kansas City for DE 3
- ared Allen 4 NO CHOICE Traded to Philadelphia in exchange
- of draft picks 5. (A) JOHN DAVID BOOTY (137), QB, USC. Choice
- from Green Bay in exchange of draft picks. (B) NO CHOICE. Traded to Green Bay for Sa c
- (C) LETROY GUION (152), DT, Florida State 5.
- Choice from Philadelphia in exchange of draft icks (A) NO CHOICE. Traded to Kansas City for Jared 6
- Allen and 6b (B) JOHN SULLIVAN (187), C, Notre Dame. Choice 6.
- 6
- (c) JAYMAR JOHNSON (193), WR, Jackson State.
 (c) JAYMAR JOHNSON (193), WR, Jackson State.
 Choice from Jacksonville in Troy Williamson trade.
 (A) Pick from St. Louis traded to Green Bay in 7
- exchange of draft picks. 7 (B) NO CHOICE. Traded to N.Y. Jets in Brooks Bollinger trade.

2009 (Drafted 22nd)

- PERCY HARVIN (22), WR, Florida.
 PHIL LOADHOLT (54), T, Oklahoma.
 ASHER ALLEN (86), CB, Georgia. 4
- NO CHOICE. Traded to Houston for QB Sage Rosenfels
- (A) JASPER BRINKLEY (150), LB, South Carolina.
- (B) NO CHOICE. Traded to Washington for 5a. NO CHOICE. Traded to Washington traded to NO CHOICE. Pick from Washington traded to
- Philadelphia for Kelly Holcomb 7. (A) Choice from Washington for Erasmus James
- traded back for 5a 7. (B) IAMARCA SANFORD (231), S. Mississippi.

2010 (Drafted 30th)

- NO CHOICE. Traded to Detroit in exchange of draft nicks.
- (A) CHRIS COOK (34), CB, Virginia. Choice from
- Detroit in exchange of picks. (B) TOBY GERHART (51), RB. Stanford, Choice 2.
- from Houston in exchange of picks. NO CHOICE. Traded to Houston for 2B.
- 4. (A) EVERSON GRIFFEN (100), DE, USC. Choice
- from Detroit in exchange of picks. (B) NO CHOICE. Traded to Detroit in exchange of 4 draft picks.
- 5. (A) CHRIS DeGEARE (161), T. Wake Forest (B) NATE TRIPLETT (167), LB, Minnesota. 5
- ompensatory Selection
- INF WERR (199) OR LIAR

5

6

6

4

4

4

5. 5.

- 6. 7. (A) MICKEY SHULER (214), TE, Penn State. ioice from Cleveland through Detroit trade for draft nicks
- (B) RYAN D'IMPERIO (237), LB, Rutgers.

2011 (Drafted Alternately 12th, 11th, 9th, 8th, 7th, 13th)

- CHRISTIAN PONDER (12), QB, Florida State KYLE RUDOLPH (43), TE, Notre Dame
- 2 NO CHOICE. Traded to New England for Randy Moss. CHRISTIAN BALLARD (106), DT, Iowa (A) BRANDON BURTON (139), CB, Utah (B) NO CHOICE. Traded to Cleveland for 6a and 6b.

(A) DeMARCUS LOVE (168), OT, Arkansas. Choice

from Cleveland in exchange of picks. (B) MISTRAL RAYMOND (170), S, South Florida

(B) STEPHEN BURTON (236), WR, West Texas

NO CHOICE. Traded to Cleveland in exchange of (B) MATT KALIL (4), T, USC. Choice from

(C) HARRISON SMITH (29), S, Notre Dame. Choice from Baltimore for 2 and 4A.

NO CHOICE. Traded to Baltimore for 1C

JOSH ROBINSON (66), CB, Central Florida NO CHOICE. Traded to Baltimore for 1C.

(D) GREG CHILDS. (134). WR. Arkansas.

VIKINGS TEAM GUIDE | 261

(B) JARIUS WRIGHT (118), WR, Arkansas. Choice

(C) RHETT ELLISON (128), TE, USC. Compensatory

Compensatory Selection. NO CHOICE. Traded to Detroit for 7C and 4th in '13 (B) ROBERT BLANTON (139), DB, Notre Dame.

Choice from Cleveland in exchange of picks. (C) BRANDON FUSCO (172), C. Slipperv Rock

(D) ROSS HOMAN (200), LB, Ohio State.

(A) D'AUNDRE REED (215), DE, Arizona

Compensatory Selection.

2012 (Drafted 3rd)

eland for 1/

from Cleveland for 1A

Selection

A&M. Compensatory Selection.



PRO FOOTBALL HALL OF FAME ENSHRINEES













MICK TINGELHOFF

Center...6'2' 237 lbs...Nebraska...17 seasons: Minnesota Vikings (1962-1978)...Played in and started 240 consecutive games, never missing a start in his 17 seasons...Named All-Pro 7 consecutive years...Played in 6 straight Pro Bowls...Named to the 1,000-Yard Club in 1969, honoring the NFL's top blocker...Started at center in four Super Bowls (IV, VIII, IX, XI)...Signed with the Vikings as a rookle free agent in 1962, taking over starting duties at C in the 2nd preseason game and never relinquisting ing them until his retirement following the 1978 season..Born May 22, 1940 in Lexington, NE... Inducted into the Vikings Ring of Honor November 25, 2001...Inducted into the Pro Football Hall of Fame on August 8, 2015...Presented by Fran Tarkenton...Other induction class members: Jerome Bettis, Tim Brown, Charles Haley, Bill Polian, Junior Seau, Will Shields and Ron Wolf.

CRIS CARTER

Wide Receiver...5' 3" 210 lbs...Ohio State...16 seasons: Philadelphia Eagles (1987-89), Minnesota Vikings (1990-2001), Miami Dolphins (2002)...Played 234 career games, including 188 games and 177 starts as a Viking...At the time of his retirement in 2002, he ranked 2nd in NFL history with 1,101 receptions and 130 TDs...Ended career with 13,899 yards...Vent to 8 consecutive Pro Bowls, 1993-2000...Named to All-Decade team for 1990s...Played on only 2 teams with losing records in his 16 NFL seasons...Holds Vikings records with 1,004 receptions, 110 TD catches and 12,383 yards...Named NFL's Walter Payton Man of the Year in 1999 and Byron Whizzer White Award winner from the NFLPA...Named to 50 Greatest Vikings team in 2010...Inducted into Vikings Ring of Honor on September, 14, 2003...Acquired by Vikings off waivers from Philadelphia in 1990...Born November 25, 1965 in Troy, OH...Inducted to Pro Football Hall of Fame August 3, 2013...Presented by Lave Robinson, Waren Sapp.

CHRIS DOLEMAN

Defensive End...6' 5" 262 lbs...Pittsburgh...15 seasons: Minnesota Vikings (1985-93, '99), Atlanta Falcons (1994-95), San Francisco (1996-98)...Selected to 8 career Pro Bowls, 6 with Minnesota (1987-90, '92-93) and 1 each with Atlanta ('95) and San Francisco ('97)...Named 1st or 2nd-Team All-Pro 5 times...Named to NFL Team of the Decade for the 1990s...Ranks 4th in NFL history with 150.5 career sacks...Played on 4 defensive units that ranked #1 in the NFL- Minnesota (1988, '89, '93) and San Francisco ('97)...Started all 17 career playoff games he played in...Led NFL in 1989 with 21.0 sacks, tied for 4th-most in NFL history and ranks 2nd in Vikings history...Selected with #4 overall choice in 1985 NFL Draft...Suffered only 3 losing seasons in his 15-year career...Inducted into Vikings Ring of Honor in 2011...Inducted into the Pro Football Hall of Fame on August 4, 2012...Presented by his son, Evan Doleman...Other induction class members: Jack Butler, Demontii Dawson, Cortez Kennedy, Curtis Martin and Willie Roaf.

OHN RANDLE

Defensive Tackle...6' 1" 283 lbs...Texas AGI...14 seasons: Minnesota Vikings (1990-2000), Seattle Seahawks (2001-03)...Started 5-straight Pro Bowls for the NFC (1993-28) and went to the Pro Bowl with the Seahawks in 2001...Name to All-Decade team for 1990s...Led or tied for the team lead 9 times in his 11 Vikings seasons and had 10+ sacks in 8 straight seasons from 1993-2000...Started 150 of the 176 games he played for the Vikings...Leads all DTs in NFL history with 137.S career sacks.... His 114.O sacks ranks 3rd in Vikings history and most by DT...Signed with Vikings as an undrafted rookie free agent in 1990...Inducted into College Football Hall of Fame for his Texas AGI career. Born December 12, 1967, in Hearne, TX...Inducted into the Vikings Ring of Honor on November 30, 2008...Inducted into the Pro Football Hall of Fame on August 7, 2010...Presented by John Teerlinck... Other induction class members: Russ Grimm, Rickey Jackson, Dick LeBeau, Floyd Little, Jerry Rice and Emmitt Smith.

RANDALL McDANIEL

Guard..6' 3" 287 lbs...Arizona State...14 seasons: Minnesota Vikings (1988-99), Tampa Bay Buccaneers (2000-01)...Started 12 consecutive Pro Bowls (1988-2000), setting an NFL record...Started 202 consecutive games in his career..Blocked for five 1,000-yard rushers in his career and four 3,000yard passers...Earned spot on Pro Football Hall of Fame's Team of the Decade for the 1990s...His 190 games played as a Viking is tied for 7th in team history with offensive tackle Grady Alderman... Selected with the 19th overall pick in the 1988 NFL Draft...Born December 19, 1964, in Phoenix, AZ... Inducted into the Vikings Ring of Honor on December 17, 2006...Inducted August 8, 2009...Presented by O.K. Fulton...Other induction class members: Bob Hayes, Bruce Smith, Derrick Thomas, Ralph Wilson Jr. and Rod Woodson.

GARY ZIMMERMAN

Tackle...6' 6" 294 lbs...Oregon...14 seasons: LA Express (1984-85), Minnesota Vikings (1986-92), Denver Broncos (1993-97)...Played and started 108 games for the Vikings...Played in 184 career NFL games...Named All-Pro 8 times, including 3 with Minnesota in 1988, '89 and '92...Selected to 7 Pro Bowls, including 1987-89, '92 with the Vikings...Originally selected in the 1st round of the 1984 Supplemental Draft by NV Giants and in 1984 USFL Draft by LA Express where he spent 1984 and '85 seasons...Vikings acquired his rights via trade with NV Giants in 1986...Helped Vikings to 1987 NFC Championship game...Traded to Denver in 1993 preseason...Won Super Bowl XXXII with Denver... Named to NFL All-Decade teams for 1980s and 1990s...Born December 13, 1961, in Fullerton, CA... Inducted August 2, 2008...Presented by Pat Bowlen...Other induction class members: Fred Dean, Darrell Green, Art Monk, Emmitt Thomas, Andre Tippett.

CARL ELLER

Defensive End...6' 5" 250 lbs...Minnesota...16 seasons: Minnesota Vikings (1964-1978), Seattle Seahawks (1979)...Played in 209 and started 201 games as a Viking, joining Jim Marshall and Mick Tingelhoff as the only players in team history to start 200+ games...Played in 6 Pro Bowls, 1968 71, 73-74... Started at left defensive end in four Super Bowls (IV, VIII, IX, XI)...Vikings won the NFC Central in 10 of his final 11 seasons with the team...Vikings career record holder with 130.0 sacks... Second in franchise history with a sack in 8 straight games (Jared Allen, 11) and is the only Viking to post 15+ sacks in a season multiple times...Selected with the 6th overall pick in the NFL Draft in 1964...Born January 25, 1942, in Winston-Salem, NC...Inducted August 8, 2004...Presented by Regis Eller ...Other induction class members: Bob Brown, John Elway, Barry Sanders.

2014 SEASON

RECORDS

PLAYOFF RECORDS



55

RON YARY

Tackle...6' 5" 255 Ibs...Southern California...15 seasons: Minnesota Vikings (1968-1981), Los Angeles Rams (1982)...Drafted by Minnesota with the 1st overall pick in 1968....Took over the Vikings right tackle spot midway through the 1956 season and was a fixture there for the rest of his career... Was named All-Pro 6 consecutive times...Was All-NFC 8 straight seasons...Played in 7 Pro Bowls... Started at right tackle in Super Bowls IV, VII, IX, XI...Missed only 2 games in his career with injuries due to a broken ankle in 1980 but came back to play with the injury for the rest of the season...His blend of size, speed and strength was unique at the time and ushered in a new era of offensive line play...Born July 16, 1946, in Chicago, IL...Inducted into the Hall of Fame August 4, 2001...Presented by John Michels...Other induction class members: Nick Buoniconti, Marv Levy, Mike Munchak, Jackie Slater, Lynn Swann, Jack Youngblood.

PAUL KRAUSE


Safety...6' 3" 200 Ibs...lowa..16 seasons: Washington Redskins (1964-1967) and Minnesota Vikings (1968-1979)...Second-round pick by Washington Redskins, 1964...Led NFL in interceptions with 19 as a rookie and was named 1st-team All Pro...In his 1st season as a Viking he intercepted passes in 6 consecutive games...Still the all-time NFL leader in interceptions with 81...Also ranks 3rd all-time with 1,185 career yards on interception returns...His 10 interceptions in 1975 remains a club record... Played in 8 Pro Bowls...Started at safety in 4 Super Bowls (IV, VIII, IX, XI)...Voted All-NFL 4 times and All-NFC 5 times...Born February 19, 1942, in Flint, MI...Inducted into the Pro Football Hall of Fame August 1, 1998...Presented by Jerry Burns...Other induction class members: Tommy McDonald, Anthony Munoz, Mike Singletary, Dwight Stephenson.

JIM FINKS

Administrator...Tulsa...22 seasons: Minnesota Vikings (1964-1973), Chicago Bears (1974-1982), New Orleans Saints (1986-1993)...Served as Vikings general manager and vice president...Hired Bud Grant in 1967 from the CFL...Finks helped the Vikings win 5 NFC Central Division crowns...Vikings appeared in Super Bowls IV and VIII under Finks' guidance...Developed Vikings, Bears and Saints, all teams with losing records, into winners...1973 NFL Executive of the Year...Long-time member of the NFL competition committee...Played DB/QB for the Pittsburgh Steelers (1949-1955)...Born August 31, 1927, in St. Louis, MO...Died May 8, 1994...Inducted posthumously into the Hall of Fame July 29, 1995....Represented by his son, Jim Finks, Jr....Presented by Edward W. McCaskey...Other induction class members: Henry Jordan, Steve Largent, Lee Roy Selmon, Kellen Winslow.

BUD GRANT

Head Coach...Minnesota...18 seasons: Minnesota Vikings (1967-1983, 1985)...NFL regular season coaching record 158-96-5...Had 10-12 mark in postseason play...Led Vikings to 11 NFC/NFL divisional championships, claiming titles in 1968-71, 1973-78, 1980...Led team to 1969 NFL title...National Football Conference Champions 1973, 1974, 1976...His Vikings teams played in Super Bowls IV, VIII, X, XI... First person to be elected to both the Pro Football Hall of Fame and the Canadian Football League Hall of Fame (May 13, 1983)...In 28 seasons as a head coach, won a total of 290 football games...1669 NFL Coach of the Year...Came to the Vikings after a 10-year tenure (102-56-2) with the Vinnipeg Blue Bombers in the Canadian Football League...Led Blue Bombers to 6 Western Conference championships...Grant brought the Bombers to 6 Grey Lups, winning the CFL Championship 4 times 1958, 1959, 1961 and 1952....Played 6 years of professional football, 2 with Philadelphia Eagles (1951-52) and 4 with the Winnipeg Blue Bombers (1953-1955)...Holds pro football record for most interceptions in a game with 5 vs. Saskatchewan (10/28/53)...Played 2 seasons with the NA's Minneapolis Lakers (1949-1951) and won the 1949-50 NBA Championship with a 51-17 record...At an unveiling ceremony on December 1, 2014, the Vikings and the city of Minneapolis honored former Grant with a street named in his honor outside of the new Minnesota Stadium....Born May 20, 1927, in Superior, WI...Inducted into the Pro Football I of Fame July 30, 1934...Presented by Sid Hartman...Other induction class members: Tony Dorsett, Jimmy Johnson, Leroy Kelly, Jackie Smith, Bont, White.





ALAN PAGE

Defensive Tackle...6' 4" 225 lbs...Notre Dame...15 seasons: Minnesota Vikings (1967-1978), Chicago Bears (1978-1981)...Consensus All-America, 1966...First-round pick, 1967...Played in 236 straight games, including 4 Super Bowls (IV, VIII, IX, XI)...Named NFL Most Valuable Player 1971...Four-time NFC Defensive Player of the Year...All NFL/NFC 9 years...Played in 9 Pro Bowls...Career marks: 23 opponent fumble recoveries...Blocked 28 kicks...Recorded 148.5 sacks...Currently serves on the Minnesota Supreme Court...Remains active in the Twin Cities community through the Page Education Foundation...Born August 7, 1945, in Canton, OH...Inducted into the Hall of Fame July 30, 1988...Presented by Minneapolis public schools principal Willarene Beasley...Other HOF induction class members: Fred Biletnikoff, Mike Ditka, Jack Ham.

FRAN TARKENTON

Quarterback...6' 0" 185 lbs...Georgia...18 seasons: Minnesota Vikings (1961-66, 1972-78) New York Giants (1967-1971)...Third-round pick, 1961...An instant star with 4 TD passes coming off the bench to beat the Bears 37-13 in the 1st game in franchise history vs. Chicago (9/17/61)...Dealt to New York Giants in 1967 and back to the Vikings in 1972 in stunning trades...At retirment, led lifetime NFL passers in attempts (6,467), completions (3,686), passing yards (47,003), TD passes (342)...1975 NFL Most Valuable Player...Rushed for 3,674 yards, 32 touchdowns...Led Vikings to 3 Super Bowls (VIII, IX, XI)...A 4-time All-NFL selection...Played in 9 Pro Bowls...Born February 3, 1940, in Richmond, VA...Inducted into Hall of Fame August 2, 1986...Presented by Max Winter...Other induction class members: Paul Hornung, Ken Houston, Willie Lanier, Doak Walker.

1970

1971

1987

1991

2002

2006

2008

1998

OTHERS WHO PLAYED OR COACHED FOR THE VIKINGS IN THE HALL OF FAME Player, Position, w/Vikings Inducted

Player, Position, w/Vikings Hugh McElhenny, Halfback, 1961-62 Norm Van Brocklin, Head Coach, 1961-66 Jim Langer, Center, 1980-81 Jan Stenerud, Kicker, 1984-85 Dave Casper, Tight End, 1983 Warren Moon, Quarterback, 1994-96 Emmitt Thomas, Defensive Coordinator, 2000-2001 Mike Singletary, LB Coach, Special Assistant to the Head Coach, 2011-13

VIKINGS TEAM GUIDE | 263



COACHES

HISTORY

EXTRA POINTS

MINNESOTA VIKINGS RING OF HONOR

The Ring of Honor recognizes Vikings legends for their contributions to the success of the team on and off the field. Members of the Ring of Honor forever live in Vikings lore.





FRAN TARKENTON

Quarterback...6' O" 185 lbs...Georgia...18 seasons: Minnesota Vikings (1961-66, 1972-78) New York Giants (1967-1971)...Third-round pick, 1961...An instant star with 4 TD passes coming off the bench to beat the Bears 37-13 in the 1st game in franchise history vs. Chicago (9/17/61)...Dealt to New York Giants in 1967 and back to the Vikings in 1972 in stunning trades...At retirement, led lifetime NFL passers in attempts (6,467), completions (3,686), passing yards (47,003), TD passes (342)...1975 NFL Most Valuable Player... Rushed for 3,674 yards, 32 touchdowns...Led Vikings to 3 Super Bowls (VIII, IX, XI)...A 4-time All-NFL selection...Played in 9 Pro Bowls...Born February 3, 1940, in Richmond, VA...Inducted into the Vikings Ring of Honor on September 9, 1998.

ALAN PAGE

Defensive Tackle...6' 4" 225 lbs...Notre Dame...15 seasons: Minnesota Vikings (1967-1978), Chicago Bears (1978-1981)...First-round pick, 1967, 15th overall player selected...Played in 236 straight games, including 4 Super Bowls (IV, VIII, IX, XI)...Named NFL Most Valuable Player by Associated Press in 1971, the 1st defensive player to ever win the award and joins only Fran Tarkenton and Randall Cunningham as the only Vikings to earn the honor...A 4-time NFC Defensive Player of the Year...All NFL/NFC 9 years...Played in nine Pro Bowls...Career marks: 23 opponent fumble recoveries...Blocked 28 kicks...Recorded 148.5 sacks... Ranks 4th in Vikings history and leads all defensive linemen with 1,120 career tackles...Currently serves on the Minnesota Supreme Court...Active in the Twin Cities community through the Page Education Foundation...Born August 7, 1945, in Canton, OH...Inducted into the Vikings Ring of Honor on September 20, 1998.

JIM FINKS

Administrator..Tulsa...22 seasons: Minnesota Vikings (1964-1973), Chicago Bears (1974-1982), New Orleans Saints (1986-1993)...Served as Vikings general manager and vice-president...Hired Bud Grant in 1967 from the CFL...Finks helped the Vikings win 5 NFC Central Division crowns...Vikings appeared in Super Bowls IV and VIII under Finks guidance...Developed Vikings, Bears and Saints, all teams with losing records, into winners...1973 NFL Executive of the Year...Long time member of the NFL competition committee...Played DB/QB for the Pittsburgh Steelers (1949-1955)...Born August 31, 1927, in St. Louis, MO...Died May 8, 1994... inducted Vikings Ring of Honor on October 18, 1998.

BUD GRANT

Head Coach. ..Minnesota...18 seasons: Minnesota Vikings (1967-1983, 1985)...NFL regular season coaching record 158-96-5...Had 10-12 mark in post-season play...Led Vikings to 11 divisional championships in 1968-71, 1973-78, 1980...Led team to 1969 NFL Title...National Football Conference Champions 1973, 1974, 1976... His Vikings teams played in Super Bowls IV, VIII, IX, XI...First person to be elected to both the Pro Football Hall of Fame (May 13, 1983)...In 28 seasons as a head coach, won a total of 290 football games...1969 NFL Coach of the Year..Came to the Vikings after 10-year tenure (102-56-2) with the Winnipeg Blue Bombers of the CFL... At an unveiling ceremony on December1, 2014, the rew Minnesota Stadium...Played 2 seasons for NBA's Minneapolis Lakers...Born May 20, 1927, in Superior, W...Inducted into the Vikings Ring of Honor on November 8, 1998.



PAUL KRAUSE

Safety...6' 3" 200 lbs...lowa...16 seasons: Washington Redskins (1964-1967) and Minnesota Vikings (1968-1979)...Second-round pick Redskins, 1964...Led NFL in interceptions with 12 as a rookie and was named 1st-team All Pro...In his first season as a Viking he intercepted passes in 6 consecutive games...Still the all-time NFL leader in interceptions with 81...Also ranks 3rd all-time with 1,185 career yards on interception returns...His 10 interceptions in 1975 remains a club record...Played in 8 Pro Bowls...Started at safety in 4 Super Bowls (IV, VIII, IX, XI)...Voted All-NFL 4 times and All-NFC 5 times...Born February 19, 1942, in Flint, Ml...Inducted into the Vikings Ring of Honor on November 15, 1998.



FRED ZAMBERLETTI

Athletic Trainer...lowa...43 seasons: Minnesota Vikings (1961-2003)...The first athletic trainer the Vikings had and continues working with the team as a consultant and team historian...Had never missed a Vikings pre-season, regular season, post-season or all-star game until 12/24/11 at Washington, 1,049 consecutive games...Attended his 1,000th Vikings game at Pittsburgh (10/25/09)...Did not miss a day of work in 43 seasons as the trainer with the team...Has won numerous awards in his field, including being named the Professional Athletic Trainer of the Year in 1986 and in 1996 the Vikings staff was honored as the NFL Athletic Training Staff of the Year..Born May 28, 1932 in Melcher, IA...Inducted into the Vikings Ring of Honor on December 20, 1998.

RECORDS

(ICK0FF

EXECUTIVES







Defensive End...6' 4" 248 lbs...Ohio State...20 seasons: Cleveland Browns (1960) and Minnesota Vikings (1961-1979)...Held NFL record for many years until broked by Brett Favre with 282 consecutive games played and started, 270 of those coming with the Vikings...Ranks 2nd in Vikings history with 123 cances...Played in 2 Pro Bowls, following the 1968 and '69 seasons...Led or tied for team lead in sacks in each of the Vikings first 6 seasons (1961-66)...Holds NFL and Vikings record with 29 career fumble recoveries...Ranks 5th in Vikings history with 988 career tackles, ranking behind only Alan Page among defensive linemen...Joined fellow linemen Carl Eller, Gary Larsen and Alan Page to form the vaunted Purple People Eaters, one of the top defensive units of their era in the NFL...Started at DE in 4 Super Bowls (IV, VIII, IX, XI)...Originally a 4th-round draft pick by Cleveland in 1960...Born December 30, 1937 in Danville, KY...Inducted into the Vikings Ring of Honor on November 28, 1999.

RON YARY

Tackle...6' 5" 255 lbs...Southern California...15 seasons: Minnesota Vikings (1968-1981), Los Angeles Rams (1982)...Drafted by Minnesota with the 1st overall pick in 1958...The first OL to be drafted #1 overall in League history...Took over the Vikings RT spot midway through the 1969 season and was a fixture there for the rest of his career...Was named All-Pro 6 consecutive times...Was All-NFC 8 straight seasons...Played in 7 Pro Bowls...Started in Super Bowls IV, VII, IX, XL...Missed only 2 games in his career with injuries due to a broken ankle in 1980...His blend of size, speed and strength was unique when he entered the League and ushered in a new era of offensive line play...Born July 16, 1946, in Chicago, IL...Inducted into the Vikings Ring of Honor September 9, 2001.



KOREY STRINGER

Tackle...6' 5" 335 Ibs...Ohio State...6 seasons: Minnesota Vikings (1995-2000)...Orafted by Minnesota with the 24th pick of the 1995 Draft...Took over the Vikings right tackle spot in the 2nd game of his rookie year and never relinquished the spot...Started 91 of the 33 games he played in the NFL and all 9 playoff games...Selected to the Pro Bowl following the 2000 season...Named a 2nd-Team All-Pro by College and Pro Football Newsweekly following the 1998 season...Named to the All-Rookie team team by College and Pro Football Newsweekly and Football News after starting 15 of 16 games as a rookie...Born May 8, 1974, in Warren, OH...Died August 1, 2001...Inducted into the Vikings Ring of Honor November 19, 2001.



MICK TINGELHOFF

Center...6' 2" 237 lbs...Nebraska...17 seasons: Minnesota Vikings (1962-1978)...Played in and started 240 consecutive games, never missing a start in his 17 seasons...Named All-Pro 7 consecutive years...Played in 6 straight Pro Bowls...Named to the 1,000-Yard Club in 1969, honoring the NFL's top blocker...Started at center in four Super Bowls (IV, VIII, IX, XI)...Signed with the Vikings as a free agent in 1962, taking over starting duties at C in the 2nd preseason game and never relinquishing them until his retirement following the 1978 season...Inducted into the Pro Football Hall of Fame on August 8, 2015...Born May 22, 1940 in Lexington, NE...Inducted into the Vikings Ring of Honor November 25, 2001.



CARL ELLER

Defensive End...6' 5" 250 lbs...Minnesota..16 seasons: Minnesota Vikings (1964-1978), Seattle Seahawks (1979)...Played in 209 and started 201 games as a Viking, joining Jim Marshall and Mick Tingelhoff as the only players in team history to start 2004 games...Played in 225 career NFL games...Named All-Pro 5 times, including 4 straight from 1968-71...Played in 6 Pro Bowls, 1968-71, 73-74...Started at left defensive end in four Super Bowls (IV, VIII, IX, XI)...Vikings won the NFC Central in 10 of his final 11 seasons with the team... Vikings career record holder with 130.0 sacks...Holds team record with a sack in 8 straight games and is the only Viking to post 15+ sacks in a season multiple times...Selected with the 6th overall pick in the NFL Draft in 1964...Inducted to Pro Football Hall of Fame in 2004...Born January 25, 1942 in Winston-Salem, NC... Inducted into the Vikings Ring of Honor November 10, 2002.





CRIS CARTER

Wide Receiver...6' 3" 210 lbs...Ohio State...16 seasons: Philadelphia Eagles (1987-1989), Minnesota Vikings (1990-01), Miami Dolphins (2002)...Played in 188 and started 177 games as a Viking, a record among Vikings (MS...Played in 234 career NFL games...Named All-Pro 4 times...Played in 8 straight Pro Bowls, 1993-00... Caught a pass in Vikings-record 111 straight games...Holds Vikings records for catches (1,004), receiving TDs (110) and receiving yards (12,383)...Holds Vikings record with 40 career 100-yard receiving games...Named to NFL's Team of the Decade for the 1990s...Recipient of the Byron "Whitzer" White Award by the NFL Players Association and the NFL Walter Payton Man of the Year Award in 1999...Claimed by Vikings off waivers from Philadelphia in 1990...Inducted to Pro Football Hall of Fame in 2013...Selected by Philadelphia in 4th round of 1987 supplemental draft...Born November 25, 1965 in Troy, OH...Inducted into the Vikings Ring of Honor September 14, 2003.

BILL BROWN

Running Back...5' 11" 230 lbs...Illinois...14 seasons: Chicago Bears (1961), Minnesota Vikings (1962-74)...Vikings career leader in rushing attempts with 1,627...Tied with Chuck Foreman for team record with 52 career rushing TDs...Ranks 3rd in team history with 5,757 career rushing yards...Ranks 3rd in team history for career combined net yards with 9,237...Selected to 4 Pro Bowls, 1964, '65, '67, '68...Played in Super Bowl IV, VIII and IX...Final game of career was Super Bowl IX vs. Pittsburgh...Led Vikings in rushing 4 times, 1964-66, '68...Led team in receiving in 1964...Tied for 3rd in team history with 8 career 100-yard games...Ranks 12th in Vikings history with 180 career games played and 111 games started...Played in most games by a Vikings RB...Drafted in 2nd-round by Chicago in 1961...Obtained by Vikings via trade in 1962...Son-in-law is former NFL MVP Rich Gannon...During playing career, spent a 6-week tour visiting troops in Vietnam...Born June 29, 1938 in Mendota, I.L..Inducted into the Vikings Ring of Honor September 26, 2004. KICKOFF

EXECUTIVES

COACHES

STAFF

PLAYERS

ROOKIES

2014 SEASON

RECORDS

JERRY BURNS Head Coach/Offensive Coordinator...Michigan...24 seasons: Minnesota Vikings (1968-85 Offensive Coordi-

RANDALL MCDANIEL

CHUCK FOREMAN

on September 30, 2007.

Inducted into the Vikings Ring of Honor on December 17, 2006.





JOHN RANDLE

Defensive Tackle...6' 1" 283 lbs...Texas A6I...14 seasons: Minnesota Vikings (1990-2000), Seattle Seahawks (2001-03)...Inducted into the Pro Football Hall of Fame on August 7, 2010...Started 6-straight Pro Bowls for the NFC (1993-98) and went to the Pro Bowl with the Seahawks in 2001...Named to NFL Team of the Decade for the 1990....Led or tied for the team lead 9 times in his 11 Vikings seasons and had 10+ sacks in 8 straight seasons from 1993-2000...Started 150 of the 176 games he played for the Vikings...His 114.0 sacks ranks 3rd in Vikings history and most by DT...Signed as an undrafted free agent in 1990...Inducted into College Football Hall of Fame for his Texas A6I career...Born December 12, 1967, in Hearne, TX...Inducted into the Vikings Ring of Honor on November 30, 2008.

nator, 1986-91 Head Coach)...NFL regular season coaching record 52-43...Had 3-3 mark in postseason play...

Served as Vikings' Offensive Coordinator for 18 seasons (1968-85)...Led Vikings to NFC Championship in 1987, earning upset wins over New Orleans and San Francisco along the way...First coach in Vikings history to have a winning record in his first season (9-7 in '86)...As offensive coordinator, helped Vikings to 4 Super Bowl appearances and 11 Central Division titles...Was part of 15 playoff teams during his 24 seasons with Minnesota...Coached in Super Bowl I and II with the Green Bay Packers as their defensive backs coach (1966-67)...Head coach at University of Iowa from 1961-65...Played QB for Michigan on the 1950 Rose Bowl team...Born January 27, 1927, in Detroit, MI...Inducted into the Vikings Ring of Honor on November 6, 2005.

Guard..6' 3" 287 lbs...Arizona State...14 seasons: Minnesota Vikings (1988-99), Tampa Bay Buccaneers (2000-01)...Started 12 consecutive Pro Bowls (1989-2000), setting an NFL record...Started 202 consecutive games in his career...Blocked for five 1,000-yard rushers in his career and four 3,000-yard passers...Earned spot on Pro Football Hall of Fame's Team of the Decade for the 1990s...His 190 games played as a Viking is tied for 7th in team history with offensive tackle Grady Alderman...Inducted to Pro Football Hall of Fame in 2009...Selected with the 19th overall pick in the 1988 NFL Dart...Born December 19, 1964, in Phoenix, AZ...

Running Back...6' 2" 210 lbs...Miami (Fla.)...8 seasons: Minnesota Vikings (1973-79), New England Patriots (1980)...Named to 5 straight Pro Bowls (1973-77)...Team's 2nd-leading all-time rusher with 5,879 yards and

tied for team record with 52 rushing TDs...Named NFC Rookie of the Year in 1973...Integral part in the Vikings' appearance in 3 Super Bowls...Posted 17 career 100-yard games...Selected with the 12th overall pick in the 1973 NFL Draft...Born October 26, 1950, in Frederick, MD...Inducted into the Vikings Ring of Honor

SCOTT STUDWELL

Linebacker...6' 2" 230 lbs...Illinois...38 seasons: Minnesota Vikings player (1977-1990), staff/personnel (1991-2014)...Spent the last 20+ seasons as a member of the Vikings scouting department, serving as the Director of College Scouting since 2002...Member of the Vikings' Stath and 40th Anniversary All-Time Teams...Holds team records for career tackles (1,981), season tackles (230 in 1981) and tackles in a game (24 vs. Detroit in 1985)...Has 2nd-most tackles with one organization in NFL history (Ray Lewis)...Participated in 202 games and 12 playoff games...Elected to the Pro Bowl in 1987 and '88...Ed Block Memorial Courage Award winner in 1987...Drafted in the 9th round from Illinois in 1977...Named to Illinois' All-Century Team in 1990, joining Hall of Famers Dick Butkus and Ray NItschke as the linebackers on that squad..Born August 27, 1954, in Evansville, IN...Inducted Into the Vikings Ring of Honor on November 29, 2009.

CHRIS DOLEMAN

Defensive End...6' 5" 262 Ibs...Illinois...15 seasons: Minnesota Vikings (1985-93, '99), Atlanta Falcons (1994-95), San Francisco 49ers (1996-98)...Ranks 4th in NFL history with 150.5 career sacks...Selected to 8 Pro Bowls, 6 with the Vikings (1987-90, '92-93) and 1 each with Atlanta and San Francisco...Named to NFL's Team of the Decade for 1990s...Led NFL with 21.0 sacks in 1989, tied for the 4th-most in NFL history in a single season and 2nd in Vikings history...Orginally selected with #4 overall pick in 1985 Draft by Vikings... Played and started 17 career playoff games...Born October 16, 1961, in Indianapolis, IN...Inducted into the Vikings Ring of Honor on November 14, 2011.

MATT BLAIR

Linebacker...6' 5" 232 lbs...lowa State...12 seasons: Minnesota Vikings (1974-85)...Played in 160 career games (130 starts) for the Vikings and still ranks 2nd in team history with 1,452 career tackles... Was a part of Vikings playoff teams in six of his opening seven seasons with the team and played on the Vikings Super Bowl IX and XI teams...Named to 6 straight Pro Bowls from 1977-82 and was selected All-Pro in 1982...Holds the Vikings record with 20 blocked kicks, notching two blocks in a single game three different times...His 23.0 sacks and 16 interceptions also rank as the most by a Vikings Linebacker...Only Scott Studwell and Roy Winston played more games as a linebacker than Blair...Originally a 2nd round draft pick (#51) in 1974... Borr September 20, 1950 in Hilo, Hawaii...Inducted into the Vikings Ring of Honor on October 25, 2012.

JOEY BROWNER

Safety...6' 2" 221 lbs...Southern California...10 seasons: Minnesota Vikings (1983-91), Tampa Bay Buccaneers (1992)...Played in 138 games as a Viking, the 2nd-most by a DB...His 37 career interceptions are 4th in team history...Posted 1,038 career combined defensive and special teams stops (987 defensive, 111 special teams)...His 9.5 career sacks are the most by a Vikings DB, his 18 career forced fumbles leads all Vikings DBs, his total tackles are 5th by a Viking and #1 by a Vikings DB...Went to 6 straight Pro Bowls from 1985-90...3-time AP All-Pro honoree, Browner was named to the NFL's Team of the Decade for the 1980s...Member of the 50 Greatest Vikings team...Named to All-Metrodome Team in 2013...Led the team in tackles in 1986 and '87 and was a key element to the Vikings ranking #1 in NFL total defense in 1988 and '89... Originally drafted in 1983, Browner was the 19th selection of the 1st round. He was the 1st Vikings DB to be drafted in the 1st round...Inducted in the Vikings Ring of Honor on October 27, 2013



(ICK0FF

EXECUTIVES

ROOKIES

RECORDS

VIKINGS RETIRED JERSEY NUMBERS

#10 - QB Fran Tarkenton- Retired October 7, 1979 #88 - DT Alan Page- Retired September 25, 1988 #70 - DE Jim Marshall- Retired November 28, 1999

Fran Tarkenton



Korey Stringer



Alan Page



Mick Tingelhoff



#77 - T Korey Stringer- Retired November 19, 2001 #53 - C Mick Tingelhoff- Retired November 25, 2001

#80 - WR Cris Carter- Retired September 14, 2003

Jim Marshall



Cris Carte

KOREY STRINGER GOOD GUY AWARD

In 2001 the Twin Cities chapter of the Pro Football Writers of America awarded the first Korey Stringer Good Guy Award in honor of the late Vikings lineman. The award is voted on annually by members of the Twin Cities media and presented to the Vikings player who is the most cooperative and has the best attitude with the media.

- 2001 **Byron Chamberlain** 2002 Matt Birk 2003 **Daunte Culpepper** 2004 **Daunte Culpepper** 2005 Koren Robinson
- 2006 Antoine Winfield 2007 Ben Leber 2008 Bobby Wade 2009 2010
 - Visanthe Shiancoe Ben Leber

2011 Percy Harvin 2012 Chad Greenway . Kevin Williams 2013 2014 **Brian Robison**



ED BLOCK COURAGE AWARD

Each year, the Ed Block Courage Awards honors those National Football League players who exemplify commitments to the principles of sportsmanship and courage. This award is unique in that the recipients are selected solely by a vote of their teammates. Every fall all 32 teams conduct a vote which results in each team selecting their Ed Block Courage Award recipient for the year.

- 1984 Steve Riley, T Keith Nord, S 1985 Walker Lee Ashley, LB 1986 1987 Scott Studwell, LB 1988 Leo Lewis, WR 1989 Jim Gustafson, WR 1990 Gary Zimmerman, T Terry Allen, RB 1991 1992 Darrin Nelson, RB Henry Thomas, DT 1993 1994 Cris Carter, WR 1995 Iohn Randle, DT 1996 Scottie Graham, RB
- 1997 Robert Smith, RB Randall Cunningham, QB 1998 **Robert Griffith, S** 1999 2000 Gary Anderson, K 2001 Daunte Culpepper, QB 2002 Lewis Kelly, G 2003 Eric Kelly, CB 2004 Corey Chavous, S 2005 Koren Robinson, WR 2006 Matt Birk, C 2007 Chad Greenway, LB 2008 Kenechi Udeze, DE 2009 E.J. Henderson, LB

2010 Cedric Griffin, CB 2011 Anthony Herrera, G Adrian Peterson, RB 2012 2013 Kevin Williams, DT Greg Jennings, WR 2014



HISTORY

VIKINGS ALL-TIME NFC PLAYERS OF THE WEEK

VFAD

DI AVED 1984 Jan Stenerud, K 1985 Rufus Bess. CB 1986 Tommy Kramer, QB 1986 Gerald Robinson, DE 1986 Wade Wilson, QB 1987 Wade Wilson, QB 1987 Chris Doleman, DE 1988 Wade Wilson, QB 1988 Carl Lee, CB/ Jesse Solomon, LB 1989 Keith Millard, DT 1989 Mike Merriweather, LB 1989 Rich Karlis, K 1989 Chris Doleman, DE 1989 Chris Doleman, DE 1990 Al Noga, DE Anthony Carter, WR 1991 1991 Chris Doleman. DE 1991 Terry Allen, RB 1992 Chris Doleman, DE 1992 Rich Gannon, QB 1992 lack Del Rio, LB 1992 Mike Merriweather I B 1992 Audray McMillian, CB 1992 Vencie Glenn, S 1993 John Randle, DT 1994 Warren Moon, OB 1994 Fuad Reveiz, K 1994 Warren Moon, QB 1994 Cris Carter, WR 1994 Jack Del Rio, LB 1994 John Randle, DT 1995 Fuad Reveiz. K 1995 Orlando Thomas, S 1995 Jeff Brady, LB 1996 Jeff Brady, LB 1996 Brad Johnson, OB 1996 John Randle, DT 1996 Brad Johnson, QB 1996 Fernando Smith, DE 1997 Eddie Murray, K 1998 Gary Anderson, K Randall Cunningham, QB 1998 1998 Randall Cunningham, OB 1998 Robert Smith, RB 1998 Mitch Berger, P 1998 Mitch Berger, P 1998 Randy Moss, WR 1998 Randy Moss, WR 1998 Randall Cunningham, QB 1998 Garv Anderson, K Iohn Randle, DT 1999 1999 Jeff George, QB Cris Carter, WR 1999 1999 Randy Moss, WR 1999 Cris Carter, WR 1999 Mitch Berger, P 1999 Moe Williams, RB 1999 John Randle, DT 2000 Daunte Culpepper, QB 2000 Gary Anderson, K 2000 Daunte Culpepper, QB 2000 Mitch Berger, P 2001 Randy Moss, WR 2001 Todd Bouman, QB 2002 Michael Bennett, RB 2002 Daunte Culpepper, QB 2002 Gary Anderson, K 2003 Corey Chavous, S 2003 Lance Johnstone, DE 2003 Brian Williams, CB 2004 Daunte Culpepper, QB 2004 Daunte Culpepper, QB 2004 Daunte Culpepper, QB 2004 Kevin Williams, DT 2004 Daunte Culpepper, QB 2005 Daunte Culpepper, QB 2005 Darren Sharper, S 2006 Ryan Longwell, K 2006 Cedric Griffin, CB 2007 Adrian Peterson, RB Adrian Peterson, RB 2007

HONOR OPPONENT

Off. @ Detroit, 9/23 Def vs San Francisco 9/8 **Off** vs. Green Bay, 9/28 Def. vs. Chicago, 10/19 Off. vs. New Orleans, 10/20 @ LA Rams. 9/20 **Off** Def. vs. LA Raiders, 11/8 Off @ Tampa Bay, 10/23 Def. vs. New Orleans, 12/4 Def. vs. New Orleans, 12/4 vs. Detroit, 10/8 Def. Def @ Detroit, 10/22 Off vs. LA Rams. 11/5 Def. vs. Atlanta, 12/10 Def. vs. Cincinnati, 12/25 Def. vs. Green Bay, 12/2 ∩ff vs. San Francisco, 9/15 Def. vs. Phoenix, 10/13 Off. vs. Tampa Bay, 11/3 Def. @ Green Bay, 9/6 Off. @ Cincinnati, 9/27 Def. @ Chicago, 11/2 @ Tampa Bay, 11/8 Def. Def. vs. Cleveland, 11/22 vs. Green Bay, 12/27 Def. Def. @ Chicago, 10/25 Off. vs. Miami, 9/25 S T @ Tampa Bay, 10/30 Off. vs. New Orleans, 11/6 Off. vs. Chicago, 12/1 Def. @ Buffalo, 12/10 Def. vs. San Francisco, 12/26 SТ vs. Detroit. 9/10 Def. @ Pittsburgh, 9/24 Def. vs. Green Bay, 11/5 Def. vs. Detroit, 9/1 Off. @ Atlanta, 9/8 vs. Green Bay, 9/22 Def Off. vs. Arizona, 12/1 Def. @ Detroit, 12/8 S.T. @ Arizona, 10/5 S T vs. Detroit. 9/20 Off. @ Chicago, 9/27 Off. @ Green Bay, 10/5 Off. @ Detroit, 10/25 S.T. vs. Cincinnati, 11/15 S.T. vs. Green Bay, 11/22 Off. vs. Green Bay, 11/22 Off. @ Dallas, 11/26 Off. vs. Chicago, 12/6 S.T. @ Baltimore, 12/13 Def vs. Tampa Bay, 10/3 Off vs. San Fran., 10/24 Off. @ Denver, 10/31 Off. @ Chicago, 11/14 Off. vs. San Diego, 11/28 S.T. vs. Green Bay, 12/20 S.T. @ NY Giants. 12/26 Def. vs. Detroit. 1/2/00 Off. vs. Tampa Bay, 10/9 S.T. vs. Buffalo, 10/22 Off. vs Carolina 11/19 S T vs. Detroit, 11/30 Off. vs. NY Giants, 11/19 Off. vs. Tennessee, 12/9 ∩ff vs. Green Bay, 11/17 Off. @ New Orleans, 12/15 S.T. vs. Miami, 12/21 Def. @ Green Bay, 9/7 Def. vs. Denver, 10/19 Def. vs. Detroit, 11/23 Off. vs. Dallas, 9/12 ∩ff vs. Chicago, 9/26 Off. @ New Orleans, 10/17 vs. Jacksonville, 11/28 Def. Off. @ Detroit, 12/19 vs. Green Bay, 10/23 Off Def. @ N.Y. Giants. 11/13 S.T. vs. Carolina, 9/17 Def. @ Detroit, 12/10 Off. @ Chicago, 10/14 Off. vs. San Diego, 11/4

PERFORMANCE

5/5 FGs, 2/2 PAT, 17 pts 10 tackles, 3 FF, FR, INT 16-of-25, 241 yds, 6 TD 6 tackles, 2.5 sacks 24-of-39, 361 yds, 3 TD 17-of-38, 285 yds, 3 TD 3 tackles, 2 sacks, 2 FF, PD 22-of-30, 335 yds, 3 TD 3 tackles, INT (TD), 5 PD 5 tackles, sack, INT (TD), PD 7 tackles, 3 sacks, INT, PD 6 tackles, 2 sacks, INT, FF, FR 7/7 FGs, 21 pts 5 tackles, 4 sacks, 2 FF, PD 5 tackles, 3.5 sacks, FR 3 tackles, sack, FF, FR (TD) 3 rec, 71 yds, TD, 46t lg 8 tackles, 2 sacks, 2 FF, FR 14 att, 127 vds, 2 TD, 55t lg 7 tackles, 2 sacks, 3 FF, FR 25-of-32, 318 vds, 4 TD 7 tackles, 2 INT (83t), 2 PD, FF 12 tackles 5 tackles, 3 INT (25t), 3 PD 2 tackles, 3 INT, 3 PD 7 tackles, 3.5 sacks 26-of-37, 326 yds, 3 TD, 44 lg 5/5 FG, 3/3 PAT, 48 lg, 18 pts 33-of-57, 420 yds, 3 TD, 59 lg 9 rec, 124 yds, 2TD (65t in OT) 5 tackles, sack, INT 2 tackles, 2 sacks, FF, FR 2/2 FG. 2/2 PAT. 8 pts 8 tackles, 2 INT (45t), 2 PD 6 tackles, sack, INT, 2 PD 4 tackles, 2 INT, 3 PD 15-of-26, 275 yds, 2 TD, 71 lg 3 tackles, 2 sacks, 2 FF 19-of-26, 238 vds, 4 TD 3 tackles, 2 sacks 2/2 FG, 2/2 PAT, 49 lg, 10 pts 5/5 FG, 2/2 PAT, 42 lg, 17 pts 16-of-25, 275 yds, 4 TD, 67t lg 20-of-32, 442 yds, 4 TD, 56t Ig 19 att, 134 yds, TD, 57t lg 4 punts, 55.8 avg, 2 in20, 66 lg, 4 KO TB 3 punts, 54.3 avg, 1 in20, 56 lg, 5 KO TB 8 rec, 153 yds, TD, 49t lg 3 rec, 163 yds, 3 TD, 56t lg 21-of-31, 349 yds, 4 TD, 64 lg 6/6 FG, 2/2 PAT, 46 lg, 20 pts 4 tackles, 2 sacks, FF, FR, PD 15-of-28, 250 yds, 3 TD, 80t lg 8 rec, 144 vds, 2 TD, 37t lg 12 rec, 204 yds, 44lg 11 rec, 136 yds, 2 TD, 34t lg 6 punts, 46.8 avg, 2 in20, 57 lg, 2 TB 1 KR, 85 yds, 85t lg 3 tackles, 2 sacks, FF 15-of-19, 231 yds, 2TD, 7 att, 35 yds, TD 3/3 FG, 2/2 PAT, 38 lg, 11 pts 22-of-29, 357 yds, 3TD, 53t lg 5 punts, 49.2 avg, 60 lg, 1 in20, 1 KO TB 10 rec, 171 yds, 3 TD, 57t lg 21-of-31, 348 yds, 4 TD, 73t lg, 131.5 PR 20 att, 130 yds, 62 lg, 26-of-36, 312 yds, 2 TD, 7att, 73 yds, 2 TD, 2pt. run 2/2 FG, 2/2 PAT, 53 lg, 8 pts 7 tackles, 2 INT, 2 PD 3 tackles, 1.5 sacks, INT (TD), 2 PD 4 tackles, 3 INT (1 TD), 3 PD 17-of-23, 242 yds, 5 TD, 63t lg, 147.1 PR 19-of-30, 360 yds, 2 TD, 63 lg, 127.1 PR; 5 att, 13 yds, 1 TD 26-of-37, 425 yds, 5 TD, 46 lg, 125.6 PR 6 tackles, 1 sack, FR (TD) 25-of-35, 404 yds, 3 TD, 82t lg, 126.4 PR 23-of-31, 280 yds, 2 TD, 29 lg, 123.1 PR 4 tackles, 3 INT, 5 PD, 1 TD 16-yard TD pass, 3/4 FG, 10 pts 3 tackles, FF, FR, INT, PD 20 att., 224 yds, 3 TD, 73t long 30 att., 296 yds, 3 TD, 64t long

COACHES

RECORDS

HISTORY

2007	Dwight Smith, S	Def.	@ N.Y. Giants, 11/25	6 tackles, 2 INT (1 TD), 2 PD
2007	Aundrae Allison, WR	S.T.	vs. Detroit, 12/2	3 KR, 144 yds, 104t long, 1 TD
2008	Antoine Winfield, CB	Def.	at New Orleans, 10/6	8 tackles, 4 TFL, 1 sack, 1FF, 1 FR, returned blocked FG for TD
2008	Adrian Peterson, RB	Off.	vs. Green Bay, 11/9	30 att., 192 yds, 1 TD, 29t long
2008	Jared Allen, DE	Def.	vs. Chicago, 11/30	9 tackles, 2.5 sacks, 2 QB hurries
2008	Tarvaris Jackson, OB	Off.	at Arizona, 12/14	11-of-17, 163 yds, 4 TD, 0 INT, 135.5 rating
2008	Ryan Longwell, K	S.T.	vs. N.Y. Giants, 12/28	2-for-2 FG, 50-yd game-winner, 2-2 PAT
2009	Chad Greenway, LB	Def.	at Detroit, 9/20	4 tackles, 2 INT, 1 FR
2009	Percy Harvin, WR/KR	S.T.	vs. San Francisco, 9/27	4 KOR, 180 yards, 101-yard TD
2009	Brett Favre, QB	Off.	vs. Green Bay, 10/5	24-of-31, 271 yards, 3 TD, 0 INT, 135.3 rating
2009	Brett Favre, QB	Off.	at Green Bay, 11/1	17-of-28, 244 yards, 4 TD, 0 INT, 128.6 rating
2009	Sidney Rice, WR	Off.	vs. Detroit, 11/15	7 rec., 201 yards, 28.7 avg., 56 lng
2009	Brett Favre, QB	Off.	vs. N.Y. Giants, 1/3/10	25-of-31, 316 yards, 4 TD, 0 INT, 148.7 rating
2010	Adrian Peterson, RB	Off.	vs. Detroit, 9/26	23 att., 160 yards, 2 TD, 80t Ing
2010	Percy Harvin, WR/KR	S.T.	vs. Dallas, 10/17	3 ret., 134 yards, 1 TD, 44.7 avg., 95t Ing
2010	Chris Kluwe, P	S.T.	vs. Arizona, 11/7	4 punts, 191 yards, 47.8 avg., 56 lng, 4 lnside 20
2010	Antoine Winfield, DB	Def.	@ Philadelphia, 12/28	9 tkls., 2 sacks, 1 TFL, 1 FF, 1 FR, returned FF/FR for TD
2011	Adrian Peterson, RB	Off.	vs. Arizona, 10/9/11	29 att., 122 yards, 3 TD, 24t Ing
2012	Blair Walsh, K	S.T.	vs. Jacksonville, 9/9/12	4-of-4 FGs, OT forcing 55-yard FG, GW 38-yard FG in OT
2012	Adrian Peterson, RB	Off.	vs. Arizona, 10/21/12	23 att., 153 yards, 1 TD, 27 Ing
2012	Adrian Peterson, RB	Off.	vs. Chicago, 12/9/12	31 att., 154 yards, 2 TD, 51 lng
2012	Blair Walsh, K	S.T.	at St. Louis, 12/16/12	5-of-5 FGs, Tied NFL record with 3 50+ yard FGs (50,53,51)
2012	Blair Walsh, K	S.T.	vs. Green Bay, 12/30/12	3-of-3 FGs, GW 29-yard FG to clinch a playoff berth
2013	Cordarrelle Patterson, WR/KF	R S.T.	vs. Green Bay, 10/27/13	NFL record 109-yard KOR TD, 5 KOR, 228 yards, 1 TD
2013	Blair Walsh, K	S.T.	vs. Green Bay, 11/24/13	4-of-4 FGs, Game tying 35-yard FG in OT
2014	Anthony Barr, LB	Def.	at Tampa Bay, 10/26/14	9 tkls., 1 sack, 1 FF, returned fumble 27 yards in OT for GW TD
2014	Adam Thielen, WR	S.T.	vs. Carolina, 11/30/14	Blocked punt and returned 30 yards for TD, 2 STT

September October December Dec./Jan. September . October

December December

November September September October

October November

December

December September

October

September November November October

September December

December

September . October

September November December November

VIKINGS ALL-TIME NFC PLAYERS OF THE MONTH MONTH

YEAR	PLAYER	HONOR
1986	Doug Martin, DE	Defense
1989	Keith Millard, DT	Defense
1992	Chris Doleman, DE	Defense
1993	Chris Doleman, DE	Defense
1994	Jack Del Rio, LB	Defense
1994	Anthony Parker, CB	Defense
1994	John Randle, DT	Defense
1994	Fuad Reveiz, K	Special Teams
1995	Warren Moon, QB	Offense
1996	John Randle, DT	Defense
1997	Jake Reed, WR	Offense
1997	John Randle, DT	Defense
1998	Randall Cunningham, QB	Offense
1998	Mitch Berger, P	Special Teams
1998	John Randle, DT	Defense
1999	Mitch Berger, P	Special Teams
1999	Cris Carter, WR	Offense
1999	John Randle, DT	Defense
2000	Robert Smith, RB	Offense
2000	Mitch Berger, P	Special Teams
2003	Daunte Culpepper, QB	Offense
2004	Daunte Culpepper, QB	Offense
2005	Chris Kluwe, P	Special Teams
2005	Darren Sharper, S	Defense
2009	Brett Favre, QB	Offense
2011	Jared Allen, DE	Defense
2012	Percy Harvin, KR	Special Teams
2012	Adrian Peterson, RB	Offense
2012	Blair Walsh, K	Special Teams
2013	Cordarrelle Patterson, WR/KR	Special Teams
2014	Everson Griffen, DE	Defense

VIKINGS ALL-TIME NFL ROOKIES OF THE MONTH

YEAR	PLAYER	HONOR	MONTH	
1997	Dwayne Rudd, LB	Defense	December	
1998	Randy Moss, WR	Offense	November	
2003	Kevin Williams, DT	Defense	December	
2007	Adrian Peterson, RB	Offense	September	
2007	Adrian Peterson, RB	Offense	October	
2009	Percy Harvin, WR	Offense	November	
2013	Cordarrelle Patterson, WR	Offense	December	

VIKINGS ALL-TIME NFL PLAYOFF PLAYERS OF THE WEEK

YEAR PLAYER 1997 Eddie Murrav. K 1998 Robert Griffith, S 1999 Robert Smith, RB 2000 Daunte Culpepper, QB 2004 Antoine Winfield, CB

HONOR

Special Teams Defense Offense Offense Defense

ROUND **OPPONENT/PERFORMANCE** Wild Card

Divisional

Wild Card

Divisional

Wild Card

@ NY Giants: 3-3 FG. 2-2 XP. 11 points vs. Arizona; 6 tackles, 2 interceptions vs. Dallas; 28 att., 140 yds., 3 rec., 58 yds, 1 TD vs. New Orleans; 17-31-302 yds., 3 TDs @ Green Bay; 13 tackles, 1 INT, 1 PD

KICKOFF

EXECUTIVES

COACHES

STAFF

PLAYERS

ROOKIES

VIKINGS ALL-TIME HONORS

NFL MVP

1971-Alan Page, DT (AP) 1975-Fran Tarkenton, QB (AP, NEA, PFW, TSN, Maxwell Club)

1998-Randall Cunningham, QB (Miller Lite, Maxwell Club)

2008-Adrian Peterson, RB (Maxwell Club) 2012-Adrian Peterson, RB (AP, Maxwell Club, PFW/PFWA)

ALL-PRO

- 1963-Tommy Mason, HB (AP, UPI, NEA) 1964-Mick Tingelhoff, C (AP, UPI) 1965-Mick Tingelhoff, C (AP, UPI) 1965-Mick Tingelhoff, C (AP, UPI, NEA) 1967-Mick Tingelhoff, C (UPI) 1967-Mick Tingelhoff, C (UPI)
- 1968-Mick Tingelhoff, C (AP, UPI, NEA); Carl Eller, DE (AP, UPI, NEA) 1969-Mick Tingelhoff, C (AP, UPI, NEA): Carl Eller,
- 1969-Mick Tingelhoff, L (AP, UPI, NEA); Carl Eller, DE (AP, UPI, NEA); Alan Page, DT (UPI) 1970-Alan Page, DT (AP, NEA, PFWA); Carl Eller, DE
- (AP, NEA, PFWA); Mick Tingelhoff, C (PFWA) (AP, NEA, PFWA); Mick Tingelhoff, C (PFWA) 1971–Alan Page, DT (AP, NEA, PFW); Carl Eller DE,
- (AP, NEA, PFW); Ron Yary, T (AP, NEA, PFW); Paul Krause, DB (NEA) 1972-Ron Yary, T (AP)
- 1973-Carl Eller, DE (PFWA, AP, NEA); John Gilliam, WR (NEA); Alan Page, DT (AP, PFWA); Fran Tarkenton, QB (NEA); Ron Yary, T (AP, PFWA, NEA)
- 1974-Alan Page, DT (PFWA, NEA, AP, PFW); Ed White, G (NEA); Ron Yary, T (PFWA, NEA, AP, PFW)
- 1975-Chuck Foreman, RB (AP, NEA, PFWA); Paul Krause, S (AP, PFWA); Alan Page, DT (AP, PFWA); Fran Tarkenton, OB (AP, NEA, PFWA); Ed White, G (NEA); Ron Yary, T (AP,
- NEA, PFWA) 1976-Ron Yary, T (AP, NEA, PFWA); Chuck
- Foreman, RB (NEA) 1980–Matt Blair, LB (AP)
- 1982-Doug Martin, DE (PFW)
- 1987-Joey Browner, S (AP, NEA, PFW, PFWA); Gary Zimmerman, T (AP, NEA, PFW, PFWA); Chris Doleman, DE (NEA)
- 1988-Joey Browner, S (AP, PFWA, PFW, CPFN, TSN, SI); Carl Lee, CB (AP, PFWA, PFW, CPFN, TSN); Keith Millard, DT (AP, PFWA, CPFN, TSN); Gary Zimmerman, T (AP, PFW, CPFN)
- 1989-Chris Doleman, DE (AP, CPFN, TSN, PFW); Keith Millard, DT (AP, TSN, SI, PFW); Joey Browner, S (CPFN); Randall McDaniel, G (CPFN)
- 1990–Joey Browner, S (AP, CPFN, TSN, PFW, PFW, FD, NEA); Randall McDaniel, G (AP, CPFN); Chris Doleman, DE (SI)
- 1991-Randall McDaniel, C (ÅP, NEA, TSN, PFW) 1992-Chris Doleman, DE (AP, FD, FN, PFW, TSN, UP); Randall McDaniel, C (AP, CPFN, FD, FN, PFW, NEA, TSN); Audray McMillian, CB (AP, CPFN, FD, PFW, UP); Gary Zimmerman, T (FN, NEA, UP); Todd Scott, S (FD, FN, UP); Harry Newsome, P (FN)
- 1993-Randall McDaniel, G (AP, CPFN, PFW, TSN, SI); John Randle, DT (AP, PFW, FD)
- 1994-Cris Carter, WR (AP, PFW, PFWA, CPFN, FD, TSN, SI, USA); Randall McDaniel, G (AP, PFW, PFWA, CPFN, FD, TSN, USA); John Randle, DT (AP, PFW, PFWA, CPFN, FD, TSN, USA); Fuad Reveiz, K (PFW, PFWA, FD, SI)
- 1995-Randall McDaniel, G (AP, CPFN, PFW, PFWA); John Randle, DT (AP, CPFN, PFW, PFWA, TSN) 1996-Cris Carter, WR (SI); Randall McDaniel, G
- (AP, CPFN, FD, PFWA, PFW, TSN, USA); John Randle, DT (AP, FD, PFW, PFWA, TSN, USA) 1997-Cris Carter, WR (USA); Randall McDaniel, G
- (TSN, USA); John Randle, DT (AP, PFW, CPFW, TSN); Todd Steussie, T (FD)
- 1999-Mitch Berger, P (PFW, CPFN, TSN); Cris Carter, WR (AP, FD, PFW, SI); Jeff Christy, C (PFW); Randall McDaniel, G (USA); Randy Moss, WR (USA); John Randle, DT (USA)
- 2000-Daunte Culpepper, OB (USA); Randy Moss, WR (AP, SI, PFW, CPFN, TSN, FD, USA)



Steve Hutchinson

2003-Matt Birk, C (TSN); Randy Moss, WR (AP, FD. PFW)

- 2004-Kevin Williams, DT (AP, PFW, TSN) 2005-Darren Sharper, S (PFW, SI, TSN)
- 2006-Steve Hutchinson, G (PFW, TSN), Kevin Williams, DT (AP, PFW, TSN)
- 2007-Steve Hutchinson, G (AP, PFW, TSN), Adrian Peterson, RB (TSN), Kevin Williams, DT (AP, PFW, TSN)
- 2008-Jared Allen, DE (AP), Steve Hutchinson, G (AP, TSN, PFW), Adrian Peterson RB (AP, TSN, PFW), Kevin Williams DT (AP)
- 2009-Jared Allen, DE (AP, PFW), Steve Hutchinson G (AP, PFW), Adrian Peterson RB (AP, PFW), Kevin Williams DT (AP, PFW)
- 2011-Jared Allen, DE (AP, PFW/PFWA, TSN) 2012-Adrian Peterson, RB (AP, PFW/PFWA); Blair Walsh, K (AP, PFW/PFWA); John Sullivan (PFW/PFWA)
- 2013-Cordarrelle Patterson, KR (AP, PFW/PFWA) Adrian Peterson, RB (AP)

ALL-NFC

- 1970-Mick Tingelhoff, C (AP); Carl Eller, DE (AP, UPI); Alan Page, DT (AP, UPI); Paul Krause, S (UPI)
- 1971-Carl Eller, DE (AP, UPI, TSN); Alan Page, DT (AP, UPI, TSN); Ron Yary, T (AP, UPI, TSN); Bob Grim, WR (UPI, TSN); Paul Krause, DB (UPI, TSN)
- 1972-Carl Eller, DE (TSN, AP); Paul Krause, DB (UPI, AP, TSN); Alan Page, DT (UPI, AP, TSN); Fran Tarkenton, QB (UPI, TSN); Ron Yary, T (UPI, AP, TSN)
- 1973-Carl Eller, DE (PFWA, AP, UPI, TSN); John Gilliam, WR (UPI, TSN); Paul Krause, S (UPI, TSN, AP, PFWA); Alan Page, DT (PFWA, AP, UPI, TSN); Ron Yary, T (AP, PFWA, TSN, UPI); Bobby Bryant, DB (PFWA)
- 1974-Chuck Foreman, RB (AP, UPI, TSN, PFW); Alan Page, DT (AP, UPI, TSN, PFW); Nate Wright, DB (PFW); Ron Yary, T (AP, UPI, TSN, PFW)
- 1975-Carl Eller, DE (AP, UPI); Chuck Foreman, RB (AP, UPI); Paul Krause, S (AP, UPI); Alan Page, DT (AP, UPI); Fran Tarkenton, OB (AP, UPI); Ed White, C (AP, UPI); Ron Yarv, T (AP, UPI)
- 1976-Sammy White, WR (UPI); Ron Yany, T (AP, UPI): Ed White, G (UPI); Fran Tarkenton, QB (UPI); Chuck Foreman, RB (AP, UPI); Alan Page, DT (AP, UPI)
- 1977-Matt Blair, LB (TSN); Chuck Foreman, RB (PFW, TSN); Alan Page, DT (UPI); Sammy White, WR (PFW); Ron Yary, T (UPI, PFW, TSN)
- 1978-Matt Blair, LB (UPI, PFW); Sammy White, WR (UPI)
- 1979-Ahmad Rashad, WR (UPI, PFW, SN); Matt Blair, LB (PFW)
- 1980-Matt Blair, LB (UPI); Ahmad Rashad, WR (UPI) 1981-Joe Senser, TE (UPI)
- 1982–Doug Martin, DE (UPI, PFW) 1986–Tommy Kramer, QB (UPI)
- 1986–Tommy Kramer, QB (UPI) 1987–Joey Browner, S (UPI, PFW, FN); Chris Doleman, DE (UPI, PFW, FN); Gary Zimmerman, T (UPI, PFW, FN); Steve Jordan, TE (UPI); Anthony Carter, WR (FN)

- 1988–Joey Browner, S (UPI); Carl Lee, CB (UPI); Gary Zimmerman, T (UPI)
- 1989-Chris Doleman, DE (UPI, PFW); Keith Millard, DT (UPI, PFW); Randall McDaniel, G (PFW); Joey Browner, S (PFW)
- 1990–Joey Browner, S (UPI, FN); Randall McDaniel, G (UPI); Carl Lee, CB (FN); Henry Thomas, DT (FN)
- 1993-Randall McDaniel, G (UPI, FN); John Randle, DT (UPI, FN); Chris Doleman, DE (UPI)
- 1994-Cris Carter, WR (FN, UPI); Randall McDaniel, G (FN, UPI); John Randle, DT (FN, UPI); Fuad Reveiz, K (FN, UPI); Jack Del Rio, LB (FN)
- 1995-Randall McDaniel, G (FN, UPI), David Palmer, PR (FN), John Randle, DT (FN, UPI)
- 1996–Randall McDaniel, G (UPI, FN); John Randle, DT (UPI)
- 1997-Cris Carter, WR (FN); Randall McDaniel, G (PFW, FN); David Palmer, PR (PFW); John Randle, DT (PFW, FN, USA); Todd Steussie, T (PFW, FN)
- 1998-Gary Anderson, K (FN, PFW); Jeff Christy, C (FN, PFW); Randall Cunningham, DB (FN, PFW); Randall MCDanie, G (FN, PFW); Randy Moss, WR (FN, PFW); John Randle, DT (FN, PFW); Dwayne Rudd, LB (FN); Todd Steussie, T (PFW)
- 1999-Mitch Berger, P (PFW); Cris Carter, WR (PFW); Jeff Christy, C (PFW) 2000-Matt Birk, C (PFW, FN); Daunte Culpepper,
- 2000-Matt Birk, C (PFW, FN); Daunte Culpepper QB (PFN); Randy Moss, WR (CPFW,FN); Robert Smith, RB (PFW, FN)
- 2002-Randy Moss, WR (PFW)
- 2003-Matt Birk, C (PFW); Randy Moss, WR (PFW) 2004-Daunte Culpepper, QB (PFW); Kevin Williams, DT (PFW)
- 2005-Koren Robinson, KR (PFW); Darren Sharper, S (PFW)
- 2006-Steve Hutchinson, G (PFW), Pat Williams, DT (PFW)
- 2007-Matt Birk, C (PFW), Steve Hutchinson, G (PFW), Adrian Peterson, RB (PFW), Darren Sharper, S (PFW), Kevin Williams, DT (PFW), Pat Williams, DT (PFW)
- 2008-Steve Hutchinson, G (PFW), Adrian Peterson, RB (PFW), Kevin Williams, DT (PFW), Antoine Winfield, CB (PFW)

2009-Adrian Peterson, RB (PFW) 2010-Adrian Peterson, RB (PFW) 2011-Jared Allen, DE (PFW)

NFL COACH OF THE YEAR

1969-Bud Grant (AP, PFW, TSN) 1992-Dennis Green (Washington Touchdown Club) 1998-Dennis Green (SL Maxwell Club)

NFC COACH OF THE YEAR

1992-Dennis Green, (UPI, CPFN)

BERT BELL AWARD (PLAYER OF THE YEAR)

1975-Fran Tarkenton, QB 1998-Randall Cunningham, QB 2008-Adrian Peterson, RB 2012-Adrian Peterson, RB

NFL OFFENSIVE PLAYER OF THE YEAR

1975-Fran Tarkenton, QB (PFW) 1998-Randall Cunningham, QB (CPFW) 2012-Adrian Peterson, RB (AP, PFW/PFWA)

NFL DEFENSIVE PLAYER OF THE YEAR

1971-Alan Page, DT (PFW) 1973-Alan Page, DT (PFW) 1989-Keith Millard, DT (AP, PFW)

NFC PLAYER OF THE YEAR

1974–Chuck Foreman (TSN) 1975–Fran Tarkenton (TSN) 1998–Randall Cunningham, QB (FN)

NFC DEFENSIVE PLAYER OF THE YEAR

1992–Chris Doleman, DE (UPI) 2011– Jared Allen, DE (TSN)

NFL LINEMAN OF THE YEAR 1973-Alan Page, DT (PFWA)

NFL COMEBACK PLAYER OF THE YEAR

1986-Tommy Kramer, QB (PFW) 2012-Adrian Peterson, RB (PFW/PFWA)

ROOKIES

RECORDS

PLAYOFF RECORDS

HISTORY

EXTRA POINTS

KICKOFF

COACHES

PLAYOFF RECORDS

EXTRA POINTS

NEL BOOKIE OF THE VEAR

1963-Paul Flatley, WR (AP, UPI, NEA, TSN) 1973-Chuck Foreman, RB (AP, PFWA) 1976-Sammy White, WR (AP, PFWA) 1998-Randy Moss, WR (TSN, FN, PFW, SI) 2007-Adrian Peterson, RB (TSN, PFW, SI) 2009-Percy Harvin, WR/KR (Pepsi) 2014-Teddy Bridgewater, QB (Pepsi)

NFL OFFENSIVE ROOKIE OF THE YEAR

1973-Chuck Foreman, RB, (PFW) 1976-Sammy White, WR, (PFW, PD) 1998-Randy Moss, WR (AP, FD, CPFW) 2007-Adrian Peterson, RB (AP, PFW) 2009-Percy Harvin, WR/KR (AP, PFW)

NFL DEFENSIVE ROOKIE OF THE YEAR 1994-Dewayne Washington, CB (PFN)

WALTER PAYTON AWARD-

NFL MAN OF THE YEAR

1999-Cris Carter 2010-Madieu Williams

NFL ALUMNI PLAYERS OF THE YEAR

1988-Anthony Carter (WR), Joey Browner (DB) 1992-Randall McDaniel (OL) 1994-Cris Carter (WR) 1998-Gary Anderson (ST), Randall Cunningham

(QB), Randy Moss (WR), John Randle (DL) 2000-Cris Carter (WR), Daunte Culpepper (QB) 2006-Steve Hutchinson (OL) 2008-Adrian Peterson (RB) 2009-Steve Hutchinson (OL), Jared Allen (DL)

NFL ALUMNI CAREER ACHIEVEMENT AWARD

1995-Alan Page

NFC ROOKIE OF THE YEAR

1973-Chuck Foreman, RB (Wheaties, TSN) 1976-Sammy White, WR (UPI, TSN, NEA) 1998-Randy Moss, WR (PFWA)

NFC OFFENSIVE ROOKIE OF THE YEAR

1998-Randy Moss, WR (PFWA)

1.000 YARD CLUB

(For the outstanding blocker in the NFL) 1969-Mick Tingelhoff, C 1975-Ron Yarv, T

GOLDEN TOE AWARD

1994- Fuad Reveiz 1998- Gary Anderson 2012-Blair Walsh

PRO BOWL PLAYERS

- 1961-Hugh McElhenny, HB; Jerry Reichow, E 1962-Tommy Mason, HB
- 1963-Tommy Mason, HB; Grady Alderman, T; Rip
- Hawkins, LB 1964-Tommy Mason, HB; Grady Alderman, T; Mick Tingelhoff, C; Fran Tarkenton, QB, Bill Brown, RB
- 1965-Grady Alderman, T; Bill Brown, FB; Fran Tarkenton, QB; Mick Tingelhoff, C
- 1966-Paul Flatley, E; Grady Alderman, T; Milt Sunde, C; Mick Tingelhoff, C
- 1967-Mick Tingelhoff, C; Grady Alderman, T; Bill Brown, FB

1968-Mick Tingelhoff, C; Bill Brown, FB; Carl Eller, DE; Jim Marshall, DE; Alan Page, DT

1969-Carl Eller, DE; Joe Kapp, QB; Paul Krause,

VIKINGS PRO BOWL HONOREES

1989-99

1968-76

1993-00

1971-77

1985-90

1977-82 1987-90, '92-93

1964-69

1968-71, '73-74 1969, '71-75 1986-91 1993-98

2007-10, '12-13

2000-01, '03-04, '06-07 2004 '06-10

MOST PRO BOWL SEASONS

11	Randall McDaniel, G
9	Alan Page, DT
8	Cris Carter, WR
7	Ron Yary, T
6	Joey Browner, S
6	Matt Blair, LB
6	Chris Doleman, DE
6	Carl Eller, DE
6	Paul Krause, S
6	Steve Jordan, TE
6	John Randle, DT
6	Mick Tingelhoff, C
6	Matt Birk, C
6	Kevin Williams, DT
6	Adrian Peterson, RB



Iohn Gilliam

S; Gary Larsen, DT; Jim Marshall, DE; Alan Page, DT; Gene Washington, WR; Mick Tingelhoff, C

- 1970-Fred Cox, K; Carl Eller, DE; Karl Kassulke, S; Gary Larsen, DT; Dave Osborn, HB; Alan Page, DT; Gene Washington, WR
- 1971-Carl Eller, DE; Alan Page, DT; Paul Krause, DB; Ron Yary, T; Bob Grim, WR
- 1972-John Gilliam, WR; Paul Krause, DB; Alan Page, DT; Ron Yary, T
- 1973-Chuck Foreman, RB; John Gilliam, WR; Paul Krause, S: Alan Page, DT: leff Siemon, LB: Ron Yary, T; *Carl Eller, DE
- 1974-Carl Eller, DE: Chuck Foreman, RB: John Gilliam, WR; Paul Krause, S; Alan Page, DT; *Fran Tarkenton, QB; Ron Yary, T
- 1975-Bobby Bryant, DB; Chuck Foreman, RB; John Gilliam, WR; Paul Krause, S; Alan Page, DT; Jeff Siemon, LB; *Fran Tarkenton, QB; Ed White, G; Ron Yary, T
- 1976-Jeff Siemon, LB; Ed White, G; Ron Yary, T; Sammy White, WR; *Chuck Foreman, RB; *Fran Tarkenton, QB; *Alan Page, DT
- 1977-Matt Blair, LB; Chuck Foreman, RB; Jeff Siemon, LB; Ed White, G; Sammy White, WR; Ron Yary, T
- 1978-Matt Blair, LB; Ahmad Rashad, WR
- 1979-Matt Blair, LB: Ahmad Rashad, WR
- 1980-Matt Blair, LB: Ahmad Rashad, WR 1981-Matt Blair, LB; Ahmad Rashad, WR; * loe Senser, TE
- 1982-Matt Blair, LB
- 1984-Jan Stenerud, K
- 1985-Joey Browner, special teams
- 1986-Tommy Kramer, QB; Joey Browner, S; Steve Jordan, TE
- 1987-Joey Browner, S; Chris Doleman, DE; Scott Studwell, LB; Anthony Carter, WR; Steve Jordan, TE; Gary Zimmerman, T
- 1988-Joey Browner, S; Chris Doleman, DE; Carl Lee CB: Keith Millard DT: Scott Studwell LB: Anthony Carter WR: Steve Jordan TE: Wade Wilson OB Gary Zimmerman T
 - MOST PRO BOWL STARTS
 - 11 Randall McDaniel, G 7 Alan Page, DT Ron Yarv, T 7 6 John Randle, DT 5 Chris Doleman, DE 1987-90, '92

VIKINGS PRO BOWL MVPs

Fran Tarkenton, QB	1964
Ahmad Rashad, WR	1978
Randy Moss, WR	1999
Adrian Peterson, RB	2007
Kyle Rudolph, TE	2012

1989-99	
1968-71, '73-75	
1971-77	
1993-98	

1989-Joey Browner, S; Chris Doleman, DE; Carl Lee, CB: Keith Millard, DT: Steve lordan, TE: Randall McDaniel, G: Garv Zimmerman, T

- 1990-Joey Browner, S; Chris Doleman, DE; Carl Lee, CB; Steve Jordan, TE; Randall McDaniel, G 1991-Steve Jordan, TE; Randall McDaniel, G; Henry
- Thomas, NT 1992-Chris Doleman, DE; Randall McDaniel, G; *Audray McMillian, CB; Todd Scott, S; Henry Thomas, DT; Gary Zimmerman, T
- 1993-Cris Carter, WR; Chris Doleman, DE; Randall McDaniel, G; John Randle, DT
- 1994-Cris Carter, WR; Jack Del Rio, LB; Randall McDaniel, G; Warren Moon, QB; John Randle, DT; Fuad Reveiz, K
- 1995-Cris Carter, WR: Randall McDaniel, G: Warren Moon QB; John Randle, DT
- 1996-Cris Carter, WR; Randall McDaniel, G; John Randle, DT
- 1997-Cris Carter, WR; Randall McDaniel, G; John Randle, DT; Todd Steussie. 1
- 1998-Gary Anderson, K; Cris Carter, WR; Jeff Christy, C; Randall Cunningham, QB; *Ed McDaniel, LB; Randall McDaniel, G; Randy Moss, WR; John Randle, DT; Robert Smith, RB; Todd Steussie, T
- 1999-Mitch Berger, P; Cris Carter, WR; Jeff Christy, C; Randall McDaniel, G; Randy Moss, WR
- 2000-Matt Birk, C; Cris Carter, WR; Daunte Culpepper, QB; Robert Griffith, S; *Randy Moss, WR; *Robert Smith, RB; Korey Stringer, T
- 2001-*Matt Birk, C; Byron Chamberlain, TE 2002-Michael Bennett, RB; *Randy Moss, WR
- 2003-Matt Birk, C; Corey Chavous, S;
- Daunte Culpepper, QB; *Randy Moss, WR 2004–Matt Birk, C; Daunte Culpepper, QB; Kevin
- Williams, DT 2005-Koren Robinson, KR; Darren Sharper, S
- 2006-Matt Birk, C; Steve Hutchinson, C; Kevin Williams, DT; Pat Williams, DT
- 2007-Matt Birk, C; Steve Hutchinson, G; Adrian Peterson, RB; Tony Richardson, FB; Darren Sharper, S; Kevin Williams, DT; Pat Williams,
- ΠT 2008-Jared Allen, DE; Steve Hutchinson, G; Adrian Peterson, RB; Kevin Williams, DT; Pat Williams, DT: Antoine Winfield, CB
- 2009-Jared Allen, DE; Heath Farwell, LB; *Brett Favre, QB; *Percy Harvin, WR/KR; Steve Hutchinson, G; *Bryant McKinnie, T; Adrian Peterson, RB: *Sidney Rice, WR: *Kevin Williams. DT: *Antoine Winfield. DB
- 2010-*E.I. Henderson, LB: Adrian Peterson, RB: *Kevin Williams, DT: Antoine Winfield, CB
- 2011-Jared Allen, DE; Chad Greenway, LB 2012-Jared Allen, DE; Jerome Felton, FB; Chad Greenway, LB; Matt Kalil, T; Adrian Peterson,
- RB; Kyle Rudolph, TE; Blair Walsh, K 2013-Cordarrelle Patterson, KR; *Adrian Peterson, RB

Bold - Starter

*Did not play AP-Associated Press; CPFN-College & Pro Football Newsweekly; FD-Football Digest; FN-Football News; NEA-Newspaper Enterprise Assoc.; PFW-Pro Football Weekly; PFWA-Pro Football Writers of America; SI-Sports Illustrated; TSN-The Sporting News; UPI-United Press International; USA-USA Today

2012

COACH: LESLIE FRAZIER

USUAL STARTERS (GAMES STARTED)

RECORD: 10-6

	Minn.	0nn.
1/5/13L 10-24at Green B	ay	71,548
Playoffs	,	
12/30W 37-34vs. Green E	3ay	
12/23W23-6at Houstor	n	71,688
12/16W 36-22at St. Loui	s	
12/9W21-14vs. Chicago	,	
12/2L 14-23 at Green B	ay	
11/25L 10-28at Chicago		
11/11W34-24vs. Detroit		64,059
11/4 20-30 at Seattle	, 	67,584
10/25L 17-36vs. Tampa	Bay	60,860
10/21W21-14vs. Arizona		
10/14L26-38at Washin	gton	
	see	
9/30W 20-13 at Detroit.		
9/23 W 24-13 vs. San Fra	ancisco	
9/16L 20-23at Indiana	polis	
9/9W26-23 (OT) vs. Jacksor	1VIIIe	

	Minn.	Opp.
Total First Downs		
Rushing		82
Passing		
Penalty		
3rd Down: Made/Att		
3rd Down Pct		
4th Down: Made/Att	7/11 .	11/20
4th Down Pct	63.6% .	
Possession Avg.		
Total Net Yards		5600
Avg. Per Game		350.0
Total Plays		1083
Avg. Per Play		5.2
Net Yards Rushing		
Avg. Per Game		
Total Rushes		
Net Yards Passing		
Avg. Per Game		
Sacked/Yards Lost		
Gross Yards		4192
Attempts/Completions	483/300 .	612/391
Completion Pct.		63.9%
Had Intercepted		
Punts/Average	72/45.0 .	76/44.0
Net Punting Avg.		
Penalties/Yards		111/949
Fumbles/Ball Lost		23/12
Touchdowns		
Rushing		
Passing		
Returns	5 .	1

Score by Periods	Q1 101	Q2 112	Q3 74	Q4 89	0T 3		
OPPONENTS		60	104	77	107	0	348
Scoring TD	Ru	Pa	Rt	K-PAT	FG	2Pt	PTS
B. Walsh0	0	0	0	36/36	35/38	0	141
A. Peterson 13	12	1	0	0/0	0/0	1	80
K. Rudolph9	0	9	0	0/0	0/0	1	56
P. Harvin5	1	3	1	0/0	0/0	0	30
M. Jenkins2	0	2	0	0/0	0/0	0	12
C. Ponder2	2	0	0	0/0	0/0	0	12
H. Smith2	0	0	2	0/0	0/0	0	12
J. Wright2	0	2	0	0/0	0/0	0	12
S. Burton 1	0	1	0	0/0	0/0	0	6
M. Sherels1	0	0	1	0/0	0/0	0	6
E. Griffen 1	0	0	1	0/0	0/0	0	6
T. Gerhart 1	1	0	0	0/0	0/0	0	6
VIKINGS39	16	18	5	36/36	35/38	2	379
OPPONENTS39	10	28	1	33/35	25/30	3	348
Field Goals		1-19	20-29	30-39	40-49	50+	
B. Walsh		0/0	10/10	8/9	7/9	10/10	
VIKINGS		0/0	10/10	8/9	7/9	10/10	

B. Walsh 0/0	10/10	8/9	7/9	10/10	
VIKINGS0/0	10/10	8/9	7/9	10/10	
OPPONENTS1/1	5/5	5/6	10/12	4/6	

Walsh: (20G, 42G, 55G, 38G) (51G, 29G) (52G) (49G, 27G, 46WL) (42G, 36G, 26G) (20G, 27G, 27G, 37G) () (51G) (36G, 55G) (48G, 23G, 23G, 33G) (40G, 30B) (42WR) () (50C, 38C, 42C, 53C, 51C) (56C, 41C, 39C) (54C, 37C, 29C) Opponents: (19G, 26G, 47G) (26G, 45G, 53G) (29G, 43B, 29G) (40G, 31G) () (50G)

(47WR) (28G, 40G, 38G) (40G) (41G) (47G, 39B, 46G) (30G, 53WR, 47G, 31G) () (57WR) (51G, 40G)

LT Matt Kali LG Charlie Jo C John Sulliv RG Brandon RT Phil Loac TE Kyle Rud TE Rhett Ell FB Jerome S WR Jerome S WR Percy H QB Christian RB Adrian P BOLD/Purpl	hnsor an (16 Fusco Iholt (Iolph (ison (7 elton Simps arvin (Pond eterso) (16) (16) (16) (7) (7) (7) (7) (7) (10) 8) er (16) on (16)	2r	DT Kevin Williams (16) DT Letroy Guion (15) DE Brian Robison (15) LB Japer Brinkley (15) LB Erin Henderson (10) LB Chad Greenway (16) CB Antoine Winfield (15) CB Chris Cook (10) SS Jamarca Sanford (13) FS Harrison Smith (16)							
Rushing			Att.	Yds.	Avg.	Long	Т	D			
A. Peterson				2,097	6.0	82t	1				
C. Ponder				253	4.2	29		2			
T. Gerhart				169	3.4	22		1			
P. Harvin J. Wright				96 11	4.4 5.5	20 8		1 D			
J. wright M. Asiata				9	5.5 3.0	5		נ			
I. Webb				-1	-1.0	-1		5			
TEAM				2634	5.4	82t	1				
OPPONENTS.				1692	4.0	76t	1				
Receiving			No.	Yds	Avg	Long	т				
P.Harvin K. Rudolph				677 493	10.9 9.3	45 29		3			
M. Jenkins				493	9.3	29 32		2			
A. Peterson				217	5.4	20		1			
J. Simpson				274	10.5	33		0			
J. Wright				310	14.1	65		2			
T. Gerhart				155	7.8	21		0			
D. Aromashod				182	16.5	31		0			
J. Carlson				43	5.4	14		0			
R. Ellison				65	9.3	29		0			
S. Burton I. Felton				35	7.0	13		1			
A. Reisner				35 13	11.7 13.0	17 13		0 0			
M. Asiata				2	2.0	2		0			
C. Ponder				-15	-15.0	-15		0			
TEAM				2935	9.8	65	1				
OPPONENTS.			391	4192	10.7	73	2	8			
Punting C.Kluwe	No.	Yds 3237	Avg 45.0	Net 39.7	TB 2	In 18	Lg 59	B 0			
TEAM		3237	45.0	39.7	2	18	59	0			
OPPONENTS.		3344	44.0	40.0	1	28	65	Ö			
Punt Returns			Ret	FC	Yds	Avg	Lon				
M.Sherels				27	287	9.0	77				
OPPONENTS				27 12	287 341	9.0 8.3	77 3				
Kickoff Retur	ns		No.	Yds	Avg	Long	т	D			
P. Harvin				574	35.9	105t		1			
M. Sherels				422	26.4	41		0			
J. Robinson				61	20.3	24		0			
M. Asiata				55	18.3	22		0			
C. Ballard				12	6.0	8		0			
A. Jefferson J. Felton				20	20.0	20		0 0			
J. Feiton D. Reed				16 10	16.0 10.0	16 10		U 0			
K. Rudolph				10	10.0	10		U 0			
R. Ellison				0	0	0		0			
				1171	26.6	105t		1			
I EAIM											

Tackles - Greenway (191), H. Smith (129), J. Brinkley (117), E. Henderson (112), A. Winfield (110).

Sacks - J. Allen (12.0), B. Robison (8.5), E. Griffen (8.0), C. Greenway (3.0), E. Henderson (3.0), L. Guion (2.0), K. Williams (2.0), F. Evans (2.0), C. Cook (1.0), C. Ballard (1.0), H. Smith (1.0), A. Winfield (0.5)

Interceptions, TDs - H. Smith (3,2), A. Winfield (3,0), J. Robinson (2,0), C. Greenway (1,0), E. Griffen (1,1).

Fumbles Lost - C. Ponder 5, T. Gerhart 2, A. Peterson 2, P. Harvin 1, J. Simpson 1 Total: 11

Opponent Fumble Recoveries - C. Greenway 2, E. Griffen 2, J. Sanford 2, K. Williams 2, A. Jefferson 1, B. Robison 1, H. Smith 1, A. Winfield 1, Total: 13

PassingAtt	Cmp	Yds	Cmp%	Yds/Att	TD	TD%	Int	Int%	Long	Sack	Lost	Rating
C.Ponder 483	300	2935	62.1%	6.1	18	3.7%	12	2.5%	65	32	184	81.2
TEAM 483	300	2935	62.1%	6.1	18	3.7%	12	2.5%	65	32	184	81.2
OPPONENTS612	391	4192	63.9%	6.8	28	4.6%	10	1.6%	73	44	284	92.3

VIKINGS TEAM GUIDE | 272

EXTRA POINTS

HISTORY

COACHES

KICKOFF

RECORDS

PLAYOFF RECORDS

COACH: LESLIE FRAZIER

		D:		

KICKOFF

EXECUTIVES

COACHES

STAFF

PLAYERS

ROOKIES

2014 SEASON

RECORDS

PLAYOFF RECORDS

9/8L24-34	. at Detroit	
9/15L 30-31	. at Chicago	
9/22L 27-31		
9/29W34-27	.vs. Pittsburgh (London) .	
10/13L 10-35	.vs. Carolina	
10/21L7-23	. at New York Giants	
10/27L	.vs. Green Bay	
11/3L 23-27	. at Dallas	
11/7W 34-27	.vs. Washington	
11/17L20-41	. at Seattle	
11/24T 26-26 (OT)	. at Green Bay	
12/1 W 23-20 (OT)	.vs. Chicago	
12/8L26-29	. at Baltimore	
12/15W 48-30	.vs. Philadelphia	
12/22L14-42	. at Cincinnati	61,555
12/29W14-13	.vs. Detroit	

			Minn		Op	D .
Total First Downs						
Rushing						01
Passing						
Penalty						
3rd Down: Made/Att						
3rd Down Pct						
4th Down: Made/Att						
4th Down Pct.						
Possession Avg						
Total Net Yards						
Avg. Per Game						
Total Plays						
Avg. Per Play						
Net Yards Rushing						
Avg. Per Game						
Total Rushes						
Net Yards Passing						
Avg. Per Game						
Sacked/Yards Lost .						
Gross Yards						
Attempts/Completion						
Completion Pct						
Had Intercepted						
Punts/Average						
Net Punting Avg						
Penalties/Yards						
Fumbles/Ball Lost						
Touchdowns						
Rushing						
Passing						
Returns						
Score by Periods	Q1	Q2	Q3	04	ОТ	P
VIKINGS		108	85	110	6	3
00001151155						

VIKINGS		87	108	85	110	6		
OPPONENTS			125	114	133	3		
						-		-
Scoring TD	Ru	Pa	Rt	K-PAT	FG	2Pt	PTS	
B. Walsh0	0	0	0	43/44	26/30	0	121	
A. Peterson 11	10	1	0	0/0	0/0	0	66	
C. Patterson9	3	4	2	0/0	0/0	0	54	
G. Jennings4	0	4	0	0/0	0/0	0	24	
C. Ponder4	4	0	0	0/0	0/0	0	24	
K. Rudolph3	0	3	0	0/0	0/0	0	18	
M. Asiata3	3	0	0	0/0	0/0	0	18	
J. Wright3	0	3	0	0/0	0/0	0	18	
T. Gerhart2	2	0	0	0/0	0/0	0	12	
M. Cassel1	1	0	0	0/0	0/0	0	6	
R. Ellison1	0	1	0	0/0	0/0	0	6	
B. Robison 1	0	0	1	0/0	0/0	0	6	
J. Carlson1	0	1	0	0/0	0/0	0	6	
J. Simpson1	0	1	0	0/0	0/0	0	6	
M. Sherels1	0	0	1	0/0	0/0	0	6	
VIKINGS45	23	18	4	43/44	26/30	0	391	
OPPONENTS57	14	37	6	53/53	27/29	0	480	
Field Goals		1-19	20-29	30-39	40-49	50+		
B. Walsh			7/7	12/12	5/6	2/5		
VIKINGS			7/7	12/12	5/6	2/5		
OPPONENTS		0/0	10/10	8/8	6/7	3/4		

Walsh: (52G) (28G, 28G, 22G) (43G, 30G) (54G, 37G, 44WL) (22G) (53SH) (36 G) (23G) (23G) (39G, 40G) (32G, 45G) (36G, 47G, 29G, 35G) (32G, 30G, 57WL, 34G) (39G, 40G) (55WL, 21G, 38G) ()()

Opponents: (33G, 42G) (20G) (38G) (26G, 28G) () (35G, 23G, 36G) (30G, 20G, 45G) (41G, 44G) (20G, 40G) (50G, 26G) (27G, 20G) (30G, 40G, 66SH, 47WR) (35G, 51G, 33G) () (25G, 53G)

USUAL STARTERS (GAME OFFENSE	ES ST	ARTED)	FENSE			
WR Jerome Simpson (8)				llen (16)	
			Jareu A	Alliam) c (1E)	
LT Matt Kalil (16)			Keviri v	Nilliam:	5 (15)	
LG Charlie Johnson (15)			Letroy	Guion (13) (1C)	
C John Sullivan (16)				obison		
RG Brandon Fusco (15)		LB	Marvin	Mitchel	I (IU)	
RT Phil Loadholt (15)				nderson		
TE Kyle Rudolph (8)		LB	Lhad L	reenwa	y (16)	
TE John Carlson (8)				binson	(10)	
FB Jerome Felton (9)		LB	Chris C	оок (11)	(47)	
WR Greg Jennings (15)		55	Jamarc	a Sanfo	ing (13)	
QB Christian Ponder (9) RB Adrian Peterson (14)		F5	Anurev	v Sende	ju (10)	
BOLD/Purple= Pro Bowle	r					
Rushing A	Att.	Yds.	Avg.	Long	тр	
A. Peterson2	79	1266	4.5	78t	10	
T. Gerhart		283	7.9	41t	2	
M. Asiata		166	3.8	39	3	
C. Patterson		158	13.2	50t	3	
C. Ponder		151	4.4	19t	4	
M. Cassel		57	3.2	13	1	
TEAM 4		2081	4.9	78t	23	
OPPONENTS 4	127	1692	4.0	76t	14	
	No.	Yds 804	Avg	Long	TD 4	
G. Jennings			11.8	70t		
J. Simpson		726	15.1	51	1	
C. Patterson	. 45	469	10.4	79t	4	
J. Carlson	32	344	10.8	30	1	
K. Rudolph	. 30	313	10.4	31t	3	
A. Peterson	29	171	5.9	22	1	
J. Wright		434	16.7	42	3	
T. Gerhart		88	6.8	13	Ő	
C. Ford		133	12.1	37	0	
J. Felton		37	6.2	11	0	
R. Ellison		5/	12.2	17	1	
R. Ellison J. Webb		33	6.6	17	0	
M. Asiata		13	2.6	8	0	
J. Banyard		11	11.0	11	0	
Z. Line		8	8.0	8	0	
TEAM		3645	11.2	79t	18	
OPPONENTS	419	4872	11.6	80t	37	
Punting No. Yds	Avg	Net	ТВ	In		B 0
J. Locke	44.2	39.2	3	23		
TEAM75 3316 OPPONENTS77 3325	44.2 43.2	39.2 37.8	3 4	23 27		0 0
	Ret	FC	Yds			
M.Sherels		PL 27	Yas 335	Avg 15.2	Long 86t	
		2/			86t N	
C. Patterson			0	0.0		
TEAM OPPONENTS		28 20	335 318	15.2 8.8	86t 93t	
	No	Vele	Δ	long	TD	
Kickoff Returns	No.	Yds	Avg	Long	TD	
Kickoff Returns I C. Patterson	43	1393	32.4	109t	2	
Kickoff Returns I C. Patterson T. Gerhart	43	1393 106	32.4 15.1	109t 20	2	
Kickoff Returns I C. Patterson T. Gerhart M. Asiata	. 43 7 2	1393 106 28	32.4 15.1 14.0	109t 20 20	2 0 0	
Kickoff Returns I C. Patterson T. Gerhart M. Asiata J. Felton	. 43 7 2 2	1393 106 28 22	32.4 15.1 14.0 11.0	109t 20 20 13	2 0 0	
Kickoff Returns I C. Patterson T. Gerhart M. Asiata J. Felton	.43 7 2 2 2	1393 106 28 22 17	32.4 15.1 14.0 11.0 8.5	109t 20 20 13 15	2 0 0 0	
Kickoff Returns I C. Patterson T. Gerhart M. Asiata J. Felton C. Ford C. Ford	. 43 7 2 2 2 2	1393 106 28 22	32.4 15.1 14.0 11.0	109t 20 20 13	2 0 0	
Kickoff Returns I C. Patterson T. Gerhart M. Asiata J. Felton C. Ford	. 43 7 2 2 2 2	1393 106 28 22 17	32.4 15.1 14.0 11.0 8.5	109t 20 20 13 15	2 0 0 0	
Kickoff Returns I C. Patterson. T. Gerhart. M. Asiata J. Felton. J. Carlson. S. Floyd.	.43 7 2 2 2 2 2	1393 106 28 22 17 13	32.4 15.1 14.0 11.0 8.5 6.5	109t 20 20 13 15 12	2 0 0 0 0	
Kickoff Returns I C. Patterson	.43 7 2 2 2 2 2 2 2 2	1393 106 28 22 17 13 9	32.4 15.1 14.0 11.0 8.5 6.5 4.5 21.0	109t 20 20 13 15 12 9 21	2 0 0 0 0 0	
Kickoff Returns I C. Patterson	.43 7 2 2 2 2 2 2 1	1393 106 28 22 17 13 9 21 9	32.4 15.1 14.0 11.0 8.5 6.5 4.5 21.0 9.0	109t 20 20 13 15 12 9 21 9	2 0 0 0 0 0 0 0 0	
Kickoff Returns I C. Patterson	.43 7 2 2 2 2 2 1 1	1393 106 28 22 17 13 9 21 9 9	32.4 15.1 14.0 11.0 8.5 6.5 4.5 21.0 9.0 9.0	109t 20 20 13 15 12 9 21 9 9 9		
Kickoff Returns I C. Patterson	.43 7 2 2 2 2 1 1 1	1393 106 28 22 17 13 9 21 9 21 9 7	32.4 15.1 14.0 11.0 8.5 6.5 4.5 21.0 9.0 9.0 7.0	109t 20 20 13 15 12 9 21 9 9 7		
Kickoff Returns I C. Patterson	.43 7 2 2 2 2 1 1 1 1	1393 106 28 22 17 13 9 21 9 21 9 7 6	32.4 15.1 14.0 11.0 8.5 6.5 4.5 21.0 9.0 9.0 7.0 6.0	109t 20 20 13 15 12 9 21 9 21 9 7 6		
Kickoff Returns I C. Patterson	7 2 2 2 2 2 1 1 1 1	1393 106 28 22 17 13 9 21 9 21 9 7 6 6	32.4 15.1 14.0 11.0 8.5 6.5 4.5 21.0 9.0 9.0 7.0 6.0 6.0	109t 20 20 13 15 12 9 21 9 21 9 7 6 6		
Kickoff Returns I C. Patterson	.43 7 2 2 2 2 1 1 1 1 1 1	1393 106 28 22 17 13 9 21 9 21 9 7 6 6 1646	32.4 15.1 14.0 11.0 8.5 6.5 4.5 21.0 9.0 7.0 6.0 6.0 24.9	109t 20 20 13 15 12 9 21 9 21 9 7 6 6 109t		
Kickoff Returns I C. Patterson	.43 7 2 2 2 2 1 1 1 1 1 1	1393 106 28 22 17 13 9 21 9 21 9 7 6 6	32.4 15.1 14.0 11.0 8.5 6.5 4.5 21.0 9.0 9.0 7.0 6.0 6.0	109t 20 20 13 15 12 9 21 9 21 9 7 6 6		

Sacks - J. Allen (11.5), B. Robison (9.0), E. Griffen (5.5), E. Henderson (4.0), K. Williams (3.5), C. Greenway (3.0), S. Floyd (2.5), A. Cole (1.0), L. Guion (1.0). Interceptions, TDs - C. Greenway (3,0), E. Henderson (2,0), H. Smith (2,0), S Prater (1,0), A.Sendejo (1,0), A. Jefferson (1,0), M. Sherels (1,0), K. Williams (1,0), Fumbles Lost - C. Ponder 4, A. Peterson 3, John Carlson 1, M. Sherels 1, T. Gerhart 1, M. Asiata 1, S. Floyd 1, M. Cassel Total: 13

Opponent Fumble Recoveries - K. Williams 1, C. Loeffler 1, B. Robison 1, M. Mitchell 1, L. Guion 1, J. Sanford 1, L. Dean 1, H. Smith 1 Total: 8

PassingAtt	Cmp	Yds	Cmp%	Yds/Att	TD	TD%	Int	Int%	Long	Sack	Lost	Rating
M. Cassel 254	153	1807	60.2%	7.1	11	4.3%	9	3.5%	79t	16	85	81.6
C.Ponder 239	152	1648	63.6%	6.9	7	2.9%	9	3.8%	47	27	119	77.9
J. Freeman 53	20	190	37.7%	3.6	0	0.0%	1	1.9%	22	1	14	40.6
TEAM 546	325	3645	59.5%	6.7	18	3.3%	19	3.5	79t	44	218	76.0
OPPONENTS 648	419	4872	64.7%	7.5	37	5.7%	12	1.9%	80t	41	274	98.6

KICKOFF

EXECUTIVES

COACHES

STAFF

PLAYERS

ROOKIES

W 24 C

OFFENSE

USUAL STARTERS (GAMES STARTED)

WR Cordarrelle Patterson (7)

WR Charles Johnson (6) LT Matt Kalil (16) LG Charlie Johnson (14)

C John Sullivan (16) RG Joe Berger (9) RT Phil Loadholt (11) TE Rhett Ellison (13)

TE Kyle Rudolph (8)

WR Greg Jennings (13)

QB Teddy Bridgewater (12) RB Matt Asiata (9)

BOLD/Purple= Pro Bowler

DEFENSE

DE Everson Griffen (16)

DT Sharrif Floyd (11) DT Linval Joseph (16) DE Brian Robison (16)

LB Anthony Barr (12) LB Jasper Brinkley (11) LB Chad Greenway (12) CB Captain Munnerlyn(16)

CB Xavier Rhodes (16)

SS Robert Blanton (13)

FS Harrison Smith (16)

FF 010

9//٧٧34-ь	. at St. Louis	
9/14L 30-7	.vs. New England	
9/21L20-9	. at New Orleans	73,005
9/28W41-28	.vs. Atlanta	52,173
10/2L 42-10	. at Green Bay	
10/12L 17-3	.vs. Detroit	
10/19L 17-16	. at Buffalo	68,477
10/26W 19-13	. at Tampa Bay (OT)	
11/2W 29-26	.vs. Washington	52,252
11/16L 21-13	. at Chicago	
11/23L 24-21	. vs. Green Bay	
11/30W 31-13	.vs. Carolina	
12/7W30-24	. vs. New York Jets (OT)	
12/14L 16-14	. at Detroit	
12/21 L 37-35	. at Miami	
12/28W13-9	.vs. Chicago	

at Ct. Lauda

288. 	100 189 32 90/217 41.50% 9/14 64.3% 3117 5,515 344.7 1,025 5,4
27 	
	
5.048 315.5 	
	1,025 5.4
5.1	
1.804	
413	
3,244	
202.8	
517/322	534/353
62.3%	66.1%
	13
76/43.7	
100/836	112/938
	202.8 51/322

Score by Periods	Q1	Q2	Q3	Q4	OT	PTS
VIKINGS	82	94	37	100	12	325
OPPONENTS	76	102	70	95	0	343

Scoring TD	Ru	Pa	Rt	K-PAT	FG	2Pt	PTS
B.Walsh0	0	0	0	29/29	26/35	0	107
M.Asiata10	9	1	0	0/0	0/0	2	64
G.Jennings6	0	6	0	0/0	0/0	0	36
C.Johnson2	0	2	0	0/0	0/0	1	14
C.Patterson2	1	1	0	0/0	0/0	0	12
A.Thielen2	0	1	1	0/0	0/0	0	12
K.Rudolph2	0	2	0	0/0	0/0	0	12
J.Wright2	0	2	0	0/0	0/0	0	12
R.Ellison1	0	1	0	0/0	0/0	1	8
H.Smith1	0	0	1	0/0	0/0	0	6
G.Hodges1	0	0	1	0/0	0/0	0	6
T.Bridgewater 1	1	0	0	0/0	0/0	0	6
A.Barr1	0	0	1	0/0	0/0	0	6
C.Ford1	0	1	0	0/0	0/0	0	6
J.Felton1	0	0	1	0/0	0/0	0	6
E.Griffen1	0	0	1	0/0	0/0	0	6
C.Ponder1	1	0	0	0/0	0/0	0	6
VIKINGS35	12	17	6	29/29	26/35	4	325
OPPONENTS38	10	26	2	36/37	25/31	4	343
Field Goals		1-19	20-29	30-39	40-49	50+	
B. Walsh	2/2	4/5	8/10	7/9	5/9)	

20-29	30-39	40-49	50+	
4/5	8/10	7/9	5/9	
4/5	8/10	7/9	5/9	
6/6	9/9	7/10	3/6	
	4/5 4/5	4/5 8/10 4/5 8/10	4/5 8/10 7/9 4/5 8/10 7/9	4/5 8/10 7/9 5/9 4/5 8/10 7/9 5/9

Walsh: (52, 46) (48B) (25, 30, 40) (18, 41, 55, 33, 48 WL) (26) (40) (40,55,33) (56WL, 46, 38) () (50, 38WR, 26) (39, 51) (39) (39WR, 20, 565H) (53WR, 26B, 685H) (18, 33) (37, 44) Opponents: (50WL, 56, 46) (48, 47, 27) () () () (50WL, 52, 44LU) (31) (54, 45) (36,

26) (47WR) (48) (30, 35) (36, 33, 22, 24, 44) (29, 30, 33) (565H) (48, 25, 43WR, 35)

Dessing Att	6	Vde	C0/	Yds/Att	TD	TD%
PassingAtt	Cmp	Yas		YUS/Att	10	
T.Bridgewater 402	259	2919	64.4%	7.3	14	3.5%
M.Cassel71	41	425	57.7%	6.0	3	4.2%
C.Ponder44	22	222	50.0%	5.0	0	0.0%
TEAM 517	322	3566	62.3%	6.9	17	3.3%
OPPONENTS 534	353	3789	66.1%	7.1	26	4.9%

11/2W 29-26
11/16L 21-13
11/23L 24-21
11/30 W 31-13
12/7W30-24
12/14L 16-14
12/21 L 37-35
12/28W13-9
12/20
Total First Downs
Rushing
Passing
Penalty
3rd Down: Made/
3rd Down Pct
4th Down: Made/
4th Down Pct
Posession Avg
Total Net Yards
Avg. Per Game
Total Plays
Avg. Per Play
Net Yards Rushing
Avg. Per Game
Total Rushes
Net Yards Passing
Avg. Per Game
Sacked/Yards Los
Gross Yards
Attempts/Compl
Completion Pct

0
Š
<
шì,
5
÷
<u> -</u>
ò
2

HISTORY

Rushing	Att.	Yds.	тр			
M. Asiata	Att. Yds. Avg. Long 					
I. McKinnon	cKinnon113 538 4.8 55					
, T. Bridgewater	47	209	4.4	16	1	
C. Patterson		117	11.7	67t	1	
J. Banyard		88	4.2	16	0	
A. Peterson		75	3.6	17	0	
J. Wright		71	14.2	27	0	
A. Sendejo		48	48	48	Ō	
B. Tate		38	2.9	9	0	
. Felton		27	6.8	21	0	
M. Cassel		18	2	13	0	
C. Ponder		16	4	8	1	
C. Johnson		-11	-11	-11	0	
VIKINGS		1.804	4.4	67t	12	
OPPONENTS		1.943	4.3	53	10	
0110121110		1,5 15		55	10	
Receiving	No.	Yds	Avg	Long	TD	
G.Jennings	59	742	12.6	38	6	
M.Asiata	44	312	7.1	41	1	
J.Wright	42	588	14	87t	2	
C.Patterson	33	384	11.6	28	1	
C.Johnson		475	15.3	56t	2	
J.McKinnon	27	135	5	17	0	
K.Rudolph	24	231	9.6	23	2	
C.Ford	23	258	11.2	22	1	
R.Ellison	19	208	10.9	40	1	
J.Banyard	9	62	6.9	12	0	
A.Thielen	8	137	17.1	44t	1	
A.Peterson	2	18	9	9	0	
M.Gray	1	16	16	16	0	
VIKINGS	322	3,566	11.1	87t	17	
OPPONENTS		3,789	10.7	66t	26	
	/ds Avg		TB	In	Lg B	
	318 44.2		6	21	62 1	
	318 43.3		6	21	62 1	
OPPONENTS76 32	92 43.3	3 38.4	4	29	63 2	
Punt Returns	Ret	FC	Yds	Avg	Long	TD
M.Sherels		26	297	11	35	0
VIKINGS		26	297	11	35	0
OPPONENTS		19	255	6.5	34	n
5 ONENTS			255	0.0	54	5
Kickoff Returns	No.	Yds	Avg	Long	TD	
C.Patterson	34	871	25.6	51	0	
M Eborole		110	275	40	0	

Kickoff Returns	No.	Yds	Avg	Long	TD	
C.Patterson		871	25.6	51	0	
M.Sherels	4	110	27.5	46	0	
M.Asiata	4	47	11.8	16	0	
J.Felton	3	36	12	14	0	
A.Thielen	2	33	16.5	21	0	
R.Ellison	2	23	11.5	14	0	
J.Trattou	2	19	9.5	13	0	
M.Gray	1	14	14	14	0	
C.Ford	1	12	12	12	0	
J.Banyard	1	8	8	8	0	
VIKINGS		1.173	21.7	51	0	

Defensive Leaders:

OPPONENTS28

Tackles - C. Greenway (167), E. Henderson (154), A. Sendejo (104), J. Sanford (79), H. Smith (66).

579 20.7 67 0

Sacks - Everson Griffen (12.0), T. Johnson (6.5), S. Floyd (4.5), B. Robison (4.5), A. Barr (4.0), L. Joseph (3.0), H. Smith (3.0), J. Brinkley (1.0), C. Greenway (1.0), C. Wootton (1.0), G. Hodges (0.5).

Interceptions, TDs - H. Smith (5,1), J. Robinson (2,0), C. Munnerlyn (2,0), G. Hodges (1,1), R. Blanton (1,0), X. Rhodes (1,0).

Fumbles Lost - M. Asiata 1, C. Patterson 1 Total: 2

Opponent Fumble Recoveries - A. Barr 3, A. Exum, Jr. 1, R. Blanton 1, C. Munnerlyn 1 Total: 6

Att	Cmp	Yds	Cmp%	Yds/Att	TD	TD%	Int	Int%	Long	Sack	Lost	Rating	
402	259	2919	64.4%	7.3	14	3.5%	12	3.0%	87t	39	249	85.2	
71	41	425	57.7%	6.0	3	4.2%	4	5.6%	28	6	39	65.8	
44	22	222	50.0%	5.0	0	0.0%	2	4.5%	18	6	34	45.8	
517	322	3566	62.3%	6.9	17	3.3%	18	3.5%	87t	51	322	79.2	
534	353	3789	66.1%	7.1	26	4.9%	13	2.4%	66t	41	217	92.8	

ALL

LL-TIME SU	IPER BOWL RESUL	TS	
UPER BOWL DATE	RESULT	SITE	MVP
I 1/15/67	Green Bay 35, Kansas City 10	Los Angeles	QB Bart Starr, Green Bay
II 1/14/68	Green Bay 33, Oakland 14	Miami	QB Bart Starr, Green Bay
III1/12/69	NY Jets 16, Baltimore 7	Miami	QB Joe Namath, NY Jets
IV1/11/70	Kansas City 23, Minnesota 7	New Orleans	QB Len Dawson, Kansas City
V1/17/71	Baltimore 16, Dallas 13	Miami	LB Chuck Howley, Dallas
VI 1/16/72	Dallas 24, Miami 3	New Orleans	QB Roger Staubach, Dallas
VII1/14/73	Miami 14, Washington 7	Los Angeles	S Jake Scott, Miami
VIII 1/13/74	Miami 24, Minnesota 7	Houston	RB Larry Csonka, Miami
IX 1/12/75	Pittsburgh 16, Minnesota 6	New Orleans	RB Franco Harris, Pittsburgh
X1/18/76	Pittsburgh 21, Dallas 17	Miami	WR Lynn Swann, Pittsburgh
XI1/9/77	Oakland 32, Minnesota 14	Pasadena	WR Fred Biletnikoff, Oakland
XII1/15/78	Dallas 27, Denver 10	New Orleans	DT Randy White/DE Harvey Martin, Dallas
XIII 1/21/79	Pittsburgh 35, Dallas 31	Miami	QB Terry Bradshaw, Pittsburgh
XIV1/20/80	Pittsburgh 31, Los Angeles 19	Pasadena	QB Terry Bradshaw, Pittsburgh
XV1/25/81	Oakland 27, Philadelphia 10	New Orleans	QB Jim Plunkett, Oakland
XVI 1/24/82	San Francisco 26, Cincinnati 21	Pontiac	QB Joe Montana, San Francisco
XVII1/30/83	Washington 27, Miami 17	Pasadena	RB John Riggins, Washington
XVIII 1/22/84	LA Raiders 38, Washington 9	Tampa	RB Marcus Allen, LA Raiders
XIX1/20/85	San Francisco 38, Miami 16	Stanford	QB Joe Montana, San Francisco
XX1/26/86	Chicago 46, New England 10	New Orleans	DE Richard Dent, Chicago
XXI 1/25/87	NY Giants 39, Denver 20	Pasadena	QB Phil Simms, NY Giants
XXII1/31/88	Washington 42, Denver 10	San Diego	QB Doug Williams, Washington
XXIII 1/22/89	San Francisco 20, Cincinnati 16	South Florida	WR Jerry Rice, San Francisco
XXIV1/28/90	San Francisco 55, Denver 10	New Orleans	QB Joe Montana, San Francisco
XXV1/27/91	NY Giants 20, Buffalo 19	Tampa	RB Ottis Anderson, NY Giants
XXVI1/26/92	Washington 37, Buffalo 24	Minneapolis	QB Mark Rypien, Washington
XXVII1/31/93	Dallas 52, Buffalo 17	Pasadena	QB Troy Aikman, Dallas
			RB Emmitt Smith, Dallas
	. 5		QB Steve Young, San Francisco
			CB Larry Brown, Dallas
XXXI 1/26/97	Green Bay 35, New England 21	New Orleans	KR/PR Desmond Howard, Green Bay
		-	RB Terrell Davis, Denver
			QB John Elway, Denver
			QB Kurt Warner, St. Louis
			LB Ray Lewis, Baltimore
			QB Tom Brady, New England
		-	S Dexter Jackson, Tampa Bay
	-		QB Tom Brady, New England
		-	WR Deion Branch, New England
	-		WR Hines Ward, Pittsburgh
XLI2/4/07	Indianapolis 29, Chicago 17	South Florida	QB Peyton Manning, Indianapolis

KICKOFF

EXTRA POINTS

FUTURE SUPER BOWLS

XLIII 2/1/09 WR Santonio Holmes, Pittsburgh 27, Arizona 23 Tampa WR Santonio Holmes, Pittsburgh

502/7/16	Levi's Stadium, Santa Clara, CA
LI2/5/17	NRG Stadium, Houston, TX
LII2/4/18*	
	*tentative dates

HOMES OF THE VIKINGS



NLI OF AUTRICE, FILD

The Vikings played their home games for 21 seasons (1961-81) at Metropolitan Stadium. The team has played its games for the last 32 seasons (1982-2013) at Mall of America Field at the Hubert H. Humphrey Metrodome. Funded initially through the sale of 30-year bonds, the Metrodome's debt was retired 14 years ahead of schedule. The Vikings will move outdoors to the campus of the University of Minnesota for two seasons (2014-15) while U.S. Bank Stadium is being constructed. Ground breaking for the new facility took place in December 2012. The team will begin play in U.S. Bank Stadium, located on the previous location of the Metrodome, for the 2016 season. U.S. Bank Stadium will play host to Super Bowl Lll in February 2018, the 2nd Super Bowl that has been hosted by Minnesota.

The Vikings have called two stadiums "home" in their 54-year history: Metropolitan Stadium in Bloomington, and Mall of America Field at the Hubert H. Humphrey Metrodome in Minneapolis. On September 10, 1961, the Vikings played their first-ever home game, a21-17 preseason loss to the LA Rams at Metropolitan Stadium. Over 21 seasons the Vikings compiled a97-59-4 record, including playoffs, at Met Stadium and possessed one of the most dominant home field advantages in professional football. On December 20, 1981, the Vikings played the last game at the Met, a 10-6 loss to the Kansas City Chiefs. Capacity of the Met was 48,446 in the stadium's final year. The Vikings palyed their last season in the Metrodome in 2013 after the passage of a new stadium bill. The new Vikings stadium will be built on the current Metrodome site with an expected completion date in time for the 2016 NFL season. During construction the Vikings will play their home games on the University of Minnesota's campus.

The Vikings moved indoors in 1982 to the Metrodome in downtown Minneapolis. Seating capacity for the Metrodome was 64,134. It also featured two Sony Jumbotron replay screens and 115 private suites owned and operated by the Vikings. In 32 seasons at the Metrodome the Vikings owned a 168-92 record, which includes a 6-4 mark in NFL playoff action. The 2013 season marked the Vikings 32nd campaign playing their home games in the Metrodome, 11 seasons longer than the Vikings played at Metropolitan Stadium. Construction of the Metrodome was financed through a successful partnership of public and private interests. Funded initially through the sale of 30-year bonds, the facility's debt was retired 14 years ahead of schedule. The Minnesota Vikings were largely responsible for the tenant-generated portion of the funding thar retired that debt. The Metrodome had been host to many marquee sporting events, including Super Bowl XXVI, the 1987 and 1991 World Series, the 1985 Major League Baseball All-Star Game, the 1992 and 2001 NCAA Final Four basketball tournaments and the 1998 NFC Championship Game. The Metrodome also hosted an NCAA Men's Basketball Regional in 2000, 2003, and 2005.

Metropolitan Stadium

First Vikings Regular Season Game: vs. Chicago (9/17/61), 37-13 Vikings win Total Vikings Home Record at Met Stadium: 97-59-4 (.606), 160 games (regular season/playoffs)

Mall of America Field at the Hubert H. Humphrey Metrodome

First Vikings Regular Season Game: vs. Tampa Bay (9/12/82), 17-10 Vikings win Total Vikings Home Record at Metrodome: 168-92-0 (.646), 260 games (regular season/playoffs)

TCF Bank Stadium

First Vikings Regular Season Game: vs. Chicago Bears (12/20/10), 40-14 Vikings loss Total Vikings Home Record at TCF Bank Stadium: 5-4 (.555),9 games (regular season/playoffs)

VIKINGS RANK AMONG NFL'S ALL-TIME LEADERS

The Vikings have been a dominant presence on NFL fields since the 1970 AFL-NFL merger. The Vikings have a 386-307-3 mark since 1970, a win total that trails only Dallas and San Francisco in the NFC and is the 6th-most wins in the NFL over that span. The Vikings home field advantage, a 232-116-1 record, is the best in the NFC since the merger and ranks tied for 4th in the NFL.

NFL RECORDS SINCE THE 1970 AFL-NFL MERGER

Pittsburgh	
Dallas	409-287-0
Miami	
Denver	405-285-6
San Francisco	
New England	
Minnesota	

NFL HOME RECORDS SINCE 1970 AFL-NFL MERGER- WINS

Pittsburgh	
Denver	
Minnesota	
Miami	
Dallas	
New England	222-126-0
San Francisco	

HISTORY

(ICKOFF

EXECUTIVES

RECORDS

PLAYOFF RECORDS

EXTRA POINTS

2015 VERIZON VIKINGS TRAINING CAMP

ing Camp for the 50th-straight season. Close to 70,000 fans attended the 2014 Verizon Vikings Training Camp to observe daily practices and take part in all the fun and fanfare in the Vikings Village.

Players report for camp on Saturday, July 25 on the campus of Minnesota State University, Mankato

The team typically practices twice daily and the Northland Ford Autograph Zone will return in 2015 where fans can get their favorite players' autographs following selected practices. On the evening of Saturday, August 1st the Vikings will hold a team introduction in Blakeslee Stadium. Verizon Vikings Training Camp will conclude on Thursday, August 13th with Fan Appreciation Day. The Vikings will officially break camp on Friday, August 14th but practices on that day will be closed to the public.

For a full schedule of practice dates and times, event listings and more information, visit www.vikings.com.

Training Camp Facts

Location: Mankato is located 80 miles south of the Twin Cities off of Highway 169.

Headquarters: Verizon Vikings Training Camp headquarters is on the campus of Minnesota State University, Mankato. Media: All media should report to the Verizon Vikings Training Camp media headquarters in Pennington Hall on the campus of MSU, Mankato. Credentials and parking information will be distributed at Pennington Hall.



Minnesota State University, Mankato's Blakeslee Stadium has played host to Vikings training camps since 1966. From 1961-65 the Vikings held training camp on the campus of Bemidji State University.

IKINGS ENTERTAINMENT NETWORK KEEPS FANS IN THE GAME

Vikings Entertainment Network (VEN) is the umbrella for all Vikings content and entertainment initiatives including Preseason TV, team TV shows, vikings.com, in-stadium programming as well as the Minnesota Vikings Cheerleaders (MVC), Skol Line Drum Team, and Viktor the Viking.

In 2015, Vikings Preseason TV will again be simulcast with games airing LIVE locally on FOX 9 KMSP as well as on KFAN 100.3 FM and the Vikings Radio Network. The simulcast team of Paul Allen, Pete Bercich, Greg Coleman and Ben Leber will return.

Vikings: Beyond the Gridiron, the Emmy Award winning documentary-style show focuses on the rare inside access that only a team network can provide. Beyond the Gridiron is in its 4th season and is co-produced by VEN and Elite Edge Productions and airs Fridays on My 29 WFTC, and Sundays on FOX 9 KMSP and Fox Sports North.



Vikings GamePlan is back for a 9th season as the team's pregame TV show. Hosted by Paul Allen, GamePlan features interviews with current players, Vikings Head Coach Mike Zimmer, game film review, and expert analysis. Vikings GamePlan is produced by VEN and airs Sundays on FOX 9 KMSP and Fox Sports North.

Vikings Connected is a Vikings fan-centric show driven by digital content and is co-hosted by Erin Newburg and former Vikings linebacker Ben Leber. Fans can interact with the show throughout the season by using #VikingsConnected. Vikings Connected is produced by VEN and airs Saturday nights on My 29 WFTC and Sundays on Fox Sports North. Vikings.com provides the most team content, with daily in-season video features and team updates. Vikings.com is your source for everything purple.

For comments or questions regarding Vikings Entertainment Network, please email entertainment@vikings.nfl.net



In 2015, the Minnesota Vikings will call Mankato their summer home for the Verizon Vikings Train-



PLAYERS

PLAYOFF RECORDS

HISTORY

EXTRA POINTS

MINNESOTA VIKINGS RADIO NETWORK VOICES OF THE VIKINGS

Entering his 14th season in 2015 as the

Vikings radio play-byplay voice is KFAN radio mid-day personality Paul Allen. Joining Allen as the color commentator is former Vikings LB and coach Pete Bercich. Allen served as the



Vikings Internet web cast play-by-play voice during the 2000 season and called one Vikings game during the 2001 season.

Bercich returns for his 10th season with the broadcasts in 2015 and brings a decade of NFL experience from the field and sideline. A 7thround draft pick by the Vikings in 1994, Bercich overcame the odds and played for the team from 1995-2000. A standout special teamer, Bercich parlayed his knowledge of the game into a job coaching with the team from 2002-05.

Joining Allen and Bercich from the sidelines and co-hosting the pre-game show will be former Vikings punter Greg Coleman. Coleman punted for the Vikings from 1978-87 and is the team's all-time leader in punts (721), punting yards (29,391) and ranks 2nd in punts inside the 20-yard line (154).



Pete Bercich, Paul Allen and Greg Coleman

KFAN-FM (100.3) and KTLK-AM (1130 AM) serve as the flagship stations for the Minnesota Vikings Radio Network, which includes outlets in six states.

MINNESOTA

MARKET	STATION	FREQUENCY
Twin Cities	KFAN-FM	
Twin Cities	KTLK-AM	
Aitkin	KKIN-FM	
Albert Lea		
Alexandria	KIKV-FM	
Bemidji	KBUN-AM	1450
Blue Earth	KBEW-FM	
Brainerd	KBLB-FM	93.3
Brainerd		
Crookston		
Dassel-Hutch		
Detroit Lakes		
Detroit Lakes		
Duluth		
Duluth		
Ely		
Eveleth		
Fergus Falls		
Grand Rapids		
Glencoe		
Hibbing		
Int'l Falls		
Jackson		
Marshall		
Mankato		
Mankato		
Morris		
New Ulm		
Pine City		
Rochester		
Rochester		
Roseau		
Saint Cloud		
Saint Cloud		
Spring Grove Thief River		
Thief River Wadena		
vvauena	KKWS-FM	105.9

Waseca	KRUE-AM	1170
Willmar	KWLM-AM	1340
Winona	KWNO-AM	1380
Worthington	KWOA-AM	730

IOWA

Des Moines	KXNO-AM	.1460
Sioux City	KMNS-AM	620
Spencer	KICD-AM	.1240

NORTH DAKOTA

Bismark	KFYR-AM	550
Carrington	KDAK-AM	1600
Devils Lake		
Dickinson	KLTC-AM	1460
Fargo	KRWK-FM	101.9
Fargo	KVOX-AM	
Grand Forks	KKXL-AM	1440
Valley City	KOVC-AM	1490
Williston	KEYZ-AM	660

SOUTH DAKOTA

Aberdeen	KSDN-AM	
Pierre/Mobridge	KMLO-FM	
Sisseton	KBWS-FM	
Sioux Falls	KWSN-AM	
Watertown	KPHR-FM	
Yankton	WNAX-AM	570

WISCONSIN

Eau Claire	WMEQ-AM	880
Hayward	WHSM-FA	101.0
LaCrosse	KQYB-FM	. 98.3
Rice Lake	WKFX-FM	99.1

HISTORY

KICKOFF

EXECUTIVES

COACHES

STAFF

PLAYERS

ROOKIES

2014 SEASON

RECORDS

PLAYOFF RECORDS

VIKINGS MEDIA POLICY

INTERVIEW REQUESTS: All interview requests for Minnesota Vikings players, coaches, executives or staff members should be directed to the Public Relations Department. Phone interviews must be arranged at least two days in advance and will be subject to availability. Head Coach Mike Zimmer will hold a press conference the day following games and Wednesday of a regular game week at Winter Park and will make a weekly conference call to speak with the opposing team's assembled media.

OPEN LOCKER ROOM PERIOD: The Vikings' locker room is open to accredited media during the week at scheduled times. Head Coach Mike Zimmer will address assembled media on Wednesday of a regular game week at Winter Park during this period. Television standups and live shots are prohibited during press conferences. Vikings players will also be available to the media with the assistance of Public Relations staffers of the Vikings. Players and coaches are not available for interviews on Tuesdays, the day before a game or on game day until after the game.

PRACTICE REGULATIONS: The Vikings practices at Winter Park on Wednesday, Thursday and Friday are open through individual drills to accredited media. Practices are open for filming through individual drills.

GAME CREDENTIALS: Credential requests are honored for accredited media on specific assignments and must be made through the Vikings' Public Relations Department. Credentials will not be issued to writers or photographers working on a free-lance basis unless the request is made by a recognized publication or news organization. Season-long credentials are issued in July: game-by-game credentials must be requested at least one week prior to each home game. Game day credentials may be picked up at Media Will Call located at the Dodge County Cate on the south side of the stadium starting three hours before kickoff. All credential requests must be sent to Jon Ekstrom (ekstrom)@vikings.nfl.net).

PRESS RELEASES: The Vikings' weekly press release

may be obtained from the team or on Vikings.com and nfimedia.com. The team's weekly injury report, which is first released on Wednesday, can also be acquired the same way.

@VIKINGS PR

STILL PHOTOGRAPHY: Still photography is not allowed in the locker room at Winter Park or TCF Bank Stadium at any time.

MEDIA CONTACTS: Media requests can be submitted to the Vikings Public Relations staff: Bob Hagan, Executive Director of Public Relations (haganb@vikings.nfl.net); Tom West, Assistant Director of Public Relations (westt@vikings.nfl.net), Jeff Anderson, Executive Director of Communications (andersonj@vikings.nfl.net), Jon Ekstrom, Public Relations Manager (ekstromj@vikings.nfl. net) or Sam Newton, Public Relations Assistant (newtons@vikings.nfl.net). The general office phone is 952-828-6500.



PLAYERS

KICKOFF

EXECUTIVES

EXTRA POINTS

2015 NATIONAL FOOTBALL LEAGUE SCHEDULE

ALL TIMES CENTRAL

* Subject to flex scheduling

PRESEASON SUNDAY, AUGUST 9 HALL OF FAME GAME (CANTON, OH) Pittsburgh vs. Minnesota......7:00

PRESEASON WEEK 1

THURSDAY, AUGUST 13
New Orleans at Baltimore6:30
New York Jets at Detroit6:30
Green Bay at New England6:30
Washington at Cleveland7:00
Miami at Chicago7:00
Dallas at San Diego 9:00
FRIDAY, AUGUST 14
Tennessee at Atlanta6:00
Carolina at Buffalo 6:00
New York Giants at Cincinnati6:30
Pittsburgh at Jacksonville6:30
St. Louis at Oakland 9:00
Denver at Seattle9:00
SATURDAY, AUGUST 15
Tampa Bay at Minnesota7:00
San Francisco at Houston7:00
Kansas City at Arizona 8:00
SUNDAY, AUGUST 16
Indianapolis at PhiladelphiaNoon

PRESEASON WEEK 2

THURSDAY, AUGUST 20	
Detroit at Washington	6:30
Buffalo at Cleveland	7:00
FRIDAY, AUGUST 21	
Atlanta at New York Jets	6:30
Seattle at Kansas City	7:00
SATURDAY, AUGUST 22	
Oakland at Minnesota	
Miami at Carolina	
Baltimore at Philadelphia	6:00
Chicago at Indianapolis	6:30
New England at New Orleans	6:30
Jacksonville at New York Giants	6:30
Denver at Houston	
San Diego at Arizona	9:00
SUNDAY, AUGUST 23	
Green Bay at Pittsburgh	7:00
Dallas at San Francisco	7:00
St. Louis at Tennessee	7:00
MONDAY, AUGUST 24	
Cincinnati at Tampa Bay	7:00

PRESEASON WEEK 3

FRIDAY, AUGUST 28	
New England at Carolina	6.30
Detroit at Jacksonville	
Tennessee at Kansas City	/:00
SATURDAY, AUGUST 29	
Minnesota at Dallas	6:00
Pittsburgh at Buffalo	3:00
Atlanta at Miami	6:00
New York Jets at New York Giants .	6:00
Cleveland at Tampa Bay	
Washington at Baltimore	6:30
Chicago at Cincinnati	6:30
Philadelphia at Green Bay	7:00
Indianapolis at St. Louis	7:00
Seattle at San Diego	7:00
San Francisco at Denver	8:00
SUNDAY, AUGUST 30	
Houston at New Orleans	3:00
Arizona at Oakland	7:00

PRESEASON WEEK 4 THURSDAY, SEPTEMBER 3 Minnesota at Tennessee7:00

REGULAR SEASON WEEK 1 (KICKOFF WEEKEND)

THURSDAY, SEPTEMBER 10
Pittsburgh at New England7:30
SUNDAY, SEPTEMBER 13
Indianapolis at BuffaloNoon
Green Bay at ChicagoNoon
Kansas City at HoustonNoon
Carolina at JacksonvilleNoon
Cleveland at New York Jets Noon
Seattle at St. Louis Noon
Miami at Washington Noon
New Orleans at Arizona3:05
Detroit at San Diego3:05
Baltimore at Denver
Cincinnati at Oakland
Tennessee at Tampa Bay3:25
New York Giants at Dallas7:30
MONDAY, SEPTEMBER 14
Minnesota at San Francisco9:20
Philadelphia at Atlanta 6:10

REGULAR SEASON WEEK 2 THURSDAY, SEPTEMBER 17

REGULAR SEASON WEEK 3 THURSDAY, SEPTEMBER 24

HIGKSDAT, SET TEMBER E4	
Washington at New York Giants	7:25
SUNDAY, SEPTEMBER 27	
San Diego at Minnesota N	loon
Cincinnati at BaltimoreN	Noon
New Orleans at Carolina N	Noon
Oakland at ClevelandN	Noon
Atlanta at DallasN	Noon
Tampa Bay at HoustonN	Noon
Jacksonville at New England	Noon
Philadelphia at New York Jets N	loon
Pittsburgh at St. LouisN	Noon
Indianapolis at TennesseeN	loon
San Francisco at Arizona	3:05
Buffalo at Miami	
Chicago at Seattle	3:25
Denver at Detroit	

MONDAY, SEPTEMBER 28 **REGULAR SEASON WEEK 4**

Kansas City at Green Bay7:30

(BYE: Tennessee, New England)
THURSDAY, OCTOBER 1
Baltimore at Pittsburgh7:25 SUNDAY, OCTOBER 4
Minnesota at Denver
New York Jets at Miami (London) 8:30 AM
Houston at AtlantaNoon
New York Giants at BuffaloNoon
Oakland at ChicagoNoon
Kansas City at CincinnatiNoon
Jacksonville at IndianapolisNoon
Carolina at Tampa BayNoon Philadelphia at WashingtonNoon
Cleveland at San Diego
St. Louis at Arizona
Green Bay at San Francisco
Dallas at New Orleans7:30
MONDAY, OCTOBER 5
Detroit at Seattle7:30
REGULAR SEASON WEEK 5
(BYE: Carolina, Miami, Minnesota, NY
lets)
THURSDAY, OCTOBER 8
Indianapolis at Houston7:25
SUNDAY, OCTOBER 11
Washington at AtlantaNoon
Cleveland at BaltimoreNoon Seattle at CincinnatiNoon
St. Louis at Green BayNoon
Chicago at Kansas CityNoon
New Orleans at Philadelphia Noon
Jacksonville at Tampa BayNoon
Buffalo at TennesseeNoon
Arizona at Detroit
New England at Dallas
Denver at Oakland3:25 San Francisco at New York Giants *.7:30
MONDAY, OCTOBER 12
Pittsburgh at San Diego7:30
REGULAR SEASON WEEK 6
REGULAR SEASON WEEK 6 (BYE: Dallas, Oakland, St. Louis, Tampa
REGULAR SEASON WEEK 6 (BYE: Dallas, Oakland, St. Louis, Tampa Bay)
REGULAR SEASON WEEK 6 (BYE: Dallas, Oakland, St. Louis, Tampa Bay) THURSDAY, OCTOBER 15
REGULAR SEASON WEEK 6 (BYE: Dallas, Oakland, St. Louis, Tampa Bay) THURSDAY, OCTOBER 15 Atlanta at New Orleans7:25
REGULAR SEASON WEEK 6 (BYE: Dallas, Oakland, St. Louis, Tampa Bay) THURSDAY, OCTOBER 15
REGULAR SEASON WEEK 6 (BVE: Dallas, Oakland, St. Louis, Tampa Bay) THURSDAY, OCTOBER 15 Atlanta at New Orleans
REGULAR SEASON WEEK 6 (BVE: Dallas, Oakland, St. Louis, Tampa Bay) THURSDAY, OCTOBER 15 Atlanta at New Orleans
REGULAR SEASON WEEK 6 (BYE: Dallas, Oakland, St. Louis, Tampa Bay) THURSDAY, OCTOBER 15 Atlanta at New Orleans
REGULAR SEASON WEEK 6 (BYE: Dallas, Oakland, St. Louis, Tampa Bay) THURSDAY, OCTOBER 15 Atlanta at New Orleans
REGULAR SEASON WEEK 6 (BVE: Dallas, Oakland, St. Louis, Tampa Bay) THURSDAY, OCTOBER 15 Atlanta at New Orleans
REGULAR SEASON WEEK 6 (BYE: Dallas, Oakland, St. Louis, Tampa Bay) THURSDAY, OCTOBER 15 Atlanta at New Orleans
REGULAR SEASON WEEK 6 (BVE: Dallas, Oakland, St. Louis, Tampa Bay) THURSDAY, OCTOBER 15 Atlanta at New Orleans
REGULAR SEASON WEEK 6 (BYE: Dallas, Oakland, St. Louis, Tampa Bay) THURSDAY, OCTOBER 15 Atlanta at New Orleans
REGULAR SEASON WEEK 6 (BYE: Dallas, Oakland, St. Louis, Tampa Bay) THURSDAY, OCTOBER 15 Atlanta at New Orleans
REGULAR SEASON WEEK 6 (BYE: Dallas, Oakland, St. Louis, Tampa Bay) THURSDAY, OCTOBER 15 Atlanta at New Orleans
REGULAR SEASON WEEK 6 (BVE: Dallas, Oakland, St. Louis, Tampa Bay) THURSDAY, OCTOBER 15 Atlanta at New Orleans
REGULAR SEASON WEEK 6 (BYE: Dallas, Oakland, St. Louis, Tampa Bay) THURSDAY, OCTOBER 15 Atlanta at New Orleans
REGULAR SEASON WEEK 6 (BVE: Dallas, Oakland, St. Louis, Tampa Bay) THURSDAY, OCTOBER 15 Atlanta at New Orleans
REGULAR SEASON WEEK 6 (BYE: Dallas, Oakland, St. Louis, Tampa Bay) THURSDAY, OCTOBER 15 Atlanta at New Orleans
REGULAR SEASON WEEK 6 (BYE: Dallas, Oakland, St. Louis, Tampa Bay) THURSDAY, OCTOBER 15 Atlanta at New Orleans
REGULAR SEASON WEEK 6 (BYE: Dallas, Oakland, St. Louis, Tampa Bay) THURSDAY, OCTOBER 15 Atlanta at New Orleans
REGULAR SEASON WEEK 6 (BYE: Dallas, Oakland, St. Louis, Tampa Bay) THURSDAY, OCTOBER 15 Atlanta at New Orleans
REGULAR SEASON WEEK 6 (BYE: Dallas, Oakland, St. Louis, Tampa Bay) THURSDAY, OCTOBER 15 Atlanta at New Orleans
REGULAR SEASON WEEK 6 (BYE: Dallas, Oakland, St. Louis, Tampa Bay) THURSDAY, OCTOBER 15 Atlanta at New Orleans
REGULAR SEASON WEEK 6 (BYE: Dallas, Oakland, St. Louis, Tampa Bay) THURSDAY, OCTOBER 15 Atlanta at New Orleans
REGULAR SEASON WEEK 6 (BYE: Dallas, Oakland, St. Louis, Tampa Bay) THURSDAY, OCTOBER 15 Atlanta at New Orleans
REGULAR SEASON WEEK 6 (BYE: Dallas, Oakland, St. Louis, Tampa Bay) THURSDAY, OCTOBER 15 Atlanta at New Orleans
REGULAR SEASON WEEK 6 (BYE: Dallas, Oakland, St. Louis, Tampa Bay) THURSDAY, OCTOBER 15 Atlanta at New Orleans

PLAYOFF RECORDS

EXECUTIVES

COACHES

STAFF

PLAYERS

ROOKIES

REGULAR SEASON WEEK 8 (BYE: Buffalo, Jacksonville, Philadelphia, Washington) THURSDAY, OCTOBER 29
Miami at New England
Minnesota at ChicagoNoon Detroit at Kansas City (London)8:30 AM
Tampa Bay at AtlantaNoon
San Diego at BaltimoreNoon
Arizona at ClevelandNoon
Tennessee at HoustonNoon
New York Giants at New Orleans Noon
Cincinnati at PittsburghNoon
San Francisco at St. Louis Noon
New York Jets at Oakland3:05
Seattle at Dallas 3:25
Green Bay at Denver *7:30
MONDAY, NOVEMBER 2
Indianapolis at Carolina7:30
REGULAR SEASON WEEK 9
(BYE: Arizona, Baltimore, Detroit,
Houston, Kansas City, Seattle)
THURSDAY, NOVEMBER 5
Cleveland at Cincinnati7:25 PM
SUNDAY, NOVEMBER 8
St. Louis at Minnesota Noon
Miami at BuffaloNoon
Green Bay at CarolinaNoon
Washington at New England Noon
Tennessee at New Orleans Noon
Jacksonville at New York Jets Noon
Oakland at Pittsburgh Noon
Atlanta at San Francisco3:05
New York Giants at Tampa Bay3:05
Denver at Indianapolis3:25
Philadelphia at Dallas *7:30
MONDAY, NOVEMBER 9
Chicago at San Diego7:30
REGULAR SEASON WEEK 10
(BYE: Atlanta, Indianapolis, San Diego, San Francisco)
THURSDAY, NOVEMBER 12
Buffalo at New York Jets
Buttalo at New York Jets7:25 SUNDAY, NOVEMBER15
SUNDAY, NOVEMBER15
SUNDAY, NOVEMBER15 Minnesota at Oakland3:05

New York Jets at New England Noon

Cleveland at St. Louis......Noon

Atlanta at TennesseeNoon Tampa Bay at Washington......Noon Oakland at San Diego3:05 Dallas at New York Giants 3:25 Philadelphia at Carolina *.....7:30

Baltimore at Arizona7:30

MONDAY, OCTOBER 26

Jacksonnie at Bartinorennin in	
Detroit at Green BayNo	oon
Miami at PhiladelphiaNo	oon
Cleveland at PittsburghNo	oon
Chicago at St. LouisNo	oon
Dallas at Tampa BayNo	oon
Carolina at TennesseeNo	oon
New Orleans at Washington No	oon
Kansas City at Denver3	:25
New England at New York Giants3	:25
Arizona at Seattle *7	:30
MONDAY, NOVEMBER 16	

Houston at Cincinnati......7:30

REGULAR SEASON WEEK 11 (BYE: Cleveland, New Orleans, NY Giants, Pittsburgh) THURSDAY, NOVEMBER 19

Tennessee at Jacksonville......7:25

SUNDAY NOVEMBER 22

Southart, November 22	
Green Bay at Minnesota Noon	
Indianapolis at AtlantaNoon	l
St. Louis at Baltimore Noon	l
Washington at CarolinaNoon	l
Denver at ChicagoNoon	l
Oakland at Detroit Noon	l
New York Jets at Houston Noon	l
Dallas at Miami Noon	l
Tampa Bay at Philadelphia Noon	
Cincinnati at Arizona3:05	i.
San Francisco at Seattle3:25	
Kansas City at San Diego *7:30	l
MONDAY, NOVEMBER 23	
Buffalo at New England7:30	I

REGULAR SEASON WEEK 12 THURSDAY, NOVEMBER 26

INUKSDAT, NUVEMBER 20
Philadelphia at Detroit 12:30
Carolina at Dallas3:30
Chicago at Green Bay7:30
SUNDAY, NOVEMBER 29
Minnesota at AtlantaNoon
St. Louis at Cincinnati Noon
New Orleans at Houston Noon
Tampa Bay at IndianapolisNoon
San Diego at JacksonvilleNoon
Buffalo at Kansas CityNoon
Miami at New York Jets Noon
Oakland at TennesseeNoon
New York Giants at Washington Noon
Arizona at San Francisco3:05
Pittsburgh at Seattle3:25
New England at Denver *7:30
MONDAY, NOVEMBER 30
Baltimore at Cleveland7:30
REGULAR SEASON WEEK 13
THURSDAY, DECEMBER 3
Green Bay at Detroit7:25
SUNDAY, DECEMBER 6
Seattle at MinnesotaNoon
Houston at BuffaloNoon
San Francisco at ChicagoNoon
Cincinnati at ClevelandNoon

Baltimore at MiamiNoon Carolina at New OrleansNoon New York Jets at New York Giants ... Noon Arizona at St. Louis.....Noon Atlanta at Tampa Bay.....Noon Jacksonville at TennesseeNoon Kansas City at Oakland3:05 Denver at San Diego3:05 Indianapolis at Pittsburgh *.....7:30 **MONDAY, DECEMBER 7**

Dallas at Washington......7:30

REGULAR SEASON WEEK 14 THURSDAY, DECEMBER 10 Minnesota at Arizona 7:25 PM

SUNDAY, DECEMBER 13

Atlanta at CarolinaNoon PM
Washington at ChicagoNoon PM
Pittsburgh at CincinnatiNoon PM
San Francisco at ClevelandNoon PM
New England at Houston Noon PM
Indianapolis at Jacksonville Noon PM
San Diego at Kansas CityNoon PM
Tennessee at New York Jets Noon PM
Buffalo at PhiladelphiaNoon PM
Detroit at St. Louis Noon PM
New Orleans at Tampa Bay Noon PM
Oakland at Denver 3:05 PM
Dallas at Green Bay3:25 PM
Seattle at Baltimore *7:30 PM

MONDAY, DECEMBER 14

New York Giants at Miami......7:30 PM

REGULAR SEASON WEEK 15 THURSDAY, DECEMBER 17 Tampa Bay at St. Louis	5
SATURDAY, DECEMBER 19 New York lets at Dallas	5
SUNDAY, DECEMBER 20	5
Chicago at MinnesotaNoo	n
Kansas City at BaltimoreNoo	n
Houston at IndianapolisNoo	n
Atlanta at JacksonvilleNoo	n
Tennessee at New England Noo	n
Carolina at New York GiantsNoo	n
Arizona at Philadelphia Noo	n
Buffalo at WashingtonNoo	n
Green Bay at Oakland3:0	5
Cleveland at Seattle3:0	
Denver at Pittsburgh3:2	
Miami at San Diego3:2	
Cincinnati at San Francisco *7:3	0
MONDAY, DECEMBER 21	
Detroit at New Orleans	D

REGULAR SEASON WEEK 16

THURSDAY, DECEMBER 24
San Diego at Oakland7:25 PM
SATURDAY, DECEMBER 26
Washington at Philadelphia7:25 PM
SUNDAY, DECEMBER 27
New York Giants at Minnesota Noon
Carolina at Atlanta Noon
Dallas at BuffaloNoon
San Francisco at Detroit Noon
Cleveland at Kansas City Noon
Indianapolis at MiamiNoon
Jacksonville at New OrleansNoon
New England at New York Jets Noon
Chicago at Tampa BayNoon
Houston at TennesseeNoon
Green Bay at Arizona3:25
St. Louis at Seattle3:25
Pittsburgh at Baltimore *7:30
MONDAY, DECEMBER 28
Cincinnati at Denver7:30

REGULAR SEASON WEEK 17 SUNDAY, JANUARY 3

Minnesota at Green BayNoon
New Orleans at AtlantaNoon
New York Jets at Buffalo Noon
Tampa Bay at CarolinaNoon
Detroit at ChicagoNoon
Baltimore at CincinnatiNoon
Pittsburgh at ClevelandNoon
Washington at DallasNoon
Jacksonville at HoustonNoon
Tennessee at IndianapolisNoon
Oakland at Kansas City Noon
New England at MiamiNoon
Philadelphia at New York Giants Noon
Seattle at Arizona3:25
San Diego at Denver
St. Louis at San Francisco

* Subject to flex scheduling

RECORDS

HISTORY

NOTES

EXTRA POINTS

HISTORY

PLAYOFF RECORDS

RECORDS

STAFF

PLAYERS

KICKOFF

NOTES

EXTRA POINTS

HISTORY

PLAYOFF RECORDS

RECORDS

STAFF

PLAYERS

KICKOFF

NOTES



PRESEASON

DAY	DATE	OPPONENT	TIME (CT)	TELEVISION	RADIO
Sat.	Aug.9	Pittsburgh Steelers (Canton)	7:00 p.m.	NBC	KFAN/KTLK
Sat	Aug 15	Tampa Bay Buccaneers	7:00 PM	KMSP	KFAN/KTLK
Sat	Aug 22	Oakland Raiders	7:00 PM	KMSP	KFAN/KTLK
Sat	Aug 29	at Dallas Cowboys	6:00 PM	KMSP	KFAN/KTLK
Thu	Sept 3	at Tennessee Titans	7:00 PM	KMSP	KFAN/KTLK

REGULAR SEASON

DAY Mon	DATE Sept 14	OPPONENT at San Francisco 49ers	TIME (CT) 9:20 PM	TELEVISION ESPN	RADIO KFAN/KTLK
Sun	Sept 20	Detroit Lions	Noon	FOX	KFAN/KTLK
Sun	Sept 27	San Diego Chargers	Noon	CBS	KFAN/KTLK
Sun	Oct 4	at Denver Broncos	3:25 PM	FOX	KFAN/KTLK
Sun	Oct 11	BYE			
Sun	Oct 18	Kansas City Chiefs	Noon*	CBS	KFAN/KTLK
Sun	Oct 25	at Detroit Lions	Noon*	FOX	KFAN/KTLK
Sun	Nov 1	at Chicago Bears	Noon*	FOX	KFAN/KTLK
Sun	Nov 8	St. Louis Rams	Noon*	FOX	KFAN/KTLK
Sun	Nov 15	at Oakland Raiders	3:05 PM	FOX	KFAN/KTLK
Sun	Nov 22	Green Bay Packers	Noon*	FOX	KFAN/KTLK
Sun	Nov 29	at Atlanta Falcons	Noon*	FOX	KFAN/KTLK
Sun	Dec 6	Seattle Seahawks	Noon*	FOX	KFAN/KTLK
Thurs	Dec 10	at Arizona Cardinals	7:25 PM	NFLN	KFAN/KTLK
Sun	Dec 20	Chicago Bears	Noon*	FOX	KFAN/KTLK
Sun	Dec 27	New York Giants	Noon*	FOX	KFAN/KTLK
Sun	Jan 3	at Green Bay Packers	Noon*	FOX	KFAN/KTLK

Wild Card Playoff Games // January 9-10 Divisional Playoff Games // January 16-17 Conference Championship Games // January 24 Super Bowl 50, Levi's Stadium, Santa Clara, Calif. // February 7