

MINNESOTA VIKINGS 2010 TEAM GUIDE

Celebrating 50 Seasons





VIKINGS STEP UP COMMITMENT TO ENVIRONMENT

In conjunction with the NFL's Green Team, the Vikings unveiled an organization-wide initiative in 2009 dedicated to helping sustain our environment and using renewable energy resources.

The Minnesota Vikings are committed to developing sustainable business practices, utilizing renewable energy sources and implementing environmentally-conscious programs in an effort to lessen our tax on the environment and improve the quality of life in Vikings Country. It is our corporate responsibility as a global citizen to:

- · Accept our responsibility to help preserve and replenish our environment
- Educate ourselves and others on the environmental issues we are facing
- Evaluate our consumption of natural resources and energy expenditures
- Develop reasonable alternatives and solutions to bring about a positive change to our impact on the environment

Renewable/Sustainable Stadium Proposal

One goal behind the Vikings new stadium proposal is to create an environmentally-responsible venue by leveraging existing infrastructure and land, implementing green initiatives and striving to become the first LEED-certified NFL stadium. By selecting the current Metrodome site, existing materials can be reused, as can current transportation systems and utility infrastructure. Two opportunities for the new stadium include:

- · Re-using the crushed concrete from the Metrodome alone would save nearly 10,000 truckloads of new concrete.
- The unique angle of the proposed retractable roof will be designed to accommodate future Photovoltaic technology (solar panels).

Modular Green Roof at Winter Park

Plastic trays with plants have been placed in front of the air conditioning intake on top of the Winter Park practice facility as an energy-saving measure. The plants create a cooler environment on the roof so that the air conditioning intake temperature in the summer months is around 80 degrees instead of the normal 120 degrees it is without the plants. The result is less energy used during the months when the facility needs to be cooled, which in turn decreases costs and protects the environment.

Zero-Waste Playground Build

The Vikings helped take some "green" ideas off site with the 4th Annual Minnesota Vikings Playground Build in June, 2009. With the help of Toro Company and KaBOOM!, the Vikings participated in a zero-waste playground build at Crestview Elementary School in Brooklyn Park. All materials from the old playground were reused or recycled and all unused material during the build was also recycled.

Waste-Reduction Recycling Program

A recycling program has been instituted at Winter Park that has reduced waste output by 67 percent.

New Lighting System

T5 fluorescent lights have replaced the metal-halide lights used at the facility since 1991, resulting in a 30 percent decrease in energy costs. The new lights also have increased brightness and longevity.

Use of Sustainable Earth Cleaning Products

Corporate Express, the Vikings cleaning products provider, offers friendly commercial cleaning products that provide superior performance. Many of the products are certified by the EPA and Green Seal.

Sustainable Construction Projects and Reduced-Flow Plumbing Fixtures at Winter Park

There is a focus on using recycled materials for new construction projects, reduced-flow plumbing fixtures and energy-efficient lighting. The players' clubhouse area and athletic training area were renovated with reduced-flow plumbing fixtures in 2008.

1961 2010

2010 MINNESOTA VIKINGS

OFFICIAL TEAM GUIDE

Kickoff 2010	
Vikings Stadium Vision	4-5
Vikings Children's Fund	6
Vikings Youth Football	7
Vikings Community Relations	8-11
Vikings Staff Directory	
Administration	
Zygi Wilf	14
Mark Wilf, Leonard Wilf, Jeffrey Wilf	
Ownership Partners	
Vikings Vice Presidents	
Vikings Board of Advisors	
Coaching Staff	
Head Coach Brad Childress	26-29
Assistant Coaches and Staff	
Vikings Personnel/Scouting Staff	
George Paton	60
Scott Studwell	61
Vikings Scouting and Personnel Staff	
Support Staff	74-78
Players	
Veterans	80-202
Rookies and Free Agents	204-213
Vikings Alphabetical Roster	
2009 Season	
Regular Season Statistics	216
Regular Season Defensive Statistics	217
Participation Chart	
Game-By-Game Starters	221
The Last Time	222
2009 NFL Standings	223
NFL Teams of the Decades	224
Records	
Attendance Records	
All-Time Leaders	227-232
Individual Records	233-239
Vikings Big Days Rushing/	
Passing/Receiving	240-241

Records cont.	
All-Time Scoring	242-245
All-Time Starting QB	
All-Time Passing/Receiving/Rushing	
Touchdowns by Season	
Team Records	
Opening Day Results/Highs	
Final NFL Offensive/Defensive Rankings	
Playoff Records	207
All-Time Playoff Leaders	255
Big Days/Playoffs	
Individual Playoff Records	
Team Playoff Records	
•	231-230
History	
Vikings Lore	
Vikings Coaching History	
Results: Year-by-Year	266-271
Vikings All-Time Records	
Overtime Games	
Primetime/Thanksgiving Games	
Series Standings	
Vikings Alumni	276-279
Vikings All-Time Games Played/Started	280
Vikings All-Time Drafts	
Pro Football Hall of Fame	285-286
Vikings Ring of Honor	287-290
Retired Jersey Numbers	290
Korey Stringer Good Guy Award	290
All-Time Players/Week/Month	291
Vikings All-Time Honors	
Pro Bowl Honorees	294
Year-by-Year	295-298
Homes of the Vikings	299
Super Bowl Results	300
Extra Points	
2010 Vikings Training Camp	302
Vikings Preseason Television	
Vikings Radio Network	
Vikings Media Policy	
2010 NFL Schedule	
Vikings Schedule	
90 001104410	

The Minnesota Vikings 2010 Official Team Guide is a production of the Minnesota Vikings Public Relations Department. Cover and inside page design by Erin Swartz and Jess Lowenberg. Printing and layout by Bolger Vision Beyond Print, Minneapolis, MN. Design and Technical Support - Bill Doll, De Schara, Monica Smith and the Bolger staff. Inside photography by Amos Smith Photography, Rick Kolodziej, Brad Madson, Steve Lucas, Paul Spinelli & Spin Photos, Brad Madson and Paul Odegard. Editor - Tom West. Editorial Assistants - Evan Koch, Jeff Anderson, Bob Hagan, Jon Ekstrom, Dan Apple, Anna Schultz and Mike Wobschall.



KICKOFF





ELEMENTS OF THE PROPOSED NEW STADIUM INCLUDE:

- 65,000 seats, expandable to 72,000 for Super Bowl and other events
- Up to 7,500 club seats and up to 150 private box suites
- 20,000 parking spaces within one-quarter mile of the new stadium
- Vikings Game Day Plaza comprising approximately 144,000 square feet of land area
- Vikings Hall of Fame and Vikings Team Store

STADIUM CONSTRUCTION BENEFITS ECONOMY DURING TOUGH ECONOMIC TIMES

Presented to the House Local Government Committee on 2/23/09

In February 2009, the Metropolitan Sports Facilities Commission released the findings of a jobs and economic impact analysis by Conventions, Sports & Leisure, International (CSL), which showed the construction and operation of a new stadium and the Minnesota Vikings franchise provides significant economic benefits to the State of Minnesota.

Key findings of the CSL report included:

- The construction of a new stadium will support approximately 13,000 jobs, including 7,500 construction and trades workers that would be utilized during the building process.
- Upon completion of the stadium, 3,400 full and part-time jobs will be supported by the economic activity generated by a new stadium and the Vikings.
- The economic activity from a new stadium will generate over \$21 million per year in tax revenue, which includes the \$18 million annually generated by the Vikings. In 2009, the Vikings paid more than \$18 million in taxes in Minnesota, through property, income and sales taxes.



As committed as the Vikings are to bringing a Super Bowl championship to the fans and to the State, the franchise is equally devoted to securing a long-term home for the team in Minnesota. The Vikings remain one of just a few NFL franchises without a stadium solution, a top priority for both the organization and the National Football League.

Due to the challenges of the Metrodome, the team currently ranks at the bottom of the NFL in stadium revenues, making it difficult for the Vikings to remain competitive. With just 10 games left in the Metrodome following the 2010 season and a lease set to expire after 2011, there is urgency for State leaders to act.

Following the conclusion of the 2010 Legislative Session, the Vikings expressed their disappointment to State leaders for their lack of action on the stadium issue. While the team respects the challenges and priorities facing the State of Minnesota, the delay has now pushed the issue into the final year of the lease and has added significantly to the overall cost. Recently, however, a bi-partisan group of legislators has stepped up to work on securing the future of the team in Minnesota, acknowledging that having an NFL team requires a stadium solution. The Vikings are working with that group, as well as with business, labor and community leaders on resolving the issue in 2011.

Building a new home for Vikings football will dramatically improve the fan experience at games, help the franchise meet basic NFL program requirements and generate the revenue needed to keep the team competitive over the long term. Addressing the issue now will also give the State a publicly-owned, multi-use facility to be used year round, keep the Vikings in Minnesota for the next generation and provide much-needed employment and economic activity.

HOW YOU CAN HELP:

 $\label{thm:continuous} \textbf{Much work remains between now and the 2010 Legislative Session, and the Vikings need your help. You can help by: \\$

- $\bullet \ Joining \ Minnesota \ Momentum, the \ grassroots \ coalition \ of \ stadium \ supporters \ (www.minnesotamomentum.com).$
- Contacting your elected officials and encouraging them to support a stadium solution in 2010.



Aerial view of the proposed Winter Garden Light Rail Station, Vikings Game Day Plaza and multi-use stadium.



There have been many changes on and off the field for the Minnesota Vikings since the team's inception, but the organization's steadfast commitment to children has always remained the same.

In light of the organization's commitment to community, the Vikings Children's Fund (VCF) was established in 1978 and has since raised over \$8 million to give back to those in need. The VCF is a means for Vikings players, coaches, cheerleaders, staff and their families to focus their community support to help children. The VCF distributes grants to health, education and family services organizations benefiting children.



In 2009 the VCF provided more than 120 grants to nonprofit organizations, including \$205,000 to the University of Minnesota Department of Pediatrics. In total, the VCF has donated more than \$5 million to support the University of Minnesota Department of Pediatrics, which boasts highly-skilled pediatricians and excels in break-through research.

To learn more about the VCF - or to make a donation - please call Patrick Leopold at (952) 828-6500. If your charitable organization is interested in applying for a VCF grant, log on to Vikings.com to download a grant application form. Grant applications need to be mailed by the end of March each year for fall awards.

VIKING CHILDREN'S FUND FACTS AND FIGURES

- The University of Minnesota Department of Pediatrics has been awarded over \$4.5 million to support research fighting childhood diseases.
- The Vikings Children's Fund supported over 50 organizations in 2009.
- The Vikings Children's Fund has supported over 300 child-related organizations across Vikings country since the inception in 1978.



The Vikings have a long-standing tradition of cooperation and progress in the areas of child and family health with the University of Minnesota. The Vikings donation to the Department of Pediatrics in 2008 was a signature moment for the Vikings Children's Fund and the University.



MINNESOTA VIKINGS YOUTH ADVISORY BOARD:

Rufus Bess- Head Coach Park Center High and Vikings alumni; Mike Grant- Head Coach Eden Prairie High; E.J. Henderson-rikings LB; Mimi Kalb- Minneapolis Park and Recreation Board; Dwight Lundeen- Head Coach Becker High; Brad Madson- Vikings Community Relations; Dave Nelson- Head Coach Minnetonka High; Jeff Robinson- Vikings Pro Scout; Bob Smith- St. Paul Municipal Athletics; Ron Stolski- Head Coach Brainerd High; Ray Tri- Head Coach Eden Valley-Watkins.



The Vikings Youth Football mission statement is to grow, support and promote youth football through fair play, health/ wellness and academics.Innovative programs reach youngsters and encourage them to be their best on and off the field through the High School Player Development 7-on-7 Tournament, Youth Football Camps, USA Football Coaching School, equipment and field grants, the Vikings All-State Football Team and Minnesota Mr. Football, the High School Coach of the Week Program and the High School Coach of the Year.



CLOCKWISE: The Vikings welcome youth football teams from across the state to play before Vikings games as part of the Vikings of the Future program...The Vikings honor an All-State team annually and recognize the squad at halftime of a home game...Giving youth coaches first-rate coaching tips keeps the future of the game bright and is the goal of the Vikings youth coaching and player development programs.





THE MINNESOTA VIKINGS "ON THE FIELD AND IN THE COMMUNITY - YOUR SPECIAL TEAM"

The Minnesota Vikings are more than a football team. The coaches, players and staff are your neighbors. Their wives or husbands may be your co-workers. Their children attend school with your children. The Vikings are a part of our community. Many schools, hospital charities and civic groups have been impacted by player involvement, staff participation and family volunteerism.

The Vikings organization is your neighbor too, as a corporate citizen actively involved in policy and service to Minnesota. The Vikings community relations department and Vikings Children's Fund handle a broad range of requests including player appearances, in-kind donations, partnering with non-profit groups on fundraisers, the production of public service announcements and team philanthropy. Since its inception in 1978, the VCF has donated more than \$4.5 million to the University of Minnesota Department of Pediatrics. The VCF has maintained a commitment to youth and families by distributing funds toward youth development, family services and education support-a total of over \$8 million given back to our community.

VIKINGS IN THE COMMUNITY

CLOCKWISE: Sidney Rice reached out to a local family whose daughter was battling cancer and invited them to the Vikings-Cowboys game in the Divisional Playoffs. Rice had the family attend the closed Saturday practice at Winter Park the day before the game where they met Rice's teammates and shared encouragement. Rice went on to tie an NFL record the next day against Dallas with 3 TD catches in a playoff game...Phil Loadholt and Bryant McKinnie visited Owatonna elementary school students to deliver a message about living an active lifestyle and staying physically fit as part of the Vikings "You Made the Team" Community Tour, a program that has visited 12 communities in the past 3 years...Adrian Peterson and Brett Favre welcomed special visitors to a Vikings practice at Winter Park. During his storied career, Favre has granted over 200 Make-A-Wish experiences and continued to work with the organization during the 2009 season with the Vikings









VIKINGS IN THE COMMUNITY

CLOCKWISE: The Vikings came out in force to promote environmental awareness at Jenny Lind School in Minneapolis, joining students in a tree-planting activity at Bohanon Park. The event highlighted the Vikings Planet Purple initiative aimed at focus on the environement. The Vikings have been on the leading edge of environmental awareness in the work place. Organization-wide the team has reduced waste, increased re-using of resources and making a strong effort to be energy-conscious...Chris Clark and teammates joined the Minnesota Department of Natural Resources' MinnAqua program to get kids from the FAIR School involved in fishing at Fort Snelling State Park. The players helped young people learn proper casting techniques, fishing safety and conservation princples...Visanthe Shiancoe and Sidney Rice travelled with Vikings owner Zygi Wilf to Austin, MN as part of the ongoing "You Made The Team" Community Tour. The Vikings taught lessons about living a healthy and active lifestyle to children at a gathering at the YMCA.







VIKINGS IN THE COMMUNITY

CLOCKWISE: Fred Evans, Ryan Cook and Heath Farwell showed they're cool with tools at the Vikings annual Playground Build. The entire organization came together to build a new playground for students at Nellie Stone Johnson school in Minneapolis... Cullen Loeffler and teammates partnered with Cheerful Givers to pack 300 birthday gift bags with toys, books and treats for less fortunate families in the Twin Cities. Cheerful Givers was founded with the goal of giving every child a happy birthday...Vikings alumni are active in the community and serve as ambassadors for the team. Pro Football Hall of Famer John Randle visited the Blue Earth County Fair in Amboy, MN during the summer of 2009...Rookie CB Chris Cook got an early start working with the Twin Cities community, helping at the annual Vikings Punt, Pass and Kick event with Special Olympics Minnesota. Cook and teammates showed competitors the finer points of each skill at Winter Park in June 2010.









VIKINGS IN THE COMMUNITY

CLOCKWISE: Vikings present and past, Chad Greenway and Ring of Honor inductee Chuck Foreman, assisted with the annual Memorial Blood Centers drive...The Vikings routinely welcome troops at practice and were visited by Air Force Technical Sergeant Chuck Smisek during the 2009 season. Smisek returned the favor by presenting the team with a United States flag that had flown over Kirkuk, Irag in honor of the Vikings to defensive backs Asher Allen and Antoine Winfield... E.J. Henderson was recognized for his commitment to community by being named the Minnesota Vikings 2009 Community Man of the Year. Henderson has long been active with several outreach programs, but stepped his volunteerism up to a new level as he expanded programs through his E.J. Henderson Youth Foundation to benefit underserved Twin Cities urban youth, an effort that was aided by a \$100,000 personal donation. Henderson joined teammates in June 2010 visiting National Guard troops at Camp Ripley in northern Minnesota, getting an up-close look at Guard life.





2010 VIKINGS STAFF DIRECTORY

ZU IU VINIIVUJ		negiuni	
OWNER/CHAIRMAN	Zygi Wilf	OPERATIONS/FACILITY	
OWNER/PRESIDENT	Mark Wilt	Director of Operations-Team Travel Director of Operations & Facilities	Luther Hippe
OWNER/VICE CHAIRMAN Ownership partners		Team Operations Coordinator/Training Cam	Ullau Lullueell In Paul Martin
Reggie Fowler, Alan Landis		Turf Manager	Grant Davisson
EXECUTIVE STAFF	, David Mandolbaam	Facilities Assistant	Eric Charlson
VP of Public Affairs & Stadium Development	Lester Bagley	DINING	
VP of Football Operations	Rob Brzezinski	Director of Food Service Operations Dietician Consultant	Geji McKinney
VP of Sales & Marketing & Chief Marketing O	OfficerSteve LaCroix	Dietician Consultant	Carrie Peterson
VP of Finance & Chief Financial Officer.	Steve Poppen	PLAYER DEVELOPMENT/LEGAL Exec. Director of Player Development/Leg	al Las Diss
VP of Player PersonnelVP of Legal Affairs & Chief Administrative O	RICK SPIEIIIIAII fficer Kevin Warren	VIDEO	jaiLes Pico
CONSULTANTS	IIIGGI NGVIII VVAITGII	Director of Video	Bob Marcus
Consultant	Bud Grant	Assistant Video Director	
Consultant-Team Historian Consultant-Stadium & Real Estate Developr	Fred Zamberletti	Video Assistant	Ryan Logan
	nentDon Becker	SECURITY	
ADMINISTRATION	Totals Unitate as	Director of Security	Kım Klawiter
Executive Assistant to Owners Executive Assistant	Tracy McDonald	SALES AND MARKETING Director of Marketing & Business Development	Dannon Hulckottor
Receptionist		Events & Hospitality Manager	Δmy Δnthony
Office Assistant	I nis Hyde	Events & Hospitality Manager Marketing Manager- Special Events	Dehra Jones
Office AssistantCOACHING STAFF		Events & Hospitality Coordinator	Scott Erdahl
Head Coach	Brad Childress	Marketing Manager- Branding and Promoti	one – Frin Swartz
Defensive Coordinator/Assistant Head Coac	h Leslie Frazier	Graphic Design Specialist Executive Producer- Vikings Entertainment Netwo	Jess Lowenberg
Offensive Coordinator	Darrell Bevell	Executive Producer- Vikings Entertainment Netwo	rk Bryan Harper
Special Teams Coordinator Running Backs	Brian Murphy	Editor & Videographer	Jordan Struck
Running Backs Defensive Line		Editor & Videographer Multimedia Specialist	IVITAS UNITAS
Assistant Offensive Line		Interactive Marketing Coordinator	Rvan Cardinal
Tight Ends		Marketing Coordinator	Brett Taher
Offensive Line	Pat Morris	Entertainment Marketing Coordinator	Nikki Myers
Linebackers		Vikings.com Writer/Editor	Mike Wobschall
Assistant Defensive Line		MVC Head Coach & Coordinator	Tami Krause
Quarterbacks		Sales & Marketing Coordinator	G.J. Rugn
Assistant Defensive Backs Wide Receivers	George Stewart	CORPORATE SALES & SERVICE Director of Corporate Sales & Service	Mika Slatac
Assistant Special Teams	Chris White	Marketing Partnerships Manager	
Defensive Backs	Joe Woods	Marketing Partnerships Coordinator	Matt Guba
Head Strength and Conditioning	Tom Kanavy	Marketing Partnerships Coordinator	Courtney Walter
Assistant Strength and Conditioning	Juney Barnett	Sales & Partnerships Assistant	
Assistant Strength and Conditioning	Martin Streight	Senior Corporate Sales Manager	Marc Morgan
Offensive Assistant/WRs Defensive Assistant/LBs	Ryan Ficken	Corporate Sales ManagerCorporate Sales Manager	Peter Duggan
Defensive Assistant/DL		Corporate Sales Manager	Ialiya Dieeseli
Quality Control/Offense-QBs	Kevin Stefanski	Corporate Sales Manager	Natalie Kolander
Assistant to Head Coach	Dennis Polian	VIKINGS CHILDREN'S FUND	
Coaching Assistant	Todd Nielson	Vikings Children's Fund Coordinator	Pat Leopold
Executive Assistant to Head Coach PLAYER PERSONNEL/FOOTBALL ADMINI	Mary Redmond	TICKETS/SUITES	
PLAYER PERSONNEL/FOOTBALL ADMINI	STRATION	Director of Ticketing & Hospitality Director of Private Suite Sales & Service	Phil Huebner
Director of Player Personnel	George Paton	Manager of Ticket Operations	J.P. Paul
Director of College Scouting Assistant Director of College Scouting		Manager of Private Suite Sales	Nicole Santelman
Pro Scout	Scott Kuhn	Ticket Sales Manager	John Nennl.
Pro Scout	Ryan Monnens	Manager of Suite Operations	Mike Manahan
Pro Scout		Ticket Sales Representative	Sharon Lohmar
Regional Scout	Conrad Cardano	Ticket Sales Representative	Chuck Pamperin
Regional Scout	Paul Roell	Ticket Account Executive	Steve Reed
Area Scout	Frank Acevedo	Ticket Account Executive	Kelli Bergsrud
Area Scout	Remaile Glay	Ticket Acct. ExecGroup Ticket Sales Ticket Account Executive	arlia Roackanhauar
Area Scout	Mike Sholiton	Ticket Account Executive	Laura Culhertson
Blesto Scout		Ticket Account Executive	
Manager-Football Information Systems	Paul Nelson	ACCOUNTING/FINANCE	,
Manager of Football Administration	Anne Doepner	Controller	
Football Information Systems Analyst	Luke Burson	Accounting Manager	
Executive AsstPlayer Personnel Personnel Consultant	Kelly Wilske	Payroll Supervisor/Accountant	Carla Smith
Personnel Consultant	Jerry Reichow	Finance Assistant	Bodde Dagget
Personnel Consultant EQUIPMENT	Paul Wiggili	Purchasing Agent	102911101 IIIIIA
Equipment Manager	Dennis Rvan	Accounting Clerk Purchasing Agent COMMUNITY RELATIONS	Aidii Javayt
Assistant Equipment Manager		Exec. Director of Community Relations/Youth Foot	ball Brad Madson
Assistant Equipment Manager	Adam Groene	Director of Civic and Business Affairs	Kimberly Fields
MEDICAL		HUMAN RESOURCES	•
Head Athletic Trainer	Eric Sugarman	Director of Human Resources	Lisa Larson
Assistant Athletic Trainer		INFORMATION TECHNOLOGY	Chamil Ni
Assistant Athletic Trainer		Information Technology Manager	
Team Physician Team Physician	JOEI BOYO, M.D.	Information Technology Specialist PUBLIC RELATIONS	1000 Hauck
Team Physician	Chris Larson M D	Director of Public Relations	Roh Hagan
Team Physician	David Olson, M.D.	Assistant Director of Public Relations	
		Assistant Director of Public Affairs	Jeff Anderson
		Public Relations Assistant	



EXECUTIVES



Zygi Wilf and his partners have relied on consistency and investment in building a winner in every aspect of their six-year ownership of the Minnesota Vikings. The Wilf family and the ownership group has worked diligently at making the Vikings an important part of the fabric of the Upper Midwest.

The Vikings are fresh off a 2009 season that took them to the steps of the NFL's biggest stage for the first time in a decade and captured back-to-back division titles for the first time in 32 years. The club won the NFC North Division for a second straight year and advanced to the NFC Championship in one of the most exciting and successful seasons in team history. The team featured 10 players who earned Pro Bowl berths.

As the franchise enters the 2010 season, a strong foundation has been established for success on the field and with civic and corporate leadership in the community. Over the last five years, the team has enhanced its already strong reputation as an NFL leader in community relations activities and has raised its level of involvement in the region. Under the stewardship of the Wilfs, the franchise has taken strides forward on the initiative for a state-of-the-art, multi-use stadium as the centerpiece of an economic development package for the state and region. The Vikings ownership is committed to investing in the state's economy and is dedicated to a world-class showcase for Minnesota's sporting future.

Wilf leads an ownership group that closely mirrors the

structure that has led the Wilf family to national prominence in their business ventures with Garden Homes Development, a nationwide leader in retail, commercial and private residential development. Joining Wilf in the Vikings venture are his brother, Mark, cousin, Leonard, and nephew, Jeffrey, along with several associates from outside the family.

The journey for Wilf from avid New York Giants fan sitting in the bleachers of Yankee Stadium in the 1960s to taking over the leadership of one of the NFL's proudest franchises has been marked by bold and well-founded business decisions, commitment to family and employees, and dedication to community.

Throughout the Wilf family's rise to prominence in real estate development, the consistent focus on philanthropy and never losing touch with family roots has been a foundation and philosophy.

Building a championship team with character has been at the core of the Wilf ownership group's growth as NFL owners. The Wilf family has stayed close to their roots, donating generously to heart-felt causes at home and throughout the world.

Wilf, the son of Joseph and Elizabeth Wilf, emigrated with his parents from Europe to the United States in the early 1950s and settled in New Jersey.

Zygi attended nearby Fairleigh Dickinson University, earning a bachelor's degree in economics and later graduated from New York Law School in Manhattan. Wilf, 60, and wife, Audrey, have four children.



Vikings owner Zygi Wilf presented 2009 Pro Football Hall of Fame inductee Randall McDaniel to the home crowd at halftime of the Vikings-Packers game on Monday Night Football on 10/5/09. As the Wilf Family enters their 6th season as stewards of the Vikings franchise, the connection between the team and the fans has never been stronger.



As the Vikings approach the 2010 season, team President Mark Wilf has played a key role in the development of the business aspects of the club and organizing the leadership of the franchise to mirror the proven family model that the Wilf family has implemented in other successful ventures. As President, Mark manages day-to-day operations and directs all business departments of the Vikings.

The Vikings will play their 50th season on the field in the fall of 2010 and the Wilf family ownership group enters its 6th in supervision of the franchise. Following a 2009 season that saw the team reach its 7th NFC Championship Game and first since 2000, as well as winning back-to-back division titles for the first time in 32 years, Wilf continues to strive for the franchise's first Super Bowl title. The connection between the fans and the team continues to deepen as the "You Made the Team" Community Tour grows more popular and purposeful.

Along with dramatic facility upgrades at Winter Park since taking over the team, the ownership group has prided itself on improving the identity and atmosphere associated with the franchise. The Vikings have been a valuable part of the fabric of life in the region since beginning play in 1961. The Wilf family takes pride in building on the strong tradition of community involvement the franchise has been known for.

The Wilfs lead an ownership group that closely mirrors the structure that has led the Wilf family to national prominence in their business ventures with Garden Homes Development, a nationwide leader in retail, commercial and private residential development.

An NFL franchise is a valuable commodity to a community and the Wilf ownership group recognizes and embraces the role as a civic leader. Under Mark Wilf's direction, the Vikings have taken a more prominent role as a business and community leader and have embraced their fans and partners locally and worldwide.

Another lifelong fan of the NFL, Mark brings the same passion and desire to succeed in professional football as his elder sibling, Zygi. Throughout their professional lives, the brothers have worked tirelessly to involve everyone associated in their businesses as members of the family. The Minnesota Vikings are especially close to the family's heart with the opportunity to be actively engaged in the game they grew up passionately following. Mark Wilf has been actively involved with the Wilf family's Garden Homes Development enterprises and has served as a principal in the family business.

A long-time fan of college and professional football, Wilf is no stranger to the game or the thrill of competition. During his collegiate years, Mark served as the radio voice of Princeton Tigers football and basketball. Wilf earned his bachelor's degree from Princeton University and later graduated from the New York University School of Law. The Wilf family tradition of generous philanthropy and advancing causes with special meaning has been passed through the generations.

Wilf, 48, and wife, Jane, have four children. The couple is actively involved in several causes close to the heart of the Wilf family.



The Wilf Family has provided the foundation for the Vikings to climb among the leaders in the NFL. The Vikings have won backto-back NFC North titles in 2008 and 2009 and the club has 22 victories in those seasons, the most in the NFC over that span and the 2nd-most in the NFL.



Leonard Wilf joins cousins Zygi and Mark Wilf with the Vikings ownership group as Vice Chairman of the team for the sixth season in 2010. Away from the Vikings, Wilf also serves as President of family-owned Garden Homes Development, a nationwide leader in retail, commercial and private residential development based in New Jersey.

Wilf earned his bachelor's degree, Cum Laude, from Boston University. Following his undergraduate work, Wilf graduated with a law degree from Georgetown University.

During his tenure at Georgetown, Wilf was editor of the Georgetown Law Review. Wilf went on to receive a Master of Law in Taxation from New York University.

Active with several professional and civic groups, Wilf is Vice Chairman on the Board of Trustees of NYU and the NYU

Law School. He is a member of the New Jersey, New York and American Bar Associations. Wilf serves as Chairman of the American Society of Yad Vashem, a Board Member of New York Presbyterian Hospital and Allen-Stevenson School. He is an involved member of the International Council of Shopping Centers, New York Athletic Club and Friars Club.

Wilf and his wife, Beth, have four children and are active members of the community through the First Tee Program, Central Park Conservancy and Metropolitan Opera. Wilf was appointed by President Clinton to the U.S. Holocaust Memorial Council in January 1997 and spearheaded the construction of the Metrowest Campus of UJA-Federation in East Hanover, NJ. He and his family reside in New York City.



Jeffrey Wilf, nephew of Zygi and Mark Wilf, continues the family involvement with all aspects of the Wilf businesses. He is involved with the Wilfs' Garden Homes operations and with the Minnesofta Vikinos.

Wilf graduated from Harvard University with a bachelor of arts in government.



Lenny Wilf, Mark Wilf and Zygi Wilf presented the ALS Association of Minnesota with a \$10,000 check during the 2009 season. The disease has affected alumni players Orlando Thomas and Wally Hilgenberg, whose families were on hand for the ceremony.



Reggie Fowler is the owner of Spiral, Inc. Fowler's background includes management positions in manufacturing, finance, aerospace, real estate development and distribution. He holds a Masters of Business Administration from the University of Arizona.



Alan Landis has achieved acclaim in the business world and the philanthropic community through his visionary thinking in each area. As founder and chairman of The Landis Group, he has put his stamp on the land development industry with a pair of landmarks, the Princeton Landmark Carnegie Center and Tower Center Office and Hotel Complex. A graduate of New York University, Landis holds a bachelor's degree in accounting. He is active in causes ranging from the National Prevent Child Abuse organization to the Foundation for Fighting Blindness. Alan and wife, Linda, have a son, Scott, and daughter, Dana. The couple resides in New York City.



David Mandelbaum has served as General Partner of Interstate Properties since 1968, a trustee of Vornado Realty since 1979 and Director of Alexander's, Inc. since 1995. Mandelbaum has been a member of the law firm Mandelbaum & Mandelbaum, P.A. since 1967 and holds a law degree from Harvard. He earned his undergraduate degree at Princeton University. Mandelbaum and wife, Karen, have been married for more than 40 years. The couple has four sons, Richard, Michael, Jeffrey and Jonathan and resides in Livingston, NJ.



Lester Bagley brings more than two decades of public affairs experience in his role as the Vikings Vice President of Public Affairs and Stadium Development. Currently in his 6th year as a vice president, Bagley oversees the team's public relations, public affairs, community relations and charitable giving initiatives. Along with a prominent role in external relations, he also directs internal communications for the team and has spearheaded the efforts to restructure the Vikings Children's Fund and enhance community outreach and youth football programs.

Bagley also leads the Vikings quest to finance and build a new stadium, an effort that is a top priority for the team and the National Football League. With the Metrodome lease set to expire after the 2011 season, Bagley and the Vikings are working with elected officials, business, labor and community leaders in an effort to construct a new publicly-owned facility as part of a broader economic development proposal. Building a new home for Vikings football will enhance the game day experience for fans and generate the necessary revenue to keep the team competitive over the long term. Bagley is charged with overseeing the public affairs and stadium development team that is working diligently to bring Minnesota this world-class, multi-purpose venue.

Over the last several years, Bagley has been instrumental in the Wilf ownership group's efforts to enhance the Vikings presence in the Twin Cities community and throughout the state. He leads the Vikings "You Made The Team" Community Tour, which connects the team with Vikings fans and charitable causes throughout Greater Minnesota. This ownership initiative has taken

Vikings players and personnel into 12 different communities across the state over the past three years. Bagley also helped develop the Vikings Board of Advisors, a club initiative aimed at increasing the organization's interaction with Minnesota's CEO-level civic and business leaders.

Before joining the Vikings, Bagley operated Bagley Public Affairs from 1999-2005. The Minneapolis firm specialized in issues management, public relations and public affairs. From 1993-99, Bagley served as associate director and heliped lead the Minnesota Business Partnership, the public policy organization comprised of the chief executive officers of 100 of Minnesota's largest companies. He also spent five years working in public affairs and public relations in Washington D.C.

A native of Barron, WI, Bagley began college at the University of Minnesota before graduating from the University of California at Los Angeles (UCLA) with a bachelor's degree in political science. He served as a White House intern and studied at Oxford University during his undergraduate days.

Bagley currently sits on the boards of the Public Affairs Council, Athletes Committed to Educating Students (ACES), the Minneapolis Regional Chamber of Commerce, Meet Minneapolis and the Vikings Children's Fund.

Bagley's wife, Wendy, who has a bachelor's degree from the College of St. Catherine, has served on the staffs of three successive Minnesota governors. The couple resides in Minneapolis with their sons, Michael and Charles.



As Rob Brzezinski enters his 18th season in the NFL and 12th with the Minnesota Vikings in 2010, the team's strategic salary cap management has significantly contributed to the retention of core players, the addition of key free agents and the overall talent and depth of the team. Brzezinski joined the Vikings in 1999 as Director of Football Administration and was promoted to Vice President of Football Administration in 2001. He was elevated to his current position as Vice President of Football Operations in 2002.

The foundation of the Vikings team that has won the most games in the NFC (22) since 2008 and has won back-to-back NFC North titles remains strong in 2010 due to careful and calculated planning and being prepared for the unexpected in the modern NFL.

The Vikings have been aggressive and have had success in recent free agency and via trade, adding future Pro Bowlers in nearly every offseason since 2004 with CB Antoine Winfield (2004), DT Pat Williams (2005), G Steve Hutchinson (2006), DE Jared Allen (trade, 2008) and QB Brett Favre (2009). The Vikings also acquired key players on the 2008 and 2009 NFC North title

teams through free agency with LB Ben Leber, RB Chester Taylor and K Ryan Longwell all joining Hutchinson in the 2006 free agent class, TE Visanthe Shiancoe joined the club in 2007 and WR Bernard Berrian in 2008 and in 2009 retained free agent special teams standout Heath Farwell, who went on to earn Pro Bowl honors that season.

Prior to joining the Vikings, Brzezinski spent the previous six seasons (1993-98) with the Miami Dolphins where he advanced to the position of Staff Counsel/Salary Cap. Brzezinski has been involved with teams that have finished .500 or better in 14 of his 17 seasons in the NFL, have made the playoffs 9 times and have won a Division title 4 times. During the salary cap era of the NFL (1994-2009), both the Dolphins and Vikings are among the NFL's best in winning percentage and playoff appearances.

In his current role, Brzezinski works closely with Head Coach Brad Childress and Vice President of Player Personnel Rick Spielman on football-related strategic planning, Brzezinski is also responsible for salary cap management, negotiation of player contracts, football operations and administration, team operations, medical and training staff, equipment, video, and player

development. He has also represented the Vikings at the League meetings.

Brzezinski has NFL management experience in nearly every are critical to operating a successful NFL franchise. He has worked as the top football executive, has experience running a player personnel department, and has researched, developed and implemented processes and technology for the efficient management of pro and college scouting, including the college draft. Brzezinski also has experience in managing the business operations of an NFL franchise and, while in Minnesota, has transformed a substantial salary cap deficit into a long-term competitive advantage. Brzezinski has had the privilege of working for some of the most successful and decorated head coaches in NFL history, including Don Shula, Jimmy Johnson and Dennis Green. In 2006, Brzezinski played a significant role in the head coaching search and interview process that resulted in the hiring of Brad Childress, the first of 10 head coach hirings in the NFL that season.

Brzezinski is a member of the NFL Management Council's Club Services Committee, which has developed new technology and systems for player contract reporting, salary cap management and information management. In 2004 Brzezinski was invited to participate in the NFL-Stanford Program for Managers at the Stanford Graduate School of Business, a program developed by the NFL to promote development of leaders within the League.

In Miami, Brzezinski assisted in managing business affairs, which included salary cap administration, player contract negotiations, operations and legal affairs. In his tenure, the Dolphins compiled a 55-41 regular-season record and made the playoffs four times.

Brzezinski earned degrees from Nova Southeastern University in Fort Lauderdale, a Juris Doctorate in 1995 and a Bachelor of Science in education in 1992. In addition, Brzezinski is a member of the Florida Bar. Brzezinski and his wife, Leah, who has earned a doctoral degree in education, have 4 children: Ki, Jae, Grace and Anna. The Brzezinski family resides in Edina is very active in the community raising money and awareness for adoption-related causes.



Steve LaCroix enters his 10th season with the Vikings in 2010 as the team's Vice President of Sales and Marketing & Chief Marketing Officer. LaCroix oversees all aspects of Vikings generated revenues, including corporate sales, sponsorships, media sales, ticket sales, suite sales and hospitality. LaCroix also leads the team's marketing, radio and television programming, websites, new media initiatives, merchandise and e-commerce operations, community and special events, marketing partnerships, advertising, branding, promotions, fan relations and game day activities.

The Vikings business efforts kept pace with the success of the team on the field in 2009. The team reached a precedent-setting naming rights partnership for the home field of the Vikings, renaming the facility Mall of America Field at Hubert H. Humphrey Metrodome. As the only remaining tenant, the Vikings also launched a rebranding of Mall of America Field by securing entry gate signage naming rights patnerships with Caribou Coffee (Gate F) and Minnesota Army National Guard (Gate H). LaCroix has led the team to record-setting sales revenues each year in his tenure with the Vikings and cultivated new partnerships with the business community throughout Minnesota and the Upper Midwest. In 2009, the Vikings continued their home game sellout streak to now reach 126 straight games.

The Vikings were poised to make the most of legendary free agent Brett Favre signing with the team in mid-August. The team sold over 4,000 season tickets and 15,000 single-game tickets in the 72 hours after Favre's signing. The Vikings already large TV and radio audiences received a boost as well. The Vikings-Packers game on Monday Night Football in at Mall of America Field was the most-watched event in the history of cable TV and the game at Lambeau Field four weeks later was the 2nd-most-watched regular season game in NFL history.

In LaCroix's tenure, he has led a variety of additional new initiatives. The team has introduced a new, more modern design of the Vikings traditional uniforms and the addition of throwback uniforms. The club has brought radio and television broadcast rights in-house, created the Vikings Entertainment Network (VEN) and started year-round weekly television and radio programming. The team has had multiple full re-designs of Vikings.com, opened three Vikings Locker Room official retail stores and contstructed two club seating offerings (TicketExchange Touchdown Club and Samsung Legends Club) that created the first premium seat offering at Mall of America Field. Fans have been treated to the

introduction of Viktor the Vikings, the team's official mascot, and the Skol Line drum line. Several new fan events, including Inside the Vikings, State of the Vikings and Vikings Fan Forums connect the club with the fans. The team will engage in the 50th Season Celebration in 2010, honoring the Vikings history.

LaCroix has served on the NFL Club Business Working Group comprised of eight club executives to help shape strategies for implementing league and club initiatives. LaCroix has served for several years on the Steering Committee of the National Sports Forum, the sports industry's leading annual conference. In 2005, LaCroix was invited to participate in the NFL-Stanford Program for Managers at the Stanford Graduate School of Business, a program developed by the NFL to promote development of leaders within the League.

LaCroix's charitable involvement includes serving as Treasurer of the Viking Children's Fund, which has raised over \$9 million since 1978 benefiting children's health, education and family services throughout the Upper Midwest, including the University of Minnesota Department of Pediatrics. LaCroix also serves on the Local Advisory Board of Clear Channel, as well as the Board of Directors, Executive Committees and Marketing Committee Chairs of Hunger Related Events/Taste of the NFL- a national hunger relief organization and Summitt Academy OIC-a Twin Cities non-profit vocational and educational training center.

Prior to joining the Vikings, LaCroix worked as the Director of Sponsorship Sales for Pacers Sports and Entertainment in Indianapolis, IN from 1999-00. His main responsibilities included overseeing the corporate sales efforts for the National Basketball Association's Indiana Pacers, the WNBA's Indiana Fever and other sports and entertainment events held at Conseco Fieldhouse, for which he negotiated the naming rights deal.

During LaCroix's tenure with Pacers Sports and Entertainment, which began in 1991 as a sales representative, the organization saw dramatic increases in sponsorship, ticket sales and other major corporate partnerships.

LaCroix earned his bachelor's degree at the University of lowa and his master's at Western Illinois University. Steve and wife Sue, who holds her bachelor's degree in nursing from the University of lowa, have two children, Katie and Alex. The LaCroix family resides in Minnetonka.



Steve Poppen begins his 12th season with the Vikings in 2010, currently serving as Vice President of Finance & Chief Financial Officer. Poppen joined the Vikings in 1999 and is responsible for all financial aspects of the team including business planning, budgeting, day-to-day financial and administrative operations, human resources, information technology, facilities, new stadium project financing and is the team liaison with the Metropolitan Sports Facilities Commission.

A native of Watertown, SD, Poppen spent eight years before joining the Vikings as a Certified Public Accountant in the business assurance group of PricewaterhouseCoopers LLP in Kansas City. In 2006 Poppen participated in the NFL-Stanford Program for Managers at the Stanford Graduate School of Business, a program developed by the NFL to promote growth of leaders within the League. Poppen helped engineer the dramatic renovations to Winter Park during the 2006 off-season that featured a total remake of the locker room and equipment facilities and upgrade of the athletic training areas. In 2009, he joined the NFL's Green Committee to enhance environmental awareness among clubs. Poppen has been key in the Vikings Planet Purple internal initiatives to operate the franchise in a more Earth-friendly way.

Poppen received his bachelor's degree in accounting from Evangel University in Springfield, MO in 1991. An active member of his community, Poppen serves on the board of Minnesota Teen Challenge, a faith-based drug and alcohol rehabilitation program for Minnesota adults and teens. Poppen serves on the board of the Minneapolis Downtown Council, an organization promoting business development in downtown Minneapolis, and holds a position with the Minnesota State Fair Foundation board of directors and serves as the chair of the Audit Committee. The State Fair Foundation was created to preserve and improve the historic Minnesota State Fair buildings and grounds and support State Fair educational, scientific and agricultural programs.

Poppen and his wife Christy, who holds a bachelor's degree in elementary education from Evangel, have four children, Natalie, Andrew, Nathan and Avery. The Poppen family resides in Chanhassen.



With two decades of NFL personnel experience, Rick Spielman begins the 2010 season with the Vikings on the heels of some of the most successful player acquisition periods in team history.

The Vikings have won consecutive NFC North titles the past 2 seasons, a feat not accomplished by the Vikings since 1977-78. The Vikings have won the most games (22) in the NFC over the past 2 seasons and have made a series of strong moves in free agency, drafting and trades. Spielman begins his 20th season as an NFL executive with his 4th franchise in 2010. Spielman's teams have won 5 divisional titles and advanced to the playoffs 8 times. Spielman assumed the Vikings' Vice President of Player Personnel role on May 30, 2006 and is responsible for overseeing the Vikings' pro and college scouting departments.

The Vikings boasted an NFL-best 10 players who earned Pro Bowl honors in 2009 and the team featured the NFL's Rookie of the Year for the 2nd time in the past 3 seasons when Percy Harvin followed in the footsteps of Adrian Peterson from 2007. Harvin was part of a 5-member 2009 Vikings draft class that also featured fellow All-Rookie team honoree RT Phil Loadholt and had all 5 members start at least 1 game during the season.

The 2009 Vikings benefitted from talent and depth built over recent seasons. Of the Vikings 10 Pro Bowlers in 2009, 9 of the players were drafted, acquired by trade or free agency or received

contract extensions under Spielman's watch.

Spielman has climbed the ranks of NFL personnel departments with Detroit, Chicago and Miami, ascending to General Manager of the Dolphins for the 2004 season. Spielman's tenure with all 3 franchises has been highlighted by drafting impact players throughout the seven rounds and making key trades and free agency acquisitions.

He began his NFL career as a scout with Detroit in 1990 and worked with the club in college scouting for 5 seasons before adding pro scouting duties in 1995 and '96. He moved to Director of Pro Personnel for the Bears from 1997-99 before joining the Dolphins in 2000 as Vice President of Player Personnel. He was promoted in 2002 to Senior Vice President-Football Operations/ Player Personnel and eventually General Manager in 2004. Spielman left the Dolphins during the 2005 off-season and worked with ESPN as an NFL analyst before joining the Vikings. While with Miami for 5 seasons, the team had a winning record 4 times, won the AFC East in 2000 and went to the playoffs in 2000 and 2001 but missed the playoffs in 2002 and 2003 despite 9-7 and 10-6 records respectively. The team drafted its top WR, Chris Chambers, in 2001 and traded for RB Ricky Williams in 2002. Williams posted the top two single-season rushing marks in Miami history with 1,853 yards in 2002 and 1,372 in 2003.

The Dolphins' 2005 draft class included 1st-round RB Ronnie Brown, who led the team in rushing with 907 yards and ranked 2nd among all NFL rookies. Joining the impressive rookie group was LB Channing Crowder (3rd round) and CB Travis Daniels (4th round), who both went on to start 14 games in 2005 and finished the season ranked 2nd and 5th on the team in tackles respectively. During his 3 seasons with Chicago the team amassed some of the talent that has propelled the team to the top of the NFC North and found gems late in the draft. The 2000 draft class featured the core of the Bears defense in future years with 6-time Pro Bowler and NFL Defensive Player of the Year LB Brian Urlacher selected in the 1st round and Pro Bowl S Mike Brown, the Bears all-time leader in defensive TDs, drafted in the 2nd round. The team selected perennial Pro Bowl C Olin Kreutz in the 3rd round of the 1998 draft and followed with a 3rd-round find in 1999 by taking WR Marty Booker. The team uncovered 4th-rounders LB Rosevelt Colvin (1999) and LB Warrick Holdman (1999) along with CB Jerry Azumah in the 5th round (1999). The team traded a 7th-round pick in 1999 to arch-rival Green Bay for KR Glyn Milburn, who went on to the Pro Bowl that season. Spielman got his first taste of NFL personnel analysis as a college scout with Detroit from 1990-94 and added pro scouting responsibilities for his final 2 seasons (1995-96) in the Motor City. The Lions enjoyed one of the finest stretches in franchise history in the early 1990s, winning a pair of NFC Central titles in 1991 and 1993 and the team advanced to the playoffs in 1991, '93, '94 and '95. The trio of consecutive post-season berths was a first for the team. The 1991 team set a franchise record with a 12-4 regular season mark, hosted and won a playoff game for the first time since 1957 and advanced to the NFC Championship Game against Washington, losing out on the chance to play in Super Bowl XXVI at the Metrodome. The Lions drafted well during Spielman's tenure, selecting the core talent for the team and several players who earned regular Pro Bowl accolades. The club drafted WR Herman Moore in the 1st round of the 1991 draft and he went on to four Pro Bowl berths while defensive linemen Robert Porcher and Luther Elliss were 1st-round picks in 1992 and 1995 respectively and each earned multiple trips to

Hawaii. The 1995 draft class was especially deep, featuring Elliss, TE David Sloan (2nd round), LB Stephen Boyd (3rd round) and FB Cory Schlesinger (6th round). Elliss, Sloan and Boyd have been Pro Bowlers while Schlesinger was a 3-time Pro Bowl alternate. The team drafted Lions career scoring leader K Jason Hanson in 1992 (2nd round), who has earned a reputation as one of the top kickers of his era.

Following Spielman's playing career at Southern Illinois from 1983-86 he was invited to training camp with the San Diego Chargers (1987) and Lions (1988). As a collegiate player, Spielman was a 1st-Team All-Gateway Conference honoree as a junior and part of the 1983 NCAA Division I-AA national championship team as a redshirt freshman. His younger brother, Chris, was a Pro Bowl LB and a 2nd-round pick of the Lions in 1988. He played 11 NFL seasons with Detroit (1988-95) and Buffalo (1996-98).

Spielman has a bachelor's degree from Southern Illinois and a master's from Ohio State. He and his wife, Michele, have been active with children's charities. The couple has adopted six children, Juan, Luis, Ronnie, J.D., Omie and Whitney.



Kevin Warren's extensive background in athletics and unique perspective in both law and business have been instrumental to the Wilf family ownership group for the entire 6 seasons of their stewardship of the Minnesota Vikings.

Warren enters his 12th season in the NFL and his 6th with the Vikings in 2010. Warren is the Vikings' Vice President of Legal Affairs & Chief Administrative Officer with responsibility for various day-to-day business operational and administrative issues, special projects, legal affairs and strategic planning, while also serving as the Vikings' primary liaison with the NFL.

The 2009 Vikings won a 2nd-straight NFC North title and advanced to the NFC Championship game for the 1st time in a decade. Off the field, the popularity of the team reached new heights. The club entered into a new naming rights partnership for Mall of America Field at HHH Metrodome during the season and launched naming rights deals for individual gates at the stadium.

Prior to joining the Vikings, during 2003-05, Warren worked with the international law firm of Greenberg Traurig, including working with the Wilf ownership group during their acquisition of the Vikings. Warren spent 2001-03 with the Detroit Lions as Senior Vice President of Business Operations & General Counsel. While working with the Lions, he was recognized by Crain's Detroit Business on their "40 Under 40" list, recognizing the top 40 Detroit business leaders under the age of 40. Prior to joining

the Vikings' NFC North rivals in Detroit, Warren worked from 1997-2001 with the St. Louis Rams, including the Rams' Super Bowl XXXIV championship over the Tennessee Titans. During his tenure with St. Louis, Warren served as Vice President of Football Administration in 2001 after working as Vice President of Player Programs & Football Legal Counsel from 1997-2000.

Following his graduation from law school, Warren's first exposure to sports law came when he worked with an Overland Park, KS law firm that specialized in representing universities charged with NCAA violations. Warren also worked as a sports and entertainment attorney/agent, representing various professional athletes and entertainers.

sional athletes and entertainers.

Warren's involvement in athletics helped pave the way for his future career. A native of Tempe, AZ, Warren attended Grand Canyon University in Phoenix where he earned his undergraduate degree. While at Grand Canyon, he excelled both in the classroom and on the basketball court. Warren scored over 1,100 points during his career at Grand Canyon and earned GTE/CoSida Academic All-America as a senior along with NAIA Academic All-America honors as both a junior and senior.

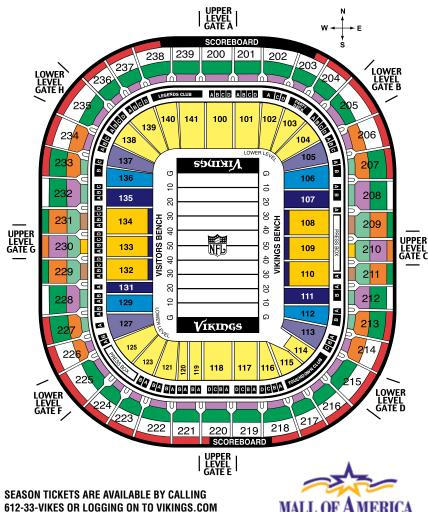
Warren earned his bachelor's degree in business administration from Grand Canyon University in 1986, his master's degree in business administration from Arizona State University in 1988, and his Juris Doctorate degree from the University of Notre Dame School of Law in 1990. Warren is a member of the Kansas and Michigan Bar Associations.

Several members of Warren's family have helped fuel his lifelong passion for sports, including his father, the late Dr. Morrison Warren, Sr., who played professional football for the Brooklyn Dodgers in 1948 during the era of the All-American Football Conference, before the league was merged with the NFL. The senior Warren would go on to be the first African-American President of a major college bowl game when he was named President of the 1982 Fiesta Bowl. Warren's oldest brother, Morrison, Jr., was one of the first African-American scholarship athletes at Stanford, playing football for the Cardinal in the early 1960s, before a severe knee injury cut short his promising athletic career.

An active member of the Twin Cities community, Warren served on the United Way Board of Directors from 2007-10, has served on the Page Education Foundation Board of Directors since 2006 and was recognized by Twin Cities Business Journal in 2006 as a Minority Business Leader. Warren has also served as a member of the Fiesta Bowl Board of Directors since 2004.

Warren and his wife, Greta, who holds a bachelor's degree from Kansas State University, have a daughter. Peri, and a son, Powers. The Warren family resides in Chanhassen, MN.

MALL OF AMERICA FIELD AT Hubert H. Humphrey Metrodome



In 2007, Vikings ownership reached out to a broad cross-section of Minnesota business and community leaders and recruited them to serve on the Vikings Board of Advisors.

The Minnesota Vikings Board of Advisors meets to discuss and provide feedback on Vikings core issues, including the team's sales and branding initiatives, stadium development project and community relations programs. The Board of Advisors helps keep the Vikings organization connected and focused on the key issues and dynamics facing Minnesota and our community.

2010 MINNESOTA VIKINGS BOARD OF ADVISORS

Dick Anfang, Past President; MN State Building & Construction Trades Council

Mick Anselmo, Sr. Vice President, Market Manager; CBS Radio Minneapolis

Senator Rudy Boschwitz, Founder; Home Valu

Bill Dunlap, Chairman and CEO (retired); Campbell Mithun

Brian Dunn, President and COO; Best Buy Co., Inc.

Jay Fishman, President and CEO; The Travelers Companies, Inc.

Bud Grant, Former Head Coach; Minnesota Vikings

Sue Haigh, President; Twin Cities Habitat for Humanity

Michael Hoffman, Chairman and CEO; Toro Company

Meg Katzman, Executive Director; Ronald McDonald House Charities Upper Midwest

Wayne Kostroski, Founder and Owner; Taste of the NFL/Cuisine Concepts

Bob Lurtsema, Principal; Viking Update

Harvey Mackay, Chairman; MackayMitchell Envelope Company G. Mike Mikan, Executive Vice President and CFO; UnitedHealth Group

Ted Mondale, Chairman and CEO; Nazca Solutions. Inc.

David Olson, President; Minnesota Chamber of Commerce

Ray Owens, Executive Vice President - Capital Markets; Piedmont Office Realty Trust, Inc.

Alan Page, Justice; Minnesota Supreme Court

Tom Rosen, President and CEO; Rosen's Diversified

Steve Sanger, Former Chairman and CEO; General Mills. Inc.

Joe Schmit, Sports Director;

KSTP TV

John Stanoch, President Minnesota; Qwest Communications

Jim Stapleton, President and CEO; B&R Consultants

Doug Steenland, Former CEO; Northwest Airlines

Charlie Weaver, Executive Director; Minnesota Business Partnership

50 SEASONS OF BIG MOMENTS

See the Vikings up close this season.

Limited lower level season tickets are available now. Call 612-33-VIKES or visit vikings.com/tickets for more information.





COACHES



Vikings head coach Brad Childress enters his 5th season at the helm of the franchise and continues to build on a foundation that has produced an NFC-best 22 wins in the past 2 seasons and guided the team to the NFC Championship game for the 1st time in nearly a decade in 2009. The Vikings have won consecutive NFC North titles for the 1st time since 1977-78 and are among only 3 NFL teams entering 2010 with back-to-back Division championships.

Childress enters his 33rd season in coaching and 13th on NFL sideline in 2010. The 2009 NFC North title was Childress' 6th division crown in the past 9 seasons dating back to 2001 with Philadelphia and the 7th playoff appearance in his past 10 seasons. In his past 10 NFL seasons between Minnesota and Philadelphia, Childress has been part of teams that have only suffered 2 losing seasons.

The 2010 Vikings enter the season with a core of talented players that included 10 players who were Pro Bowl honorees in 2009, matching the most in Vikings history and leading the NFL last season. The team benefitted from a strong draft class that featured Offensive Rookie of the Year WR

GETTING DEFENSIVE

The Vikings ranked #1 in NFL rushing defense in 2006, 2007 and 2008 and ranked #2 in rush defense in 2009. The Vikings ranked #6 in total defense in 2008 and 2009, the 1st time since 1993-94 the team ranked in the NFL's top 10 in consecutive seasons.

VIKINGS SINGLE-SEASON RUSHIN	G YARDS ALLOWED
2006	985 yards
1969*	1,089 yards
1994	1,090 yards
2007	1,185 yards
2008	1,230 yards
*14 game season	

VIKINGS TOP DEFENSIVE RANKINGS	
1969#	1
1970#	1
1975#	1
1988#	1
1989 #	1
1993 #	1
1971#2	2
1968#5	5
1972#	5
1994 #5	5
2008 #0	6
2009 #0	6
1966#0	6
1967#0	6
1976#0	6
2009 NFL SACKS	
Minnesota	8

Pittsburgh47

Miami44

Philadelphia......44

San Francisco......44

Percy Harvin and All-Rookie OT Phil Loadholt. All 5 members of the 2009 draft class started at least 1 game during the season and blended well with the veterans already in place.

The 2009 Vikings posted one of the most balanced seasons in recent memory. The squad's 12 wins tied for 2nd-best in team history and featured some record-setting individual performances. The team signed free agent QB Brett Favre on August 18 and the veteran QB's presence helped elevate the play of the entire offense. Favre enjoyed career-highs in passer rating (107.2), completion percentage (68.4%) and threw 33 TD passes against 7 INTs. He built a passing rapport with WR Sidney Rice, who led the team in receiving and earned his 1st Pro Bowl berth along with TE Visanthe Shiancoe, who set a team record by a TE with 11 TD catches. The Vikings passing offense made a 17-position jump to #8 in the NFL in 2009 from #25 in 2008. The Vikings ground game continued to excel as RB Adrian Peterson set a team record and led the NFL with 18 rushing TDs and posted the 3rd-best rushing total in team history with 1,383 yards.

Defensively the Vikings led the NFL with 48 sacks and ranked #6 in total defense for the 2nd straight season, the 1st time since 1993-94 the team had consecutive top-10 defensive units. The squad ranked #2 in the NFL in rushing defense after ranking #1 for the previous 3 seasons. The special teams units featured a pair of Pro Bowlers in cover man LB Heath Farwell and kickoff returner WR Percy Harvin, who set a new team record with a pair of kickoff return TDs.

ADDING TALENT AND KEEPING CHEMISTRY During Childress' 4 seasons leading the Vikings the team has had 12 players earn 17 NFC Player of the Week honors, including 6 in 2009- 4 on offense, 1 on defense and 1 on special teams. Of those 12 players, 11 joined the Vikings via free agency, trade or the draft since Childress came to the team. Since 2006 the Vikings have had 14 players earn 26 Pro Bowl honors, including an NFL-best 10 Pro Bowlers in 2009. In the past 3 seasons the Vikings have twice drafted the NFL's Rookie of the Year- Harvin in 2009 and Peterson in 2007.

The Vikings ability to add key elements through free agency, trades and the draft while keeping solid team chemistry has been a fundamental principle under Childress' leadership. Finding players whose talents fit the team-first philosophy and whose work ethic matches that of their teammates has helped build a roster that is single-minded and accountable to one another.

STAYING THE COURSE THROUGH ADVERSITY Since taking over the Vikings in 2006, Childress' teams have one of the most productive rushing attacks in the NFL. The Vikings have the 3rd-best rushing yards per carry (4.5 ypc) and the 4th-most rushing yards (136.1 ypg) in the NFL.

The Vikings have been able to overcome adversity and play their best football in the critical times of the season. The Vikings are 19-8 in the months of November and December during the 2007-2009 seasons combined. The 2008 squad bounced back from a 1-3 start to go 10-6, the only team in the playoff field that started the season 1-3. The 2008 squad also had to overcome the loss of 2 of the 3 team-voted MVPs from the previous season to injury early in the season. Emerging NFL star LB E.J. Henderson went on injured reserve with a season-ending injury in the 4th game of the year after being named 2007 Vikings Defensive MVP by his teammates and selected as the 2008 defensive captain. Fellow LB Heath Farwell was lost for the year in the preseason opener to a knee injury after being tabbed as the Vikings Special Teams MVP in 2006 and 2007. The Vikings coaching staff was able to move on by developing depth behind each player and adjusting to the enormous loss of both players.



The 2009 Vikings tied a team record and led the NFL with 10 players being named to the Pro Bowl, the Vikings have built a foundation of talent through drafting, free agency and trades, represented by 5 of the Pro Bowlers being acquired in the draft, 4 via free agency and 1 by trade. The Vikings have won 22 games in the past 2 seasons, the most wins in the NFC in that span and 2nd in the NFL.

PROVEN SUCCESS WITH PHILADELPHIA

Childress joined the Vikings following a 7-year stint with the Philadelphia Eagles, including the final 4 seasons as offensive coordinator. During his tenure in Philadelphia, the Eagles represented the NFC in Super Bowl XXXIX, amassed a 70-42 (625) record in the regular season, won 4 straight NFC East titles from 2001-04 and advanced to the playoffs from 2000-04. During Childress' time as offensive coordinator (2002-05), the Eagles were 43-21 in the regular season, the most wins in the NFC over that span. Since joining the Eagles in 1999, Childress' teams had a 13-1 mark against NFC North teams including playoff wins over Chicago, Green Bay and Minnesota.

The Eagles offense under Childress was able to excel while adjusting to personnel transition and injuries. The team ranked in the NFL's top 10 in total offense twice in those 4 seasons and assembled numerous individual achievements. In the 4 seasons Childress guided the offense, the team amassed 5,000+ yards each season, averaging 333.8 yards per game in that span. The Eagles offense from 2000-05 featured 7 players who earned 14 berths in the Pro Bowl, highlighted by signal caller Donovan McNabb. Joining McNabb in Hawaii over the span were TE Chad Lewis (3 times), TTra Thomas (2), G Jermane Mayberry (1), T Jon Runyan (1), WR Terrell Owens (1) and RB Brian Westbrook (1).

The Eagles improvement during Childress' tenure was remarkable as the team went 5-11 in Andy Reid's staff's first season in 1999. A year later the 2000 Eagles won the 1st playoff game in 8 seasons for the franchise. The 2001 team that won the NFC East was the 1st division title for the Eagles since 1988 and the 2004 team that won 13 regular season games

RUSHING IDENTITY

The Vikings running game has evolved into one of the best in the NFL over the past 4 seasons, highlighted by Adrian Peterson leading the NFL in rushing in 2008 with a team-record 1,760 yards and in 2009 he led the NFL and set a new team record with 18 rushing TDs. Peterson has already set 3 of the top 4 yardage marks in team history.

VIKINGS SINGLE-SEASON BUSHING

RB, SEASON	YARDS
Adrian Peterson, 2008	1,760
Robert Smith, 2000	1,521
Adrian Peterson, 2009	1,383
Adrian Peterson, 2007	1.341
Michael Bennett. 2002	1.296
Robert Smith, 1997	1.266
Chester Taylor, 2006	1,216
VIKINGS SINGLE-SEASON RUSHING TDs	
RB. SEASON	TDs
Adrian Peterson, 2009	18
Chuck Foreman, 1975	
Chuck Foreman, 1976	

Terry Allen, 1992....

en route to the NFC title set the franchise record for wins.

COLLEGIATE PROGRAM BUILDING

Before joining Reid's staff with the Eagles, Childress spent 8 seasons, 1991-98, on the University of Wisconsin campus coaching quarterbacks, running backs and ascending to offensive coordinator. During his tenure in Madison the Badgers played in 5 bowl games, highlighted by Rose Bowl victories to cap the 1993 and 1998 seasons. Led by head coach Barry Alvarez, the coaches inherited a team that was 1-10 in 1990, but turned the program around quickly by finishing as Big Ten co-champions in 1993 and topped UCLA in the Rose Bowl. The Big Ten title and Rose Bowl berth were the 1st for UW since 1963 and the team featured Vikings offensive coordinator Darrell Bevell at QB. The Badgers repeated the accomplishment during the 1998 season, sharing the conference title and beating UCLA in the Rose Bowl in Childress' last season at the school.

His coaching career began at Illinois from 1978-84 where he began as a graduate assistant before coaching the Illini RBs and WRs. Childress' first taste of NFL coaching came as quarterbacks/quality control coach of the 1985 Indianapolis Colts. He went on to coaching stops at Northern Arizona from 1986-99 and Utah in 1990. It was at NAU where he first met Reid and worked on Lumberjack staffs that featured future NFL head coaches Marty Mornhinweg, Bill Callahan and Reid.

Childress and wife, Dru-Ann, have 4 children- Cara, Kyle, Andrew and Christopher. Born and raised in Aurora, IL, Childress attended Marmion Academy. Childress briefly played QB and WR at Illinois before graduating from Eastern Illinois with a bachelor's degree in psychology. In 2008 Childress was recognized by his alma mater with the Marmion Centurion Award, the highest honor bestowed on Marmion alumni for exceptional achievement in their chosen field.

Childress took part in the NFL-USO Coaches Tour in the summer of 2010, visiting troops in the Persian Gulf. Childress has expanded the Vikings community outreach efforts by players, welcoming special guests to watch normally closed Saturday practices during the regular season and taking the entire squad on an annual playground build to a local school. In 2008 and 2009 every Vikings player participated in a community relations event.

Childress' Background	
Coach:	
1978-84	University of Illinois
1985	Indianapolis Colts
1986-89	
1990	University of Utah
1991-98	University of Wisconsin
	Philadelphia Eagles
2006	Minnesota Vikings
	3.

CHILD	RESS YEAR-BY-YEAR				NFL PL	AYO	FFS
		W	L	Т	W	L	
1978	University of Illinois	1	8	2			
1979	University of Illinois	2	8	1			
1980	University of Illinois	3	7	1			
1981	University of Illinois	7	4	Ö			
1982	University of Illinois	7	5	ň			Liberty Bowl
1983	University of Illinois	10	2	•			Big Ten Champions, Rose Bowl
1984	University of Illinois	7	4				big for onumpions, floor bown
1985	Indianapolis Colts	5	11				
1986	Northern Arizona University	7	4				
1987	Northern Arizona University	7	4				
1988	Northern Arizona University	6	5				
1989	Northern Arizona University	3	8				
1990	University of Utah	4	7				
1991	University of Wisconsin	5	6				
1992	University of Wisconsin	5	6				
1993	University of Wisconsin	10	1	1			Big Ten Co-Champions, Rose Bowl Champions
1994	University of Wisconsin	8	3	i			Hall of Fame Bowl Champions
1995	University of Wisconsin	4	5	2			Than of Famo 2011 on ampiono
1996	University of Wisconsin	8	5	-			Copper Bowl Champions
1997	University of Wisconsin	8	5				Outback Bowl
1998	University of Wisconsin	11	1				Big Ten Co-Champions, Rose Bowl Champions
1999	Philadelphia Eagles	5	11				Dig ton do diampiono, nodo Dom diampiono
2000	Philadelphia Eagles	11	5		1	1	NFC Divisional Playoffs
2001	Philadelphia Eagles	11	5		2	1	NFC East Champions, NFC Runner-Up
2002	Philadelphia Eagles	12	4		1	1	NFC East Champions, NFC Runner-Up
2003	Philadelphia Eagles	12	4		1	1	NFC East Champions, NFC Runner-Up
2004	Philadelphia Eagles	13	3		2	1	NFC East Champions, NFC Champions, Super Bowl XXXIX
2005	Philadelphia Eagles	6	10		_	•	in a zaci dilampiono, in a dilampiono, dapoi zoni zoni.
2006	Minnesota Vikings	6	10				
2007	Minnesota Vikings	8	.8				
2008	Minnesota Vikings	10	6		0	1	NFC North Champions
2009	Minnesota Vikings	12	4		1	1	NFC North Champions, NFC Runner-Up
_505	go		-			•	o o





Head Coach Brad Childress takes the Vikings role in the community to heart, starting new initiatives since moving to Minnesota including a program to invite special guests to the Saturday practice at Winter Park. The Vikings started an organization-wide Playground Build in 2006 and have donated a day to building new equipment for a local school each year.

CLIMBING THE COACHING LADDER





1999-2005 Philadelphia Eagles

Reuniting with Reid in Philly, Childress is instrumental in developing 1st-round QB Donovan McNabb. The Eagles become the dominant team in the NFC, making the playoffs 5 times from 2000-05, winning 4 straight NFC East titles from 2001-04 and representing the NFC in Super Bowl XXXIX. McNabb is selected to 5 Pro Bowls with Childress and the team averages over 333 yards per game in his 4 years as Offensive Coordinator. From 2002-05 no NFC team wins more games than Philadelphia's 43.



1990 University of Utah

Joining Ron McBride's staff at Utah, Childress coaches the Utes' WRs where he works with Bryan Rowley, who leaves as the all-time leading WR in school history.



1986-89 Northern Arizona University



Returning to the collegiate ranks, Childress serves as offensive coordinator for the 1st time in his career and the results are immediate for NAU. The Lumberjacks finish #4 in the country in 1986 and TE Shawn Collins becomes the first 1st-round draft pick in school history. The NAU coaching staff includes future NFL head coaches Andy Reid, Bill Callahan and Marty Mornhinweg during the span.





2006-Minnesota Vikings



Brad Childress is named the 7th Head Coach in Vikings history on January 6, 2006. Childress leads the team to consecutive NFC North championships in 2008 and 2009, advancing to the NFC Championship game in 2009. In his opening 4 seasons, the Vikings have 14 players earn Pro Bowl honors and the team drafted a pair of NFL Rookies of the Year.



1991-1998 University of Wisconsin



Back in the Big Ten after a 6-year absence, Childress coaches RBs and QBs before taking over offensive coordinator duties for Barry Alvarez. The team climbs to the top of the conference in a short time, plays in 5 bowl games in his final 6 seasons, including Rose Bowl wins after the '93 and '98 seasons. The '93 team is led by QB Darrell Bevell and the '98 team by future Heisman Trophy winner Ron Dayne.





In his NFL debut, Childress works on the offensive staff under another disciple of the West Coast offense- Colts head coach Rod Dowhower. The Colts' offensive output jumps by 11 TDs over the previous season, interceptions decline and penalties and turnovers both drop.

1978-84 University of Illinois



Childress gets his start in coaching at the University of Illinois working as a graduate assistant in 1978 and working his way up to a full-time job coaching RBs and WRs. The Illini improve from 1 win in 1978 to the Big Ten title and a Rose Bowl berth in 1983. Childress works under Mike White and helps re-write the UI record book with a dominating passing attack. Childress is part of history, coaching against Bear Bryant in his final game when the Illini face Alabama in the 1982 Liberty Bowl.

Brad Childress (front row, 2nd from left) got his start coaching at Illinois. He served a staft that featured future Vikings assistants Chip Myers and John Teerlinck (back row, 4th and 5th from left) and Richard Solomon (front row, 3rd from left).

LESLIE FRAZIER

ASSISTANT HEAD COACH/DEFENSIVE COORDINATOR

Coaching Experience: 23rd Season

NFL Experience: 18th Season (12 coaching, 6 playing)

2009 NFL SACKS

Vikings Experience: 4th Season

The consistency and play-making ability that Assistant Head Coach/Defensive Coordinator Leslie Frazier has brought to the Vikings defense since 2007 has been a key part of the team winning consecutive NFC North titles and posting the most wins in the NFC over the 2008 and 2009 seasons

Frazier's defense led the NFL in 2009 with 48.0 sacks and the team ranks 3rd in NFL with 131.0 sacks since 2007. The Vikings defense ranked #6 in the NFL in 2009, the 2nd straight season ranked #6 in total defense. The mark was the 1st time since 1993-94 the team ranked in the NFL's too 10 in consecutive seasons.

Entering his 4th season with the Vikings in 2010, Frazier has helped his players achieve at a high level and has had 4 players earn NFC Defensive Player of the Week honors in the past 3 seasons. Frazier has also had 5 players earn a total of 10 Pro Bowl berths.

With the unique perspective of a Super Bowl winner as a player and coach, Frazier has a proven track record of success. His 1st title came as a starting CB with the 1985 Chicago Bears in Super Bowl XX. Frazier marks his 12th season as an NFL coach in 2010 and has another 11 years of collegiate coaching experience. In his 11 seasons as an NFL coach, Frazier has suffered a losing season only once- his 1st season with Philadelphia in 1999. He has coached on 7 playoff teams in his 11 seasons and been a part of 6 division championships.

The 2009 Vikings used a dynamic front line to continue their tradition of stopping the run and put pressure on opposing QBs. The unit ranked #2 in the NFL against the run after leading the league for the previous 3 seasons. The Vikings tied for the NFL lead by allowing only 5 rushing TDs. The NFL-best 48 sacks posted by the Vikings was the 5th-most in team history and DE Jared Allen led the way with 14.5. Allen and DT Kevin Williams were both recognized as Associated Press 1st Team All-Pros and were named to the Pro Bowl along with CB Antoine Winfield.

Frazier's 2008 defensive unit ranked #6 overall in the NFL and #1 in the league against the run, making the Vikings the 1st squad since the 1970 AFL/NFL merger to lead the league in rushing defense for 3 straight seasons. The Vikings #6 rank in total defense was the highest since the 1994 season. Of the teams ranked in the top 6 in the NFL, the other 5 had ranked in the NFL's top 10 in 2007 while the Vikings were #20 in 2007, making a 14-position improvement in 2008. The 2008 Vikings defense featured 4 players earning Pro Bowl berths, including 3 defensive linemen with Allen, DTs Kevin Williams and Pat Williams and rounded out with 10th-year CB Winfield earning his 1st Pro Bowl honors. The Vikings dominant line showed prowess as pass rushers as well as against the run. Allen tied for 5th in the NFL with 14.5 sacks and the team total of 45 ranked 4th in the NFL. The Vikings ranked 3rd in the NFL in 2008 by allowing only a 33.5% conversion rate on 3rd down and were 5th in the NFL by allowing 15.8 offensive points per game.

The 2008 Vikings had to overcome the season-ending injury to emerging star E.J. Henderson at MLB in the 4th game and did not have the services of priority free agent signee Madieu Williams at FS until the 9th game of the year as he recovered from preseason injury. The club lost its top nickel back, Charles Gordon, for the 2nd half of the season and 3-time Pro Bowl DT anchor Pat Williams was sidelined the final 2 regular season games and Wild Card playoffs with a shoulder injury. The depth of the roster and the preparation of the coaching staff kept the team on track despite those setbacks.

In his debut season with the Vikings in 2007, the team maintained its dominance against the run, posting the #1 rush defense

PRESSURE DEFENSE

The Vikings led the NFL in 2009 with 48 sacks and ranked #6 in the NFL in total defense for the 2nd straight season. The Vikings ranked #2 in rush defense after leading the NFL for the previous 3 seasons.

2003 NI L OAORO	
TEAM	SACKS
Minnesota Vikings	48.0
Pittsburgh Steelers	47.0
2007-09 NFL SACKS	
TEAM	SACKS
Dallas Cowboys	147.0
Pittsburgh Steelers	134.0
Minnesota Vikings	131.0
•	
2009 NFL RUSHING TDs ALLOWED	
TEAM	RUSHING TDs
Minnesota Vikings	
Green Bay Packers	
New England Patriots	
New Eligianu Familiois	0

in the NFL and allowed a mere 3.1 yards per carry. The anchors of the Vikings defense, DTs Kevin Williams and Pat Williams, were joined by S Darren Sharper as Pro Bowl honorees, the most defensive Vikings to earn trips to Hawaii since 1992.

Frazier's defense was opportunistic, scoring on 6 interception returns to tie a Vikings record and added a pair of TDs on fumble recoveries. The Vikings' 6 scores by interception return ranks tied for 5th-most in a season in NFL history. The team scored on 3 interceptions in a key road game against the NY Giants to set a team record against the eventual Super Bowl XLII champions. The Vikings tied for 3rd in the NFL in 2007 by allowing only 7 rushing TDs and were 5th in the NFC in total offensive points allowed, an average of 17.8 points per game.

The Vikings defense responded to new faces and new positions with impressive performances in 2007. The team was led in tackles by E.J. Henderson's career-high 155 tackles in his 1st season playing MLB since 2004. Henderson added a career-best 4.5 sacks and led the team with a career-best 14 tackles for loss while earning Pro Bowl alternate honors and garnering All-Pro votes. The Vikings LBs entered 2007 with only SLB Ben Leber playing his same position from the previous year. One of the most impressive individual performances came from 2nd-year WLB Chad Greenway, who missed his 2006 rookie season with a knee injury but came back in 2007 to rank 2nd on the team with 130 tackles, lead the NFL with 4 fumble recoveries and have a pair of interceptions, including scoring his 1st career TD.

The 2007 Vikings rush defense was the envy of the NFL, allowing 74.1 yards per game on the ground and allowed only 1 opponent RB to break the 100-yard mark.

Frazier came to Minnesota after coaching DBs with Indianapolis and serving as Special Assistant to Head Coach Tony Dungy for 2 seasons. The 2006 Colts defense clamped down on opponents throughout the playoff run that brought the franchise its 1st Super Bowl title since 1970. The team notched 7 interceptions, 8 sacks and took away 6 fumbles. The Indy defense allowed only 2 second-half TDs in the 4 post-season games and held the Bears out of the end zone for the final 3 quarters of Super Bowl

XLI en route to the win.

In his 1st season with Indianapolis in 2005, Frazier helped S Bob Sanders earn a berth in the Pro Bowl in his 1st season as a full-time starter and became the 1st Colts DB to play in the game since 1971. The Colts ranked 11th in the NFL in total defense for the season after ranking 29th overall in 2004 and improved in yards allowed per game from 370.6 per game to 307.1.

Prior to his tenure with Indianapolis, Frazier served as defensive coordinator with Cincinnati in 2003 and '04 where he helped the Bengals go .500 in consecutive seasons for the 1st time in 12 seasons. Frazier's NFL coaching debut came from 1999-2002 with Philadelphia where he worked with the Eagles DBs while Vikings' Head Coach Brad Childress worked on the offensive side of the ball. While with the Eagles. Frazier helped CB Troy Vincent earn 4 Pro Bowl berths, S Brian Dawkins went to the game 3 times and Bobby Taylor appear in the all-star game once. The trio all earned Pro Bowl recognition in 2002. Frazier was part of an impressive program-building project in Philadelphia that saw the team improve from a 5-11 record in 1999 to 11-5 in 2000, 11-5 in 2001 and 12-4 in 2002. The team advanced to the playoffs in each of the final 3 seasons Frazier was with the Eagles, including winning the NFC East in 2001 and '02 and advancing to the NFC Championship game in both seasons

Frazier had spent 11 seasons coaching at the collegiate level before returning to the NFL. In 1997 and '98 he worked with the DBs at Illinois on Ron Turner's staff, who Frazier would face 10 seasons later in the Super Bowl. The staff was part of an impressive rebuilding project with the Illini, going 0-11 in 1997 before winning a bowl game in 1999.

Building programs was not unusual for Frazier before going to Illinois and the Eagles. He started the Trinity College football program from the ground up as the school started a football team with Frazier as head coach in 1988. Frazier turned the team into a winner, claiming Northern Illinois Intercollegiate Conference titles twice. The school, now known as Trinity International University, named the football field in Frazier's honor in 1997 in tribute to his impact on the campus.

As a player, Frazier was part of the legendary Chicago Bears

defense that keyed the Super Bowl XX win over New England. He was a starter at CB on the 1985 Super Bowl team and played for the Bears from 1981-86. He led Chicago in interceptions in 1983, '84 and '85 but his career was cut short by a severe knee injury suffered in the Super Bowl. During his career he had 20 interceptions in 65 games and returned a pair for TDs. Frazier was an All-America DB and standout baseball player at Alcorn State University. In 2007, Frazier was inducted into the SWAC Hall of Fame.

Frazier (4/3/59) was born in Columbus, MS and attended Columbus High School. He and wife Gale have 3 children- Kieron, Chantel and Corey, who plays DB at Rice. He holds a degree in business administration and was active in Fellowship of Christian Athletes throughout his playing career. Currently, Frazier works closely with All-Pro Dad, an organization that stresses the importance of fathers taking an active role in the lives of their children and putting family first.

Frazier's Background Plaver:	
	Alcorn State (DB)
	Chicago Bears (CB)
Coach:	5 , ,
1988-96	Trinity International University
1997-98	University of Illinois
1999-02	Philadelphia Eagles
2003-04	Cincinnati Bengals
	Indianapolis Colts
2007	Minnesota Vikings



Leslie Frazier is part of exclusive company in the NFL, having been part of a Super Bowl champion as a player and as a coach. Frazier was a starter on the record-setting 1985 Bears defense and helped the team win Super Bowl XX over New England. Two decades later Frazier was coaching the defensive backs in Indianapolis and helped the Colts win Super Bowl XLI over his old Chicago team. Frazier played his final NFL game in Super Bowl XX, suffering a knee injury in the 4th quarter of the game that prematurely ended his career and got him involved in coaching, becoming the 1st head coach at Trinity University in Chicago in 1988.



The Vikings offense enters the 5th season under the direction of Darrell Bevell in 2010 and is coming off a record-setting 2009 campaion.

The emergence of several play makers gave the 2009 Vikings offense a boost and keyed the team to a 2nd straight NFC North title and a berth in the NFC Championship game. The team went 12-4 in the regular season, matching the 2nd-most wins in franchise history and won back-to-back division titles for the 1st time since 1977-78.

The signing of QB Brett Favre, who Bevell coached in Green Bay, spurred the Vikings to the #8 passing offense in the NFL in 2009. The Vikings air attack matched the established productivity of the ground game in 2009. Favre struck up a passing rapport with WR Sidney Rice, who led the team in receiving and earned his 1st Pro Bowl berth, and TE Visanthe Shiancoe, who set a Vikings record for TEs with 11 TD catches. Rookie WR Percy Harvin earned NFL Offensive Rookie of the Year, marking the 2nd time in 3 seasons the Vikings drafted the Rookie of the Year, joining Adrian Peterson in 2007. On the ground, Peterson posted the 3rd-best single-season rushing total in team history while leading the NFL and setting a team record with 18 rushing TDs. The offense had to contend with a pair of new starters on the offensive line in 2nd-year C John Sullivan and rookie RT Phil Loadholt, but the unit didn't skip a beat.

The 2009 Vikings ranked 2nd in the NFL in scoring offense by 1 point to Super Bowl XLIV champions New Orleans, posting 447 of the Vikings 470 total points for the season on offense. The Vikings ranked #5 in the NFL in total offense. The offense distributed the ball with efficiency, becoming only the 2nd team in NFL history to have 6 players catch 40+ passes in a season.

The 2008 Vikings took strides forward in offensive balance. Peterson led the NFL and set a Vikings record with 1,760 rushing yards and set a team mark with 10 games over the 100-yard mark. Free agent addition WR Bernard Berrian led the team with 964 yards through the air and tied for the team lead with 7 TDs. Berrian's big-play ability helped him post a 20.1-yard receiving average and scored 5 receiving TDs over 40 yards. Berrian tied an NFL record with a 99-yard receiving TD from Gus Frerotte.

The 2007 Vikings featured a dynamic backfield that set team

OFFENSIVE EXPLOSION

The Vikings offense achieved record-setting balance in 2009 with the passing and running games working together to keep opposing defenses on their heels.

VIKINGS SCRIMMAGE YARDS IN A SEASON BY A DUO PLAYERS, SEASON YARDS Robert Smith (1,869) & Randy Moss (1,442), 2000....3,311 Adrian Peterson (1,819) & Sidney Rice (1,312), 2009....3,131

 2009 NFL TOUCHDOWN-INTERCEPTION DIFFERENTIAL

 PLAYER
 DIFFERENTIAL

 Brett Favre, MIN
 +26 (33 TD/7 INT)

 Drew Brees, NO
 +23 (34 TD/11 INT)

 Aaron Rodgers, GB
 +23 (30 TD/7 INT)

 2009 NFL RED ZONE POINTS

 TEAM
 RED ZONE POINTS/RED ZONE TRIPS

 Minnesota
 350/69

 New Orleans
 342/71

records with 2,634 rushing yards and a 5.33 yard-per-carry average. The Vikings scored 22 rushing TDs, an improvement of 10 over the 2006 club.

A rookie sensation in 2007, Peterson joined veteran Chester Taylor to give the Vikings an unrivaled 1-2 punch in the backfield as the tandem combined for a team-record 2,185 yards. Peterson burst onto the NFL scene in 2007 and left his name etched throughout the NFL's and the Vikings' record books. Peterson ran away with the 2007 Associated Press Offensive Rookie of the Year and becoming only the 4th Vikings player and 2nd Vikings BB to win the award. In his 5th NFL game, Peterson broke the Vikings single-game rushing record with 224 yards at Chicago and 3 games later he set an NFL record with 296 yards on the ground against San Diego. Peterson ended the season with 1,341 yards to finish 2nd in the NFL rushing race and post the 2nd-best single-season rushing mark in Vikings history.

Peterson was the only offensive rookie in 2007 to earn Pro Bowl honors and was joined on the NFC squad by FB Tony Richardson, C Matt Birk and G Steve Hutchinson, who both repeated their trips from 2006.

The Vikings development of QB Tarvaris Jackson continued in 2007 as the 2nd-year pro went 8-4 in his 12 starts, guiding the Vikings to all 8 of their wins on the season. As a team the Vikings reduced turnovers dramatically, throwing only 14 interceptions, tied for the 2nd-fewest in a 16-game season in Vikings history. Jackson battled injuries early in the season but started all 5 games of the club's 5-game win streak in November and December.

The 2006 Vikings were led on the ground by free agent acquisition RB Taylor, who set a franchise record with 303 rushing attempts and the 4th-highest total in team history with 1,216 rushing yards. The offense went through transitions during the season with 4 different starting groups in the offensive line and only 3 players starting all 16 games across the front. Of the 3 players who did start every game, Birk and Hutchinson earned Pro Bowl berths.

The Vikings produced a 100-yard rusher in 5 games during the 2006 season with Taylor notching 4 and Artose Pinner breaking the century mark once. The 5 games breaking the 100-yard plateau in 2006 was equal to the amount of 100-yard rushing performances in the previous 2 seasons combined for the Vikings. Minnesota was 5-0 in games with a 100-yard rusher.

When Brad Childress began building his Minnesota Vikings coaching staff he had certain qualities in mind for the men who would lead the team into the future. Childress wanted coaches who were good teachers, hard workers and dedicated to the task. Childress had seen all of those qualities years earlier in a gritty QB who led his 1993 Wisconsin Badger squad to the school's 1st Big Ten title and Rose Bowl berth in 31 years. Over a decade later, the coach and QB were reunited with the Vikings.

Bevell spent 6 seasons working with NFC North rivals Green Bay, spending the last 3 seasons as the Packers' OBs coach. During his tenure with Green Bay the team went 57-39 in regular-season play and won 3 straight North titles from 2002-04, the first 3 titles in the newly-realigned division. The Packers advanced to the playoffs 4 straight seasons from 2001-04. From 2003-05 Favre led the NFL with 1,026 completions, ranked 2nd with 82 TD passes and ranked 4th in the NFL over that span with 11,330 yards. From 2002-04 the Packers had a 41-game streak with at least 1 TD pass, all thrown by Favre, the 2nd-longest such streak in NFL history trailing 49 games held by Johnny Unitas' Colts from 1956-60.

In 2005, Green Bay led the NFL in completions (383) and

MAKING THEIR MARKS

The Vikings offense hit its stride in 2009 and ranked among the NFL leaders in several categories and etched their names throughout the Vikings record book.

2009 NFL OFFENSIVE POINTS	SCORED
TEAM	OFFENSIVE POINTS
New Orleans	448
Minnesota	447
2009 NFL 3RD-DOWN RECEPTI	ONS BY RBs
PLAYER	3RD DOWN RECEPTIONS
Chester Taylor, MIN	26
Ray Rice, BAL	23
ROOKIE RECEPTIONS IN VIKIN	GS HISTORY
PLAYER, SEASON	RECEPTIONS
Randy Moss, 1998	69
Percy Harvin, 2009	60

attempts (626) and set a team record in both categories. Favre extended his NFL record for QBs by starting his 221st consecutive game in the 2005 finale. The 2004 Packers set a team record with 4,449 net passing yards, breaking an 11-year old franchise record en route to ranking 3rd in the NFL in total offense. After setting a team record for rushing yards the season before, the Packers became the 1st NFL team since the 1988-89 San Francisco 49ers to set team marks in rushing and passing in back-to-back seasons.

Bevell stepped into the Packers' QB coaching role in 2003 with solid results. Favre set a career-high with a 65.4% completion rate, led the NFL with 32 TD passes and earned his 8th career berth in the Pro Bowl. The Packers offense was balanced as the team also set a franchise record with 2,558 net yards rushing. Bevell's debut in the NFL came in 2000 as an offensive assistant with the team. Along with Favre, Bevell worked with future NFC Champion QB Matt Hasselbeck before his trade from Green Bay to Seattle.

Bevell got his 1st taste of coaching at Westmar University in Lemars, IA in 1996 where he worked as passing game coordinator and QBs coach. He moved on to lowa State in 1997 as a graduate assistant and then the University of Connecticut for 2 seasons in 1998 and '99 as WRs coach. The '98 UConn Huskies posted a 10-3 record, a school-record 461 points, won the Atlantic-10 Conference North Division title and advanced to the Division I-AA playoff quarterfinals.

As a collegiate player, Bevell studied under Childress as the duo helped turn the dormant University of Wisconsin program into a national power. A 4-year starter for the Badgers, Bevell helped guide the team to a 10-1-1 mark as a sophomore in 1993. The squad claimed a share of the Big Ten championship for the 1st time since 1962 and won the Rose Bowl over UCLA. Between his sophomore and junior seasons, Bevell helped UW go 18-4-2. He left Madison as the school's all-time leading passer with 19 team records and a pair of Big Ten marks. His 67.8% completion mark set in 1993 still stands as the conference record while he was a 61.4% passer for his career.

A native of Yuma, AZ, Bevell was a standout at Chaparral High in Scottsdale where he played under his father, James. After redshirting in 1989 as a freshman at Northern Arizona, where Childress was on the coaching staff, Bevell went on a 2-year Mormon mission in Cleveland in 1990-91.

Bevell and his wife, Tammy, have 3 daughters- $\mbox{\rm Kylie},$ $\mbox{\rm Morgan}$ and $\mbox{\rm Hailey}.$

Bevell's Background	
Player:	
1989	Northern Arizona University (QB)
1992-95	University of Wisconsin (QB)
Coach:	
1996	Westmar University
1997	lowa State University
1998-99	University of Connecticut
2000-05	Green Bay Packers
2006	Minnesota Vikings



Darrell Bevell spent 6 seasons working with Brett Favre in Green Bay from 2000-05 and the duo were reunited in 2009 with the Vikings. During the 7 seasons the pair has worked together their teams have won 4 NFC North/Central Division titles and advanced to the playoffs 5 times.



Brian Murphy made an immediate impact in his 1st season as Special Teams Coordinator for the Vikings in 2009. The return and coverage units along with the kicking game was a key element in the Vikings NFC North title team that advanced to the NFC Championship game.

Murphy oversaw a group that sent a pair of players to the Pro Bowl- coverage man Heath Farwell and return man Percy Harvin. Farwell returned from knee surgery that cost him all of the 2008 season to resume his leadership role on the special teams. Harvin burst on the scene as a rookie with a pair of kickoff return TDs, setting a Vikings record as the only player with 2 kickoff return scores in a season or a career.

Veteran K Ryan Longwell had one of the best seasons of his 13-year career in 2009, scoring a career-high 132 points, ranking 2nd in the NFL in FG percentage at 92.9% (26-of-28) and connected on 16 straight FGs through the middle of the season. Longwell was voted the 2009 Vikings Special Teams MVP by his teammates.

Murphy also prepped less experienced players to have big roles on special teams in 2009. Roster longshot LB Kenny Onatolu joined the Vikings during the offseason after 2 seasons in the Canadian Football League and earned a prominent place with the team. Onatolu tied for the Vikings lead with 24 special teams tackles and played in every game during the year. Murphy settled on WR Darius Reynaud as the Vikings punt returner and he finished the season ranked 4th in the NFC with a 10.3-yard average, tied for 6th-best in Vikings single-season history.

The 2008 special teams was highlighted by veteran Longwell booting a career-best, and Vikings-record, 6 FGs of 50+ yards along with hitting 3 game-winning kicks, also a career-high and a team record. Longwell hit a pair of 54-yard FGs on the season, tied for the 3rd-longest FGs in Vikings history and tied for the 2nd-longest of his career. Longwell has now connected on 3 of the 6 longest FGs in team history despite only playing with the Vikings for 3 seasons. Fellow specialist P Chris Kluwe set a new team record with a 47.6-yard gross punting average, breaking a team mark that had stood since 1964. Kluwe's booming punts also set a new team record for 50-yard punts in a season with 35, breaking his own mark of 29 set in 2007. His marks for gross average ranked 4th in the NFL in 2008 and his 50-yarders ranked 3rd. Kluwe has also held on all of Longwell's record-setting kicks.

HARVIN A BIG YEAR

Vikings rookie WR Percy Harvin made a big splash in 2009, earning Offensive Rookie of the Year honors from Associated Press and earning a Pro Bowl berth as a return man. He tied the 2nd-longest kickoff return in Vikings history and became the 1st Viking to score on multiple kickoff returns in a season or career.

LONGEST KICKOFF RETURNS IN VIKINGS HISTORY

PLAYER, GAME R	ETURN
Aundrae Allison, vs. Detroit (12/2/07)	104t
Percy Harvin, vs. Baltimore (9/27/09)	101t
Lance Rentzel, vs. Baltimore (11/14/65)	101t

VIKINGS CAREER PUNT/KICKOFF RETURN TDs

VIKINGS CAREER FUNI/KICKUFF RETURN	פחו
PLAYER	TDs (PR/KR)
David Palmer, 1994-2000	3 (2 PR/1 KR)
Percy Harvin, 2009	2 (0 PR/2 KR)
Mewelde Moore, 2004-07	2 (2 PR/0 KR)

The 2008 Vikings special teams units found leadership from some new faces after 2-time defending Special Teams MVP Farwell was lost to a preseason knee injury. Rookie free agent DB Husain Abdullah led the team in special teams tackles with 24 as he and fellow reserve DB Eric Frampton helped make up for Farwell's absence. The return game benefited from WR Bernard Berrian's ability to give the units a spark. Berrian returned a punt for an 82-yard TD at eventual NFC champions Arizona, the 3rd-longest punt return TD in team history and the 3rd kickoff or punt return TD in the past 3 seasons for the Vikings. The Vikings also tied for the NFL lead by forcing opponents to 10 missed FGs and notched a Vikings first when Antoine Winfield scored a TD on a 59-yard return of a blocked FG at New Orleans.

In 2007, the Vikings ranked near the top in several NFL categories, including kickoff return average, kickoff coverage, and punts inside the 20. The team finished 4th in the league with an average of 24.8 yards per kickoff return as they returned 59 kicks for 1,461 yards. KR Aundrae Allison led the NFC and finished 3rd in the NFL in kickoff return average, returning 20 kickoffs for 574 yards (28.7 avg.), including a team record 104-yard return for a TD against Detroit that ranks as not only the longest kickoff return but also as the longest play in team history. Allison became the only player in team history to have 3 kickoff returns of 60+ yards in the same season.

The 2007 squad allowed opponents an average starting field position just beyond the 26-yard line (26.2), which ranked 6th in the league. Farwell led the team with 32 special teams tackles and was named the special teams MVP for a 2nd straight season. He also recovered 2 onside kicks in '07, setting a team record for the most onside recoveries in a single season and tying a team record for the most in a career.

Kluwe left opponents inside their own 20-yard line 34 times in 2007, which ranked 3rd in the NFL and set a Vikings' single-season record. In the season opener against Atlanta, Kluwe tied a team record as he pinned the Falcons inside the 20-yard line on each of his 5 punts. He also set a single game team record at Detroit when he punted 4 times for 230 yards, a gross average of 57.5 yards per punt, and broke his previous single-season shared record with Mitch Berger of punts over 50 yards (22) as he finished the year with 29 kicks of 50+ yards.

In Murphy's NFL debut season, the 2006 Vikings special

SPECIAL DELIVERY

The Vikings specialists and return teams had record-setting performances in 2008, highlighted by P Chris Kluwe and K Ryan Longwell posting some of the best performances in team history.

LONGEST FGs IN VIKINGS HISTORY

PLAYER, GAME	FG
Paul Edinger, vs. Green Bay (10/23/05)	. 56
Ryan Longwell, at Chicago (10/14/07)	. 55
Ryan Longwell, at Jacksonville (11/23/08)	.54
Ryan Longwell, vs. Green Bay (11/9/08)	.54
Jan Stenerud, vs. Atlanta (9/16/84)	. 54
Paul Edinger, vs. Chicago (1/1/06)	. 54

VIKINGS SINGLE-SEASON GROSS PUNTING AVG.

PLAYER, SEASON	AVG
Chris Kluwe, 2008	47.6
Robby Walden 1964	46.4

CLUTCH KICKING

Ryan Longwell enjoyed a record-setting season in 2008 with the Vikings, setting a new team mark for most 50+ yard FGs and booting 3 game-winners, including the 50-yarder vs. NY Giants to seal the NFC North title.

VIKINGS MOST 50+ YARD FGs IN A SEASON	
PLAYER, GAME	50+ FGs
Ryan Longwell, 2008	6
Paul Edinger, 2005	3
Fuad Reveiz, 1992	3
Jan Stenerud 1984	3

teams generated 4 takeaways, saw PR Mewelde Moore tie a franchise record with his 2nd career punt return TD and had newly acquired Longwell make all 21 of his field goal attempts under 46 yards. The Vikings successfully executed a fake FG for a TD when Longwell hit TE Richard Owens with a 16-yard pass, becoming the 1st Vikings kicker to throw a TD pass in team history. Kluwe matched a team record by landing 28 punts inside the 20 for the season. Moore moved into the top spot in Vikings history for career punt return average at 10.5 yards and ranked 4th in the NFC for the 2006 season with a 10.1 average. Moore returned a punt for a TD for the 2nd time in his career with a 71-yarder vs. New England (10/30/06) on Monday Night Football.

Murphy jumped to the NFL after serving as the special teams coordinator/outside linebackers coach for the University of Wisconsin from 2002-05. During the 2005 season, Murphy helped Wisconsin rank at or near the top of the Big Ten in several special teams categories, including punting and kicking. Sophomore P Kenneth DeBauche finished 1st in the Big Ten and 7th among Division I-A players with a 44.8 yards-per-punt average, which stands as a Wisconsin single-season record. DeBauche's performance earned him a spot on the 2005 1st-team All-Big Ten roster, the 2005 Sports Illustrated All-American 2nd team and the 2005 CollegeFootballNews.com Sophomore All-American 2nd team. With DeBauche's leg and the punting unit's outstanding coverage, the Badgers ranked 1st in the conference and 12th in the nation with a 39.3 net punting average. The team also averaged 41.5 yards per kickoff, which was good enough for 4th place in the Big Ten, and K Taylor Mehlhaff finished 2nd in scoring among conference kickers, tallying 98 points on the season.

While his kicking and punting crews put up impressive statistics, Murphy's return units also led the Big Ten in punt and kickoff return categories, averaging 14.7 yards and 20.0 yards respectively during their 10-3 season in 2005. Returner Brandon Williams, who tied a Badgers' record with 2 punt returns for TDs, finished 2nd in the conference with a 14.6 yards-per-punt return average and ranked 2nd in kickoff returns, averaging 28.0 yards per attempt. As a result of his standout season, Williams was named to the 2005 Associated Press All-America 2nd team as a all-purpose player and the 2005 Rivals.com All-America 2nd team as a punt returner. He also earned Honorable Mention honors on the 2005 Sports Illustrated All-America team and the 2005

CollegeFootballNews.com All-America team. Williams currently ranks 2nd in school history for career kickoff return yards (2,349) and holds the University of Wisconsin team records for career punt return average and kickoff return average.

Murphy, now in his 19th year on the sideline, stepped into the coaching role for the first time in 1992 when he coached the defensive line at Benedictine University (IL). He then became an assistant recruiting coordinator and academic liaison for Wisconsin from 1993-94. As a graduate assistant, Murphy helped the Badgers' offensive and defensive lines from 1994-96 and the defensive backs at Baylor University in 1997. The following year he acted as the defensive coordinator/recruiting coordinator for the University of San Diego. After a season at USD he returned to his alma mater, Lehigh University to coach the defensive line and serve as the strength and conditioning coordinator, and before his final position with Wisconsin, Murphy was an administrative assistant for UW from 2000-02.

Throughout his college coaching career, Murphy helped lead his squads to 8 bowl games ('94 Rose Bowl, '95 Hall of Fame Bowl, '96 Copper Bowl, '00 Sun Bowl, '02 Alamo Bowl, '03 Music City Bowl, '05 Outback Bowl, '06 Capital One Bowl), 6 of which his teams won. He coached 6 Big Ten Players of the Week and was a part of 2 Pontiac Game-Changing Plays of the Week and one Master Coaches Survey-Special Teams Play of the Year. Prior to DeBauche and Williams, Murphy coached special teams stars Jim Leonhard, who holds the Big Ten career record for punt return yardage with 1,347 yards and NFL long snapper Matt Katula.

Murphy graduated with a bachelor of arts in international relations in 1992 from Lehigh, where he also was a four-year letterwinner as a defensive lineman. He went on to earn his master's in education administration from the University of Wisconsin in 1997. Murphy and his wife, Maggie, have a son, Eamon, and a daughter, Flynn.

Murphy's Background Plaver:	
	Lehigh University (DL)
Coach:	
1992	Benedictine University
1993-96	University of Wisconsin
1997	Baylor University
1998	University of San Diego
1999	Lehigh University
2000-05	University of Wisconsin
	Minnesota Vikings

THE SYMBOL OF THE EVOLVING NF

The NFL shield, one of the most recognizable symbols in the sports world, underwent a stylistic upgrade during the 2008 offseason. The new font and design changes pay homage to the history of the League and the logo while turning an eye forward on the future. As the NFL enters its 91st season in 2010 the new shield symbolizes the progress of the league over those decades and the excellence that has laid the foundation for the modern NFL.

Adjustments to the logo include 8 stars representing the 8 Divisions in the NFL and the design of the football reflects the design of the football atop the Vince Lombardi Trophy. The blue color is darker and bolder than past shields and the shape has been refined over past versions.











Entering his 5th season coaching the Vikings RBs, Eric Bieniemy has overseen one of the most productive units in the NFL in that span. The consistency of the Vikings backs have been a key element in the team winning consecutive NFC North titles. The Vikings rushing attack has been among the most dynamic in the NFL since 2006 and the unit has re-written the Vikings record book over that span.

Bieniemy landed his 1st NFL coaching position with the Vikings in 2006 and has responded by guiding a 1,000-yard rusher in all 4 seasons with Minnesota and helping Vikings RBs break the 100-yard mark 26 times in 64 regular season games.

Workhorse RB Adrian Peterson snared his 3rd straight Associated Press All-Pro honor in 2009 along with setting a Vikings record with 18 rushing TDs and led the league in rushing scores. Peterson ran for 1,383 yards, the 3rd-best total in Vikings history, and added a career-best 436 receiving yards. Peterson's 1,819 yards from scrimmage in 2009 ranked as the 3rd-best in team history and was 3rd in the NFL for the season. Chester Taylor led the NFL in 3rd-down catches by a RB for the 2nd straight year.

In 2008 the Vikings ground game was the foundation for the NFC Morth champions winning 10 games. Highlighted by the AII-Pro Peterson setting Vikings records for rushing yards in a season with 1,760 and 100-yard games in a season with 10, the Vikings averaged over 146 yards per game rushing. Peterson became the 1st Vikings RB to lead the NFL in rushing and was honored with Pro Bowl and Associated Press 1st-Team AII-Pro recognition. Peterson was honored by the Maxwell Club with the Bert Bell Award as the Pro Football Player of the Year and was tied for runner-up in the AP's Offensive Player of the Year voting.

The 2007 Vikings featured the top-ranked rushing offense in the NFL and set a team record with 2,634 team rushing yards. Minnesota also set a team record with a 5.33 yard per carry average and scored 22 rushing TDs. The Vikings posted the top 2 team rushing performances in the league in '07 with a team-record 378

RIISH TO FXCFI

The Vikings ground game ranks among the NFL's best and sets the tempo for the team. Adrian Peterson continues to re-write the Vikings record book, establishing new standards for rushing yards and TDs.

VIKINGS CAREER 100-YARD RUSHING GAM	ES
PLAYER	100+ GAMES
PLAYER Robert Smith	29
Adrian Peterson	19
Chuck Foreman	
VIKINGS SINGLE-SEASON RUSHING YARDS	
PLAYER, SEASON	YARDS
Adrian Peterson, 2008	1.760
Robert Smith, 2000	
Adrian Peterson, 2009	
Adrian Peterson, 2007	
	,
VIKINGS SINGLE-SEASON RUSHING TDs	
PLAYER, SEASON	TDs
Adrian Peterson, 2009	18
Terry Allen, 1992	
Chuck Foreman, 1976	
Chuck Foreman, 1975	
Ulluck Fulcillali, 1979	

yards on the ground vs. San Diego and 311 yards at Chicago.

In 2007, Peterson joined Taylor as the tandem combined for a team-record 2.185 vards. Peterson made an immediate impact and set numerous NFL and team records in his 1st season in the league. He became only the 4th Vikings player and the 2nd Vikings RB to win the Associated Press Offensive Rookie of the Year, earned a starting nod in the Pro Bowl and was named MVP of the game. In his 5th NFL game Peterson broke the Vikings single-game rushing record with 224 yards rushing at Chicago and 3 games later he set an NFL record with 296 yards on the ground against San Diego. Peterson ended the season with 1,341 yards to finish 2nd in the NFL rushing race despite missing 2 games. Peterson and Taylor became the 1st Vikings RB duo to rush for consecutive 1,000-yard seasons in Vikings history. Tony Richardson helped pave the way for Peterson and Taylor's recordsetting season on his way to being the 1st Vikings FB to earn Pro Bowl honors since Bill Brown in 1968.

In 2006, Bieniemy helped guide free agent pickup Taylor to 1,216 yards and recorded the longest rushing play from scrimmage in team history with a 95-yard TD gallop at Seattle. The Vikings RBs posted 5 games over the century mark on the season with Taylor accounting for 4 and Artose Pinner adding another. Taylor became a full-time starter for the 1st time in his career with the Vikings and responded to the workload with a battering style. Bieniemy prepared Pinner for his lone start of the season in place of Taylor and he responded against his old Lions teammates with a career-high 125 yards and tied a Vikings record with 3 rushing TDs in the game. Bieniemy honed Jeff Dugan to step into the starting job at FB after Richardson was sidelined by injury. Dugan had not started a game at FB in his career before being called upon for the final 7 games of 2006.

Bieniemy spent the prior 3 seasons (2003-05) as RBs coach at UCLA and was also the Bruins' recruiting coordinator in 2005. In 2005, the Bruins finished with a 10-2 record, a #16 ranking in The Associated Press poll, and also earned a 50-38 Sun Bowl victory over Northwestern. Bieniemy tutored RB Maurice Jones-Drew for 3 seasons, who was drafted in the 2nd round of the 2006 NFL Draft by the Jacksonville Jaguars. In 2005, Drew rushed for 914 yards and 13 TDs and was selected to virtually every All-America 1st-Team as an all-purpose player/kick returner. In 2004, Drew became just the 10th Bruin to rush for 1,000 yards in a season (1,007) and set a single-game school record with 322 yards and 5 TDs at Washington. As a freshman in 2003, Drew earned 3rdteam Freshman All-America honors as a KR/RB after rushing for almost 600 yards and returning 2 kickoffs for TDs. Bieniemy also coached Chris Markey to 561 yards rushing in 2005, and in 2004, Manuel White had his most productive season as a Bruin, rushing for over 750 yards and catching 20 passes.

Prior to joining the UCLA staff, Bieniemy began his collegiate coaching career by working 2 seasons (2001-02) at his alma mater, Colorado, as RBs coach. In 2002, the Buffaloes ranked 9th in team rushing in the NCAA with 232.8 yards per game on the ground. Chris Brown ranked 3rd in the nation with a 153.4 yards per game average, and the Colorado TBs and FBs combined for over 3,000 yards rushing to lead the nation. Bieniemy made an immediate impact at Colorado in his 1st season in 2001 as the Buffs ranked 8th in the nation in rushing, averaging 228.5 yards per game. The TBs and FBs combined for 2,620 yards, the most yards out of all the RB positions in college football in 2001. Bieniemy had returned to Colorado in order to complete his degree in sociology. He also served as an assistant at Thomas Jefferson High in Denver in the fall of 2000 before his return to Colorado.

Bieniemy played 9 seasons in the NFL (1991-99) and was a 2nd-round pick of the San Diego Chargers in the 1991 NFL Draft. He played 4 seasons in San Diego (1991-94) and was a member of the Chargers' 1994 AFC Championship team that played San Francisco in Super Bowl XXIX. Bieniemy went on to play 4 seasons with Cincinnati (1995-98) and one season with the Philadelphia Eagles in 1999. Vikings' head coach Brad Childress was in his first season with the Eagles as QB coach in '99.

Bieniemy's name continues to be prominent throughout Colorado's record books as he remains the school's all-time leader in rushing yards (3,940), all-purpose yards (4,351), touchdowns (42), and scoring (254 points). He was the nation's 2ndleading rusher in 1990 with 1,628 yards, along with 17 TDs, and he finished 3rd that year in the Heisman Trophy balloting behind BYU's Ty Detmer (the winner) and Notre Dame's Raghib Ismail. Bieniemy earned unanimous All-America honors in 1990 and was a 2-time All-Big Eight selection in 1988 and 1990, earning the conference's Offensive Player of the Year award in '90. He was part of Colorado's national championship team in 1991 that defeated Notre Dame in the Orange Bowl. As a junior, he was named to CU's prestigious 25-member "All-Century Football Team." the only active member selected to the team honoring the first 100 years of Buffalo football. In 2010, Bieniemy was on the ballot for induction into the College Football Hall of Fame for the 1st time.

Bieniemy was born in New Orleans, LA (8/15/69) and earned

2nd-team All-America honors from *USA Today* at Bishop Amat High School in LaPuente, CA as a senior when he rushed for 2,002 yards and 30 TDs.

Bieniemy and wife, Mia, have sons, Eric III and Elijah.

Bieniemy's Backgroun	nd
Player:	
1987-90	University of Colorado (RB)
1991-94	San Diego Chargers (RB)
1995-98	
1999	Philadelphia Eagles (RB)
Coach:	
2000	Jefferson (CO) High
2001-02	University of Colorado
2003-05	University of California-Los Angeles
2006	Minnesota Vikings



Traditionally a strength of the Vikings defense, the defensive lines of the past 4 seasons under Karl Dunbar have earned a place in team lore as equally tough against the run as they are at rushing the passer. The foundation of the Vikings defense has been recognized annually with All-Pros and Pro Bowlers.

After leading the NFL in rushing defense from 2006-08, the unit ranked #2 against the run in 2009. Overall, the line helped the Vikings rank #6 in total defense for the 2nd straight year in 2009, marking the 1st time since 1993-94 a Vikings defense ranked in the NFL's top 10 in consecutive seasons. Under Dunbar's direc-

TURNOVER TDS

The Vikings defensive line has shown a knack for scoring when they get their hands on the ball. The team boasts some of the most talented playmakers in team history.

VIKINGS LINEMEN LONGEST FUMBLE RECOVERIES
PLAYER, GAME PLAY
Kevin Williams, vs. Jacksonville, 11/28/0477t
Alan Page, at Chicago, 10/11/7063t
Jared Allen, at St. Louis, 10/11/0952t
VIKINGS CAREER SAFETIES
PLAYER SAFETIES
Jared Allen, 2008-09
Chris Doleman, 1985-93, '99
Carl Eller, 1964-78
Alan Page, 1967-78
VIKINGS SINGLE-GAME SACKS
PLAYER, GAME SACKS
Randy Holloway, vs. Atlanta, 9/16/84 5.0

Jared Allen, vs. Green Bay, 10/6/09......4.5

tion, the Vikings have had 3 different linemen, Pat Williams, Kevin Williams and Jared Allen, earn Pro Bowl honors. Kevin Williams and Allen were both tagged as Associated Press All-Pros in 2009.

Dunbar's tenure with the Vikings is his 2nd as a coach in the NFL after he worked as a defensive line coach for the Chicago Bears in 2004. An 8th-round draft choice by the Pittsburgh Steelers and legendary head coach Chuck Noll in 1990, Dunbar went on to play with New Orleans (1992-93) and Arizona (1994-95). He also spent a season each with Orlando and Rhein in the World League.

The Vikings defensive line flexed its muscle in 2009, leading the NFL in sacks in with 48 and ranked #2 against the run. The Vikings allowed only 5 rushing TDs, tied for the best total in the NFL. The line was aided by the emergence of DE Ray Edwards, who ranked 2nd on the team with 8.5 sacks and set a Vikings record with 3.0 sacks against Dallas in the NFC Divisional Playoff win. Allen became only the 2nd player in NFL history, joining Hall of Famer Reggie White, to post at least 14.0 sacks in 3 straight seasons.

The 2008 Vikings became the 1st NFL club since the 1970 AFL-NFL merger to rank #1 in rushing defense for 3 straight seasons. By acquiring Allen via trade, the standout DT tandem of Kevin Williams and Pat Williams were even more effective. The trio all earned Pro Bowl honors in 2008, the 1st trio of Vikings defensive linemen to be recognized since 1969 and the days of the Purple People Eaters.

The Vikings pass rush in 2008 was keyed by Allen's 14.5 sacks, the most by a Viking since 1997. Kevin Williams tied for the sack lead among NFL DTs with 8.5, his best total since 2004. The benefit was seen in the Vikings total defense ranking #6 in the NFL, the highest mark for the club since the 1994 season.

In 2007, the Vikings held opponents to 1,185 yards on the ground, or an average of 74.1 yards per game. The Vikings' tough interior was anchored by DTs Kevin Williams and Pat Williams, who both earned Pro Bowl honors for the 2nd consecutive season. Kevin Williams notched his 4th career interception, setting a team

THREE'S COMPANY

The Vikings sent 3 defensive linemen to the Pro Bowl in 2008 and landed DT Kevin Williams and DE Jared Allen on the Associatd Press' 1st-Team All-Pro squad. Kevin Williams and Pat Williams became the 1st Vikings DT duo to earn Pro Bowl honors 3 times.

VIKINGS DT TANDEMS IN THE PRO BOWL	
PLAYERS	SEASON
Kevin Williams/Pat Williams	2008
Kevin Williams/Pat Williams	
Kevin Williams/Pat Williams	2006
Gary Larsen/Alan Page	
Gary Larsen/Alan Page	
,	
VIKINGS DEFENSIVE LINE TRIOS IN PRO BOWL	
PLAYERS	SEASON
Jared Allen, Kevin Williams, Pat Williams	2008
Carl Eller, Gary Larsen, Alan Page	1970
Carl Eller, Jim Marshall, Gary Larsen, Alan Page	
Carl Eller .lim Marshall Alan Page	

record for the most career INTs by a defensive lineman.

The outstanding 2007 performance came on the heels of a record-setting 2006 season when the Vikings defense allowed just 985 rushing yards, or 61.6 yards per game. That total set a team record and ranked 2nd in the NFL since the 1970 merger behind only the Baltimore Ravens' 970 yards allowed in 2000.

As the assistant head coach/defensive line coach in 2005 for his alma mater, LSU, Dunbar was reunited with head coach Les Miles, whom he worked under at Oklahoma State in 2002-03. The Tigers won the SEC West in 2005 and upset Miami in the Peach Bowl to end the season.

The 2005 season was Dunbar's 2nd tour of duty at LSU, as he had previously worked with the Tigers' strength and conditioning program in 2000-01. He returned to the Tigers in 2000 under head coach Nick Saban and helped kick-start the team to an 8-4 finish and a win in the Peach Bowl. The following season the squad went 10-3, won the SEC title for the 1st time since 1986, when Dunbar was a freshman defensive lineman, and won the Sugar Bowl. In 7 seasons as a player and coach with LSU, Dunbar helped amass 60-24-1 record, win a pair of SEC titles and play in 6 bowl games.

During Dunbar's 1st stint in the NFL with the Bears in 2004, he helped tutor a young and talented line that included rookie 1st-round pick Tommie Harris and 2nd-rounder Tank Johnson. Harris opened all 16 games, the first Bears DT to accomplish the feat since 1975. The Bears' attack ranked #2 in the NFL in total defense in 2005 and saw Harris earn a Pro Bowl berth.

Dunbar tutored Vikings' All-Pro DT Kevin Williams at Oklahoma State during his senior season and helped him become the 1st OSU defensive lineman to be a 1st-round draft pick (9th in 2003) since Leslie O'Neal (8th in 1986).

A standout player at LSU, Dunbar was a starter for his final 3 seasons and earned 2nd-Team All-SEC acclaim as a senior in 1989. Dunbar was part of Tiger teams that won or shared a pair of SEC titles in 1986 and 1988, posted a 31-15-1 record and played in the Sugar, Gator and Hall of Fame bowls. As a senior in 1989, Dunbar was LSU's co-captain with QB Tommy Hodson. He was also a linemate at LSU with former Vikings Pro Bowler Henry Thomas.

Dunbar (5/18/67) graduated from LSU with a bachelor's degree in criminal justice. He and wife, Pamela, have 3 children – Karmichael MacKenzie II, Mickel Angelle and Nickolette Alyse.

Dunbar's Background	
Player:	
1986-89	Louisiana State University (DL)
1990	Pittsburgh Steelers (DL)
1992-93	New Orleans Saints (DL)
	Arizona Cardinals (DL)
Coach:	` '
1996	Opelousas (LA) High
1997	Beau Chene (LA) High
1998-99	Nicholls State University
2000-01	Louisiana State University
2002-03	Oklahoma State University
2004	Chicago Bears
2005	Louisiana State University
2006	Minnesota Vikings

MINNY-PHILLY RIVALRY HAS DEEP ROOTS

When the Vikings hit the road on Christmas Day this season to play at Philadelphia on December 26, the Vikings will be striving to do something no Vikings team has done since 1985- win a road game in the City of Brotherly Love. The all-time series stands at 11-12, including 3 playoff games.

The Vikings are on a 6-game losing streak in Philadelphia, the last win coming on December 1, 1985 at Veteran's Stadium. Overall, the Vikings have dropped 5 in a row to the Eagles, the last win coming in 1997 in Minnesota.

The Vikings will travel to Philadelphia for the 1st time under the direction of Head Coach Brad Childress, who spent 1999-2005 on the Eagles coaching staff. Childress was offensive coordinator of the Eagles squad that won the NFC title and advanced to Super Bowl XXXIX. Childress has a pair of players on the Vikings roster who played on that Eagles championship team- WR Greg Lewis and CB Lito Sheppard.

The history of the two clubs runs deep and with several connections that span the lifetime of the franchises. Minnesota entered the NFL in 1961 with a former Eagle leading the squad- head coach Norm Van Brocklin. Vikings management targeted the 34-year-old Van Brocklin as the 1st coach of



the squad in January 1961. He had just retired after 12 years as an NFL player and had led Philadelphia to the 1960 NFL title. Ironically, the Vikings would look to another former Eagles player to lead the team after Van Brocklin's resignation after the 1966 season- Bud Grant. Known as a standout player and coach in the Canadian Football League with Winnipeg before coming to the Vikings and starting his Hall of Fame career, Grant played in 1951-52 with the Eagles as an offensive end. Grant was the NFL's 2nd-leading receiver in 1952 and his 203-yard receiving day in '52 against the Dallas Texans still ranks as the 4th-best day in Eagles history. Ultimately, Grant left the Eagles during a contract dispute and signed as a player with Winnipeg- a regular occurance in the 1950s climate of pro football. Grant coached the final game of his career in the 1985 season finale against the Eagles.

The Vikings and Eagles have had several players don both uniforms over the years, highlighted by Vikings legend Cris Carter spent the opening 3 seasons of his stellar career with the Eagles from 1987-89. Carter caught 19 TDs during his Eagles tenure, including 17 from future Vikings teammate Randall Cunningham. Carter was acquired by the Vikings after the Eagles put him on waivers for \$1-regarded as the best dollar spent in Vikings history. Carter exacted his revenge in his first game against his old teammates in 1990, catching a pair of TDs from Rich Gannon- a 78-yarder and a 42-yarder. The 78-yard TD ranks as the longest play of Carter's Vikings career. Cunningham had a career rebirth with the Vikings, joining the team in 1997 and taking over the reins of the 1998 team and directing the high-powered offense to record-breaking heights. Carter and Cunningham were coached in Philly by Buddy Ryan, who spent 1976-77 as the Vikings defensive line coach.

Jim Hueber has a proven track record as a collegiate and professional offensive line coach with 36 seasons of experience under his belt. Hueber's linemen have paved the way for some of the most impressive and record-setting rushing performances by running backs in the NFL and college football.

The Vikings have benefitted in recent years from a strong running game that has posted some of the most impressive performances in team and NFL history. The Vikings line has made those possible and has remained consistent despite roster turnover.

In 2009 the unit started a rookie, Phil Loadholt, at RT and a 1st-year starter in the middle when John Sullivan took over at center. The group responded by helping Adrian Peterson rumble for 1,383 yards, the 3rd-best mark in team history, and set a franchise record with 18 rushing TDs, a total that led the NFL. The line was adept in pass protection as well, allowing veteran QB Brett Favre to post a career-best 107.2 passer rating and notch a career-best 33-7 TD-INT ratio.

Overall, the Vikings offense ranked #5 in the NFL and the performance of the line was a key part in the Vikings 12-4 regular season, 2nd straight NFC North title and berth in the NFC Championship game. Individually, LG Steve Hutchinson earned his 7th straight Pro Bowl and was joined by LT Bryant McKinnie. Hutchinson also earned Associated Press 1st-Team All-Pro for the 5th time in his career while Loadholt was an All-Rookie honoree.

The 2008 Vikings line helped Peterson become the 1st Vikings RB to lead the NFL in rushing. Peterson set a Vikings single-season rushing record with 1,760 yards and established a team record with 10 games of 100+ rushing yards. He earned his 2nd straight Pro Bowl berth and became only the 5th player in NFL history to run for 3,000+ yards in his opening 2 seasons in the League.

The 2007 Vikings featured the top-ranked rushing offense in the NFL and set a team record with 2,634 rushing yards as a team. Minnesota also set a team record with a 5.33 yard per carry average, scored 22 rushing TDs, and had 8 games on the season featuring a 100-yard rushing performance. The Vikings posted the top 2 team rushing performances in the NFL in '07 with a team-record 378 yards on the ground vs. San Diego and 311 yards at Chicago.

Up front, C Matt Birk and Hutchinson earned Pro Bowl honors for their performances in 2007 for the 2nd consecutive year, which was the 1st time since 1999-2000 that the Vikings had 2 offensive linemen earn the honor in back-to-back seasons. As a rookie, Peterson joined veteran Chester Taylor as the tandem combined for a team-record 2,185 yards. In his 5th NFL game Peterson broke the Vikings single-game rushing record with 224 yards rushing at Chicago and 3 games later he set a new NFL record with 296 yards on the ground against San Diego. Peterson ended the season with 1,341 yards to finish 2nd in the NFL rushing race and post the 2nd-best single-season rushing mark in Vikings history. Peterson and Taylor became the 1st Vikings RB duo to rush for consecutive 1,000-yard seasons in Vikings history.

Hueber made his NFL debut in 2006 after 33 seasons in the collegiate game. His proven talent for improving the running game showed as Taylor took advantage of his 1st full-time starting role in the NFL to run for 1,216 yards, the 6th-highest single-season total in Vikings history. The 2006 Vikings posted 5 games with a 100-yard rusher, which matched the total of the 2004 and 2005 Vikings teams combined.

Hueber is familiar with the Twin Cities after spending 1984-91 on the Golden Gophers' coaching staff. In his current role he is reunited with Head Coach Brad Childress, whom he coached with at Wisconsin. Hueber works closely with a former pupil in Vikings

FINE ALONG THE LINE

The Vikings offensive line has paved the way for the Vikings to win back-to-back NFC North titles and set the table for numerous record-setting peformances by the offense in the past 4 seasons. The linemen have earned their fair share of accolades along the way.

VIKINGS PRO BOWL OFFENSIVE LINEMEN SINCE 2006
Matt Birk, C
Steve Hutchinson, G 2006, 2007, 2008, 2009
Bryant McKinnie, T2009
VIKINGS ALL-ROOKIE HONORS BY LINEMEN SINCE 2006
Phil Loadholt, T2009
NFL ALUMNI OFFENSIVE LINEMAN OF THE YEAR

Hueber spent the 1995-2005 seasons coaching the Wisconsin linemen after beginning his tenure in Madison, working with the RBs from 1992-94. Hueber moved to tutoring the linemen in 1995 and his group paved the way for 1999 Heisman Trophy winner Ron Dayne to leave with the all-time college football rushing title with 6.397 vards.

Hueber played a major part in rebuilding the Badger program. Wisconsin played in 11 bowl games in his 14 seasons in Madison. The 1993 Badgers went 10-1-1 to claim a share of the Big Ten title and a berth in the Rose Bowl for the 1st time since 1962. The 1993 win over UCLA was the 1st Rose Bowl title for the Badgers in school history and started a remarkable streak of success as the Badgers won or tied for the Big Ten crown 3 times from 1993-99. During Hueber's tenure, UW posted a 112-57-4 record, including an 8-3 bowl mark.

Prior to moving across the border to Wisconsin, Hueber guided the Golden Gophers offensive line for 8 seasons from 1984-91. Starting at Minnesota on the staff of legendary head coach Lou Holtz. During his tenure with the Gophers, Hueber's linemen paved the way for all-time leading rusher and 1st-round draft pick Darrell Thompson to run for 4,654 yards.

Hueber and his wife, Nancy, are parents to Jeffrey, Jonathan, Joseph and Kristine. In the spring of 2009, Hueber was inducted into the Alumni Hall of Fame for his alma mater, Northeast Catholic High School in Philadelphia.

Hueber's Background	
Player:	
1967-68	University of South Dakota (C)
Coach:	
1974	University of Cincinnati
1975-78	Dodge City CC
1979-80	Wichita State University
1981-82	Temple University
1983	Memphis State University
1984-91	University of Minnesota
1992-2005	University of Wisconsin
2006	Minnesota Vikings



The Vikings emergence as a passing force in 2009 was helped greatly by TE Visanthe Shiancoe taking on a bigger role in the offense and proving his value by setting a Vikings record for TEs and ranked 2nd in the NFL among TEs with 11 TD catches. Shiancoe has led or tied for the team lead in receiving TDs in the past 2 seasons and leads a group of TEs under Jimmie Johnson's direction who each brings a unique set of skills to the field.

Entering his 5th season with the Vikings' coaching staff in 2010, Johnson brings a blend of NFL expertise as both a player and as a coach which has proved to be a valuable asset. During his decade in the NFL as a player, Johnson was committed to the art of blocking, helping pave the way for 1,000-yard rushers in 8 of his 10 seasons.

Along with Shiancoe's value in the passing game, the TE group features rugged run blocker Jim Kleinsasser and versatile Jeff Dugan, who sees time in the backfield and at TE.

The Vikings TEs hauled in 13 TD passes in 2009, just 6 fewer TD passes than the Vikings WRs combined for during the season. The unit played a big part in blocking for Adrian Peterson as he ran for 1,383 yards and set a new Vikings record with 18 rushing TDs. The ground game produced a 1,000-yard rusher for the 4th straight season in 2009 and the 1,383 yards ranks as the 3rd-best single-season mark in team history.

In 2008, Johnson saw Shiancoe develop as a top-tier NFL TE. Shiancoe led the NFC and tied for 3rd among TEs in the NFL with 7 TD receptions. The 7 scores came up just 1 shy of the Vikings single-season record for TEs held by Joe Senser (8 in 1981). Shiancoe set career highs in all major statistical categories with 42 receptions for 596 yards to go along with his 7 TDs. He also had a day for the record book, when he tied the Vikings Single-game scoring mark for a TE with 2 TDs and matched the 2nd best effort by a Vikings TE with 136 yards vs. Atlanta (12/21/08). While Shiancoe racked up the accolades through the air, Kleinsasser continued to show his value in the running game as he helped pave the way for Adrian Peterson to finish the year as the NFL's rushing king and earn his 2nd Pro Bowl berth in as many seasons. Peterson set records for single-season rushing yards (1,760) and

SHANK GOODNESS

Visanthe Shiancoe hauled in 11 TD passes in 2009, setting a new team record for the position and proving the importance of the unit in the passing game.

VIKINGS TD CATCHES BY TES PLAYER, SEASON TDS Visanthe Shiancoe, 2009 11 Joe Senser, 1981 8 Visanthe Shiancoe, 2008 7 Joe Senser, 1980 7	3
NFL RECEIVING TDs 2008-09 PLAYER TD Larry Fitzgerald, WR, Arizona. 25 Randy Moss, WR, New England. 24 Visanthe Shiancoe, TE, Minnesota 18 Roddy White, WR, Atlanta. 18	1
VIKINGS CAREER STARTS BY TES PLAYER STARTS Steve Jordan 14 Jim Kleinsasser 112)

games of 100+ yards (10) en route to becoming the 1st Viking to lead the NFL in rushing.

In 2007, Kleinsasser and Shiancoe assisted the Vikings record-setting rushing attack and contributed in the passing game. In Shiancoe's 1st season with the Vikings, he finished with career highs in every category as he hauled in 27 receptions for 323 yards and 1 TD. He caught the longest pass by a Vikings' TE in team history, a 79-yarder on a reverse by WR Sidney Rice. Kleinsasser, who was recognized for his unselfish blocking with a spot on the USA Today's All-Joe Team, added 4 catches for 43 yards and a TD.

In 2006, Johnson's TE corps helped newly-acquired Taylor run for 1,214 yards in his 1st season as a full-time starter. Taylor's total ranked as the 4th-highest single-season mark in Vikings' history. Jermaine Wiggins tied for 2nd on the team with 46 receptions.

During his 10 NFL seasons as a tight end, Johnson spent time with Washington, Detroit, Kansas City and Philadelphia. Originally selected in the 12th round of the 1989 NFL Draft by the Washington Redskins, he was a long-shot rookie who not only made the final squad, but also went on to play in all 16 games that year. While with the Redskins, Johnson played under the legendary Joe Gibbs and was part of teams that went 34-14 in regular season action and 4-1 in the playoffs. He was a member of the 1991 Redskins team that won Super Bowl XXVI over Buffalo in the stadium he now calls home - the Metrodome. His best season statistically was 1990, when he caught 15 passes for 218 yards and a pair of TDs. That year he averaged 14.5 yards per catch, which trailed only Gary Clark's team-leading 14.8 average, and caught his 1st NFL TD on a 4-yard pass from Stan Humphries in a 41-38 overtime win at Detroit (11/4/90). In 1991, Johnson caught 3 passes in the opening 6 games, including 2 for TDs from Mark Rypien in the 1st and 2nd games of the year vs. Detroit (9/1/91) and at Dallas (10/6/91) on Monday Night Football. A neck injury suffered at Chicago (10/6/91), however, placed Johnson on injured reserve for the rest of the Redskins championship season.

Following his 3 seasons with Washington, Johnson joined the Lions in 1992 as a Plan B free agent and went on to start 10 of the 22 games he played from 1992-93 under head coach Wayne Fontes. After his release by Detroit in November 1993, Johnson joined Kansas City and head coach Marty Schottenheimer for the 1994 season. That year the Chiefs played against the Vikings in the preseason game held in Tokyo and went on to ride Hall of Famers Joe Montana and Marcus Allen to a 9-7 record and a berth in the playoffs. Johnson played in 7 games and started 1 that season.

In 1995, Johnson moved on to Philadelphia where he enjoyed his most productive seasons as part of the 2-TE power running game employed by the Eagles. Johnson blocked for Rickly Watters as he earned Pro Bowl berths in 1995 and '96 while breaking the 1,000-yard mark each season from 1995-97. In 1996, Watters set the Eagles team record for attempts with 353, the 2nd-most yards in team history with 1,411, and the 2nd-most rushing TDs with 13. The Eagles took NFC East runner-up honors in 1995 and '96 while advancing to the playoffs both seasons under Ray Rhodes. During that time, Johnson started 18 of the 51 games he played and had a career best 18.1-yard receiving average in 1996, when he caught 7 passes for 127 yards. His final NFL TD came from QB Bobby Hoying vs. Cincinnati (11/30/97).

As a player, Johnson was durable, seeing action in all 16 games in 6 of his 10 seasons. He finished his career with 61 catches for 723 yards and 5 TDs while playing in 5 postseason games. He also blocked for 1,000 yards rushers in 8 of his 10 NPL

seasons, helping Earnest Byner break the 1,000-yard mark and earn Pro Bowl honors in 1990 and 1991. Barry Sanders repeated the feats in Detroit in 1992 and '93, and in Philadelphia, Johnson helped Watters get over the 1,000-yard plateau in 1995, '96 and '97. Johnson finished his career clearing the way for Deuce Staley in 1998, who gained 1,000+ yards in only his 2nd NFL season.

After his playing days were over, Johnson entered coaching, beginning his career as the running backs coach at South Carolina State in 2001, where he helped the Bulldogs finish 6-5. He then held the offensive coordinator position at Shaw University in 2002 before becoming offensive coordinator/QBs coach at Texas Southern in 2004 and 2005, Johnson had an immediate impact in both positions. In 2005 at TSU, Johnson helped develop sophomore RB Brent Wilson into a 1st-Team All-SWAC performer with 1,032 rushing yards, 10 rushing TDs and 1 receiving TD. Wilson became the 1st TSU player to break the 1,000-yard mark since 1998 and was the lone sophomore on offense to earn 1st-Team honors after making a dramatic improvement over his freshman season when he finished with 16 rushing yards. At Shaw, Johnson helped resurrect the Bears football program that had been discontinued since 1978. The team went 7-3 in both 2002 and 2003 and rejoined the Central Intercollegiate Athletic Conference in '03.

Johnson attended Howard University, where he earned his bachelor's degree in consumer studies. As a senior he was an All-Mid-Eastern Athletic Conference choice after hauling in 31 receptions for 546 yards and 9 TDs. For his college career, Johnson finished with 16 TDs and 1,229 receiving yards on 73 catches.

A native of Augusta, GA, Johnson attended T.W. Josey High School. He and his family reside in Shakopee.

Johnson's Background Player:	
	Howard University (TE)
1989-91	
1992-93	Detroit Lions (TE)
1994	Kansas City Chiefs (TE)
1995-98	Philadelphia Eagles (TE)
Coach:	
2001	South Carolina State University
2002-03	Shaw University
2004-05	Texas Southern University
2006	Minnesota Vikings



The Vikings offensive lines under Pat Morris' direction have performed despite roster movement and have answered the call regardless of the task. Morris enters his 14th NFL season in 2010 with a track record of success developing linemen that are adept pass and run blockers.

In the past 13 seasons (1997-2009), Morris has coached lines that have cleared the way for the NFL's #1 rushing attack 3 times (1998, '99, '07) and ranked in the NFL's top 10 on 8 occasions.

The 2009 Vikings adapted to starting rookie 2nd-round pick Phil Loadholt at RT and inserting 2nd-year pro John Sullivan at center to make his debut as a starter. The unit didn't skip a beat and featured a pair of Pro Bowlers in LT Bryant McKinnie and perennial choice LG Steve Hutchinson while Loadholt was an All-Rookie honoree. The line helped RB Adrian Peterson earn All-Pro and Pro Bowl honors while setting a team record with 18 rushing TDs to lead the NFL. Peterson notched 1,383 yards on the ground, the 3rd-best total in Vikings history.

The 2009 team also protected 40-year-old QB Brett Favre as he posted one of the best statistical seasons of his career. The front line kept Favre safe against the playoff-bound Green Bay Packers in both games during the season, not allowing a sack or an INT against the NFL's #2 total defense. Favre did not throw an INT in 10 games on the season and was not sacked in 3 games during the season. Favre's protection and the efficiency of the running game keyed the Vikings to a 2nd straight NFC North title, a berth in the NFC Championship game and a 12-4 regular season mark, tied for the 2nd-most wins in Vikings history.

The Vikings powerful 2008 rushing attack was key to the club winning the NFC North title with a 10-6 mark, the 1st Division championship for the Vikings since 2000. In his 2nd NFL season, Peterson became the 1st Viking to lead the league in rushing and broke team records with 1,760 yards rushing and 10 games over the 100-yard mark. Hutchinson was named 1st-Team All-Pro and went to his 3rd straight Pro Bowl in his 3 seasons with Minnesota.

The 2007 Vikings featured the top-ranked rushing offense

in the NFL and set a team record with 2,634 rushing yards. The team set a franchise record with a 5.33 yard per carry average, scored 22 rushing TDs, and had 8 games on the season featuring a 100-yard rushing performance. The Vikings posted the top 2 team rushing performances in the NFL in '07 with a team-record 378 yards on the ground vs. San Diego and 311 yards at Chicago.

Two of Morris' players, C Matt Birk and Hutchinson, earned

DUCU TO HIDCENALNT

KUSH IU JUDGEMENT

During Pat Morris' 13 seasons coaching offensive line in the NFL, his units have paved the way for some impressive rushing performances, including 3 teams to lead the NFL in rushing in 1998, 1999 and 2007.

RBs BEHIND MORRIS' LINES	
PLAYER, TEAM	YARDS
Garrison Hearst, San Francisco 1997	1,019
Garrison Hearst, San Francisco 1998 #	1,570
Charlie Garner, San Francisco 1999 #	1,229
Charlie Garner, San Francisco 2000	1,142
Garrison Hearst, San Francisco 2001	1,206
Garrison Hearst, San Francisco 2002	972
Garrison Hearst, San Francisco 2003	768
Kevin Jones, Detroit 2004	1,133
Kevin Jones, Detroit 2005	664
Chester Taylor, Minnesota 2006	1,216
Adrian Peterson, Minnesota 2007 #	1,341
Adrian Peterson, Minnesota 2008 *	1,760
Adrian Peterson, Minnesota 2009	1,383
* MEL'o loading ruphor (individual)	

Pro Bowl honors for their performances in 2007 for the 2nd consecutive season, which was the 1st time since 1999-2000 that the Vikings had 2 offensive linemen earn the honor in back-to-back years. Peterson joined veteran Chester Taylor as the tandem combined to rush for a team-record 2,185 yards. In his 5th NFL game Peterson broke the Vikings single-game rushing record with 224 yards on the ground at Chicago and 3 games later he set a new NFL record with 296 rushing on the ground against San Diego. Peterson ended the season with 1,341 yards to finish 2nd in the NFL rushing race and post the 2nd-best single-season rushing mark in Vikings history. Peterson and Taylor became the 1st Vikings RB duo to rush for consecutive 1,000-yard seasons in Vikings history.

In 2006, Taylor took advantage of his 1st full-time starting role in the NFL to run for 1,216 yards, the 4th-highest single-season total in team history. The Vikings posted 5 games with a 100-yard rusher on the season, which matched the 2004 and 2005 Vikings teams combined.

Morris spent 2004 and 2005 in the NFC North as the offensive line coach for the Detroit Lions on Steve Mariucci's staff.

Before joining the Lions, Morris spent 7 seasons with the San Francisco 49ers, 2 as TEs/assistant offensive line coach (1997-98) and 5 as OL coach (1997-2003), and 6 of those seasons (1997-02) were under Mariucci. During the 6 seasons under Mariucci, the 49ers made the playoffs 4 times with a pair of NFC West titles. During his time with the 49ers, the team totaled the 2nd-highest rushing total in the NFL, averaging 135.5 yards per game over the 7-year span. San Francisco's offensive line cleared the way for 5 2,000-yard rushing seasons, with 2,544 in 1998 (franchise record), 2,095 in 1999, 2,244 in 2000, 2,244 in 2002, and 2,279 in 2003. Four offensive linemen played in the Pro Bowl during Morris' time working with the line, including 6 Kevin Gogan (1998), G Ray Brown (2002), C Jeremy Newberry (2002-03), and G Ron Stone (2003). The 49ers had 1,000-yard rushers in 6 of

Morris' 7 seasons with the team, including Garrison Hearst's franchise-record 1,570 yards in 1998.

Morris also has familiarity with the state of Minnesota from his seasons at the University of Minnesota (1979-82) as offensive line coach under Joe Salem. He spent a season at Northern Arizona (1978) before joining the Gophers' staff. Morris began his coaching career at Southern California as a graduate assistant from 1976-77. He graduated from USC following his playing days in 1976.

During his college playing and coaching career, Morris was associated with 5 Rose Bowl teams and 2 national championships. Morris was born in Cleveland, OH, and is married to wife, Kathy.

Morris' Background	
Player:	
1972-75	University of Southern California (OL)
Coach:	
1976-77	University of Southern California
1978	Northern Arizona University
1979-82	University of Minnesota
1983-86	University of Southern California
	Michigan State University
	Stanford University
1997-03	San Francisco 49ers
2004-05	Detroit Lions
2006	Minnesota Vikings



During Fred Pagac's 33-year coaching career he has built a reputation for helping players achieve at their highest levels and develop young talent within the defensive system. The 2009 season was a prime example of that for the Vikings LBs.

The LB unit was equally strong against the run and pass, helping the Vikings rank #6 in the NFL in total defense and #2 against the run after leading the NFL in run defense the previous 3 seasons. The #6 mark was a repeat of the 2008 defensive ranking and was the 1st time since 1993-94 the Vikings posted back-to-back ton 10 defenses

Pagac's crew in 2009 had to deal with adversity along with prosperity. Chad Greenway led the team in tackles for the 2nd straight season and hauled in a career-best 3 INTs to raise his stature as one of the NFL's emerging defensive players. Fellow OLB Ben Leber led the Vikings with 9 passes defensed and added 2.5 sacks. Defensive captain E.J. Henderson was lost for the final 4 games of the regular season and the playoffs to a broken leg and rookie 5th-round draft pick Jasper Brinkley was pressed into duty.

The rapid development Brinkley showed helped keep the defense on track, highlighted by the dominant performances in the NFC Divisional Playoff vs. Dallas and the NFC Championship game at New Orleans. The Vikings defense faced the #1 (Saints) and #2 (Cowboys) offenses in the NFL during the playoffs and held the teams in check, limiting the teams a 3rd-down conversion rate of 24% (6-of-25) and allowed 248 and 257 total net yards to teams who averaged 399.4 and 403.8 respectively.

The 2008 Vikings LBs overcame adversity to solidify a defensive unit that finished the season ranked #6 in the NFL in total

defense and #1 in rushing defense for the 3rd straight season, becoming the 1st team since the 1970 AFL-NFL merger to lead the League in rush defense 3 straight seasons. The unit had to overcome the loss of emerging star and defensive captain MLB E.J. Henderson to a season-ending injury in the 4th game. Veteran SLB Ben Leber took over defensive playcalling and the team didn't miss a beat. Leber tied for the NFL lead with 4 fumble recoveries while WLB Chad Greenway led the team in tackles with 150 and emerged as a blitz threat, notching 5.5 sacks, the 4th-most by a Vikings LB in team history.

When Henderson was lost for the season Pagac had to prepare undrafted 2nd-year man David Herron to step into the void as the team searched for a replacement, which was former Vikings starter Napoleon Harris. When Harris picked up a fumble and went 27 yards for a TD it marked the 4th score a Vikings LB has produced in the 3 seasons Pagac has coached the position.

In 2007 Henderson led the team with a career-high 155 tackles in his 1st season playing MLB since 2004. He added a career-best 4.5 sacks and led the team with a career-high 14 tackles for loss while earning Pro Bowl alternate honors. The LB corps entered 2007 with only Leber playing his same position from the previous year. Leber tied for the team lead with 5.0 sacks, matching his career-best mark set as a rookie with San Diego in 2002, and posted a career-high 88 tackles. Greenway, who missed his 2006 rookie season with a knee injury, came back in 2007 to rank 2nd on the team with 130 tackles, lead the NFL with 4 fumble recoveries and have a pair of interceptions, including scoring his 1st career TD.

BLITZING BACKERS

The Vikings LBs have a knack for pressuring the QB and playing the pass equally as well as the run. The Vikings currently feature 2 of the top sacking LBs in team history.

CAREER SACKS BY VIKINGS LBs	
PLAYER, CAREER GAMES	SACKS
Matt Blair, 160	23.0
Ed McDaniel, 125	20.5
Fred McNeill, 157	16.5
E.J. Henderson, 93	12.5
Ren Leher 63	

The 2006 Vikings finished #8 in NFL total defense and #1 against the run for only the 3rd time in team history. The team had not cracked the top 10 in total defense since 1994 but the Vikings defense became a calling card as the team set a franchise record and posted the 2nd-lowest rushing yards allowed by an NFL team since the 1970 merger at 985 yards, an average of 61.6 per game. The Vikings LBs played a key role in the defensive dynamic by accounting for 9.5 sacks, 6 INTs and 2 TDs. Henderson led the team in tackles with 142 and posted with 3.0 sacks and 2 INTs under Pagac's watch, including a 45-yard TD on his 1st career INT. Leber made his impact on the team felt in his 1st season with the team with 3.0 sacks, an INT and scored a TD on a fumble recovery.

Pagac coached LBs for the Kansas City Chiefs for 2 seasons (2004-05) and with the Oakland Raiders for 3 seasons (2001-03) before coming to the Vikings. Prior to entering the professional ranks, Pagac spent 23 years on the coaching staff at Ohio State, where he aided in the development of several too players.

Under Pagac's direction in 2005, Chiefs 3rd-year LB Kawika Mitchell led the team with a career-high 135 tackles and 14 passes defensed as he started all 16 games at MLB for the 1st time in his career. Pagac also tutored rookie LB Derrick Johnson, who finished 3rd on the team with 110 tackles and added 2.0 sacks and 9 passes defensed on his way to being named the club's Mack Lee Hill Award winner, which is given to KC's top rookie. Johnson became the 1st rookie LB in Chiefs history to start all 16 games since LB Dino Hackett accomplished the feat in 1986. The Chiefs defense finished 7th in the NFL with 31 takeaways.

In 2004, 3rd-year LB Scott Fujita led the Chiefs for the 2nd consecutive season in tackles with 112. Kawika Mitchell bounced back from an early-season ankle injury to start 12 games and finished 2nd on the team with 85 tackles. The Chiefs defense finished 12th in the NFL against the run.

In 2002, Pagac helped the Raiders defense to a #11 overall NFL ranking and a #3 ranking against the run as Oakland won the AFC and faced Tampa Bay in Super Bowl XXXVII. Pagac tutored Napoleon Harris as he was named to Pro Football Weekly's All-Rookie team and finished 3rd on the team in tackles. In 2001, MLB and former Viking Greg Biekert led the Raiders with 108 tackles and tied a career high with 3.0 sacks.

From 1978-2000, Pagac coached at his alma mater, Ohio State, and worked with 10 Buckeyes defensive performers who earned All-America honors, including Vikings CB Antoine Winfield. Winfield was a 2-time All-America pick and won the Jim Thorpe Award as the nation's top defensive back in 1998. Pagac also tutored future Pro Bowl LBs Chris Spielman, Pepper Johnson and Mike Vrabel, as well as CB Shawn Springs, LB Na'ill Diggs, S Mike Doss, and CB Nate Clements. Andy Katzenmoyer was All-America in 1997 and won the Butkus Award as the nation's top LB. During Pagac's 23 years on the Ohio State staff, the Buckeyes played in 20 bowl games. As a player and coach, Pagac was part of 6 Rose Bowls with the Buckeyes.

Pagac was assistant head coach to John Cooper in 2000 in his final season at OSU. From 1996-99, Pagac served as defensive coordinator. In 1998, the Buckeyes led the nation in rushing defense, ranked 2nd in pass defense, and were 4th overall. Pagac was among 5 finalists for the Frank Broyles Award as the NCAA's top assistant in '98.

In '97, Ohio State allowed 170 points to rank 2nd in the nation in scoring defense. That season the Buckeyes also ranked 2nd in the nation in pass defense. In 1996, Ohio State was 1st in the country in pass defense and ranked 2nd in scoring defense,

NOSE FOR THE BALL

Chad Greenway tied a Vikings record in 2009 at Detroit (9/20/09) when he snared a pair of INTs and had a fumble recovery. The 3 takeaways tied for the Vikings single-game high and marked only the 3rd time in team history a LB accomplished the feat- matching Jack Del Rio and Roy Winston. Greenway joins fellow LBs E.J. Henderson and Ben Leber showing a nose for the ball. The trio all rank in the top 10 in team history for FRs at their position.

TAKEAWAYS IN A GAME BY VIKINGS LBs
PLAYER, GAME INTS/FRS
Chad Greenway, at Detroit (9/20/09)2/1
Jack Del Rio, at Detroit (12/5/93)3/0
Roy Winston, at San Francisco (10/25/64)3/0
CAREER FRS BY VIKINGS LBS
PLAYER, CAREER GAMES FRS
Matt Blair, 160
Fred McNeill, 157
Scott Studwell, 202
Roy Winston, 19014
Wally Hilgenberg, 15710
Jeff Siemon, 156
E.J. Henderson, 93
Jeff Brady, 478
Ben Leber, 63
Chad Greenway, 48 7

allowing just 131 points, which was the fewest surrendered by Ohio State since 1979.

Prior to being named defensive coordinator in 1996, Pagac tutored Ohio State's LBs for 14 seasons (1982-95). He began his coaching career as a graduate assistant under the legendary Woody Hayes in 1978 before joining the staff on a full-time basis under Earle Bruce in 1982. Pagac coached on the Buckeyes staff with Vikings QB coach Kevin Rogers from 1977-78.

Pagac entered the NFL as a TE with Chicago in 1974 as a rookie free agent, where he was honored with the club's prestigious Brian Piccolo Award. Pagac also played 13 games for Tampa Bay in their 1976 inaugural season.

Pagac was a 3-year starter at TE for Ohio State from 1971-73. He was part of Buckeyes teams that compiled an impressive 25-6-2 record over his playing career, including a 19-3 mark in the Big Ten. During his senior season in '73, the Buckeyes posted a 10-0-1 record and finished 2nd in the final AP poll.

Pagac (4/26/52) was born in Richeyville, PA. He and his wife, Bernie, have a daughter, Jennifer, and a son, Fred, Jr., who played LB at Ohio State, with the Frankfurt Galaxy and currently coaches with the UFL's Florida Tuskers.

Pagac's Background	
Player:	
1970-73	Ohio State University (TE)
	Chicago Bears (TE)
1976	Tampa Bay Buccaneers (TE)
Coach:	
1978-2000	Ohio State University
2001-03	Oakland Raiders
2004-05	Kansas City Chiefs
2006	Minnesota Vikings

Diron Reynolds returns in 2010 for his 2nd season working with the Vikings defensive line and will attempt to build on the progress made in 2009.

The Vikings led the NFL with 48.0 sacks in 2009 and had breakout performances by several players. Along with perennial All-Pro performers Jared Allen and Kevin Williams, the team got a career-best performance from DE Ray Edwards and DT Jimmy Kennedy excelled in his role, providing depth to the interior line. Edwards had a career-high 8.5 sacks in the regular season and tied a Vikings playoff record with 3.0 sacks vs. Dallas in the NFC Divisional Playoff win. The Vikings defense set a new team playoff record with 6.0 sacks against the Cowboys. Kennedy matched his career-high with 3.0 sacks in the regular season and added another in the playoffs.

In his most recent role Reynolds was the defensive line coach for the Miami Dolphins during the 2007 season. While with Miami, Reynolds' line created a pass rush that helped the Dolphins rank 4th in the league in passing yards allowed. Dolphin's DE Jason Taylor recorded his 6th double-digit sack season (11.0) and 6th trip to the Pro Bowl. Reynolds took part in the 1st regular season NFL game played away from North America when the Dolphins took on the Giants in London on 10/28/07.

Prior to joining the Dolphins, Reynolds spent 5 seasons (2002-2006) working as a defensive quality control coach for the Indianapolis Colts under current Vikings defensive coordinator, Leslie Frazier (2005-2006) and former Vikings assistant Tony Dungy. During his time in Indy the team compiled a 60-20 record (.750), posting double-digit wins in every season, captured the AFC South crown 4 out of his 5 seasons, and tallied the most wins in franchise history with 14 in 2005. The Colts also went 7-4 in the post-season during that span, capturing the Lombardi Trophy by defeating the Chicago Bears in Super Bowl XLI for the team's 1st title since 1970. The Colts defense twice ranked 2nd in the NFL in passing yards allowed (2002 and 2006) and recorded the 4th best sack total in the NFL in 2004.

Before moving to the NFL, Reynolds spent 5 seasons working in the collegiate ranks. He spent the 2001 season tutoring DTs for the Indiana University Hoosiers, following a 4-year stint with his alma mater Wake Forest (1997-2000).

In 2001 the Hoosiers saw significant improvement on the defensive side of the ball. The 2001 team improved by 2 wins and cut the number of games allowing 30+ points by more than half,

from 9 in 2000 to just 4 in 2001.

Reynolds got his 1st taste of coaching on a major stage when he joined his alma mater as a graduate assistant for the 1997 and 1998 seasons. In 1997 the Demon Deacons set a school record for rushing yards allowed per game with just 96.1 while also held opponents to only 23.0 point per game. After being hired on full-time as the OLB coach for the Deacons in 1999, Reynolds helped Wake Forest produce one of the top defenses in the nation and best in school history since the 1976 season. The Deacons defense finished the year ranked in the top 35 nationally in every statistical category and earned their 1st bowl berth since 1992, defeating Arizona State in the Aloha Bowl.

Before returning to Wake Forest, Reynolds spent 2 years coaching football, basketball, and track at Brooklyn-Cayce High School in South Carolina.

As a collegian, Reynolds played LB and was a key contributor on special teams for Wake Forest from 1990-1993. Reynolds was a member of the Deacons' 1992 campaign as they advanced, and won, their 1st bowl game (Independence Bowl) since the 1979 season and finished the season ranked in both the AP and Coaches Top 25 polls for the 1st time since 1979.

Reynolds, (2/23/71), grew up in Aiken, SC and earned his bachelor's degree in communications from Wake Forest along with a master's in liberal studies. His brother, Jamal, played DE for the Green Bay Packers, where he was a 1st-round draft pick, and brother, Rashad, played LB at Rice University. His father, William, was a DE at the South Carolina State. He resides with his family in Eden Prairie.

Reynolds' Background Player:	
	Wake Forest University
Coach:	•
1994-95	Brooklyn-Cace (SC) High School
1997-00	Wake Forest University
2001	Indiana University
2002-06	Indianapolis Colts
2007	Miami Dolphins
2009	Minnesota Vikings

COMMITMENT TO COMMUNITY A SOURCE OF PLAYERS' PRIDE

The Vikings have taken the role as a community leader and civic citizenship seriously since the franchise was founded. Now, 50 seasons later, the Vikings continue to expand community relations as a core value with the team. Philanthropy and giving back to the community that houses the team has changed over the past five decades, but the willingness of players to give their time and effort has been a staple of the team that has not changed. The team works closely with organizations throughout the Upper Midwest and reach out through the Vikings Children's Fund to support childrens causes to promote the health and wellness of families. In 2009, every players on the Vikings roster took part in a community outreach activity.

Dating back to the early days of the Vikings traveling basketball teams of the 1960s and 1970s, the team has used their profile and position to bring help to those in need- for 50 years.



Karl Kassulke, Lonnie Warwick and Charlie West were among the founding players of the Vikings charity basketball team.



Kevin Rogers returns to the Vikings for his 5th season with the club and his 36th season of coaching in 2010 after helping orchestrate one of the top passing seasons in Vikings history in 2009. For Rogers, the 2010 season will mark his 36th year in the coaching profession, 28 of which have been at the collegiate level.

Rogers helped get veteran QB Brett Favre up to speed with his new team after the future Hall of Famer was signed in mid-August without the benefit of off-season workouts or training camp to get familiar with his new teammates. Despite the late arrival, Favre went on to post one of his best statistical seasons and revamp his game to stress ball security and distributing passes across the offense.

Favre had a career-bests with a 33-7 TD-INT (+26) ratio, 107.2 passer rating and a completion rate of 68.4%. The Vikings became only the 2nd team in NFL history to have 6 players catch 40+passes during the season and Favre hit 8 different players for TDs. Favre averaged 18 INTs a season in his previous 17 seasons as a starter in the NFL before joining the Vikings in 2009 and dropped that number to 7. He set Vikings records with 10 games notching a passer rating over 100 points and had 10 games without an INT.

The 2008 Vikings had Jackson and veteran Gus Frerotte both under center as the team went 10-6 and won the NFC North- the 1st Division title for the Vikings since 2000. When Jackson took over for an injured Frerotte in the 13th game of the season at Detroit (12/7/08) he led the team on a 4th-quarter comeback win and posted wins in 2 of the final 3 wins of the regular season. In Jackson's 1st start after an 11-game layoff when Frerotte took over the reins, he earned his 1st career NFC Offensive Player of the Week honors after a career-best 4 TD day at Arizona (12/14/08) in an upset win over the eventual NFC Champions. In the final 4 regular season games, Jackson had an 8 TD to 1 INT ratio and a passer rating of 115.4.

The 2008 Vikings passing game made big plays down the field, connecting on 2 of the 3 longest passing plays in team history during the season. Bernard Berrian was on the receiving end of an NFL-record tieing 99-yard TD vs. Chicago (11/30) and an 86-yard score vs. Detroit (10/12).

In 2007, Rogers watched Jackson, the former 2006 2ndround draft choice, finish the season with an 8-4 mark as a starter, including 7-3 in his final 10 starts with wins over the 2006 NFC Champion Chicago Bears (twice) as well as the Super Bowl XLII champion NY Giants and playoff-bound San Diego.

Before joining Minnesota, Rogers spent the 2002-05 seasons at Virginia Tech, where he guided back-to-back Hokies OBs to impressive performances. Rogers helped QB Bryan Randall etch his name throughout the school record book as he became the all-time leader in passing yards, TDs and total offense. Randall ended his career in 2004 with Atlantic Coast Conference Player of the Year. In 2005, Rogers guided QB Marcus Vick in his debut as a starter on to 1st-Team All-ACC honors. During Rogers' tenure, the Hokies amassed a 39-14 record, won the ACC title in 2004 and played in the 1st ACC Championship Game in 2005. The team advanced to bowl games in each of his 4 seasons.

Prior to his successful stint at Virginia Tech, Rogers spent the 1999-2001 seasons at Notre Dame as the offensive coordinator/ QBs coach on Bob Davie's staff. He played a part in the 2000 frish squad that finished 9-3 and was invited to the Fiesta Bowl in the school's debut in a Bowl Championship Series game. Rogers worked with QB Jarious Jackson in his final season and helped the senior signal-caller leave with the single-season passing yardage record in 1999 and set school marks for attempts and completions. Jackson ended his career as the 4th-ranked quarterback in school history and was selected in the 7th round of the 2000 NFL

Draft, the first Irish QB drafted since Rick Mirer in 1993

Rogers' longest tenure came with Syracuse University, where he coached from 1991-1998 and helped the Orange to a combined 68-26-1 record and 6 bowl appearances. He joined the team as quarterbacks coach on Pasqualoni's staff, was named assistant head coach in 1995 and served as the recruiting coordinator from 1995-97 before being promoted to offensive coordinator in 1997. During Rogers' time with Syracuse, the team tied for the 1996 Big East title and won the crown outright in 1997 and '98, becoming the 1st team in conference history to win 3 straight championships. It was also during that time that Rogers became acquainted with Vikings' Head Coach Brad Childress. as the Philadelphia Eagles began evaluating Rogers' star pupil, Donovan McNabb, before the 1999 NFL Draft. McNabb excelled under Rogers' tutelage, leaving Syracuse with the majority of the school's passing records and earning 3 straight Big East Offensive Player of the Year awards from 1996-98 before being drafted #2 overall by the Eagles. Rogers also helped groom future NFL stars Marvin Harrison, Qadry Ismail and Rob Konrad.

Rogers' spent 1983-90 on the staff at Navy working with the offense and future NFL standout Napolean McCallum. From 1980-82, he coached RBs at his alma mater, William & Mary. Rogers got his start in coaching at Virginia Beach's Bayside High (1974-76) before serving as a graduate assistant at Ohio State under the legendary Woody Hayes in 1977-78, where he also coached with Vikings LB coach Fred Pagac.

A 1974 graduate from the College of William & Mary, where he also played LB, Rogers went on to earn his master's degree from Ohio State in 1978. Rogers and his wife, Betty, have 3 children – Kevin, Megan and Ryan. Kevin is a former Villanova OB and works as a pro scout for the Super Bowl XLI Champion Indianapolis Colts. Ryan earned his degree from Notre Dame and his master's at Syracuse's Newhouse School of Communications. Megan is the Director of Legal Affairs for the Cleveland Browns.

Rogers' Background	
Player:	
1969-70	Massanutten Academy (LB)
1971-73	College of William & Mary (LB)
Coach:	
1974-76	Bayside (VA) High School
1977-78	Ohio State University
1979	Mainland (FL) High School
1980-82	College of William & Mary
1983-90	U.S. Naval Academy
1991-98	Syracuse University
1999-2001	University of Notre Dame
2002-05	Virginia Tech University
2006	Minnesota Vikings



Matt Sheldon joins the Vikings in 2010 following 4 seasons coaching LBs with the Buffalo Bills. 2010 marks Sheldon's 10th season as an NFL assistant coach. Sheldon will work with veteran coaches Joe Woods

sheldon will work with veteran coaches Joe Woods and Leslie Frazier with the Vikings defense, bringing his experience from previous stops in Buffalo and St. Louis.

With Buffalo, the Bills LBs were instrumental to the team ranking #2 in the NFL in passing defense, led by MLB Paul Posluszny, who emerged as a play making force. Posluszny led the Bills in tackles in 2008 and 2009 after having a promising rookie season cut short by injury. In 2009, he notched a career-best 3 INTs along with 3 forced fumbles and a sack.

All 3 of the Bills regular starting LBs- Bryan Scott, Chris Draft and Posluszny- recorded at least a sack and an INT during the season after veteran Kawika Mitchell was sidelined by injury. Scott made the transition from S to LB following Mitchell's injury and ranked 3rd on the team with 78 tackles. Buffalo showed a knack for taking the ball away in 2009, ranking 2nd in the NFL with 28 INTs and were 5th in the NFL with 33 total takeaways. The Bills allowed only 185 yards per game passing and opposing QBs posted a mere 61.1 average passer rating, ranking 2nd in the NFL in both categories.

In 2007, under Sheldon's guidance, Posluszny entered the season as a starter at MLB, the 1st Bills rookie MLB to start a season opener since Shane Conlan in 1987.

Prior to his stint in Buffalo, Sheldon spent 2001-05 with the St. Louis Rams. His duties there were varied as he assisted special teams, defense, as well as special projects. Defensively, he assisted with both the secondary and the LBs. Prior to St. Louis, Sheldon served as a defensive graduate assistant at the University of Wisconsin (1997-99). At Wisconsin he assisted with the defensive secondary. Wisconsin's defense led the nation in 1998 and the Badgers were the first team in Big Ten history to win Rose Bowls in consecutive seasons (1998-99).

Returning to Minnesota is a homecoming for Sheldon, who played DB for the University of Minnesota after prepping at D.C. Everest High School in Schofield, WI. Sheldon and wife, Kari, have a son, Theodor and a daughter, Lillian.

Sheldon's Background	
Player:	
1987-91	University of Minnesota (DB)
Coach:	
1997-99	University of Wisconsin
2001-05	Št. Louis Rams
2006-09	Buffalo Bills
2010	Minnesota Vikings



The Vikings WRs helped spur the biggest jump in passing offense in the NFL for the Vikings in 2009, leaping from #25 in the NFL in 2008 to #8 in 2009. The fundamentals work and teaching by veteran coach George Stewart was key to the development of WRs Sidney Rice and Percy Harvin, who were both Pro Bowl honoress, while Harvin earned NFL Offensive Rookie of the Year.

Stewart enters his 4th season on the Vikings staff in 2010 and his 22nd year on an NFL sideline. Having previously coached in Pittsburgh, Tampa Bay, San Francisco and Atlanta, Stewart has a proven track record of getting players to perform at the top of their games.

Over the years, Stewart has been a part of several successful programs, highlighted by 8 playoff appearances in the past 14 seasons and 3 NFC Championship games with San Francisco in 1997, Atlanta in 2004 and Minnesota in 2009. Recently, Stewart helped win 4 Division titles in the past 8 seasons – consecutive NFC North titles with Minnesota in 2008 and 2009, winning the NFC South with Atlanta in 2004 and an NFC West title in 2002 with San Francisco.

The 2009 Vikings became only the 2nd team in NFL history to have 6 players catch 40+ passes in a season and the WR unit stepped up to play at their highest level in recent memory. Rice enjoyed a breakout season and Harvin established himself as multi-talented offensive threat. Rice blossomed into a game-

changer in his 3rd season and left his mark on the record book. He tied an NFL playoff record and set a new Vikings post-season mark with 3 TD catches in the NFC Divisional game vs. Dallas. Rice's 1,312 yards ranked 2nd in the NFC in 2009 and he became only the 4th Vikings WR in team history to eclipse the 1,300-yard mark. Rice's 201 yards vs. Detroit ranks as the 4th-best singlegame mark in Vikings history and his 2 catches of 50+ yards vs. Baltimore tied for the 2nd-best mark in team history.

Stewart was able to get Harvin acclimated to the pro game and spurred him to NFL Offensive Rookie of the Year and Diet Pepsi Rookie of the Year. Harvin tied for the NFL rookie lead in receptions and yards. Harvin excelled on offense and special teams, earning a Pro Bowl berth as a return man and setting a new Vikings record with 2,081 total net yards. His 60 catches ranked 2nd only to Randy Moss' 1998 debut season when he had 69 receptions in Vikings history for rookie catches.

In 2008, the Vikings WRs contributed to much of the success of an improved passing attack. Led by priority free agent signing Bernard Berrian, the Vikings led the NFL with 13 TDs through the air of 20+ yards. Berrian had a career year, setting highs in yards with 964 and TDs with 7. Berrian was on the receiving end of 2 of the 3 longest receptions in Vikings' history with an 86-yard TD reception vs. Detroit (10/12/08) and a 99-yard TD catch vs. Chicago (11/30/08). The 99-yard strike tied an NFL mark for the

RECEIVING ATTENTION

Vikings WRs Sidney Rice and Percy Harvin had huge impacts on the Vikings passing game in 2009 and were instrumental to the team winning a 2nd straight NFC North title. Rice's 1,312 yards in 2009 made him only the 4th Vikings WR to break the 1,300-yard mark and his 3 TDs in the Dallas playoff game set a Vikings mark and tied an NFL record for a post-season game.

VIKINGS ALL-TIME SINGLE-GAME RECEIVE	NG YARDS
PLAYER, GAME	YARDS
Sammy White, vs. Detroit (11/7/76)	210
Randy Moss, at Chicago (11/14/99)	204
Paul Flatley, at San Francisco (10/24/65)	202
Sidney Rice, vs. Detroit (11/15/09)	201
VIKINGS ALL-TIME ROOKIE RECEPTIONS	
PLAYER, SEASON	CATCHES
Randy Moss, 1998	69
Percy Harvin, 2009	60

longest reception in history and set a Vikings record as the longest play from scrimmage.

Throughout Stewart's coaching career, he has been fortunate to learn from some of the game's all-time greats, beginning both his playing and early coaching careers under college legend Lou Holtz. Stewart went on to work in the NFL side-by-side with Chuck Noll, Sam Wyche, George Seifert and Dan Reeves, all men who led teams to the Super Bowl.

During Stewart's tenure in Atlanta, the team won the NFC South title in 2004 and advanced to the NFC Championship game against Philadelphia.

Prior to joining Atlanta, Stewart was an integral part of the San Francisco 49ers' success from 1996-2002, as the team advanced to the playoffs 5 times in those 7 seasons. In 1997, the 49ers won the NFC West with a 13-3 mark and eventually lost to Green Bay in the NFC Championship game. During that time, Stewart tutored the 49ers WRs and helped elevate each of Terrell Owens, JJ. Stokes and Tai Streets performances, with Owens making Pro Bowls and All-Pro in 3 straight seasons from 2000-02. Owens had 17 games over the 100-yard receiving mark and 5 games with 150+ yards. Before working with Stewart, Owens' career-highs for season receptions was 67, a mark he shattered with 97, 93 and 100 respectively in 2000, '01 and '02. Owens set his career-high in receiving yards with 1,451 in 2000 and TDs with 16 in 2001. He broke a 50-year-old NFL record when he caught 20 passes for 283 yards against the Bears in 2000 en route to his career-best day.

Stewart's 1st taste of NFL coaching came in Pittsburgh from 1989-91, where he coached special teams on Noll's staff. In his debut season in 1989, he helped Rod Woodson to a Pro Bowl as a return man. Following Pittsburgh, Stewart went on to spend 4 years coaching Tampa Bay special teams, where he helped K Mike

Husted earn All-Rookie honors in 1993.

Before making the move to the NFL, Stewart spent several years in the college ranks, making his fiinal stop as the Notre Dame LBs coach from 1986-88. Under Holtz's tutelage, the Irish steadily improved from the coach's opening season in '86 to become national champions in 1988, a year in which the team finished 12-0 and defeated West Virginia in the Fiesta Bowl. The stingy Irish defense allowed opponents to score over 20 points only twice during the season. Stewart's unit, which included Arnold Ale and Andra Jones highlighted by consensus All-America choice Frank Stams played a prominent role in the defensive success.

Stewart and Holtz began working together in 1983, when Stewart got his start in coaching as an Arkansas graduate assistant, working with the Razorbacks' TEs. When Holtz moved from Arkansas to Minnesota as the Golden Gophers head coach in 1984, Stewart accompanied him as the offensive line coach, his 1st exposure to the state where he would return in 2007. In 2 short seasons, Holtz and his staff quickly turned the Gophers program around, finishing 7-5 in 1985 and winning the Independence Bowl over Clemson, the 1st bowl victory for the Gophers since the 1962 Rose Bowl.

Stewart was a standout player as an offensive guard for the Razorbacks from 1977-80 and helped the squad share the 1979 Southwest Conference title. The team played in four straight bowl games during Stewart's playing tenure as Arkansas returned to national prominence under Holtz. Stewart was an All-SWC honoree as a junior in 1979, served as a team captain in 1980 and earned a spot on the Arkansas Team of the Decade for the 1970s. He signed with the Kansas City Chiefs in 1981 but spent the season on injured reserve.

Stewart has a bachelor's degree in education from Arkansas and is a native of Little Rock, AR, where he graduated from Parkview High School in 1977.

Ste	vart's Background	
Pla	er:	
19	7-80University of Arkansas (G)
19	1Kansas City Chiefs (G)
Co	ch:	
	3University of Arkansa	
	4-85 University of Minnesot	
19	5-88University of Notre Dam	е
19	9-91 Pittsburgh Steeler	S
	2-95Tampa Bay Buccaneer	
19	3-02San Francisco 49er	S
20	3-06Atlanta Falcon	S
20	7Minnesota Viking	S

GOPHERS THE GOLD STANDARD IN PRODUCING PLAYERS

The Vikings enter the 50th season in franchise history owing a debt to the cross-town University of Minnesota for providing the most players in the rich history of the team. Since the inception of the team, 28 Golden Gophers have played for the Vikings, the most of any school in the country. Some of the Vikings early stalwarts were products of the University, including future Hall of Famer Carl Eller, who was taken in the 1964 Draft with the #6 overall choice by the Vikings. The 1964 draft class also yielded another building block of the great Vikings teams that excelled under Bud Grant, who earned his place in Gophers legend as a 3-sport star. The Vikings selected Bloomington, MN product Milt Sunde in the 20th round of the 1964 draft, the final player taken by the team (#271) that season. Sunde beat the odds from a 20th-round pick to become a key component of the Vikings lines. He went on to play in 146 games for the Vikings from 1964-74.

Not only have Minnesota, USC and Ohio State produced the most Vikings players, but they have also been among the best of the best on the field. Of the 13 players in the Vikings Ring of Honor, 5 have come from those schools- Eller (Minnesota) and Ron Yary (USC) join Jim Marshall (OSU), Korey Stringer (OSU) and Cris Carter (OSU).

SCHOOLS PRODUCING THE MOST VIKINGS: Minnesota (28) Southern California (26) Ohio State (19)



Doug Kingsriter is one of the 28 former Golden Gophers who have played for the Vikings.

Chris White joined the Vikings in 2009 and helped oversee a special teams unit that sent a pair of members to the Pro Bowl and made an impact on the Vikings record book along the way. The Vikings special teams were instrumental in the team winning a 2nd consecutive NFC North title and winning 12 games in the regular season, tied for the 2nd-best total in Vikings history.

The 2009 special teams were represented at the Pro Bowl by cover man Heath Farwell and return man Percy Harvin. That tandem led the unit all season and were joined savvy vets and emerging play makers to give the Vikings a strong foundation for the future. Ryan Longwell enjoyed one of his best seasons, scoring a career-high 132 points and hitting 26-of-28 FGs. Harvin set a Vikings record by returning a pair of kickoff returns for TDs during the season, including a 101-yarder that tied the 2nd-longest in Vikings history. The coverage units were led by Farwell and 1st-year LB Kenny Onatolu, who was pulled from the Canadian Football League and made a smooth transition to the NFL.

White is in his 2nd season with the Vikings in 2010 after a 9-year stint at Syracuse University where, at different times throughout his tenure, he coached WRs, TEs, was the special teams coordinator and a recruiting coordinator. White brings with him a proven track record as a special teams coach and will draw on his 19 years of coaching experience in the high school and collegiate ranks as he assists special teams coordinator Brian Murphy.

White's 9 seasons at Syracuse were highlighted by a 2001 Insight Bowl victory, a share of the Big East championship in 2004, and a combined 7 units that ranked in the nation's top 20 while working as the school's special teams coordinator from 2000-2003.

White most recently served as the Orange WRs coach as well as their recruiting coordinator, a post he moved to prior to the 2005 season. White worked to bring in young talent and rebuild Syracuse's program. His efforts showed as 5 different underclassmen WRs caught TD passes for the Orange in 2008, with sophomore wideout Donte Davis leading the team in catches, yards, and tied for the lead in TD receptions. Prior to moving on to the WRs coach/recruiting coordinator position, White spent the 2004 season coaching the team's TEs to go along with his duties as recruiting coordinator. While he guided former New York Jets TE Joe Kowalewski, the 2004 Orange went on to capture a share of the Big East crown and a victory in Champs Sports Bowl.

White spent his opening 3 years at Syracuse working with the TES and as the special teams coordinator. From the start of the 2000 season until he left his post as special teams coordinator in 2003, Only 7 teams in the country blocked more kicks than the Orange (22), 5 coming from future NY Giants Super Bowl hero David Tyree. Syracuse also scored 8 TDs on special teams during the same time frame. In 2000 the team ranked 13th and 14th in kickoff return yardage and kickoff return yardage allowed respectively. The following season the Orange had their best overall finish since 1992, complete with a victory in the Insight Bowl, aided by the 18th-ranked punt return unit in the nation. In 2002, White led the nation's top punt coverage unit, while his punter ranked 7th in yardage and his punt returners ranked 20th in return yards. The 2003 campaign ended with both his kicker and punter being named to the All-Big East 2nd team.

In 1999, White served a dual-role as Cal Poly-San Luis Obispo's defensive and special teams coordinators, where he helped a number of his players into the school's record books. DB Vaughn Jarrett, a freshman at the time, went on to record the 5th most INTs in Mustang history, while DE Steve Prejean, then a junior, finished the season ranked 12th all time in school

annuls with 8.0 sacks that season and LB Brett Baker posted the 11th best single-season mark with 98 tackles. White's kicker that season, Sal Rivas, finished the season with the school's 2nd-best field goal percentage.

White spent the 3 season prior to his arrival with the Mustangs with UNLV as the LB coach and special teams coordinator. Under his tutelage, P Joe Kristosik and KR Duane James tallied the 3rd best punting average and kick return yardage marks in school history in 1998. On the defensive side of the ball, LB Scott Patton recorded the most single-season tackles in UNLV history in 1998, while James Sunia sent the same mark for a freshman the season prior.

The lone head coaching job of White's career came as a 3-year stint with Bishop Manogue High School from 1994-1996, where he was named the Northern Nevada Coach of the Year in 1996.

White's 1st full-time role in coaching came as the assistant QBs coach for the College of the Holy Cross (Mass.) from 1993-1994. In his 2 years at that post both of the Crusaders starters ended their respective seasons with QB efficiency ratings over 100.0, and in 1993 Dave Harrington wrote himself into the school's record book with the 10th best single-season completion percentage.

White paid his dues in the coaching world working for 5 seasons as a graduate assistant, for 3 years at Syracuse (1990-92) and then with Arkansas State (1992-1993). In his 2 season with Arkansas State, he saw former Vikings punter, Kyle Richardson, secure 2nd place in school history with 3,285 punting yards in the 1993 season. In the same season the Red Wolves also had the 4th best mark in school history with 14 FGs made.

In his 1st stint at Syracuse, White worked with current Vikings QB coach, Kevin Rogers, and under Paul Pasqualoni. The team posted a 27-8 record in the three years and won the 1990 Aloha Bowl and 1991 Hall of Fame Bowl.

As a collegian, White was a 4-year starter at QB for Colby College and was named a captain his senior year. The Mules won consecutive CBB championships in his final 3 seasons.

White grew up in Haverhill, MA and graduated from Philips Exeter Academy in 1986. He majored in government while at Colby College. His brother, Brian, is TEs coach for the University of Florida. He and his wife, Angel, reside in the Minneapolis area with their daughters, Payton and Riley.

White's Background	
Player: 1986-89	Colby College (QB)
Coach: 1990-92	Curacuas University
	Syracuse Univeristy Arkansas State Univeristy
1994	
	Bishop Manogue (NV) High School
	University of Nevada-Las Vegas
	Cal Poly-SLO
	Syracuse UniversityMinnesota Vikings



With 4 seasons leading the Vikings DBs under his belt, Joe Woods returns in 2010 with a unit that fought adversity and developed depth and character in the face of setbacks.

The Vikings toughness in the back end has been a contributing factor in the team building a reputation as one of the most opportunistic defenses in the NFL. The Vikings ranked #6 in total defense in 20009, the 2nd straight year achieving the mark. The back-to-back top 10 defensive rankings were the 1st time by a Vikings defense since 1993-94. The defensive unit has played a key part in the Vikings back-to-back NFC North titles and winning the most games (22) in the NFC over the 2008-09 seasons.

In 2009, the Vikings DBs had their depth tested when 2-time Pro Bowler Antoine Winfield was sidelined by injury for 6 games and starting SS Tyrell Johnson missed a game. Benny Sapp and Karl Paymah filled in for Winfield and the team went 4-2 without the emotional leader of the backfield. A pair of rookies, CB Asher Allen and S Jamarca Sanford, started games at nickel back and in place of Johnson respectively and showed their talents for the future. In a breakout season, CB Cedric Griffin led the team with 4 INTs and the DBs racked up 3.0 sacks on the year with- Winfield, Allen and Husain Abdullah all getting to the QB.

Winfield was honored in 2008 with his 1st Pro Bowl berth as a 10-year veteran, joining Darren Sharper in the backfield as recent Vikings to be named to the NFC all-star team. Winfield's career year in 2008 highlighted a group that produced INTs by 7 different players

The 2008 DBs had to battle injuries and overcome adversity in helping the Vikings rank #6 in the NFL in total defense, the highest finish since 1994. Despite the personnel shuffling, the Vikings DBs helped the total defense jump from #20 in 2007 to #6 in 2008. Each of the 6 top Vikings DBs intercepted passes in 2008 and showed their value in run support.

In 2007, all 4 regular starters in the Vikings secondary scored TDs, 3 by INT return and 1 on a fumble recovery. Woods led a defensive backfield that featured Sharper earning his 4th career

TURNOVERS TO TDs

The Vikings DBs have proven to know how to find the end zone in the 4 seasons that Joe Woods has tutored the unit, scoring 7 TDs over that span. The DBs also have a knack for forcing fumbles, led by Cedric Griffin and Antoine Winfield.

VIKINGS DEFENSIVE TDs SCORED BY DBs 2006-09 PLAYER, GAME

Antoine Winfield, vs. Chicago (9/24/06) 7 INT return	
Fred Smoot, at Green Bay (12/21/06)47 INT return	
Antoine Winfield, vs. Atlanta (9//9/07) 14 INT return	
Cedric Griffin, at Dallas (10/21/07)28 fumble return	
Darren Sharper, at NY Giants (11/25/07) 20 INT return	
Dwight Smith, at NY Giants (11/25/07)93 INT return	
Antoine Winfield, vs. Carolina (9/21/08) 19 fumble return	

VIKINGS CAREER FORCED FUMBLES BY DBs **FORCED FUMBLES PLAYER** Joey Browner, S, 1983-91 18 Cedric Griffin, CB, 2006-09......10 Antoine Winfield, CB, 2004-09......9

Pro Bowl trip. The rock of the unit, Winfeld, built on his reputation as the best tackling CB in the NFL and scored on an INT-return in the season opener vs. Atlanta. Against the NY Giants, the Vikings set a team record as they returned 3 INTs for TDs, including a 93-yard return by Dwight Smith that ranks as the 4th-longest INT return in Vikings' history.

The Vikings ended the 2006 season ranked #8 in the NFL in total defense. The Vikings DBs had 3 players tie for the team lead with 4 INTs each- Smith, Sharper and Winfield. The trio also ranked 2nd, 4th and 5th on the team in tackles.

In 2006, Woods helped develop a trio of rookies- CB Cedric Griffin, S Greg Blue and CB Charles Gordon- who started a combined 10 games. Griffin earned NFC Defensive Player of the Week for his performance at Detroit (12/10/06), becoming the 5th Vikings CB to earn the award and only the 2nd since 1992.

In Tampa, Woods coached with 2006 Vikings defensive coordinator and current Pittsburgh Steelers head coach Mike Tomlin, fielding top 5 defenses in each of Woods' 2 seasons.

In 2005, Tampa Bay led the NFL in total defense and Ronde Barber set a Tampa Bay single-season record for most tackles by a CB with 120 and led the team with 7 INTs. In 2004, Woods was part of a defensive staff that helped the Bucs finish 5th in the NFL in total defense and 1st in pass defense.

Prior to joining the Buccaneers, Woods was the defensive backs coach at Western Michigan for 3 seasons (2001-03) and spent 3 seasons (1998-2000) on the staff at Hofstra where the team made a pair of trips to the 1-AA playoff quarterfinals.

Woods spent a season at Kent State University (1997) as defensive backs coach prior to joining the staff at Hofstra. He also coached the secondary at Grand Valley State (1994-97), ILBs at Northwestern State University in the spring of 1994, and was a graduate assistant at Eastern Michigan (1993-94). Woods entered coaching in 1992 at Muskingum College.

Woods was a 4-year letterman at safety and a captain during his senior year at Illinois State University. He earned 1st-team All-Gateway Conference honors in 1991 and earned a degree in criminal justice in 1992.

Woods (6/25/70) was born in North Vandergrift, PA. He and his wife, Ellen, have daughters, Brianna and Danari and son, Geno.

Woods' Background	
Player:	
1988-91	Illinois State University (DB)
Coach:	
1992	Muskingum College
1993	Eastern Michigan University
1994	Northwestern State University
1994-96	Grand Valley State University
1997	Kent State University
1998-2000	Hofstra University
2001-03	Western Michigan University
2004-05	Tampa Bay Buccaneers
	Minnesota Vikings

PLAY



Jeff Imamura returns to the Vikings in 2010 for his 5th season on the coaching staff. His primary duties include working directly with Defensive Coordinator Leslie Frazier on day-to-day defensive operations and activities, assisting Fred Pagac in coaching the LBs and generating comprehensive scouting reports on opponents.

In 2009, the Vikings LBs played at a high level and were key to the #6 ranking in total defense the club posted for the 2nd straight year. The Vikings had not been in the NFL's top 10 for total defense in consecutive seasons since 1993-94. The LB unit had to overcome a season-ending leg injury to captain EJ. Henderson, but were able to prepare rookie 5th-round draft pick Jasper Brinkley to start the final 4 regular season games and both playoff contests. Chad Greenway again led the team in tackles and joined Ben Leber in making plays against the run and pass. The duo combined for 4 INTs and 3.5 sacks during the regular season and playoffs.

The 2008 Vikings made dramatic strides from 2007 despite having to overcome the loss of key starters to injury and challenging the coaching staff to prepare backups to take on bigger roles. The Vikings defense ranked #6 in the NFL for total defense, the highest finish since 1994 for the team and a 14-position jump from the previous year. A key part of the 2008 Vikings defense taking a step forward was the emergence of Greenway as a total defender. In his 2nd year as a starter, Greenway led the team with 150 tackles and 5.5 sacks.

The 2007 Vikings LBs thrived in the NFL's #1 rushing defense as Henderson led the team with 155 tackles and 4.5 sacks, while Greenway and Ben Leber finished directly behind Henderson in total tackles with 130 and 88, respectively. Overall, the Vikings linebackers finished with 373 tackles, 9.5 sacks, 3 INTs, 6 FFs and 7 FRs.

In the previous season, the 2006 Vikings finished #8 in total defense and #1 against the run for only the 3rd time in team history. The team had not cracked the top 10 in total defense since 1994 but the Vikings defenders became a calling card as the team

set a franchise record and posted the 2nd-lowest rushing yards allowed by an NFL team since the 1970 merger at 985 yards, an average of 61.6 per game.

Before joining the Vikings, Imamura coached OLBs at Saginaw Valley (MI) State University in 2003. He helped build the Cardinals' defense into a national leader as the unit ranked 7th in the country in scoring, 12th in turnover margin and 22nd in the country in passing. The Cardinals' OLBs accounted for over 60 percent of the team's sacks on the season. SVSU won the Great Lakes Conference title with an 11-0 record, finished the regular season ranked #1 in the nation and advanced to the NCAA Division II quarterfinals for only the 2nd time.

Imamura spent the previous 3 seasons (2000-02) at Northern Arizona University as the defensive line coach. In 2002, the Lumberjacks ranked 15th in the nation in rushing defense and 2nd in the conference with 39.0 sacks. NAU advanced to the Division I-AA playoffs in 2001 for only the 2nd time in school history.

A 1997 graduate of Texas Christian University, Imamura got his start in the coaching profession at TCU as a defensive assistant from 1997-99, where he assisted the Horned Frogs' DBs coach and defensive coordinator. TCU beat USC in the 1998 Sun Bowl to earn the school's 1st bowl victory since 1957 and in 1999 earned a share of the WAC title and a bowl bid.

Imamura earned his degree in finance at TCU. He is single and resides in Eden Prairie.

Imamura's Background	
Coach:	
1997-99	Texas Christian University
2000-02	Northern Arizona University
2003	Saginaw Valley State University
2006	Minnesota Vikings

THE PRESS. BADIO, TY GUIDE

PART OF THE FABRIC OF MINNESOTA SINCE 1961

The following excerpt explains the early stages of the Vikings franchise as chronicled in the Minnesota Vikings 1961 Press, Radio, TV Guide.
Club History

Twin Cities football enthusiasts began their quest for professional football some 12 years ago, and it was on January 28, 1960, that their efforts were culminated with the announcement – from Miami, Florida, where the National Football League owners were in session- that Minnesota was being granted a franchise for 1961.

At the same meeting, Dallas was accepted to start play in 1960.

The franchise was granted just ten days after E. William Boyer, president of the Minneapolis Chamber of Commerce, had made an official presentation to the league on behalf of statewide Minnesota interests.

Besides Boyer in the founding group were: Max Winter, promoter and restauranteur, H.P. Skoglund, president of North American Life and Casualty Company; Ole Haugsrud, Duluth businessman, and the Northwest Publications, Inc., publishers of the St. Paul Dispatch and Pioneer Press, through its president, Bernard H. Ridder. Jr.

They decided to start with an original outlay of one million dollars, of which the Minneapolis sources would put up \$600,000; St. Paul \$300,000 and Duluth, representing the rest of the state, \$100,000.

Upon acquiring a franchise, the group hired Joe Thomas, former scout with the Los Angeles Rams, to scout the country in preparation for the 1961 draft meeting, and went on a nationwide search to find a general manager. This ended with the selection of Bert E. Rose, who was at the time the public relations director for the Rams. From September, 1960, when Rose reported, until July, 1961, such details as hiring a coaching and front-office staff, contracting for radio and television, establishing a ticket operation, drafting, selecting and signing players, and many more, have - or will be- accomplished in order to put the Vikings on the field in 1961.

Ryan Ficken enters his 4th season with the Vikings offense in 2010 after helping the WRs to their most productive season in recent memory in 2009. Ficken assisted veteran WRs coach George Stewart in 2009 and helped Sidney Rice and Percy Harvin have breakout seasons. Both players were honored as Pro Bowlers and Harvin became the 2nd Viking in the past 3 seasons to be named NFL Offensive Rookie of the Year. Rice developed as a play maker and became only the 3rd Vikings WR to post a 1,300-yard receiving season. Harvin tied for the NFL lead among rookies in receptions and vards and ranked 2nd in team history with 60 catches as a rookie.

In 2007 and 2008, the Vikings RBs were able to showcase their skills and combine the talents of Adrian Peterson and Chester Taylor. In 2008, Peterson led the NFL with 1,760 yards rushing and Taylor led all NFL RBs with 25 catches on 3rd down. Peterson became the 1st Vikings RB to lead the NFL in rushing and Taylor's 45 catches were a career high.

The 2007 Vikings offense ranked #1 in the NFL in rushing offense. Peterson had a legendary rookie year, including breaking the NFL's single game rushing record after going for 296 yards against San Diego on 11/4/07 and earning NFL Offensive Rookie of the Year. Peterson finished with 1,341 yards, 12 TDs and was named to the Pro Bowl MVP.

Ficken served as an offensive graduate assistant with UCLA in

2006. He worked extensively with Jim Colletto and the offensive line. Ficken broke down opponents' game film, gave opponent reports and coached the defensive scout team.

Prior to his work with the offense, Ficken was a graduate assistant in the football operations department where he acted as the NFL scout liaison and tracked opponents' personnel during games. He was as an assistant to the recruiting coordinator, playing a big part in the 2006 recruiting class that ranked in the top 10 nationally. From 2004-2005, Ficken was a volunteer coach at UCLA, focusing primarily on the defense and the secondary.

Ficken earned his bachelor's in business administration from ASU. He was a member of the Sun Devils football team for 2 seasons and received the Scholar-Athlete Award and was a member of Gamma Beta Phi, the National Scholastic Honor Society.

Ficken is currently finishing graduate school to obtain a masters in comparative education at UCLA. Ficken and wife, Andrea, reside in Eden Prairie

Ficken's Background	
Player:	
1998-99	Arizona State University (WR
Coach/Administration:	
2004-07	UCLA
2007	Minnesota Vikings



Kevin Stefanski begins his 2nd season working with the QBs and offensive coaching staff in 2010 and enters his 5th season overall with the Vikings.

In 2009 Stefanski had a hands-on role in one of the most successful offensive seasons in Vikings history. The team improved dramatically in the passing game and developed new play makers in prominent roles. Stefanski and the offensive staff helped veteran free agent QB Brett Favre mesh with the offense despite reporting to the team in mid-August.

Stefanski spent 2006-08 working directly with Head Coach Brad Childress on administrative duties and special projects. Stefanski became acquainted with Childress during Eagles training camp in 2005 working with in operations.

Stefanski spent the 2005 season at his alma mater, the University of Pennsylvania, as Assistant Director of Football Operations. He coordinated all aspects of the Quakers' day-to-day operations of the football team.

Before stepping off the field and into the administration of the team, Stefanski was a standout defensive back at Penn. A team captain as a senior in 2004, Stefanski was part of one of the most successful stretches in the history of the Quaker football program. The team won Ivy League titles in 2000, 2002 and 2003 and the squad went undefeated in league play during 2002 and 2003.

Twice honored as an Honorable Mention All-Ivy choice in 2002 and 2004. Stefanski ranked 3rd on the team in tackles as a senior. He was named Penn's Defensive Rookie of the Year as a freshman in 2000 when he had a career-high 4 interceptions. During Stefanski's tenure, the squad posted a 42-7 overall record and a 32-3 mark in Ivy play. As a senior, the team went 10-0 to become the 1st undefeated Penn team in a decade.

Stefanski (5/8/82) holds a bachelor's degree in communications from Pennsylvania and attended St. Joseph's Prep in Philadelphia. The Stefanski family has made a name in athletics as Kevin's father, Ed, was a standout in basketball at Penn and is the General Manager of the NBA's Philadelphia 76ers.

Stefanski and wife, Michelle, reside in Minneapolis with their son, William.

Stefanski's Background	
Player:	
2000-04	. University of Pennsylvania (DB)
Coaching/Administration:	,
2005	University of Pennsylvania
2006	Minnesota Vikings



Ryan Silverfield is in his 3rd season with the Vikings coaching staff and will work again in 2010 with the defensive linemen and coach Karl Dunbar.

The 2009 Vikings defensive line was anchored by perennial All-Pros DT Kevin Williams and DE Jared Allen. The line excelled in 2009 due to the depth and development of other unheralded players. The play of DE Ray Edwards, who ranked 2nd on the team with 8.5 sacks in the regular season and added 4.0 more in the playoffs spurred the team. The Vikings ranked #6 in the NFL in total defense and #2 against the run.

Prior to joining the Vikings, Silverfield spent 2 seasons assisting with the defensive line at the University of Central Florida where he worked under former Vikings defensive coordinator George O'Leary. In Silverfield's 2nd season at UCF in 2007, the Knights closed the regular season with a 7-game winning streak en route to winning the Conference USA crown, the 1st conference championship in school history.

In 2005, Silverfield served as the quarterbacks coach at Jacksonville University. Before working on the Dolphins staff and at the age of 23, he was the head coach at Memorial Day High School in Savannah, GA. That opportunity followed his 4 seasons as an assistant coach at his alma mater - Hampden-Sydney College in Virginia – where he began as an offensive assistant in 2000. At the age of 20, he became the defensive line coach,

making him one of the younger position coaches in all of college football. He held that position for 2 seasons before moving to TEs and H-backs in 2003, a season in which the Tigers went 9-1 and had the #1-ranked scoring offense in the country, averaging over 47.0 points per game.

Silverfield's coaching career began as an assistant at The Bolles School in Jacksonville in 1999, following a four-year playing career with the Bulldogs. During his playing days, Silverfield helped Bolles win 2 state championships and earn the title of the #1-ranked high school team in the country by USA Today. As a senior, Silverfield was a 1st-Team All-First Coast selection after leading his team to the Florida Class 3A state title.

Silverfield graduated Cum Laude with a bachelor's degree in economics from Hampden-Sydney.

Silverfield's Background	
Coaching:	
1999	Bolles HS
	Hampden-Sydney
2004	Memorial Day HS
2005	Jacksonville University
2006-97	University of Central Florida
2008	Minnesota Vikings



Entering his 2nd season with the Vikings in 2010, Dennis Polian's unique breadth of experiences in coaching and administration provides the Vikings staff with a valuable resource. In his debut with the team in 2009, Polian served the staff through special projects, research projects and daily support.

Polian's background includes working in professional and collegiate football in a variety of roles. Most recently, Polian was with the Hamilton Tiger-Cats of the Canadian Football League, advancing from Quality Control and coaching the RBs to the role of Assistant General Manager and Coordinator of Player Personnel.

Prior to his position in the CFL, Polian worked in collegiate athletics at Tulane, Columbia and Boston College, gaining experience in football operations and event management. From 2005-07, Polian worked as Director of Football Operations and was promoted to Assistant Director of Athletics at Tulane. During his tenure with the Green Wave he worked with recovery efforts from Hurricane Katrina and the devastation it wreaked on the area.

In 2 different stints, Polian worked on the business end of sports with the Arena Football League, initially as a Sales and Client Services Manager and from 2007-08 as Director of Team Services for the AFL. In February 2007 Polian used his expertise in management as the Super Bowl XLI Team Coordinator for the

Colts, handling logistics for the club as they traveled to South Florida for the 1st Super Bowl for the franchise since the 1970 season

Polian hails from an accomplished football family. His father, Bill, is President of the Indianapolis Colts and brother, Chris, is the Colts' Vice President and General Manager. Another brother, Brian, is on the coaching staff at Stanford.

Polian holds a bachelor's degree in political science from Villanova in 1999 and earned his master's in administrative studies in 2001 from Boston College.

Polian's Background Administration/Coaching:	
1999-2001	Boston College
2003-04	Arena Football League
2004	
2005-06	Tulane University
2007	Arena Football League
2008	Hamilton Tiger-Cats
2009	Minnesota Vikings



Vikings Strength and Conditioning Coach Tom Kanavy enters his 5th season with the Vikings and his 16th NFL campaign in 2010. His track record of success in the NFL is proven with 6 Division titles since 2000 between the Vikings and Eagles and 7 playoff appearances from 2000-09.

Among Brad Childress' first priorities as Head Coach was to allow Kanavy to transform the Vikings strength and conditioning facilities. The willingness of ownership to provide the tools to succeed allowed for the addition of the best in strength and conditioning equipment and a staff with valuable NFL experience.

The off-season strength and conditioning program was once again well-attended by players as they embraced a program that utilizes a combination of free weights and machines, and emphasizes speed, agility, flexibility and thorough overall physical conditioning.

Kanavy oversees the planning and implementation of all aspects of the Vikings' program, which is tailored to each player. He has also enlisted the services of Carrie Peterson, a registered dietician on the University of Minnesota faculty, in order to optimize team nutrition.

Kanavy came to Minnesota from the Philadelphia Eagles where he helped in the dramatic turnaround of the franchise and performance on the field. Kanavy served as assistant strength and conditioning coach in Philadelphia where he worked under Mike Wolf, who had served as an assistant with the Vikings from 1992-94.

Kanavy received a bachelor's degree in exercise and sport science from Penn State University in 1993 and earned his master's in sport management from Temple University in 1996.

Kanavy began his professional career working as a strength and conditioning intern at the University of Miami with the football program. He returned to his alma mater. Penn State, from 1993-95 working as a strength and conditioning assistant with the Nittany Lions football program. In 1994, in only their 2nd season as members of the Big Ten Conference, the squad notched a 12-0 season to win the Big Ten title and brought a Rose Bowl championship to Happy Valley after a 38-20 win over Oregon.

From Penn State, Kanavy was tabbed by Wolf to assist him with the Eagles in head coach Ray Rhodes' debut in 1995. The new staff notched a 10-6 regular season, qualified for the playoffs in the first season and went 1-1 in post-season play. In 1999 the Eagles hired Andy Reid as head coach and the fortunes of the team improved quickly. From 2000-05 the team won 4 NFC East titles, qualified for the playoffs in 5 of 6 seasons and represented the NFC in Super Bowl XXXIX. Kanavy worked with Childress in Philadelphia from 1999-2005.

A native of Archibald, PA, Kanavy and wife, Kim, reside in suburban Minneapolis with their daughters, Caroline and Kristen.

Kanavy's Background 1993......University of Miami 1993-95Penn State University 1995-2005 Philadelphia Eagles 2006-Minnesota Vikings



Juney Barnett enters his 5th season with the Vikings in 2010 and assists Tom Kanavy with the implementation of the Vikings strength and conditioning program.

Barnett joined the Vikings in 2006 after spending the 2005 season as an assistant strength and conditioning coach at Army. In the spring of '05, he served as the head strength and conditioning coach for the Rhein Fire of NFL Europe, a position he held for two seasons (2004-05).

Prior to his stint in NFL Europe, Barnett worked for the Baltimore Ravens from 2003-05 as a part-time assistant. Barnett got his first taste of coaching at his alma mater, Bloomsburg University (PA), as a volunteer DBs coach in 2001. The Huskies went 6-0 in the Pennsylvania State Athletic Conference on their way to a league title.

As a collegiate athlete, Barnett played 4 years as a DB at Bloomsburg (1997-00) and was part of a PSAC Championship team and Division II national runner-up in 2000. He graduated

from Bloomsburg with a degree in exercise science and went on to receive his master's in exercise physiology from the university.

Barnett, who was born in Philadelphia, PA, attended Balboa High School in Panama. His father is a senior master sergeant in the U.S. Air Force.

Barnett's Background	
Player: 1997-2000	Bloomsburg University (DB)
Coach:	3 , ,
2001	Bloomsburg University
2003-04	Baltimore Ravens
2004-05	Rhein Fire
2005	U.S. Military Academy
2006	Minnesota Vikings



The 2010 season marks Martin Streight's 5th with the Vikings and 13th in the NFL as he continues to assist in the development of the Vikings strength and conditioning program. Streight joined Vikings strength and conditioning coach Tom Kanavy in 2006 when the new staff revamped the Vikings facilities and program.

Prior to joining the Vikings, Streight was the head strength and conditioning coach for the Berlin Thunder in NFL Europe from 2004-05. During that time, the Thunder accumulated a 16-4 combined regular season record and made consecutive World Bowl appearances. In 2005, Berlin posted a 7-3 record and played in World Bowl XIII. The previous year, the Thunder finished 9-1 and were World Bowl XII champions. In 2003, Streight held the same position with the Scottish Claymores of NFL Europe.

From 1997-2002, Streight served as an assistant strength and conditioning coach for the Arizona Cardinals. The 1998 season saw the Cardinals make their 1st postseason appearance since the strike-shortened season in 1982, playing at the Metrodome against the Vikings in an NFC Divisional Playoff game.

Streight's NFL coaching career began in 1995-96, when he was a part-time strength and conditioning coach with Kanavy and the Philadelphia Eagles. During that time, Streight was also an assistant strength and conditioning coach and health fitness instructor at Princeton University.

Streight and Kanavy first worked together at Penn State in 1994, when Streight served as a strength and conditioning intern

for the Nittany Lions. That year, Penn State finished as Big Ten champions in only the team's 2nd year of league play and became the 1st team in Big Ten history to post a 12-0 record.

As an undergrad, Streight attended Indiana University (PA), earning his bachelor's degree in physical education and sport science. He also competed in track and field at Indiana, throwing the discus and shot put.

Streight was born in Trenton, NJ and attended McCorristin Catholic High School in Trenton.

Streight's Background	
Coach:	
1994	Penn State University
1995-96	Princeton University
1995-96	Philadelphia Eagles
1997-2002	Arizona Cardinals
2003	Scottish Claymores
2004-05	Berlin Thunder
2006	Minnesota Vikings

HOW THE VIKINGS GOT THEIR NAME

From the 1961 Minnesota Vikings Radio, TV and Press Guide-

When Bert Rose was selected as General Manager, one of the first steps he took was to recommend to the Board of Directors that the club be nicknamed the "Vikings."

A nickname should serve a dual purpose, he said. First, it should represent an aggressive person or animal imbued with the will to win. Secondly, if possible, it is desirable to have it connote the region that the particular team represents.

The "Vikings" scores well on both points. Certainly, the Nordic Vikings were a fearless race. Following many years of victories in the British Isles and France, under Erik the Red, they sailed in open boats across the North Atlantic seeking new peoples to conquer. Their entire history is punctuated with the aggressive desire and will to win.

While Minnesota is populated by the descendants of settlers from many nations, the area has a rich Nordic lore, perhaps due to the mythology of Paul Bunyan and his Blue Ox, perhaps due to the preponderance of the "sons" and "sens" in the phone book. The Vikings, too, were Nordics; hence the name represents in a large part the solid stock of people who call Minnesota their home.





Eric Sugarman enters his 14th NFL season in 2010 and his 5th with the Vikings. In 2009, Sugarman was part of his 6th Division championship team since 2000 and 7th playoff-bound team. The Vikings won back-to-back division titles for the 1st time since 1977-78 and are 1 of only 3 NFL teams entering 2010 with consecutive division titles to their credit.

With the Vikings, Sugarman supervises the evaluation and care of all injuries sustained. He and his staff implement and maintain proactive treatment and rehabilitation programs.

The Vikings athletic training staff have broad-based experience in athletic training and have trained under some of the most respected professionals in their field. The staff prides themselves on being proactive while using the most current concepts, modalities and principles. The entire athletic training staff are Performance Enhancement Specialists through the National Academy of Sports Medicine. During the 2010 offseason, the Vikings staff was trained in Graston technique, a patented form of instrument assisted soft tissue mobilization that works to effectively break down scar tissue and fascial restrictions. Sugarman has worked closely the past several years with the Nike SST (Sensory Sport Training) team and has brought many of their vision concepts into the Vikings athletic training room. He has also established a strong working relationship with Starkey Hearing of Eden Prairie, allowing him to bring state-of-the-art hearing enhancement and ear protection to the team and staff.

Sugarman enters his 13th full-time season in the NFL in 2009 after spending the 1997-99 seasons with the Chicago Bears and the 2000-05 campaigns with Philadelphia. Sugarman got his first taste of the NFL as a summer intern for the Bears' athletic training staff from 1993-95

Sugarman earned his bachelor's degree in health and physical education with an emphasis in athletic training from West Chester University and went on to earn his master's degree in sports management at the University of Richmond. During his tenure at Richmond, Sugarman served as the graduate assistant athletic trainer for the Spiders football team and head athletic trainer for the Spiders' baseball squad. In 1994-95 Sugarman served as assistant athletic trainer at West Chester and worked as an instructor at the school. In 1996 Sugarman served as an athletic trainer in the Chicago Cubs organization.

Sugarman joined the Bears as an assistant trainer from 1997-99 before moving to the Eagles in a similar role in 2000. The Eagles were noted for progressive rehab programs. That athletic training staff played an integral part in helping Terrell Owens' return from ankle surgery during the regular season in time for Super Bowl XXXIX.

He is an active member of the Professional Football Athletic Trainers Society, where he sits on the NFL Subcommittee for Cardiovascular Health. Sugarman is also an American Heart Association Basic Life Support, AED and First Aid certified instructor. In 2003 he received the PFATS' "Big Heart" award for saving the life of a fellow Eagles employee by performing CPR. In 2010, Sugarman and Brad Childress were co-winners of the American Optometric Association's Eagle Award and in 2009 ESPN Magazine recognized him as the NFL's Most Irreplaceable

Sugarman and wife, Heather, reside in Victoria, MN, with their sons Jacob and Benjamin.



Tom Hunkele enters his 5th season as an assistant on the Vikings' athletic training staff in 2010. Hunkele and Vikings Head Athletic Trainer Eric Sugarman previously worked together for 6 seasons with the Philadelphia Eagles. Hunkele assists in the evaluation and care of all injuries sustained and helps implement proactive treatment and rehabilitation programs for the athletes.

During Hunkele's tenure with the Eagles from 2000-05 he worked with NovaCare Rehabilitation as a Staff Physical Therapist during the off-season and as an assistant with the team starting in the pre-season through the remainder of the schedule. While working with the Eagles, Hunkele was part of Rick Burkholder's highly-regarded staff and was exposed to some of the most progressive rehab programs and techniques at work in the NFL today.

Hunkele started in the athletic training field as a student at Duquesne where he assisted with the athletic training staff for football during his undergraduate days. During the 1997 season he was exposed to the NFL for the first time when he served as a season-long intern for the Pittsburgh Steelers as the team

advanced to the AFC Championship to face eventual Super Bowl champs Denver.

Following his graduation in 1998 with a bachelor's degree in athletic training from Duquesne, Hunkele remained at the school to earn his master's in physical therapy. During graduate school he served as a graduate assistant from 1998-2000 where he worked as head trainer for the men's soccer, ice hockey and men's and women's tennis teams along, with supervising student assistants. Hunkele is certified as a Performance Enhancement Specialist by the National Academy of Sports Medicine.

Hunkele, a native of Reading, PA, and graduate of Holy Name High School, is a member of the National Athletic Trainers' Association along with being a licensed physical therapist in Minnesota. Hunkele is married to Rachel and the couple resides in Plymouth, MN.



Rob Roche brings a diverse athletic training background in pro football and college athletics to the Vikings as an assistant on Eric Sugarman's staff.

Roche enters his 5th season with the Vikings in 2010 and assists with the evaluation and care of all injuries sustained and helps implement proactive treatment and rehabilitation programs for the athletes. Roche was a season-long intern with the Philadelphia Eagles in 2000 and during 2003-05 training camps where he worked with Sugarman and Vikings assistant Tom Hunkele.

Before joining the Vikings, Roche spent 2001-06 working as an assistant athletic trainer at Swarthmore College where he provided medical coverage for the NCAA Division III program. Along with athletic training responsibilities, Roche was an Approved Clinical Instructor for athletic training students.

Roche earned his bachelor's degree in health and physical education with an emphasis in athletic training from West Chester University in 1998. During his undergraduate tenure he served an internship in athletic training at the school working with the football team. Following his graduation, Roche moved to the University of Illinois to earn his master's degree in kinesiology where he served as a teaching assistant in the kinesiology department and was a graduate assistant in Ul's Rehabilitation Education Services. He earned his MS degree in 2000.

During Roche's stint at Illinois he was first exposed to the

NFL when he was a training camp intern for the Chicago Bears in 1998 and 1999. His experience in pro football continued in 2000 when he was an assistant with the Frankfurt Galaxy in NFL Europe and in 2001 with the World Bowl IX champion Berlin Thunder. Continuing his education through experience, Roche volunteered for two weeks in summer 2003 with the U.S. Olympic Committee in Chula Vista, CA.

Roche is a member of the National Athletic Trainers' Association and the USOC Sports Medicine Society, has served on the Executive Board of the Pennsylvania Athletic Trainers' Society and is certified as a Performance Enhancement Specialist by the National Academy of Sports Medicine.

Roche, a native of Tamaqua, PA and graduate of Marian Catholic High, is married to Melissa. The couple resides in Chaska, MN with their son, Patrick.



Joel Boyd's experience in athletics and medicine have helped take him around the world. In 2010, he returns for a 4th full season with the Vikings.

Boyd serves as a Physician at TRIA Orthopedic Center in Bloomington and joined the Vikings for the 2007 season along with working in a similar role with the NHL's Minnesota Wild.

His experience with the United State Olympic Team took Boyd to the Nagano Games in 1998 while working with the men's and women's hockey teams. In past seasons Boyd has worked as a National Team Physician with USA Hockey in world championships in Switzerland, Sweden and Germany.

Boyd holds and undergraduate degree from Bucknell and graduated from Temple University Medical School. He completed his orthopedic training at the Cleveland Clinic Foundation and

fellowship training at the University of Western Ontario, Canada.

Dr. Boyd and his wife, Cheryl, have 3 children, Kendall, Kyle and Kasey, and reside in Eden Prairie.



Sheldon Burns returns in 2010 for his 26th season as a Vikings Team Physician. A doctor at Edina Family Physicians, Burns is a Board Certified Specialist in Family Practice, Emergency and Sports Medicine.

Burns is also the Medical Director the Minnesota Timberwolves of the National Basketball Association, Medical Director for the Minnesota Lynx of the WNBA and the Minnesota Wild of the National Hockey League. He has served as team physician for seven United States Olympic or World Championship teams, most recently for USA Basketball's gold medal winning entry at the Goodwill Games in Brisbane, Australia, in September 2001. Burns also worked as a USA Olympics team physician in the Athens games and served as tournament physician for the Minnesota State High School League.

Burns is a Clinical Professor at the University of Minnesota Medical School and is active in teaching sports medicine at the Minneapolis Sports Medicine Center and The Orthopedic Center. He was a deputy medical commissioner of the International Olympic Committee and has worked in six Olympic Games.

A native of Grand Meadow, MN, and raised in Nisswa, MN, Burns received his undergraduate degree from Hamline University in St. Paul and earned his medical degree in 1974 from the University of Minnesota Medical School.



Board-certified orthopedic surgeon Christopher Larson earned his medical degree from the University of Minnesota Medical School. He completed his orthopedic residency at the University of North Carolina and a sports medicine orthopedic fellowship at the Minneapolis Sports Medicine Center in Minneapolis. In those capacities, he provided medical coverage for the University of North Carolina Tar Heels football and soccer programs and the Minnesota Vikings and Minnesota Timberwolves, respectively. He was the orthopaedist for the National U.S. 17 Soccer Team in Blaine, MN in 2003, 2004 and 2005.

Dr. Larson sees patients at Orthopaedic Consultants in Minneapolis and at Minnesota Sports Medicine in Eden Prairie. He is co-chief of Orthopedic Clinic Services at Fairview-University Medical Center and serves as Director of Education for the Minnesota Sports Medicine and the Orthopaedic Sports Medicine Fellowship program.



David Olson is in his 8th season as a Vikings Team Physician in 2010. A doctor at Broadway Family Physicians in Minneapolis, Olson is a Board Certified Specialist in Family Medicine and Sports Medicine.

Olson also works as a Team Physician with the University of Minnesota athletics where he works primarily with the men's basketball program. He volunteers his time covering Minneapolis Community and Technical College basketball, Roseville and Patrick Henry High Schools and Minnesota State High School League events.

Olson is an Assistant Professor at the University of Minnesota's Family Medicine and Community Health Department where he is active teaching medical students, Residents and Sports Medicine Fellows. A native of Sioux Falls, SD and raised in North St. Paul, Olson received his undergraduate degree from Gustavus Adolphus College and medical degree at Minnesota. Olson and wife Renee reside in Roseville with children, Tyler, Autumn and Kobe

GET YOUR OFFICIAL SOTH GEAR TODAY!



Shop today and receive

15% off

your purchase of \$100 or more.

Enter promo code VMG2010 online at checkout or present this ad at our store locations to receive your discount.

MALL OF AMERICA | ROSEDALE | RIDGEDALE | VIKINGSLOCKERROOM.COM

Offer not valid on home game dates. Offer not applicable on previously purchased items. This discount may not be combined with any other offer. Offer excludes memorabilia, game worn and auction items. Offer expires: 12/31/10.



STAFF

VIKINGS PERSONNEL/SCOUTING STAFF



With over a decade of NFL experience under his belt, George Paton enters his 4th season with the Vikings as Director of Player Personnel in 2010.

The Vikings roster development through free agency, trades and the draft have built the foundation for the back-to-back NFC North Champions in 2008 and 2009. The Vikings tied a team record with 10 players earning Pro Bowl berths in 2009, 5 were acquired by the draft. 4 by free agency and 1 via trade.

The 2009 team tied the 2nd-most wins in franchise history with a 12-4 mark in the regular season and advanced to the NFC Championship game for the first time since 2000. The Vikings 22 wins over the 2008 and 2009 seasons leads the NFC over that span and ranks 2nd in the NFL.

Paton's primary focus is coordinate scouting and personnel functions within the Vikings Pro Scouting Department and lend his expertise to the College Scouting Department as they prepare for the annual NFL Draft. Paton will work closely with his former Miami and Chicago protege, Vikings Vice President of Player Personnel Rick Spielman.

Paton spent 6 seasons (2001-06) with the Miami Dolphins as Director of Pro Personnel. Paton began his NFL career in the college and pro scouting departments of the Chicago Bears, rising

to the position of Assistant Director of Pro Personnel in 2000.

A 4-year letter winner as a DB at UCLA from 1988-91, Paton was a part of a pair of Bruin bowl teams. He earned a bachelor's degree in history and went on to play in professional football leagues in Italy and Austria.

Paton (pronounced Payton) and wife, Barbara, have a daughter, Bella and son, Beau.

BUILDING THROUGH THE DRAFT

PRO BOWLERS DRAFTED BY THE VIKINGS				
Player	Year/Rd.	School	Pro Bowl	
Tommy Mason	1961/1	Tulane	1962-64	
Rip Hawkins	1961/2	North Carolina	1963	
#Fran Tarkenton	1961/3	Georgia	1964-65, '67-70,	
			'75-77	
#Bobby Bell	1962/2	Minnesota	1971-73	
Carl Eller	1964/1	Minnesota	1968-71, '73-74	
Milt Sunde	1964/20	Minnesota	1966	
Dave Osborn	1965/13	North Dakota	1970	
Gene Washington	1967/1	Michigan State	1969-70	
Alan Page	1967/1	Notre Dame	1968-76	
Bob Grim	1967/2	Oregon State	1971	
Bobby Bryant	1967/7	South Carolina	1975	
Ron Yary	1968/1	USC	1971-77	
#Ed White	1969/2	California	1975-78, '80	
Jeff Siemon	1972/1	Stanford	1973, '75-77	
Chuck Foreman	1973/1	Miami	1973-77	
Matt Blair	1974/2	Iowa State	1977-82	
Sammy White	1976/2	Grambling	1976-77	
Tommy Kramer	1977/1	Rice	1986	
Scott Studwell	1977/9	Illinois	1987-88	
Joe Senser	1979/6	West Chester State	1981	
Wade Wilson	1981/8	East Texas State	1988	
Steve Jordan	1982/7	Brown	1986-91	
Joey Browner	1983/1	USC	1985-90	
Carl Lee	1983/7	Marshall	1988-90	
Keith Millard	1984/1	Washington State	1988-89	
#Chris Doleman	1985/1	Pittsburgh	1987-90, '92-93,	
			'95, '97	

	Henry Thomas	1987/3	Louisiana State	1991-92
	Randall McDaniel	1988/1	Arizona State	1989-99
ļ	#Terry Allen	1990/9	Clemson	1996
}	Todd Scott	1991/6	Southwest Louisiana	1992
,	Ed McDaniel	1992/5	Clemson	1998
,	#Brad Johnson	1992/9	Florida State	1999, 2002
}	Robert Smith	1993/1	Ohio State	1998, '00
ļ	Todd Steussie	1994/1	California	1997-98
;	Korey Stringer	1995/1	Ohio State	2000
)	Randy Moss	1998/1	Marshall 19	998-00, '02-03
)	Matt Birk	1998/6	Harvard 2000-01,	'03-04, '06-07
;	Daunte Culpepper	1999/1	Central Florida	2000, '03-04
	Michael Bennett	2001/1	Wisconsin	2002
,	Bryant McKinnie	2002/1	Miami	2009
,	Kevin Williams	2003/1	Oklahoma State	2004, '06-09
)	Adrian Peterson	2007/1	Oklahoma	2007-09
,	Sidney Rice	2007/2	South Carolina	2009
,	Percy Harvin	2009/1	Florida	2009

Fran Tarkenton played in Pro Bowl with the NY Giants 1967-70; Bobby Bell never played with the Vikings and all his Pro Bowl appearances were with the Kansas City Chiefs; Ed White played in the 1978 and 1980 Pro Bowls with the San Diego Chargers; Chris Doleman played in the 1995 Pro Bowl with the Atlanta Falcons and the 1997 Pro Bowl with the San Francisco 49ers, Terry Allen played in the 1996 Pro Bowl with Washington, Brad Johnson played in the 1999 Pro Bowl with the Washington Redskins and 2002 with the Tampa Bay Buccaneers.



A key part of the Vikings for 34 seasons in different capacities, Scott Studwell enters the 2010 season as Director of College Scouting for the 9th season. Studwell is in his 4th decade with the team and is one of the most enduring figures in Vikings history.

Studwell enters his 19th year in the team's Player Personnel department. He retired from his 14-year playing career after the 1990 season (1977-1990) and spent a year as the Vikings Assistant to the President/Player Relations in 1991 before being named the Player Personnel Coordinator from 1992-2001. Studwell was named to his current post as Director of College Scouting in April 2002. His responsibilities include overseeing all college scouting efforts and preparation for the annual NFL Draft.

Studwell has been a part of successful drafts that have included Pro Bowlers or Pro Bowl alternates Robert Smith (1st round, '39), Todd Steussie (1st, '94), Randy Moss (1st, '98), Matt Birk (6th, '98), Daunte Culpepper (1st, '99), Michael Bennett (1st, '01), Bryant McKinnie (1st, '02), Kevin Williams (1st, '03), Adrian Peterson (1st, '07), Sidney Rice (2nd, '07) and Percy Harvin (1st, '09). The Vikings have drafted the NFL's Offensive Rookie of the Year in 2007 (Peterson) and 2009 (Harvin) with their 1st-round selections.

Studwell's place in team history was immortalized in 2009 when he was inducted into the Vikings Ring of Honor. A member of the Vikings' 25th and 40th Anniversary All-Time Teams, Studwell holds team records for tackles in a career (1,981), season (230 in '81) and game (24 vs. Detroit in '85), as well as solo tackles in a career (1,308). No other player in Vikings history has over 1,500 career tackles. According to team media guides Studwell has more tackles with one organization than any other player in NFL history. In addition, Studwell is one of only five Minnesota players to participate in over 200 games during his career. He also played in 12 playoffs contests, including NFC Championship Games following the '77 and '87 seasons. In '87 and '88 Studwell was voted to the Pro Bowl. In '89 he was named 2nd-team All-NFC by United Press International. He also was

Minnesota's recipient of the Ed Block Memorial Courage Award in '87. After earning the starting MLB job in '80, Studwell led the Vikings in tackles the next 6 seasons. He also was the team's leading tackler in '88 and '89. Studwell, who tied for the team lead in fumbles recovered three times ('82, '86, '88), finished his NFL career with 15 FRs and 11 INTs.

Drafted by Minnesota in the 9th round from Illinois in '77, Studwell finished his collegiate career as the school's second all-time tackler (342) behind Dick Butkus (374). In '76 Studwell recorded 177 tackles to surpass Illinois' season record, formerly held by Butkus. As a senior Studwell recorded 23 tackles against Purdue to tie the school's single-game record.


In '90 Studwell was named to Illinois' All-Century Team, joining Butkus and Ray Nitschke as the linebackers on that squad. Studwell earned 2nd-team All-America and 1st-team All-Big Ten honors in '76, and 2nd-team All-Conference mention in '75. Studwell also was the team's co-captain and co-MVP in '76, when he played in the Hula Bowl, East-West Shrine Game and Japan Bowl.

A native of Evansville, IN (8/27/54), John Scott Studwell starred at Evansville High School. In 2001 Studwell was elected into the Indiana Football Hall of Fame. He majored in commerce at Illinois. During his playing career, he sat on the Board of Directors of the Boys and Girls Clubs of Minneapolis. Scott and wife Jenny have two daughters, Jessie and Samantha, and a son Jack.

COMPANY MAN

Since joining the Vikings as a 9th-round draft choice out of Illinois, Scott Studwell has called the franchise home. Following his record-setting 14-year playing career with the team he moved to a management role in 1991 and into scouting in 1992. In 2009, Studwell was inducted into the Vikings Ring of Honor, joining his honors as a member of the Vikings 25th and 40th-season teams.

VIKINGS ALL-TIME GAMES PLAYED Jim Marshall 270 Mick Tingelhoff 240 Fred Cox 210 Carl Eller 209 Scott Studwell 202 VIKINGS CAREER TACKLES Scott Studwell 1,981





A veteran evaluator with a track record of success, Frank Acevedo enters his 9th season with the Vikings in 2010 and his 16th season in the NFL. Acevedo joined the Vikings after seven seasons with the Kansas City Chiefs' personnel department and serves the Vikings as an Area Scout with coverage of the Midwest and East.

Acevedo spent five seasons as Kansas City's area scout covering the Big 12 region. Prior to being an area scout with the Chiefs he was an assistant in the club's personnel department.

Before joining the Chiefs personnel department, Acevedo was

RBs coach at Missouri Western in 1994 and '95. Acevedo was an assistant coach at San Francisco State. from 1985-89.

Acevedo played DB for two seasons at San Francisco State after transferring from Palomar Junior College. He was a team captain at SFSU as a senior and also earned All-Northern California Athletic Conference honors.

Born in Escondido, CA (3/5/64), Acevedo attended San Pasqual High School and went on to earn his bachelor's degree in physical education from SFSU. He and his wife, Phoebe, have a daughter Estella and a son, Antonio.



Conrad Cardano is in his 3rd decade with the Vikings college scouting department in 2010, joining the team in 1987 after a successful stint in collegiate coaching and working in scouting for Blesto. Cardano is a Regional Scout for the Vikings evaluating prospects on Eastern seaboard and the Southeast.

Since joining the Vikings, Cardano has helped build a team that has made the playoffs 14 times, including NFC Central/North titles in '89, '92, '94, '98, '00, '08 and '09. The team has played in 4 NFC Championship Games during his tenure.

Prior to joining the Vikings, Cardano worked for 3 years (1984-86) for the Blesto Scouting Combine. From 1981-83 he coached at Eastern Kentucky, which won the Ohio Valley Conference title each of his 3 seasons. The Colonels captured the NCAA Division I-AA championship in '82, when they went 13-0.

Cardano joined Eastern Kentucky after 2 seasons (1979-80) overseeing WRs at Marshall. His first collegiate coaching job came as offensive coordinator at Catholic University from 1975-78. Cardano coached 2 years at Tuscola High in Waynesville,NC and Dover-Sherborn High in Dover, MA.

Cardano played quarterback for the Hagarstown Bears of the Seaboard Pro League from 1972-73. Cardano played QB at Western Carolina from 1967-70.

Born in Washington, DC, Cardano attended Bladensburg (MD) High School. He earned his bachelor's degree in health and physical education at Western Carolina. In 1982 Cardano received his master's in education administration and supervision from Bowie State College in Maryland. His wife's name is Gloria. Cardano has two sons — Christopher and Anthony.



Curtis Crossley enters his 3rd season with the Vikings in 2010, serving the team as its Blesto Scout and scouting college players in the central region of the country.

Crossley began with the Vikings in summer 2007 as an intern in the scouting department and was hired by the club in 2008.

Crossley came to the Vikings after coaching for a season at St. Joseph's (IN) College where he tutored the Division II Puma's defensive linemen. The squad posted an 8-3 mark and won the Great Lakes Football Conference title while a pair of Crossley's linemen earned All-Conference honors.

Crossley left the coaching ranks in 2007 for an opportunity in scouting for the Vikings. As a collegiate player at Northern Illinois, Crossley was a DE on the Huskies squad from 2000-04 that tied for Mid-America Conference West Division titles in 2001, '02 and '04. The 2003 Huskies went 10-2 and the squad was 9-2 during Crossley's senior year, facing Troy in the Silicon Valley Classic Bowl.

A native of Kankakee, IL, Crossley was a standout in football at Bishop McNamara High, helping the team Class 5A state title game as a senior and to the Class 4A state semis as a junior.

Crossley earned his bachelor's degree in communications from Northern Illinois in 2004. He is single and resides in Eden Prairie.



Terrance Gray returns to the Vikings in 2010 for his 5th season as an Area Scout for the team. In his role Gray will scout the Midwest region of the country for the Vikings.

Gray comes to the Vikings from the Kansas City Chiefs where he served as the club's area scout of National Football Scouting (NFS) during the 2005 season and in preparation for the 2006 Draft. Prior to moving into scouting, Gray was the Chiefs Player Development Coordinator and worked in player personnel from June 2003 to June 2005. As a scout with Kansas City, Gray covered the Southwest.

Gray got his start in the NFL as an intern in 2002-03 in the League office working with Player and Employee Development and focused on the NFL's Continuing Education Program. Before his opportunity with the NFL, Gray worked as a student assistant in the Oregon State University's athletic department in academic affairs as he finished his bachelor's degree in 2002. Gray was a CB at Oregon State in 1999 and 2000 after transferring from Palomar (CA) Junior College where he was an All-America honoree and team captain. At Oregon State Gray was part of one of the Beavers' best seasons in school history as a senior, going 11-1 and ending the season ranked #4 in the nation after a 41-9 win over Notre Dame in the Fiesta Bowl. Gray played under former NFL head coach Dennis Erickson while at OSU.

A standout QB at Bayside High in Queens, NY, was the team MVP and a 1st-Team All-Queens choice by the New York Daily News. Gray and his wife, Kimberly, reside in Kansas City.



Kevin McCabe enters his 9th season in 2010 with the Minnesota Vikings as an Area Scout, working in the Western region of the country.

McCabe came to the Vikings after working with the St. Louis Rams as an area scout for 7 years (1995-2001) and volunteering with the Rams personnel department in 1994. During his tenure with the Rams, the team became known as one of the most potent offensive attacks in the NFL. In 1999 the Rams went 13-3 in the regular season and won Super Bowl XXXIV over Tennessee following a 4-12 campaign in 1998. In 2001, St. Louis posted a 14-2 regular season mark and lost Super Bowl XXXVI to New England in one of the most exciting Super Bowls in League history. In his final three seasons with St. Louis, the Rams amassed a 37-11 regular-season record, won the NFC West title twice (1999, 2001) and finished as the Division runner-up in 2000.

McCabe began his career in 1985 as an assistant coach at his alma mater, John Muir High School in Pasadena, CA. McCabe coached on the prep level in the Los Angeles area until becom-

ing strength and conditioning coordinator and assistant football coach at Pomona-Pitzer College in Claremont, CA. He stayed at the school from 1991-94. In 1993 McCabe coached overseas for the East City Giants in Helsinki, Finland.

McCabe (3/23/63) is a native of Pasadena and earned a bachelor's degree in political science in 1985 from Princeton University, where he was a three-year letterman for the Tiger football team. Kevin and his wife, Anne, have sons, Torin and Keenan, and a daughter, Katherine. The family resides in Woodland, CA.



A veteran scout with 19 years under his belt in the NFL, Paul Roell enters his 5th season with the Vikings in 2010 and serves as a Regional Scout. He joined the team in June 2006 and scouts the Western region for the Vikings. Part of successful programs recently, Roell has won Division titles in 5 of the past 7 seasons-NFC North in 2008 and 2009 and AFC South in 2003, 2004 and 2005.

Roell spent the previous 15 seasons as a member of the Indianapolis Colts staff as an area scout. He got his first taste of scouting from 1987-89 when he scouted high school football in western Pennsylvania for Metro Index Scouting. In 1989 and '90 Roell worked as an intern for Pittsburgh Total Scouting, a division of the Pittsburgh Steelers headed by Art Rooney, Jr. He moved into the pro scouting division of BLESTO in 1990 before joining the Indianapolis Colts in 1991.

Roell gets his first experience scouting for an NFC team after spending his entire NFL career in the AFC prior to joining the Vikings this season. During his career with Indianapolis, Roell

helped build a team that has become one of the NFL's elite. The team went 1-15 in Roell's first season with the club in 1991. The Colts went on to advance to the playoffs under three head coaches- Ted Marchibroda, Jim Mora and Tony Dungy. Recently, under Mora and Dungy, the Colts have advanced to the playoffs in six of the past seven seasons. From 2002-05 the team has amassed a 48-16 mark in regular season play and won the AFC South title from 2003-05.

As a collegian, attended Ohio State University for three years before transferring to Ohio Northern and later to Robert Morris where he earned a bachelor's degree in sport management at Robert Morris in 1990.

Roell is married to Stacey and the couple has daughters Victoria and Katelin. The Roell family resides in Kansas City.



Mike Sholiton returns for his 7th season with the Vikings in 2010. He comes to the team with a wealth of football experience and is no stranger to the NFL. Sholiton will serve as a Vikings Area Scout in the southern states to find college talent for the team.

Sholiton is in his second stint in the NFL after working as an intern with the scouting, video and community relations departments of the St. Louis Rams from 1997-2000. He was a member of the 1999 Rams staff when the team won Super Bowl XXXIV over Tennessee. While working with the Rams scouting department, Sholiton maintained draft boards and collected scouting reports while evaluating and profiling draft eligible seniors for the 1999 Draft. While in St. Louis, Sholiton was on the same Rams staff as Vikings Vice President of Operations and Legal Counsel Kevin Warren and current Area Scout Kevin McCabe.

Sholiton comes to the Vikings after four seasons with Fresno State where he served as Football Operations Coordinator for the Bulldogs. During his tenure with Fresno State the team climbed the national charts and posted one of the most successful stints in school history. The Bulldogs went 36-18 in his four seasons with the program and played in four straight bowl games, including wins over Georgia Tech and UCLA in the 2002 and 2003 Silicon

Valley Football Classics respectively. While at Fresno State, Sholiton worked with current Vikings Bernard Berrian.

A native of Cleveland, Sholiton was a four-year letterwinner as a receiver and punt returner at Washington University in St. Louis. He earned his bachelor's degree in marketing in 2000 and went on to earn a master's in kinesiology from Fresno State in 2001. Sholiton and wife, Ashley, have a son, Brett Maverick. The family resides in San Antonio.

Jamaal Stephenson enters his 9th season with the Vikings in and was promoted during the 2009 offseason to Assistant Director of College Scouting for the team. He takes on additional administrative duties in his new role along with his responsibility for scouting the East Coast of the United States.

Stephenson joined the Vikings in 2002 after spending two years in the Houston Texans' scouting department. In May of 2000, he was hired as College Administrator for the Texans. During his time in Houston, he was in charge of scouting areas of Texas, Oklahoma and Louisiana, compiling statistics and biographical data on college players and maintaining several scouting databases for the team.

Prior to joining the Texans, Stephenson spent one year as a scouting assistant for the Washington Redskins. His duties included making recommendations on college prospects for the NFL Draft, compiling information for weekly opponent scouting reports and helping to maintain contractual and other miscellaneous information on NFL players. In the spring of 1998, Stephenson coached defensive backs as a graduate assistant at UMass.

Jamaal Akim Stephenson (1/29/76) is a native of Goldsboro, NC. He was a four-year letterwinner at DB for Brown. Twice he earned All-lvy League honors, and was also awarded the team's "Unsung Hero" Award. He earned his bachelor's degree in organizational behavior management from Brown in 1997, and his master's degree in sport management from Massachusetts in 1999. In 2003, Stephenson was selected to Brown's All-Decade Football Team for the 1990's. He was honored as part of the 125-year anniversary celebration of football at Brown University.

Stephenson and his wife, Emily, have a son, Noah, and a daughter. Gabrielle.

FIRST-ROUND FOCUS

The Vikings have selected the most 1st-round draft picks in team history from the University of Southern California- starting with the #1 overall pick in the 1968 Draft by taking OT Ron Yary. His selection made his the 1st offensive lineman taken with the top pick in the Draft in NFL history. The USC pipeline continued in 1974 when OT Steve Riley was taken #25 overall, 1983 with S Joey Browner at #19 overall and DE Kenechi Udeze with the #20 overall pick in 2005.

In 2009 the Vikings selected Florida WR Percy Harvin with the #22 pick in the Draft, the 1st time in franchise history that the Vikings have taken a Gator in the 1st round. Harvin joined Adrian Peterson, the Vikings 1st-round draft pick in 2007, as NFL Offensive Rookie of the Year honorees in the recent seasons for the Vikings.

VIKINGS 1ST ROUND DRAFT PICKS BY COLLEGE (48 TOTAL 1ST ROUND SELECTIONS)

(40 IOIAL IOI HOUND OLLLOHOM	וט
COLLEGE	VIKINGS 1ST ROUNDERS
Southern California	4
Ohio State	3
Michigan State	
Oklahoma State	
California	
Miami (Fla.)	
North Carolina State	
Notre Dame	
Pittsburgh	
Stanford	
Washington	
Wisconsin	
Alabama	
Alabama	

Auburn1	ı
Boston College	ı
Central Florida1	1
Colorado State	ı
Florida1	ı
Florida State1	ı
Iowa	ı
Marshall	ı
Minnesota	ı
Mississippi State1	ı
Oklahoma1	ı
Penn State1	ı
Purdue1	ı
Rice1	ı
South Carolina1	ı
Tulane1	I
LICLA 1	ı







Percy Harvin, Florida



Scott Kuhn returns for his 4th season with the Vikings in 2010 as a Pro Scout after spending 7 seasons on the staff of the Miami Dolphins. Kuhn will assist the Vikings with NFL-wide scouting of players, advance scouting of opponents, database operations, reports and evaluations for free agency.

Kuhn has a strong background in technology as it relates to scouting and worked with Miami as College Scouting Coordinator for his final 5 seasons. He joined the Dolphins in 2000 as a Player Personnel intern and rose within the organization during his tenure. While in Miami, Kuhn worked closely with Vikings

Vice President of Player Personnel Rick Spielman and Director of Player Personnel George Paton.

A 1997 graduate of Kansas State University, Kuhn holds a degree in anthropology. He is a native of Topeka, KS and attended Hayden High. Kuhn is married to Heidi with daughters Kylia and Jamie. The family resides in Shakopee.



Ryan Monnens begins his 9th season in the Vikings scouting department in 2010. He is responsible for scouting players in the NFL, advance scouting of Vikings opponents, assisting with the pro scouting database and scouting players in other professional leagues.

Monnens is in his 6th season as a pro scout after spending 3 seasons as a pro personnel assistant. He joined the Vikings as an intern in 1998, spending 3 seasons in public relations before joining the scouting department in 2002.

Monnens played WR at St. John's University in Collegeville, MN (1995-97) under legendary coach John Gagliardi, the all-time winningest coach in college football history. During his tenure

at St. John's, the Johnnies won the Minnesota Intercollegiate Athletic Conference title in '95 and '96, advanced to the NCAA playoffs, and posted a (25-6-1) record.

A Minnesota native, Monnens (12/4/75) grew up in Richmond and attended Rocori High School. Monnens earned his bachelor's degree in psychology from St. John's in 1998. Monnens resides in Excelsior with his wife, Krissy, and their daughter, Olivia.



In 2010, Jeff Robinson enters his 21st season with the Minnesota Vikings and serves as a Pro Scout. Robinson assists the personnel department with league-wide player evaluation and preparing scouting reports on upcoming opponents.

After joining the Vikings as a public relations intern in 1990, Robinson worked two seasons (1991-92) as a public relations assistant and three years (1993-95) as operations assistant. He moved into the scouting department in June 1996.

In 1989-90 Robinson was an assistant coach at North High

School in Minneapolis.

A three-year starter at cornerback at Northwestern, Robinson served as a team captain and was selected honorable-mention All-Big Ten as a senior in 1988. In the Wildcats' 28-10 win over Illinois (11/21) in '87, he returned an interception 73 yards for a touchdown, which at the time was the 7th longest interception return in school history and the longest interception return by a Northwestern player since '63. As a starter in all 11 games at right cornerback as a sophomore, Robinson helped the Wildcats

post their best record (4-7) since 1973. Northwestern also tied a school record for takeaways with 31 in '86. He was recruited by and played as a freshman for former Vikings Head Coach Dennis Green.

A native of Minneapolis, Robinson (4/16/67) was an honorable-mention All-America and a two-time All-Minneapolis Conference selection at North High School. He was a 2-time All-State pick in track and an All-City choice in basketball. A member of the National Honor Society in high school, Robinson was recognized by the Minneapolis Public School Athletic Department in '88. Named one of the Outstanding College Students of America, Robinson earned a degree in organizational studies/business management at Northwestern. Since '91 he has served on the board of directors of the North Community YMCA. In 1995 and 1996 he hosted a college prep basketball camp for the top 30 varsity players in the Twin Cities. For the last seven years Robinson has hosted the "Jeff Robinson Football Camp". He and his wife Cassandra have two daughters, Jassandra, Jaila and a son, Jeffrey II "Deuce" and live in Shakopee.



In almost five decades as a player, coach and administrator in the National Football League, Paul Wiggin has been closely linked with the success of several teams.

In his role as a Vikings Personnel Consultant, Wiggin works with the department that is responsible for the evaluation all NFL players and advance scouting of the Vikings' upcoming opponents.

Wiggin first joined the Vikings in 1985 as defensive line coach in Bud Grant's final season as head coach. Wiggin oversaw a line that featured DE Chris Doleman and DT Keith Millard, who posted 21.0 and 18.0 sacks respectively in 1989, earning Millard NFL Defensive Player of the Year.

Wiggin's career included head coaching jobs at his alma mater, Stanford, from 1980-83 on a team that included John Elway and Darrin Nelson. From 1975-77 Wiggin was head coach of the Kansas City Chiefs. His coaching career started in 1968 with the San Francisco 49ers defensive line.

As a standout DE for the Cleveland Browns from 1957-67, Wiggin never missed a game, playing in 146 straight. He earned Pro Bowl starts in 1965 and '67 and was named to the Browns all-time team. In 2008 he was inducted as a Clevleand Browns Legend, honoring the top players in franchise history. A 2-time All-America at Stanford, Wiggin was inducted to the College Football Hall of Fame in 2005. He has bachelor's and master's degrees from Stanford.

A native of Modesto (CA), Wiggin attened Manteca Union High. He and his wife, Carolynn, have three children and eight grandchildren.



Jerry Reichow has seen the growth and developement of the Minnesota Vikings with a front row seat since the team first took the field as a raw expansion outfit.

A standout player on the debut Vikings team in 1961, Reichow has worked over four decades with the team in a variety of personnel roles.

Reichow's eye for talent has played a key role in the success of the franchise and he has worked with all seven head coaches in Vikings history.

Reichow began in the Vikings front office in 1966 as Director of Player Personnel. He moved on to be Director of Football Operations in 1975 and Assistant General Manager, National Scouting in 1992. Reichow was a key contributor to the Vikings draft process throughout his career and the team developed a reputation for finding talent hidden in late rounds of the draft.

Originally joining the team in 1961 in a trade from Washington, Reichow played 1961-64 for the Vikings. He led the team in receiving in 1961 and '62, joined Hugh McElhenny in '61 as the

first 2 Pro Bowlers in team history and his 11 TD catches '61 stood as the team record until Cris Carter broke it in 1995.

Reichow entered the NFL as a 4th-round pick in 1956 by Detroit, helping the Lions to the 1957 NFL title. Reichow was the 1955 lowa Hawkeyes MVP. He left school as the school record holder in total offense and played in the Shrine Bowl and Senior Bowl as a senior. On the hardwood, Reichow helped the team to the Final Four in 1955.

A native of Decorah, IA, Reichow and his wife, Carolyn, have three children.



Bud Grant holds a notable place in the history of the Vikings franchise but also in the state of Minnesota. An icon of the sport and the team, Grant and the Vikings were synonymous for his 18 seasons as head coach of the club.

Grant retired as the winningest head coach in team history following the 1985 season, capping a career that would would be honored with induction into the Pro Football Hall of Fame less than a decade later. Grant's place among the giants of the game is marked by a career regular season record of 158-96-5, winning 11 division titles in his 18 seasons and leading the Vikings to the Super Bowl 4 times.

Grant's coaching career began in the Canadian Football League in 1957 with the Winnipeg Blue Bombers. Grant moved to the sideline for 10 seasons (1957-66) immediately after retiring as a player for the Blue Bombers from 1953-56 where he played both ways as a WR/DB and was a Western Conference All-Star 3 times. During a playoff game against Saskatchewan, Grant snared 5 INTs to set a pro football record for a game. He entered pro football as a player with the Philadelphia Eagles for 2 seasons in 1951-52, ranking 2nd in the NFL in receiving in 1952. Grant had a 203-yard receiving day against the Dallas Texans in 1952 that still ranks as the 4th-best day in Eagles history.

As a coach in Canada, Grant led Winnipeg to the Grey Cup 6

times, winning the title 4 times- 1958, '59, '61, '62. Grant is the 1st person to be elected to the Pro Football Hall of Fame and the Canadian Football Hall of Fame.

Despite his many connections to Minnesota, Grant is a native of Superior High. Upon graduation in 1945 he enlisted in the Navy and spent his basic training at Great Lakes Naval Station in Chicago where he played on a base football team coached by fellow Hall of Famer Paul Brown. Grant enrolled at the University of Minnesota where he would be a 3-sport standout in football, basketball and baseball. He twice earned All Big Ten honors in football. He was sought after as a pro athlete, being drafted by the Philadelphia Eagles and the NBA's Minneapolis Lakers. He won a pair of NBA titles with the Lakers in 1950 and '51 before turning to football where he played in 1951 and '52 for the Eagles. He was the 2nd-leading receiver in the NFL in 1952 before a contract dispute led him to Winnipeg to finish his playing career.

The Grant family is prominent in Minnesota in many areas. The matriarch of the Grant family, Bud's wife of 59 years, Pat, passed in the spring of 2009. Grant has 6 children, 19 grandchildren and 2 great-grandchildren.



Fred Zamberletti enters 2010 with a long and storied history with the franchise and a remarkable streak intact—Zamberletti has not missed a game in the 50-year history of the Vikings, an amazing stretch of 1,011 consecutive contests. The streak includes all preseason, regular season and postseason games in club history.

Zamberletti has earned the respect and trust of countless players and staff during his tenure with the Vikings. In his time with the team Zamberletti has been a friend, brother, father figure and mentor to countless players, coaches and co-workers. When the team held Fred Zamberletti Day on December 20, 1998 before kickoff of the Vikings-Jacksonville Jaguars game, over 100 Vikings alumni turned out to celebrate with him. To the media he's known as "Trainer for Life." Former head coach Bud Grant acknowledged him as the "Cornerstone of the Vikings" and former General Manager Mike Lynn referred to Fred as "Mr. Viking." The players with respect and admiration refer to him as "The Man." To his friends and compatriots he is known as "The Voice of Reason." Zamberletti was the Head Trainer from 1961-98, Coordinator of Medical Services from 1999-2001 and currently Senior Consultant.

A successful entrepreneur and a man of deep religious beliefs,

the 78-year-old Zamberletti was a 1st Lieutenant in the U.S. Infantry, Following his graduation from the University of lowa he served as chief physical therapist at Hibbing General Hospital in 1959 and head athletic trainer at the University of Toledo in 1960 before joining the Vikings at the team's inception in 1961.

Zamberletti is a native of Melcher, IA, and in addition to numerous professional awards he was inducted into the Minnesota Athletic Trainers Hall of Fame and was chosen Professional Athletic Trainer of the Year in 1986 by the Drackett Company of Cincinnati. He and the Vikings staff earned the 1996 NFL Athletic Training Staff of the Year. In 1999 he earned the Cain Fain Award at the NFL Physicians Sports Sciences Symposium and is an Honorary Fellow of the Minneapolis Sports Medicine Center.

Recognized by the governor as an Honorary Ambassador of the State of Minnesota, Zamberletti has also received Minneapolis' Honorary Citizen Award.



Kimberly Fields' strong background from the NFL's headquarters has helped her develop new ties as the Vikings as Director of Civic and Business Affairs. Fields works on civic, business and ownership initiatives for all departments within the Vikings' organization and heads up several special projects throughout the year that enhance the Vikings standing and vision within local business and community circles. Fields also serves as the legal and business affairs liasion to Sales/Marketing department for contracts pertaining to sponsorship, marketing, TV, radio, events, suites and ticket sales.

Fields came to Minnesota in 2007 after spending six years at the NFL, most recently as the Manager of Events Business Development. Fields was responsible for enhancing opportunities for local women and minority-owned businesses to participate in the production of Super Bowl and Pro Bowl. Fields oversaw the sanctioned event process and assisted with the management of the bid process for Super Bowl XLIII, XLIV and XLV and the special events' strategic plan.

Fields has been a member of events teams charged with development, planning and implementation of the Super Bowl, NFL Draft, Pro Bowl, NFL Kickoff Celebration, Vikings Alumni Board/Ring of Honor and the Pro Football Hall of Fame.

Prior to working in the Events department, Fields was

the Manager of Career Transition Programs within the Player and Employee Development Department. In that role, she was responsible for providing assistance to NFL players in all aspects of continuing education, degree completion, graduate school preparation, life skills program and personal development through career counseling.

Prior to joining the NFL offices, Fields served as Community Relations/Fan Development Coordinator for the WNBA. Her first exposure to the sports field came as an intern at the Women's Sports Foundation in Long Island, NY and followed that with an internship with the NFL Player and Employee Development Department. Fields earned bachelor's and master's degrees in systems engineering at the University of Virginia where she competed in track and field for the Cavaliers. Fields began her professional career as a technical marketing representative at IBM before returning to UVA to earn her graduate degree and gained exposure to academic counseling as an intern with the Department of Athletics and the Dean of Students office.

A native of Richmond, VA, Fields attended Lee-Davis High School.



Entering his 20th season in 2010 with the Vikings and his 13th as Director of Public Relations, Bob Hagan is responsible for coordinating print and electronic media coverage of the Vikings as well as overseeing the publication of the official team guide, team records and archives.

Hagan began with the Vikings as an intern in public relations for the 1991 season and was named Director of Public Relations in 1998. A 1990 graduate of lowa State University with a bachelor's degree in mass communications, Hagan was an intern in 1989-90 for KARE-TV in the Twin Cities.

In 1991 Hagan served as an intern in the Vikings public relations office under Director Merrill Swanson. In 1992 he was hired full time and served as an assistant under Swanson and then Dave Pelletier until his promotion to Director of Public Relations prior to the 1998 season. Following the 1998 and 2000 seasons, Hagan accompanied the Vikings staff and helped the NFL with PR efforts at the Pro Bowl. Recently, Hagan has worked with the NFL public relations staff at the past 8 Super Bowls.

A native of the Twin Cities, Hagan is a 1986 graduate of Wayzata High School. Hagan and wife Val reside in Plymouth, with children Matt, Carley and Brad.



Luther Hippe returns as Director of Operations-Team Travel in 2010, his 5th season in that role and his 17th overall season with the Vikings. Hippe is responsible for all aspects of team travel and transportation while serving as the point person for offseason travel including bringing in players during the free agency visit process.

Hippe is one of the Vikings' longest-tenured employees and got his first exposure to the team as a training camp intern in 1993. He returned to the team as a season-long intern in 1994 and was hired to the staff in the spring of 1995 as an assistant in the team operations and personnel departments. After a season in a shared capacity, Hippe turned his focus to operations. Hippe worked as a grad assistant for the Mankato State Mavericks

basketball team and as a grad assistant in the athletic department before earning his master's in sports management in 1994. While on the MSU campus Hippe developed a working relationship with the Vikings that evolved into a career.

Hippe was a four-year basketball letterman at Sioux Falls College in his hometown, where he attended Sioux Falls Washington High. He earned his bachelor's in mass communications from SFC in 1987.

Hippe has been active with the Big Brothers/Big Sisters program in the Twin Cities and other charitable endeavors in his hometown. Hippe and wife, Emily, reside in Chanhassen with their son. George.



Phil Huebner enters his 13th season with the Vikings as the Director of Ticketing and Hospitality in 2010.

Since October 1998, Huebner has overseen and revamped the successful Vikings Ticket Sales and Operations Departments, which are responsible for customer service and the sale of season, group and individual tickets along with hospitality packages. In 1999 season ticket sales were capped at 60,000, an increase of 17,000 from the 1998 season. Entering the 2010 season the Minnesota Vikings have sold out 126 consecutive pre-season, regular season and playoff games. The three largest home crowds in team history have been during Huebner's tenure, including the

team-record 64,482 fans who watched the Vikings battle Green Bay on 11/2/03. The Vikings have topped the 500,000 mark for home attendance in each of the past 12 seasons, setting the franchise record at 513,437 in 2003.

Huebner joined the Vikings after 12 years with the Minnesota Twins where he was in various sales positions and spent the final two years as the Director of Sales.

Å 1986 graduate of Wisconsin-Stevens Point, he has a bachelor's in political science. Huebner and wife, Debbie, have two children, Rebecca and Bret, and reside in Andover.



The 2010 season will be Dannon Hulskotter's 10th with the Vikings. Hulskotter and the Marketing Department are responsible for managing the team's branding, marketing, promotions, game entertainment/production, internet initiatives along with corporate hospitality and all partner and fan special event.

Hulskotter acts as the main liaison with the team's flagship radio station, network radio affiliates, and local ancillary TV and pre-season TV partner programming. Prior to joining the Minnesota Vikings, he worked with Pacers Sports & Entertainment in Indianapolis from 1999-2001 and CAVS/Gund Arena Company in Cleveland from 1994-99.

A graduate of the University of Iowa with a degree in sports management, Hulskotter and wife, Amy, have two sons, Jack and Alex, and reside in Prior Lake.



Entering his 5th season as the Vikings' Director of Security in 2010. Kim Klawiter has worked with the team in game day and special events security since 2001.

Klawiter has a broad background in law enforcement and in the military, experience that benefits the organization as he has responsibility for the security of the Vikings owners, players and staff and the team headquarters at Winter Park, Klawiter coordinates with the Minneapolis Police Department for security at the Metrodome during Vikings home games.

A 24-year veteran of the Minnesota State Patrol, Klawiter retired as a lieutenant. He spent 15 years coordinating VIP visits to the state and was responsible for the State Patrol's highly-trained Special Response Team. Klawiter escorted Mikhail Gorbachev on his visit to the state and has provided security to three U.S. Presidents and other prominent public figures.

Klawiter was drafted into the U.S. Army in 1968 and served as a platoon sergeant in Vietnam where he earned the Bronze Star for heroism among other honors. He spent 14 total years in the military between active duty. National Guard and Army Reserve. After his tour of duty, Klawiter returned to school at the University of Minnesota, majoring in sociology.

Klawiter serves on the board and is a past President of the Law Enforcement Memorial Association, an organization that supports the families of officers who have died in the line of duty.

Klawiter resides in Arden Hills with wife, Kathy. The couple has two children, Kelly and Kyle, and three grandchildren, Hunter, Tanner and Alyssa Marie.



Lisa Larson begins her 5th season with the Vikings in 2010 and directs the employee relations, benefits, staffing, performance management, compensation, compliance, workers compensation and safety for the Vikings staff. Larson's responsibilities cover the Vikings players and coaches, full-time staff and over 200 seasonal and part-time employees.

Larson has over 15 years of experience in human resources in several varied industries, from insurance to printing and manufacturing, Before joining the Vikings in 2006, Larson spent 2004-06 in human resources at Minnesota-based power sports giant Polaris.

A native of Minnesota, Larson attended Robbinsdale Cooper High School. She captained the North Hennepin Community College softball team before transferring to St. Cloud State University where she earned a bachelor's degree in management with an emphasis in human resources.

Larson and her husband Kris reside in Rogers with their children Kalvin and Lauren.



The 2010 season will mark Chad Lundeen's 13th with the Vikings and his first in a new role overseeing facilities operations at Winter Park and coordinating operations at Mall of America Field for the team. Lundeen's work with the Vikings operations department and coordinating training camps will continue along with his new responsibilities.

Lundeen has been associated with the team since 1998 when he did an internship with the club and was hired full time in 2000 with duties in Operations and Community Relations. In recent years Lundeen has handled the Vikings' training camp efforts at Minnesota State University, Mankato.

Already familiar with the Mankato scene, Lundeen was a natural fit. He earned a bachelor's degree in business administration from MSU and exemplified the model of the student-athlete. A four-year competitor on the Maverick hockey team, Lundeen was a summa cum laude graduate and a recipient of MSU's prestigious Preska Scholarship, presented annually to a top student who is involved actively in campus life. Lundeen earned

the Team Leadership Award for his efforts in hockey as a junior. Lundeen continued his education at MSU as a graduate assistant in the athletics department and earned his master's degree in sports management.

A 1993 graduate of Little Falls (MN) High, Lundeen and wife, Lindsay, reside in Chaska with their daughter, Evelyn.



Brad Madson first joined the Vikings staff in 1992 and enters his 15th season in 2010 heading up team community relations and expanding the club's youth football initiatives.

In his tenure, Madson has developed the Vikings community relations into one of the NFL's strongest. In 1999 Cris Carter became the first player in Vikings history to win the prestigious Walter Payton Award as the NFL's Man of the Year. In 2008. Matt Birk was named one of three finalists for the award. The Vikings have implemented Community Tuesday as a concept that has been adopted League-wide. Community Tuesdays have Vikings players active in community events at local schools, hospitals, recreation centers and other nonprofit organizations on their only day off of the week during the season. Locally, Madson supports United Way and the Page Education Foundation. Madson serves on the Board of Directors for Minnesota DARE, African American Adoption Agency, Kids Voting Minnesota, and V3 Youth Triathlon Team. Madson also serves on the University of Minnesota School of Journalism Alumni Board, Minneapolis Park Board Youth Sports Work Team, and Salvation Army Harbor Light Center Advisory Council. Through NFL Charities and LISC (Local Initiatives Support Corporation), Madson has helped lead the \$850,000 refurbishing of North Commons Park, Parade Stadium and Les Barnard Field in Minneapolis, Griffin Stadium and Jimmy Lee Center in St. Paul and Heritage Sports Center in Duluth. In 2009, Madson received the "Distinguished Service Award" from the Minnesota Football Coaches Association.

Madson worked with the Vikings suite and ticket sales efforts from 1992-96 before moving into community relations. A graduate of the University of Minnesota in journalism, Madson worked in television sports as an anchor and reporter prior to joining the Vikings. Madson was a member of the Golden Gophers' Big 10 champion tennis team during his college career. Madson is single and resides in Minneapolis.



In his 10th season with the Vikings in 2010, Bob Marcus is in his 9th as Director of Video after serving as Director of Digital Video in 2001.

Marcus is responsible for overseeing all aspects of videotaping Vikings practices and games as well as distributing video to coaches and players.

The Vikings utilize an XOS Technologies digital video network that features viewing stations in each meeting room and coach's office. Every NFL game and all practice footage is put online to be instantly accessed by players, coaches and scouts.

Prior to joining the Vikings in 2001, Marcus worked with the University of Minnesota Golden Gopher football program as video coordinator for 17 years. A native of Minneapolis, he attended Edison High School. Marcus is a 1982 graduate of the University of Minnesota with a degree in photojournalism.

As an undergraduate, Marcus was a student assistant for the

Gophers and got his start filming practices and games for the football team. Marcus was hired by the University full-time in 1984. During his tenure with Minnesota, he worked with Gophers head coaches Joe Salem, Lou Holtz, John Gutekunst, Jim Wacker and Glen Mason. The 1985 Gophers won the Independence Bowl, the '86 team played in the Liberty Bowl, the '99 team was in the Sun Bowl and the 2000 Gophers played in the Micron PC Bowl.

Marcus and wife, Tami, have two children, Rob and Amy, and reside in Champlin.



The 2010 season will be J.P. Paul's 8th season with the Vikings organization and his 5th season as the team's Director of Private Suites Sales and Service.

As part of his responsibilities, Paul oversees all sales and operational aspects of Mall of America's Private Suites and serves as the Vikings Suite liaison with Aramark and Main Gate, which provide catering services and merchandise fulfillment, respectively, for the Private Suites. Under Paul's leadership, the Vikings also introduced the Legends Club and TicketExchange Touchdown Club. These exclusive Premium Seating areas were the first of their kind in the history of the stadium. In 2010, the Vikings Premium Seating Department will introduce the Gridiron Club, a brand new members-only club/bar which will further enhance the game day experience for Vikings fans.

Along with his day-to-day responsibilities with the Vikings,

Paul also serves as a Board Member for Junior Achievement's Project Lead! which focuses on teaching financial literacy to young people across the Upper Midwest. A member of the Association of Luxury Suite Directors, he also served as the NFL's 2007 Premium Seating Committee Chairman and is a member of the Downtown Minneapolis Rotary. A lifelong sports fan and participant, he played Division I collegiate baseball at Miami University in Oxford, Ohio, where he graduated with a bachelor's degree in marketing.

J.P. and his wife, Megan, reside in Chaska with their three sons. Rvan. Matthew and Nicholas.



Entering his 6th season with the Vikings and his 13th associated with the National Football League, Les Pico serves the Vikings as Executive Director of Player Development/Legal.

Pico is responsible for heading the Vikings efforts in continuing education, family assistance and career internships. Pico joins players at the annual Rookie Symposium, serving as a team liaison between the NCAA and the team and legal issues that arise concerning players, coaches and staff. Pico helped implement a Vikings "mini-symposium" to assist rookies in their transition to life in the NFL and he lends his expertise to the team during the NFL Combine and during the free agency period. In 2008, the Vikings were honored by the NFL with the Player Development Continuing Education Award when an NFL-high 9 players were enrolled in school.

Pico joined the Vikings after 4 seasons with the Kansas City Chiefs where he worked as Player Development Coordinator/

Legal. Pico worked with NFL Security from 1998-2000 and with the NCAA from 1991-98 as an enforcement representative.

A native of Mesa, AZ, he attended Scottsdale Community College where he was a decorated QB and team MVP. After SCC, Pico went on a 2-year LDS mission was involved in private business. He returned to Arizona State to complete his bachelor's where he was a Cum Laude graduate in criminal justice in 1987 and went on to law school at Washburn (KS) University, earning his Juris Doctorate in 1991.

Pico and his wife, Rita, have four children.



One of the veteran equipment managers in the NFL, Dennis Ryan enters his 35th season of service with the Vikings. A lifetime resident of St. Paul, Ryan joined the Vikings in 1976 as an assistant to Jim "Stubby" Eason, who spent 20 years as the Vikings Equipment Manager. Ryan was elevated to equipment manager in June 1981. At 21-years-old, Ryan became the youngest equipment manager in the NFL. He is only the second person in Vikings history to hold the title of equipment manager.

In 1984 Ryan designed the first eye shield to be worn by a player in an NFL game, creating a shield to protect DT Mark Mullaney, who had suffered an eye injury in a previous game. In March 1995 Ryan received the Whitey Zimmerman Award, recognizing the NFL's Equipment Manager of the Year.

Ryan attended the University of Minnesota (1978-79) and University of St. Thomas (1980-81). He and wife Laura, have three children, Ben, Maureen and Annie, and reside in St. Paul.



Mike Slates begins his 11th season with the Vikings in 2010 as Director of Corporate Sales & Service. Slates is responsible for overseeing all aspects of corporate sponsorship revenue, including media, signage, print, internet, promotional and special event sales. Under his leadership and with the addition of radio and television broadcast rights, the group has totaled record-setting revenues each year. Slates also directs the Partnerships group, which is responsible for providing an elite level of service to the team's corporate partners via corporate travel/hospitality, in- and out-of-stadium promotions and special events as well as other corporate partnership elements.

Prior to joining the Vikings, Slates was a Corporate Sales Consultant for the NBA's Cleveland Cavaliers. From 1998-2000, he was Director of Corporate Sales for the Columbus Crew of Major League Soccer. During that time the Crew opened the nation's first professional soccer-specific stadium.

Slates, who earned his bachelor's degree in sports management at Bowling Green State University, has a daughter, Rachel, and a son, Noah. Slates resides in Prior Lake.



Jeff Anderson Assistant Director of Public Affairs



Amy Anthony Events & Hospitality Manager



Don Becker Consultant-Stadium and Real Estate Development



Kent Bergsrud Ticket Account Executive



Charlie Boeckenheuer **Ticket Account Executive**



Football Information Systems Analyst



Ryan Cardinal Interactive Marketing Coordinator



Eric Charlson **Facilities Assistant**



Laura Culbertson **Ticket Account Executive**



Bobbe Daggett Finance Assistant



Grant Davisson Turf Manager



Anne Doepner Manager of Football Administration



Corporate Sales Manager



Peter Duggan Corporate Sales Manager



Jon Ekstrom **Public Relations Assistant**



Scott Erdahl **Events & Hospitality** Coordinator



Nathan Fix Marketing Partnerships Manager



Adam Groene Assistant Equipment Manager



Matt Guba Marketing Partnerships Coordinator



Ticket Account Executive-**Group Sales**



Bryan Harper Senior Marketing Manager, Executive Producer-Vikings Entertainment Network



Information Technology Specialist



Steve Hicks **Assistant Video Director**



Editor and Videographer



Trish Huizinga Executive Assistant to Owners



Lois Hyde Office Assistant



Debra Jones Marketing Manager-Special Events



Natalie Kolander Corporate Sales Manager



Tami Krause MVC Head Coach & Coordinator



Pat Leopold Vikings Children's Fund Coordinator



Ryan Logan Video Assistant



Sharon Lohmar Ticket Sales Representative



Jess Lowenberg Graphic Design Specialist



Mike Manahan Manager of Private Suite Operations



Paul Martin Team Operations Coordinator/ Training Camp



Tracy McDonald Executive Assistant



Geji McKinney Director of Food Service Operations



Joe Mee Manager of Ticket Operations



Doug Melnyk Corporate Sales Manager



Nikki Myers Entertainment Marketing Coordinator



Carl Miklas Controller



Marc Morgan Senior Corporate Sales Manager



Jay Nelson Multimedia Specialist



Paul Nelson Manager-Football Information Systems



Todd Nielson Coaching Assistant



John Neppl Ticket Sales Manager



Aaron Neumann Assistant Equipment Manager



Mary Nevers Receptionist



Cheryl Nygaard Information Technology Manager



Chuck Pamperin Ticket Sales Representative



Logan Pinckney Ticket Account Executive



Mary Redmond Executive Assistant to Head Coach



Ticket Account Executive



C.J. Rugh Sales & Marketing Coordinator



Ren Rutkus Sales & Partnerships Assistant



Nicole Santelman Manager of Private Suite Sales



Alan Savage Purchasing Agent



Ann Schumacher Accounting Manager



Carla Smith Payroll Supervisor/Accountant



Jordan Struck Editor and Videographer



Erin Swartz Marketing Manager-Branding & Promotions



Brett Taber Marketing Coordinator



Kimi Tonneson Accounting Clerk



Viktor The Viking



Courtney Walter Marketing Partnerships Coordinator



Tom West Assistant Director of Public Relations



Kelly Wilske Executive Assistant-Player Personnel



Mike Wobschall Vikings.com Writer/Editor

2010 VIKINGS CHEERLEADERS

To book an appearance by the Minnesota Vikings Cheerleaders or to get information on their many programs, including the Junior Cheerleaders and Senior Cheerleaders, visit vikings.com or contact the Cheer Coordinator at 952-828-6530. The ladies make appearances at corporate, charity, community and sponsor events throughout the year and travel in support of our troops serving overseas. Cheerleader merchandise can be found online at vikings.com and at local stores.



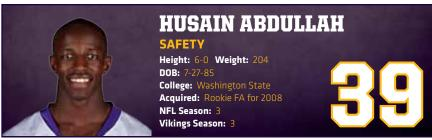








PLAYERS



GAMES/STARTS (regular season, playoffs) 2008 (16/0, 1/0), 2009 (14/0, 2/0). **Total-** 30/0, 3/0.

- Brother, Hamza, is a fellow NFL player, seeing action with Denver, Cleveland and Arizona. The Abdullah brothers were teammates at Washington State.
- · Raised in a family with 11 siblings.

OFF THE FIELD Earned bachelor's degree in sociology from Washington State...Has 7 brothers and 4 sisters...Brother, Hamza, plays safety for the Arizona Cardinals...Younger brother, Esa Johnwell is a WR at Washington State...Visited the University of Minnesota Amplatz Children's Hospital in 2009 and took part in Race For The Cure on Mother's Day 2009...Married to wife, Zhavon, with a son, Jalaal and a daughter, Kameela...Enjoys reading, golf and video games.

PRO Notched 1st career sack against Seattle in 2009 when he caught Seneca Wallace...Has 41 special teams tackles in the past 2 seasons...Has advanced to playoffs in each of his opening 2 NFL seasons...Led the Vikings in special teams tackles as a rookie with 24, the most by a rookie and 1st rookie to lead the team since 2003...Only the 7th rookie in Vikings history to lead the team in the category...Only rookie free agent to play in all 16 games in 2008...Joins former Washington State teammate S Eric Frampton on the Vikings roster.

2009 Saw action on defense for the 1st time in his career... Posted career-high 3 tackles at St. Louis (10/11)...Sacked Seahawks OB Seneca Wallace vs. Seattle (11/22), his 1st career sack...Continued to excel on special teams, notching 17 tackles to finish 5th on the team...Had career-best 4 special teams stops vs. NY Giants (1/3/10) in regular season finale...Had 3 special teams stops at New Orleans (1/24/10) in NFC Championship game.

2008 Led the Vikings as a rookie with 24 special teams tackles, the most by a rookie since E.J. Henderson's 27 in 2003...Is the 7th rookie in Vikings history to lead the team in the category and 1st since Henderson...Was the only rookie free agent to play in all 16 games for the Vikings...Recorded 1 special teams stop in the Wild Card playoff vs. Philadelphia (1/4/09)...Tallied a season high 3 special teams tackles at Chicago (10/19).

COLLEGE Named Honorable Mention All-Pac 10 as a senior after recording team highs with 93 tackles and 4 INTS...Named team Defensive MVP after his final campaign...Finished career with 10 INTs, placing him 11th in school history...Started 33 consecutive games to finish his career...Recorded 239 tackles, 12 PD, and 10 INTs returned for 172 total yards during his career.

PREP Standout in football, basketball and golf at Pomona, CA High School...Named to 2nd team All-CIF as a senior...CIF Div. 9 Defensive Player of the Year...Named to the All-CIF All-Division 2nd team...First team All-Valle Vista League as both a DB and WR as a senior...Lettered 3 years in golf and 2 years in basketball.

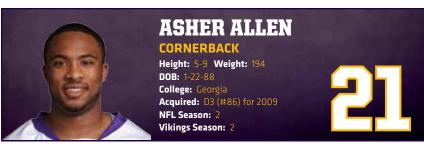
ABDULLAH'S NFL TOTALS

			Tackles								Special
Year	GP/GS	Solo	Asst.	Total	Sacks	INTs	PBU	TFL	QBH	FF/FR	Teams
2008 (Minn)	16/0	0	0	0	0.0	0	0	0.0	0	0/0	24
Playoffs	1/0	0	0	0	0.0	0	0	0.0	0	0/0	1
2009 (Minn)	14/0	3	1	4	1.0	0	0	0.0	0	0/0	17
Playoffs	2/0	0	0	0	0.0	0	0	0.0	0	0/0	5
Totals	30/0	3	1	4	1.0	0	0	0.0	0	0/0	41
Playoffs	3/0	0	0	0	0.0	0	0	0.0	0	0/0	6

SINGLE-GAME CAREER HIGHS

Special Teams Tackles	4	vs. NY Giants, 1/3/10
Tackles	3	@ St. Louis, 10/11/09
Sacks	1.0	vs. Seattle, 11/22/09

ABDULLAH'S SACKS		
GAME	QB	SACKS
vs. Seattle, 11/22/09	Seneca Wallace	1.0



GAMES/STARTS (regular season, playoffs) 2009 (10/1, 2/0), Total- 10/1, 2/0.

- Had a sack and forced fumble in his 1st career game at the defending Super Bowl champion Steelers in 2009.
- Joined his 4 other 2009 Vikings rookie class members in starting a game last season.

OFF THE FIELD Took up golf in 2010 offseason, playing regularly with fellow DBs...Regularly works with teammates at community outreach events...Majored in health promotion... Cousin of Pro Football Hall of Fame WR Michael Irvin.

PRO Started 1st career game on Sunday Night Football at Arizona (12/6/09)...Made impact in his 1st career game, forcing a fumble on a sack of QB Ben Roethlisberger at Pittsburgh (10/25/09)...Part of impressive performance by rookie class in 2009 as all 5 players started a game during the 2009 season... The Vikings 3rd round selection in 2009, taken with the 86th overall pick...Declared for the NFL Draft following his junior season.

2009 Played in the final 10 games of the regular season and both playoff contests...Inactive for the opening 6 games of the season before earning his way onto the field...Started 1st career game at Arizona (12/6), a prime-time game on NBC's Sunday Night Football...Made most of his 1st career action at Pittsburgh (10/25), catching QB Ben Roethlisberger and forcing a fumble on the sack...Posted 1st career INT vs. Seattle (11/22) when he snared a pass off Matt Hasselbeck...Had career-best 5 tackles in 3 games during the season- vs. Detroit (11/15), at Arizona (12/6) and vs. NY Giants (13/10).

COLLEGE Started 24-of-39 games played in 3-year career... Played with a fractured right hand for 5 games, nearly half his junior season and was still a semi-finalist for the Jim Thorpe Award and quarter-finalist for the Lott Trophy in 2008, which honors the nation's top collegiate defensive backs...Had 53 tackles and 7 pass breakups despite his hand injury in 2008...Started 11 games as a sophomore and had a career-best 64 tackles with 2 sacks, 4.5 tackles for loss and 3 INTs...Tied UGA record with 28 kickoff returns for a single-season record 690 yards...Named UGA's Defensive Newcomer of the Year as a freshman...Started all 13 games at CB as a junior...Jim Thorpe Award semi-finalist despite wearing a cast that hindered his ability to make INTs and return kickoffs...Started the team's final 11 games as a sophomore...Recorded 3 INTs and broke up 4 passes...Enrolled at Georgia in January, 2006, competing during spring drills... UGA Defensive Newcomer of the Year.

PREP Earned Atlanta Journal-Constitution Super 11 and Super Southern 100 honors in football at Tucker HS in Atlanta... Member of the Fox Sports Net All-South 3rd-team, Super Prep All-American and Prep Star Top 200 squads...Rated the 9th-best CB in the country by Rivals.com...Earned Coaches Choice All-State honors as a junior PR/KR, with 7 punt returns and 2 kickoffs for TDs...As a CB, recorded 6 INTs as a junior...Played basketball and ran track.

ALLEN'S NFL TOTALS

			Tackles								Special
Year	GP/GS	Solo	Asst.	Total	Sacks	INTs	PBU	TFL	QBH	FF/FR	Teams
2009 (Minn)	10/1	20	3	23	1.0	1 (0)	1	1.0	0	1/0	5
Playoffs	2/0	2	0	2	0.0	0	0	0.0	0	0/0	1
Totals	10/1	20	3	23	1.0	1 (0)	1	1.0	0	1/0	5
Playoffs	2/0	2	0	2	0.0	0	0	0.0	0	0/0	1

SINGLE-GAME CAREER HIGHS

Tackles	5	vs. Detroit, 11/15/09; @ Arizona, 12/6/09; vs. NY Giants, 1/3/10
Sacks	1.0	@ Pittsburgh, 10/25/09
Interception	1	vs. Seattle, 11/22/09
Tackle For Loss	1	vs. Detroit, 11/15/09
Forced Fumble	1	@ Pittsburgh, 10/25/09
Special Teams Tackles	2	@ Green Bay, 11/1/09

ALLEN'S SACK GAME @ Pittsburgh, 10/25/09	QB Ben Roethlisbe	SACKS rger 1.0
ALLEN'S INTERCEPTION GAME	QB	INTs
vs. Seattle, 11/22/09	Matt Hasselbec	k 1 (0)



JARED ALLEN

DEFENSIVE ENDHeight: 6-6 Weight: 270

DOB: 4-3-82

College: Idaho State

Acquired: Trade (KC) for 2008

NFL Season: 7 Vikings Season: 3



GAMES/STARTS (regular season, playoffs) 2004 (15/10-KC), 2005 (16/15-KC), 2006 (16/16, 1/1-KC) 2007 (14/14-KC), 2008 (16/16, 1/1), 2009 (16/16, 2/2). **Total**- 93/87, 4/4 (61/55, 1/1-KC; 32/32, 3/3-Minn.).

- Led Vikings with 14.5 sacks in each of his 2 seasons with Minnesota, earning trips to the **Pro Bowl** and being honored as an **AP 1st-Team All-Pro** both seasons.
- Was 2007 NFL sack king with 15.5 en route to his 1st Pro Bowl and 1st-Team All-Pro honors.
- Joins only Reggie White in NFL history as players who have posted 14.5+ sacks in 3 straight seasons.

OFF THE FIELD A long-time supporter of veterans. started Jared Allen's Homes for Wounded Warriors in 2010, a charity to build handicap-accessible homes for veterans returning from duty...Took part in USO tour to Iraq in March 2009... Extensively toured Africa following his USO stint...Majored in mass communications at ISU...Spent parts of his 2009 offseason hunting throughout North America, pursuing wolves, bison and elk to name a few...Took a bison while archery hunting on Relentless Pursuit TV show...Has a brother in the Marine Corps...Owns a clothing company, Jared Allen 69, featuring his trademark caps and t-shirts, available at JaredAllen69inc.com... Active with Juvenile Diabetes Foundation...Father, Ron, was a football standout at Jamestown (ND) College who went to training camp with the Vikings and played in the USFL...Older brother played football at Jamestown and his younger brother played at Idaho State before joining the Marine Corps...Incorporated mixed martial arts into his offseason conditioning...Visited Moorhead, MN, area as part of the 2008 Vikings You Made The Team Community Tour...Married in spring 2010.

PRO Leads the NFL in sacks since 2004 with 72.0...Has earned 3 consecutive 1st-Team Associated Press All-Pro honors and Pro Bowl berths from 2007-09...Led Vikings and ranked 2nd in the NFL with 14.5 sacks in 2009...Established Vikings record with 3 career safeties....Scored 3rd career TD, and his 1st career defensive TD, when he returned a fumble 52 vards

TOP OF THE HEAP

Jared Allen leads the NFL in sacks since entering the league as a 4th-round pick and the 12th DE drafted in 2004. He joins Reggie White as the only NFL players to notch at least 14.5 sacks in 3 straight seasons. He notched his career-high 4.5 sacks in a game vs. Green Bay (10/5/09).

2004-09 NFL SACKS	
PLAYER	SACKS
Jared Allen	72.0
DeMarcus Ware	64.5
VIKINGS SINGLE-GAME SACKS	
PLAYER	SACKS
Randy Holloway, vs. Atlanta, 9/16/84	5.0
Jared Allen, vs. Green Bay, 10/5/09	4.5







for a score at St. Louis (10/11/09)...Posted 4.5 sacks vs. Green Bay (10/5/09), the 2nd-most in a game in Vikings history...Has 19 career multi-sack games, including playoffs...Acquired by the Vikings via trade with Kansas City on 4/23/08, sending the Vikings 1st-round pick (#17) and both 3rd-round picks (#73, #82) along with swapping 6th-round picks (#182 for #187) with the Chiefs...His 15.5 sacks in 2007 is the 2nd-best single-season performance in Kansas City history behind Derrick Thomas' 20.0 in 1990...Ranks 6th in Chiefs history with 43.0 career sacks...Set Chiefs record and led NFL with 6 fumble recoveries in 2006... Scored a pair of TDs on goal-line receptions in 2007, hauling in a 2-yard pass vs. San Diego (12/2/07) and a 1-yarder at Detroit (12/23/07)...Entered the NFL as a 4th-round pick (#126) by Chiefs in 2004...Was the 12th DE drafted in 2004.

HONORS 2007, 2008, 2009 1st-Team Associated Press All-Pro...2007, 2008, 2009 Pro Bowl...Vikings 2009 Defensive MVP as voted by teammates...NFC Defensive Player of the Week vs. Chicago (11/30/08)...AFC Defensive Player of the Month in October 2007...AFC Defensive Player of the Week vs. Washington (10/16/05)...2006 USA Today All-Joe Team...2004 Pro Football Weekly All-Rookie Team...

2009 Followed impressive debut with the Vikings with another record-setting season...Earned 1st-Team All-Pro honors from Associated Press and was a Pro Bowl starter...Ranked 2nd in the NFL with 14.5 sacks...Notched 4.5 sacks vs. Green Bay (10/5) on Monday Night Football, the 2nd-best single-game sack performance in Vikings history...Set Vikings record with his 3rd career safety when he sacked Packers QB Aaron Rodgers in the end zone vs. Green Bay (10/5)....Posted 7.5 sacks for the season in 2 meetings with Green Bay...Scored 1st career defensive TD at St. Louis (10/11) when he picked up a Kyle Boller fumble and returned it 52 yards for a TD...Snared an INT, the 2nd of his career, vs. Chicago (11/29) off Jay Cutler...Tied career high with 10 tackles vs. Baltimore (10/18).

2008 Impact player for the Vikings after his acquisition in blockbuster trade days before the 2008 Draft...Earned 1st-Team All-Pro honors from Associated Press and named to Pro Bowl for 2nd straight year...Joined fellow linemen Kevin Williams and Pat Williams earning Pro Bowl berths, the 1st trio of Vikings linemen in the game since 1969...Led Vikings and ranked 5th in the NFL with 14.5 sacks...His 14.5 sacks were the most by

IMMEDIATE IMPACT

Jared Allen has made the most of his short time in Minnesota by leading the team with back-to-back 14.5 sack seasons and showing a knack for making big plays in big games, including 7.5 sacks against Green Bay in 2009.

VIKINGS SINGLE-SEASON SACKS	
PLAYER, SEASON	SACKS
Chris Doleman, 1989	21.0
Keith Millard, 1989	
Alan Page, 1976	18.0
John Randle, 1997	15.5
Carl Eller, 1977	
Carl Eller, 1969	
Jared Allen, 2009	
Jared Allen, 2008	14.5
Chris Doleman, 1992	14.5
VIKINGS CAREER SAFETIES	
PLAYER	SAFETIES
PLAYER Jared Allen	3
Chris Doleman	
Alan Page	2
Carl Eller	2

a Viking since John Randle's 15.5 in 1997 and are the most in a player's 1st season with the Vikings...Tied Vikings playoff record with 2.0 sacks on QB Donovan McNabb vs. Philadelphia (1/4/09)...Tied Vikings and NFL record with 2 safeties on the season...Helped Vikings defense rank #1 in the NFL against the run and #6 overall, the highest overall ranking since 1994 and the 1st NFL team since the 1970 AFL-NFL merger to rank #1 in rushing defense 3 straight seasons...Had season-high 2.5 sacks vs. Chicago (11/30) on Sunday Night Football, earning NFC Defensive Player of the Week...Battled shoulder and knee injuries but did not miss a game...Had streak of 3 games with multiple sacks - 2.5 vs. Chicago (11/30), 2.0 at Detroit (12/7) and 2.0 at Arizona (12/14).

2007 Had 15.5 sacks in 14 games to lead the NFL...Tabbed as an Associated Press 1st-Team All-Pro and named an AFC starter in the Pro Bowl...Became 1st Chiefs DE in the Pro Bowl since Neil Smith in 1995...Was the 1st Chief to lead the NFL since Derrick Thomas in 1990 with 20.0...Won the Derrick Thomas Award as Chiefs MVP, the 1st defender to earn the honor since Marvcus Patton in 1999...Caught 2 TD passes in goal-line situations in the final month of the season and blocked a 49-yard FG attempt by Colts K Adam Vinatieri at Indianapolis (11/18)...Began the season on the NFL's Reserve/Suspended List for 2 games...His 1st game back on the field was vs. Minnesota (9/23) where he had 2.0 sacks of QB Kelly Holcomb and forced a fumble on RB Adrian Peterson, along with 9 tackles...Named AFC Defensive Player of the Month for October...Had 7 multi-sack games during the season.

2006 Started all 16 games and the AFC Wild Card playoff game at Indianapolis (1/6/07)...Led NFL with 6 fumble recoveries and had 24 yards on returns...Named to USA Today All-Joe Team... Notched 1st career INT off Seneca Wallace vs. Seattle (10/29)... Ranked 5th on team with 75 tackles and led team with 8.0 TFLs...



Had 7.5 sacks.

2005 Led team with 11.0 sacks and led Chiefs linemen with 76 tackles...Had team-high 54 QB hurries...Led team with 7 forced fumbles, the 2nd-best single-season total in Chiefs history...Posted career-best 3.0 sacks and recovered 2 fumbles vs. Washington (10/16), en route to AFC Defensive Player of the Week honors...Had career-best 10 tackles at Denver (9/26)...Took over long-snapping chores in the 2nd half in place of injured TE Kendall Gammon at Houston (11/20).

2004 Made an immediate impact as a 4th-round choice for the Chiefs, starting 10 games at RDE and earning All-Rookie honors from Pro Football Weekly...Earned KC's Mack Lee Hill Award as the top rookie on the team...Led NFL rookies with 9.0 sacks and led the team...His 9.0 sacks is the 2nd-highest rookie total in Chiefs history behind 10.0 by Thomas in 1989...Played in 1st career game as a backup and on special teams at Denver (9/12)...Posted 1st career sack vs. Houston (9/26) when he caught David Carr.

COLLEGE Named Buck Buchanon Award winner as a senior at Idaho State, recognizing the top defensive player in Division I-AA football...Was an All-America selection as a senior and named Big Sky Conference Defensive Player of the Year and team MVP...Named 2nd-Team All-America as a junior and earned All-Big Sky honors...Tabbed as All-Big Sky as a sophomore.

PREP Transferred to Los Gatos High for his senior year after spending 3 years at Live Oak High in Morgan Hill, CA...Played in California/Texas All-Star Game.



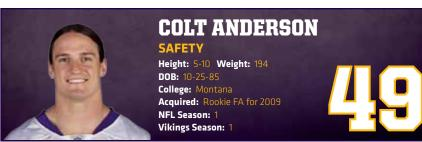
ALLEN'S NFL TOTALS

			Tackles							
Year	GP/GS	Solo	Asst.	Total	Sacks	INTs	PBU	TFL	QBH	FF/FR
2004 (KC)	15/10	26	13	39	9.0	0	0		27	0/0
2005 (KC)	16/15	49	27	76	11.0	0	7		54	7/2
2006 (KC)	16/16	64	11	75	7.5	1 (3)	8		16	3/6
Playoffs	1/1	6	2	8	0.0	0	0		1	0/0
2007 (KC)	14/14	62	5	67	15.5	0	11		18	3/0
2008 (Minn)	16/16	59	16	75	14.5	0	3	9.0	52	3/0
Playoffs	1/1	6	1	7	2.0	0	1	2.0	1	1/0
2009 (Minn)	16/16	63	16	79	14.5	1 (-4)	4	13.0	47	8/3
Playoffs	2/2	5	4	9	1.0	0	2	1.0	9	1/0
Totals	93/87	323	88	411	72.0	2 (-1)	33		214	24/11
Playoffs	4/4	17	7	24	3.0	0	3		11	2/0

SINGLE-GAME CAREER HIGHS

Tackles	10@ Denver, 9/26/05; vs. Baltimore, 10/18/09
Sacks	4.5vs. Green Bay, 10/5/09
INTs	1vs. Seattle, 10/29/06; vs. Chicago, 11/29/09
Forced Fumbles	2vs. Washington, 10/16/05
Fumble Recoveries	2vs. Washington, 10/16/05; @ Oakland, 12/23/06; @ St. Louis, 10/11/09
Blocked FG	
QB Hurries	8vs. Oakland, 11/16/05
Safety	1vs. Detroit, 10/12/08; vs. Green Bay, 11/9/08
Tackle For Loss	1.0@ Jacksonville, 11/23/08; @ Arizona, 12/14/08

ALLEN'S INTERCEPTIONS			vs. Detroit, 10/12/08	Dan Orlovsky	1.0
GAME	QB	INTs	@ Chicago, 10/19/08	Kyle Orton	2.0
vs. Seattle, 10/29/06	Seneca Wallace	1 (3)	vs. Houston, 11/2/08	Matt Schaub	1.0
vs. Chicago, 11/19/09	Jay Cutler	1 (-4)	,	Sage Rosenfels	1.0
Total	•	2 (-1)	vs. Green Bay, 11/9/08	Aaron Rodgers	1.0
			vs. Chicago, 11/30/08	Kyle Orton	2.5
ALLEN'S SACKS			@ Detroit, 12/7/08	Daunte Culpepper	2.0
GAME	QB	SACKS	@ Arizona, 12/14/08	Kurt Warner	2.0
vs. Houston, 9/26/04	David Carr	1.0	vs. Philadelphia, 1/4/09*	Donovan McNabb	2.0
@ Jacksonville, 10/17/04	Byron Leftwich	1.0	@ Detroit, 9/20/09	Matthew Stafford	1.0
vs. Atlanta, 10/24/04	Michael Vick	2.0	vs. San Francisco, 9/27/09	Shaun Hill	1.0
vs. New England, 11/22/04	Tom Brady	1.0	vs. Green Bay, 10/5/09	Aaron Rodgers	4.5
vs. Oakland, 12/5/04	Kerry Collins	2.0	vs. Baltimore, 10/18/09	Joe Flacco	1.0
@ Tennessee, 12/13/04	Billy Volek	1.0	@ Green Bay, 11/1/09	Aaron Rodgers	3.0
vs. Oakland, 12/25/04	Kerry Collins	1.0	vs. Chicago, 11/29/09	Jay Cutler	2.0
vs. NY Jets, 9/11/05	Chad Pennington	1.0	@ Carolina, 12/20/09	Jake Delhomme	1.0
vs. Philadelphia, 10/2/05	Donovan McNabb .	1.0	vs. NY Giants, 1/3/10	Eli Manning	1.0
vs. Washington, 10/16/05	Mark Brunell	3.0	vs. Dallas, 1/17/10*	Tony Romo	1.0
@ Buffalo, 11/13/05	Kelly Holcomb	1.0	Total		75.0
	J.P. Losman	1.0	*playoffs		
vs. New England, 11/27/05	Tom Brady	1.0			
@ Dallas, 12/11/05	Drew Bledsoe	2.0	ALLEN'S TOUCHDOWNS		
vs. San Diego, 12/24/05	Drew Brees	1.0	GAME		PLAY
vs. Cincinnati, 9/10/06	Carson Palmer	1.0	vs. San Diego, 12/2/07	2 pass from D). Huard
@ Arizona, 10/8/06	Matt Leinart	1.0	@ Detroit, 12/23/07	1 pass from D). Huard
@ San Diego, 10/22/06	Phillip Rivers	1.0	@ St. Louis, 10/11/09	52 fumbl	e return
@ St. Louis, 11/5/06	Marc Bulger	2.0	Total		3
@ Miami, 11/12/06	Joey Harrington	1.0			
vs. Denver, 11/23/06			ALLEN'S SAFETIES		
@ Oakland, 12/23/06	Andrew Walter	1.0	GAME		PLAY
vs. Minnesota, 9/23/07	Kelly Holcomb	2.0	vs. Detroit, 10/12/08	sacked Orlovsky in e	nd zone
vs. Jacksonville, 10/7/07	David Garrard	1.5	vs. Green Bay, 11/9/08	sacked Rodgers in e	nd zone
vs. Cincinnati, 10/14/07	Carson Palmer	2.5	vs. Green Bay, 10/5/09	sacked Rodgers in e	nd zone
@ Oakland, 10/21/07	Daunte Culpepper .	2.0	Total	·	3*
vs. Green Bay, 11/4/07	Brett Favre	0.5			
vs. Denver, 11/11/07	Jay Cutler	1.0	* Franchise Record		
vs. San Diego, 12/2/07					
@ Detroit, 12/23/07					
@ NY Jets, 12/30/07	Kellen Clemens	2.0			
vs. Indianapolis, 9/14/08	Peyton Manning	1.0			
vs. Carolina, 9/21/08	Jake Delhomme	1.0			
,					



GAMES/STARTS (regular season, playoffs) 2009 (PS). Total- 0/0.

- · Spent entire rookie season on Vikings practice squad.
- Tied University of Montana single-season tackles record as a senior with 129.

OFF THE FIELD Active with several Vikings community outreach efforts during rookie season including the Twin Cities United Way 'Caring Connection'...Majored in business administration...His uncles, Dave Manovich (1971-73) and Pat Sullivan (1976-79), both played football at Montana.

PRO Spent entire 2009 season on Vikings practice squad... Signed as a rookie free agent on 4/27/09.

2009 Member of Vikings practice squad for all 17 regular season weeks and through playoffs...Joined fellow rookie free agents RB lan Johnson and DT Tremaine Johnson as season-long practice squad players for the Vikings...Signed as rookie free agent following 2009 Draft...Waived by Vikings on September 5 following preseason and signed to practice squad on September 6.

COLLEGE Two-time winner of Montana's Steve Carlson Award, given to the Grizzlies' MVP, as voted on by his teammates...His 313 career tackles rank 5th in school history...Did not miss a start from his sophomore to senior season, starting 40 games in a row...UM's team captain on defense in 2008 and led team with 129 tackles, tying Montana's single-season mark and ranking 8th in Big Sky Conference history...Consensus FCS All-American selection and was named to the All-Big Sky Team for the 3rd season in a row...Won Montana's Golden Helmet Award 2 years in a row, an award given annually to the player recognized as the team's hardest hitter...First-Team All-Big Sky Conference for the 2nd year in a row as a junior and was tabbed All-America honorable mention by the Sports Network and named to the College Sporting News "Fab 50" team...Had a breakout sophomore season in 2006, starting all 14 games and was Montana's 4th leading tackler with 92 stops...First-Team All-Big Sky selection at SS and on special teams...Played in 5 games as a redshirt freshman, missing most of the last half of the season with an injury...Redshirted as a freshman.

PREP Earned 8 total letters at Butte (MT) High in football, basketball and track...Team captain in football and basketball...

Tabbed team MVP on offense and defense in football as a senior, when he was 1st team All-State pick at S and an honorable mention choice at RB...Honorable mention all-state pick as a junior.

HEISMAN HOPEFULS

The Vikings running back group has a pair of players who were Heisman Trophy runners-up and are coached by a 3rd-place finisher. The newest addition to the position group, rookie Toby Gerhart from Stanford, finished 2nd to Alabama RB Mark Ingram in the 2009 Heisman voting in the closest vote in the history of the award. In 2004, Adrian Peterson was runner-up to USC 0B Matt Leinart. Peterson became the highest finisher by a freshman in the history of the award. The players are instructed daily by Eric Bieniemy, who finished 3rd in the 1990 Heisman balloting behind winner Ty Detmer and runner-up Raghib Ismail. Other Vikings in team history who took home the Heisman trophy include RB Herschel Walker, who won the 1982 honor for his standout performance at Georgia, and OB Gino Torretta, who claimed the 1992 Heisman.

VIKINGS IN THE HEISMAN VOTING

- 2009......1) Mark Ingram, Alabama (1,304 pts); 2) Toby Gerhart, Stanford (1,276)
- 2004......1) Matt Leinart, USC (1,325 pts); 2) Adrian Peterson, Oklahoma (997)
- 1990.......1) Ty Detmer, BYU (1,482 pts); 2) Raghib Ismail, Notre Dame (1,177); Eric Bieniemy, Colorado (798)







The Vikings RBs are well represented in Heisman history with a pair of runners-up in the balloting and are coached by 1990 3rdplace finisher Eric Bieniemy.



BERNARD BERRIAN

WIDE RECEIVER

Height: 6-1 Weight: 185 DOB: 12-27-80

College: Fresno State
Acquired: FA (Chi) for 2008

NFL Season: 7 Vikings Season: 3 **87**

GAMES/STARTS (regular season, playoffs) 2004 (16/1-Chi.), 2005 (11/2, 1/0-Chi.), 2006 (15/14, 3/3-Chi.), 2007 (16/15-Chi.), 2008 (16/14, 1/1), 2009 (16/15, 2/2). **Total**- 90/61, 7/6 (32/29, 3/3-Minn.; 58/32, 4/3-Chi.).

- Big-play WR set Vikings record and tied NFL mark with 99-yard TD against old teammates vs. Chicago (11/30/08).
- Impacted Vikings in 1st year with the club in 2008, setting a team record with 3 TDs of 80+ yards in a season.
- Both parents are retired from the US Air Force

OFF THE FIELD Majored in communications at Fresno State...Parents, Sallie and Joseph, are retired from the US Air Force where they were jet mechanics...Has a python named Roscoe...Plays drums and is learning piano...Brother, Chris, competed for a berth on US Olympic team as a sprinter...Brother, Tony, was an All-America track athlete at Arizona State, excelling in the 400m...For the past 2 seasons Bernard has donated 500 turkeys for inner-city families as part of his Thanksgiving outreach...Has a daughter, Jayden.

PRO Notched career-high 7 receiving TDs and added a punt return TD in his debut with the Vikings in 2008...Caught TD passes of 99 and 86 yards and had an 82-yard punt return TD, setting a team record for most 80+ yard TDs in a season...Recorded career-best 4 games with 100+ receiving yards in 2008...One of the highest-regarded free agents in the NFL 2008 class, signed by Vikings on 3/2/08 and targeted as a priority entering the free agency period...Started 1st career game and caught 1st NFL pass against the Vikings at the Metrodome (9/26/04)...1s 1 of only 5 players in Bears history with a 100-yard receiving game in the playoffs when he had 105 vs. Seattle (1/14/07) in Divisional Playoff game en route to Super Bowl...Caught 1st career TD on a 49-yard pass vs. San Francisco (10/31/04)...Originally entered the NFL as a 3/d-round pick by Chicago, #78 overall in 2004.

HONORS NFC Special Teams Player of the Week vs. Atlanta (12/18/05).

2009 Ranked 3rd on team with 618 receiving yards...Caught 55 passes, the 2nd-highest total of his career behind his 71 in 2007...Led team in NFC Championship game at New Orleans (1/24/10) with 9 catches for 102 yards, the 14th time in team playoff history a Vikings player broke the 100-yard receiving mark...His 9 receptions in NFC Championship game were his career playoff high...Ranks tied for 3rd in Vikings history for catches in a playoff game with 9...Caught 4 TDs in a 7-game span during the middle of the season...The Vikings won all 4 games when Berrian had a TD catch...Helped Vikings match an NFL record by having 6 players catch 40+ passes during the regular season...Caught Brett Favre's 4th TD pass of the game at Green Bay (11/1) in his return to Lambeau Field.

2008 Delivered on expectations of giving the Vikings a big-play threat at WR in his 1st season as a free agent signee with his new club...Tied an NFL record and set Vikings mark with a 99-yard TD catch against his old Bears teammates vs. Chicago (11/30), the play coming on 1st down following a rousing goal-line stand by the Vikings defense...Established new Vikings record for most TDs of 80+ yards with 3- catches of 99 and 86 yards and an 82-yard punt return...In his 1st season with the team, holds the longest and 3rd-longest catches in team history and the 3rd-

BURNED BY BERNARD

Bernard Berrian lived up to the billing as a big-play WR as a free agent pickup by the Vikings in 2008. Berrian now owns the Vikings longest and 3rd-longest receptions in team history.

BERRIAN'S LONGEST RECEPTIONS	
GAME	YARDS
vs. Chicago, 11/30/08	
vs. Detroit, 10/12/08	86t
vs. Seattle, 1/14/07*	68t
vs. Buffalo, 10/8/06	62
@ Oakland, 11/11/07	59t
vs. Houston, 11/2/08	55
vs. NY Giants, 12/28/08	54t
@ Green Bay, 12/25/05	54
*playoffs	

longest punt return...Broke the 100-yard mark 4 times during the season with the team going 4-0 in those games...Led the NFL with an average of 20.1 yards per catch...Set career highs with 7 TD catches and 964 yards...Broke the 100-yard mark in 3 games that Adrian Peterson also ran for 100 yards- vs. Detroit (10/12), vs. Houston (11/2) and vs. Chicago (11/30).

2007 Posted then-career-best 71 receptions and career-high 951 yards...Played in all 16 games and started career-high 15... Caught 9 passes, his career high, at Seattle (11/18/07)...Led Bears in catches 10 times during the season and in receiving yards 8 times on the year...Ranked 13th in Bears single-season history with 951 yards...His 71 catches were the most by a Bear since 2002...Had 3rd career regular-season 100-yard game with 108 yards at Seattle (11/18/07)...Caught a pass in all 16 games....Had 75+ yards in 6 games on the season...Tied for team-high with 6 catches of 25+ yards.

2006 Notched career-high 6 TD catches in regular season and added 2 more in playoffs...Started for Bears in Super Bowl XLI against Indianapolis, the 1st trip to the title game for the club since the 1985 team won Super Bowl XX with Vikings defensive coordinator Leslie Frazier starting at CB...Averaged career-high 15.2 yards per catch in regular season and upped that average to 16.3 during the playoffs...Notched regular-season career-high on a 62-yard actch vs. Buffalo (10/8/06) and posted a 68-yard TD in playoffs vs. Seattle (1/14/07) in Divisional Round game...Became only the 5th Bears player to have a 100-yard receiving game in the playoffs with 105 vs. Seattle (1/14/07)...Tied for team lead with 6 TD receptions during regular season.

2005 Led Bears with an 18.9 average on 13 catches...Led NFL in receiving average among players with 10+ catches...Ranked 3rd on team with 246 receiving yards...Saw 1st career playoff action vs. Carolina (1/15/06) in Divisional Round...Named NFC Special Teams Player of the Week for performance vs. Atlanta (12/18) for his punt-return prowess, including a 24-yard return... Had a career-best 37-yard rush.

2004 Saw time in all 16 games and started 1st career game at Minnesota (12/5/04), catching 1st career pass against the Vikings in the Metrodome...Caught 1st career TD, hauling in

SUPER MEN

The Vikings have several players and coaches who have been to the NFL's pinnacle game in recent years. Bernard Berrian played a big role in getting Chicago to the top of the NFC, catching 10 passes for 190 yards and 2 TDs during the NFC Divisional playoff win vs. Seattle and the NFC Championship game victory over New Orleans. Berrian caught a 68-yard score against the Seahawks and hauled in a 33-yard TD vs. New Orleans.

VIKINGS WITH SUPER BOWL EXPERIENCE
PARTICIPANT, TEAMSUPER BOWL
Leslie Frazier, Chicago (player)XX vs. New England
Jimmie Johnson, Washington (player, IR)XXVI vs. Buffalo
Eric Bieniemy, San Diego (player)XXIX vs. San Francisco
Brett Favre, Green Bay (player) XXXI vs. New England
Brett Favre, Green Bay (player)XXXII vs. Denver
Ryan Longwell, Green Bay (player)XXXII vs. Denver
Fred Pagac, Oakland (coach)XXXVII vs. Tampa Bay
Brad Childress, Philadelphia (coach) XXXIX vs. New England
Greg Lewis, Philadelphia (player) XXXIX vs. New England
Lito Sheppard, Philadelphia (player) XXXIX vs. New England
Steve Hutchinson, Seattle (player)XL vs. Pittsburgh
Leslie Frazier, Indianapolis (coach)XLI vs. Chicago
Diron Reynolds, Indianapolis (coach)XLI vs. Chicago

a 49-yard strike from fellow rookie QB Craig Krenzel vs. San Francisco (10/31/04)...Caught 2nd career TD on a 35-yard pass from Krenzel the following week at NY Giants (1177)...Caught a pass in 12 of the 16 games he played in...Saw 1st game action of career in season opener vs. Detroit (9/12)...Returned 17 kickoffs with a long of 41 to rank 2nd on the team...Was a 3rd-round pick by 1st-year head coach Lovie Smith.

Bernard Berrian, Chicago (player) XLI vs. Indianapolis

COLLEGE Left Fresno State as one of the most dynamic players in school history...Named 1st-Team All-Western Athletic Conference as a redshirt senior and as a junior, while earning 2nd-team honors as a sophomore...Sidelined for original senior year after suffering season-ending knee injury against Wisconsin in season opener...Named All-American by AFCA as a junior

DEEP IMPACT

In his 1st season with the Vikings, WR Bernard Berrian etched his name througout the team record book based on his bigplay ability. Berrian teamed with RB Adrian Peterson to make the Vikings difficult to defend on the ground and through the air. A threat to score from anywhere on the field, he tied an NFL record with a 99-yard TD against his old Bears teammates and scored on an 82-yard punt return at Arizona.

VIKINGS LONGEST RECEPTIONS	
PLAYER, GAME	YARDS
Bernard Berrian, vs. Chicago, 11/30/08	99t
Charley Ferguson, vs. Chicago, 11/11/62	89t
Bernard Berrian, vs. Detroit, 10/12/08	86t
VIKINGS LONGEST PUNT RETURNS	
PLAYER	YARDS
Charlie West, vs. Washington, 11/3/68	98t
Nate Burleson, @ Indianapolis, 11/8/04	
Bernard Berrian, @ Arizona, 12/14/08	82t
MOST VIKINGS 100-YD RUSHER/100-YD F	RECEIVER GAMES
PLAYERS, SEASON	100/100 GAMES
Robert Smith & Randy Moss, 2000	5
Bernard Berrian & Adrian Peterson, 2008	3

when he caught 13 TD passes and set WAC record with 2,776 all-purpose yards...Set school record with 25 TD catches and was 2nd in FSU record book with 199 receptions...Set school record for punt returns (99), PR return yards (1,144) and PR TDs (3)... Established new school mark for all-purpose yards at 5,828...Set FSU mark for career kickoff returns (68), was 3rd in KR yards (1,571) and scored 1 TD.

PREP Standout at Atwater High in California...Helped team post a 13-1 mark as a senior and named *Modesto Bee* Player of the Year.

BERRIAN'S NFL TOTALS

BERRIAN 5 NFL TOTALS												
			RECE	IVING				RU	ISHING			
Year (GP/GS	No.	Yds.	Avg.	Lg	TD	No	Yds	Avg	Lg	TD	
2004 (Chi)	16/1	15	225	15.0	49t	2	8	28	3.5	25	0	
2005 (Chi)	11/2	13	246	18.9	54	0	2	31	15.5	37	0	
Playoffs	1/0	5	68	13.6	17	0	0	0	0.0	0	0	
2006 (Chi)	15/14	51	775	15.2	62	6	2	5	2.5	5	0	
Playoffs	3/3	14	228	16.3	68t	2	0	0	0.0	0	0	
2007 (Chi)	16/15	71	951	13.4	59t	5	0	0	0.0	0	0	
2008 (Minn)	16/14	48	964	20.1	99t	7	4	26	6.5	14	0	
Playoffs	1/1	2	36	18.0	27	0	0	0	0.0	0	0	
2009 (Minn)	16/15	55	618	11.2	40	4	0	0	0.0	0	0	
Playoffs	2/2	12	134	11.2	30	0	0	0	0.0	0	0	
Total	90/61	253	3,779	14.9	99t	24	16	90	5.6	37	0	
Playoffs	7/6	<i>33</i>	466	14.1	68t	2	0	0	0.0	0	0	
	KI	CKOFF R	ETURNS			PUN	IT RETURN	NS				
Year No.	Yds	Avg.	Lg	TD		PR	FC	Yds	Avg	Lg	TD	
200417	385	22.6	41	0		2	2	10	5.0	12	0	
20050	0	0.0	0	0		8	3	69	8.6	24	0	
20060	0	0.0	0	0		2	0	7	3.5	7	0	
20080	0	0.0	0	0		7	5	114	16.3	82t	1	
20090	0	0.0	0	0		2	0	13	6.5	8	0	
Total 17	385	22.6	41	0		21	10	213	10.2	82t	1	

SINGLE-GAME CAREER HIGHS

Receptions9
Receiving Yards131vs. Detroit, 10/12/08
Long Catch
TD Catch124 times, last vs. Seattle, 11/22/09
Rushing Attempts2vs. Minnesota, 11/5/04; vs. Houston, 12/19/04; vs. Atlanta, 12/18/05; @ Jacksonville, 11/23/08
Rushing Yards31vs. Atlanta, 12/18/05
Long Rush37vs. Atlanta, 12/18/05
Kickoff Returns
Kickoff Return Yards120@ Minnesota, 9/26/04
Long Kickoff Return41@ Minnesota, 9/26/04
Punt Returns
Long Punt Return

BERRIAN'S TOUCHDOWN PASSERS (including playoff:	s)
QB	TDs
Rex Grossman	10
Gus Frerotte	5
Brett Favre	
Tarvaris Jackson	2
Brian Griese	2
Craig Krenzel	2
Adrian Peterson	1

BERRIAN'S 100-YARD GAMES	
Game	Yards
vs. Seattle, 10/1/06	108
@ New England, 11/26/06	104
vs. Seattle, 1/14/07*	105
@ Seattle, 11/18/07	102
@ New Orleans, 10/6/08	110
vs. Detroit, 10/12/08	131
vs. Houston, 11/2/08	104
vs. Chicago, 11/30/08	122
@ New Orleans, 1/24/10*	102
*playoffs	

BERRIAN'S CAREER GAME-BY-GAME (*starts)

RECEIVING

2004 Opponent	No	Yds	Avg.	Lg	TD	
9/12Detroit	0	0	0.0	0	0	
9/19@ Green Bay	0	0	0.0	0	0	
9/26@ Minnesota	2	12	6.0	8	0	
10/3Philadelphia	0	0	0.0	0	0	
10/17Washington	1	6	6.0	6	0	
10/24@ Tampa Bay	1	14	14.0	14	0	
10/31San Francisco	1	49	49.0	49t	1	
11/7@ NY Giants	1	35	35.0	35t	1	
11/14@ Tennessee	1	8	8.0	8	0	
11/21Indianapolis	1	17	17.0	17	0	
11/25@ Dallas	1	3	3.0	3	0	
12/5Minnesota*	0	0	0.0	0	0	

BERRIAN'S TOUCHDOWNS

10.00 5	- 1
vs. San Francisco, 10/31/04 49 pass from C. Krer	zel
@ NY Giants, 11/7/04 35 pass from C. Krer	zel
@ Green Bay, 9/10/0649 pass from R. Grossn	ıan
vs. Detroit, 9/17/0641 pass from R. Grossn	ıan
vs. Seattle, 10/1/0640 pass from R. Grossn	ıan
vs. Buffalo, 10/8/068 pass from R. Grossn	ıan
@ St. Louis, 12/11/0634 pass from R. Grossn	ıan
@ Detroit, 12/24/0613 pass from R. Grossn	ıan
vs. Seattle, 1/4/07*68 pass from R. Grossn	ıan
vs. New Orleans, 1/21/07*33 pass from R. Grossn	ıan
vs. Minnesota, 10/14/0739 pass from B. Gri	ese
@ Oakland, 11/11/0759 pass from R. Grossn	ıan
vs. Denver, 11/25/073 pass from R. Grossn	ıan
@ Washington, 12/6/0717 pass from B. Gri	ese
vs. New Orleans, 12/30/079 pass from A. Peters	son
@ New Orleans, 10/6/0833 pass from G. Frero	tte
vs. Detroit, 10/12/0886 pass from G. Frero	tte
@ Chicago, 10/19/085 pass from G. Frero	tte
vs. Houston, 11/2/0849 pass from G. Frero	tte
vs. Chicago, 11/30/0899 pass from G. Frero	tte
@ Arizona, 12/14/0882 punt retu	rn,
41 pass from T. Jack	son
vs. NY Giants, 12/28/08 54 pass from T. Jacks	son
vs. Green Bay, 10/5/0931 pass from B. Fa	vre
vs. Baltimore, 10/18/094 pass from B. Fa	vre
@ Green Bay, 11/1/0916 pass from B. Fa	vre
vs. Seattle, 11/22/093 pass from B. Fa	vre
*playoffs	

12/12@ Jacksonville	2	46	23.0	38	0
12/19Houston	1	9	9.0	9	0
12/26@ Detroit	1	3	3.0	3	0
1/2/05Green Bay	2	23	11.5	17	0
Total	15	225	15.0	49t	2
2005 Opponent	No	Yds	Avg.	Lg	TD
9/11Washington	1	9	9.0	9	0
9/18Detroit	0	0	0.0	0	0
9/25Cincinnati	0	0	0.0	0	0
10/9@ Cleveland	0	0	0.0	0	0
10/16Minnesota	0	0	0.0	0	0
10/23Baltimore	2	15	7.5	8	0
10/30@ Detroit	in	active			
11/6@ New Orleans	in	active			

11/13San Francisco	in	nantivo				2008					
		nactive					2	20	10.7	0.4	0
11/20Carolina		active		•	•	9/8@ Green Bay*	3	38	12.7	24	0
11/27@ Tampa Bay	0	0	0.0	0	0	9/14Indianapolis*	0	0	0.0	0	0
12/4Green Bay*	3	59	19.7	34	0	9/21Carolina*	3	79	26.3	48	0
12/11@ Pittsburgh	1	43	43.0	43	0	9/28@ Tennessee*	5	78	15.6	28	0
12/18Atlanta	2	20	10.0	12	0	10/6@ New Orleans	6	110	18.3	36	1
12/25@ Green Bay	3	93	31.0	54	0	10/12Detroit*	5	131	26.2	86t	1
1/1/06@ Minnesota*	1	7	7.0	7	0	10/19@ Chicago*	6	81	13.5	34	1
Total	13	246	18.9	54	0	11/2Houston*	2	104	52.0	55	1
PLAYOFFS						11/9Green Bay*	0	0	0.0	0	0
1/15/06Carolina	5	68	13.6	17	0	11/16@ Tampa Bay	3	46	15.3	19	0
						11/23@ Jacksonville*	1	6	6.0	6	0
2006 Opponent	No	Yds	Avg.	Lg	TD	11/30Chicago*	4	122	30.5	99t	1
9/10@ Green Bay*	1	49	49.0	49t	1	12/7@ Detroit*	3	29	9.7	16	0
9/17Detroit*	5	89	17.8	41t	1	12/14@ Arizona*	1	41	41.0	41t	1
9/24@ Minnesota*	6	70	11.7	21	0	12/21Atlanta*	2	18	9.0	10	0
10/1Seattle	3	108	36.0	46	1	12/28NY Giants*	4	81	20.3	54t	1
10/8Buffalo*	4	97	24.3	62	1	Total	48	964	20.1	99t	7
10/16@ Arizona*	2	31	15.5	16	0	PLAYOFFS					
10/29San Francisco*	5	41	8.2	15	0	1/4/09Philadelphia	2	36	18.0	27	0
11/5Miami*	1	10	10.0	10	0						
11/12@ NY Giants	in	active				2009					
11/19@ NY Jets*	0	0	0.0	0	0	9/13@ Cleveland*	0	0	0.0	0	0
11/26@ New England*	5	104	20.8	47	0	9/20@ Detroit*	6	46	7.7	11	0
12/3Minnesota*	4	21	5.3	10	0	9/27San Francisco*	4	56	14.0	36	0
12/11@ St. Louis*	3	62	20.7	34t	1	10/5Green Bay*	6	75	12.5	31t	1
12/17Tampa Bay*	6	33	5.5	11	0	10/11@ St. Louis*	3	39	13.0	19	0
12/24@ Detroit*	5	43	8.6	13t	1	10/18Baltimore	3	18	6.0	8	1
12/31Green Bay*	1	17	17.0	17	0	10/25@ Pittsburgh*	2	18	9.0	11	0
Total	51	775	15.2	62	6	11/1@ Green Bay*	3	47	15.7	19	1
PLAYOFFS	01	110	10.2	UL.	·	11/15Detroit*	3	22	7.3	12	0
1/14/07Seattle*	5	105	21	68t	1	11/22Seattle*	2	11	5.5	8	1
1/21/07New Orleans*	5	85	17	33t	1	11/29Chicago*	6	74	12.3	27	0
2/4/07Indianapolis*	4	38	9.5	14	0	12/6@ Arizona*	5	36	7.2	13	0
Total	14	288	16.3	68t	2	12/13Cincinnati*	4	43	10.8	19	0
Total	14	200	10.3	UOL	2			25	8.3	17	0
0007 0	N-	V-I-	A	1	TD	12/20@ Carolina*	3				
2007 Opponent	No	Yds	Avg.	Lg	TD	12/28@ Chicago*	3	58	19.3	38	0
9/9@ San Diego*	5	83	16.6	21	0	1/3/10NY Giants*	2	50	25.0	40	0
9/16Kansas City*	5	65	13.0	21	0	Total	55	618	11.2	40	4
9/23Dallas*	6	73	12.2	17	0	PLAYOFFS					
9/30@ Detroit*	8	99	12.4	26	0	1/17/10Dallas*	3	32	10.7	17	0
10/7@ Green Bay*	1	10	10.0	10	0	1/24/10@ New Orleans*	9	102	11.3	30	0
10/14Minnesota*	5	78	15.6	39t	1						
10/21@ Philadelphia*	4	65	16.3	25	0						
10/28Detroit*	4	45	11.3	16	0						
11/11@ Oakland*	4	89	22.3	59t	1						
11/18@ Seattle	9	102	11.3	23	0						
11/25Denver*	3	24	8.0	12	1						
12/2NY Giants*	3	59	19.7	50	0						
12/6@ Washington*	7	91	13.0	35	1						
12/17@ Minnesota*	2	23	11.5	15	0						
12/23Green Bay*	2	17	8.5	14	0						
12/30New Orleans*	3	28	9.3	18	1						
Total	71	951	13.4	59t	5						



TAYE BIDDLE

WIDE RECEIVER

Height: 6-1 Weight: 185

DOB: 2-27-83
College: Mississippi
Acquired: FA for 2010
NFL Season: 2

Vikings Season: 1

15

GAMES/STARTS (regular season, playoffs) 2006 (2/0-Car.), 2007 (PS-TB), 2008 (0/0-NYG). **Total-** 2/0 (2/0-Car.).

- Veteran WR has spent time with several NFL teams, playing in a pair of games with Carolina in 2006.
- Led the fledgling UFL in receiving during 2009, helping the Florida Tuskers advance to the title game.

OFF THE FIELD Majored in criminal justice at Ole Miss.... Was a 2-sport star at Mississippi, earning All-America honors in track as a member of the 4x100 relay team in 2002...Cousin of Indianapolis Colts DB Jerraud Powers...Given name is RaTavious, but goes by Taye....Hosts football and skills camps in his hometown of Decatur. AL.

PRO Worked his way back to an NFL roster after playing in the UFL during the 2009 season...Has a pair of career games played under his belt with Carolina in 2006...Entered the NFL as a rookie free agent with Carolina in 2006.

2009 Spent season with UFL's Florida Tuskers...Led UFL with 30 catches and 525 yards...Caught passes from former Vikings QB Brooks Bollinger with the Tuskers...Went to training camp with NY Giants before his release on 8/31.

2008 Moved from practice squad to active roster for 1 game with NY Giants but was inactive for game vs. Seattle (10/5)... Spent 14 weeks during the regular season and the 1 playoff week on the Giants practice squad...Joined Giants practice squad on 9/8...Signed to Giants active roster on 9/24 and was inactive for

DECEMBLE

game vs. Seattle (10/5)...Waived by Giants on 10/6 and signed to practice squad on 10/7...Spent 2008 preseason with Detroit, signing with Lions on 7/28 and waived on 8/19...Spent offseason with Tampa Bay before his release on 7/26.

2007 Spent entire season on Tampa Bay practice squad... Claimed off waivers by Bucs on 9/2/07 after his release by Carolina on 9/1/07...Released by Tampa Bay on 9/4 and signed to Buccaneer's practice squad on 9/6.

2006 Spent his rookie season with Panthers, moving between practice squad and active roster...Saw game action in 2 contests...Spent preseason with Panthers before being waived on 9/2/06 and signed to practice squad on 9/3...Moved to Panthers active roster on 11/24...Played in 1st NFL game vs. NY Giants, catching 2 passes for 31 yards...Caught a pass and returned a pair of punts for 11 yards the following week vs. Pittsburgh (12/17)...Entered the NFL as a rookie free agent with Carolina on 5/5/06

COLLEGE Played in 48 career games at Ole Miss, starting 18...Caught 90 passes for 1,512 yards in collegiate career, including 35 as a senior...Earned track and field All-America honors as a member of the 4x100 relay team that set the Ole Miss school record at 39.56 seconds...Competed in indoor and outdoor track for the Rebels, lettering 3 times in track...Teammates at Ole Miss with Vikings S Jamarca Sanford.

PREP All-State player at Decatur (AL) High School.

DUNT DETUDNO

BIDDLE'S NFL TOTALS

			NEUE	IVING			FUNI NETURNO					
Year	GP/GS	No.	Yds.	Avg.	Lg	TD	No	FC	Yds	Avg	Lg	TD
2006 (Car).	2/0	3	37	12.3	22	0	2	1	11	5.5	11	0

PP&K THE VIKINGS WAY

Building football skills and keeping kids involved in an active lifestyle makes Punt, Pass and Kick one of the Vikings longest-standing and most popular events. Every year, kids from across the Upper Midwest compete in local events with the hope of advancing to Mall of America Field for a chance to compete nationally

Punt, Pass and Kick was established in 1961, just like the Vikings. The competition is the oldest youth football activity sponsored by the NFL. The PPK program is a national skills competition for boys and girls between the ages of 6 and 15 to compete separately against their neers.

Girls and boys in five separate age divisions (6-7, 8-9, 10-11, 12-13, and 14-15) compete against each other in punting, passing and place kicking in a fun and engaging forum. The PPK program is free – both to organizers who host a local competition and to every youngster who wants to participate!

With more than three million boys and girls from around the country taking part in PPK competitions every year from July through January, it is one of the world's largest youth sports participation programs.

Vikings rookie LB Nate Triplett competed in a regional PP&K event before a Vikings game as a 12-year-old and still remembers it as one of his fondest memories. "I had a pretty good punt but my kicks were pretty awful," Triplett said. "It's a great event and something we always took a lot of pride in as kids."



Vikings kicker Mike Mercer shows a youngster the ropes as part of the Punt, Pass and Kick program in 1962.



JASPER BRINKLEY

Height: 6-1 Weight: 252

Acquired: D5 (#150) for 2009

Vikings Season: 2

GAMES/STARTS (regular season, playoffs) 2009 (16/4, 2/0). Total- 16/4, 2/0.

- . Stepped in to start at MLB as a rookie in final 4 regular season games of 2009 for injured E.J. Henderson. Saw extensive playing time in both of the Vikings playoff games.
- · Played with his twin brother, Casper, at South Carolina.

OFF THE FIELD Majored in African-American studies at South Carolina...Played with twin brother, Casper, at USC... Casper signed as a rookie free agent in 2007 with Carolina Panthers and spent 13 weeks in 2008 on Panthers practice squad...Teammates with Sidney Rice at South Carolina...Enjoys working on cars and fishing in his free time...Has participated in a football camp in his hometown and worked with Relay For Life and Habitat For Humanity...Aspires to career in high school coaching when his playing days are over.

PRO Took over as starter at MLB after E.J. Henderson was injured for the final 4 games of the regular season and saw significant playing time in both playoff games...Part of a talented Vikings 2009 rookie class that saw all 5 members start a game during the season...Acquired after trade up with Washington to move from #158 to #150 to make the selection...The only LB drafted by the Vikings in 2009 and 1 of 3 defensive players selected...One of 4 SEC players drafted by the Vikings, joining collegiate rivals Percy Harvin (Florida), Asher Allen (Georgia) and Jamarca Sanford (Mississippi)...Part of 7 South Carolina Gamecocks drafted in 2009, the most players by any SEC squad...Was the 2nd USC player drafted by the Vikings in the past 3 drafts, joining WR Sidney Rice in 2007.

2009 Started final 4 games of regular season and saw action in both playoff games...Played in all 16 games, a regular on special teams in the opening 12 games of the season...Had back-to-back 10-tackle games at Carolina (12/20) and at Chicago (12/28) in prime-time games...Started 1st career game vs. Cincinnati (12/13)...Saw action in 1st career playoff game vs. Dallas (1/17/10) in the NFC Divisional Round game, helping limit the high-powered Cowboys offense to 3 points in the game, a Vikings record for fewest points allowed in a playoff game...Played in first NFC Championship game at New Orleans (1/24/10), holding the NFL's #1 ranked offense to 257 total yards in the game... Notched 12 tackles on special teams with a season-best 3 vs. Baltimore (10/18).

COLLEGE Started all 30 games he played at South Carolina... Earned 2nd-Team All-SEC honors as a senior when he ranked 3rd on team in tackles...Wrapped up college career with 11 tackles against Iowa in Outback Bowl...Entered 2007 highly touted as a preseason All-SEC choice and on the watch list for several national awards...Played in only 4 games in 2007 before suffering knee injury that ended season... Made immediate impact for the Gamecock defense in 2006 in his 1st season on campus after transferring from Georgia Military College...Spent 2004 and 2005 at Georgia Military College... Was honored as the team MVP in both seasons.

PREP Earned All-State honors at Thomson High in Thomson, GA...Standout basketball and baseball player.

BRINKLEY'S NEL TOTALS

			Tackles						Special			
Year	GP/GS	Solo	Asst.	Total	Sacks	INTs	PBU	TFL	QBH	FF/FR	Teams	
2009 (Minn)	16/4	25	7	32	0.0	0	0	1.0	3	0/0	12	
Playoffs	2/0	8	2	10	0.0	0	0	1.0	0	0/0	1	
Totals	16/4	25	7	32	0.0	0	0	1.0	3	0/0	12	
Playoffs	2/0	8	2	10	0.0	0	0	1.0	0	0/0	1	

SINGLE-GAME CAREER HIGHS

Tackles	10	@ Carolina, 12/20/09; @ Chicago, 12/28/09
Tackle For Loss	1	@ Carolina, 12/20/09
QB Hurries	2	vs. NY Giants, 1/3/10
Special Teams Tackles	3	vs. Baltimore, 10/18/09



PATRICK BROWN

TACKLE

Height: 6-5 Weight: 310 **DOB:** 12-25-86

College: Central Florida Acauired: FA for 2009 NFL Season: 1

GAMES/STARTS (regular season, playoffs) 2009 (PS), Total- 0/0.

- · Spent final 13 weeks and playoffs on Vikings practice squad
- · Played at UCF under former Vikings defensive coordinator George O'Leary.

OFF THE FIELD Earned degree in communications with a minor in marketing from Central Florida...Active with Vikings community relations efforts to promote heart health, a cause close to him after he underwent heart surgery as a child.

PRO Will compete for roster spot on Vikings line in 2010... Spent final 13 weeks of 2009 regular season and the playoffs on the Vikings practice squad...Originally signed as a rookie free agent by Carolina in 2009.

2009 Spent time on Vikings practice squad learning from seasoned veterans...Joined Vikings on 9/29, signing with practice squad for final 13 weeks of the regular season and throughout the playoffs...Was with New England's practice squad for 2 weeks to open the regular season...Waived by Carolina at final roster cuts after spending the preseason with the Panthers.

COLLEGE Started 50 straight games at LT for the Golden Knights...Named All-Conference USA 2nd-Team as a senior... Paved the way for RB Kevin Smith to rush for 2,567 yards in 2007, the 2nd-highest total in college football history...Helped UCF win the Conference USA title in 2007 and earn a berth in the Liberty Bowl.

PREP Standout at St. Charles (IL) North High...Named leadership award winner as a senior...Competed in shot put and discus.



CHRIS CLARK

TACKLE

Height: 6-5 Weight: 315

DOB: 10-1-85

College: Southern Mississippi

Acquired: FA for 2008

NFL Season: 1 Vikings Season: 1

GAMES/STARTS (regular season, playoffs) 2008 (PS), 2009 (PS). Total- 0/0.

. Spent the past 2 seasons as a member of the Vikings practice squad and will compete for a roster spot in 2010.

OFF THE FIELD Majored in human resources management at Southern Miss...Married to Stacy.

PRO Spent rookie season on Vikings practice squad in 2008 and returned to the practice squad in 2009...Will compete for spot on Vikings roster in 2010...Began NFL career as a rookie free agent with Tampa Bay for 2008 training camp.

2009 Returned to the Vikings practice squad for the entire 2009 campaign, including playoffs.

2008 Spent final 16 weeks of regular season and playoff week on Vikings practice squad.

COLLEGE Started final 39 consecutive games for Southern Miss...A 1st-Team All-Conference USA choice by league coaches as a senior and 2nd-Team choice by media...Helped team post a 2,000-yard rushing season as a junior and senior...Honored as a 3rd-Team All-Conference USA choice as a junior....Named to Conference USA All-Freshman Team.

PREP Standout in football and track at McDonogh 35 High in New Orleans...Earned All-District honors as a senior in football... Won district and regional titles in shot put and discus as a prep senior...Played in 2002 New Orleans All-Star Game in football... Honor student.



GAMES/STARTS (regular season, playoffs) 2006 (6/3), 2007 (16/16), 2008 (16/14, 1/1), 2009 (16/0, 2/0). **Total**-54/33. 3/1.

- Helped pave the way for Adrian Peterson to set team record and lead NFL with 1,760 rushing yards in 2008.
- Top Vikings reserve across the line, capable of playing all 5 positions.

OFF THE FIELD Earned degree in business management... Took part in Shop With a Viking during holiday season...Brother, Erik, was drafted in 2010 by Washington Redskins.

PRO Made the transition from C in college to RT in the NFL...
Helped the 2007 Vikings rank #1 in the NFL in rushing and set a
team record with 2,634 yards, only the 2nd time in team history
leading the NFL in rushing...Was the 2nd C drafted in 2006 after
Nick Mangold (#29 by N.Y. Jets)...The last C drafted as high
by the Vikings was Dave Huffman, the #43 choice from Notre
Dame in 1979.

2009 Saw time in every game on special teams and stepped in as a reserve on the offensive line...Took over at RT in game at Arrizona (12/6) when rookie starter Phil Loadholt left the game due to injury...Helped Vikings offense at multiple positions in game at St. Louis (10/11).

2008 Regular starter at RT opened 14 regular season games and 1st career playoff game in Wild Card contest vs. Philadelphia (1/4/09)...Paved the way for Adrian Peterson to become the 1st Vikings RB to lead the NFL in rushing and set a team record with 1,760 yards...Helped Peterson set Vikings record by breaking the 100-yard mark 10 times...Helped win NFC North title and ranked

5th in the NFL in rushing offense.

2007 Started all 16 games for the #1-ranked rushing offense in the NFL...Helped Vikings establish team record with 2,634 rushing yards as a team and rank #1 in the NFL for only the 2nd time in team history...Cleared the way for Peterson and Chester Taylor to set team record for rushing yards by a tandem with 2,185 yards...Helped Peterson rank 2nd in the NFL with 1,341 yards and set a Vikings rookie record...Blocked for Peterson's NFL-record 296 rushing yards vs. San Diego (11/4) and his 224-yard day at Chicago (10/14), the only rookie in NFL history with 2 games of 200+ rushing yards in a season...Paved the way for Peterson (6) and Taylor (2) to run for 100+ yards in 8 games... Vikings set a team record with 378 rushing yards vs. San Diego (11/4)...Joined Matt Birk, Steve Hutchinson and Bryant McKinnie as 16-game starters on the line.

2006 Played in 6 games and started the final 3 games at RT... Played in his 1st NFL game when he rotated at RT with Mike Rosenthal vs. Aircona (11/26) as the Vikings snapped a 4-game losing streak...Shared time at RT with Rosenthal at Chicago (12/3) and at Detroit (12/10)...Started his 1st career game when he opened at RT vs. NY Jets (12/17).

COLLEGE Former walk-on went on to be a 1st-team All-Mountain West choice his final 3 years...Played in 49 career games and started the final 44 of his career.

PREP A 2nd-team All-State selection and 1st-team All-City choice as a senior and 2nd-team All-City selection as a junior at Cibola High (Albuquerque, NM)...Played in New Mexico North/South All-Star Game as a senior.



GAMES/STARTS (regular season, playoffs) 2009 (1/0, 0/0). **Total**- 1/0, 0/0.

• The lone Vikings rookie free agent to play in 2009.

OFF THE FIELD Majored in human relations...Father, Tom. was a defensive lineman at Missouri...Avid golfer.

PRO Made NFL debut in game at Arizona (12/6) at RG when Anthony Herrera was forced out of the lineup...Teammates at OU with fellow lineman Phil Loadholt and blocked for Adrian Peterson for the Sooners.

2009 Saw time at RG at Arizona (12/6), his 1st career game action...Was on Vikings practice squad for the opening 4 weeks of the season before being called to the active roster for the final 12 weeks of the regular season and both playoff games... Inactive for 9 games during regular season and both in playoffs... Originally signed with Vikings as a rookie free agent on 4/27/09 following the draft.

COLLEGE Started 43 career games at OU...Helped Sooners to BCS National Championship game against Florida as a senior and set mark as the highest-scoring offense in the modern era of college football...Named Big 12 Offensive Lineman of the Year

as a senior...Blocked for Heisman Trophy winner Sam Bradford as a senior in 2008...Played in 7 games and started 2 as a true freshman in 2005.

PREP A 3-year starter at Fort Collins (CO) High...Named team MVP and offensive player of the year in the Front Range Conference as a senior...Played DT and C in high school.



GAMES/STARTS (regular season, playoffs) 2004 (14/2, 2/0), 2005 (1/0), 2006 (7/7), 2007 (16/3), 2008 (9/2, 1/1), 2009 (16/3, 2/0). **Total**- 63/17, 5/1.

- Has spent time during 2009 and 2010 offseasons commuting from the Twin Cities to Northwestern's Kellogg School of Management working on his MBA degree.
- Hauled in career-best 2 TD passes in 2009, scoring in consecutive games at Green Bay and vs. Detroit.
- Joins college teammate MLB E.J. Henderson as the only Maryland Terrapins ever drafted by the Vikings.

OFF THE FIELD Double-majored, earning bachelor's degrees in business and finance at Maryland...Spent time during past 2 offseasons working on his MBA from Northwestern's Kellogg School of Management, commuting to Chicago for coursework during the week....Visited the Minnesota VA physical therapy clinic and University of Minnesota Amplatz Children's Hospital along with the Vikings Women's Organization...Took part in NFLPA-sponsored education classes in business and finance at the University of Pennsylvania's Wharton School during 2006 offseason...Interested in a career in corporate finance...Married during 2006 offseason, the couple had a daughter, McKenna, in spring 2010.

PRO Enjoyed best season catching the ball in 2009, hauling in a pair of TD passes in consecutive games...Converted 5 straight 3rd-and-1 rushes between 2008 and 2009...Tough-nosed blocker from TE or FB...Had career-long catch on a fake FG play when he caught a shovel pass from holder Chris Kluwe and advanced the ball 27 yards in 2007...Tabbed as the Vikings' starter at FB for the final 7 games of 2006 after season-ending injury to Tony Richardson...Signed contract extension in December 2006... Only the 2nd player from the University of Maryland drafted by the Vikings, joining LB E.J. Henderson...Selected in 7th Round (220th overall) in the 2004 NFL Draft.

2009 Had career-high 2 TD receptions, scoring in consecutive games at Green Bay (11/1) and vs. Detroit (11/15)...Caught season-long 25-yard pass vs. Green Bay (10/5)...Helped Adrian Peterson rush for 1,000+ yards for the 3rd straight season and set a league high and team record with 18 rushing TDs...Played in all 16 regular season games and both playoff contests, starting vs. Green Bay (10/5). vs. Baltimore (10/18) and vs. Detroit (11/15).

2008 Factored into surge in the 2nd half of the season that launched the Vikings into the NFC North title and the Wild Card Playoffs...Was inactive for 6 of opening 7 games of the season but played in 9 of the final 10 with 3 starts...Converted a 1st down in 3rd-and-1 situations on all 4 of his rushing attempts...

Caught season-long 9-yard pass vs. NY Giants (12/28) in game that sealed NFC North crown... Started 1st career playoff game vs. Philadelphia (1/4/09) in Wild Card game along with regular season starts at Jacksonville (11/23) and vs. NY Giants (12/28).

2007 Played in all 16 games and started 3...Tied career high with 7 receptions...Carried the ball vs. Green Bay (9/30) and vs. Detroit (12/2), his 1st career carries...Converted a 1st down on both rushing attempts and 3 of his 7 receptions on the season... Caught a career-long 27-yard pass from Kluwe to convert a fake FG vs. Detroit (12/2)...Helped Vikings set team record with 2,634 rushing yards and ranked #1 in the NFL in rushing...Versatile player who can line up at FB and TE ... Paved the way for Rookie of the Year Adrian Peterson to lead the NFC in rushing, rank 2nd in the NFL and set a Vikings rookie record with 1,341 yards...Peterson's 1,341 yards on the ground were the 2nd-most in Vikings history... Helped Peterson and Chester Taylor set a Vikings record with 2,185 rushing yards as a duo...Helped the Vikings offense jump 10 spots from #23 in the NFL in 2006 to #13 in 2007...Cleared the way for Peterson (6) and Taylor (2) to tie the Vikings record for most 100-yard games in a season with 8...Helped Peterson set an NFL record with 296 rushing yards vs. San Diego (11/4) and set a Vikings team rushing record with 378 yards.

2006 Stepped into starting FB spot after Tony Richardson was lost for the season with arm injury...Started all 7 games he played on the season...Recorded 1st career stats in 2006... Caught 1st career TD on a 3-yard pass from Brad Johnson vs. Arizona (11/26)...Cleared the way for Chester Taylor to post the 4th-highest single-season rushing mark in team history and his career high with 1,214 yards...Helped a pair of runners break the 100-yard mark during the season, paving the way for Taylor to run for 136 yards vs. Arizona (11/26) and Artose Pinner to go for 125 yards at Detroit (12/10)...Pinner amassed his 1st career 100-yard effort against his former Lions teammates...Helped Taylor over the 1,000-yard mark for the season at Chicago (12/3)...Started and played in 1st game at Miami (11/19)...Start at Miami (11/19) was his 1st since 10/31/04 as a rookie...Dressed but did not play vs. Green Bay (11/12)...Inactive for opening 8 games.

2005 Played in lone game of the season at Atlanta (10/2)... Inactive for 15 regular season games.

2004 Played in 14 games, the 3rd-most among Vikings rookies, along with 2 starts... Had a career-high 3 special teams tackles at Green Bay (11/14)...Notched a tackle on special teams vs. Detroit (11/21)...Made 1st career start on Monday Night Football at Philadelphia (9/20)...Also started vs. NY Giants (10/31)...Played in 1st career playoff in Wild Card game at Green Bay (1/9/05)... Played in Divisional Playoff at Philadelphia (1/16/05).

COLLEGE Started 46 of 49 games after moving into the starting lineup during his freshman season...Finished his career with 55 catches for 649 vards and 3 TDs...Stepped aside in final game of 2001 regular season to allow senior Matt Murphy to start the game.

PREP Rated as top TE prospect in state at Central Catholic High in Pittsburgh...Earned All-League honors at DE and TE...Team captain as senior...Competed in shot put on track and field team.

риениис

@ Miami 11/10/06

DUGAN'S NFL TOTALS

		RUS	SHING				REC	EIVING			
Year	GPGS	No.	Yds.	Avg.	Lg	TD	No	Yds	Avg	LG	TD
2004 (Minn)	14/2	0	0	0.0	0	0	0	0	0.0	0	0
Playoffs	2/0	0	0	0.0	0	0	0	0	0.0	0	0
2005 (Minn)	1/0	0	0	0.0	0	0	0	0	0.0	0	0
2006 (Minn)	7/7	0	0	0.0	0	0	7	34	4.9	10	1
2007 (Minn)	16/3	2	7	3.5	4	0	7	57	8.1	27	0
2008 (Minn)	9/2	4	7	1.8	2	0	2	12	6.0	9	0
Playoffs	1/1	0	0	0.0	0	0	0	0	0.0	0	0
2009 (Minn)	16/3	3	7	2.3	5	0	6	52	8.7	25	2
Playoffs	2/0	0	0	0.0	0	0	0	0	0.0	0	0
Total	63/17	9	21	2.3	5	0	22	155	7.0	27	3
Playoffs	5/1	0	0	0.0	0	0	0	0	0.0	0	0

SINGLE-GAME CAREER HIGHS

Pacantions

neceptions		.@ IVIIa1111, 11/19/00
Receiving Yards2	9	.vs. Detroit, 12/2/07
Long Catch2	27	.vs. Detroit, 12/2/07
Receiving TD	.1	.3 times, last vs. Detroit, 11/15/09
Rushing Attempts	.2	.@ Arizona, 12/14/08
Rushing Yards	.5	.@ Cleveland, 9/13/09
Long Rush	.4	.vs. Detroit, 12/2/07

	DUGAN'S TOUCHDOWNS	
	Game	Play
	vs. Arizona, 11/26/06	3 pass from B. Johnson
19	@ Green Bay, 11/1/09	2 pass from B. Favre
	vs. Detroit, 11/15/09	8 pass from B. Favre

DECEMBLE

ENER IS READY-MADE

The Vikings will face the defending Super Bowl champion New Orleans Saints to open the 2010 season. The Vikings have played the defending Super Bowl champs the past 2 seasons. The game at New Orleans will be a rematch of the NFC Championship game from January 24, 2010, at the Superdome. The game at New Orleans will mark the 5th time in Vikings history the team has had a rematch of the NFC Championship game from the previous season. It will be the 2nd time the Vikings have opened the following season against the team they lost to in the NFC Championship game, the last time coming in the 1999 season opener at Atlanta following the 1998 NFC Championship game.

The Vikings will open the season on a Thursday night prime time game for the 1st time in team history. The Vikings have played 10 games on Thursday nights but have not opened the season in a Thursday night showcase game. The 1st Vikings Thursday night game was a 21-10 win at Dallas on 10/26/78. The next Thursday nighter was on 9/16/82 at Buffalo, a 23-22 loss to the Bills. The game was also the last for the Vikings for over 2 months as part of the 1982 NFL players strike. The 1982 team did not return to the field until an 11/21/82 game against Green Bay in Milwaukee. Opening the season in prime time is nothing new to the Vikings though. Brad Childress' 1st career game as head coach came on Monday Night Football at Washington on 9/11/06 and he opened the 2008 season at Green Bay on 9/8/08 in a Monday Nighter.

CHASING THE CHAMPIONS- THE VIKINGS FACING THE PREVIOUS SUPER BOWL TEAMS

2010- Super Bowl XLIV Champions New Orleans (9/9/10 at New Orleans)

2009- Super Bowl XLIII Champions Pittsburgh (L 17-27, at Pittsburgh), NFC Champion Arizona (L 17-30 at Arizona)

2001- Super Bowl XXXV Champions Baltimore (L 3-19, at Baltimore), NFC Champion NY Giants (W 28-19 at Metrodome)

1999- Super Bowl XXXIII Champions Denver (W 23-20, at Denver), NFC Champion Atlanta (W 17-14 at Atlanta)

1997- Super Bowl XXXI Champions Green Bay (L 32-38, at Green Bay; L 11-27 at Metrodome), AFC Champion New England (W 23-18 at Metrodome)

1990- Super Bowl XXIV Champions San Francisco (L 17-20, at Metrodome), AFC Champion Denver (W 27-22 at Metrodome)

1984- Super Bowl XVIII Champions LA Raiders (L 20-23, at Los Angeles), NFC Champion Washington (L 17-31 at Met Stadium)

1981- Super Bowl XV Champions Oakland (L 10-36 at Met Stadium), NFC Champion Philadelphia (W 35-23 at Met Stadium)

1978- Super Bowl XII Champions Dallas (W 21-10 at Texas Stadium), AFC Champion Denver (W 12-9 OT at Met Stadium)

VIKINGS NFC CHAMPIONSHIP GAME REMATCHES THE FOLLOWING SEASON


2010- Lost 2009 NFC Championship game at New Orleans (28-31 OT; 1/24/10)- open 2010 at New Orleans (9/9/10)

1999- Lost 1998 NFC Championship game vs. Altanta (27-30 OT; 1/17/99)- open 1999 season at Atlanta (W 17-14; 9/12/99)

1978- Lost 1977 NFC Championship game at Dallas (6-23; 1/1/78)- played at Dallas (W 21-10; 10/26/78)

1977- Won 1976 NFC Championship game vs. LA Rams (24-13; 12/26/77)- played at LA Rams (L 3-35; 10/24/77)

1974- Won 1973 NFC Championship game at Dallas (27-10; 12/30/73)- played at Dallas (W 23-21; 10/6/74)



RAY EDWARDS

Height: 6-5 Weight: 268

DOB: 1-1-85 College: Purdue

Acauired: D4 (#127) for 2006

NFL Season: 5 Vikings Season: 5



GAMES/STARTS (regular season, playoffs) 2006 (15/2), 2007 (12/11), 2008 (15/15), 2009 (16/16, 2/2). Total-58/44 2/2

- . Tied Vikings playoff record with 3.0 sacks vs. Dallas in NFC Divisional Round game.
- · Posted career-high 8.5 sacks in 2009 and added 4.0 more in playoff run. The 4.0 sacks were tops for the 2009 postseason.
- . Scored 1st career TD on a 9-yard FR at Detroit (9/16/07).

OFF THE FIELD Mentors local students at Summitt Academy, working with them on classwork and social interaction...Active with youth literacy programs...Majored in physical education, spending time in past offseasons working on degree... Owns a t-shirt company and does some modeling.

PRO Enjoyed breakout season in 2009 with career-best 8.5 sacks...Tied Vikings playoff record with 3.0 sacks in Divisional Round game vs. Dallas (1/17/10) and set a Vikings record for most sacks in a playoff season...Part of Vikings line that has keyed the defense to rank #1 in NFL rushing defense in 2006-08 and ranked #2 in 2009...Made playoff debut in 2009 after missing the 2008 post-season with injury...Has posted 7.5 career sacks against Detroit, posting a sack in 7 of the 8 career games he has played against the Lions...Showcased playmaking abilities in 2007 when he tied for team lead with 4 FFs and scored 1st career TD on a 9-yard FR at Detroit (9/16/07)...His score was 1 of 8 defensive TDs for the Vikings in 2007 to lead the NFL...Made his presence felt as a rookie in 2006 and started 2 of the final 4 games...Played in more games (15) than any other rookie on the roster in 2006...Selected in the 4th round with the 127th pick.

2009 Enjoyed breakout season with career-high 8.5 sacks and chipped in 4.0 more in the playoffs...Helped Vikings rank #1 in the NFL with 48.0 sacks and still play tough against the run, finishing #2 in rushing defense...Tied Vikings playoff record with 3.0 sacks against Dallas in Divisional Round game and helped set team record with 6 sacks in the game...Posted sack in NFC Championship game...Blocked a PAT in game at Carolina (12/20)...Notched season-high 11 tackles vs. Seattle (11/22) and finished season with career-high 75 tackles...Led Vikings defensive linemen with 75 tackles...Ranked 2nd on team with 9.0 tackles for loss...Had career-high 5 tackles for loss vs. Seattle (11/22)...Terrorized the Lions in 2 matchups, posting 15 tackles, 3.0 sacks, 3 forced fumbles, 1 fumble recovery and 9 QB hurries.

2008 Made move to LDE after Vikings acquired RDE Jared Allen in offseason trade...Started career-high 15 games and led team with 10 tackles for loss...Sidelined for Wild Card playoff game vs. Philadelphia (1/4/09) with knee injury suffered in regular-season finale vs. NY Giants (12/28)...Matched career-high with 5.0 sacks...Notched 1st career multi-sack game with 2.0 against Rookie of the Year Matt Ryan vs. Atlanta (12/21)...Helped Vikings rank #6 in total defense, a 14-place improvement from 2007 and the highest ranking since 1994...Part of Vikings unit that led NFL in rushing defense for the 3rd straight season, the 1st squad to accomplish the feat since the 1970 AFL-NFL merger.

2007 Tied for team high in sacks (5.0) and forced fumbles (4) in his 1st season as a full-time starter...Scored 1st career TD on 1st career fumble recovery at Detroit (9/16), taking a fumble by Lions QB J.T. O'Sullivan caused by DT Kevin Williams back 9 yards for a score...His TD was 1 of 8 by the Vikings defense in 2007 and 1 of 2 on fumble recoveries... Had season-best 1.5 sacks at Detroit (9/16).

2006 Tied for 3rd on the team with 3.0 sacks...Started 2 of the final 4 games...Posted the 1st sack of his career when he brought down J.P. Losman at Buffalo (10/1)...Followed that up the next week with another sack when he caught Jon Kitna vs. Detroit (10/8)...Inactive for game vs. Green Bay (11/12)...Shared a sack of Matt Leinart vs. Arizona (11/26) with fellow rookie DE Jayme Mitchell and posted a career-high 4 QB hurries in the game... Started his 1st career game at Detroit (12/10)...Posted a careerhigh 3 tackles and shared a sack of Chad Pennington vs. NY Jets (12/17) with Mitchell...Started at Green Bay (12/21) and became the 1st Viking to block a FG since Eric Kelly (vs. N.Y. Giants, 11/10/02) when he blocked Dave Rayner's attempt.

COLLEGE Finished his career tied for 7th on Purdue's career sacks list with 16.0 and 15th with 24.5 tackles for loss... Played in 36 games with 18 starts during his 3 years with the Boilermakers...Named to Bronko Nagurski and Ted Hendricks Defensive End of the Year watch lists as a junior in 2005... Ranked 2nd on the team as a junior with 11.0 tackles for loss and 5.5 sacks... Honorable Mention All-Big Ten choice by coaches and the media in 2004...Tied for team lead and tied for 2nd in the Big Ten with 8.0 sacks.

PREP Was a 1st-team All-State selection and was named conference's Player of the Year at Woodward High in Cincinnati.

Ray Edwards followed up a career-best regular season 8.5 sacks with a 3.0-sack game vs. Dallas in the NFC Divisional Round game. Edwards tied a Vikings record with the 3-sack game and added another in the NFC Championship Game.

VIKINGS SINGLE-GAME PLAYOFF SACKS

PLAYER, GAME	SACKS
Ray Edwards, vs. Dallas (1/17/10)	3.0
Carl Eller, vs. Dallas (12/28/75)	3.0
VIKINGS PLAYOFF SACKS IN A SEASON	
PLAYER, SEASON	SACKS
Ray Edwards, 2009	4.0°
Chris Doleman, 1987	3.0
Carl Eller, 1975	3.0
Bob Lurtsema. 1974	3.0
*Led NFL	



EDWARDS' NFL TOTALS

		Tacki	es								Special
Year	GP/GS	Solo	Asst.	Total	Sacks	INTs	PBU	TFL	QBH	FF/FR	Teams
2006 (Minn)	15/2	11	3	14	3.0	0	2	1.0	13	0/0	3
2007 (Minn)	12/11	29	12	41	5.0	0	2	5.0	22	4/1	1
2008 (Minn)	15/15	51	12	63	5.0	0	5	10.0	42	1/0	0
2009 (Minn)	16/16	50	25	75	8.5	0	3	9.0	39	3/1	0
Playoffs	2/2	11	1	12	4.0	0	0	3.0	7	2/0	0
Total	58/44	141	52	193	21.5	0	12	25.0	116	8/2	4
Playoffs	2/2	11	1	12	4.0	0	0	3.0	7	2/0	0

SINGLE-GAME CAREER HIGHS

ackles12vs. Houston, 11/2/08
olo Tackles99. Houston, 11/2/08
acks2.0vs. Atlanta, 12/21/08; @ Green Bay, 11/1/09; vs. Detroit, 11/15/09
asses Defensed
ackle for Loss5.0vs. Seattle, 11/22/09
B Hurries7
locked FG1
locked PAT1
orced Fumble2@ Detroit, 9/20/09
umble Recovery

EDWARDS' SACKS		
GAME	QB	SACKS
@ Buffalo, 10/1/06	J.P. Losman	1.0
vs. Detroit, 10/8/06	Jon Kitna	1.0
vs. Arizona, 11/26/06	Matt Leinart	0.5
vs. NY Jets, 12/17/06	Chad Pennington	0.5
@ Detroit, 9/16/07	J.T. O'Sullivan	1.5
@ Dallas, 10/21/07	Tony Romo	0.5
vs. San Diego, 11/4/07	Phillip Rivers	1.0
vs. Oakland, 11/18/07	Daunte Culpepper	1.0
vs. Detroit, 12/2/07	Jon Kitna	1.0
vs. Detroit, 10/12/08	Dan Orlovsky	0.5
vs. Houston, 11/2/08	Matt Schaub	1.0
@ Jacksonville, 11/23/08	David Garrard	0.5
@ Detroit, 12/7/08	Daunte Culpepper	1.0
vs. Atlanta, 12/21/08	Matt Ryan	2.0
@ Cleveland, 9/13/09	Brady Quinn	0.5
@ Detroit, 9/20/09	Matthew Stafford	1.0

@ Green Bay, 11/1/09	Aaron Rodgers	2.0
vs. Detroit, 11/15/09	Matthew Stafford	2.0
vs. Chicago, 11/29/09	Jay Cutler	1.0
@ Chicago, 12/28/09	Jay Cutler	1.0
vs. NY Giants, 1/3/10	Eli Manning	1.0
vs. Dallas, 1/17/10*	Tony Romo	3.0
@ New Orleans, 1/24/10*		
Total		25.5
EDWARDS: TOUGHDOWN		

EDWARDS' TOUCHDOWN GAME @ Detroit, 9/16/07	PLAY 9-yard fumble return
*playoffs	



FRED EVANS

DEFENSIVE TACKLE Height: 6-4 **Weight:** 305

DOB: 11-6-83

College: Texas State Acquired: FA for 2007 NFL Season: 5 Vikings Season: 4



GAMES/STARTS (regular season, playoffs) 2006 (1/0-Mia.), 2007 (11/0), 2008 (16/2, 1/1), 2009 (13/0, 2/0). **Total**- 41/2, 3/1 (40/2, 3/1-Minn., 1/0-Mia.).

- Notched 1st career sack when he caught Giants QB Eli Manning at NY Giants (11/25/07).
- Stepped into starting lineup in 2008 in the final 2 regular season games and playoff game for injured Pat Williams.

OFF THE FIELD Majored in exercise and sports science with a minor in business administration at Texas State... Active with Vikings Victory Visits to local hospitals and with EJ Henderson's Urban Youth Outreach activities...Teammate of Kansas City Chiefs LB Corey Mays at Morgan Park High in Chicago...Cousin is Major League outfielder Gary Matthews... Sister, Aja Evans, won 2008 and 2009 Big Ten titles, earned All-America and set school record in shot put for Illinois.

PRO Valuable member of the Vikings defensive line rotation... Has excelled in playoff action for the Vikings, notching 10 tackles, 6 QB hurries, 2 tackles for loss and a fumble recovery in 3 career playoff games...Had 6-tackle day vs. Dallas (1/17/10) in Divisional Round playoff game...Replaced injured DT Pat Williams for the final 2 regular season games and Wild Card playoff game... Played in all 16 games in 2008 as a regular in DT rotation... Notched 1st career sack at NY Giants (11/25/07) when he caught eventual Super Bowl XLII MVP Eli Manning...Helped 2007 and 2008 Vikings rank #1 in the NFL against the run.

2009 Saw action in 13 games during the regular season and both playoff games...Had career-high 6 tackles in Divisonal Round playoff game vs. Dallas (1/17/10) along with 5 QB hurries...Tied for team-high with 5 QB hurries in Dallas game... Had 2 tackles at St. Louis and vs. NY Giants (1/3/10) during the regular season.

2008 Started final 2 regular season games and Wild Card **EVANS' NFL TOTALS**

Playoff game vs. Philadelphia (1/4/09) in place of injured Pro Bowler Pat Williams...Recovered a fumble in Wild Card game when he pounced on a fumble by Eagles QB Donovan McNabb forced by DE Jared Allen...Played in all 16 games for 1st time in career...Helped Vikings rank #1 in rushing defense for 3rd straight season, the 1st team since the 1970 AFL-NFL merger to accomplish the feat...Part of Vikings defense that did not allow a 100-yard rusher all season.

2007 Played in 11 games as part of the Vikings defensive line rotation...Sacked eventual Super Bowl XLII MVP Eli Manning in game at NY Giants (11/25) during the Vikings upset win...Had career-best 2 tackles vs. Philadelphia (10/28)...Played in opener vs. Atlanta (9/9), his 1st action as a Viking.

2006 Played in 1 game during his rookie season, suiting up for the season finale at Indianapolis (12/31)...Had 2 tackles in his lone appearance of the season...Inactive for the opening 15 games of the season...Entered the NFL as a 7th-round pick by the Dolphins, #207 overall.

COLLEGE Finished his career with 2 seasons at Texas State where he was a full-time starter...Named Southland Conference Defensive Player of the Year as a senior...Tabbed as a 1st-Team All-Southland player as a junior and senior...Competed in Hula Bowl all-star game following his senior year...Helped Bobcats advance to NCAA Division I-AA playoffs as a senior, moving to the semifinals...Named Southland Conference Newcomer of the Year in 2004 in his 1st season at Texas State...Transferred to TSU from College of DuPage, a junior college in Glen Ellyn, IL.

PREP Was a 2-way starter on the line at Morgan Park High in Chicago...Played 1 season of varsity high school football as a senior...Excelled at swimming and water polo.

		Tacki	es							
Year	GP/GS	Solo	Asst.	Total	Sacks	INTs	PBU	TFL	QBH	FF/FR
2006 (Mia)	1/0	2	0	2	0.0	0	0	0.0	0	0/0
2007 (Minn)	11/0	4	1	5	1.0	0	0	0.0	2	0/0
2008 (Minn)	16/2	8	9	17	0.0	0	0	1.0	16	0/0
Playoffs	1/1	1	3	4	0.0	0	0	0.0	1	0/1
2009 (Minn)	13/0	7	4	11	0.0	0	0	0.0	4	0/0
Playoffs	2/0	6	0	6	0.0	0	0	2.0	5	0/0
Total	41/2	21	14	35	1.0	0	0	1.0	22	0/0
Playoffs	3/1	7	3	10	0.0	П	п	2.0	6	0/1

SINGLE-GAME CAREER HIGHS

rackies	5	VS. Atlanta, 12/21/08
Solo Tackles	3	vs. Philadelphia, 10/28/07; vs. Atlanta, 12/21/08
Sack	1.0	@ NY Giants, 11/25/07

QB Hurries5.....vs. Houston, 11/2/08

EVANS' SACK		
GAME	QB	SACKS
@ NY Giants, 11/25/07	Eli Manning	1.0



HEATH FARWELL

LINEBACKER

Height: 6-0 Weight: 235

DOB: 12-31-81

College: San Diego State Acquired: Rookie FA for 2005

NFL Season: 6 Vikings Season: 6



GAMES/STARTS (regular season, playoffs) 2005 (7/0), 2006 (16/0), 2007 (16/0), 2008 (IR), 2009 (16/0, 2/0). Total- 55/0, 2/0.

- . Earned 1st Pro Bowl honors for his play in 2009 after being sidelined by knee injury in 2008.
- . Selected by teammates as the Special Teams Player of the Year for the Vikings in 2006 and 2007.
- . Set Vikings record with 7 special teams tackles at NY Giants (11/25/07) and had 57 special teams tackles between 2006 and 2007.

OFF THE FIELD One of the most conscientious players during his 5 Vikings seasons about community involvement, working closely with the RT Autism Foundation and with visits to the University of Minnesota Children's Hospital and the annual Vikings Arctic Blast snowmobile ride to benefit the Vikings Children's Fund...Active with RT Autism Foundation...Commits time to Vikings Victory Visits to local hospitals and the Salvation Army...Has embraced the Minnesota outdoors since joining the Vikings, becoming an active hunter and fisherman...Participated in 2009 Minnesota Governor's Fishing Opener events to promote outdoor activities to young people...Criminal justice major who earned his bachelor's degree in spring 2005... Aspires to career in law enforcement following football...Former Vikings' Pro Bowl offensive lineman Ed White served on the coaching staff at SDSU when Farwell played there... Has struck up a friendship with Vikings Hall of Famer Ron Yary, a fellow southern California native...Married in 2008 offseason to Julie...Has a mini-schnauzer named Cooper.

PRO Earned Pro Bowl honors for his 2009 play, the 1st Viking to earn a Pro Bowl trip as a special teamer since Joey Browner in 1985....Has led or tied for team lead in special teams tackles in each of the past 3 seasons he has played (2006, 2007, 2009)... Twice honored by teammates as Special Teams MVP in 2006 and 2007...Is the only Viking to recover 2 onside kicks in a season (2007) and tied a Vikings career record with 2 held by Terry LeCount...Has been on special teams units that have returned 4 kickoffs for TDs and 1 punt return TD in his 5 Vikings seasons... Originally signed as a rookie free agent and has grown into one of the NFL's top special teamers... Has played in 55 games during his 5-year career, notching 94 special teams tackles, 2 onside kick recoveries and a fumble recovery...Finished behind only Dovonte Edwards in 2005 to rank 2nd on the team with 13 special teams tackles in only 7 games...Signed immediately following the 2005 NFL Draft and moved from the Vikings practice squad to the active roster on 10/22/05.

HONORS Selected to Pro Bowl in 2009...Voted Vikings Special Teams MVP by teammates in 2006 and 2007.

2009 Named to Pro Bowl for the NFC as the special teams player...Became 1st Viking to be named to Pro Bowl as a special teamer since Joey Browner in 1985...Tied for Vikings lead with 24 special teams tackles and added 3 in playoffs...Recovered a pair of fumbles on kickoff coverage, jumping on fumbles vs. Seattle (11/22) and vs. Chicago (11/29) in consecutive weeks that led to 10 Vikings points...Notched season-best 4 special teams tackles in regular season finale vs. NY Giants (1/3/10)...Notched careerhigh 3 tackles and a pass breakup on defense vs. Clevleand (9/13) in season opener to go along with 2 special teams stops in his 1st



game back after knee injury that cost him the 2008 season... Was an unrestricted free agent during 2009 offseason but returned to the Vikings.

2008 Spent season on injured reserve with knee injury suffered in preseason opener vs. Seattle.

2007 Named the Vikings Special Teams MVP for the 2nd straight season by teammates...Set Vikings records with 7 special teams tackles in a game at NY Giants (11/25) and by recovering 2 onside kicks in a season...Broke Vikings record for special teams tackles in a game with 7, snapping the mark of 6 by Wymon Henderson in 1988...Recovered onside kicks vs. Philadelphia (10/28) and vs. Washington (12/23)...Onside recovery vs. Philadelphia (10/28) was the 1st in team history in the 1st quarter of a game...His onside recoveries were the 13th and 14th in Vikings history.

2006 Named Special Teams MVP as voted on by teammates... Led team with 25 special teams tackles...Played in all 16 games after playing in 7 the previous season...Recorded his 1st career fumble recovery off a special teams fumble vs. Arizona (11/26)...



Helped spring Mewelde Moore for a 71-yard punt return TD vs. New England (10/30/06) on Monday Night Football.

2005 Made most of playing time when he got on the field as a special teams standout...Began season on practice squad for the opening 5 weeks...Promoted to active roster and made NFL debut vs. Green Bay (10/23)...Played in 7 straight games before being sidelined with knee injury suffered at Detroit (12/4)...Averaged nearly 2 special teams tackles in each game he played...Posted Vikings' season-high with 4 stops at NV Giants (11/13) on special teams...Provided blocking for both Mewelde Moore's punt return TD and Koren Robinson's kickoff return TD at NY Giants (11/13), only the 2nd time in team history returning a punt and kickoff for TD in the same game...His blocking helped earn Robinson a Pro Bowl berth as a kick returner and lead the NFC in average while Moore ranked 2nd in the NFC in punt returns.

COLLEGE Was Freshman of the Year at San Jose State in 2000...Transferred to San Diego State following the 2000 season...Led the Mountain West in forced fumbies in 2002...Earned SDSU Defensive MVP in 2004, Special Teams Player of the Year in 2004 and Honorable Mention All-Mountain West Conference in 2004...Sat out 2001 under NCAA transfer rules...Played in all 12 games for San Jose State as a true freshman en route to earning SJSU Freshman of the Year honors.

PREP A 3-year letterwinner and defensive MVP at Corona (CA) High...Recorded 129 tackles and 10 sacks as a senior, earning 1st-Team All-Mountain View League...Had 96 tackles and 12 sacks as a junior en route to all-league honors...Lettered in baseball and track & field.

SPECIAL DELIVERY

Heath Farwell's impact on the Vikings special teams speaks for itself. He has led or tied for the team lead in special teams stops in each of the past 3 seasons he has played and in 2009 became the 1st Viking to earn Pro Bowl recognition as a special teamer since Joey Browner in 1985. Farwell ranks 7th in Vikings career history with 94 special teams stops and in 2010 can move within sight of team record holder Chris Walsh.

VIKINGS SPECIAL TEAMS TACKLES IN A GAM	E
PLAYER	TACKLES
Heath Farwell @ NY Giants (11/25/07)	7
Wymon Henderson vs. Detroit (11/6/88)	
VIKINGS SPECIAL TEAMS TACKLES IN A SEAS	ON
PLAYER	TACKLES
Joey Browner, 1989	
Nate Allen, 1977	
Heath Farwell, 2007	32
Harold Morrow, 1997	32
VIKINGS SPECIAL TEAMS TACKLES IN A CARE	ER
PLAYER	TACKLES
Chris Walsh, 1994-2002	147
Harold Morrow, 1996-2002	140
Walker Lee Ashley, 1983-88, 1990	120
Keith Nord, 1979-85	113
Joey Browner, 1983-91	111
Brent Novoselsky, 1989-94	102
Heath Farwell, 2005-09	94
VIKINGS CAREER ONSIDE KICK RECOVERIES	
PLAYER	RECOVERIES
PLAYER Heath Farwell	2
Terry LeCount	

FARWELL'S NFL TOTALS

		Tackl	es								Special
Year	GP/GS	Solo	Asst.	Total	Sacks	INTs	PBU	TFL	QBH	FF/FR	Teams
2005 (Minn).	7/0	0	0	0	0.0	0	0	0.0	0	0/0	13
2006 (Minn).	16/0	0	0	0	0.0	0	0	0.0	0	0/1	25
2007 (Minn).	16/0	2	0	2	0.0	0	0	0.0	0	0/0	32
2008 (Minn).	inju	red reserv	re								
2009 (Minn).	16/0	5	3	8	0.0	0	1	0.0	0	0/2	24
Playoffs	2/0	0	0	0	0.0	0	0	0.0	0	0/0	3
Total	55/0	7	3	10	0.0	0	1	0.0	0	0/3	94
Playoffs	2/0	п	п	п	0.0	п	п	0.0	п	0/0	3

SINGLE-GAME CAREER HIGHS

Tackles	
Solo Tackles2vs. Atlanta, 9/9/07; @ Cleveland, 9/13/09	
Passes Defensed1@ Cleveland, 9/13/09	
Special Teams Tackles7@ NY Giants, 11/25/07	
Fumble Recovery1vs. Arizona, 11/26/06; vs. Seattle, 11/22/09; vs. Chic	icago, 11/29/09
Onside Kick Recovery1vs. Philadelphia, 10/28/07; vs. Washington, 12/23/0)7



GAMES/STARTS (regular season, playoffs) 1991 (2/0-Atl.), 1992 (15/13-GB), 1993 (16/16, 2/2-GB), 1994 (16/16, 2/2-GB), 1995 (16/16, 3/3-GB), 1995 (16/16, 3/3-GB), 1997 (16/16, 3/3-GB), 1998 (16/16-GB), 2000 (16/16-GB), 2001 (16/16, 2/2-GB), 2002 (16/16, 1/1-GB), 2003 (16/16, 2/2-GB), 2004 (16/16, 1/1-GB), 2005 (16/16-GB), 2007 (16/16, 2/2-GB), 2008 (16/16-NYJ), 2009 (16/16-NYJ), 16/16, 2/2-Minn.).

- Holds every significant passing record in NFL history and enters 2010 with a streak of 285 consecutive games started, an NFL record.
- Named MVP of the NFL 3 straight seasons (1995-97) and selected to 11 Pro Bowls- the most Pro Bowl berths by a QB.
- \bullet First NFL completion was to himself, snaring his own deflected pass for minus-7 yards at Tampa Bay (9/13/92).
- Played in 1st career NFL game vs. LA Rams on 10/27/91 and played in 1st game after his 40th birthday at St. Louis Rams on 10/11/09.

OFF THE FIELD Married long-time girlfriend Deanna Tynes on 7/14/9....The couple has daughters. Brittany and Breleigh...Became a grandfather in April of 2010...Regularly hosted Make-A-Wish visits to Vikings practices on Saturday mornings during the 2009 season...Established the 'Brett Favre Fourward Foundation' in 1996, donating over \$3 million to various causes... Favre Fourward Foundation in 2005 took on an additional cause as a supporter of Hurricane Katrina relief; the effort raised approximately \$1 million to assist in the state of Mississippi's three Gulf Coast counties: Hancock, Harrison and Jackson...The Deanna Favre Hope Foundation was started to benefit uninsured and under insured breast cancer patients: Deanna underwent successful treatment in 2004 for the disease..."A Night of Faith," a dinner and concert featuring Grammy-winning artist Faith Hill was held March 12, 2005, in Biloxi, MS, the evening raised more than \$400,000 for her foundation, with proceeds used to endow assistance programs at Memorial Hospital in Gulfport, MS, and Forrest General Hospital in Hattiesburg, MS...His high school, Hancock North Central (Kiln, MS), honored him in May 2004 by renaming its field, 'Brett Favre Field,' and unveiling a life-sized statue of the quarterback at the stadium's entrance. The school previously had retired his jersey (#10) in 1993...Named 2008 PFWA 'Good Guy Award' winner as "player who best helped the media do its job."... Was inducted into the Southern Miss Sports Hall of Fame in April of 1997 and was named to the Southern Mississippi Football Team of the Century in 2001...Father pitched for Southern Mississippi baseball varsity...Nephew, Dylan Favre, will play collegiately at Mississippi State following a 2009 high school season where he was named Parade All-America and Gatorade Player of the Year in Mississippi...Older brother, Scott, played QB for Mississippi State and younger brother, Jeff, was a DB at Southern Mississippi...Sister, Brandi, is a former 'Miss Teen Mississippi'...Grew up idolizing a pair of Southern QBs, the Saints' Archie Manning and the Cowboys' Roger Staubach... Majored in special education at Southern Miss.

HONORS Named to the Pro Bowl 11 times (1992-93, 1995-97, 2001-03, 2007-09)....Earned NFC Offensive Player of the Week 3 times in 2009- vs. Green Bay (10/5/09), at Green Bay (11/1/09) and vs. NY Giants (1/3/10)...NFC Offensive Player of the Month for November 2009...AFC Offensive Player























of the Week vs. Arizona (9/28/08)...Named NFC Defensive Player of the Week 11 times while with the Packers: at N.Y. Giants (9/16/07); at Minnesota (9/30/07); at Detroit (9/24/06); at Minnesota (11/14/04); at Oakland (12/22/03); at Chicago (10/7/02); vs. Baltimore (10/14/01); at New England (10/27/97); at Tampa Bay (9/1/96); vs. Minnesota (12/22/96); and at Minnesota (11/5/95)... NFC Offensive Player of the Month. November 2004: December 2003: September. 1999:

September, 1996; December, 1995...2007 FedEx NFL Player of the Year...Sports Illustrated 2007 Sportsman of the Year...2002 Sports Illustrated Player of the Year...1997 Associated Press NFL Co-MVP...1997 PFW/PFWA All-Pro, Associated Press All-Pro, All-NFL Team and Football News All-NFC Team...1996 PFWA MVP. Associated Press MVP, The Sporting News Player of the Year, Pro Football Weekly MVP, Football Digest Player of the Year, College and Pro Football Newsweekly Offensive Player of the Year, UPI NFC Offensive Player of the Year, Football News NFC Player of the Year, Newspaper Enterprise Player of the Year, Miller Lite Player of the Year and Footaction NFL Quarterback of the Year...1996 PFW/PFWA All-Pro, Associated Press All-Pro, All-NFL Team and UPI All-NFC Team...1995 PFWA MVP, Associated Press MVP and Offensive Player of the Year, UPI NFC Offensive Player of the Year, The Sporting News Player of the Year, Pro Football Weekly MVP and Offensive Player of the Year, Sports Illustrated Player of the Year and Maxwell Club Bert Bell Trophy winner...1996 PFW/ PFWA All-Pro, Associated Press All-Pro, All-NFL Team and UPI All-NFC Team.

PRO Signed by Vikings on August 18, 2009 as a free agent... Holds NFL record for wins by a starting QB, holding a 181-104 record as a starter in regular season games...Has played in 287 straight games (311 including playoffs) and started 285 in a row (309 including playoffs)...Turned 40 years old the day before Vikings win at St. Louis (10/11/09)...Has thrown TD passes to 58 seperate players in his career- 44 with Green Bay, 8 with Minnesota and 6 with NY Jets...In 18 seasons as a starter, his teams have made the playoffs 12 times and has only endured 1 losing season, the 4-12 Packers campaign in 2005...Has led his teams to double-digit wins 10 times in his career...Led Green Bay to Super Bowls XXXI and XXXII following the 1996 and 1997 seasons, winning the world title in SB XXXI over New England and dropping SBXXXII to Denver...Passed Johnny Unitas for most Pro Bowl honors by a QB when he was selected to his 11th for his 2009 performance...Surpassed Dan Marino's NFL record of 420 TD passes against Minnesota in 2007 and now has 497 career TD passes...Surpassed Marino's NFL record for attempts (8,358) against Minnesota and now has 9,811 for his career...Topped Marino's record of 61,361 career passing yards, currently has 69,329 career yards...Has 44 career game-winning comebacks (4th quarter deficit or tie), 41 in regular season action and 3 in the playoffs...Has 61 career 300-yard passing games...Extended 2 of his own NFL records in 2009 with his 18th consecutive season and 18th overall season with 3,000 yards passing or more...Surpassed the 4,000-yard passing mark 6 times during his career...Holds NFL record with 23 career 4-TD passing games...Holds NFL record with 511 combined passing and rushing TDs (497 passing/14 rushing), topping Marino's 429 (420/9).

2009 Enjoyed one of the best seasons of his storied career with career-bests in passer rating (107.2), completion percentage (68.4%) and INT percentage (1.3), throwing only 7 INTs during the season compared to 33 TDs...Voted to his 11th Pro Bowl... Selected the Viking Offensive MVP by his teammates... Was honored as NFC Offensive Player of the Week for 3 games, including both matchups against his old Packers squad- vs. Green Bay (10/5), at Green Bay (11/1) and vs. NY Giants (1/3/10)...Earned NFC Offensive Player of the Month for November...Became the 1st NFL QB to win a game against all 32 franchises...His 4.202 passing yards is the 3rd-best total of his career...Became the 1st QB in NFL history to win a playoff game as a 40-year-old with victory over Dallas in NFC Divisional Round game...Helped Vikings become only the 2nd team in NFL history to have 6 players catch 40+ passes in a season...Caught one of his own deflected passes vs. St. Louis (10/11), only the 2nd reception of his career...Posted 2nd-best passer rating in team history (107.2), 2nd-highest completion percentage (68.4%), tied for the 3rd-most passing TDs and posted the 4th-most passing yards...Set team record with 10 games during the season without throwing an INT, going 9-1 in those games...Set team record and led NFL with an INT percentage of 1.3 (7 INTs/531 attempts)...Led team to a 6-0 start of the season, his 1st career 6-0 start...Ranked 2nd in NFL in passer rating, tied for 2nd in passing TDs and led NFL in TD/INT ratio at +26 (33 TDs/7 INTs)...Set team record with 10 games posting a 100+ passer rating, going 9-1 in those games.

2008 Voted to his 10th Pro Bowl...Was honored as AFC

Offensive Player of the Week vs. Arizona (9/28)...Threw a careerhigh 6 TD passes vs. Arizona (9/28), tying Joe Namath's Jets record...Had a 27-yard run vs. Buffalo (12/14) that marked his longest rush since a 35-yard jaunt nearly 10 years earlier against Tennessee (12/20/98)...Threw his 500th career TD pass (including postseason) with 9:01 remaining in the 1st quarter, a 10-yard completion to RB Thomas Jones at Tennessee (11/23) and his win at LP Field marks the most stadiums (32) in which a starting QB has won...Connected with TE Dustin Keller on a 1-yard TD pass vs. St. Louis (11/9) with :28 remaining in the 1st half to give Jets the 2nd-most scored points in a half in franchise history (40 points) and tying the for the largest halftime lead in NFL history... His 6 TD passes vs. Arizona (9/28) in a single game eclipsed his previous career-high 5 TDs (last time, 9/27/98 at Carolina), as well as tied a franchise record set by Joe Namath in on 9/24/72 at Baltimore Colts.

2007 Named Sports Illustrated 'Sportsman of the Year' in his 17th season and earned a 9th career selection to the Pro Bowl and Associated Press All-Pro 2nd-Team honors...Also named FedEx Air Player of the Year...Selected 2007 NFC Offensive Player of the Year by the Kansas City Committee of 101...Set new career high in completion percentage (66.5%) and matched his career best in wins (13) and 300-yard passing games (7), the latter matching his total of 300-yard games in 1995...Connected on career-high 8 TD passes of 40+ yards...Extended his own NFL mark with 3 more TD passes of 75+ yards, giving him 14 in his career; also tied and broke the NFL record with his 8th and 9th TD passes of 80+ yards...Directed 4 game-winning comebacks (4thquarter deficit or tie), increasing his career total to 40...Attempted at least 40 passes in 4 games without throwing an INT...Named NFC Offensive Player of the Week for his performance at the NY Giants (9/16), becoming the winningest quarterback of all time by passing John Elway (148 victories)...Named NFC Offensive Player of the Week and FedEx Air Player of the Week for his performance against the Vikings in the Metrodome (9/30), going 32-of-45 for 344 yards and 2 TDs, including his NFL-record 421st TD pass, a 16-yard strike to Jennings in the 1st quarter...Threw a game-winning, 82-yard scoring toss to Jennings on the first play in OT at Denver (10/29)...Threw a 79-yard TD pass in the game and became the 1st player in Packers history to throw 2 TD passes of 75-plus yards in a game...Won FedEx Air Player of the Week for his outing vs. Minnesota (11/11), connecting on 33-of-46 passes for 351 yards and 3 TDs, including his 200th at Lambeau Field....Earned FOX's Galloping Gobbler award and FedEx Air Player of the Week at Detroit on Thanksgiving Day (11/22), hitting on 31-of-41 passes for 381 yards and 3 TDs, for a passer rating of 128.2 and completing a team-record 20 straight passes, breaking the previous Packers mark of 18 set by both Lynn Dickey and Don Majkowski...Passed Marino at St. Louis (12/16) on the all-time passing yards list in the 4th quarter, hitting Donald Driver for a 7-yard gain, surpassing the former Dolphin's NFL record of 61,361 passing yards...Became the 2nd QB in NFL history to throw for 5,000+ career postseason yards when he completed an 11-yard pass to Jennings in the 2nd quarter...In the NFC Championship Game vs. the NY Giants (1/20/08), went 19-of-35 for 236 yards, with 2 TDs and 2 INTs...On the 1st play of

Brett Favre 285

:HUKUS

NEL CONSECUTIVE GAMES STARTED

a 2nd-quarter drive, hit Driver for a 90-yard TD for the 4th-longest pass play in a postseason game in NFL history.

2006 With a career-high 613 pass attempts, led the league for a 2nd straight year, joining George Blanda (1963-65) as 1 of 2 passers to pace the NFL multiple times after their 36th birthdays... Became the NFL's all-time leader in pass completions, in addition to extending his league marks for consecutive and overall 3,000-yard seasons...Named FedEx Air Player of the Week 3 times; after wins in Week 3 at Detroit, Week 10 at Minnesota and Week 17 at Chicago...Hit Greg Jennings for a 75-yard TD in a 31-24 win at Detroit (9/24), the 400th TD pass of his career and earned NFC Offensive Player of the Week, FedEx Air Player of the Week...Lost his first start at Lambeau where he didn't throw an interception against St. Louis (10/8)...Was 39-0 (43-0 including playoffs) at Lambeau when not throwing an INT entering the Rams contest...In 17-9 win vs. Detroit (12/17), with a 21-yard pass to Carlyle Holiday late in the first half, became the NFL's all-time leader in pass completions, surpassing Marino (4,967).

2005 Led the NFC with 3,881 yards...Learned 8/30/05 that Hurricane Katrina had wiped out his childhood home in Kiln, MS, along with many of his personal trophies and awards, but more importantly didn't claim the lives of any of his numerous family members on the Gulf Coast...Reached his mother, Bonita, with the help of a Houston TV station the day after the storm...Worked with fellow-Mississippian Steve McNair to gather supplies for victims; had his donations flown on the Packers' team charter to Nashville for preseason finale (9/1), then trucked them to Mississippi...Lost 2 of his top 3 WRs, 2 of his top 3 TEs, all 3 of his RBs (as well as a 4th) and his starting center to injury and threw a league-leading and career-high 29 INTs and finished with a career-low 70.9 passer rating...Completed passes to 18 players, 2 more than his previous career high (16 in 1998) and 1 shy of the team record.

2004 Led the League's 3rd-ranked offense in his 13th season in Green Bay...Named NFC Offensive Player of the Month in November...Had 8 games with a 100+ passer rating...Broke NFL record held since 1970 merger in the home opener against Chicago (9/19), for most consecutive games with a TD pass vs. a single opponent by throwing for a score in a 25th straight game against the Bears (Marino had a TD toss in 24 straight vs. the NY Jets)...Established a pair of milestones in victory at Detroit (1017), passing Bart Starr (196) for No. 1 on the franchise's all-time games-played list with 197, and also moved ahead of former Viking Fran Tarkenton (47,003) and into 4th place in career passing yards...Took his team down the field for a walk-off FG vs. Minnesota (11/14) after Minnesota rallied from a 14-point deficit to tie the game at 31 with 1:20 remaining to earn NFC Offensive Player of the Week.

2003 Played in all 16 games despite fracturing the thumb on his right hand early in the team's 7th game, at St. Louis (10/19)... Selected to his 8th career Pro Bowl...Helped the Packers to 442 points, the 2nd-highest total in franchise history, behind only the 456 scored by the 1996 Super Bowl champions...Finished 2nd in the NFC in passer rating (90.4)...Had 6 games with a passer rating of 100 or better...Rallied from a 4th-quarter deficit or tie to win on 4 occasions (11/2 at Minnesota, 11/16 at Tampa Bay, 12/14 at San Diego and 1/4/04 vs. Seattle in the playoffs)...Captured NFC Offensive Player of the Month for December...Turned in one of the most memorable performances of his career, and in the history of Monday Night Football, in 41-7 victory at Oakland (12/22), playing with a heavy heart one day after the sudden death of his father (Irvin), he completed 22-of-30 passes (73.3 percent) for 399 yards and 4 TDs, without an INT, against the Raiders, for a team-record 154.9 passer rating, earning NFC Offensive Player of the Week...His performance in the contest earned the ESPN ESPYs 2004 Best Moment...Posted a 104.7 passer rating in loss at St. Louis (10/19) despite playing almost the entire game with a broken thumb on his throwing hand, injuring his right thumb on the 1st series of Rams contest when he hit the shoulder pad of guard Mike Wahle while following through on his 2nd pass attempt of the game...Chose to forego a recommendation of surgery to place pins in his thumb that would have sidelined him 4-6 weeks to properly heal the bone.

2002 Chosen NFL Player of the Year by Sports Illustrated... Was voted to the Pro Bowl (as a starter) for the 7th time...For the 2nd year in a row, was the leading vote-getter in fan balloting for the Pro Bowl...Named 2nd-Team All-Pro selection by AP...Threw for a score in his 13th consecutive postseason contest to tie Dan Marino's NFL record in Wild Card game vs. Atlanta.

2001 Earned 6th Pro Bowl berth and named 2nd-Team All-Pro...His 15 INTs was the lowest in a season since he threw only 13 in 1996...Finished 3rd in the NFC (and 4th in the NFL) with a 94.1 passer rating...Named NFC Offensive Player of the Week and national Miller Lite Player of the Week for his performance against the defending Super Bowl champion Baltimore Ravens (10/14) and led TD drives of 59, 74, 80 and 82 yards.

2000 Became the 2nd-fastest player in NFL history to reach 250 career TD passes, doing so in the 141st game of his pro career; only Dan Marino, who did so in 128 games, had reached that plateau quicker...Led 4 game-winning comeback efforts inside Lambeau Field: vs. Philadelphia, San Francisco, Minnesota and Tampa Bay...Passed for 2 TDs, including the game-winning 43-yard loft to Antonio Freeman in 0T in 26-20 win vs. Minnesota (11/6) on Monday Night Football.

1999 Named NFC Offensive Player of the Month for September...Reached 30,000 yards passing in his 126th pro game, vs. Carolina (12/12), to become the (then) 3rd-fastest in league history to ascend to that plateau, only Dan Marino (114) and Warren Moon (125) having done so quicker...Threw a 23-yard TD pass on 4th-and-1 with :12 remaining to cap a 23-20 win against Minnesota (9/26)...Surpassed Ron Jaworski's all-time OB durability mark by starting in his 117th consecutive game vs. Chicago (11/7).

1998 Led the Packers to a come-from-behind, 37-30 victory with a signature performance at Carolina (9/27) with 5 TD passes while throwing for a season-best 388 yards (then the 4th-highest total of his pro career), earning national Miller Lite Player of the Week honors in the process...Advanced to Wild Card playoff game at San Francisco.

1997 Led Green Bay to 2nd straight Super Bowl berth, facing Denver in Super Bowl XXXII...Named the NFL MVP and 1st-Team All-Pro by Associated Press...Named NFC starter in the Pro Bowl for the 3rd straight season...Led the NFC in completions (304) and passing yards (3,867), finishing 2nd in the NFL in yards...Eclipsed Bart Starr's team record for TD passes of 152, set over a 16-year career in the 4th game of just his 6th season (vs. Minnesota, 9/21)...Became the 2nd-fastest player in NFL history to get to 150 career TD passes, reaching that milestone in his 84th career game, a rate bettered only by Dan Marino (62 games), and (then) the 2nd-fastest to throw for 20,000 career yards when he accomplished the feat in 86 games...Tied the team record and his own career high when he threw 5 TD passes in leading the Packers to 38-32 win vs. Minnesota (9/21), earning Miller Lite Player of the Week honors in the process...Hit on 16-of-27 attempts for 222 yards and a TD without an INT in leading Green Bay to a 23-10 victory over the 49ers in the NFC Championship Game at San Francisco (1/11/98), triggering the Packers' return to the Super Bowl...Threw 3 TDs against Denver in SB XXXII at San Diego's Qualcomm Stadium (1/25/98).

1996 Led Packers to Super Bowl title for the 1st time in 29 years with win over New England in Super Bowl XXXI...Named as the starting QB for the NFC in the Pro Bowl for the 2nd straight year...Voted as the NFL's MVP by AP for the 2nd year in a row... Earned Player of the Year honors from TSN, Football Digest, Miller Lite, the Maxwell Club, the Touchdown Club of Columbus and the Victor Awards...Selected as Pro Football Performer of the Year by ESPN's ESPY Awards...Named NFL Offensive Player of the Year by PFW, College & Pro Football Newsweekly and the Newspaper Enterprise Association...Selected NFC Player of the Year by United Press International and the Kansas City Committee of 101...Garnered 1st-Team All-Pro honors from AP, College & Pro Football Newsweekly, Football Digest, PFW/PFWA, TSN, SI and USA Today...Earned All-NFC honors from Football News and

UPI...Named Newsmaker of the Year by the Wisconsin Newspaper Association, an inaugural award given out to honor someone whose "spirit of service is demonstrated through acts which reflect positively on Wisconsin"...Led the NFL in TD passes for the 2nd year in a row...Was named NFC Offensive Player of the Week for his 4-TD performance in season opener at Tampa Bay (9/1)...Named NFC Offensive Player of the Month for September, passing for 16 TDs in leading the Packers to a 4-1 record during the month...Engineered 35-14 Divisional Playoff win over San Francisco (1/4/97), when he completed 11-of-15 passes for 79 yards and a TD...Under frigid conditions, he threw for 292 yards on 19-of-29 passing in the NFC Championship Game at Lambeau Field a week later (1/12/96), with TD tosses to Dorsey Levens (29 yards) and Freeman (6 yards)...In Super Bowl XXXI, he launched the scoring with a 54-yard TD pass to WR Andre Rison on his 1st throw of the game, coming on a called audible, and later found Freeman with a then-Super Bowl-record, 81-yard TD, threw for 246 yards, completing 14-of-27 passes without an INT, in a 35-21 win in Super Bowl XXXI at the Louisiana Superdome in New Orleans, returning the Lombardi Trophy to Green Bay.

1995 Earned NFL Most Valuable Player awards from AP, PFWA. PFW and SI...Selected to start in the Pro Bowl for the initial time after 2 appearances as a reserve...Named Player of the Year by TSN, Football Digest, Miller Lite, the Maxwell Club and the Touchdown Club of Columbus...Selected as Pro Football Performer of the Year by ESPN's ESPY Awards...Named NFL Offensive Player of the Year by AP, PFW and College & Pro Football Newsweekly...Selected NFC Player of the Year by Football News and the Touchdown Club of Columbus...Named NFC Offensive Player of the Year by UPI and the Kansas City Committee of 101...Received 1st-Team All-Pro honors from AP, College & Pro Football Newsweekly, Football Digest, PFW/PFWA, TSN, SI and USA Today...Garnered All-NFC honors from Football News and UPI...Presented NFL QB of the Year honors by the National Quarterback Club...Lauded as Wisconsin Sports Person of the Year by Wisconsin Sports Authority/Milwaukee Pen & Mike Club...Earned his 1st-ever NFC Offensive Player of the Week honor with an outstanding performance in initial game against Minnesota (10/22), tying a then-career high with 4 TD passes in leading the Packers to a 38-21 win, going 22-of-43 for 295 yards without an INT against the Vikings...Named NFC Offensive Player of the Month for December...Led Packers to a 37-20 NFC Wild Card victory over Atlanta in Lambeau Field (12/31), presiding over scoring drives of 85, 78 and 70 yards...Was even more precise in a Divisional playoff at San Francisco (1/6/96), hitting on 21-of-28 passes for 299 yards and 2 TDs, with no INTs in a 27-17 triumph over the favored 49ers, the defending Super Bowl champions... Named NFL Offensive Player of the Week for his performance vs. the 49ers...Led team to NFC Championship Game at Dallas (1/14/96), the Packers' first since 1967.

1994 Finished 2nd in the NFL (behind only Steve Young of San Francisco's Super Bowl champion 49ers) with a passer rating of 90.7...Ranked 3rd in the NFC in passing yards with 3,882... Ended season 2nd in the NFL with 33 TD passes, which also represented a Green Bay record at the time, surpassing the 32 of Dickey in 1983...Produced the Packers' biggest play of the year in the 2nd-to-last game of the regular season with Green Bay needing a victory to keep its playoff hopes alive, he engineered a come-from-behind, 67-yard drive in the final 1:58 against Atlanta (12/18), capping the march with his diving, 9-yard TD run into the right corner of the end zone with only :14 remaining in the game to give the Packers a 21-17 win in the Packers' final game at Milwaukee County Stadium...Had key role in the Packers' 16-12 NFC Wild Card victory over Detroit at Lambeau Field (12/31)... Hit on 18-of-35 attempts for 211 yards, with 1 INT, in Divisional playoff loss at Dallas (1/8/95).

1993 Played in the Pro Bowl as a reserve when Phil Simms could not take part due to a shoulder problem...Started all 16 games, 1 of only 7 NFL QBs to do so...Pulled off one of the most spectacular plays in team history in NFC Wild Card playoff at Detroit (1/8/94)...With the Packers trailing 24-21 in the final minute, he scrambled and found Sterling Sharpe for a cross-field TD with :55 left in the game for a 28-24 win...Threw 2 more TD passes in losing effort (27-17) in Divisional playoff at Dallas the

following week (1/16/94).

1992 Named as the 3rd QB for the NFC Pro Bowl squad...At the time, was the youngest guarterback ever to play in AFC-NFC Pro Bowl (since 1971) at 23 years, 3 months, 28 days of age... Acquired from Atlanta by then-Packers General Manager Ron Wolf for a 1st-round draft selection in an offseason trade (2/10)... Helped Green Bay to its 2nd-best record in 20 years (9-7), soaring from designated backup to Pro Bowler in just 3 months... Began season as the understudy to incumbent Don Majkowski, he replaced an injured Majkowski (ankle) in the 1st quarter of Game 3 vs. Cincinnati (9/20) and led the Packers to a come-from-behind, 24-23 victory over the Bengals, forged by way of a 35-yard scoring pass to WR Kitrick Taylor with only 13 seconds remaining in the game...He went on to compile an 8-5 record as a starter...Did not play vs. Minnesota in regular-season opener (9/6), but saw action in 2nd-half relief role the next week at Tampa Bay (9/13), completing 8-of-14 passes for 73 yards...Engineered 2 TD drives in last 8:00 of the game to pull out 24-23 victory over Cincinnati (9/20) after relieving injured Majkowski in opening quarter, he threw for a season-high 289 yards and had 2 TDs against Bengals on 22-of-39 passing, throwing 1st career TD pass to Sharpe for a 5-yard score...Made 1st NFL start vs. Pittsburgh (9/27) and responded by completing 14-of-19 passes for 210 yards and 2 TDs, including a 76-yarder to Sharpe, with no INTs.

1991 Was a 2nd-round draft selection by the Falcons (33rd overall and 3rd QB, after Dan McGwire and Todd Marinovich)... Completed 14-of-32 passes for 160 yards and 2 TDs with 1 INT, in the preseason...Active for 3 games during the regular season, he played in 2 vs. LA Rams (10/27) and at Washington (11/10), officially attempting 4 incomplete passes in Redskins contest... After the 2004 season, Elias Sports Bureau changed Favre's official passing attempts for that Washington game; in researching Favre's early career, viewing a tape of the CBS broadcast, Elias determined that Favre actually threw 4 passes in the game (the RFK Stadium press box had mistakenly credited him with 5 attempts in hand-written statistics).

COLLEGE Led his Southern Mississippi team to 29 victories, including 2 bowl wins, during 4 varsity seasons (1987-90), and climaxed his college career with MVP award in the East-West Shrine game...Set school records for passing yards (8,193), pass attempts (1,234), completions (656), passing percentage (53.0) and TDs (55), with only 35 INTs...Overcame injuries in a serious summer car accident prior to his senior year to lead his team to an 8-3 record and just 8 points from an undefeated season...Suffered internal injuries in the accident on 7/14/90, he subsequently had 30 inches of his intestines surgically removed 24 days later (8/7/90)...Shocked his coaches and teammates by returning to the starting lineup a month later (9/8/90) and escorting the Golden Eagles to an upset over Alabama...Was MVP of All-American Bowl at conclusion of senior year...Became starter at Southern Miss in 3rd game of his freshman season...Had the No. 4 jersey he had worn at Southern Mississippi retired in September of 1993.

PREP Earned 5 letters in baseball (he led team in batting all 5 seasons) and 3 in football at Hancock North Central High School in Kiln, where his late father, Irvin, was his coach...Played QB and SS, also serving as P and PK...Played in Mississippi High School All Star game following senior season.

Year GP/GS	Att.	Comp.	Pct.	Yards	Yds/Att	TD	INT	LG	Sk/Yds	Rating
1991 (Atl)2/0	4	0	0.0	0	0.0	0	2	-	1/11	0.0
1992 (GB)15/13	471	302	64.1	3,227	6.9	18	13	76t	34/208	85.3
1993 (GB)16/16	522	318	60.9	3,303	6.3	19	24	66t	30/199	72.2
Playoffs2/2	71	43	60.6	535	7.5	5	3	48	2/4	89.8
1994 (GB)16/16	582	363	62.4	3,882	6.7	33	14	49	31/188	90.7
Playoffs2/2	73	41	56.2	473	6.5	0	1	59	2/15	70.2
1995 (GB)16/16	570	359	63.0	4,413	7.7	38	13	99t	33 /217	99.5
Playoffs3/3	102	66	64.7	805	7.9	8	2	73t	6/41	106.9
1996 (GB)16/16	543	325	59.9	3,899	7.2	39	13	80t	40 /241	95.8
Playoffs3/3	71	44	62.0	617	8.7	5	1	81t	7/60	107.5
1997 (GB)16/16	513	304	59.3	3,867	7.5	35	16	74	25 /176	92.6
Playoffs3/3	97	56	<i>57.7</i>	668	6.9	5	3	40	6/23	83.2
1998 (GB)16/16	551	347	63.0	4,212	7.6	31	23	84t	38 /223	87.8
Playoffs1/1	35	20	57.1	292	8.3	2	2	47	1/10	79.7
1999 (GB)16/16	595	341	57.3	4,091	6.9	22	23	74t	35 /223	74.7
2000 (GB)16/16	580	338	58.3	3,812	6.6	20	16	67t	33 /236	78.0
2001 (GB)16/16	510	314	61.6	3,921	7.7	32	15	67t	22 /151	94.1
Playoffs2/2	73	48	65.8	550	7.5	4	7	51	3/23	67.0
2002 (GB)16/16	551	341	61.9	3,658	6.6	27	16	85t	26 /188	85.6
Playoffs1/1	42	20	47.6	247	5.9	1	2	37	2/14	54.4
2003 (GB)16/16	471	308	65.4	3,361	7.1	32	21	66t	19 /137	90.4
Playoffs2/2	66	41	62.1	499	7.6	3	1	44	1/9	94.2
2004 (GB)16/16	540	346	64.1	4,088	7.6	30	17	79t	12 /93	92.4
Playoffs1/1	33	22	66.7	216	6.5	1	4	28	2/15	55.4
2005 (GB)16/16	607	372	61.3	3,881	6.4	20	29	59	24 /170	70.9
2006 (GB)16/16	613	343	56.0	3,885	6.3	18	18	82t	21 /134	72.7
2007 (GB)16/16	535	356	66.5	4,155	7.8	28	15	82t	15 /93	95.7
Playoffs2/2	58	37	63.8	409	7.1	5	2	90t	1/0	99.0
2008 (NYJ)16/16	522	343	65.7	3,472	6.7	22	22	56t	30 /213	81.0
2009 (Minn)16/16	531	363	68.4	4,202	7.9	33	7	63	34/247	107.2
Playoffs2/2	70	43	61.4	544	7.8	5	2	47t	3/20	97.6
Total 289/285	9,811	6,083	62.0	69,329	7.1	497	317	99t	503/3,348	86.6
Playoffs 24/24	<i>791</i>	483	61.1	<i>5,855</i>	7.4	44	<i>30</i>	90t	36/234	86.5
Record as Starter (regular/playoffs): 181-104/13-11; 8-5 in 1992, 9-7/1-1 in 1993, 9-7/1-1 in 1994, 11-5/2-1 in 1995, 13-3/3-0 in 1996, 13-3/2-1 in 1997, 11-5/0-1 in 1998, 8-8 in 1999, 9-7 in 2000, 12-4/1-1 in 2001, 12-4/0-1 in 2002, 10-6/1-1 in 2003, 10-6/0-1 in 2004,										

FAVRE'S CAREER STATISTICS

96, 13-3/2-1 in 1997, 11-5/0-1 in 1998, 8-8 in 1999, 9-7 in 2000, 12-4/1-1 in 2001, 12-4/0-1 in 2002, 10-6/1-1 in 2003, 10-6/0-1 in 2004, 4-12 in 2005, 8-8 in 2006, 13-3/1-1 in 2007, 9-7 in 2008, 12-4/1-1 in 2009.

TOUCHDOWN

Brett Favre has thrown TD passes to 58 different players in his career, including 8 different Vikings during the 2009 season.

PlayerTDs	David Martin9	Terry Mickens3
Antonio Freeman57		Chansi Stuckey3
Sterling Sharpe41	Anthony Morgan8	
Donald Driver36		Terry Glenn2
Robert Brooks32		Noah Herron2
Bubba Franks29		James Jones2
Bill Schroeder19	Percy Harvin6	Thomas Jones2
Javon Walker19	Jackie Harris6	
Mark Chmura16	Antonio Chatman5	Jeff Thomason2
Dorsey Levens16	Jerricho Cotchery5	Leon Washington2
Ahman Green14	Tony Fisher5	Ed West2
Greg Jennings14	Derrick Mayes5	Greg Lewis1
William Henderson13	Bernard Berrian 4	Naufahu Tahi1
Tyrone Davis12	Don Beebe4	Chester Taylor 1
Robert Ferguson12	Ruvell Martin4	Reggie Cobb1
Visanthe Shiancoe11	Mark Clayton3	Samkon Gado1
Keith Jackson11	Mark Ingram3	Charles Lee1
Edgar Bennett10	Dustin Keller3	Andre Rison1

Koren Robinson1
Harry Sydney1
Kitrick Taylor1
Darrell Thompson1
Wesley Walls1

RUSHING					
Year	Att.	Yards	Avg.	LG	TD
1992	47	198	4.2	19	1
1993	58	216	3.7	27	1
Playoffs	4	18	4.5	10	0
1994	42	202	4.8	36t	2
Playoffs	7	4	0.6	3	0
1995	39	181	4.6	40	3
Playoffs	4	10	2.5	8	0
1996	49	136	2.8	23	2
Playoffs	14	35	2.5	12	1
1997	58	187	3.2	16	1
Playoffs	7	-8	-1.1	6	0
1998	40	133	3.3	35	1
1999	28	142	5.1	20	0
2000	27	108	4.0	18	0
2001	38	56	1.5	14	1
Playoffs	7	6	0.8	6	0
2002	25	73	2.9	17	0
Playoffs	2	-1	-0.5	0	0
2003	18	15	0.8	7	0
Playoffs	2	2	1.0	3	0
2004	16	36	2.3	17	0
Playoffs	3	7	2.3	4	0
2005	18	62	3.4	20	0
2006	23	29	1.3	14	1
2007	29	12	0.4	21	0
Playoffs	1	-1	-1.0	-1	0
2008	21	43	2.0	27	1
2009	9	7	0.8	4	0
Playoffs	1	0	0.0	0	0
Totals	585	1,836	3.1	40	14
Playoffs	52	72	1.4	12	1

Brett Favre has posted the most wins by a starting QB in NFL history and has endured only 1 losing season in his 18 seasons as a starter.

MOST WINS BY STARTING QBs IN NFL HISTORY

Brett Favre	181-104
John Elway	148-82
Dan Marino	
Peyton Manning	131-61
Fran Tarkenton	

Peyton Manning131-61
Fran Tarkenton
FAVRE'S YEAR-BY-YEAR STARTING RESULTS
1992, Green Bay# 9-7
1993, Green Bay 9-7 (Divisional Playoffs)
1994, Green Bay 9-7 (Divisional Playoffs)
1995, Green Bay*11-5 (NFC Championship Game)
1996, Green Bay* 13-3 (Super Bowl XXXI Champions)
1997, Green Bay* 13-3 (Super Bowl XXXII)
1998, Green Bay11-5 (Wild Card Playoffs)
1999, Green Bay8-8
2000, Green Bay9-7
2001, Green Bay 12-4 (Divisional Playoffs)
2002, Green Bay* 12-4 (Wild Card Playoffs)
2003, Green Bay* 10-6 (Divisional Playoffs)
2004, Green Bay* 10-6 (Wild Card Playoffs)
2005, Green Bay 4-12
2006, Green Bay8-8
2007, Green Bay*
2008, NY Jets 9-7
2009, Minnesota*
Favre 8-5 as starter *NFC North/Central title
Tavie 0-3 as stated NOT NOTHING HILLS

SINGLE GAME PASS ATTEMPTS

OHIGEE GA	IIIL I AOO ATTEIII TO
61	vs. San Francisco (10/14/96)
58	at Chicago (12/4/05)
55	vs. New Orleans (9/17/06)
54	at Chicago (12/5/93)
51	vs. Miami (9/11/94)
51	vs. St. Louis (9/3/95)
51	at Carolina (12/25/05)
51	at Pittsburgh (10/25/09)

SINGLE GAME PASS COMPLETIONS

36	at Chicago (12/5/93)
34	at Pittsburgh (10/25/09)
33	at Atlanta (10/4/92)
33	at Houston (11/21/04)
33	vs. Minnesota (11/11/07)
32	vs. Cleveland (9/18/05)
32	at Minnesota (9/30/07)
32	vs. Chicago (11/29/09)

SINGLE GAME PASSING YARDS

402at Chicago (12/5/93)
399at Oakland (12/22/03)
395vs. San Francisco (10/14/96)
392vs. Chicago (11/29/09)
390vs. Tampa Bay (10/10/99)
388at Carolina (9/27/98)

SINGLE GAME TOUCHDOWN PASSES

6vs.	Arizona (9/28/08)
5vs.	Chicago (11/12/95)
5vs.	Minnesota (9/21/97)
5at	Carolina (9/27/98)

SINGLE GAME PASSER RATING

154.9	at Oakland (12/22/03)
148.7	vs. NY Giants (1/3/10)
147.2	vs. Chicago (11/12/95)
143.6	vs. Tampa Bay (11/26/95)
142.8	at New Orleans (12/16/95
142.6	vs. Tennessee (12/20/98)

LONGEST PASSES

99t	at Chicago (9/22/95)	to Robert Brooks
90t	vs. NY Giants (1/20/08)*	to Donald Driver
85t	at Chicago (10/7/02)	to Donald Driver
84t	vs. Detroit (9/6/98)	to Antonio Freeman
84t	at Minnesota (11/17/02)	to Donald Driver
82t	at Minnesota (11/12/06)	to Donald Driver
82t	at Denver (10/29/07)	to Greg Jennings
*playoffs		

12/11 Chicago*31	19	250	61.3	3	1	35	2	105.6	W 40-3
12/18 Atlanta*44	29	321	65.9	2	1	40	2	93.1	W 21-17
12/24 @ Tampa Bay*36	24	291	66.7	3	1	49	1	107.5	W 34-19
TOTALS	363	3,882	62.4	33	14	49	31	90.7	
PLAYOFFS									
12/31 Detroit*	23	262	60.5	0	0	33	1	81.3	W 16-12
1/8/95 @ Dallas*35	18	211	51.4	0	1	59	1	58.2	L 9-35
TOTALS	41	473	56.2	0	1	59	2	70.2	
1995 GREEN BAY Att	Cmp	Yds	Pct	TD	INT	Lg	Sk	Rtg	Score
9/35t. Louis*51	29	299	56.9	2	3	29	4	62.5	L 14-17
9/11 @ Chicago*37	21	312	56.8	3	1	99t	2	100.3	W 27-24
9/17 NY Giants*25	14	141	56.0	2	0	19t	4	98.9	W 14-6
9/24 @ Jacksonville*30	20	202	66.7	2	1	29t	2	94.0	W 24-14
10/8 @ Dallas*41	21	295	51.2	1	1	30	0	72.7	L 24-34
10/15 Detroit*34	23	342	67.6	2	0	35	2	120.0	W 30-21
10/22 Minnesota*43	22	295	51.2	4	0	32	3	104.3	W 38-21
10/29 @ Detroit*43	26	304	60.5	1	3	77t	1	60.6	L 16-24
11/5 @ Minnesota*30	17	177	56.7	0	2	21	4	46.1	L 24-27
11/12 Chicago*33	25	336	75.8	5	0	44t	3	147.2	W 35-28
11/19@ Cleveland*28	23	210	82.1	3	0	27	2	133.6	W 31-20
11/26 Tampa Bay*24	16	267	66.7	3	0	54t	1	143.6	W 35-13
12/3 Cincinnati*43	31	339	72.1	3	1	29	1	108.6	W 24-10
12/10 @ Tampa Bay*46	27	285	58.7	1	1	35	0	75.0	L 10-13 ot
12/16 @ New Orleans*30	21	308	70.0	4	0	40t	2	142.8	W 34-23
12/24 Pittsburgh*32 TOTALS570	23 359	301 4,413	71.9 63.0	2 38	0 13	28 99t	2 33	122.0 99.5	W 24-19
PLAYOFFS	339	4,413	03.0	30	10	331	33	39.0	
12/31 Atlanta*35	24	199	68.6	3	0	20	1	111.5	W 37-20
1/6/96 @ San Francisco*28	21	299	75.0	2	0	53	1	132.9	W 27-17
1/14/96 @ Dallas*39	21	307	53.8	3	2	73t	4	84.0	L 27-38
TOTALS	66	805	64.7	8	2	73t	6	106.9	
1996 GREEN BAY Att	Cmp	Yds	Pct	TD	INT	Lg	Sk	Rtg	Score
9/1@ Tampa Bay*27	20	247	74.1	4	0	51t	1	141.5	W 34-3
9/9 Philadelphia*31	17	261	54.8	3	0	38	1	1151	W 39-13
9/15 San Diego*33	22							115.1	
		231	66.7	3	1	32	2	104.5	W 42-10
9/22@ Minnesota*27	14	231 198	66.7 51.9	3 2	1 1	32 80t	2 7		
9/22@ Minnesota*27 9/29@ Seattle*34								104.5	W 42-10
	14	198	51.9	2 4 4	1 0 1	80t	7 2 2	104.5 85.1	W 42-10 L 21-30
9/29 @ Seattle*	14 20	198 209	51.9 58.8 66.7 45.9	2 4 4 1	1 0 1 2	80t 28	7 2 2 2	104.5 85.1 115.9 119.8 59.1	W 42-10 L 21-30 W 31-10 W 37-6 W 23-20 ot
9/29 @ Seattle*	14 20 18 28 19	198 209 246 395 178	51.9 58.8 66.7 45.9 61.3	2 4 4 1 0	1 0 1 2	80t 28 50t 59t 26	7 2 2 2 2	104.5 85.1 115.9 119.8 59.1 63.6	W 42-10 L 21-30 W 31-10 W 37-6 W 23-20 ot W 13-7
9/29 @ Seattle* 34 10/6 @ Chicago* 27 10/14 San Francisco* 61 10/27 Tampa Bay* 31 11/3 Detroit* 35	14 20 18 28 19 24	198 209 246 395 178 281	51.9 58.8 66.7 45.9 61.3 68.6	2 4 4 1 0 4	1 0 1 2 1	80t 28 50t 59t 26 65t	7 2 2 2 2 2 4	104.5 85.1 115.9 119.8 59.1 63.6 118.9	W 42-10 L 21-30 W 31-10 W 37-6 W 23-20 ot W 13-7 W 28-18
9/29 @ Seattle* 34 10/6 @ Chicago* 27 10/14 San Francisco* 61 10/27 Tampa Bay* 31 11/3 Detroit* 35 11/10 @ Kansas City* 49	14 20 18 28 19 24 27	198 209 246 395 178 281 314	51.9 58.8 66.7 45.9 61.3 68.6 55.1	2 4 4 1 0 4 2	1 0 1 2 1 1	80t 28 50t 59t 26 65t 49	7 2 2 2 2 2 4 4	104.5 85.1 115.9 119.8 59.1 63.6 118.9 79.8	W 42-10 L 21-30 W 31-10 W 37-6 W 23-20 ot W 13-7 W 28-18 L 20-27
9/29 @ Seattle* 34 10/6 @ Chicago* 27 10/14 San Francisco* 61 10/27 Tampa Bay* 31 11/3 Detroit* 35 11/10 @ Kansas City* 49 11/18 @ Dallas* 37	14 20 18 28 19 24 27 21	198 209 246 395 178 281 314 194	51.9 58.8 66.7 45.9 61.3 68.6 55.1 56.8	2 4 4 1 0 4 2	1 0 1 2 1 1 1	80t 28 50t 59t 26 65t 49 25	7 2 2 2 2 2 4 4 4	104.5 85.1 115.9 119.8 59.1 63.6 118.9 79.8 80.2	W 42-10 L 21-30 W 31-10 W 37-6 W 23-20 ot W 13-7 W 28-18 L 20-27 L 6-21
9/29 @ Seattle* 34 10/6 @ Chicago* 27 10/14 San Francisco* 61 10/27 Tampa Bay* 31 11/3 Detroit* 35 11/10 @ Kansas City* 49 11/18 @ Dallas* 37 11/24 @ St. Louis* 38	14 20 18 28 19 24 27 21 25	198 209 246 395 178 281 314 194	51.9 58.8 66.7 45.9 61.3 68.6 55.1 56.8 65.8	2 4 4 1 0 4 2 1	1 0 1 2 1 1 1 0 2	80t 28 50t 59t 26 65t 49 25	7 2 2 2 2 2 4 4 4 4	104.5 85.1 115.9 119.8 59.1 63.6 118.9 79.8 80.2 73.6	W 42-10 L 21-30 W 31-10 W 37-6 W 23-20 ot W 13-7 W 28-18 L 20-27 L 6-21 W 24-9
9/29 @ Seattle* 34 10/6 @ Chicago* 27 10/14 San Francisco* 61 10/27 Tampa Bay* 31 11/3 Detroit* 35 11/10 @ Kansas City* 49 11/18 @ Dallas* 37 11/24 @ St. Louis* 38 12/1 Chicago* 27	14 20 18 28 19 24 27 21 25	198 209 246 395 178 281 314 194 192 231	51.9 58.8 66.7 45.9 61.3 68.6 55.1 56.8 65.8 70.4	2 4 4 1 0 4 2 1 2	1 0 1 2 1 1 1 0 2	80t 28 50t 59t 26 65t 49 25 14	7 2 2 2 2 4 4 4 1 2	104.5 85.1 115.9 119.8 59.1 63.6 118.9 79.8 80.2 73.6 108.7	W 42-10 L 21-30 W 31-10 W 37-6 W 23-20 ot W 13-7 W 28-18 L 20-27 L 6-21 W 24-9 W 28-17
9/29 @ Seattle* 34 10/6 @ Chicago* 27 10/14 San Francisco* 61 10/27 Tampa Bay* 31 11/3 Detroit* 35 11/10 @ Kansas City* 49 11/18 @ Dallas* 37 11/24 @ St. Louis* 38 12/1 Chicago* 27 12/8 Denver* 38	14 20 18 28 19 24 27 21 25 19	198 209 246 395 178 281 314 194 192 231 280	51.9 58.8 66.7 45.9 61.3 68.6 55.1 56.8 65.8 70.4 52.6	2 4 4 1 0 4 2 1 2 1 4	1 0 1 2 1 1 1 0 2 0 2	80t 28 50t 59t 26 65t 49 25 14 41 51t	7 2 2 2 2 4 4 4 4 1 2	104.5 85.1 115.9 119.8 59.1 63.6 118.9 79.8 80.2 73.6 108.7 89.8	W 42-10 L 21-30 W 31-10 W 37-6 W 23-20 ot W 13-7 W 28-18 L 20-27 L 6-21 W 24-9 W 28-17 W 41-6
9/29 @ Seattle* 34 10/6 @ Chicago* 27 10/14 San Francisco* 61 10/27 Tampa Bay* 31 11/3 Detroit* 35 11/10 @ Kansas City* 49 11/18 @ Dallas* 37 11/24 @ St. Louis* 38 12/1 Chicago* 27 12/8 Denver* 38 12/15 @ Detroit* 25	14 20 18 28 19 24 27 21 25 19 20	198 209 246 395 178 281 314 194 192 231 280 240	51.9 58.8 66.7 45.9 61.3 68.6 55.1 56.8 65.8 70.4 52.6 64.0	2 4 4 1 0 4 2 1 2 1 4	1 0 1 2 1 1 1 0 2 0 2	80t 28 50t 59t 26 65t 49 25 14 41 51t 40	7 2 2 2 2 4 4 4 4 1 2 1 3	104.5 85.1 115.9 119.8 59.1 63.6 118.9 79.8 80.2 73.6 108.7 89.8 92.1	W 42-10 L 21-30 W 31-10 W 37-6 W 23-20 ot W 13-7 W 28-18 L 20-27 L 6-21 W 24-9 W 28-17 W 41-6 W 31-3
9/29 @ Seattle* 34 10/6 @ Chicago* 27 10/14 San Francisco* 61 10/27 Tampa Bay* 31 11/3 Detroit* 35 11/10 @ Kansas City* 49 11/18 @ Dallas* 37 11/24 @ St. Louis* 38 12/1 Chicago* 27 12/8 Denver* 38 12/15 @ Detroit* 25 12/22 Minnesota* 23	14 20 18 28 19 24 27 21 25 19 20 16	198 209 246 395 178 281 314 194 192 231 280 240 202	51.9 58.8 66.7 45.9 61.3 68.6 55.1 56.8 65.8 70.4 52.6 64.0 65.2	2 4 4 1 0 4 2 1 2 1 4 1 3	1 0 1 2 1 1 1 0 2 0 2 1 0	80t 28 50t 59t 26 65t 49 25 14 41 51t 40 37	7 2 2 2 2 4 4 4 1 2 1 3	104.5 85.1 115.9 119.8 59.1 63.6 118.9 79.8 80.2 73.6 108.7 89.8 92.1	W 42-10 L 21-30 W 31-10 W 37-6 W 23-20 ot W 13-7 W 28-18 L 20-27 L 6-21 W 24-9 W 28-17 W 41-6
9/29 @ Seattle* 34 10/6 @ Chicago* 27 10/14 San Francisco* 61 10/27 Tampa Bay* 31 11/3 Detroit* 35 11/10 @ Kansas City* 49 11/18 @ Dallas* 37 11/24 @ St. Louis* 38 12/1 Chicago* 27 12/8 Denver* 38 12/15 @ Detroit* 25	14 20 18 28 19 24 27 21 25 19 20	198 209 246 395 178 281 314 194 192 231 280 240	51.9 58.8 66.7 45.9 61.3 68.6 55.1 56.8 65.8 70.4 52.6 64.0	2 4 4 1 0 4 2 1 2 1 4	1 0 1 2 1 1 1 0 2 0 2	80t 28 50t 59t 26 65t 49 25 14 41 51t 40	7 2 2 2 2 4 4 4 4 1 2 1 3	104.5 85.1 115.9 119.8 59.1 63.6 118.9 79.8 80.2 73.6 108.7 89.8 92.1	W 42-10 L 21-30 W 31-10 W 37-6 W 23-20 ot W 13-7 W 28-18 L 20-27 L 6-21 W 24-9 W 28-17 W 41-6 W 31-3
9/29 @ Seattle* 34 10/6 @ Chicago* 27 10/14 San Francisco* 61 10/27 Tampa Bay* 31 11/3 Detroit* 35 11/10 @ Kansas City* 49 11/18 @ Dallas* 37 11/24 @ St. Louis* 38 12/1 Chicago* 27 12/8 Denver* 38 12/15 @ Detroit* 25 12/22 Minnesota* 23 TOTALS 543 PLAYOFFS 1/4/97 San Francisco* 15	14 20 18 28 19 24 27 21 25 19 20 16	198 209 246 395 178 281 314 194 192 231 280 240 202	51.9 58.8 66.7 45.9 61.3 68.6 55.1 56.8 65.8 70.4 52.6 64.0 65.2	2 4 4 1 0 4 2 1 2 1 4 1 3 3 39	1 0 1 2 1 1 1 0 2 0 2 1 0 1 3	80t 28 50t 59t 26 65t 49 25 14 41 51t 40 37	7 2 2 2 2 4 4 4 1 2 1 3 2 40	104.5 85.1 115.9 119.8 59.1 63.6 118.9 79.8 80.2 73.6 108.7 89.8 92.1 132.6 95.8	W 42-10 L 21-30 W 31-10 W 37-6 W 23-20 ot W 13-7 W 28-18 L 20-27 L 6-21 W 24-9 W 28-17 W 41-6 W 31-3
9/29 @ Seattle* 34 10/6 @ Chicago* 27 10/14 San Francisco* 61 10/27 Tampa Bay* 31 11/3 Detroit* 35 11/10 @ Kansas City* 49 11/18 @ Dallas* 37 11/24 @ St. Louis* 38 12/1 Chicago* 27 12/8 Denver* 38 12/15 @ Detroit* 25 12/22 Minnesota* 23 10TALS 543 PLAYOFFS 1/4/97 San Francisco* 15 1/12/97 Carolina* 29	14 20 18 28 19 24 27 21 25 19 20 16 15 325	198 209 246 395 178 281 314 194 192 231 280 240 202 3,899	51.9 58.8 66.7 45.9 61.3 68.6 55.1 56.8 65.8 70.4 52.6 64.0 65.2 59.9	2 4 4 1 0 4 2 1 2 1 4 1 3 3 39	1 0 1 2 1 1 1 0 2 0 0 2 1 1 0 13 0 1	80t 28 50t 59t 26 65t 49 25 14 41 51t 40 37 80t	7 2 2 2 2 4 4 4 1 2 1 3 2 40	104.5 85.1 115.9 119.8 59.1 63.6 118.9 79.8 80.2 73.6 108.7 89.8 92.1 132.6 95.8	W 42-10 L 21-30 W 31-10 W 37-6 W 23-20 ot W 13-7 W 28-18 L 20-27 L 6-21 W 24-9 W 28-17 W 41-6 W 31-3 W 38-10
9/29 @ Seattle* 34 10/6 @ Chicago* 27 10/14 San Francisco* 61 10/27 Tampa Bay* 31 11/3 Detroit* 35 11/10 @ Kansas City* 49 11/18 @ Dallas* 37 11/24 @ St. Louis* 38 12/1 Chicago* 27 12/8 Denver* 38 12/15 @ Detroit* 25 12/22 Minnesota* 23 10TALS 543 PLAYOFFS 1/4/97 San Francisco* 15 1/12/97 Carolina* 29 1/26/97 New England* 27	14 20 18 28 19 24 27 21 25 19 20 16 15 325	198 209 246 395 178 281 314 194 192 231 280 240 202 3.899	51.9 58.8 66.7 45.9 61.3 68.6 55.1 56.8 65.8 70.4 52.6 64.0 65.2 59.9 73.3 65.5 51.9	2 4 4 1 0 4 2 1 2 1 4 1 3 3 39	1 0 1 2 1 1 1 0 2 0 0 2 1 1 0 13 0 1 0 0	80t 28 50t 59t 26 65t 49 25 14 41 51t 40 37 80t	7 2 2 2 2 4 4 4 1 2 1 3 2 40	104.5 85.1 115.9 119.8 59.1 63.6 118.9 79.8 80.2 73.6 108.7 89.8 92.1 132.6 95.8	W 42-10 L 21-30 W 31-10 W 37-6 W 23-20 ot W 13-7 W 28-18 L 20-27 L 6-21 W 24-9 W 28-17 W 41-6 W 31-3 W 38-10
9/29 @ Seattle* 34 10/6 @ Chicago* 27 10/14 San Francisco* 61 10/27 Tampa Bay* 31 11/3 Detroit* 35 11/10 @ Kansas City* 49 11/18 @ Dallas* 37 11/24 @ St. Louis* 38 12/1 Chicago* 27 12/8 Denver* 38 12/15 @ Detroit* 25 12/22 Minnesota* 23 10TALS 543 PLAYOFFS 1/4/97 San Francisco* 15 1/12/97 Carolina* 29	14 20 18 28 19 24 27 21 25 19 20 16 15 325	198 209 246 395 178 281 314 194 192 231 280 240 202 3,899	51.9 58.8 66.7 45.9 61.3 68.6 55.1 56.8 65.8 70.4 52.6 64.0 65.2 59.9	2 4 4 1 0 4 2 1 2 1 4 1 3 3 39	1 0 1 2 1 1 1 0 2 0 0 2 1 1 0 13 0 1	80t 28 50t 59t 26 65t 49 25 14 41 51t 40 37 80t	7 2 2 2 2 4 4 4 1 2 1 3 2 40	104.5 85.1 115.9 119.8 59.1 63.6 118.9 79.8 80.2 73.6 108.7 89.8 92.1 132.6 95.8	W 42-10 L 21-30 W 31-10 W 37-6 W 23-20 ot W 13-7 W 28-18 L 20-27 L 6-21 W 24-9 W 28-17 W 41-6 W 31-3 W 38-10
9/29	14 20 18 28 19 24 27 21 25 19 20 16 15 325 11 19 14 44 Cmp	198 209 246 395 178 281 314 194 192 231 280 240 202 3,899 79 292 246 617 Yds	51.9 58.8 66.7 45.9 61.3 68.6 55.1 56.8 65.8 70.4 52.6 64.0 65.2 59.9 73.3 65.5 51.9 62.0 Pct	2 4 4 1 0 4 2 1 2 1 4 1 3 3 39 1 2 5 5	1 0 1 2 1 1 1 0 0 2 0 0 2 1 1 0 0 13 0 1 1 INT	80t 28 50t 59t 26 65t 49 25 14 41 51t 40 37 80t 18 66 81t 81t	7 2 2 2 4 4 4 1 2 1 3 2 40 1 5 7	104.5 85.1 115.9 119.8 59.1 63.6 118.9 79.8 80.2 73.6 108.7 89.8 92.1 132.6 95.8 107.4 107.3 107.9	W 42-10 L 21-30 W 31-10 W 37-6 W 23-20 ot W 13-7 W 28-18 L 20-27 L 6-27 W 24-9 W 28-17 W 41-6 W 31-3 W 35-14 W 30-13 W 35-21
9/29	14 20 18 28 19 24 27 21 25 19 20 16 15 325 11 19 14 44 Cmp 15	198 209 246 395 178 281 314 194 192 231 280 240 202 3,899 79 292 246 617 Yds 226	51.9 58.8 66.7 45.9 61.3 68.6 55.1 56.8 65.8 70.4 52.6 64.0 65.2 59.9 73.3 65.5 51.9 62.0 Pct 68.2	2 4 4 1 0 4 2 1 2 1 4 1 3 3 39 1 2 5 5 TD 2	1 0 1 2 1 1 1 0 0 2 2 0 0 2 2 1 0 0 13 0 1 1 INT 1	80t 28 50t 59t 26 65t 49 25 14 41 51t 40 37 80t 18 66 81t Lg 44	7 2 2 2 4 4 4 1 2 1 3 2 40 1 5 7	104.5 85.1 115.9 119.8 59.1 63.6 118.9 79.8 80.2 73.6 108.7 89.8 92.1 132.6 95.8 107.4 107.3 107.9 Rtg	W 42-10 L 21-30 W 31-10 W 37-6 W 23-20 ot W 13-7 W 28-18 L 20-27 L 6-21 W 24-9 W 28-17 W 41-6 W 31-3 W 35-14 W 30-13 W 35-21
9/29	14 20 18 28 19 24 27 21 25 19 20 16 15 325 11 19 14 44 Cmp	198 209 246 395 178 281 314 194 192 231 280 240 202 3,899 79 292 246 617 Yds	51.9 58.8 66.7 45.9 61.3 68.6 55.1 56.8 65.8 70.4 52.6 64.0 65.2 59.9 73.3 65.5 51.9 62.0 Pct	2 4 4 1 0 4 2 1 2 1 4 1 3 3 39 1 2 5 5	1 0 1 2 1 1 1 0 0 2 0 0 2 1 1 0 0 13 0 1 1 INT	80t 28 50t 59t 26 65t 49 25 14 41 51t 40 37 80t 18 66 81t 81t	7 2 2 2 4 4 4 1 2 1 3 2 40 1 5 7	104.5 85.1 115.9 119.8 59.1 63.6 118.9 79.8 80.2 73.6 108.7 89.8 92.1 132.6 95.8 107.4 107.3 107.9	W 42-10 L 21-30 W 31-10 W 37-6 W 23-20 ot W 13-7 W 28-18 L 20-27 L 6-21 W 24-9 W 28-17 W 41-6 W 31-3 W 38-10 W 35-14 W 30-13 W 35-21

9/21 Minnesota*31	18	266	58.1	5	2	28t	2	98.9	W 38-32
9/28 @ Detroit*43	22	295	51.2	1	3	45	2	52.0	L 15-26
10/5 Tampa Bay*31	21	191	67.7	2	0	31t	3	105.7	W 21-16
10/12 @ Chicago*35	19	177	54.3	3	1	18	0	85.1	W 24-23
10/27 @ New England*34	23	239	67.6	3	0	32t	1	117.2	W 28-10
11/2 Detroit*28	15	181	53.6	1	1	28	2	70.7	W 20-10
11/9 St. Louis*37	18	306	48.6	1	2	45	2	63.6	W 17-7
11/16 @ Indiana*25	18	363	72.0	3	2	74	3	120.4	L 38-41
11/23 Dallas*35	22	203	62.9	4	1	36	2	104.8	W 45-17
12/1 @ Minnesota*29	15	196	51.7	1	0	31	1	84.8	W 27-11
12/7 @ Tampa Bay*33	25	280	75.8	2	1	43t	0	108.1	W 17-6
12/14 @ Carolina*34	18	256	52.9	3	1	58t	3	94.7	W 31-10
12/20 Buffalo*18	12	156	66.7	2	0	38	0	130.8	W 31-21
TOTALS	304	3.867	59.3	35	16	74	25	92.6	
PLAYOFFS		0,001	00.0					02.0	
1/4/98 Tampa Bay*28	15	190	53.6	1	2	26	4	57.1	W 21-7
• •									
1/11/98 @ San Francisco*27	16	222	59.3	1	0	40	1	98.1	W 23-10
1/25/98@ Denver*42	25	256	59.5	3	1	27	1	91.0	L 24-31
TOTALS	56	668	57.7	5	3	40	6	83.2	
1998 GREEN BAY Att	Cmn	Vdo	Det	TD	INT	l a	OI.	Die	Coore
	Cmp	Yds	Pct	TD	INT	Lg	Sk	Rtg	Score
9/6 Detroit*	24	277	75.0	2	0	84t	2	121.5	W 38-19
9/13 Tampa Bay*33	22	237	66.7	2	0	38t	4	107.8	W 23-15
9/20@ Cincinnati*35	23	274	65.7	1	1	28	3	87.1	W 13-6
9/27 @ Carolina*45	27	388	60.0	5	3	33t	2	97.3	W 37-30
10/5 Minnesota*23	13	114	56.5	0	3	17	2	30.3	L 24-37
10/15@ Detroit*43	22	300	51.2	2	3	67t	2	60.2	L 20-27
10/25 Baltimore*41	22	260	53.7	2	2	44	1	69.2	W 28-10
11/1 San Francisco*28	15	279	53.6	3	3	80t	2	84.4	W 36-22
11/9 @ Pittsburgh*39	22	234	56.4	0	1	26	3	63.4	L 20-27
11/15 @ NY Giants*33	21	267	63.6	2	0	60t	1	109.0	W 37-3
11/22@ Minnesota*39	31	303	79.5	2	1	19	3	105.4	L 14-28
11/29 Philadelphia*	20	321	60.6	2	2	46	0	88.1	W 24-16
12/7 @ Tampa Bay*41	29	262	70.7	2	0	22	8		L 22-24
								103.9	
12/13 Chicago*42	26	290	61.9	2	2	23	3	78.5	W 26-20
12/20 Tennessee*22	14	253	63.6	3	0	68t	2	142.6	W 30-22
12/27@ Chicago*22	16	153	72.7	1	2	23	0	68.9	W 16-13
TOTALS	347	4,212	63.0	31	23	84t	38	87.8	
PLAYOFFS									
1/3/99 @ San Francisco*35	20	292	57.1	2	2	47	1	79.7	L 27-30
1999 GREEN BAY Att	Cmp	Yds	Pct	TD	INT	Lg	Sk/Yds	Rtg	Score
9/12 Oakland*47	28	333	59.6	4	3	51	3	83.0	W 28-24
9/19@ Detroit*41	20	288	48.8	0	1	50	1	61.8	L 15-23
9/26 Minnesota*39	24	304	61.5	1	0	37	2	94.4	W 23-20
10/10 Tampa Bay*40	22	390	55.0	2	0	51	5	105.2	W 26-23
10/17 @ Denver*23	7	120	30.4	0	3	54	1	9.6	L 10-31
10/24@ San Diego*22	12	173	54.5	3	1	35	1	100.9	W 31-3
11/1 Seattle*35	14	180	40.0	1	4	74t	3	26.8	L 7-27
11/7 Chicago*40	27	267	67.5	1	1	29	3	84.1	L 13-14
11/14@ Dallas*50									
	26	260	52.0	1	2	28t	3	57.1	L 13-27
11/21 Detroit*	26	309	65.0	1	0	53	1	96.8	W 26-17
11/29 @ San Francisco*	24	236	68.6	2	0	27	1	106.4	W 20-3
12/5 @ Chicago*24	17	155	70.8	1	2	33	2	67.2	W 35-19
12/12 Carolina*38	26	302	68.4	2	1	26	2	98.8	L 31-33
12/20 @ Minnesota*39	22	229	56.4	0	2	22	4	52.2	L 20-24
12/26 @ Tampa Bay*48	25	234	52.1	1	2	27	1	55.4	L 10-29
1/2/200 Arizona*34	21	311	61.8	2	1	46	2	99.0	W 49-24
TOTALS	341	4,091	57.3	22	23	74t	35	74.7	

2000 GREEN BAYAtt	Cmp	Yds	Pct	TD	INT	Lg	Sk	Rtg	Score
9/3 NY Jets*34	14	152	41.2	1	1	48	1	52.6	L 16-20
9/10 @ Buffalo*35	25	269	71.4	2	0	49	4	112.7	L 18-27
9/17 Philadelphia*33	18	189	54.5	0	3	26	5	33.5	W 6-3
9/24 @ Arizona*31	17	277	54.8	1	0	55t	1	95.8	W 29-3
10/1 Chicago*48	31	333	64.6	3	1	32	2	97.0	L 24-27
10/8 @ Detroit*43	27	293	62.8	2	3	38	4	69.2	L 24-31
10/15 San Francisco*27	20	266	74.1	1	0	67t	2	117.2	W 31-28
10/29 @ Miami*34	21	194	61.8	0	1	21	2	65.1	L 20-28
11/6 Minnesota*36	17	235	47.2	2	0	43t	2	87.2	W 26-20 ot
11/12 @ Tampa Bav*25	14	117	56.0	0	0	17	1	68.3	L 15-20
11/19 Indianapolis*	23	301	63.9	2	1	32	2	97.1	W 26-24
11/27@ Carolina*51	31	267	60.8	1	3	32t	3	56.6	L 14-31
12/3 @ Chicago*31	19	225	61.3	1	0	38	0	94.2	W 28-6
12/10 Detroit*	15	208	41.7	1	1	45	2	58.6	W 26-13
12/17 @ Minnesota*	26	290	68.4	3	0	41	1	117.2	W 33-28
12/24 Tampa Bay*42	20	196	47.6	0	2	20	1	41.4	W 17-14 ot
TOTALS	338	3,812	58.3	20	16	67t	33	78.0	
2001 GREEN BAY Att	Cmp	Yds	Pct	TD	INT	Lg	Sk	Rtg	Score
9/9 Detroit*28	22	260	78.6	2	0	35	3	129.2	W 28-6
9/24 Washington*31	20	236	64.5	3	1	41t	1	106.4	W 37-0
9/30 @ Carolina*	25	308	64.1	3	2	21	0	92.7	W 28-7
10/7 @ Tampa Bay*35	20	258	57.1	1	3	67t	1	54.2	L 10-14
10/14 Baltimore*34	27	337	79.4	3	0	47	2	137.4	
									W 31-23
10/21 @ Minnesota*35	21	169	60.0	2	1	26	1	79.3	L 13-35
11/4 Tampa Bay*27	16	180	59.3	1	2	23	1	60.7	W 21-20
11/11 @ Chicago*32	19	268	59.4	2	1	41t	1	94.3	W 20-12
11/18 Atlanta*29	16	262	55.2	2	3	56	2	69.1	L 20-23
11/22@ Detroit*26	18	252	69.2	2	0	35t	2	125.8	W 29-27
12/3 @ Jacksonville*42	24	362	57.1	3	0	63	1	109.4	W 28-21
12/9 Chicago*27	15	207	55.6	1	1	38	2	77.2	W 17-7
12/16 @ Tennessee*38	20	199	52.6	2	1	29	2	74.3	L 20-26
12/23 Cleveland*28	18	139	64.3	3	0	16t	0	112.1	W 30-7
12/30 Minnesota*29	18	169	62.1	0	0	20	2	78.1	W 24-13
1/6/02 @ NY Giants*30	15	315	50.0	2	0	54t	1	109.7	W 34-25
TOTALS	314	3,921	61.6	32	15	67t	22	94.1	
PLAYOFFS									
1/13/02 San Francisco*29	22	269	75.9	2	1	51	1	112.6	W 25-15
1/20/02 @ St. Louis*44	26	281	59.1	2	6	27	2	53.5	L 17-45
TOTALS	48	550	65.8	4	7	51	3	67.0	
2002 GREEN BAY Att	Cmp	Yds	Pct	TD	INT	Lg	Sk	Rtg	Score
9/8 Atlanta*36	25	284	69.4	2	0	42	2	111.3	W 37-34 ot
9/15 @ New Orleans*44	29	270	65.9	2	1	27	1	88.3	L 20-35
9/22@ Detroit*47	31	357	66.0	3	1	37	1	101.1	W 37-31
9/29 Carolina*32	18	200	56.3	1	1	22t	4	72.4	W 17-14
10/7@ Chicago*33	22	359	66.7	3	0	85t	3	133.3	W 34-21
10/13 @ New England*	17	147	63.0	3	0	29	1	114.3	W 28-10
10/20 Washington*14	11	89	78.6	0	0	15	1	93.2	W 30-9
•									
11/4 Miami*	16	187	64.0	1	1	30 46	2	83.3	W 24-10
	26	351	66.7	2	0	46	2	112.2	W 40-14
11/17 @ Minnesota*43	24	296	55.8	2	3	84t	0	63.7	L 21-31
11/24 @ Tampa Bay*38	20	196	52.6	1	4	30	3	36.6	L 7-21
12/1 Chicago*42	24	221	57.1	2	1	42	1	77.6	W 30-20
12/8 Minnesota*32	22	214	68.8	2	1	40t	1	95.1	W 26-22
12/15 @ San Francisco*33	25	201	75.8	1	0	23	1	100.7	W 20-14
12/22 Buffalo*33	15	114	45.5	1	2	20	2	39.2	W 10-0
12/29@ NY Jets*33	16	172	48.5	1	1	23	1	61.7	L 17-42
TOTALS	341	3,658	61.9	27	16	85t	26	85.6	

PLAYERS

12/11 Detroit*31	21	170	67.7	0	1	19	3	67.9	W 16-13 ot
12/19 @ Baltimore*29	14	144	48.3	0	2	31	0	34.3	L 3-48
12/25 Chicago*51	30	317	58.8	0	4	56	2	44.3	L 17-24
1/1/06 Seattle*37	21	259	56.8	1	1	59	3	76.3	W 23-17
TOTALS	372	3,881	61.3	20	29	59	24	70.9	
2006 GREEN BAY Att	Cmp	Yds	Pct	TD	INT	Lg	Sk	Rtg	Score
9/10 Chicago*29	15	170	51.7	0	2	25	3	40.9	L 0-26
9/17 New Orleans*	31	340	56.4	3	1	48	2	85.4	L 27-34
9/24 @ Detroit*	25	340	69.4	3	0	75t	0	127.1	W 31-24
10/2 @ Philadelphia*44	22	205	50.0	0	2	30	0	44.2	L 9-31
10/8 St. Louis*39	22	220	56.4	1	0	46t	2	81.1	L 20-23
10/22 @ Miami*35	19	206	54.3	2	0	34t	2	90.9	W 34-24
10/29 Arizona*	17	180	68.0	1	0	23	0	102.1	W 34-24 W 31-14
11/5 @ Buffalo*47	28	287	59.6	1	2	25	2	66.5	L 10-24
11/12 @ Minnesota*42	24	347	57.1	2	0	82t	0	100.0	W 23-17
11/19 New England*15	5	73	33.3	0	0	38	2	50.1	L 0-35
11/27 @ Seattle*36	22	266	61.1	1	3	48t	1	58.3	L 24-34
12/3 NY Jets*47	24	214	51.1	1	2	20t	2	53.0	L 10-38
12/10 @ San Francisco*34	22	293	64.7	2	0	68t	1	111.5	W 30-19
12/17 Detroit*	20	174	54.1	0	3	21	1	32.9	W 17-9
12/21 Minnesota*50	26	285	52.0	0	2	36	1	52.5	W 17-3 W 9-7
12/31 @ Chicago*42	21	285	50.0	1	1	35	2	70.0	W 26-7
TOTALS613	343	3,885	56.0	18	18	82t	21	70.0 72.7	W 20-1
TOTALO	040	0,000	00.0	10	10	021		12.1	
2007 GREEN BAY Att	Cmp	Yds	Pct	TD	INT	Lg	Sk	Rtg	Score
9/9 Philadelphia*42	23	206	54.8	0	1	22	4	58.2	W 16-13
9/16 @ NY Giants*38	29	286	76.3	3	1	46	1	112.4	W 35-13
9/23 San Diego*45	28	369	62.2	3	0	57t	2	110.3	W 31-24
9/30 @ Minnesota*45	32	344	71.1	2	0	36	1	108.0	W 23-16
10/740	29	322	72.5	1	2	41t	1	83.5	L 20-27
10/14 Washington*37	19	188	51.4	0	2	60	2	43.5	W 17-14
10/29@ Denver*27	21	331	77.8	2	0	82t	1	142.4	W 19-13 ot
11/4 @ Kansas City*34	24	360	70.6	2	2	60t	1	100.1	W 33-22
11/11 Minnesota*46	33	351	71.7	3	0	37	0	115.4	W 34-0
11/18 Carolina*30	22	218	73.3	3	0	47	1	126.8	W 31-17
11/22@ Detroit*41	31	381	75.6	3	0	43	0	128.2	W 37-26
11/29@ Dallas*14	5	56	35.7	0	2	19	0	8.9	L 27-37
12/9 Oakland*23	15	266	65.2	2	1	80t	0	115.5	W 38-7
12/16@ St. Louis*30	19	225	63.3	2	2	44t	0	80.6	W 33-14
12/23@ Chicago*32	17	153	53.1	0	2	20	1	40.2	L 7-35
12/30 Detroit*11	9	99	81.8	2	0	24	0	143.8	W 34-13
TOTALS	356	4,461	66.3	30	15	82t	15	95.9	
PLAYOFFS									
1/12/08 Seattle*23	18	173	78.3	3	0	31	1	137.6	W 42-20
1/20/08 NY Giants*35	19	236	54.3	2	2	90t	0	70.7	L 20-23 ot
TOTALS	37	409	63.8	5	2	90t	1	99.0	
2008 NY JETS Att	Cmp	Yds	Pct	TD	INT	Lg	Sk	Rtg	ecoro
9/7@ Miami*22	15	194	68.2	2	0	56t	3	125.9	Score W 20-14
9/14 New England*26	18	181	69.2	1	1	54	2	85.6	L 10-19
9/22 @ San Diego*42	30	271	71.4	3	2	41	3	92.5	L 29-48
9/28 Arizona*	24	289	71.4	5 6	1	41 40t	3 2	123.7	W 56-35
10/12 Cincinnati*33	25	189	75.8	1	2	29	2	73.9	W 26-14
10/19@ Oakland*38	21	197	55.3	0	2	31	3	47.8	L 13-16
10/26 Kansas City*40	28	290	70.0	2	3	24	1	76.0	W 28-24
11/2 @ Buffalo*28	19	201	67.9	0	1	40	0	73.7	W 26-24 W 26-17
11/9 St. Louis*19	14	167	73.7	1	0	54	0	117.7	W 47-3
11/13 @ New England*33	26	258	78.8	2	0	46	3	119.4	W 34-31
11/23 @ Tennessee*32	25	224	78.1	2	1	25	2	103.6	W 34-31
11/30 Denver*	23	247	53.5	0	1	34	2	60.9	L 17-34
,	20	211	00.0	v		01	-	00.0	L 17 04

12/7 @ San Francisco*31	20	137	64.5	0	1	24	3	60.8	L 14-24
12/14 Buffalo*30	17	207	56.7	1	2	26	0	61.4	W 31-27
12/21@ Seattle*31	18	187	58.1	0	2	30	4	48.7	L 3-13
12/28 Miami*40	20	233	50.0	1	3	27	0	45.1	L 17-24
TOTALS	343	3,472	65.7	22	22	56t	30	81.0	
2009 MINNESOTAAtt	Cmp	Yds	Pct	TD	INT	Lg	Sk	Rtg	Score
9/13@ Cleveland*21	14	110	66.7	1	0	21	4	95.3	W 34-20
9/20@ Detroit*27	23	155	85.2	2	0	13	3	115.3	W 27-13
9/27 San Francisco*46	24	301	52.2	2	1	36	2	78.3	W 27-24
10/5 Green Bay*31	24	271	77.4	3	0	43	0	135.3	W 30-23
10/11@ St. Louis*24	18	232	75.0	1	1	47	2	101.4	W 38-10
10/18 Baltimore*29	21	278	72.4	3	0	63	3	136.9	W 33-31
10/25@ Pittsburgh*51	34	334	66.7	0	1	34	4	76.6	L 17-27
11/1@ Green Bay*28	17	244	60.7	4	0	51t	0	128.6	W 38-26
11/15 Detroit*29	20	344	68.9	1	0	56	1	120.5	W 27-10
11/22 Seattle *25	22	213	88.0	4	0	25	2	141.7	W 35-9
11/29 Chicago*48	32	392	66.0	3	0	33	1	112.5	W 36-10
12/6 @ Arizona*45	30	275	66.7	2	2	31t	3	79.4	L 17-30
12/13 Cincinnati*30	17	192	56.7	1	1	28	2	73.2	W 30-10
12/20@ Carolina*27	17	224	62.9	0	1	63	4	73.7	L 7-26
12/28@ Chicago*40	26	321	65.0	2	0	38	3	106.4	L 30-36 ot
1/3/10 NY Giants*31	25	316	80.6	4	0	50	0	148.7	W 44-7
TOTALS	363	4,202	68.4	33	7	63	34	107.2	
PLAYOFFS									
1/17/10 Dallas*24	15	234	60.0	4	0	47t	3	134.4	W 34-3
1/24/10 @ New Orleans*46	28	310	60.8	1	2	30	0	70.0	L 28-31 ot
TOTALS	43	544	61.4	5	2	47t	3	97.6	

RATINGS RUSH

Brett Favre holds the NFL record for career games with a 100+ passer rating and set a new Vikings mark for most games over 100 in a season.

104 (05.0)

CAREER 100+ PASSER RATING GAMES

Fran Tarkenton	74 (59-15)
Peyton Manning	73 (66-7
Dan Marino	
	. (
VIKINGS SINGLE-SEASON 100+ PASSER BATING	GAMES

VIKINGS SINGLE-SEASON 100+ PASSER RATING	GAMES
Brett Favre, 2009	10 (9-1)
Daunte Culpepper, 2000	8 (6-2)
Daunte Culpepper, 2004	8 (6-2)
Randall Cunningham, 1998.	8 (7-1)

WE VS. THEY

Brett Favre's record-setting 2009 performance earned him a unique spot in the Vikings record book. He now ranks prominently in the Vikings passing history and holds nearly all the top performances by a OB against the Vikings. His 17 career wins against the Vikings are the most by an opposing OB and his 12 wins for the Vikings in 2009 is tied for 2nd-most in a season in team history.

VIKINGS WINS IN A SEASON BY A QB

Randall Cunningham, 1998	13 (13-1)
Brett Favre, 2009	12 (12-4)
Fran Tarkenton, 1975	
Fran Tarkenton, 1973	
Joe Kapp, 1969	
σοσ παρρ, τοσσ	12 (12 1)

MOST CAREER WINS AGAINST VIKINGS BY OPPONENT QB
Brett Favre, Green Bay, 1992-2007
Bart Starr, Green Bay, 1961-70 11 (11-7

AN AND FINE

Since 1966, only 5 QBs have started 5 or more games in the NFL after they turned 40 years old. Brett Favre became the 1st QB in NFL history to win a playoff game after 40 and is poised to start the most career games by a 40-year-old.

MOST STARTS AFTER AGE 40

Warren Moon	14)
Vinny Testaverde	17)
Brett Favre12 (8	3-4)
Doug Flutie	3-3)
Len Dawson 5 (1	-4)
MOST TD PASSES AFTER AGE 40	

Warren Moon 25 Brett Favre 25


FAURE FACTS

1ST CAREER GAME ACTION: vs. LA Rams (10/27/91) in Atlanta Fulton County Stadium. Handed off to Mike Rozier 3 straight time to end the game, a 31-14 Falcons win.

1ST CAREER PASS ATTEMPT: at Washington (11/10/91) in RFK Stadium. Relieved Billy Joe Tolliver in 4th quarter. His 1st career attempt, intended for Mike Pritchard, was intercepted by Andre Collins and returned 15 yards for a TD.

1ST CAREER PASS COMPLETION: at Tampa Bay (9/13/92) in Tampa Stadium. Down 24-0 to the Bucs, he relieved Don Majkowski in the 3rd quarter and had his 1st pass attempt batted at the line, catching the deflection for a 7-yard loss. Rebounded to lead the Packers to the Bucs 15 where Chris Jacke converted a FG for the only points in a 31-3 loss.

1ST CAREER TD PASS: vs. Cincinnati (9/20/92). Replaced Majkowski in the 1st quarter. In 4th quarter hits Sterling Sharpe for 5-yard TD at the 10:49 mark. With :13 left, hits Kittrick Taylor for game-winning 35-yard TD in 24-23 Packers comeback win over the Bengals.



ERIC FRAMPTON

SAFETY

Height: 5-11 Weight: 205

DOB: 2-6-84

College: Washington State **Acquired:** Waived (Det.) for 2007

NFL Season: 4 Vikings Season: 4 **37**

GAMES/STARTS (regular season, playoffs) 2007 (14/0- 9/0-Minn., 5/0-Det.), 2008 (16/0, 1/0), 2009 (16/0, 2/0). **Total**- 46/0, 3/0 (41/0-Minn., 5/0-Det.).

- Has recorded the most special teams tackles for the Vikings over the past 3 seasons with 53 in only 41 games with the club.
- . Originally a 5th-round draft pick by Oakland in 2007.

OFF THE FIELD Majored in business administration/entrepreneurship at Washington State...Married to Eimy Escano during 2009 offseason...Participated in 2009 Minnesota Governor's Fishing Opener events, helping teach kids about fishing and outdoor activities...His father was a track and field athlete at Tuskegee University and brother ran track at Florida A&M...Family owns electronic component company, Tri Bay Systems, in San Jose that Frampton and his 2 siblings plan to take over from their father...Aspires to earn a masters degree following football and to work with the United Nations.

PRO Embraces special teams leadership role, posting 53 tackles in 41 games as a Viking...Finished 2009 ranked 4th on team with 18 special teams stops and added 5 more in playoffs to tie for team lead...Forced a fumble on kickoff coverage during 2009 regular season and added a forced fumble on punt coverage during NFC Championship game...Ranked 2nd on team in special teams tackles in 2008 behind only former college teammate and close friend Husain Abdullah...Teammate at Washington State with Abdullah...Claimed by Vikings off waivers from Detroit on 10/22/07...Played in the opening 5 games of the 2007 season with Detroit...Claimed by Lions on 9/2/07 after being released by Oakland following training camp...Selected in the 5th round in the 2007 Draft by Oakland, the 165th player selected...Played at Oakland under 1st-year head coach Lane Kiffin, a former Vikings training camp ball boy and son of former Vikings assistant coach Monte Kiffin...Faced both of his former teams in a whirlwind rookie campaign in 2007, playing against Oakland with Detroit and facing the Lions as a Viking.

2009 Ranked 4th on team during regular season with 18 special teams stops...Tied for team-high in special teams tackles in

playoffs with 5...Forced a fumble on kickoff coverage vs. Chicago (11/29) and had a forced fumble on punt coverage at New Orleans (1/24/10) in NFC Championship game...Had season-best 3 special teams tackles at Pittsburgh (10/25) and vs. Seattle (11/22).

2008 Relied upon heavily as a special teams leader after the preseason loss of special teams captain Heath Farwell...Played in all 16 games for the Vikings and ranked 2nd on the team in special teams tackles with 21...Only former college teammate Husain Abdullah had more special teams tackles (24)...Recorded 1 stop on special teams in the Vikings' Wild Card playoff vs. Philadelphia (1/4/09)...Had season highs in tackles with 3 @ Chicago (10/19) and vs. Atlanta (12/21).

2007 Ranked 4th on the Vikings with 14 special teams tackles despite only playing in 9 games with the team...Served as a Vikings game captain for game vs. San Diego (11/4), only his 2nd week with the team...Had season-high 3 special teams tackles in a pair of games- vs. Philadelphia (10/28) and vs. Chicago (12/17)... Notched 6 special teams tackles in 5 games he played with the Lions...Had season-best 3 special teams tackles a Philadelphia (9/23) with Detroit...Played in 1^{5t} NFL game in 2007 opener at Oakland (9/9), facing the team he had been released by the week before...Played on defense and special teams in opener at Oakland (9/9) for the Lions.

COLLEGE Started 23 of 46 games at Washington State... Named 1st-Team All-Pac 10 as a senior...In his lone bowl game of his college career, helped Cougars top Texas in the Holiday Bowl as a freshman...Scored a pair of TDs on his 6 career INTs... Started all 11 games as a senior and 11 games as a junior...Led Cougars in tackles as a junior and senior.


PREP Standout at Oak Grove High in San Jose, CA...Missed time as a senior with a broken collarbone...Scored 17 rushing TDs as a junior.

FRAMPTON'S NFL TOTALS

	Tacki	es								Special
Year GP/GS	Solo	Asst.	Total	Sacks	INTs	PBU	TFL	QBH	FF/FR	Teams
2007 (Det) 5/0	0	0	0	0.0	0	0	0	0	0/0	6
(Minn) 9/0	0	0	0	0.0	0	0	0	0	0/0	14
2008 (Minn)16/0	0	0	0	0.0	0	0	0	0	0/0	21
Playoffs 1/0	0	0	0	0.0	0	0	0	0	0/0	1
2009 (Minn)16/0	0	0	0	0.0	0	0	0	0	1/0	18
Playoffs2/0	0	0	0	0.0	0	0	0	0	1/0	5
Total46/0	0	0	0	0.0	0	0	0	0	1/0	59
Playoffs 3/0	0	0	0	0.0	0	0	0	0	1/0	6

SINGLE-GAME CAREER HIGHS

Special Teams Tackles.......3.....many times, last vs. Seattle, 11/22/09



CHAD GREENWAY

Height: 6-2 Weight: 242

DOB: 1-12-83

College: lowa

Acquired: D1 (#17) for 2006

NFL Season: 5 Vikings Season: 5



GAMES/STARTS (regular season, playoffs) 2006 (IR), 2007 (16/16), 2008 (16/15, 1/1), 2009 (16/16, 2/2). Total- 48/47, 3/3,

- · Led Vikings in tackles in 2008 and 2009 and led Vikings with 6 takeaways (3 INT, 3 FRs) in 2009 which was tops for all LBs.
- · Earned 1st career NFC Defensive Player of the Week honors at Detroit (9/20/09), a day he had 3 takeaways (2 INT, 1 FR) and recovered an onside kick.
- · Scored 1st career TD on a 37-yard INT return at NY Giants (11/25/07) on a day the Vikings scored a team record 3 TDs off picks against the eventual Super Bowl champions.

OFF THE FIELD Active member of the Twin Cities community and a year-round resident... Works through his Lead The Way Foundation to enhance education and health opportunities for children...Donated funds to build a new track at his alma mater, Mt. Vernon High School...Made generous donation of \$100,000 to Sanford Hospital in Sioux Falls, SD in spring 2008 to help children's cancer patients and families...Hosts annual NFL Draft party in South Dakota as a fundraiser for his foundation... Recognized by teammates as the 2007 winner of the Ed Block Courage Award for his dedication and effort coming back from season-ending knee injury as a rookie...Graduated with a degree in communication studies from Iowa...Married in July 2006 to Jennifer Capista, a former track and field athlete at lowa...Couple had a daughter, Maddyn, in summer 2007 and are expecting their 2nd child in summer 2010...Joined his wife and members of the Vikings Women's Organization in hosting the annual Greenway Gridiron Gallop 5K fun run on Father's Day...Grew up on a hog and crop farm in Mount Vernon, SD, which has a population under 400...Played 9-man football in high school...Joins fellow LB Ben Leber as products of South Dakota...Greenway and Leber are the only South Dakotans starting in the NFL...Had his high school jersey, #8, retired in a winter 2009 event at the school.

PRO Named NFC Defensive Player of the Week at Detroit (9/20/09).

GRF

Chad Greenway's 5.5 sacks in 2008 ranked as the 4th-most in a season by a Vikings LB and ranked 3rd among the Vikings in 2008 and his knack for taking the ball away is highlighted by 7 FRs and 5 INTs in the past 3 seasons.

NFL OPPONENT FUMBLE RECOVERIES 2007-09	
PLAYER	FRs
Antonio Smith	
Chad Greenway	7
Mark Roman	7
DeMeco Ryans	7
SACKS IN A SEASON BY VIKINGS LBs	
PLAYER, SEASON	SACKS
Ed McDaniel, 1998	
Broderick Thomas, 1995	6.0
Matt Blair, 1981	
Chad Greenway, 2008	5.5

PRO Established himself as one of the top rising defenders in the NFL...From 2007-09 he has 5 INTs, 5.5 sacks, 8 FF and 6 FRs along with averaging 136 tackles per season...Led Vikings in tackles in 2008 and 2009 and ranked 2nd in 2007...Notched 6 takeaways in each 2007 and 2009...Named NFC Defensive Player of the Week for game at Detroit (9/20/09) when he had 3 takeaways (2 INT, 1 FR) and recovered an onside kick...Tied for NFL lead with 4 FRs in 2007 and tied for 2nd in 2009 with 3...Scored 1st career TD on a 37-vard INT return at NY Giants (11/25/07), part of a record-setting day against Giants as the Vikings returned 3 INTs for TDs...Helped Vikings tie team record with 6 INT-return TDs in 2007, matching the mark of the 1992 team...Helped Vikings rank #1 in the NFL against the run in 2007 and 2008...Is the only lowa LB ever selected in the 1st round of the NFL Draft...Selected #17 overall in the 2006 NFL Draft and was the 3rd LB taken, behind only A.J. Hawk and Ernie Sims.

2009 Led team in tackles for 2nd straight season...Posted team-high 6 takeaways (3 INTs, 3 FRs) which was tops for NFL LBs...Became only the 3rd Vikings LB to have a 3-takeaway game at Detroit (9/20) with 2 INTs and a FR, returning an INT 36 yards for his season long...Earned 1st career NFC Defensive Player of the Week honor at Detroit...Key part of the Vikings defense that finished ranked #6 in the NFL for total defense for the 2nd straight year...Led team in tackles during NFC Championship game with 9...Posted 1st career playoff sack vs. Dallas in Divisional Playoff game against Tony Romo...Notched double-digit tackles in 4 games- 11 vs. Baltimore (10/18), 12 at Green Bay (11/1), 12 at Carolina (12/20) and 13 at Chicago (12/28).

2008 Had breakout season in his 2nd year on the field, leading the team in tackles with 150, and posting the 4th-best total by a Vikings LB in team history with 5.5 sacks...Key part of the Vikings ranking #1 in the NFL against the run for the 3rd straight season, a feat not accomplished by an NFL team since the 1970 AFL-NFL merger...Helped Vikings rank #6 in the NFL in total defense, the highest rank since 1994...Notched career-high 17 tackles at Tampa Bay (11/16)...Had sacks in 3 straight games...Had 10+ tackles in 6 games...Led team with 10 tackles in Wild Card playoff game vs. Philadelphia (1/4/09).

2007 Bounced back from knee injury that cost him his rookie year to lead the team in takeaways with 6...Led the team with 4 FFs and finished 2nd in tackles with 130...Part of record-setting defensive effort that matched the Vikings record with 6 INTreturn TDs and posted team-best 3 INT-return TDs in a game at NY Giants (11/25), joining Darren Sharper and Dwight Smith in scoring on returns during the game...The 3 INT-return TDs tied for the 2nd-most in an NFL game...Scored 1st career TD on a 37-yard INT return at NY Giants (11/25) off Eli Manning, his 2nd straight week with an INT after picking former Vikings QB Daunte Culpepper the week before vs. Oakland (11/18)...Had an INT and FR vs. Oakland (11/18), picking up a Culpepper fumble...Vikings led NFL in rushing defense.

2006 Suffered torn ACL in left knee on kickoff coverage in the preseason opener vs. Oakland (8/14)...Placed on injured reserve on 8/17, ending his rookie season.

COLLEGE A 2-time All-Big Ten selection who finished his career ranked 5th in Iowa history with 416 tackles...Started 38 of the 45 games he played in and recorded 10+ tackles in a game 25 times...Iowa's Co-MVP as a senior...His 156 tackles as a senior '05 rank 3rd in school history...Earned 2nd-team All-Big Ten honors as a sophomore...Redshirted as a true freshman in 2001.

PREP A 1st-team All-State selection as a junior and senior and 3rd-team as a sophomore at Mount Vernon (SD) High...Played

9-man football in high school...Led team to back-to-back state titles as a QB and FS...Named Gatorade Player of the Year for the state...Team captain in football for 3 straight years...Also lettered in basketball, baseball, and track...Won 4 events at the 2000 state track meet, including the triple jump.

GREENWAY'S NFL TOTALS

		Tackle	es								Special
Year	GP/GS	Solo	Asst.	Total	Sacks	INTs	PBU	TFL	QBH	FF/FR	Teams
2006 (Minn)	inju	red reserv	е								
2007 (Minn)	16/16	83	47	130	0.0	2 (37)	5	3.0	7	4/4	8
2008 (Minn)	16/15	103	47	150	5.5	0	8	8.0	11	3/0	2
Playoffs	1/1	9	1	10	0.0	0	1	1.0	1	0/0	1
2009 (Minn)	16/16	88	39	127	0.0	3 (49)	7	4.0	4	1/3	1
Playoffs	2/2	12	5	17	1.0	0	2	1.0	1	0/0	0
Total	48/47	274	133	407	5.5	5 (86)	20	15.0	22	8/7	11
Playoffs	3/3	21	6	27	1.0	0	3	2.0	2	0/0	1

SINGLE-GAME CAREER HIGHS

Tackles	
Solo Tackles	
Sack 1.05 times, last @ Arizona, 12/14/08	
QB Hurries	
Passes Defensed	3/09
Interceptions2@ Detroit, 9/20/09	
Long INT Return	
Forced Fumbles2vs. Green Bay, 9/30/07	
Fumble Recovery1many times, last vs. Cincinnati, 12/13/0	9
Tackles For Loss	

GREENWAY'S INTERCEPT	TONS		vs. Green Bay, 11/9/08	Aaron Rodgers	1.0
GAME	QB	INTs	@ Tampa Bay, 11/16/08	Jeff Garcia	1.0
vs. Oakland, 11/18/07	Daunte Culpepper	1 (0)	@ Arizona, 12/14/08	Kurt Warner	1.0
@ NY Giants, 11/25/07	Eli Manning	1 (37t)	vs. NY Giants, 12/28/08	David Carr	0.5
@ Detroit, 9/13/09	Matthew Stafford	2 (49)	vs. Dallas, 1/17/10*	Tony Romo	1.0
vs. NY Giants, 1/3/10	Eli Manning	1 (0)	Total	•	6.5
Total	· ·	5 (86)			
		` '	GREENWAY'S TOUCHDOW	N	
GREENWAY'S SACKS			GAME		Play
GAME	QB	SACKS	@ NY Giants, 11/25/07		.37 INT return
vs. Carolina, 9/21/08	Jake Delhomme	1.0	, in the second second		
vs. Houston, 11/2/08	Matt Schaub	1.0	*playoffs		



Chad and Jenni Greenway served as honorary chairs of the 2010 Make-A-Wish gala, a favorite charity for the couple in the 4 seasons they have spent in the Twin Cities. The event was hosted by KARE-TV personalities Belinda Jensen and Mike Pomerantz.



GAMES/STARTS (regular season, playoffs) 2006 (14/7), 2007 (16/16), 2008 (16/15, 1/1), 2009 (16/16, 2/2). **Total**- 62/54, 3/3.

- . Led 2009 Vikings with 4 INTs.
- Rebounding from knee injury suffered in NFC Championship game.
- Scored 1st career NFL TD in his return to Texas when he took a lateral on a fumble from LB Ben Leber and returned it 28 yards for a score at Dallas (10/21/07).
- The only rookie to earn NFC Defensive Player of the Week honors in 2006.

OFF THE FIELD Married with 2 children...Majored in youth and community studies at UT...Returned to Austin, TX, to work on his degree during 2009 offseason...College teammates with Vikings LS Cullen Loeffler and DE Brian Robison...Visited Minneapolis Salvation Army as a rookie with fellow DBs to donate game tickets...Lived in Louisiana, California and Texas as a child...Makes off-season home in Minnesota.

HONORS NFC Defensive Player of the Week at Detroit (12/10/06).

PRO Has a knack for making the big hit, ranking 2nd in Vikings history for FFs by a DB with 10...Led team with career-best 4 INTs in 2009...Signed long-term contract extension during 2009 offseason...Ranked 2nd on Vikings and led DBs with career-high 100 tackles in 2008...Joined S Darren Sharper as the only DBs to start all 16 games in 2007 for the Vikings...Scored 1 of 8 defensive TDs for the Vikings in 2007...Started 7 games as a rookie at CB, the most out of the Vikings 2006 draft class...Is 1 of 6 draftees in 2006 for the Vikings who went on to start a game for the team...Became only the 4th Vikings CB to be tabbed as NFC Defensive Player of the Week for his performance at Detroit (12/10/06), joining Rufus Bess (1985), Carl Lee (1988) and Brian Williams (2003)... Was the 6th CB drafted in 2006 and had the 2nd-most INTs in the group with 2 behind only Tennessee Titan Tye Hill, the 1st CB selected (#15 overall) with 3...Drafted in the 2nd round of the 2006 NFL Draft (48th overall pick)...Highest CB drafted by the Vikings since Dewayne Washington was selected in the 1st round in 1994 (19th overall).

2009 Had team-high and career-best 4 INTs...Key element of the Vikings ranking #6 in total defense in the NFL for the 2nd straight season and ranking #2 in the NFL in run defense after ranking #1 in rush defense the previous 3 seasons...Moved into 2nd place in Vikings history for FFs by a DB with 10 for his career...Injured knee in NFC Championship game and underwent off-season surgery...Had season-high 9 tackles in a pair of games, vs. Baltimore (10/18) and vs. Detroit (11/15)...Snared 2 of his 4 INTs during the season off Chicago's Jay Cutler.

2008 Led Vikings DBs in tackles for the 2nd consecutive year with 100 stops, 19 over his previous career high...Ranked 2nd on team with 13 passes defensed...Started 15 games and Wild Card playoff game at RCB...Added 1 INT, 4 FF (1 on special teams), and 3 TFL to his 100 tackles...Snared the Vikings only INT in the Wild Card Playoff vs. Philadelphia (1/4/09) off Donovan McNabb and added 4 tackles...Recorded 8+ tackles in 6 games and career-high 10 at Tampa Bay (11/16)...Tied for 4th among NFL DBs with 4 FFs...Grabbed his lone regular season INT off

Kurt Warner at Arizona (12/14) and had a career-best 4 passes defensed...Part of a defensive backfield that held the NFL's top 4 receivers in yardage to a combined average of 4 catches for 52 yards per game...Helped Vikings defense rank #6 in the NFL, the highest finish since 1994.

2007 Led the Vikings DBs with 81 tackles...Joined Darren Sharper as the only Vikings DBs to start all 16 games...Scored 1st career TD when he took a lateral of a fumble recovery by LB Ben Leber and returned it a total of 50 yards for the score, returning the ball 22 yards, fumbling and then recovering his own fumble and continuing the final 28 yards for the TD at Dallas (10/21)... Recovered a Donald Lee fumble vs. Green Bay (9/30)...Notched career-high 9 tackles vs. Atlanta (9/9)...Had career-best 5 passes defensed vs. San Diego (11/4) and at San Francisco (12/9)... Forced fumbles at Detroit (9/16) and at San Francisco (12/9).

2006 Led the Vikings rookie class with 7 starts...Earned NFC Defensive Player of the Week honors for performance at Detroit (12/10) when he had an INT, forced a fumble on the opening kickoff and had a FR...Was the only Viking to earn Defensive Player of the Week honors for the season and was the 1st DB to earn the award since Brian Williams in 2003...Finished season on injured reserve with neck injury, missing the final regular-season game vs. St. Louis (12/31)...Started 1st career game at RCB vs. Chicago (9/24)...Recorded 1st career INT when he picked off Seneca Wallace at Seattle (10/22) and notched his 2nd when he grabbed a Jon Kitna pass at Detroit (12/10).

COLLEGE Started 38 consecutive games at CB over his final 3 seasons...Played in 51 career games, including 44 starts, during his college career...Key member of a Longhorns' pass defense that ranked in the top 10 in the nation 3 times during his 4 seasons...Named 1st-team All-Big 12 by the league's coaches and the Associated Press as a senior...Helped the Longhorns to a 41-38 victory over USC for the National Championship in final college game...Played in the Rose Bowl twice vs. USC and Michigan and the Holiday Bowl vs. Washington State...Tabbed Honorable Mention All-Big 12 by the coaches in 2004...Shared the UT Most Improved Defensive Player award as a redshirt fresh-

CEDRIC'S STICKS

Known across the NFL as a big-hitting CB, Cedric Griffin moved into 2nd place in Vikings history for FFs by a DB with 10 in his 4 seasons. Only legendary safety Joey Browner has knocked opponents fumbles out than Griffin.

CAREER FORCED FUMBLES BY VIKINGS DBs

PLAYER, SEASONS	FFs
Joey Browner, 1983-91	18
Cedric Griffin, 2006-09	10
Antoine Winfield, 2004-09	9
Orlando Thomas, 1995-2001	8
TACKLES BY VIKINGS CBs	
PLAYER, SEASON	TACKLES
Willie Teal, 1983	107
Rufus Bess, 1984	104
Carl Lee, 1984	100

Cedric Griffin, 2008.......100

man in 2002...Returned a blocked FG 56 yards for TD at Tulane, the 1st blocked FG returned for a TD in UT history...Had careerhigh 15 tackles against Oklahoma in 2002...Redshirted in 2001.

PREP All-state DB at Holmes High in San Antonio...Played in US Army All-America game as a senior...Lettered 3 times as a sprinter/hurdler in track, winning the District 26-5A title in the 300-meter hurdles as a junior.

GRIFFIN'S NFL TOTALS

		Tacki	es								Special
Year	GP/GS	Solo	Asst.	Total	Sacks	INTs	PBU	TFL	QBH	FF/FR	Teams
2006 (Minn)	14/7	30	12	42	0.0	2 (4)	10	0.0	0	2/1	4
2007 (Minn)	16/16	63	18	81	0.0	0	14	3.0	1	2/1	5
2008 (Minn)	16/15	77	23	100	0.0	1 (-2)	13	3.0	0	4/0	7
Playoffs	1/1	4	0	4	0.0	1 (0)	2	0.0	0	0/0	0
2009 (Minn)	16/16	56	14	70	0.0	4 (-2)	6	2.0	0	2/0	4
Playoffs	2/2	9	2	11	0.0	0	1	0.0	0	0/0	1
Total	62/54	226	67	293	0.0	7 (0)	43	8.0	1	10/2	20
Playoffs	3/3	13	2	15	0.0	1 (0)	3	0.0	0	0/0	1

SINGLE-GAME CAREER HIGHS

Tackles	10@ Tampa Bay, 11/16/08
Solo Tackles	9vs. Baltimore, 10/18/09; vs. Detroit, 11/15/09
Passes Defensed	4@ Arizona, 12/14/08
Fumble Recovery	1@ Detroit, 12/10/06; vs. Green Bay, 9/30/07
Long Fumble Rec	28t@ Dallas, 10/21/07
Touchdown	1@ Dallas, 10/21/07
Interception	17 times, last @ Chicago, 12/28/09
Forced Fumbles	1

GRIFFIN'S INTERCEPTIONS			@ Chicago, 12/28/09	Jay Cutler1 (-2)
GAME	QB	INTs	Total	8 (0)
@ Seattle, 10/22/06	Seneca Wallace	1 (0)	* playoffs	
@ Detroit, 12/10/06	Jon Kitna	1 (4)		
@ Arizona, 12/14/08	Kurt Warner	1 (-2)	GRIFFIN'S TOUCHDOWN	
vs. Philadelphia, 1/4/09*	Donovan McNabb	1 (0)	GAME	Play
@ Cleveland, 9/13/09	Brady Quinn	1 (0)	@ Dallas, 10/21/07	28 fumble recovery
vs. San Francisco, 9/27/09	Shaun Hill	1 (0)		
vs. Chicago, 11/29/09	Jay Cutler	1 (0)		

READY FOR PRIME TIME PLAYERS

The Vikings are scheduled to play 4 prime time games in 2010, including opening the season on Thursday, September 9, on NBC at New Orleans in a rematch of the 2009 NFC Championship game. The team will play twice on ESPN's Monday Night Football and nNBC Sunday Night Football game. The Vikings will face Chicago on Monday Night Football for the 3rd time in the past 4 seasons. The game will mark the 12th time the Bears and Vikings have met on Monday Night Football dating back to 1972 and square off for the 19th time in prime time. The Vikings travel to the NY Jets for a Monday Night game on October 11. The Vikings only other game against the Jets on Monday Night came in 1979. The Vikings opener on NBC's prime time season kickoff marks the 3rd time in the past 5 seasons the team has opened in prime time, the 2006 opener at Washington and the 2008 opener at Green Bay on Monday Night. The Vikings will travel to Green Bay for a Sunday Night game on October 24, which will be the 13th game in the series in prime time (7 on Monday Night, 3 on Sunday Night and 2 on Thursday Night).

VIKINGS VS. BEARS ON MONDAY NIGHT FOOTBALL

10/23/72 at Chicago	L 10-13
10/27/75 at Chicago	W 13-9
9/25/78 at Chicago	W 24-20
12/19/88 vs. Chicago	W 28-27
11/11/91 vs. Chicago	L 17-34
11/2/92 at Chicago	W 38-10
10/25/93 at Chicago	W 19-12
10/30/95 vs. Chicago	L 6-14
10/28/96 vs. Chicago	L 13-15
12/17/07 vs. Chicago	W 20-13
12/28/09 at Chicago	
12/20/10 vs. Chicago	

VIKINGS PRIME TIME MILESTONES

- The Vikings opened the season on Monday Night Football in 2006, winning at Washington in Brad Childress' 1st game.
- Bernard Berrian set the team record and tied an NFL record for the longest play from scrimmage with a 99-yard TD catch against his old Bears teammates on Sunday Night Football on 11/30/08. The Metrodome has been the sight of a pair of 99-yard plays on prime time. Berrian's catch matched Cowboys RB Tony Dorsett's 99-yard TD run on 1/3/83.
- The Vikings and Bears have played a combined 18 games on prime time- 11 on Monday Night Football and 7 on Sunday Night Football.



GAMES/STARTS (regular season, playoffs) 2008 (2/0), 2009 (7/0). **Total-** 9/0.

- · Played in career-high 7 games in 2009.
- Avid outdoorsman has embraced hunting and fishing in his new Minnesota surroundings.

OFF THE FIELD Has a daughter Zharianna...Name is pronounced GUY-on...Florida native played at FSU despite growing up in Starke, in the shadow of arch-rival University of Florida.. Nickname is Gucci, along with Baloo, the character from the Jungle Book...An avid fisherman, aspires to a career as a game warden following his playing days...Is the oldest of 5 children in his family, owes his success to the lessons learned from his mother, Connie and stepfather Robert...Participated in 2009 Minnesota Governor's Fishing Opener events in May, teaching kids to fish and encouraging them to get involved in the outdoors.

PRO Saw time in 7 games in 2009 after playing in 2 as a rookie...Left school early to declare for the draft...Physical talent who is benefitting from working with defensive line coach Karl Dunbar as he grows in the pro game...Learning to hone his craft behind decorated veterans Kevin Williams and Pat Williams... Part of the Vikings smallest draft class in team history with 5 selections in 2008...The 1st FSU player drafted by the Vikings since 1995 when CB Corey Fuller was a 2nd-round pick...Entered the NFL after his junior season...Was the 2nd of 3 FSU players drafted in 2008, joining fellow DT Andrew Fluellen (3rd round) and LB Geno Hayes (6th round).

2009 Saw action in 7 games during his 2nd season with the Vikings...Was inactive 9 times during the regular season and for both playoff contests...Had career-best 3 tackles at Detroit (9/20) along with a QB hurry...Posted QB hurries in 4 of the 7 games he played in, including 2 in 3 separate games...Played in opening 3 games of the season.

2008 Provided depth for the NFL's #1-ranked NFL rushing defense behind Pro Bowl DTs Kevin Williams and Pat Williams... Inactive for 15 of the Vikings 17 games during the 2008 season, including the Wild Card Playoff vs. Philadelphia...Made his NFL debut at Tennessee (9/28)...Saw action at Detroit (12/7).

COLLEGE Started 14 of the 32 career games he played at GUION'S NEL TOTALS

FSU, recording 66 total tackles in his career and 1.5 sacks... Opened career-high 8 games as a junior, his final campaign with the Seminoles...Earned FSU's Big Otis Award as the player most dedicated to physical development in his final season with the 'Noles...Started in Emerald Bowl against UCLA as a sophomore...Was the only FSU true freshman defensive player to earn a start in the 2005 season.

PREP Helped Bradford High advance to Florida Class 2A state semifinals as a sophomore, junior and senior...Honored as Gainesville Sun Player of the Year as a senior...Named All-State 1st-Team as a junior and senior...Played in Cali-Florida Bowl all-star game.



Letroy Guion has taken his love of fishing and used it as a way to connect with Twin Cities area youth. Guion has been a regular assisting with youth fishing events sponsored by the Minnesota Department of Natural Resources.

		Tacki	es							
Year	GP/GS	Solo	Asst.	Total	Sacks	INTs	PBU	TFL	QBH	FF/FR
2008 (Minn)	2/0	0	0	0	0.0	0	0	0	0	0/0
Playoffs	0/0	0	0	0	0.0	0	0	0	0	0/0
2009 (Minn)	7/0	2	1	3	0.0	0	0	0	7	0/0
Playoffs	0/0	0	0	0	0.0	0	0	0	0	0/0
Total	9/0	2	1	3	0.0	0	0	0	7	0/0

SINGLE-GAME CAREER HIGHS

Tackles	3	@ Detroit, 9/20/09	
Solo Tackles	2	@ Detroit, 9/20/09	
QB Hurries	2	@ Cleveland, 9/13/09; vs. Seattle, 11/22/09; vs. NY Giants, 1/3/10	



PERCY HARVIN

WIDE RECEIVER

Height: 5-11 Weight: 184

DOB: 5-22-88 College: Florida

Acquired: D1 (#22) for 2009

NFL Season: 2 Vikings Season: 2



GAMES/STARTS (regular season, playoffs) 2009 (15/7, 2/1). **Total**- 15/7, 2/1.

- Earned Offensive Rookie of the Year honors and was tabbed as a Pro Bowler in 2009.
- Set Vikings record with a pair of kickoff return TDs in 2009 and set team mark for combined yards with 2,081.

OFF THE FIELD Participated in community events with teammates throughout his rookie season...Majored in social and behavioral sciences...Member of the UF Leadership Committee.

HONORS 2009 NFL Offensive Rookie of the Year...2009 Diet Pepsi Rookie of the Year...Selected to Pro Bowl as a return man...Named NFL Rookie of the Month in November 2009 and earned NFC Special Teams Player of the Week for performance vs. San Francisco (9/27/09).

PRO Became the 6th Viking to win Associated Press Offensive Rookie of the Year and was honored as Diet Pepsi Rookie of the Year...Became 1st Viking to return a pair of kickoffs for TDs in a season or career...Named to Pro Bowl as a return man...Named NFL Rookie of the Month and NFC Special Teams Player of the Week during the 2009 campaign...Selected #22 overall in 2009 by the Vikings, the 4th WR selected in the Draft...Is the 1st Florida Gator drafted in the 1st round by the Vikings and the 5th WR drafted in the 1st round by the club in franchise history.

2009 Had one of the most impressive debuts in team history... Became the 2nd Viking to earn Offensive Rookie of the Year honors in the past 3 seasons...Part of a 10-player Vikings Pro Bowl group that tied the team record for most honorees in a season, earning a spot as a return man...Named NFL Rookie of the Month in November and NFC Special Teams Player of the Week for performance vs. San Francisco (9/27) when he had a 101-yard kickoff return TD, tied for the 2nd-longest in Vikings history...Returned 2nd kickoff of season for a TD at Pittsburgh (10/25) on an 88-yard return...Posted 2nd-most receptions by a rookie in team history with 60, trailing Randy Moss' 69 in 1998... Set team record as 1st player to return 2 kickoffs for TDs in a season or career...Established team record with 2.081 combined yards (rushing, receiving, returning), breaking the previous mark of 2,051 by Herschel Walker in 1990...Averaged 138.7 total yards per game...Caught 1st TD of his career, and Brett Favre's 1st TD pass as a Viking, in season opener at Cleveland (9/13) on a 6-yard pass...Set Vikings record by scoring in the opening 3 games of his career...Tied for NFL lead among rookies in receptions (60) and receiving yards (790)...Had 1st career 100-yard receiving game vs. Chicago (11/29)...Led NFL rookie non-kickers with 48 points...Ranked 2nd on team in receptions and receiving yards...Caught season-long 51-yard TD pass from Favre at Green Bay (10/5)...Played in both post-season games, starting NFC Championship Game at New Orleans (1/24/10).

COLLEGE Helped Florida win 2 BCS National Championships in his 3 seasons in Gainesville...Saw action in 36 games with 26 starts...Set Florida records for most career yards rushing by a WR (1,852) and the most rushing yards in a season by a WR (858 yards in 2007)...Had 6 games with 100+ rushing yards and 6 games with 100+ receiving yards and 100+ receiving yards



Had 32 TDs (19 rushing, 13 receiving) in 3 seasons...Earned All-America and All-SEC recognition all 3 years at Florida...2008 AFCA Coaches' All-America Team selection as a specialist...2007 Biletnikoff Award semi-finalist and *Sporting News* 1st-team All-American...2006 AP SEC Freshman of the Year...2006 Freshman All-American...A 2nd-team All-America honors and 1st-team All-SEC honors as a junior...Scored a TD in each of the last 15 UF games he played in...A 2nd-team All-SEC selection in 2007 by the AP and coaches...Earned 1st-team All-SEC by the AP as an all-purpose player...Chosen as the SEC Freshman of the Year by the league's coaches and the AP...2006 SEC Championship Game MVP after rushing for a season-high 105 yards with 2 TDs and had 62 yards receiving.

PREP Considered the nation's top WR prospect at Landstown High in Virginia Beach, VA...Parade All-America as a senior... Selected to participate in the U.S. Army All-American Game... is the only athlete in Virginia history to claim 5 gold medals at the state track meet...Finished his prep career with 75 catches for 1,313 yards with 14 TD receptions...Offensive Player of the Year in the Beach District and Eastern Region in 2004...Captain of varsity basketball and football teams.

HARVIN A BALL

Percy Harvin became the 2nd Viking in the past 3 seasons to earn Rookie of the Year honors and made an immediate impact on the team record book. Harvin broke Herschel Walker's team record with 2,081 combined net yards in a season- garnering 1,156 yards on kickoff returns, 790 yards receiving and 135 yards rushing. Throughout his rookie season, Harvin averaged 17.8 yards per touch.

VIKINGS COMBINED NET YARDS IN A SEASON	
PLAYER	YARDS
Percy Harvin, 2009	2,081
Herschel Walker, 1990	2,051
Adrian Peterson, 2007	2,021

LONGEST KICKOFF RETURNS IN VIKINGS HISTO	RY
PLAYER, GAME	RETURN
Aundrae Allison, vs. Detroit (12/2/07)	104t
Percy Harvin, vs. San Francisco (9/27/09)	101t
Lance Rentzel, vs. Baltimore (11/14/65)	101t

VIKINGS ROOKIE RECEPTIONS	
PLAYER, SEASON	RECEPTIONS
Randy Moss, 1998	69
Percy Harvin, 2009	60

			RECE	IVING		RUSHING					
Year	GP/GS	No.	Yds.	Avg.	Lg	TD	No	Yds	Avg	LG	TD
2009 (Minn).	15/7	60	790	13.2	51t	6	15	135	9.0	35	0
Playoffs	2/1	6	39	6.5	20	0	7	38	5.4	14	0
Total	15/7	60	790	13.2	51t	6	15	135	9.0	35	0
Playoffs	2/1	6	39	6.4	20	0	7	38	5.4	14	0

KICKOFF RETURNS

Year	No.	Yds	Avg.	Lg	ID
2009	42	1,156	27.5	101t	2
Playoffs	2	33	16.5	17	0
Total	42	1,156	27.5	101t	2
Playoffs	3 2	33	16.5	17	0

SINGLE-GAME CAREER HIGHS

HARVIN'S NFL TOTALS

Receptions	7	vs. NY Giants, 1/3/10
Receiving Yards1	101	vs. Chicago, 11/29/09
Receiving TDs	1	6 times, last @ Arizona, 12/6/09
Long Catch	51t	@ Green Bay, 11/1/09
Rushing Attempts	2	4 times, last @ Arizona, 12/6/09
Rushing Yards	.45	vs. Chicago, 11/29/09
Long Rush	.35	vs. Chicago, 11/29/09
Kickoff Returns	6	@ Chicago, 12/28/09
Kickoff Return Yards1	180	vs. San Francisco, 9/27/09
Long Kickoff Return 1	01t	vs. San Francisco. 9/27/09

HARVIN'S TOUCHDOWNS Game Play @ Cleveland, 9/13/09 6 pass from Favre @ Detroit, 9/20/09 3 pass from Favre vs. San Francisco, 9/27/09 101 kickoff return @ Pittsburgh, 10/25/09 88 kickoff return @ Green Bay, 11/1/09 51 pass from Favre

HARVIN'S	CAREER GAME-BY-GAME	*starts								
		RU	JSHING				RE	CEIVING		
2009	MINNESOTA Att.	Yards	Avg.	Long	TD	No.	Yards	Avg.	Long	TD
9/13	@ Cleveland2	22	11.0	11	0	3	36	12.0	21	1
9/20	@ Detroit2	14	7.0	13	0	5	41	8.2	11	1
9/27	San Francisco1	-8	-8.0	-8	0	4	51	12.8	18	0
10/5	Green Bay0	0	0.0	0	0	2	39	19.5	43	0
10/11	@ St. Louis*0	0	0.0	0	0	4	66	16.5	24	0
10/18	Baltimore1	2	2.0	2	0	2	10	5.0	8	0
10/25	@ Pittsburgh*1	7	7.0	7	0	3	42	14.0	28	0
11/1	@ Green Bay1	2	2.0	2	0	5	84	16.8	51t	1
11/15	Detroit*1	7	7.0	7	0	3	53	17.7	40	0
11/22	Seattle*0	0	0.0	0	0	5	79	15.8	25	1
11/29	Chicago 2	45	22.5	35	0	6	101	16.8	31	1
12/6	@ Arizona*2	22	11.0	13	0	6	79	13.2	31t	1
12/13	Cincinnati	inactive								
12/20	@ Carolina*0	0	0.0	0	0	0	0	0.0	0	0
12/28	@ Chicago1	0	0.0	0	0	4	40	10.0	19	0
1/3/10	NY Giants*1	22	22.0	22	0	7	59	8.4	18	0
Totals	15	135	9.0	35	0	60	790	13.2	51t	6
PLAYOFF	S									
1/17/10	Dallas1	1	1.0	1	0	3	23	7.7	14	0
1/24/10	@ New Orleans*5	38	7.6	20	0	4	15	3.8	10	0
Totals	6	39	6.5	20	0	7	38	5.4	14	0



E.J. HENDERSON

LINEBACKER

Height: 6-1 Weight: 245

DOB: 8-3-80
College: Maryland

Acquired: D2 (#40) for 2003

NFL Season: 8 Vikings Season: 8



GAMES/STARTS (regular season, playoffs) 2003 (16/0), 2004 (14/14, 2/2), 2005 (15/14), 2006 (16/16), 2007 (16/16), 2008 (4/3), 2009 (12/12). **Total**- 93/75, 2/2.

- Selected by teammates as the 2009 winner of the Ed Block Courage Award and was named the Vikings 2009 Community Man of the Year.
- Selected as 2008 and 2009 Vikings defensive captain and voted 2007 Defensive MVP by teammates after setting career highs with 155 tackles and 4.5 sacks.
- Teammates with younger brother and fellow LB, Erin, for the 1st time in their lives during the 2008 season.

OFF THE FIELD Married with a child...Older brother of Vikings LB Erin Henderson, the 2008 season was the 1st time the Henderson brothers have been teammates...Works with students in the Twin Cities through the Urban Youth Outreach program and his E.J. Henderson Youth Foundation...Active in the Twin Cities community through the Minneapolis Park and Recreation Board...Joined teammates in recognizing Minnesota Vikings Junior Community Quarterback award winners, honoring students who have made their impact felt in bettering a local nonprofit...Earned a degree in criminology and criminal justice in spring 2002...Avid movie fan and enjoys plaving basketball in his free time...Attended same high school as Baltimore Oriole legend Cal Ripken Jr...Hosted the E.J. Henderson 5-on-5 Tournament at Aberdeen High for kids ages 8-18 for the past 2 summers... Hosted celebrity bass fishing tournament in 2008 and a celebrity softball game in 2009 as fundraisers for his Youth Foundation.

HONORS 2009 Vikings Community Man of the Year... Selected as winner of 2009 Ed Block Courage Award by teammates...2007 Vikings Defensive MVP as voted by team.

PRO One of the most respected players on the roster by his teammates, earned the annual Ed Block Courage Award for his approach to coming back from leg injury suffered at Arizona (12/6/09)...Bounced back from 2008 season-ending foot injury that cut his season short after 4 games...Had career-best 17 tack-

HENDERSON'S HITS

E.J. Henderson's knack for getting to the QB on blitzes has moved him into 4th place in Vikings history for sacks by a LB with 12.5. The hard-hitting Henderson led the team in tackles at the time of his injury in 2009 and ended the season ranked 2nd on the team with 100 tackles despite missing the final 4 games of the year.

CAREER SACKS BY VIKINGS LBs	
PLAYER	SACKS
Matt Blair	23.0
Ed McDaniel	
Fred McNeill	16.5
E.J. Henderson	
Ben Leber	
Roy Winston	11.0
Mike Merriweather	10.0
Dwayne Rudd	10.0

les vs. Carolina (9/21/08)...Enjoyed best season of his career in 2007 and was voted Vikings Defensive MVP by his teammates... Garnered votes in Associated Press All-Pro balloting and recognized as a Pro Bowl alternate in 2007....Had career-best 4.5 sacks in 2007...Led the Vikings in tackles in 2004, 2006 and 2007 while finishing 2nd in 2005...Rewarded by Vikings with contract extension in week leading into game vs. NY Jets in December 2006... Enjoyed breakout season in 2006 with career-high 142 tackles and was a key element in the Vikings' climb to #8 in the NFL in total defense and ranking #1 in run defense...Selected 40th in the 2003 NFL Draft...Was the 3rd LB taken in the draft after Oregon State's Nick Barnett (29th-Green Bay) and Georgia's Boss Bailey (34th-Detroit)...First Viking drafted from Maryland...Winner of the 2002 Butkus Award, presented to the top collegiate LB.

2009 Was leading team in tackles at the time he had his season cut short with leg injury and finished season ranked 2nd on squad with 100 tackles despite missing the final 4 games...Posted 4 games with double-digit tackles during the season...Had a pair of sacks on the season-catching Brady Quinn at Cleveland (9/13) in the season opener and Matt Hasselbeck vs. Seattle (11/22)... Helped Vikings defense rank #6 in the NFL in total defense for the 2nd straight season and rank #2 in rushing defense after ranking #1 in rush defense from 2006-08.

2008 Had promising season derailed by season-ending injury in 4th game of the year at Tennessee (9/28) and placed on injured



E.J. Henderson was the 2009 Vikings Man of the Year, recognizing his work with several local groups, including the United Way and his own E.J. Henderson Youth Foundation.

reserve on 10/6/08...Led team with 39 tackles when he went on IR...Posted career-best 17 tackles with 15 solos vs. Carolina (9/21)...Notched sack against Peyton Manning vs. Indianapolis (9/14).

2007 Led the Vikings in tackles for 2nd straight season and 3rd time in 4 seasons...Recognized with votes in the Associated Press All-Pro balloting and as a Pro Bowl alternate...Voted by teammates as the Vikings Defensive MVP for the season...Had career-best 4.5 sacks and teamed with fellow LB Ben Leber's 5.0 sacks for a total of 9.5, the 2nd-best total by a Vikings LB tandem since Broderick Thomas (6.0) and Ed McDaniel (4.5) amassed 10.5 in 1995...Led or tied for team lead in tackles 12 times...Had 10+tackles in 8 games...Notched career-best 155 tackles to lead team.

2006 Led team with career-high 142 tackles...Snared the 1st INTs of his career and scored a critical TD on a 45-yard INT return vs. Detroit (10/8) when he took back a Jon Kitna pass with 1:31 left in the game to seal a 26-17 win...Had his 2 INTs in consecutive games vs. Detroit (10/8) and at Seattle (10/22)...Had 10+ tackles in 7 games including career-high 15 vs. NY Jets (12/17)...Led team or tied for team high in tackles 7 times on the season.

2005 Started 14 of the 15 games he played, including the final 13 straight...Emerged as a top defender in the 2nd half of the season when he notched 58 tackles in the final 8 games...Led or tied for team lead in tackles in 3 of the final 7 games, at Green Bay (11/21) with 9, at Detroit (12/4) with 8 and vs. Chicago (1/1/06) with a season-high 12.

2004 Started all 14 games he played at MLB and both playoff games...Led team with 125 tackles and 7.0 tackles for loss... Started in Monday Night Football debut at Philadelphia (9/20) and posted his 1st career sack on Eagles QB Donovan McNabb... Started 1st career game in season opener vs. Dallas (9/12)... Inactive for games at Houston (10/10) and at New Orleans (10/17) with knee injury...Returned to starting lineup vs. Tennessee (10/24) and had a pair of tackles and his 1st career forced fumble...Made 1st career playoff start at Green Bay (1/9/05) in

Wild Card game and posted 10 tackles...Started in Divisional Playoff at Philadelphia (1/16/05) .

2003 Led the team with 27 special teams tackles...Posted 4 tackles each in final 3 games of the season and had 14 of his 23 tackles and a fumble recovery during month of December... Notched season-high 4 solo tackles in games at Chicago (12/14), and vs. Kansas City (12/20)...Made impact in his 1st NFL game, posting 3 special teams tackles in 2003 opener at Green Bay (9/7) in the opening game at the new Lambeau Field...Saw 1st time at LB vs. San Francisco (9/28), posting 3 tackles and a tackle for loss in relief of MLB Greg Biekert.

COLLEGE Consensus All-America as a junior and senior... Winner of the Butkus Award and Bednarik Trophy as a senior... Consensus All-America and unanimous All-ACC 1st-team selection as a senior...Named ACC Defensive Player of the Year and Terps MVP...As a junior, became Maryland's 1st consensus All-America choice since 1985...All-ACC 1st-team choice and became only the 4th Terp to win ACC Player of the Year honors.

PREP A 4-year starter at Aberdeen (MD) High School who played on 4 league championship teams...PrepStar All-America selection and honorable mention All-America by *USA Today*... Started at MLB/RB his final 3 seasons...Nominated to play in the Chesapeake Classic all-star game and Mason-Dixon Shrine Classic...All-County selection in basketball.

HENDERSON'S NFL TOTALS

		Tackl	es								Special
Year	GP/GS	Solo	Asst.	Total	Sacks	INTs	PBU	TFL	QBH	FF/FR	Teams
2003 (Minn)	16/0	17	6	23	0.0	0 (0)	1	1.0	2	0/1	27
2004 (Minn)	14/14	82	43	125	1.0	0 (0)	7	7.0	4	1/0	0
Playoffs	2/2	10	6	16	0.0	0 (0)	0	1.0	0	0/0	0
2005 (Minn)	15/14	73	29	102	1.0	0 (0)	1	1.0	2	1/1	4
2006 (Minn)	16/16	95	47	142	3.0	2 (48)	4	8.0	19	1/2	3
2007 (Minn)	16/16	117	38	155	4.5	0 (0)	6	14.0	19	1/2	0
2008 (Minn)	4/3	31	8	39	1.0	0 (0)	2	3.0	2	1/1	0
2009 (Minn)	12/12	76	24	100	2.0	0 (0)	5	4.0	8	0/1	0
Total	93/75	491	195	686	12.5	2 (48)	26	38.0	56	5/8	34
Playoffs	2/2	10	6	16	0.0	0 (0)	0	1.0	0	0/0	0

SINGLE-GAME CAREER HIGHS

Tooldoo

l ackies	17Vs. Garolina, 9/21/08
Solo Tackles	15vs. Carolina, 9/21/08
Sacks	1.011 times, last vs. Seattle, 11/22/09
Interception	1vs. Detroit, 10/8/06; @ Seatte, 10/22/06
Long INT Return	45tvs. Detroit, 10/8/06
Tackles For Loss	3vs. Detroit, 11/21/04; @ Chicago, 10/14/07
Passes Defensed	2vs. Dallas, 9/12/04; @ Cleveland, 9/13/09
QB Hurries	34 times, last @ NY Giants, 11/25/07
Forced Fumbles	15 times, last @ Green Bay, 9/8/08
Fumble Recoveries	2@ San Francisco, 12/9/07

us Carolina 0/01/00

HENDERSON'S SACKS			@ Cleveland, 9/13/09	Brady Quinn	1.0
GAME	QB	SACKS	vs. Seattle, 11/22/09	Matt Hasselbeck	1.0
@ Philadelphia, 9/20/04	Donovan McNabb	1.0	Total		12.5
vs. Chicago, 1/1/06	Kyle Orton	1.0	HENDERSON'S INTERCEPTION	ONS	
@ Buffalo, 10/1/06	J.P. Losman	0.5	GAME	QB	INTs
@ Seattle, 10/22/06	Seneca Wallace	0.5	vs. Detroit, 10/8/06	Jon Kitna	1 (45t)
vs. New England, 10/30/06	Tom Brady	1.0	@ Seattle, 10/22/06	Seneca Wallace	1 (3)
@ Detroit, 12/10/06	Jon Kitna	1.0	Total		2 (48)
vs. Atlanta, 9/9/07	Joey Harrington	1.0			
@ Detroit, 9/16/07	J.T. O'Sullivan	0.5	HENDERSON'S TOUCHDOW	N	
vs. Oakland, 11/18/07	Daunte Culpepper	1.0	GAME		PLAY
vs. Detroit, 12/2/07	Jon Kitna	1.0	vs. Detroit, 10/8/06	4	5 INT return
vs. Washington, 12/23/07.	Todd Collins	1.0			
vs. Indianapolis, 9/14/08	Peyton Manning	1.0			



GAMES/STARTS (regular season, playoffs) 2008 (10/0, 1/0), 2009 (2/0). Total-12/0, 1/0.

- Ranked 4th on team in special teams tackles as a rookie despite only playing in 10 games.
- Joined older brother, E.J., in the Vikings LB corps in 2008, marking the 1st time they had been teammates.

OFF THE FIELD Earned degree in communications prior to the start of his rookie season, completing his coursework in less than 4 years...Aspires to a career in broadcasting...Works closely with brother E.J.'s Urban Youth Outreach program and E.J. Henderson Youth Foundation...Out off his trademark braids during the 2010 offseason, opting for a new look.

PRO Steady contributor on special teams during rookie year, ranked 4th on team with 11 stops...Joined S Husain Abdullah and T Drew Radovich as the only 2009 rookie free agents to make the 53-man roster following preseason...Entered NFL Draft following junior season.

2009 Played in a pair of games in 2009 on special teams...Had season-best 3 special teams tackles and led team vs. Cincinnati (12/13)....Saw 1st action of the season at Green Bay (11/1) and notched a pair of special teams stops.

2008 Carved out a role on special teams and ranked 4th on team with 11 stops on the coverage units despite playing in

only 10 games...Posted season-best 4 special teams tackles at Jacksonville (11/23)...Saw most action on defense of the season at Arizona (12/14) where he had 3 tackles...Forced a fumble at Tennessee (9/28).

COLLEGE Helped team to Emerald Bowl in 2007 and Champs Sports Bowl in 2006...Led ACC in tackles in 2007 and ranked 9th in the nation...Earned Honorable Mention All-America from Pro Football Weekly, Rivals.com, Sl.com and College Football News in 2007...Entered junior season as a Playboy Preseason All-America...Had career-best 18 tackles vs. Virginia in 2007...Earned 2nd-Team All-ACC as a sophomore...Scored TD on a 45-yard INT return at Virginia for the game-winning points... Started 1st career game vs. William & Mary in 2006 opener... Injured knee in 2005 fall camp and was sidelined for the season... Redshirted in 2004, coming to campus as a QB before moving to LB midway through the fall.

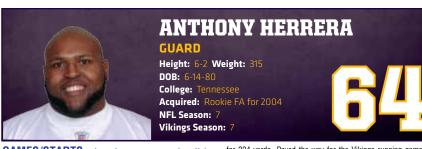
PREP Standout QB and LB led Aberdeen High to 1st state championship with 12-1 record as a senior...Named *Baltimore Sun* Player of the Year as a senior...All-State as a junior and senior...Competed in basketball and track, winning county title in hoops.

HENDERSON'S NFL TOTALS

Tackles												
Year	GP/GS	Solo	Asst.	Total	Sacks	INTs	PBU	TFL	QBH	FF/FR	Teams	
2008 (Minn)	10/0	3	0	3	0.0	0	0	0.0	0	1/0	11	
Playoffs	1/0	0	0	0	0.0	0	0	0.0	0	0/0	0	
2009 (Minn)	2/0	0	0	0	0.0	0	0	0.0	0	0/0	5	
Totals	12/0	3	0	3	0.0	0	0	0.0	0	0/0	16	
Playoffs	1/0	0	0	0	0.0	0	0	0.0	0	0/0	0	

SINGLE-GAME CAREER HIGHS

Tackles	3@ Arizona, 12/14/08
Solo Tackles	3@ Arizona, 12/14/08
Forced Fumble	1@ Tennessee, 9/28/08
Special Teams Tackles	4@ Jacksonville. 11/23/08



GAMES/STARTS (regular season, playoffs) 2004 (0/0, 0/0), 2005 (10/6), 2006 (2/0), 2007 (16/12), 2008 (16/16, 1/1), 2009 (14/14, 2/2). Total-58/48, 3/3.

- Earned a place on 2008 *USA Today* **All-Joe Team** that honors the hard-working and overlooked in the NFL.
- Since stepping into the starting lineup in 2007, has helped the Vikings rushing game and Adrian Peterson set numerous NFL and team records.
- Born in Trinidad before emigrating to the United States and became a US citizen in spring 2008.

OFF THE FIELD Married with a son and daughter...Family has a Rottweiler, Diamond...Became a U.S. citizen in 2008 in a ceremony in the Twin Cities...Earned his bachelor's degree in sociology...Active in community outreach programs throughout his Vikings career, including serving as team spokesman for the 2008 Tackle Influenza campaign...Wears #64 in tribute to his football hero growing up- Vikings Hall of Famer Randall McDaniel...Born in Trinidad and Tobago.

HONORS 2008 USA Today All-Joe Team.

PRO Helped Vikings rank #5 in NFL total offense in 2009, the highest ranking in the past 5 seasons...Recognized for his gritty work on the offensive line by being named to \(USA \) \(Today's All-Joe Team for 2008...Helped Vikings RB Adrian Peterson set a team record in 2008 for rushing yards in a season (1,760) and 100-yard games in a season (10) while becoming the 1st Vikings RB to lead the NFL in rushing...Dedication to his craft paid off in 2007 as he moved into starting RG spot for the final 12 games and was rewarded with a contract extension during the season... Key part of the Vikings offensive line developing throughout the season and paving the way for the top rushing game in the NFL... Spent opening 9 weeks of his rookie season on the Vikings practice squad before moving to active roster...Originally signed with the team on 4/27/04 as an undrafted free agent.

2009 Helped the Vikings offense climb to #5 in the NFL, the highest ranking in 5 seasons...Protected veteran QB Brett Favre as he set career highs in several passing categories...Opened holes for Peterson to rush for his 3rd straight 1,000-yard season, a team-record 18 rushing TDs and earn 1st Team All-Pro and Pro Bowl honors...Teamed with rookie RT Phil Loadholt and helped him acclimate to the NFL game and earn All-Rookie honors... Missed pair of games with concussion, returning to starting lineup vs. Cincinnati (12/13)...Started both playoff games.

2008 Helped pave the way for All-Pro RB Peterson to become the 1st Vikings RB to lead the NFL in rushing in team history and set a new team record with 1,760 rushing yards on the season... Joined LG Steve Hutchinson and C Matt Birk as the only offensive linemen for the club to start every game. Mamed to USA Today All-Joe Team... Started 1st career playoff game in Wild Card matchup with Philadelphia... Protected QB Gus Frerotte as he hit WR Bernard Berrian on the longest scrimmage play in Vikings history- a 99-yard passing TD that tied for the longest scrimmage play in NFL history vs. Chicago (11/30) on Sunday Night Football.

2007 Stepped into starting lineup at RG for game at Chicago (10/14) and held the job for the final 12 games...In his 1st start of the season at Chicago (10/14) he helped Adrian Peterson run

for 224 yards...Paved the way for the Vikings running game to rank #1 in the NFL and the offense to rank #13 overall, a 10-spot jump from 2006...Key element of the Vikings running game that set a team record with 2,634 yards on the ground and tied a team record with 8 games featuring a 100-yard rusher...Helped set a team record for rushing average at 5.33 yards per carry...Paved the way for Adrian Peterson to set an NFL record with 296 rushing yards in a game vs. San Diego (11/4) and ran for 224 yards at Chicago (10/14), a team record before he broke his own mark with his performance against San Diego...Peterson became the 1st NFL rookie to break the 200-yard rushing mark twice in their debut season.

2006 Saw time in a pair of regular-season games...Played on special teams in season opener at Washington (9/11) and vs. Arizona (11/26)...Inactive for 13 games during the season... Dressed but did not play at Chicaoo (12/3).

2005 Fought his way into the starting lineup for the final 6 games of season at LG...Vikings went 4-2 in his 6 starts...Vikings gave up only 1.5 sacks per game after Herrera stepped into starting lineup and had a pair of games where the line held opponents sackless, vs. St. Louis (12/11) and vs. Chicago (1/1/06)...08 Brad Johnson had a passer rating over 100 points in 4 of the 6 games Herrera started...Began playing center for the 1st time in his career during training camp and saw time in preseason...Suffered leg injury that became infected during training camp and cost him time at beginning of the regular season.

2004 Was on the 53-man roster for final 8 games of regular season and both playoff contests...Dressed but did not play vs. Detroit (11/21)...Inactive for final 7 regular season games... Inactive for both playoff games...Spent opening 9 weeks of season on practice squad before being moved up to active roster on 11/9.

COLLEGE Started 36 of 48 games at Tennessee and helped lead the Volunteers to 4 straight bowl game appearances and a 37-14 record during his career...Gained a 4th year of eligibility by graduating in 4 academic years after arriving at UT in the fall of 1999 as a non-qualifier...Team finished tied for 1st in the SEC in 2003...Played in 11 games with 9 starts as a junior...Played in every game and started 8 as a freshman...Did not play in 1999 under Proposition 48 rules.

PREP All-State Class 6A selection in his senior year at Barron Collier High (Naples, FL)... National Recruiting Service All-America choice... Fort Myers News-Press Offensive Player of the Year... District Offensive MVP... Named team MVP and captain... Competed in the shot put.

STEVE HUTCHINSON

Height: 6-5 Weight: 313

DOB: 1-1-77
College: Michigan

GUARD

Acquired: RFA (Sea.) for 2006

NFL Season: 10 Vikings Season: 5



GAMES/STARTS (regular season, playoffs) 2001 (16/16-Sea.), 2002 (4/4-Sea.), 2003 (16/16, 1/1-Sea.), 2004 (16/16, 1/1-Sea.), 2005 (16/16, 3/3-Sea.), 2006 (16/16), 2007 (16/16), 2008 (16/16, 1/1), 2009 (16/16, 2/2). Total-132/132, 8/8 (64/64, 3/3-Minn., 68/68, 5/5-Sea.)

- Has paved the way for a 1,000-yard rusher in each of his opening 9 NFL seasons.
- A 7-time All-Pro and 7-time Pro Bowler from 2003-09 and is widely considered the top LG in the NFL.
- Has blocked for 3 games with a 200-yard rusher in his career, including Adrian Peterson's NFL-record 296, and has blocked for 57 career 100-yard rushing performances including 26 times in 64 games with the Vikings.

OFF THE FIELD Holds bachelor's degree in liberal arts... Married to Landyn, the couple has a daughter, Lily, and a son, Luke... Has taken up RV travel with his family during the offseason...Keeps a vacation home in Key Largo, FL...An avid hunter and fisherman... Generous with his time and fundraising for his own causes and those of his teammates... Hosts annual golf tournament in to benefit University of Minnesota Amplatz Children's Hospital and annually hosts holiday meals and parties for patients and their families... Joined host Guy Fiere on an episode of Diners, Drive-Ins and Dives on the Food Network in summer 2010, visiting local hotspots in Duluth, MN...Annually hosts a charity golf outing in Michigan with former Wolverines teammates Brian Griese and Charles Woodson that benefits Mott's Children's Hospital...Was an honorary captain for Michigan as they took on Purdue during the Vikings 20009 bye week, his first time returning to the storied stadium since he left UM...Took part in 2008 Minnesota Governor's Fishing Opener, helping get youth involved in outdoor activities.

HONORS Named Associated Press All-Pro in 2003 (1st Team), 2004 (2nd Team), 2005 (1st Team), 2006 (2nd Team), 2007 (1st Team), 2008 (1st Team) and 2009 (1st Team)...Named NFL Alumni Offensive Lineman of the Year in 2006 and 2009... Selected to 7 straight Pro Bowl appearances in 2003-09...Named to Football News All-Rookie Team in 2001.

PRO One of the most decorated offensive linemen in the NFL since he came into the League in 2001, earning 7 straight trips to the Pro Bowl from 2003-09 and has been a 7-time All-Pro honoree by Associated Press, a 1st-Team selection in 2003, 2005, 2007, 2008, 2009 and claimed 2nd-Team notice in 2004 and 2006...His 7 Pro Bowl berths are the 2nd-most among active Vikings...In February 2010, played in 1st stateside Pro Bowl since 1979 when the game was held in South Florida, just minutes away from his hometown of Coral Springs, FL...Earned Pro Bowl honors in 2006 in his 1st season with the Vikings, the 1st G for the team to earn a trip to Hawaii since Randall McDaniel in 1999... Has been a key starter on 4 Divisional championships, winning the NFC North with Minnesota in 2008 and 2009 after winning the NFC West with Seattle in 2004 and 2005...Has started in all 8 career playoff games...Helped a RB break the 1,000-yard mark in each of his 9 NFL seasons, including Chester Taylor in 2006 and Adrian Peterson in 2007-09 for the Vikings and Shaun Alexander in Seattle from 2001-05...Has paved the way for RBs



to break the 100-yard mark 57 times in his career, including 26 with the Vikings... Has blocked for 3 career 200-yard rushing days by his RBs, twice by Peterson and once by Alexander... Paved the way for Peterson to set the Vikings single-season rushing record with 1,760 yards in 2008...The Seattle offense excelled with Hutchinson, ranking #2 in 2005, #8 in 2004 and #6 in 2003 in the NFL...Helped Alexander earn League MVP honors, set an NFL record with 28 TDs (27 rushing) and run for 1,880 yards in 2005...Helped Alexander run for 31 career 100-yard games, including playoffs...Started in Super Bowl XL in Detroit, just minutes from his collegiate home in Ann Arbor, MI...Joined LT linemate Walter Jones as the only Seattle linemen selected to the Pro Bowl in team history...Acquired by Vikings on 3/31/06 after Seattle declined to match an offer sheet extended to him as a transition-tag player...Only season he did not earn post-season honors was in 2002 when his season was cut short after a broken leg.

2009 Helped Vikings offense rank #5 in the NFL for total offense, the highest ranking in 5 seasons...Selected to 7th consecutive Pro Bowl and earned AP 1st-Team All-Pro for the 5th time in his career...Recognized as the NFL Alumni's Offensive Lineman of the Year...Part of 10 Vikings who earned Pro Bowl honors, matching the team record...Protected QB Brett Favre as he set caerer-highs in several passing categories...Paved the way for Peterson to rush for 1,383 yards and set a new team record

MILLENIUM MEN

Steve Hutchinson has blocked for a 1,000-yard rusher in each of his 9 NFL seasons and 57 career 100-yard rushing performances.

1,000 YARD RUSHERS BEHIND HUTCHINSON	
PLAYER, SEASON	YARDS
Adrian Peterson, 2009	1,383
Adrian Peterson, 2008	1,760
Adrian Peterson, 2007	1,341
Chester Taylor, 2006	1,216
Shaun Alexander, 2005	1,880
Shaun Alexander, 2004	1,696
Shaun Alexander, 2003	1,435
Shaun Alexander, 2002	1,175
Shaun Alexander, 2001	1.318

100 YARD RUSHERS/0	GAMES BEHIND HUTCHINSON
PLAYER	GAMES (INCLUDING PLAYOFFS)
Shaun Alexander	31
Adrian Peterson	19
Chester Taylor	6
Artose Pinner	

with 18 rushing TDs...Helped club win 2nd straight NFC North title...Voted by teammates as an offensive captain.

2008 Made 6th Pro Bowl appearance and 4th appearance on the AP 1st-Team All-Pro team...Helped Peterson become the 1st Vikings RB in team history to lead the NFL in rushing and set Vikings single-season rushing record with 1,760 yards and establish a Vikings mark with 10 games over the 100-yard mark... Served as Vikings offensive captain for the season...Paved the way for Peterson to earn FedEx Ground Player of the Year honors...Protected QB Gus Frerotte as he connected on the Vikings longest scrimmage play in team history and tied the longest in NFL history when he hooked up with WR Bernard Berrian on a 99-yard pass vs. Chicago (11/30) on Sunday Night Football.

2007 Earned Pro Bowl starting assignment and 1st-Team All-Pro honors from Associated Press...Joined 6 other Vikings making the trip to Hawaii for the Pro Bowl, including linemate Matt Birk, FB Tony Richardson and RB Adrian Peterson...Paved the way for the Vikings running game to rank #1 in the NFL and the offense ranked #13 overall, a 10-spot jump from 2006... Key element of the Vikings running game that set a team record with 2,634 yards on the ground and tied a team record with 8 games featuring a 100-yard rusher...Helped set a team record for rushing average at 5.33 yards per carry...Helped Peterson to set an NFL record with 296 rushing yards in a game vs. San Diego (11/4) and run for 224 yards at Chicago (10/14), the top 2 rushing performances in team history...Peterson became the 1st NFL rookie to break the 200-yard rushing mark twice in his debut season...Helped Peterson and Chester Taylor set a Vikings record for combined rushing yards by a tandem.

2006 Earned Pro Bowl honors in his debut with the Vikings... Recognized as an Associated Press 2nd-Team All-Pro...Was named the NFL Alumni's Offensive Lineman of the Year... Started all 16 games for the 5th time in his 6 NFL seasons... Made immediate impact on the Vikings in his 1st season, paving the way for Chester Taylor to run for 1,216 yards... Helped Vikings RBs rush for 100+ yards in 5 games on the season with Taylor breaking the century mark 4 times and Artose Pinner once... Cleared the way for Taylor to break the longest rush in Vikings history with a 95-yard TD run at Seattle (10/22) and the 6th-best rushing day in team history with 169 yards on the ground in the upset win against Hutchinson's former team that snapped a 12-game Seahawks home winning streak... Helped spring Taylor over the 1,000-yard mark at Chicago (12/3) as the team rushed for 192 yards against the eventual NFC champions... Paved the way for Pinner to tie

A PRN'S ALL-PRN

Steve Hutchinson has been named to the Associated Press 1st-Team All-Pro squad 5 times in his career and was named to the 2nd-Team squad in 2004 and 2006.

ASSOCIATED PRESS 1ST-TEAM ALL-PRO OFFEN	SIVE LINES
PLAYER	SEASON
Evans, Hutchinson, Clady, Thomas, Mangold	2009
Snee, Hutchinson, Gross, Roos, Mawae	2008
Faneca, Hutchinson, Jones, Light, Saturday	2007
Faneca, Hutchinson, Jones, Anderson, Saturday	2005
Shields, Hutchinson, Ogden, Roaf-t, Pace-t, Nalen	2003

a Vikings record with 3 rushing TDs and run for his 1st career 100-yard game with a career-high 125 yards at Detroit (12/10).

2005 Earned 1st-Team All-Pro honors from Associated Press and 3rd straight trip to Pro Bowl...Helped drive Seattle to the 1st Super Bowl appearance in franchise history...Started all 16 regular season games and 3 playoff games, including Super Bowl XL....Paved the way for RB Shaun Alexander to have one of the best seasons in NFL history, setting a League record with 28 TDs (27 rushing), earn AP MVP honors and run for the 9th-highest single-season total in NFL history with 1,880 yards...Helped Alexander rush for 100+ yards in 12 games on the season, including playoffs...Protected QB Matt Hasselbeck as he earned a Pro Bowl berth and set a team record with a 98.2 passer rating...Team set a franchise record by winning 11 consecutive games before dropping the season finale at Green Bay... Line did not allow a sack in 4 games on the season...Team ranked #2 in the NFL in total offense and #3 in rushing offense, averaging 369.7 yards per game.

2004 Earned 2nd-Team All-Pro recognition from AP and 2ndstraight trip to Pro Bowl...Helped Seattle win 1st-ever NFC West title
with a 9-7 mark and only 3rd division title in team history...Cleared
the way for the Seahawks to rank #8 in the NFL in total offense...
Paved the way for Shaun Alexander to run for then-career-high 1,696
yards and 20 total TDs (16 rushing)...Alexander's 1,696 yards on
the ground fell 1 yard shy of the NFL rushing title claimed by Curtis
Martin...Team ranked #8 in total offense and rushing offense, averaging 352.1 yards per game.

2003 Made 1st appearance on AP's 1st-Team AII-Pro and debut in Pro Bowl after recovering from broken leg in 2002 that sidelined him after 4 games...Became only the 2nd Seahawks offensive lineman to earn a Pro Bowl berth in team history, joining LT Walter Jones... Joined elite Seattle company as the 9th player to be named 1st-Team



Steve and Landyn Hutchinson host annual Holiday parties at the University of Minnesota Amplatz Children's Hospital, bringing gifts and meals to families.

AP All-Pro...Started all 16 games and the Wild Card playoff game, his 1st playoff action...Shaun Alexander ranked 4th in the NFC with 1,435 rushing yards and 2nd in the NFC with 14 rushing TDs...Team ranked #6 in the NFL in total offense and averaged 351.7 yards per game...Helped Matt Hasselbeck set the franchise record with 3,841 passing vards.

2002 Suffered season-ending broken leg in the 4th game of the season, an ESPN Sunday Night affair vs. Minnesota (9/29)...Before leaving game vs. Minnesota he helped Alexander set an NFL record with 5 TDs in the 1st half, 4 rushing and a receiving score...Placed on IR on 11/12/02

2001 Made a huge impact earning All-Rookie honors from Football News...Helped the offense rank 8th in the NFL in rushing with an average of 121.0 yards per game...Cleared a path for Alexander to run for

1,318 yards after going for 313 yards in 2000...Helped Alexander set a team record with 266 rushing yards vs. Oakland (11/11) and run for 176 yards and 142 yards in consecutive games vs. Jacksonville (10/7) and Denver (10/14)...Alexander's 14 rushing TDs led the NFL.

COLLEGE Only the 2nd player in UM history to earn All-Big Ten honors 4 times, joining DT Mark Messner (1985-88)...A 1st-Team All-America as a junior and senior and garnered freshman All-America honors in 1997...Finalist for Lombardi Award and Outland Trophy as a senior and Lombardi semi-finalist as a junior...Moved from DT to OG during his redshirt season in 1996.

PREP Standout OT/DE at Coral Springs (FL) High...A 2nd-Team All-USA choice by USA Today and selected to play in Florida North-South All-Star game as a senior...Captain of the basketball team.

Starting in 2007, the Vikings introduced a new pregame tradition, the sounding of the Gjallarhorn. The popular lead-in to kickoff invites dignitaries, fans and alums to take part in the electric atmosphere surrounding a Vikings home game.

2007 MINNESOTA	VIKINGS	GJALLARHORN	SOUNDERS
SOUNDER			G

30011DLI1	
Hub Meeds	8/10/07 vs. St. Louis Rams
T.J. Johnson	8/3007 vs. Dallas Cowboys
Rick Craft	9/9/07 vs. Atlanta Falcons
Chuck Foreman	9/30/07 vs. Green Bay Packers
Bud Grant	10/28/07 vs. Philadelphia Eagles
Jerry Burns	
Carl Eller	11/18/07 vs. Oakland Raiders
Sgt. John Kriesel	12/2/07 vs. Detroit Lions
Mark Parrish	12/17/07 vs. Chicago Bears
Joe Mauer	12/23/07 vs. Washington Redskins

GAME.... NOTABLE ... Sounded horn from Vikings sidelines in 1970s and 80s ... Re-created the classic horn from scratch

> ... 35W bridge collapse hero saved lives during tragedy ... Legendary Vikings RB inducted into Ring of Honor same day ... Hall of Fame Head Coach played for Eagles in 1950s ... Spent 24 seasons coaching the Vikings, including 6 as Head Coach

... Hall of Fame DE and Vikings career sack leader ... Minnesota National Guard Iraq veteran wounded in combat

Bloomington native and Minnesota Wild star ... St. Paul native and All-Star catcher for the Minnesota Twins

2008 MINNESOTA VIKINGS GJALLARHORN SOUNDERS

SOUNDER	GAME.
Dennis Koslowski	8/8/8 vs. Seattle Seahawks.
Ron Stolski	8/23/08 vs. Pittsburgh Steelers.
Heath Farwell	9/14/08 vs. Indianapolis Colts.
Robert Griffith	9/21/08 vs. Carolina Panthers.
Eric Hilgenberg	
Mardy Fish	11/2/08 vs. Houston Texans.
Shawn Johnson	11/9/08 vs. Green Bay Packers.
John Randle	11/30/08 vs. Chicago Bears.
Paul Krause	12/21/08 vs. Atlanta Falcons.
Syd Davy	12/28/08 vs. NY Giants.

.... NOTABLE

.... U.S. Olympic wrestling medalist in 1988 and 1992 Brainerd High School football coach holds state wins record Vikings special teams captain injured in 2008 preseason Former Pro Bowl Vikings safety Son of former Viking Wally Hilgenberg who passed in 2008


.... Minnesota native and international tennis pro U.S. Olympic women's gymnastics medalist in 2008 Legendary Vikings DT inducted into Ring of Honor same day Hall of Fame Vikings safety holds NFL career INT record with 81 100% cheese free Vikings super fan from Winnipeg

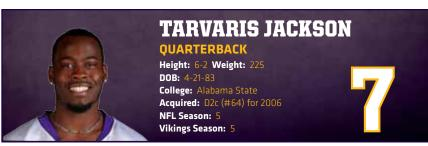
2009 MINNESOTA VIKINGS GJALLARHORN SOUNDERS

SOUNDER	GAME
Irv Cross	8/21/09 vs. Kansas City Chiefs
Rufus Bess	9/4/09 vs. Dallas Cowboys
Jim Marshall	9/27/09 vs. San Francisco 49ers
Randall McDaniel	10/5/09 vs. Green Bay Packers
Brock Lesnar	10/18/09 vs. Baltimore Ravens
MN National Guard 34th	Infantry 11/15/09 vs. Detroit Lions
Tom Kelly	
Scott Studwell	11/29/09 vs. Chicago Bears
Mick Tingelhoff	12/13/09 vs. Cincinnati Bengals
Neal Broten	1/3/10 vs. NY Giants
Joe Kapp	1/17/10 vs. Dallas Cowboys

MOTARI F

Former NFL analyst on CBS' NFL Today show Vikings DB from 1982-87 and current Twin Cities ... Vikings iron man who started all 270 games he played for the club ... Pro Football Hall of Famer played OG for Vikings from 1988-99 ... NCAA wrestling champion for Gophers and current UFC standout Unit sounded horn and sang anthem via satellite from Basra, Iraq Former Twins manager led team to 1987 and 1991 World Series titles ... Vikings 2009 Ring of Honor inductee and all-time leading tackler ... A 7-time All-Pro C who started all 240 games he played for Vikings ... NHL/Olympic hockey legend played on 1980 Miracle on Ice team 1/17/10 vs. Dallas Cowboys..... Gritty former Vikings QB from Super Bowl IV team in 1969





GAMES/STARTS (regular season, playoffs) 2006 (4/2), 2007 (12/12), 2008 (9/5, 1/1), 2009 (8/0). Total-33/19, 1/1.

- Earned 1st career NFC Offensive Player of the Week award for 4-TD performance at Arizona (12/14/08) against the eventual NFC champions.
- Starting QB in upset road wins over Super Bowl XLII champion NY Giants in 2007 and NFC champions Arizona in 2008.
- Has taken part in the NFL's Take a Player to School Day in the past 3 seasons with local elementary school students.

OFF THE FIELD Majored in psychology at Alabama State...Participated in 2008 and 2009 NFL's Take a Player to School day when he accompanied a Twin Cities area elementary school student on a day at school...Has career aspirations to coach or work with children to honor the coaches who helped mentor him throughout his youth...An avid cook, hosts barbecues during offseason workouts to promote team building...Name is pronounced TAH-vah-ris...Attended same high school, Sidney Lanier High in Montgomery, AL, as Packers legend Bart Starr...

HONORS NFC Offensive Player of the Week, FedEx Air Player of the Week at Arizona (12/14/08).

PRO Returns to Vikings in 2010 with 19 career starts under his belt after spending all of 2009 backing up Brett Favre as the #2 QB...Helped Vikings play well late in the 2008 season and seal the NFC North Division title, the 1st Division title since 2000...Went 2-1 as a starter in the final 3 regular-season games of 2008... Named NFC Offensive Player of the Week and FedEx Air Player of the Week for performance at Arizona (12/14/08), throwing 4 TDs against the eventual NFC Champions...A dual threat with his legs and arm, accounting for 24 career TDs, 20 through the air and 4 on the ground...Posted wins against Super Bowl XLII champion NY Giants and AFC Championship participant San Diego during the 2007 season... Ranked 2nd in completion percentage among his rookie classmates at 58.0%, trailing only Jay Cutler's 59.1%....Joined Vince Young and Matt Leinart as the only 3 rookie QBs to throw and rush for TDs on the season...Ran for a TD and threw for a pair of TDs in 2006...Started 1st career game at Green Bay (12/21) on an NFL Network Thursday Night Football

ACTION JACKSON

Vikings QB Tarvaris Jackson led the Vikings to 2 wins late in the 2008 regular season to seal the NFC North title and showed his talents through the air and on the ground. Against Atlanta (12/21/08), he ran for 76 yards, the 3rd-best rushing day by a Vikings QB in team history. The week before at Arizona, Jackson earned NFC Offensive Player of the Week with a 4-TD passing day. In his career, Jackson has rushed for 4 TDs.

RUSHING YARDS IN A GAME BY VIKINGS QBs	
PLAYER	YARDS
Fran Tarkenton vs. LA Rams (11/5/61)	99
Daunte Culpepper vs. Detroit (10/14/01)	83
Tarvaris Jackson vs. Atlanta (12/21/08)	76
Wade Wilson vs. Washington (12/26/87)	75

game...Was the 5th QB selected in the 2006 NFL Draft...Only the 2nd player ever drafted from Alabama State by the Vikings.

2009 Saw action in 8 games while backing up future Hall of Famer Brett Favre...Tossed a 34-yard TD pass to Sidney Rice vs. Seattle (11/22) and had season-high 77 passing yards against Seahawks on 6-of-8 passing...Threw for 68 yards on 3-of-3 day at St. Louis (10/11) with a 33-yarder...Was the Vikings #2 QB in all 16 regular season games and both playoff contests.

2008 Helped Vikings late-season surge that sealed the NFC North title for the club...Posted 2-1 record as a starter in the final 3 games of the regular season and started NFC Wild Card Playoff game vs. Philadelphia (1/4/09), his 1st career playoff game... Named the NFC Offensive Player of the Week and FedEx Air Player of the Week for the 1st time in his career for performance at Arizona (12/14) when he threw 4 TDs and posted a career-best 135.5 passer rating...Connected with WR Bobby Wade for a 59-yard TD pass, his longest of the season, at Arizona (12/14)... Threw 2 TD passes to TE Visanthe Shiancoe and tied for the team-high with 76 rushing yards vs. Atlanta (12/21), notching the 3rd-most rushing yards in a game by a Vikings QB in team history...Led a Vikings 4th-quarter comeback to win game at Detroit (12/7), entering the game late in the 2nd guarter after starter Gus Frerotte was injured...Entered the 4th quarter trailing 10-13 and hit Shiancoe for the go-ahead TD with 11:22 remaining in the game...Started opening 2 games of the season at Green Bay (9/8) and vs. Indianapolis (9/14).

2007 Guided the Vikings offense to the #13 ranking in the NFL, a jump from #23 in 2006...Took over starting job and notched an 8-4 record in his 12 starts, with 2 of the losses coming in overtime games...Had a 7-3 record in his final 10 starts of the season...Key element to the Vikings 5-game win streak in November and December that raised the record to 8-6, converting 70.5% of his passes in that 5-game stretch...Battled through injuries that forced him to miss 4 games during the season... Led NFC QBs with 3 rushing TDs on the season...Threw 3 TD passes of 60+ yards during the season to 3 different players and won all 3 games...Connected with RB Adrian Peterson for a 60-yard TD on Peterson's 1st career catch in the season opening win vs. Atlanta (9/9)...Hit WR Troy Williamson for a 60-yard TD at Chicago (10/14) and connected with WR Sidney Rice for a 60-yard TD at NY Giants (11/25), the big score coming on the 2nd play of the game...Set a Vikings record and matched an NFL record by converting a pair of 2-point conversions in the season finale at Denver (12/30), running in a pair of 2-pointers to cap a furious 4th-quarter comeback that forced the game to overtime... Connected on a season-long 71-yard pass to Robert Ferguson vs. Chicago (12/17) on Monday Night Football...Engineered a comeback win over Chicago (12/17) in his 1st Monday Night Football start, fighting back from a 10-point 1st-half deficit... Posted 1st career game with no sacks or INTs in win at San Francisco (12/9)...Had season-best 139.2 passer rating at NY Giants (11/25) in an upset win over the eventual Super Bowl XLII Champions.

2006 Started final 2 games of the regular season, becoming only the 3rd Vikings rookie QB to start a game in franchise history, joining Fran Tarkenton and Tommy Kramer...Became the 1st rookie QB to start for the Vikings in 30 years when he opened Thursday Night Football game on NFL Network at Green Bay (12/21)...Threw 2 TDs, hitting Mewelde Moore on a 35-yard

screen pass vs. NY Jets (12/17) and connecting with Travis Taylor vs. St. Louis (12/31) in the season finale...Ran for his 1st career TD vs. St. Louis (12/31)...Tied for the longest pass completion of the Vikings season with a 50-yard pass to Moore vs. St. Louis (12/31)...Hit Ciatrick Fason for his 1st career completion at Chicago (12/3) on a 4-yard pass.

COLLEGE Left school ranked 7th in Southwestern Athletic Conference history with 68 TD passes, despite playing only 3 seasons in the league and ranked 9th in SWAC history with 7,839 yards...Ended ASU career ranked 2nd in TD passes and passing yards...Accounted for 79 career TDs (68 pass, 11 rush)...Threw a TD pass in final 16 straight games and in 19 of his final 20 games...Posted 6 career 300-yard passing games...Competed with Matt Jones for time at QB when both played for Arkansas before transferring to ASU...Earned 2nd-Team All-SWAC honors as a senior...Was tabbed as the SWAC Preseason Offensive Player of the Year...ASU's captain and offensive MVP during senior year... Threw for 2,941 yards, the 3rd-most in ASU history...Gained 3,226 yards of offense (2,941 passing/285 rushing), the 3rd-most in school history...Threw 3+ TD passes in 7 of 11 games on the

season and threw a TD in all 11 games...During junior season he guided the Hornets to SWAC title and a 10-2 mark, becoming only the 2nd QB in school history to lead a team to 10 wins... Named MVP of SWAC Championship VI and the Detroit Football Classic as a junior in 2004...In his ASU debut in 2003, led team to an 8-5 record, the SWAC Eastern Division title and a berth in SWAC Championship V...In 2002 he saw time in 8 games for the Razorbacks in his final season with the team...Started 1st career Collegiate game at Auburn...Threw 1st career TD pass vs. South Florida...As a freshman in 2001, he played in 3 games for the Razorbacks before shoulder injury sidelined him...Granted medical redshirt for season...Made college football debut against UNLV in 2001 season opener.

PREP Played QB and DB at Sidney Lanier High in Montgomery, AL...Honorable-Mention All-State choice as a junior and senior... Helped team to 9-2 mark as a senior and served as team captain.

JACKSON'S NFL TOTALS

PASSING

Year	GP/GS	Att.	Comp.	Pct.	Yards	Yds/Att	TD	INT	LG	Sk/Yds	Rating
2006 (Minn) 4/2	81	47	58.0	475	5.8	2	4	50	8/37	62.5
2007 (Minn) 12/12	294	171	58.2	1,911	6.5	9	12	71	19/70	70.8
2008 (Minn) 9/5	149	88	59.1	1,056	7.1	9	2	59t	14/97	95.4
Playoffs	1/1	35	15	42.9	164	4.7	0	1	27	1/11	45.4
2009 (Minn) 8/0	21	14	66.7	201	9.6	1	0	34t	0/0	113.4
Totals	33/19	545	320	58.7	3,643	6.7	21	18	71	41/204	77.9

Record as Starter (regular/playoffs): 10-9/0-1; 0-2 in 2006, 8-4 in 2007; 2-3/0-1 in 2008; 0-0 in 2009.

RUSHING

Year	Att.	Yards	Avg.	LG	TD
2006	15	77	5.1	13	1
2007	54	260	4.8	32	3
2008	26	145	5.6	29	0
Playoffs	2	17	8.5	17	0
2009	17	-10	-0.6	6	0
Totals	112	472	4.2	32	4

SINGLE-GAME CAREER HIGHS

Attempts41vs. Washington, 12/23/07
Completions25vs. Washington, 12/23/07
Passing Yards249vs. Chicago, 12/17/07
TD Passes4@ Arizona, 12/14/08
Long Pass71vs. Chicago, 12/17/07 (to Robert Ferguson)
Long TD Pass 60tvs. Atlanta, 9/9/07 (A. Peterson); @ Chicago, 10/14/07 (T. Williamson); @ NY Giants, 11/25/07 (S. Rice)
Highest QB Rating139.2@ NY Giants, 11/25/07
Rushing Attempts
Rushing Yards76vs. Atlanta, 12/21/08
Long Rush
Rushing TDs2vs. Washington, 12/23/07
2-Point Conversions

JACKSON'S CAREER GAME-BY-GAME (* starts; scores for games started only)

2006 MINNESOTA Att.	Comp.	Yards	Pct.	TD	INT	Lg	Sk/Yds	Rating	Score
12/34	3	35	75.0	0	0	24	1/0	101.0	
12/17NY Jets23	14	177	60.9	1	1	35t	0/0	81.2	
12/2120 at Green Bay*20	10	50	50.0	0	1	12	3/23	35.4	L 7-9
12/31St. Louis*34	20	213	58.8	1	2	50	4/14	62.5	L 21-41
Totals81	47	475	58.0	2	4	50	8/37	62.5	

2007 MINNESOTA Att.	Comp.	Yards	Pct.	TD	INT	Lg	Sk/Yds	Rating	Score
9/9Atlanta*23	13	163	56.5	1	1	60t	0/0	75.1	W 24-3
9/16 Detroit*	17	166	51.5	0	4	24	1/0	26.4	L 17-20 ot
9/23@ Kansas City	INACTIVE								
9/30Green Bay	INACTIVE								
10/14@ Chicago*23	9	136	39.1	1	0	60t	1/3	73.8	W 34-31
10/21 Dallas*19	6	72	31.6	0	0	21	3/7	44.1	L 14-24
10/28Philadelphia	INACTIVE								
11/412	6	63	50.0	0	0	19	0/0	65.6	W 35-17
11/11@ Green Bay[DID NOT PLA	lΥ							
11/180akland*22	17	171	77.3	0	1	16	3/15	79.9	W 29-22
11/25 @ NY Giants*12	10	129	83.3	1	0	60t	4/5	139.2	W 41-17
12/2 Detroit*24	18	204	75.0	2	1	35	1/4	110.4	W 42-10
12/9@ San Francisco*25	16	163	64.0	1	0	23	0/0	95.9	W 27-7
12/17Chicago*29	18	249	62.1	0	3	71	2/13	50.0	W 20-13
12/2341	25	220	60.9	1	2	19	1/8	63.1	L 21-32
12/30@ Denver*31	16	175	51.6	2	0	30	3/15	63.1	L 19-22 ot
Totals 294	171	1,911	58.2	9	12	71	19/70	70.8	
2008 MINNESOTA Att.	Comp.	Yards	Pct.	TD	INT	Lg	Sk/Yds	Rating	Score
9/8	16	178	45.7	1	1	24	1/10	59.0	L 19-24
9/1424	14	130	58.3	0	0	23	2/10	73.3	L 15-18
9/28 @ Tennessee	0	0	0.0	0	0	0	0/0	0.0	
10/60 New Orleans0	0	0	0.0	0	0	0	0/0	0.0	
11/130 Jacksonville0	0	0	0.0	0	0	0	0/0	0.0	
12/7	8	105	80.0	1	0	16	1/0	143.8	W 05 44
12/14 @ Arizona*	11	163	64.7	4	0	59t	3/6	135.5	W 35-14
12/21Atlanta*	22	233	61.1	_	0	31	3/38	98.5	L 17-24
12/28NY Giants*	16	239	61.5	1 9	1 2	54t	2/21	88.5	W 20-19
PLAYOFFS 149	88	1,056	59.1	9	2	59t	14/97	95.4	
1/4/09Philadelphia*35	15	164	42.9	0	1	27	1/11	45.4	L 14-26
1/4/031 Illiadelpilia	13	104	42.3	U	'	21	1/11	40.4	L 14-20
2009 MINNESOTA Att.	Comp.	Yards	Pct.	TD	INT	Lg	Sk/Yds	Rating	Score
9/13@ Cleveland1	0	0	0.0	0	0	0	0/0	39.6	
9/20 Detroit	1	14	100.0	0	0	14	0/0	118.8	
10/11 @ St. Louis	3	68	100.0	0	0	33	0/0	118.8	
11/152	0	0	0.0	0	0	0	0/0	39.6	
11/228	6	77	75.0	1	0	34t	0/0	144.3	
11/290	0	0	0.0	0	0	0	0/0	0.0	
12/13Oincinnati0	0	0	0.0	0	0	0	0/0	0.0	
1/3/106	4	42	66.6	0	0	18	0/0	86.8	
Totals21	14	201	66.7	1	0	34t	0/0	113.4	
JACKSON'S TOUCHDOWNS									

GAME PLAY vs. NY Jets, 12/17/06
vs. NY Jets, 12/17/06
vs. St. Louis, 12/31/06 1 run, 3 pass to T. Taylor vs. Atlanta, 9/9/07 .60 pass to A. Peterson Ø Detroit, 9/16/07 1 run © Chicago, 10/14/07 .60 pass to T. Williamson @ NY Giants, 11/25/07 .60 pass to S. Rice vs. Detroit, 12/2/07 6 pass to B. Wade, 2 pass to S. Rice vs. Datroit, 12/2/07 19 pass to R. Ferguson 19 pass to R. Ferguson 19 pass to R. Ferguson
vs. Atlanta, 9/9/07 .60 pass to A. Peterson Ø Detroit, 9/16/07 .1 run @ Chicago, 10/14/07 .60 pass to T. Williamson @ NY Giants, 11/25/07 .60 pass to S. Rice vs. Detroit, 12/2/07 .6 pass to B. Wade, 2 pass to S. Rice @ San Francisco. 12/9/07 .19 pass to R. Ferguson 19 pass to R. Ferguson
@ Detroit, 9/16/07 .1 run @ Chicago, 10/14/07 .60 pass to T. Williamson @ NY Giants, 11/25/07 .60 pass to S. Rice vs. Detroit, 12/2/07 6 pass to B. Wade, 2 pass to S. Rice @ San Francisco. 12/9/07 19 pass to R. Ferguson
@ Chicago, 10/14/07. .60 pass to T. Williamson @ NV Giants, 11/25/07 .60 pass to S. Rice vs. Detroit, 12/2/07. 6 pass to B. Wade, 2 pass to S. Rice @ San Francisco, 12/9/07. 19 pass to R. Ferguson vs. Washington, 12/23/07. 2 pass to J. Kleinsasser, 6 run, 1 run @ Denver, 12/30/07. 5 pass to B. Wade, 22 pass to B. Wade
@ NY Giants, 11/25/07 60 pass to S. Rice vs. Detroit, 12/2/07 6 pass to B. Wade, 2 pass to S. Rice @ San Francisco. 12/9/07 19 pass to R. Ferguson
vs. Detroit, 12/2/07
@ San Francisco, 12/9/07 19 pass to R. Ferguson
vs. Washington, 12/23/07
@ Denver, 12/30/07
@ Green Bay, 9/8/08
@ Detroit, 12/7/08
@ Arizona, 12/14/08
vs. Atlanta, 12/21/08
vs. Seattle, 11/22/09



IAN JOHNSON

RUNNING BACK
Height: 5-11 Weight: 212

DOB: 10-10-86
College: Boise State

Acquired: Rookie FA for 2009

NFL Season: 1 Vikings Season: 1



GAMES/STARTS (regular season, playoffs) 2009 (PS). Total- 0/0.

. Spent 2009 season on Vikings practice squad.

OFF THE FIELD Majored in general business management, graduating in December 2008...Proposed to his wife, Chrissy, a BSU cheerleader, in a famous scene at the end of the dramatic Fiesta Bowl win over Oklahoma as a sophomore during the 2006 season...Worked as a plumber and in construction management during his collegiate career...Accomplished musician who plays trombone and is learning the piano...Interested in a career in football operations or coaching following his playing days...Avid international soccer fan, closely following Chelsea and the World Cup action.

PRO Returns in 2010 after learning the pro game on the Vikings practice squad for the entire 2009 season...The lone RB on the Vikings practice squad in 2009...Joined Vikings as a rookie free agent.

2009 Spent entire regular season and playoff run on the Vikings practice squad...The lone RB on the Vikings practice squad...Waived following preseason on 9/5 and signed to practice on 9/6...Originally joined team as a rookie free agent following the draft on 4/27.

COLLEGE Ended his collegiate career with the school record in rushing TDs with 58 and broke WAC record formerly held by Marshall Faulk with 57 TDs...Ranks 2nd in BSU history with

4,183 career rushing yards...Ranks 3rd in school history with 16 career 100-yard rushing games, 3rd in all-purpose yards with 4.952 vards. 4th in rushing attempts with 745 and 4th in scoring with 356 points...Ended career with a 5.6-yard rushing average...Had consecutive 1.000-vard rushing campaigns with 1.713 in 2006 and 1,041 in 2007...Led NCAA in scoring with 25 TDs as a sophomore in 2006 and ranked 2nd in the nation with 142.83 rushing yards per game...Set school record with 1,713 rushing yards in 2006 and ranked 4th in the nation...Tied BSU singlegame record with 5 TDs against Oregon State in 2006...Finished 8th in Heisman Trophy voting in 2006 when Ohio State QB Troy Smith won the award...Named 1st-Team All-WAC in 2006 and 2007 and earned 2nd-Team All-WAC honors in 2008...Was a 3rd-Team All-America by Associated Press in 2006...Semifinalist for 2006 Doak Walker Award...Ran for 100 yards and a TD on 24 rushing attempts and scored famous 2-point conversion on Statue-of-Liberty play in OT to upset Oklahoma 43-42 in Fiesta Bowl at end of 2006 season...Redshirted in 2004.

PREP Standout at Damien High in La Verne, CA...Ran for over 3,600 yards and scored 45 rushing TDs during high school career...Named Inland Valley Offensive Player of the Year and CIF Division II 1st-Team all-league as a senior...Sprinter on track team.

VIKINGS ED BLOCK COURAGE AWARD HONOREES

Since 1984 the Ed Block Courage Awards annually honors one player from every NFL team who exemplifies commitment to the principles of sportsmanship and courage. Recipients are selected by a vote of their teammates to recognize both on and off the field extra efforts and their ability to overcome great adversity, whether it be personal or professional. The Ed Block Courage Award is named in honor of Ed Block, the longtime head athletic trainer of the Baltimore Colts. Winners travel to Baltimore every March to receive their trophy at a gala in their honor, but the experience does not end there. During their stay, the recipients spend time at the local Courage House at St. Vincent's Center, a facility specializing in working with abused children. This visit, and the time spent with the children, allows each recipient to fully comprehend the true meaning of the award. E.J. Henderson, the Vikings 2009 Community Man of the Year, was also voted the 2009 Ed Block winner.

Past Vikings Ed Block Courage Award Honorees

E.J. Henderson	2009
Kenechi Udeze	2008
Chad Greenway	2007
Matt Birk	
Koren Robinson	2005
Corey Chavous	
Eric Kelly	2003
Lewis Kelly	2002
Daunte Culpepper	2001
Gary Anderson	2000
Robert Griffith	
Randall Cunningham	1998
Robert Smith	
Scottie Graham	
John Randle	
Cris Carter	
Henry Thomas	
Darrin Nelson	
Terry Allen	
1011y 741011	



Gary Zimmerman	1990
Jim Gustafson	1989
Leo Lewis	1988
Scott Studwell	1987
Walker Lee Ashley	1986
Keith Nord	1985
Steve Riley	1984



GAMES/STARTS (regular season, playoffs) 2008 (PS), 2009 (6/0), Total- 6/0.

· Made pro debut on Monday Night Football vs. Green Bay (10/5/09) as a punt return man.

OFF THE FIELD Majored in health education at JSU... Brother, James, played football at Arkansas-Pine Bluff...Married before his junior year at JSU to high school sweetheart. Kassy... Couple had 1st child in summer 2009...Enjoys playing saxophone, an instrument he picked up in junior high...Is the youngest of 8 children...Aspires to go into the physical therapy or medical field after football...Has worked as a youth mentor through Urban Suns Community Development in his hometown of Gary, IN.

PRO Had a pair of 20+ yard punt returns in 2009...Caught 1st career pass from future Hall of Famer Brett Favre, catching a 9-yard pass at Pittsburgh (10/25/09)...Has gained size and strength in Vikings offseason conditioning program over the past 2 years...Spent entire 2008 season on the Vikings practice squad...The 1st Jackson State player drafted since 2000 when WR Sylvester Morris was a 1st-round choice by Kansas City.

2009 Returned 16 punts during the season and saw action in 6 games, catching 1 pass on offense...Had career-long 24-vard punt return in 1st career game...Took back 2 punts vs. Green Bay (10/5) on Monday Night Football, posting a 24-yarder and an 18-yarder...Had a 20-yard punt return at Green Bay (11/1)... Posted career-high 5 punt returns vs. Baltimore (10/18) and at Green Bay (11/1)...Caught 1st career pass at Pittsburgh (10/25), reeling in a Brett Favre pass for 9 yards...Inactive for 10 regular season games and for both playoff contests.

2008 Spent entire regular season and Wild Card Playoff week on Vikings practice squad...Signed to Vikings practice squad following final roster cuts to 53 players after preseason action... Saw time during preseason at WR and as a return man...Acquired with 2nd pick by team in the 6th round (#193 overall) in 2008.

COLLEGE Helped lead Tigers to Southwest Athletic Conference title as a senior, completing dramatic turnaround by a JSU program that went 2-9 in 2005 and improved to 8-4 in 2007...Started every game he played over his final 3 seasons... Was the 1st player from a Mississippi college drafted in 2008... Had career-high 199 receiving yards against Southern as a junior on 7 catches.

PREP Named All-State as a senior at William A. Wirt High in Gary, IN...Caught 20 TDs in 8 games as a senior.

JOHNSON'S NFL TOTALS

RECEIVING							PUNI RETURNS					
Year	GP/GS	No.	Yds.	Avg.	Lg	TD	No	FC	Yds	Avg	LG	TD
2009 (Minn)	6/0	1	9	9.0	9	0	16	3	134	8.4	24	0
Total	6/0	1	9	9.0	9	0	16	3	134	8.4	24	0

SINGLE-GAME CAREER HIGHS

Receptions	1@ Pittsburgh, 10/25/09
Receiving Yards	9@ Pittsburgh, 10/25/09
Punt Returns	5vs. Baltimore, 10/18/09; @ Green Bay, 11/1/09
Long Punt Return	24vs. Green Bay, 10/5/09
Punt Return Yards	42vs. Green Bav. 10/5/09

The Vikings have been a dominant presence on NFL fields since the 1970 AFL-NFL merger. The Vikings have a 355-259-2 mark since 1970, a win total that trails only Dallas in the NFC and is tied for the 4th-most wins in the NFL over that span. The Vikings have also won 16 Division titles since the merger, the 4th-most in the NFL over that span.

	THE 1970 AFL-NFL ME	
Miami		372-242-2
Pittsburgh		372-242-2
Dallas		367-249-0
Denver		355-255-6
Minnesota		355-259-2

NFL DIVISION TITLES SINCE 1970 AFL-NFL MERGER	
Pittsburgh	19
Dallas	17
San Francisco	17
Minnesota	16



TREMAINE JOHNSON

DEFENSIVE TACKLE

Height: 6-2 Weight: 285 DOB: 9-26-85

College: Louisiana State

Acquired: Rookie FA for 2009

NFL Season: 1 Vikings Season: 1



GAMES/STARTS (regular season, playoffs) 2009 (PS), Total- 0/0.

- . Spent 2009 season on Vikings practice squad.
- Learned as a rookie from talented and savvy veteran Vikings defensive linemen.

OFF THE FIELD Majored in general studies with concentrations in African-American studies, communication studies and sports studies...Graduated from LSU in December 2008.

PRO Will compete for spot on Vikings roster in his 2nd season... Looks to add depth to a defensive line that features Pro Bowlers Pat Williams, Kevin Williams, and Jared Allen...Coached in his freshman season at LSU by current Vikings defensive line coach, Karl Dunbar.

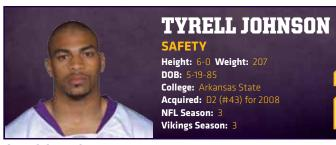
2009 Spent entire regular season and playoffs on Vikings practice squad...Went to training camp with Vikings, released following preseason on 9/5 and signed to practice squad on 9/6...Originally signed following 2009 Draft as a rookie free agent on 4/27.

COLLEGE Played in all 13 games as a senior in 2008, including the Chick-Fil-A Bowl vs. Georgia Tech, and recorded his only 2 career starts in wins over Appalachian State and North Texas... Ended his college career with 43 tackles (15 solo), 7 TFLs, and 4.5 sacks...Received the Tigers' Most Improved Award following 2008 spring practices...Played behind future NFL'ers Melvin Gliver, Chase Pittman, and Glenn Dorsey in the defensive line rotation during the 2005-2007 seasons...Primary backup to 2009 1st-Round pick Tyson Jackson in 2007...Appeared in 13 of LSU's 4 games with 11 tackles and 1 sack in 2007...Part of an LSU defense that only allowed 242.2 yards per game and 12.6 points per game in 2006, appearing in 10 games...Appeared in 9 games a redshirt freshman in 2005 and tallied 7 tackles, 2 for a loss, and 1 sack in an OT win against Alabama.

PREP Standout at Galena Park High in Galena Park, TX...Rated the No.16 DE coming out of high school by Collegefootballnews. com and No.21 by ESPN.com.

PACIFIC PARADISE

PRO BOWL RESULTS SINCE THE 1	1970 AFL-NFL MERGER	
DATE SCORE	SITE	PLAYER OF THE GAME
1/24/71NFC 27. AFC 6	LA Memorial Coliseum	
1/23/72 AFC 26. NFC 13	LA Memorial Coliseum	
		James Harris, Los Angeles
1/26/76 NFC 23 AFC 20	Lousiana Superdome	Billy Johnson, Houston
		Mel Blount, Pittsburgh
1/23/78 NFC 14 AFC 13	Tamna Stadium	
		Ahmad Rashad, Minnesota
		Chuck Muncie. New Orleans
		Eddie Murray, Detroit
		Kellen Winslow, San Diego
		Dan Fouts, San Diego
		Joe Theismann, Washington
		Mark Gastineau, NY Jets
		Phil Simms, NY Giants
		Reggie White, Philadelphia
		Bruce Smith. Buffalo
		Randall Cunningham, Philadelphia
2/4/Q0 NFC 27 ΔFC 21	Aloha Stadium	Jerry Gray, LA Rams
		Jim Kelly, Buffalo
		Michael Irvin. Dallas
		Steve Tasker, Buffalo
		Andre Rison, Atlanta
		Marshall Faulk, Indianapolis
		Jerry Rice, San Francisco
		Warren Moon, Seattle
2/6/00 NEC 51 AEC 31	Aloha Stadium	
2/4/01 AFC 38 NFC 17	Aloha Stadium	Rich Gannon, Oakland
		Rich Gannon, Oakland
		Marc Bulger, St. Louis
		Peyton Manning, Indianapolis
		Adrian Peterson, Minnesota
		Larry Fitzgerald, Arizona
1/31/10AFC 41. NFC 34	Sun Life Stadium	Matt Schaub, Houston
.,,		



GAMES/STARTS (regular season, playoffs) 2008 (16/7, 1/0), 2009 (15/15, 2/2). Total- 31/22, 3/2.

- . Notched 1st career INT and FR on Monday Night Football at New Orleans (10/6/08).
- · Was the 2nd safety selected in 2008 Draft, the highest-drafted safety by the Vikings since Orlando Thomas in 1995 with the 43rd pick in 1995.

OFF THE FIELD Earned bachelor's degree in management information systems (MIS) and is working on MBA at Arkansas State...Mother, Patricia, was a track and field All-America at Arkansas...Given name is Marcellous Tyrell Johnson...Name is pronounced Ty-rell...Grew up in same area of rural Cleveland County, Arkansas as Vikings DT Kevin Williams...Active with Fellowship of Christian Athletes and frequently speaks to youth and student groups...The 1st NFL player from tiny Rison High in Rison, AR, a town of 1,300...Active in youth mentoring in his hometown through school visits.

PRO Started 15 games during regular season and both playoff games in 2009...Was the only Vikings rookie to start a game in 2008, opening the first 7 contests of the season opposite Darren Sharper in the defensive backfield in place of injured S Madieu Williams...The Vikings 1st draft pick in 2008 after trading the 1st-round pick (#17) as part of the Jared Allen deal with Kansas City...The 2nd S taken during the 2008 NFL Draft...The 2nd player drafted by the Vikings out of Arkansas State, joining DB Joe Hollimon in 1975.

2009 Started all 15 games he played during the regular season and both playoff contests...Stepped into full-time starters job opposite veteran Madieu Williams after serving as a part-time starter as a rookie in 2008...Helped Vikings rank #6 in NFL in

total defense for the 2nd straight season...Snared INT at St. Louis (10/11) when he picked off Kyle Boller in end zone...Had season-high 8 tackles at Chicago (12/28) on Monday Night Football...Jumped on a FR at Arizona (12/6)...Missed game vs. Cincinnati (12/13) with concussion, his 1st career game he was sidelined for.

2008 Played in all 16 games as a rookie, earning starts in the opening 7 contests...Tallied 5 tackles (4 solo) in his 1st career playoff game vs. Philadelphia (1/4/09) in NFC Wild Card game... Recorded both of his takeaways on Monday Night Football at New Orleans (10/6), picking off NFL Offensive Player of the Year Drew Brees and recovering a Reggie Bush fumble for 7 yards...Led all Viking DBs with a season-high 8 tackles vs. Carolina (9/21) in just his 3rd career game...Chipped in with 6 special teams tackles on the year...Started and played in 1st career game on Monday Night Football in season opener at Green Bay (9/8) and recorded 2 tackles.

COLLEGE Selected to play in Hula Bowl all-star game after his senior season...Named Sun Belt Conference Defensive Player of the Year in 2007...Earned All-SBC 1st-Team honors in 2005, 2006 and 2007 while being tabbed as a 2nd-Team honoree as a freshman in 2004...Made Freshman All-America team in 2004... Started all 46 games he played at ASU...Notched 13 career INTs... Helped team to 2005 SBC title and a berth in New Orleans Bowl.

PREP Helped Rison High to undefeated state championship in football as a senior...Tabbed as an All-State honoree as a senior...Started on basketball team that won state title in 2000... Participated in track and field.

INHISON'S NEL TOTALS

		Tacki	es								Special
Year	GP/GS	Solo	Asst.	Total	Sacks	INTs	PBU	TFL	QBH	FF/FR	Teams
2008 (Minn)	16/7	19	10	29	0.0	1 (0)	4	0.0	1	0/1	6
Playoffs	1/0	4	1	5	0.0	0 (0)	0	0.0	0	0/0	0
2009 (Minn)	15/15	55	16	71	0.0	1 (0)	6	2.0	0	0/1	6
Playoffs	2/2	3	3	6	0.0	0 (0)	0	0.0	0	0/0	3
Total	31/22	74	26	100	0.0	2 (0)	10	2.0	1	0/2	12
Playoffs	3/2	7	4	11	0.0	0	0	0.0	0	0/0	3

SINGLE-GAME CAREER HIGHS

Tooldoo

rackies	8vs. card	nina, 9/21/08; @ Unicag	0, 12/28/09
Solo Tackles	55 times,	last @ Chicago, 12/28/	09
Interception	1@ New	Orleans, 10/6/08; @ St.	Louis, 10/11/09
Fumble Recovery	1@ New	Orleans, 10/6/08; @ Ari	zona, 12/6/09
QB Hurry	1@ New	Orleans, 10/6/08	JOHNSON'S INTERCEPTIONS

us Carolina 0/01/00, @ Chicago 10/00/00

GAME	QB	INT (YDS)
@ New Orleans, 10/6/08	3 Drew Brees	1 (0)
@ St. Louis, 10/11/09	Kyle Boller	1 (0)
Total		2 (0)



JIMMY KENNEDY

DEFENSIVE TACKLE

Height: 6-5 Weight: 320 DOB: 11-15-79

College: Penn State

Acquired: FA (lac.) for 2008

NFL Season: 8
Vikings Season: 3

73

GAMES/STARTS (regular season, playoffs) 2003 (13/0-StL), 2004 (9/5, 2/2-StL), 2005 (15/9-StL), 2006 (16/16-StL) 2007 (3/0-Chi), 2008 (2/0, 1/0-Minn.; 6/0-Jax), 2009 (13/1, 2/0). **Total**- 77/31, 5/2 (53/30, 2/2-StL, 3/0-Chi, 6/0-Jax, 2/0, 15/1, 2/0-Minn.).

- Former 1st-round draft pick (#12) by St. Louis in 2003.
- Tied career-high with 3.0 sacks in 2009 regular season and added another sack in Divisional Playoff game vs. Dallas.
- Standout Penn State star was named Defensive Lineman of the Year in the Big Ten as a senior.

OFF THE FIELD Holds degree in rehabilitation services education....Known by his nickname, Griz...Teammates in Chicago with Vikings WR Bernard Berrian...Active during his NFL career with adoption charities....Has donated to Beyond the Burroughs, a scholarship program for New York City students... Works with Youth Lifeline Football camp...Owns real estate company that creates affordable home-ownership opportunities through redevelopment and new home construction...Aspires to attend law school.

PRO Explored free agency during 2010 offseason but returned to the Vikings...Enjoyed productive 2009 season with 4.0 sacks including playoffs...Former 1st-round pick gives Vikings depth behind Pro Bowlers Pat Williams and Kevin Williams...Originally the #12 overall pick in the 2003 Draft by St. Louis...Explored free agency following 2009 season but returned to the Vikings...Spent opening 4 seasons of his NFL career with St. Louis before going to Denver in trade on 6/8/07...Released by Broncos on 9/1/07 following 2007 training camp and signed with Chicago for the final 3 games of season, joining team on 12/11/07...Joined Jacksonville as a free agent on 3/5/08...Released by Jaguars in the week following the Vikings-Jags game on 11/23...Signed by Vikings on 12/3/08 in week leading to game at Detroit.

2009 Tied career-best with 3.0 sacks during regular season and added a sack in the playoffs...Had most productive season since 2006 despite playing in only 13 games with 1 start...Had career-high 9 tackles in lone start of the season at Chicago (12/28)...Posted 3.0 sacks in the opening 5 games he played in the season...Registered 1st playoff sack since 2004 when he caught Tony Romo vs. Dallas (1/17/10) in the NFC Divisional Round, part of a Vikings defensive effort that set a team playoff record with 6.0 sacks on the day...Helped Vikings rank #6 in the NFL in total defense for the 2nd straight season and rank #2 in the NFL in rushing defense.

2008 Played in final 2 regular season games and the Wild Card playoff game for the Vikings, factoring into the defensive line rotation heavily after Pat Williams injury sidelined him for the final 3 weeks of the season...Signed by Vikings on 12/3 after his release by Jacksonville...Played in 6 games for the Jaguars before his release...Notched 1.0 sack, 8 tackles and 7 QB hurries during his 6 contests...Played in Jacksonville under former Vikings Pro Bowl LB and Jags head coach Jack Del Rio.

2007 Played in 3 games for Chicago at the end of the season after signing as a free agent on 12/11/07...Acquired by Denver in trade with St. Louis on 6/8/07 but released following training camp.

2006 Started all 16 games at NT for the Rams...Notched lone sack of the season in the regular-season finale at Minnesota (12/31) when he caught Tarvaris Jackson...Posted career-best 55 tackles on the season.

2005 Started 9 of 15 games he played for the Rams and posted career-best 3.0 sacks on the season...Started opening 9 games of the season...Had career-high 2.0 sacks at Arizona (9/18) against Kurt Warner...Had a sack and 6 tackles vs. New Orleans (10/23).

2004 Rebounded from foot injury to come on as a full-time starter late in the season...Inactive for opening 7 games of season...Helped Rams advance to Divisional Round of NFC Playoffs, starting the Wild Card game and Divisional game...Started 1st career game vs. San Francisco (12/5) and had 6 tackles.

2003 Selected with 12th overall pick in the Draft by Rams... Played in 13 games as a rookie...Saw action in 1st game at Seattle (9/21) where he played special teams...Blocked a Todd Peterson PAT try at San Francisco (11/2)...Had season-high 5 tackles vs. Baltimore (11/9).

COLLEGE Tabbed as an All-America by Walter Camp Foundation, *The Sporting News* and was named the Big Ten Defensive Lineman of the Year...All-Big Ten 1st-Team honoree as a senior and Honorable Mention as a junior.

PREP Attended Roosevelt High in Yonkers, NY...Earned High School Heisman presented by the Downtown Athletic Club...Was part of 12-0 state championship team as a junior.



Jimmy Kennedy and teammates joined forces at the annual Vikings Playground Build in 2010, bringing a first-class facility to students at Nellie Stone Johnson School in Minneapolis.

Tackles

Year GP/GS	Solo	Asst.	Total	Sacks	INTs	PBU	TFL	QBH	FF/FR
2003 (StL) 13/0	8	2	10	0.0	0	0			0/0
2004 (StL) 9/5	16	15	31	0.0	0	1			0/0
Playoffs	6	3	9	1.0	0	0			0/0
2005 (StL) 15/9	26	27	53	3.0	0	0			1/0
2006 (StL) 16/16	32	23	55	1.0	0	0			1/2
2007 (Chi)3/0	2	1	3	0.0	0	0			0/0
2008 (Jax) 6/0	4	4	8	1.0	0	0		7	0/0
(Minn)2/0	2	2	4	0.0	0	0	0.0	0	0/0
Playoffs 1/0	0	0	0	0.0	0	0	0.0	0	0/0
2009 (Minn)13/1	18	11	29	3.0	0	2	4.0	6	0/0
Playoffs	3	0	3	1.0	0	0	0.0	0	0/0
Total 77/31	108	85	193	8.0	0	3	4.0	13	2/2
Playoffs 5/2	9	3	12	2.0	0	0	0.0	0	0/0

SINGLE-GAME CAREER HIGHS

KENNEDY'S NFL TOTALS

Tackles	9@ Chicago, 12/28/09
Sacks	2.0@ Arizona, 9/18/05
Forced Fumble	1
Blocked PAT	1@ San Francisco, 11/2/03
QB Hurry	2vs. Detroit, 11/15/09
Tackle For Loss	1.03 times, last vs. Seattle, 11/22/09
Fumble Recovery	1vs. Seattle, 10/15/06; @ Carolina, 11/19/06
Pass Defensed	1vs. Detroit, 11/15/09; @ Arizona, 12/6/09

KENNEDY'S SACKS				
GAME	QB		@ Cleveland, 9/13/09 Brady Quinn	.1.0
@ Seattle, 1/8/05*	Matt Hasselbeck	1.0	vs. Green Bay, 10/5/09 Aaron Rodgers	.1.0
@ Arizona, 9/18/05	Kurt Warner	2.0	@ Pittsburgh, 10/25/09 Ben Roethlisberger	.1.0
vs. New Orleans, 10/23/05	Aaron Brooks	1.0	vs. Dallas, 1/17/10* Tony Romo	.1.0
@ Minnesota, 12/31/06	Tarvaris Jackson	1.0	TOTALS1	0.0
@ Detroit, 11/9/08	Drew Stanton	1.0	*playoffs	

Brothers in Arms

A number of Vikings players and coaches have brothers who also have been involved, or are currently involved in football at a high level. Some of the most notable are:

The Gerharts

Vikings rookie RB Toby Gerhart has a brother, Garth, who plays OL at Arizona State. Gerhart also has triplet sisters who play collegiate softball, 2 at Stanford and another with Cal Poly.

The Abdullahs

Vikings S Husain Abdullah's older brother Hamza is currently a DB with the Arizona Cardinals. They have a younger brother playing at Washington State.

The Brinkleys

Vikings 5th-round draft pick Jasper Brinkley (pictured right) has a twin brother, Casper (pictured left), whom he was teammates with at South Carolina and was a defensive lineman with the Carolina Panthers where he spent 2008 on the practice squad.



The Hendersons

LBs E.J. and Erin Henderson are the Vikings most obvious set of brothers. The Hendersons were actually never teammates before the 2008 season, as E.J. is 6-years Erin's senior.

The Onatolus

2009 free agent acquisition Kenny Onatolu played LB alongside his twin brother Taiwo at the University of Nebraska-Omaha. Kenny spent 2007 and 2008 in the CFL with Edmonton is battling for a spot on the Vikings roster. Taiwo is coaching with his alma mater.

Vikings OL Ryan Cook's younger brother, Erik, was a 7th-round pick by the Washington Redskins in 2010. Both players were standouts at their home-state University of New Mexico.



JIM KLEINSASSER

TIGHT END

Height: 6-3 Weight: 272

DOB: 1-31-77

College: North Dakota
Acquired: D2 (#44) for 1999

NFL Season: 12 Vikings Season: 12 40

GAMES/STARTS (regular season, playoffs) 1999 (13/7, 2/1), 2000 (14/8, 2/0), 2001 (11/11), 2002 (14/12), 2003 (16/16), 2004 (1/1), 2005 (16/16), 2006 (16/12), 2007 (16/10), 2008 (16/11, 1/1), 2009 (16/8, 2/1). **Total**- 149/112, 7/3.

- Named to USA Today's All-Joe Team in 2007 and 2008, honoring hard-working and under-recognized players.
- Ranks 2nd in team history for starts by a TE with 112 and 4th in Vikings history for catches by a TE with 174.
- Has paved the way for 6 of the 7 top single-season rushing marks in Vikings history, including Adrian Peterson's teamrecord and NFL-leading 1,760 yards in 2008.
- Is the longest-tenured pro athlete with their team in the Twin Cities as he enters his 12th season with the Vikings.

OFF THE FIELD Has worked extensively with the Make-A-Wish Foundation, serving with his wife to host the annual fund raising ball in the Twin Cities...Participates annually in the Epilepsy Foundation Clothing Drive...Participates at the North Dakota Special Olympics Games...Took part in the 2008 Minnesota Governor's Fishing Opener, spreading the message to young people about getting involved in the outdoors... Financial management major at UND...He and wife, Christa, have 2 sons, Carter and Cayden...Couple has a beagle, Vince...Avid ice fisherman...Inducted to North Dakota High School Sports Hall of Fame in 2008...Grew up on a beef and crop farm his family still runs...Sister, Sheri, was a 2-time All-America basketball player at North Dakota.

HONORS 2007, 2008 USA Today All-Joe Team.

PRO Is the longest-tenured Vikings player, playing his 12th season with the club in 2010...Has played in 7 career playoff games and a pair of NFC Championship games with the Vikings... Has earned a spot on the USA Today All-Joe Team in 2007 and 2008, honoring the NFL's overlooked and under-appreciated... Dominant blocker who was key to the Vikings ranking #1 in the NFL in rushing in 2007...Has been part of the NFL's #1-ranked rush offense 2 times during his career- 2002 and 2007...Helped Adrian Peterson earn NFL Rookie of the Year honors in 2007 and set the NFL single-game rushing record with 296 yards vs. San Diego (11/4/07)...Only Steve Jordan (149) has started more games at TE than Kleinsasser's 112 for the Vikings...Key element in the Vikings ranking #1 in the NFL in offense for the 1st time in franchise history in 2003 and leading the NFL in rushing for the 1st time in 2002...Set career highs in 2003 with 46 catches, 401 yards and 4 TDs...Ranked 3rd on team in catches in 2002 and 2003...Key element in leading Robert Smith to 1,000-yard seasons in 1999 and 2000, Michael Bennett in 2002, Chester Taylor in 2006 and Peterson from 2007-09... Has blocked for a 1,000yard runner in 7 of his NFL seasons... Has paved the way for 6 of the top 7 single-season rushing performances in Vikings history, Peterson's 1,760 yards in 2008, Smith's 1,521 yards in 2000, Peterson's 1,383 in 2009, Peterson's 1,341 in 2007, Bennett's 1,296 in 2002 and Taylor's 1,216 in 2006...Made his 1st start in the NFL vs. Oakland (9/19/99) at FB...Drafted in the 2nd round (44th overall) of the 1999 NFL draft...Vikings traded picks 59, 73, and 163 to the Steelers to acquire Kleinsasser with the 44th pick.

2009 Played in all 16 regular season games for the 5th straight season...Helped Peterson run for 1,383 yards, the 3rd-best

single-season mark in team history...Hauled in 10 passes, his highest reception total since 2005 despite breaking a bone in his hand in the preseason...Caught season-long 21-yard pass at Chicago (12/28) on Monday Night Football...Helped Peterson break the 100-yard mark in 3 games...Caught 2 passes each in the final 3 games of the regular season and had a catch in each playoff game...In the final 5 games of the season, including playoffs, he caught 8 passes for 81 yards...Moved past Joe Senser into 4th place in Vikings history for catches by a TE.

2008 Helped Peterson become the 1st Vikings RB to lead the NFL in rushing with a team-record 1,760 yards and 10 games over the 100-yard mark...Led team to 1st NFC North title, the 1st time since 2000 winning a Divisional crown...Played in all 16 games for the 4th straight season...Caught 2 passes, 17 yards each, vs. Philadelphia (1/4/09) in Wild Card playoffs...Had season-long 34-yard catch vs. Detroit (10/12)...Earned spot on the *USA Today* All-Joe Team for the 2nd straight season.

2007 Powered the Vikings rushing attack that ranked #1 in the NFL and cleared the way for Rookie of the Year Adrian Peterson to lead the NFC in rushing and post the 2nd-best rushing season in team history with 1,341 yards...Named to USA Today's All-Joe Team for the 1st time in his career...Caught 26-yard pass vs. Chicago (12/17) on Monday Night Football, the 2nd-longest pass of his career...Helped Peterson set new NFL record with 296 rushing yards vs. San Diego (11/4) and the 2nd-highest total in team history with 224 yards at Chicago (10/14)...Opened path for Viking rushing game to set team record with 2,634 yards, an average of 164.6 yards per game...Paved the way for Peterson to break the 100-yard rushing mark 6 times on the season and Taylor to achieve the feat 2 times, tying the Vikings record of 8 games with a 100-yard rusher during the season...Peterson (1,341) and Taylor (844) combined to set a team record for rushing yards by a tandem with 2,185...Caught TD pass from Tarvaris Jackson vs. Washington (12/23) on NBC Sunday Night Football.

2006 Played in all 16 games and started 12... Opened holes for

TIGHT FNN TOUGHNESS

Jim Kleinsasser has made an impact in the Vikings record book despite being best known for his powerful blocking in the running game.

CAREER STARTS BY VIKINGS TES	
PLAYER, YEARS	STARTS
Steve Jordan, 1982-94	
Jim Kleinsasser, 1999-09	112
CAREER CATCHES BY VIKINGS TES	
PLAYER, YEARS	CATCHES
Steve Jordan, 1982-94	498
Jermaine Wiggins, 2004-06	
Stu Voigt, 1970-80	177
Jim Kleinsasser, 1999-09	174
CATCHES IN A GAME BY VIKINGS TES	
PLAYER, GAME	CATCHES
Joe Senser, vs. Green Bay (11/29/81)	11
Joe Senser, vs. NY Jets (12/26/82)	10
Jim Kleinsasser, @ St. Louis Rams (11/30/03)	10

BLAZING THE TRAIL

Jim Kleinsasser's blocking has been a key element to some of the best rushing days and seasons in Vikings history. The team has ranked #1 in the NFL in rushing twice in his career. Kleinsasser has led the way for 8 different Vikings backs to break the 100-yard mark 51 times including playoff action.

TOP VIKINGS RBs RUSHING SEASONS
PLAYER/SEASON/YDS KLEINSASSER'S GAMES
Adrian Peterson, 2008; 1,760 yds16
Robert Smith, 2000; 1,521 yds14
Adrian Peterson, 2009; 1,383 yds16
Adrian Peterson, 2007; 1,341 yds
Michael Bennett, 2002; 1,296 yds
Robert Smith, 1997; 1,266 ydsNA
Chester Taylor, 2006; 1,216 yds16
AND VARIE BURNISHS RELIVED IN FUNDAMENT
100-YARD RUSHERS BEHIND KLEINSASSER
PLAYER 100-YARD GAMES
PLAYER 100-YARD GAMES
PLAYER 100-YARD GAMES Adrian Peterson
PLAYER 100-YARD GAMES Adrian Peterson 19 Robert Smith 11*
PLAYER 100-YARD GAMES Adrian Peterson 19 Robert Smith 11* Michael Bennett 8
PLAYER 100-YARD GAMES Adrian Peterson 19 Robert Smith 11* Michael Bennett 8 Chester Taylor 6 Mewelde Moore 2 Onterrio Smith 2
PLAYER 100-YARD GAMES Adrian Peterson 1.9 Robert Smith 1.1* Michael Bennett 8 Chester Taylor 6 Mewelde Moore 2 Onterrio Smith 2 Moe Williams 2
PLAYER 100-YARD GAMES Adrian Peterson 19 Robert Smith 11* Michael Bennett 88 Chester Taylor 6 Mewelde Moore 2

Chester Taylor to rush for 1,214 yards, the 4th-best single-season performance in team history...Helped Vikings RBs hit the century mark 5 times on the season with Taylor breaking the 100-yard mark in 4 games and backup Artose Pinner running for 100+yards once during the season...Blocked as Pinner tied a Vikings record with 3 rushing TDs in his lone start of the season at Detroit (12/10) and ran for 125 yards for his 1st career 100-yard game... Caught season-best 2 passes vs. Detroit (10/8).

2005 Battled back from knee surgery in 2004 to start all 16 games in 2005...Helped pave the way for Michael Bennett (1) and Mewelde Moore (2) to each break the 100-yard rushing mark on the season...Blocked lone career punt and 1st punt by a Vking since 2003 in regular-season finale vs. Chicago (1/1/06)...Notched season-high 42 yards receiving vs. Tampa Bay (9/11)...Had season-long 15-yard catch vs. Chicago (1/1/06)...Caught season-high 4 passes vs. Tampa Bay (9/11) and at Detroit (12/4)...Started all 16 games.

2004 Suffered season-ending knee injury in opener vs. Dallas (9/12)...Started game vs. Dallas (9/12), his 55th career start and caught a pair of passes for 24 yards with a long of 18...Placed on injured reserve on 9/22/04.

2003 Had career-best 46 catches, 401 yards and 4 TDs on the season...Key part in the Vikings ranking #1 in the NFL in total offense for the 1st time in team history...Started all 16 games for 1st time in his career...Helped pave the way for 3 different Vikings RBs to break the 100-yard mark in a game, Michael Bennett, Onterrio Smith and Moe Williams...Helped pave the way for 4 different Vikings to rush for 400+ yards on the season for the 1st time in team history, Williams (745), Smith (579), Bennett (447) and Daunte Culpepper (422)...Notched career-high 10 catches at St. Louis (11/30), the 2nd-highest total by a Vikings TE trailing Joe Senser's 11 vs. Green Bay (11/29/81)...Had career-best 79 receiving yards at St. Louis (11/30) and had a season-long 19-yard catch at San Diego (11/9)...Tied for 2nd in the NFC among TEs with 4 TDs and tied for 4th in the NFL...Ranked 3rd on team in catches, yards and tied for 3rd in TD catches... Caught career-high 2 TDs vs. Chicago (9/14) on ESPN's Sunday Night Football, catching 3-yard and 11-yard scoring tosses from Culpepper...His 2-TD day vs. Chicago tied a Vikings record for TDs by a TE and is the 1st since Andrew Glover in 1998...Caught a 4-yard TD pass vs. Green Bay (11/2) and a 4-yarder vs. Kansas City (12/20), both from Culpepper.

2002 Was 3rd on the team with 393 receiving yards and tied for 3rd with 37 catches...Caught 1st career TD vs. Detroit (10/13) on a 1-yard pass from Daunte Culpepper in leading Vikings to 1st win of the season...Helped Vikings lead the NFL in rushing for the 1st time in the 42-year history of the team...Team averaged 5.3 yards per carry, a Vikings record...Team ran for a team-record 26 TDs...Team set record with 2,507 rushing yards and broke old team record with 350 first downs...Had season-high 6 catches vs. Buffalo (9/15) and career-high 64 yards with career- long 39-yarder at Tampa Bay (11/3)...Caught a pass in every game he played...Set career high with 12 starts and tied career high with 12 starts and tied career high with 14 games played.

2001 Scored 1st career TD on a 2-yard run vs. Green Bay (10/21)...Started all 11 games he played...Battled ankle injury that kept him out of 5 of the final 7 games of the season...Posted career-high 5 rushes for 20 yards vs. Green Bay (10/21), including a career-long 11-yard run...Hauled in 8 catches for 51 yards vs. Tampa Bay (9/30)...Came back from 4-game absence with ankle injury to start vs. Jacksonville (12/23)...Started at Green Bay (12/30) where he had a pair of carries for 10 yards before leaving the game with aggravated ankle injury...Inactive for season finale at Baltimore (1/7/02) with ankle injury.

2000 Helped open holes for Robert Smith to set the then-team record for single season rushing at 1,521 yards and run for a career-high 7 TDs...Played in 14 and started 8 games...Posted 1st NFL carry in season-opener vs. Chicago (9/3), finishing the day with 5 yards on 2 carries and 32 yards on 2 receptions with a 21-yarder...Inactive for games at Dallas (11/23) and vs. Carolina (11/19) with hamstring injury...Notched 1st career special teams tackle vs. Tampa Bay (10/9) on Monday Night Football.

1999 Played in his 1st NFL game in season opener vs. Atlanta (9/12), lining up at TE, H-back and FB...Started his 1st game lined up at FB vs. Oakland (9/19) and caught his 1st pass, a 6-yard strike from Randall Cunningham... Started at FB vs. Dallas (11/8) after missing 3 games due to injury. After returning from injury, he helped Robert Smith average 102 yards-per-game and 4.9 yards-per-carry over the next 8 games...Made the position change from TE to FB during bye week practices leading up to the San Diego game (11/28) as well as changing jersey numbers from #85 to #40...Started at FB vs. Kansas City (12/12) and vs. Green Bay (12/20)...Caught a pass for 7 yards from Jeff George vs. Dallas (1/9/00) and blocked for Smith's team-playoff-record 140 yards rushing in the Vikings Wild Card Playoff win.

COLLEGE Ranks 9th on UND's career-record list with 1,314 yards receiving and 10th with 10 TDs...Is 1 of 3 players drafted by the Vikings from UND, joining Dave Osborn, 13th round, in 1965 and Ron Green, 9th round, in 1966...Senior year honors include being named consensus All-American and unanimous All-NCC 1st-team pick, Daktronics 1st-team All-America, Football Gazette 1st-team All-America, Gannett News Service 1st-team All-America (the only Division II player to be named)...Starter in the 1999 Senior Bowl...Team captain as a senior...Became the 1st Fighting Sioux player to start as a true freshman in the 1990s.

PREP A 2-time All-Region, All-State and Gatorade Circle of Champions North Dakota Player of the Year at rural Carrington High School...Participated in North Dakota Shrine and Montana-North Dakota All-Star games...All-Region and 2-time All-District in basketball...Won the state shot put title as a junior and senior and the AAU national shot put title...Won the state discus championship as a sophomore and senior.

KLEINSASSER'S NEL TOTALS

		RECE	IVING				RU	ISHING		
Year GP/GS	No.	Yds.	Avg.	Lg	TD	No.	Yds.	Avg.	LG	TD
1999 (Minn) 13/7	6	13	2.2	11	0	0	0	0.0	0	0
Playoffs 2/1	1	7	7.0	7	0	0	0	0.0	0	0
2000 (Minn) 14/8	10	98	9.8	21	0	12	43	3.6	7	0
Playoffs2/0	2	18	9.0	11	0	0	0	0.0	0	0
2001 (Minn) 11/11	24	184	7.7	18	0	23	72	3.1	11	1
2002 (Minn) 14/12	37	393	10.6	39	1	6	17	2.8	4	0
2003 (Minn) 16/16	46	401	8.7	19	4	2	15	7.5	12	0
2004 (Minn) 1/1	2	24	12.0	18	0	0	0	0.0	0	0
2005 (Minn) 16/16	22	171	7.8	15	0	0	0	0.0	0	0
2006 (Minn) 16/12	7	47	6.7	14	0	0	0	0.0	0	0
2007 (Minn) 16/10	4	43	10.8	26	1	0	0	0.0	0	0
2008 (Minn) 16/11	6	92	15.3	34	0	0	0	0.0	0	0
Playoffs 1/1	2	34	17.0	17	0	0	0	0.0	0	0
2009 (Minn) 16/8	10	70	7.0	21	0	0	0	0.0	0	0
Playoffs2/1	2	26	13.0	14	0	0	0	0.0	0	0
Total 149/112	174	1,536	8.8	39	6	43	147	3.4	12	1
Playoffs 7/3	7	<i>85</i>	12.1	17	0	0	0	0.0	0	0

SINGLE-GAME CAREER HIGHS

Receptions	10@ St. Louis, 11/30/03
Receiving Yards	79@ St. Louis, 11/30/03
Long Reception	39at Tampa Bay, 11/3/02
Receiving TDs	2vs. Chicago, 9/14/03
Rushes	5vs. Green Bay, 10/21/01
Rushing Yards	20vs. Green Bay, 10/21/01
Long Rush	12vs. San Francisco, 9/28/03
Puching TD	1 ve Green Ray 10/21/01

KLEINSASSER'S TOUCHDOWN	S
GAME	PLAY
vs. Green Bay, 10/21/01	2 run
vs. Detroit, 10/13/02	1 pass from D. Culpepper
vs. Chicago, 9/14/03	3 pass from D. Culpepper
	11 pass from D. Culpepper
vs. Green Bay, 11/2/03	4 pass from D. Culpepper
vs. Kansas City, 12/20/03	4 pass from D. Culpepper
vs. Washington, 12/23/07	2 pass from T. Jackson

EXPANSION VIKINGS LAND 36 VETS TO START CLUB

From the 1961 Vikings Press, Radio and TV Guide, the following explanation described the Vikings 1961 expansion draft additions that would lay the personnel groundwork of the team:

In an effort to assist the Vikings in stocking the nucleus of a playing roster, the National Football League established a program whereby Minnesota could select three veteran ball players from each team in the NFL, with the lone exception of Dallas.

Each club was allowed to "freeze" 30 of the 38 men on its roster. There were not available for selection by the Vikings. From the remaining eight, the Vikings chose three from each of the 12 clubs.

Minnesota purchased these players at a total cost of \$600,000. Of this amount, \$50,000 went to the league and the balance was divided 12 equal ways. The Vikings' philosophy as pre-determined by General Manager Bert Rose and Head Coach Norm Van Brocklin, was to accent youth in making the selections from the available lists. With very few (and those were notable) exceptions, the Viking choices were in line with that philosophy.

At the upper end of the strata was Don Joyce, the Baltimore Colt defensive end, with his 10 years of NFL experience. One of the six "real vets" was Red Stephens, chosen from Washington. Stephens passed up the opportunity to play additional years in order to accept a coaching position with Notre Dame University.

1961 Vikings Expansion Draft selections



Grady Alderman went on to five Pro Bowls with the Vikings and anchored the line.



GAMES/STARTS (regular season, playoffs) 2005 (15/0), 2006 (16/0), 2007 (16/0), 2008 (16/0, 1/0), 2009 (16/0, 2/0). **Total**- 79/0, 3/0.

- Set Vikings records with a 47.6-yard gross punting average and 33 punts of 50+ yards in 2008.
- Earned NFC Special Teams Player of the Month in September 2005, the only rookie in Vikings history to win a Player of the Month award.

OFF THE FIELD Known for his Guitar Hero skills, the game inspired him to learn to play guitar and he now plays bass guitar in a Twin Cities band, Tripping Icarus...Band will be releasing its debut full-length CD in summer 2010...Married to Isabel, the couple has a daughter, Olivia...Political science and history major...Played at UCLA when RB coach Eric Bieniemy was on staff...Has taken his Guitar Hero talents and uses them for a good cause, hosting charity tournaments playing the video game... Avid paintball player.

HONORS 2008 USA Today All-Joe Team...NFC Special Teams Player of the Month in September 2005.

PRO In 5 seasons, has already etched his name into the Vikings record book in several areas, including top single-season gross average (47.6 in 2008), 50-yard punts in a season (35 in 2008), 50-yard punts in a game (6 at Tennessee and vs. Detroit in 2008) and gross punting average in a game (57.5 at Detroit in 2007)...Posted career-best 37.8 net punting average in 2009, the 4th-best single-season average in team history...Moved into 2nd place in net punting average in Vikings career history at 36.3 yards...Owns Vikings career record with 124 punts of 50+yards...Agreed to long-term contract extension with Vikings in October 2007...Converted fake FG for a 1st-down vs. Detroit (12/2/07), hitting Jeff Dugan with a shovel pass for a 27-yard gaim...Came to the Vikings as a virtual unknown in 2005 when he was claimed off waivers after being released by Seattle...Holder for FGs and PATs.

2009 Had top net punting average of his career at 37.8 yards, the 4th-best mark in team history...Had 24 punts of 50+ yards, the Branch of a season in Vikings history, trailing the top 2 he set himself with 33 and 29 in 2008 and 2007...Landed 24 punts inside opponents 20...Served as holder on all FGs and PATs as Ryan Longwell had career-best season...Boomed 61-yard punt in Divisional Playoff game vs. Dallas (1/17/10)...Pinned Packers inside their 20 on 4 of 5 punts vs. Green Bay (10/5) on Monday Night Football, holding them to 0 punt return yards on the game.

2008 Recognized by USA Today with a spot on the All-Joe Team, honoring players whose work goes largely unnoticed... Set team records for gross average in a season at 47.6, breaking a team mark that stood since 1964, and set mark for 50-yard punts in a season with 35...Boomed 6 punts of 50+ yards to set single-game Vikings record at Tennessee (9/28) and vs. Detroit (10/12)...Served as the holder for K Ryan Longwell's team-record-setting 6 FGs of 50+ yards during the season.

2007 Set team records for punts inside the 20 with 34 and booted then-team-record 29 punts of 50+ yards...Had career-best season with a gross average of 44.7 and net average of 37.0, both ranking in the top 5 in Vikings history for a season...Ranked 3rd in the NFL for punts inside the 20 with 34...Tied a team record

and set a career high by landing all 5 punts inside the 20 in season opener vs. Atlanta (9/9)...Set a Vikings record for single-game gross punting average at 57.5 yards (4-230 yds) at Detroit (9/16)...Boomed longest punt of career, a 70-yarder, at Kansas City (9/23)...Held on Byan Longwell's 55-yard game-winning FG at Chicago (10/14) as time expired, the longest FG of his career and the 2nd-longest overall FG in Vikings history...Completed 1st career pass attempt on a fake FG vs. Detroit (12/2), hitting Jeff Dugan for a 27-yard gain and a 1st down.

2006 Punted 93 times on the season, a team record...Booted 3 punts of 50+ yards and landed 3 punts inside the 20 vs. Carolina (9/17)...Also flipped the ball on a fake field goal to K Ryan Longwell, who then connected with Richard Owens on a 16-yard TD pass...Punted 4 times and landed all of them inside the 20 at Buffalo (10/1)...Hit 3 punts of 50+ yards on Monday Night Football vs. New England (10/30), including a 61-yarder... Followed that up the next week with 4 punts of 50+ yards vs. Green Bay (11/12) and had a season-best 41.9 net average... Booted 3 punts of 50+ yards at Detroit (12/10)...Posted a careerlong 68-yard punt vs. NY Jets (12/17).

2005 Led all NFL rookie punters...Ended rookie season ranked #2 in the NFC and #6 in the NFL with a gross average of 44.1 yards per punt...Boomed 15 punts of 50+ yards on the season with a season-high 3 in the opener vs. Tampa Bay (9/11)...Came on strong in his 1st NFL game vs. Tampa Bay (9/11), booming a season-long 62-yarder and hit 4 punts for a 54.3 gross average and a 42.5 net average, the 2nd-best single-game average in team history (minimum 4 punts) and the best in Vikings history by a rookie...Mamed the NFC Special Teams Player of the Month for September, the 1st Vikings rookie to ever earn Player of the Month honors...Season-high 8 punts in win at NY Giants (11/16)...Season-high punting yardage came at Chicago (10/16) with 256 yards.

LOTSA LEG

Chris Kluwe's booming punts have left their mark in the Vikings record book and he ranks among the NFL's all-time best in punting average for his career.

NFL CAREER GROSS PUNTING AVERAGE
PLAYER, SEASONS GROSS AVG.
Shane Lechler, 2000-08
Donnie Jones, 2004-08
Sammy Baugh, 1937-52
Mat McBriar, 2004-08
Tommy Davis, 1959-69
Chris Kluwe, 2005-09
VIKINGS PUNTS OF 50+ YARDS IN A CAREER
PLAYER 50+ PUNTS
Chris Kluwe

Greg Coleman99
VIKINGS PUNTS OF 50+ YARDS IN A SEASON
PLAYER 50+ PUNTS
Chris Kluwe, 200834
Chris Kluwe, 200729
Chris Kluwe, 200924
Chris Kluwe, 200622

Mitch Berger, 2000

COLLEGE One of the top punters in college football as a senior...Selected as a 2004 finalist for the Ray Guy Award, presented to the top college punter...As a senior, had career-high 25 punts inside the opponent's 20 and averaged 43.4 yards per punt to rank 2nd in the PAC 10 and 14th in the nation...Set UCLA marks as a junior with 91 punts for 3,908 yards.

PREP Named to USA Today All-America team as a senior punter...A 1st-Team All-CIF honoree as a junior and senior... Connected on an Orange County and CIF-record 60-yard FG as a senior vs. Loyola...Chosen to play in California-Texas Shrine Game and CaliFlorida Bowl.



Along with his prowess as a punter, Chris Kluwe plays bass guitar in Twin Cities band Tripping Icarus. The quartet released their first full-length album- Bread and Circuses- in summer 2010 and play frequently at Minneapolis music icon First Avenue.

KLUWE'S NFL TOTALS

PUNTING

Year G	No	Yds	Avg	Opp. Ret	Yds	Net	TB	IN20	LG	Blk
2005 (Minn)15	71	3,130	44.1	41	470	35.8	6	17	62	0
2006 (Minn)16	93	3,934	42.3	50	485	35.6	7	28	68	0
2007 (Minn)16	81	3,621	44.7	43	440	37.0	9	34	70	0
2008 (Minn)16	73	3,473	47.6	42	624	35.0	13	23	62	1
Playoffs	8	362	45.3	5	109	31.6	0	2	60	0
2009 (Minn)16	73	3,202	43.9	33	260	37.8	9	24	60	0
Playoffs2	9	384	42.7	2	0	40.4	1	3	61	0
Total79	391	17,360	44.4	209	2,279	36.3	44	126	70	1
Playoffs	17	<i>746</i>	43.9	7	109	36.3	1	5	61	0

PASSING

Year	GP/GS	Att.	Comp.	Pct.	Yards	Yds/Att	TD	INT	LG	Sk/Yds	Rating
2007 (Minn)	16/0	1	1	100.0	27	27.0	0	0	27	0/0	118.8

SINGLE-GAME CAREER HIGHS

Punts	9	vs. Chicago, 11/30/08
Punting Yards	427	vs. Chicago, 11/30/08
Long Punt	70	@ Kansas City, 9/23/07
Gross Average	55.7	@ Detroit, 9/16/07
Net Average	44.2	vs. Houston, 11/2/08
Inside the 20	5	vs. Atlanta, 9/9/07
Pass Attempt	1	vs. Detroit, 12/2/07

KI IIIN/FN IN

Chris Kluwe broke a Vikings record that was set in 1964 for gross punting average in a season with a mark of 47.6 yards per punt, shattering the old record by over a full yard.

VIKINGS CAREER GROSS PUNTING AVERAGE	
PLAYER	AVERAGE
Chris Kluwe	44.4
Harry Newsome	43.8
Mitch Berger	43.5

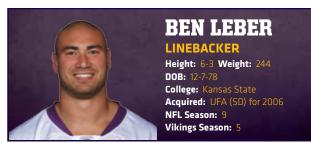
١	VIKINGS SEASON GROSS PUNTING AVERAGE	
1	PLAYER	AVERAGE
- (Chris Kluwe, 2008	47.6
ı	Robby Walden 1964	46.4

VIKINGS SINGLE-GAME GROSS PUNTING AVER	AGE
PLAYER	AVERAGE
Chris Kluwe at Detroit (9/16/07)	57.5
Mitch Berger vs. Cincinnati (11/15/98)	55.8
Chris Kluwe vs. Tampa Bay (9/11/05)	54.3
Chris Kluwe at Tennessee (9/28/08)	54.0

VIKINGS CAREER NET PUNTING AVERAGE	
PLAYER	AVERAGE
Bobby Walden	38.2
Chris Vinne	26.2

CAREER PUNTS INSIDE THE 20 BY VIKINGS	
PLAYER	INSIDE 20
Greg Coleman	154
Chris Kluwe	126
Mitch Berger	109

CINCLE CEACON BUNES INCIDE THE CO. BY H	
SINGLE-SEASON PUNTS INSIDE THE 20 BY V	
PLAYER	INSIDE 20
Chris Kluwe, 2007	34
Chris Kluwe, 2006	28
Mike Saxon, 1994	28
Greg Coleman, 1983	24



GAMES/STARTS (regular season, playoffs) 2002 (16/14-SD), 2003 (16/16-SD), 2004 (16/16, 1/1-SD), 2005 (9/6-SD), 2006 (15/11), 2007 (16/10), 2008 (16/15, 1/1), 2009 (16/13, 2/2). **Total**-120/101, 4/4 (63/49, 3/3-Minn., 57/52, 1/1-SD).

- Starter on the NFL's #1-ranked rush defenses in 4 straight seasons with San Diego in 2005 and Minnesota in 2006, 2007 and 2008.
- . Ranks 5th in Vikings history for sacks by a LB with 12.0.
- Native of South Dakota, joins fellow Vikings LB Chad Greenway as the NFL's only starters from the state.

OFF THE FIELD Vikings leader in the Tackle Influenza campaign with the University of Minnesota Amplatz Children's Hospital and makes regular visits to the hospital as part of the Vikings Community Tuesday events...Took part in NFL-sponsored Broadcast Boot Camp in 2010, a program designed to give NFL players a look inside the broadcasting booth and research the field as a career option following football...Keynote speaker at Nessler Memorial golf tournament in St. Charles, MN in summer 2010, a family charity sponsored by former Vikings radio voice and current ABC college football announcer Brad Nessler... Hosted a youth football camp during the offseason... Was active in several community outreach programs during his Chargers tenure, helping raise funds for the San Diego Fire Department to purchase helicopters, a cause close to him as he was nearly evacuated from his home during the October 2003 wild fires that ravaged the area...He and wife, Abby, had a daughter, Ames, in May 2008...Couple has a pair of Great Danes, Moose and Belle... Parents. Al and Han, met while Al was stationed in Korea with the U.S. Army...Father was Ben's high school principal at Vermillion High...Brother, Jason, was an All-America RB at University of South Dakota in their hometown of Vermillion...Brother, Aaron, played baseball at Tennessee Tech...Joined a pair of other Chargers players who flew out to visit troops on the aircraft carrier USS Carl Vinson in January 2005...Holds bachelor's degree in business-general management from Kansas State.

HONORS 2002 All-Rookie team from *Pro Football Weekly* and *Football Digest*.

PRO Part of the NFL's #1-ranked rushing defense for 4 straight seasons in 2005-08, helping the Vikings become the 1st NFL team to lead the league in rushing defense 3 straight years for the 1st time since the 1970 AFL-NFL merger...Tied for Vikings sack lead in 2007 and matched career-high with 5.0...ls ranked 5th in career sacks by a Vikings LB with 12.0 and ranks tied for 4th in Vikings

NO PASSING ZONE

Ben Leber's prowess in pass defense has shown in recent years as he has snared 5 INTs in his 4 seasons, including playoffs, as a Viking. He tied for the team lead with 13 passes defensed, including playoffs, in 2009 and set a team record for passes defensed by a LB in 2008.

PASSES DEFENSED BY VIKINGS LBs IN A SEASON	
PLAYER, SEASON	PDs
Ben Leber, 2008	12
Matt Blair, 1981	12
Jack Del Rio, 1994	11

history for sacks by a LB in a season with 5.0...Set a Vikings record with the longest sack in team history by throwing Eli Manning for a 26-vard loss at NY Giants (11/25/07)... Has notched 24.0 career sacks...Part of Vikings defense in 2007 that tied team record with 6 INT-return TDs and 8 overall defensive TDs...Joined the Vikings during 2006 offseason and helped the team's overall defense climb from #21 in the NFL in 2005 to #8 in 2006, the 1st time the team has been in the top 10 in total defense since 1994...Played a large role in the Vikings defense breaking several team records, including fewest rushing yards allowed in a season (985), fewest rushing yards allowed in a game (-3 at Detroit, 12/10/06), fewest rushing attempts in a game (6 vs. Arizona. 11/26/06) and fewest rushing 1st downs for a season (53)...The Vikings 985 rushing yards allowed ranks as the 2nd-lowest total in the NFL since the 1970 merger...Helped Chargers rank #1 in the NFL against the run in 2005, allowing 84.3 yards per game... Stepped into starting lineup as a rookie and made an immediate impact, earning All-Rookie honors for the Chargers...Drafted in 3rd Round (#71) in 2002 by San Diego...Had career-high 3.0 sacks of Texans QB David Carr on 9/15/02...His 3.0 sacks tied for the AFC single-game high in 2002, were the most by a rookie and tied Steelers' Joey Porter for most by a LB.

2009 Tied for team lead with 9 passes defensed and led Vikings LBs with 2.5 sacks on the season...Started 100th career game at Chicago (12/28) on Monday Night Football and posted regular-season high 10 tackles...Had most productive game of the season vs. Dallas (1/17/10) in NFC Divisional Playoff game, leading team with 10 tackles, notching an INT off Tony Romo and recovered a fumble in the game...His 10 tackles in Dallas game is his career playoff best and snared his 1st career playoff INT...Led Vikings with 18 tackles in 2-game playoff run...Jumped on a fumble by fellow LB Greenway vs. NY Giants (1/3/10).



Ben Leber and teammates visited Minnesota National Guard troops at Camp Ripley in spring 2010. The Vikings got an upclose look at Guard life and training during the trip.

2008 Tied for NFL lead with career-best 4 fumble recoveries... Tied Vikings record for passes defensed by a LB with 12, matching the mark set by Matt Blair in 1981... Snared career-best 2 INTs on the season to tie for Vikings lead, grabbing a Kyle Orton pass vs. Chicago (11/30) in a Sunday Night Football contest and a Drew Brees attempt at New Orleans (10/6) on Monday Night Football... Ranked 4th on team and tied career-best with 88 tackles... Notched season-high 10 tackles vs. NY Giants (12/28) and sacked QB Eli Manning for the 2nd straight season.

2007 Tied for Vikings lead with 5.0 sacks to match his career best, a total that ranks as the 5th-best in Vikings history by a LB...Posted career-high 88 tackles and ranked 3rd among Vikings defenders...Had 1st career game with an INT and sack at Chicago (10/14) when he got both against Bears QB Brian Griese...Joined with fellow LB E.J. Henderson for 9.5 sacks, the 2nd-most sacks in team history by a LB duo, trailing Broderick Thomas (6.0) and Ed McDaniel (4.5) who combined for 10.5 in 1995...Set a Vikings record with the longest sack in team history by throwing Eli Manning for a 26-yard loss at NY Giants (11/25)...Recovered a fumble by Cowboys WR Patrick Crayton and returned it 10 yards before lateraling the ball to teammate Cedric Griffin who returned it 50 yards for a TD at Dallas (10/21)...Forced a fumble on Bears All-Pro return man Devin Hester vs. Chicago (12/17) on Monday Night Football in a Vikings win...Had career-high 10 tackles at Kansas City (9/23) and notched 3.0 tackles for loss.

2006 Bounced back from an ankle injury in 2005 to play in 15 games and start 10...Played a key role in the Vikings ranking #8 in the NFL in total defense, the 1st time since 1994 the team ranked in the NFL's top 10 in defense...Helped the team to a #1 ranking in rushing defense, holding opponents to 985 rushing yards on the season, a team record and the 2nd-lowest total in the NFL since the 1970 merger...Notched his 1st career INT and 1st career TD during the season...Sacked Brett Favre at Green Bay (12/21), his 1st sack against the future Hall of Famer...Snared his 1st career INT when he grabbed a Rex Grossman pass at Chicago (12/3)...Helped limit the Cardinals rushing attack vs. Arizona (11/26), allowing 6 rushing attempts, which tied an NFL record. and setting a career-high with 2 forced fumbles in the game... Notched a season-high 10 tackles vs. Green Bay (11/12)...Had a sack of Seahawks' QB Seneca Wallace at Seattle (10/22) that was recovered for a TD by DT Kevin Williams...Started vs. Detroit (10/8) and was part of a defense that held the Lions to 16 yards rushing, with only 8 coming from RBs, and recovered a QB Jon Kitna fumble in the end zone, scoring the Vikings' 2nd defensive TD of the season.

2005 Started 6 of the 9 games he played...Had 22 tackles, a pair of sacks and was 2nd among LBs with 4 tackles for loss..Had season cut short by foot injury that landed him on injured reserve...Was part of one of the biggest wins of the 2005 season when Chargers went into Gillette Stadium (10/2) and upended the Patriots 41-17 to snap the defending Super Bowl champions' 21-game home winning streak and notched a sack of Tom Brady in the game...Sacked Drew Bledsoe in season opener vs. Dallas (9/11) along with fumble recovery...Inactive for pair of games before going on injured reserve with foot injury on 11/30.

2004 Started all 16 games and the Wild Card playoff vs. NY Jets...Helped Chargers win the AFC West for the 1st time since 1994 and earn a playoff berth with a 12-4 regular season mark after going 4-12 in 2003...Posted career-high 9 tackles vs. Kansas City (1/2/05) in regular season finale...Made 7 tackles in playoff game vs. NY Jets (1/8/05)...Had sack of Brian Griese against Tampa Bay (12/12).

2003 Ranked 4th on team with career-best 75 tackles, including 64 solos...Had season-best 8 tackles at Cleveland (10/19) and matched that total at Detroit (12/7)...Posted 3.0 sacks on the season to rank 4th on team...Sacked Kyle Boller vs. Baltimore (9/21), caught Jake Plummer at Denver (11/16) and Rick Mirer vs. Oakland (12/28).

2002 Burst onto the scene as a rookie, starting 14 of the 16 games he played...Earned All-Rookie notice from *Pro Football Weekly* and *Football Digest*...Led Chargers with 3 forced fumbles

'BACKERS ARE SACKERS

Ben Leber's 5.0 sacks in 2007 tied for the team lead and ranked among the Vikings all-time best performances by a LB. The Vikings current LBs- Leber, Chad Greenway and E.J. Henderson- have consistently put pressure on opposing QBs and play the pass as well as the run.

SACKS BY VIKINGS LBs IN A SEASON
PLAYER, SEASON SACKS
Ed McDaniel, 1998
Broderick Thomas, 1995
Matt Blair, 1981
Chad Greenway, 2008
Ben Leber, 20075.0
Dwayne Rudd, 1997
Matt Blair, 1983 5.0
Matt Blair, 1978 5.0
SACKS BY VIKINGS LBs IN A CAREER
PLAYER SACKS
Matt Blair
Ed McDaniel
Fred McNeill
Roy Winston 11.0
E.J. Henderson
Ben Leber
Mike Merriweather
Dwayne Rudd
•
SACKS BY VIKINGS LB TANDEM IN A SEASON
PLAYERS, SEASON SACKS
PLAYERS, SEASON SACKS Broderick Thomas (6.0) & Ed McDaniel (4.5), 1995 10.5

and ranked 3rd on team with 5.0 sacks...Earned 1st start in season opener at Cincinnati (9/8) and had a sack in the 34-6 win...Forced a pair of fumbles that were recovered for TDs by the Chargers...Jarred the ball loose from Rams WR Isaac Bruce that was returned 82 yards for a TD by fellow LB Donnie Edwards at St. Louis (11/10), the longest fumble return in Chargers history... Forced a fumble on sack of David Carr, 1 of his career-best 3 on the day, vs. Houston (9/15) in the end zone that was recovered by DE Raylee Johnson for a Chargers TD...Notched last sack of the season vs. Denver (12/1) when he caucht Steve Beuerlein.

Ben Leber (5.0) & E.J. Henderson (4.5), 2007.......9.5

COLLEGE Named All-Big 12 twice and served as team captain as a senior...Earned 3rd-Team All-America honors as a senior by Associated Press...Ranked 5th in career tackles for loss when he left KSU...Ended career with 216 tackles, 13.5 sacks and 46 tackles for loss.

PREP Chosen to play in North Dakota-South Dakota All-Star game as a senior...Earned All-USA honors from *USA Today* and was a *Parade Magazine* All-America at Vermillion (SD) High...All-State honoree as a junior and senior...Academic All-State choice and honor roll student throughout high school...Ran sprints on track team.

INT

T	ackles	S								Special
GS So	lo	Asst.	Total	Sacks	INTs	PBU	TFL	QBH	FF/FR	Teams
14 4	10	9	49	5.0	0 (0)	1			3/0	3
16 (64	11	75	3.0	0 (0)	1			1/0	0
16 4	17	11	58	2.0	0 (0)	1	3.0		0/1	2
1/1	5	2	7	0.0	0 (0)	0	0.0		0/0	0
/6	18	4	22	2.0	0 (0)	1	4.0		0/1	0
11 ;	38	20	58	3.0	1 (0)	4	3.0	3	3/2	2
10	56	32	88	5.0	1 (0)	4	6.0	15	2/1	0
15 (60	28	88	1.5	2 (29)	12	1.0	11	1/4	2
1/1	5	1	6	0.0	0 (0)	0	1.0	1	0/0	0
13 4	17	24	71	2.5	0 (0)	9	6.0	5	0/1	2
2/2	16	2	18	0.0	1 (10)	4	3.0	1	0/1	0
01 3	70	139	509	24.0	4 (29)	33	23.0	34	10/10	11
1/4	26	5	31	0.0	1 (10)	4	4.0	2	0/1	0
9777	GGS S00 4/14 4/16 6/16 4/16 6/16 4/16 6/16 4/16 6/16 6	GS Solo (14 40 40 46 47 16 47 17 5 9/6 18 (11 38 16 60 17 5 60 17 5 47 17 37 16 17 37 1	714 40 9 716 64 11 716 47 11 717 5 2 9/6 18 4 711 38 20 710 56 32 715 60 28 717 5 7 713 47 24 713 47 24 710 370 139	GS Solo Asst. Total 714 40 9 49 716 64 11 75 716 47 11 58 7/1 5 2 7 9/6 18 4 22 711 38 20 58 710 56 32 88 715 60 28 88 717 5 7 6 713 47 24 71 72/2 16 2 18 701 370 139 509	GS Solo Asst. Total Sacks 714 40 9 49 5.0 716 64 11 75 3.0 716 47 11 58 2.0 7/1 5 2 7 0.0 9/6 18 4 22 2.0 711 38 20 58 3.0 710 56 32 88 5.0 715 60 28 88 1.5 7/1 5 1 6 0.0 7/13 47 24 71 2.5 2/2 16 2 18 0.0 00 370 139 509 24.0	GS Solo Asst. Total Sacks INTs 714 40 9 49 5.0 0 (0) 716 64 11 75 3.0 0 (0) 716 47 11 58 2.0 0 (0) 717 5 2 7 0.0 0 (0) 96 18 4 22 2.0 0 (0) 711 38 20 58 3.0 1 (0) 710 56 32 88 5.0 1 (0) 715 60 28 88 1.5 2 (29) 717 5 7 6 0.0 0 (0) 713 47 24 71 2.5 0 (0) 713 70 139 509 24.0 4 (29)	GS Solo Asst. Total Sacks INTs PBU (14 40 9 49 5.0 0 (0) 1 (16 64 11 75 3.0 0 (0) 1 (16 47 11 58 2.0 0 (0) 1 (17 5 2 7 0.0 0 (0) 0 9/6 18 4 22 2.0 0 (0) 1 (11 38 20 58 3.0 1 (0) 4 (10 56 32 88 5.0 1 (0) 4 (15 60 28 88 1.5 2 (29) 12 1/1 5 1 6 0.0 0 (0) 0 (13 47 24 71 2.5 0 (0) 9 2/2 16 2 18 0.0 1 (10) 4 00 370 139 5	GS Solo Asst. Total Sacks INTs PBU TFL (14 40 9 49 5.0 0 (0) 1 (16 64 11 75 3.0 0 (0) 1 (16 47 11 58 2.0 0 (0) 1 3.0 1/1 5 2 7 0.0 0 (0) 0 0.0 9/6 18 4 22 2.0 0 (0) 1 4.0 (11 38 20 58 3.0 1 (0) 4 3.0 (10 56 32 88 5.0 1 (0) 4 6.0 (15 60 28 88 1.5 2 (29) 12 1.0 1/1 5 1 6 0.0 0 (0) 0 1.0 1/13 47 24 71 2.5 0 (0) 9 6.0	GS Solo Asst. Total Sacks INTs PBU TFL OBH (14 40 9 49 5.0 0 (0) 1 (16 64 11 75 3.0 0 (0) 1 (16 47 11 58 2.0 0 (0) 1 3.0 (17 5 2 7 0.0 0 (0) 0 0.0 (96 18 4 22 2.0 0 (0) 1 4.0 (11 38 20 58 3.0 1 (0) 4 3.0 3 (10 56 32 88 5.0 1 (0) 4 6.0 15 (15 60 28 88 1.5 2 (29) 12 1.0 11 1/1 5 1 6 0.0 0 (0) 0 1.0 1	GS Solo Asst. Total Sacks INTs PBU TFL OBH FF/FR (14 40 9 49 5.0 0 (0) 1 3/0 (16 64 11 75 3.0 0 (0) 1 1/0 (16 47 11 58 2.0 0 (0) 1 3.0 0/1 (17 5 2 7 0.0 0 (0) 0 0.0 0/0 (9/6 18 4 22 2.0 0 (0) 1 4.0 0/1 (11 38 20 58 3.0 1 (0) 4 3.0 3 3/2 (10 56 32 88 5.0 1 (0) 4 6.0 15 2/1 (15 60 28 88 1.5 2 (29) 12 1.0 11 1/4

SINGLE-GAME CAREER HIGHS

LEBER'S NFL TOTALS

Tackles	10@ Kansas City, 9/23/07; vs. NY Giants, 12/28/08; @ Chicago, 12/28/09
Sacks	3.0vs. Houston, 9/15/02
Passes Defensed	4@ New Orleans, 10/6/08
Forced Fumbles	2vs. Arizona, 11/26/06
Fumble Recovery	19 times, last @ Tampa Bay, 11/16/08
Interception	1
Long INT Return	28vs. Chicago, 11/30/08

LEBER'S SACKS		
GAME	QB	SACKS
@ Cincinnati, 9/8/02	Gus Frerotte	1.0
vs. Houston, 9/15/02		
vs. Denver, 12/1/02	Steve Beuerlein	1.0
vs. Baltimore, 9/21/03	Kyle Boller	1.0
@ Denver, 11/16/03	Jake Plummer	1.0
vs. Oakland, 12/28/03	Rick Mirer	1.0
vs. Oakland, 11/21/04		
vs. Tampa Bay, 12/12/04	Brian Griese	1.0
vs. Dallas, 9/11/05	Drew Bledsoe	1.0
@ New England, 10/2/05	Tom Brady	1.0
vs. Detroit, 10/8/06	Jon Kitna	1.0
@ Seattle, 10/22/06		
@ Green Bay, 12/21/06	Brett Favre	1.0
@ Chicago, 10/14/07	Brian Griese	1.0
vs. Philadelphia, 10/28/07		
@ NY Giants, 11/25/07	Eli Manning	1.0
vs. Washington, 12/23/07		
@ Denver, 12/30/07		
vs. Detroit, 10/12/08	Dan Orlovsky	0.5
vs. NY Giants, 12/28/08		
@ Cleveland, 9/13/09	Brady Quinn	0.5
vs. Green Bay, 10/5/09		
@ Pittsburgh, 10/25/09	Ben Roethlisberger	1.0
Total		24.0
*playoffs		

Touchdown1.....vs. Detroit, 10/8/06 (0-yd FR)

UNITE	QD	1141
@ Chicago, 12/3/06	Rex Grossman	1 (0)
@ Chicago, 10/14/07	Brian Griese	1 (0)
@ New Orleans, 10/6/08	Drew Brees	1 (1)
vs. Chicago, 11/30/08	Kyle Orton	1 (28)
vs. Dallas, 1/17/10*	Tony Romo	1 (10)
Total	•	5 (39)
LEBER'S FUMBLE RECOVER	IES	
GAME		FR
vs. Oakland, 11/21/04		1 (25)
vs. Dallas, 9/11/05		1 (0)
vs. Detroit, 10/8/06		
@ Chicago, 12/3/06		
@ Dallas, 10/21/07		

QB

LEBER'S INTERCEPTIONS

LEBER'S TOUCHDOWN

GAME

vs. Oakland, 11/21/04	1 (25)
vs. Dallas, 9/11/05	1 (0)
vs. Detroit, 10/8/06	1 (Òt)
@ Chicago, 12/3/06	1 (0)
@ Dallas, 10/21/07	1 (10)
vs. Carolina, 9/21/08	1 (0)
vs. Detroit, 10/12/08	1 (10)
vs. Houston, 11/2/08	1 (0)
@ Tampa Bay, 11/16/08	1 (0)
vs. NY Giants, 1/3/10	1 (0)
vs. Dallas, 1/17/10*	1 (0)
Total	11 (45)

GAME	PLAY
vs. Detroit, 10/8/06	0-yard FR



J LEMAN LINEBACKER

Height: 6-2 Weight: 244

DOB: 3-1-85 College: Illinois Acauired: FA for 2009 NFL Season: 1

GAMES/STARTS (regular season, playoffs) 2009 (0/0). Total- 0/0.

- . Originally joined Vikings as a rookie free agent in 2008.
- · One of most highly-decorated players in University of Illinois history and an accomplished student-athlete, was a finalist for the Draddy Award for academics.

OFF THE FIELD Earned degree from Illinois in only 3 years...Finalist for Draddy Award as a senior at UI, a national award recognizing outstanding academics and athletic achievement...Played final season at UI while in graduate school working on human resource education master's degree...Parents are both pastors...Married to former UI volleyball player Katy Pratapas... Worked with Big Ten Network as an analyst during the 2008 college football season...Lives in Chicago during offseason.

PRO Spent final 3 regular season games and both playoff contests on Vikings 53-man roster but was inactive for all 5 contests...Spent time on practice squads of the Philadelphia Eagles and San Diego Chargers during 2009 season before returning to Minnesota where his NFL career began in 2008...Signed by Vikings as a rookie free agent following NFL Draft.

2009 Inactive for final 3 regular season games and both playoffs...Spent a week on practice squad with Vikings before moving to 53-man roster...Signed to Vikings 53-man roster on 12/15...

Signed to Vikings practice squad on 12/9 as a free agent...Signed to San Diego practice squad on 11/4 and released on 12/1...Joined Philadelphia practice squad on 9/7 and released on 10/13...Went to training camp with Carolina and released following preseason on 9/5...Originally signed by Carolina on 1/13/09.

2008 Went to training camp with Vikings...Waived by Vikings on 8/30/08...Originally signed by Vikings as a rookie free agent following 2008 NFL Draft.

COLLEGE Ended Illini career ranked 6th in tackles with 407 stops...Capped collegiate career with appearance in Rose Bowl... Started 41 of 47 career games played...A 4-time Academic All-Big Ten choice...Consensus All-America as a senior, earning 1st-Team honors from AFCA and Football Writers Association...Named 2nd-Team All-America by Walter Camp and Associated Press...Led UI in tackles as a junior and senior...Named Illini MVP as a junior... Set career-high with 22 tackles as a junior at Northwestern.

PREP All-State honoree as a senior...Lettered in football, basketball and track...Named Area Player of the Year by Champaign News-Gazette.



GREG LEWIS WIDE RECEIVER

Height: 6-0 Weight: 185 **DOB:** 2-12-80 College: Illinois Acquired: FA for 2009

NFL Season: 8 Vikings Season: 2

GAMES/STARTS (regular season, playoffs) 2003 (11/0, 2/0-Phil.), 2004 (16/3, 3/1-Phil.), 2005 (16/16-Phil.), 2006 (16/3, 2/0-Phil.), 2007 (15/1-Phil.), 2008 (16/0, 2/0-Phil.), 2009 (13/1, 2/0). Total- 103/24, 11/1 (13/1, 2/0-Minn., 90/23, 9/1-Phil.).

- · Made one of the most memorable plays in Vikings history on game-winning 32-yard TD catch from Brett Favre vs. San Francisco (9/27/09) with :02 remaining.
- Has played in 4 NFC Championship games in his career and 11 total playoff games, including Super Bowl XXXIX.
- . Has played on teams that have qualified for the playoffs in 5 of his 7 NFL seasons.

OFF THE FIELD Earned degree in speech communications at Illinois...Married to Tamika, couple has 2 children...Family has a dog, Buddy...An avid Cubs fan, has sang "Take Me Out to the Ballgame" for his hometown team at Wrigley Field...Helped elementary school kids plant trees at Jenny Lind School as part of the Vikings Planet Purple Week activities during the fall of 2009...

Chose to play college football at Illinois as a walk on because his cousin, Walter Young, was with the Illini and he did not have a scholarship offer...Quit football after his freshman year but was talked into returning to Illinois by Young and future Colts TE Aaron Moorhead.

PRO Has extensive playoff experience, seeing time in 11 games, including catching a TD in Super Bowl XXXIX...Played in 4th career NFC Championship game with the Vikings in 2009...Caught thrilling 32-yard TD pass from Brett Favre with :02 remaining to beat San Francisco (9/27/09) in the 1st Vikings home game of the 2009 season...Joined Vikings following his release following the preseason by New England, signing with Minnesota on 9/10/09... Familiar with Vikings head coach Brad Childress dating back to their days in Philadelphia...Traded from Philadelphia to New England on 3/5/09....Joined the Eagles as a rookie free agent following the 2003 NFL Draft.

2009 Made instant impact with the Vikings in game vs. San Francisco (9/27), connecting with Favre on a thrilling 32-yard TD with :02 remaining in the game for a comeback win over the 49ers, his 1st catch in his 1st game as a Viking...Became only the 5th Vikings player to have his 1st catch with the team go for a TD...Played in 13 games and started at Pittsburgh (10/25)...Saw action in both playoff games...Hauled in Favre's 6,000th career completion vs. Cincinnati (12/13)...Played a role on special teams coverage units.

2008 Played in all 16 games and helped Eagles to the NFC Championship Game against Arizona...Played against the Vikings in NFC Wild Card game...Caught 5 passes for 104 yards with a career-long 52-yarder at St. Louis (9/7), his 1st career 100-yard game...Teamed with fellow Eagles DeSean Jackson and Hank Baskett to all post 100+ receiving yards in St. Louis game...Caught lone TD of the season vs. Cleveland (12/15).

2007 Had career-best 3 TDs on the season...Caught seasonlong 50-yard pass against the Vikings at Minnesota (10/28)... Snared 2 TD passes at New England (11/25) to match his careerhigh...All 4 of his catches at New England (11/25) were 3rd-down conversions.

2006 Had 2nd-highest production of his career with 24 receptions and 348 yards on the season...Had 20 of his 24 catches go for 1st downs, including 13 on 3rd down, the highest percentage among the Eagles...Hauled in 2 TD passes and had 75 receiving yards vs. Green Bay (10/2) on Monday Night Football.

2005 Posted career-best 48 receptions and 561 receiving yards...Caught a pass in 15 of 16 regular season games...Matched

career-high with 6 catches vs. Oakland (9/25) and had 70 receiving yards...Caught 1st career TD pass in the regular season vs. San Francisco (9/18).

2004 Raised his game to a new level in Eagles' run to Super Bowl XXXIX, leading the team through the playoffs with 8 catches and 182 yards, scoring on a 30-yard TD strike from Donovan McNabb in the 4th quarter of the Super Bowl...Had 183 yards receiving during regular season and 182 in the 3 playoff games... Caught a 30+ yard pass in all 3 Eagles postseason games, including a 52-yarder vs. Minnesota (1/16/05) in NFC Divisional Round game...Ran the ball on a double reverse at Chicago (10/3)... Notched 15 special teams tackles.

2003 Played in final 11 games and both playoff contests of rookie season...Inactive for opening 5 games of the season... Played in 1st career game at NY Giants (10/19)...Caught 1st career pass, an 18-yarder, at Atlanta (11/2).

COLLEGE Ended Illini career ranked 10th in receptions with 103 and 8th in receiving yards with 1,456...Came to UI as a walk-on player after not getting a scholarship offer out of high school.

PREP Earned All-State as a senior at Rich South High in Richton Park, IL...Had high school jersey #8 retired in 2004...Hauled in 13 TD passes on 56 receptions as a senior.

LEWIS' NFL TOTALS

LEWIS NEL TOTAL	ა										
RECEIVING					RU	JSHING					
Year GP/	GS No.	Yds.	Avg.	Lg	TD	No.	Yds.	Avg.	LG	TD	
2003 (Phil)11	/0 6	95	15.8	25	0	0	0	0.0	0	0	
Playoffs	2/0 0	0	0.0	0	0	0	0	0.0	0	0	
2004 (Phil)16	6/3 17	183	10.8	25	0	4	16	4.0	11	0	
Playoffs	3/1 8	182	22.8	52	1	1	10	10.0	10	0	
2005 (Phil)16/	16 48	561	11.7	34	1	2	13	6.5	8	0	
2006 (Phil)16	6/3 24	348	14.5	45t	2	0	0	0.0	0	0	
Playoffs	2/0 0	0	0.0	0	0	0	0	0.0	0	0	
2007 (Phil)15	5/1 13	265	20.4	50	3	0	0	0.0	0	0	
2008 (Phil)16	5/0 19	247	13.0	52	1	0	0	0.0	0	0	
Playoffs	2/0 1	-2	-2.0	-2	-2	0	0	0.0	0	0	
2009 (Minn)13	3/1 8	96	12.0	32t	1	0	0	0.0	0	0	
Playoffs	2/0 0	0	0.0	0	0	0	0	0.0	0	0	
Total103/	24 135	1,795	13.3	52	8	6	29	4.8	11	0	
Playoffs1	1/1 9	180	20.0	<i>52</i>	1	1	10	10.0	10	0	
	KIC	KOFF RET	URNS				PUNT RE	TURNS			
Year GP/	GS No.	Yds.	Avg.	Lg	TD	No.	FC	Yds.	Avg.	LG	TD
2004 (Phil.)16	5/3 2	28	14.0	15	0	0	0	0	0.0	0	0
2006 (Phil.)16	5/3 2	46	23.0	28	0	0	0	0	0.0	0	0
2007 (Phil.)15	5/1 1	3	3.0	0	0	4	1	4	1.0	5	0
2008 (Phil.)16	3/0	43	14.3	31	0	1	0	6	6.0	6	0
Total103/	24 8	120	15.0	31	0	5	1	10	2.0	6	0

SINGLE-GAME CAREER HIGHS

	,	., _, ,
Receiving TDs2vs.	Green Bay,	10/2/06; @ New England, 11/25/07

.....vs. Cincinnati, 1/2/05; vs. Oakland, 9/25/05

Receiving Yards	104vs. St. Louis, 9/7/08
Long Reception	52vs. St. Louis, 9/7/08
Rushing Attempt	11ast vs. NY Giants, 11/20/05
Rushing Yards	11vs. Chicago, 10/3/04
Long Rush	11vs. Chicago, 10/3/04

GAME PLAY
vs. New England, 2/6/05*30 pass from D. McNabb
vs. San Francisco, 9/18/056 pass from D. McNabb
vs. Green Bay, 10/2/06 45 pass, 30 pass from D. McNabb
at New England, 11/25/07 28 pass, 18 pass from A.J. Feeley
at New Orleans, 12/23/079 pass from D. McNabb
vs. Cleveland, 12/15/0810 pass from D. McNabb
vs. San Francisco, 9/27/0932 pass from B. Favre
Total 0

LEWIS' TOUCHDOWNS



GAMES/STARTS (regular season, playoffs) 2007 (3/0-2/0-Balt., 1/0-Car.), 2008 (16/0, 1/0-Car.) 2009 (16/0-Car.). Total-35/0, 1/0 (33/0, 1/0-Car., 2/0-Balt.).

- Attended Eastview High in suburban Minneapolis before going on to Rochester Community College and the University of Minnesota.
- Born in Dover, England, and moved to Minnesota with family as a teenager.

OFF THE FIELD Lone Vikings player who went to high school or college in Minnesota...Married to Tina, couple has a son, Aston....Wife was a golf standout at University of Miami and competed on LPGA tour...Majored in recreation, parks and leisure at Minnesota...Born in Dover, England, and moved with family to Minnesota as a teenager....Aspires to a career as a golf swing coach or instructor after his football playing days are over, attending school in Orlando to learn the trade.

PRO Signed by Vikings on 3/9/10 to help in kicking game... Kickoff specialist who led the NFL with 30 touchbacks in 2008 and racked up another 21 in 2009 to rank 6th in the NFL... Will benefit from kicking inside the friendly confines of Mall of America Field...Spent 2007 NFL Europa season with Frankfurt, named to all-league team and led league in scoring with 78 points...Originally signed with Baltimore as a rookie free agent in 2005 but released following preseason...Spent time with Green Bay during 2006 offseason but was released on 5/1/06...Made NFL game debut on 11/6/07 for Baltimore vs. Pittsburgh.

2009 Played in all 16 regular season games for Carolina... Handled kickoff duties for Panthers...Booted 21 touchbacks on kickoffs, the 6th-most in the NFL...Tied career-best with 4 touchbacks vs. Atlanta (11/15).

2008 Played in all 16 regular season games for Carolina... Handled kickoff duties for Panthers...Had 52 of 88 kickoffs reach the end zone and led NFL with 30 touchbacks...Key element to the Panthers ranking 3rd in the NFL in opponent's starting field position at the 24.7 yard line...Played in 1st career playoff game vs. Arizona (1/10/99) in NFC Divisional Round...Had a touchback in 15 of 16 regular season games and had career-best 4 touchbacks in games at San Diego (9/7) and at New Orleans (12/28).

2007 Played in 2 games for Baltimore and 1 for Carolina...Saw action in his 1st career NFL game at Pittsburgh (11/5)...Kicked for Ravens vs. Indianapolis (12/9) before being released on 12/22...Claimed off waivers by Carolina and kicked off in regular season finale at Tampa Bay (12/30), notching 2 touchbacks on 6 kickoffs...Played with Frankfurt Galaxy of NFL Europa in spring of 2007...Earned all-NFLE honors after leading league in scoring... Earned NFL Europa Special Teams Player of the Week honors after he booted a 56-yard FG.

2006 Signed by Green Bay on 4/10/06 and released on 5/1/06.

2005 Joined Baltimore as a rookie free agent following NFL Draft on 5/16...Played with Ravens through preseason before release in final roster cuts.

COLLEGE Spent 2 seasons at University of Minnesota after starting collegiate career at Rochester Community and Technical College...Booted 42-yard FG for Gophers in Sun Bowl win over Oregon in 2003...Ranked 2nd on team in scoring as a senior with 101 points, trailing Marion Barber's 102...Led team in scoring as a junior...Punted for Gophers and was 26-of-36 in career FGs.

PREP Standout at Eastview High in suburban Minneapolis... Lettered in football and soccer..All-State choice as a senior in football and soccer...Moved with family to Minnesota for high school after growing up in England.

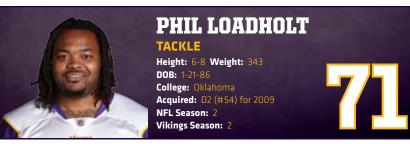
PARKETTES POM PON TEAM PAVED THE WAY

Vikings fans have been entertained by the Minnesota Vikings Cheerleaders since 1984. The initial 1984 squad was a 36-member squad of women between the ages of 18-33 that were selected from over 600 women who auditioned. Today's Minnesota Vikings Cheerleaders are active in the community and represent the Vikings at events locally and worldwide.

The path to pom pon prominence the current MVC enjoys was paved by the original sideline entertainers who cheered the Vikings to victory- the St. Louis Parkettes. From 1963-83 the team was cheered on by members of the St. Louis Park Senior High unit and their peformances helped the Vikings to 4 Super Bowls.

The Parkettes were unique to Minnesota and started a tradition that the current MVC proudly carries on. A squad of entirely high school students, the Parkettes enjoyed performing with the Vikings, in parades and taking an annual trip. The girls were not paid individually for performing at Vikings games, but the organization was paid and used it as a fundraiser. Parkettes also sold programs at Vikings games and instructed younger girls, the Petites, who would rise through the ranks and become Parkettes.





GAMES/STARTS (regular season, playoffs) 2009 (15/15, 2/2), Total-15/15, 2/2.

- Named to All-Rookie team after stepping into starting RT job in 2009 and starting all but 1 game.
- Part of a 2009 Vikings rookie draft class that saw all 5 members start a game during the season.

OFF THE FIELD Joined fellow bookend OT Bryant McKinnie and owner Mark Wilf on a Vikings "You Made the Team" Community Tour visit to Owatonna, MN, in November 2009...Visited troops at the US Army recruiting station in Bloomington, MN, during 2009 season...Earned degree in multidisciplinary studies from Oklahoma in December 2008...Born in Honolulu but went to high school in Colorado...The oldest of 2 children, his father was a career US Army Sgt. 1st Class... Younger sister plays basketball at Garden City CC...Was the tallest starting football player in Sooners history...Named to Student Excellence List and earned Student Support Service Award after maintaining a 3.0 grade point average at Garden City CC...Wants to pursue a career in high school coaching when his NFL playing days are over...Enjoys fishing in his free time...Lives with fellow offensive lineman and college teammate Jon Cooper.

HONORS Earned 2009 All-Rookie team.

PRO Joined fellow 2009 Vikings rookie Percy Harvin on the All-Rookie team...Became the 1st Vikings rookie OT to start at least 15 games in their 1st season since Korey Stringer in 1995... The 2nd OU Sooner drafted by the Vikings in the past 3 seasons, joining RB Adrian Peterson in 2007 (#7 overall)...The 6th OT selected in the 2009 NFL Draft...Teammates at OU with fellow Vikings lineman Jon Cooper...Played against Vikings 1st-round pick Harvin in the 2008 National Championship game...Joins the Vikings as the highest-drafted OT since 2002 when McKinnie was the #7 overall choice.

2009 Stepped into starting role at RT as a rookie, opening 15 regular season games and both playoff contests...Named to All-Rookie team...Became the 5th Vikings rookie 0T to start a season opener and joined Doug Davis in 1966 as the only other RT...Helped Vikings offense rank #5 in the NFL in total offense, the highest ranking since 2004...Paved the way for Peterson to

rush for 1,383 yards and 18 TDs, a new team record for rushing TDs and the 3rd-best single-season rushing total in team history...His 15 starts were the most by a Vikings rookie OT since Korey Stringer in 1995...Inactive for game at St. Louis (10/11) with leg injury.

COLLEGE Spent 2 seasons at OU, transferring after 2 seasons at Garden City (KS) Community College...Started all 48 collegiate games he played, 27 for the Sooners... As a senior, part of Sooner offense that scored team-record 96 TDs...Protected 2008 Heisman Trophy winner QB Sam Bradford...Sooners went 23-5 during his 2 seasons and won consecutive Big 12 Conference titles...Helped 2008 OU team set numerous national and team records, including scoring an NCAA-record 716 points...Won Big 12 title and advanced to National Championship game against Florida...Named 1st-Team All-Big 12 by coaches and Associated Press as a senior...Helped 2007 Sooners win Big 12 title in his 1st season at OU...Started all 14 games at LT...Named 2nd-Team All-Big 12 by the league coaches and Associated Press... Earned 2006 All-America honors in his 2nd season at Garden City Community College...Jayhawk Conference Offensive Lineman of the Year...In his freshman season, earned All-America honors at Garden City.

PREP Standout in football, track and basketball at Fountain Fort Carson High in Colorado...Played defensive line and TE... Led basketball team to state title game as a senior...Won Colorado state title in discus.


LAUDING LOADHOLT

Phil Loadholt stepped into the Vikings starting job at RT as a rookie in 2009. He started 15 regular season games and both playoff contests en route to earning All-Rookie honors and moving into exclusive company in Vikings history.

MOST STARTS BY A VIKINGS ROOKIE TACKLE	
PLAYER, SEASON	STARTS
Todd Steussie, 1994	16
Gary Zimmerman, 1986*	16
Phil Loadholt, 2009	15
Korey Stringer, 1995	15
*nlayed in USEL before NEL career	



Phil Loadholt visited students in Owatonna, MN as part of the Vikings "You Made the Team" Community Tours.



CULLEN LOEFFLER

LONG SNAPPER

Height: 6-5 Weight: 241

DOB: 1-27-81 College: Texas

Acquired: Rookie FA for 2004

NFL Season: 7 Vikings Season: 7 46

GAMES/STARTS (regular season, playoffs) 2004 (16/0, 2/0), 2005 (16/0), 2006 (16/0), 2007 (16/0), 2008 (16/0, 1/0), 2009 (16/0, 2/0). Total-96/0, 5/0.

- Won the Vikings' long snapping job as a rookie free agent in 2004 and has handled every special teams snap since.
- . Snapped on 4 of the 5 longest FGs in Vikings history.

OFF THE FIELD One of the most active Vikings players in the Twin Cities community...Is an avid hunter and fisherman, especially enjoys fly fishing...Spends offseason in Austin, TX... Dabbles in metallurgy...Member of the Big 12 Academic Honor Roll 4 times during his time at Texas...Played for Golden Gophers coach Tim Brewster at Texas...Married during 2006 offseason to Jardin, the couple have a daughter, Landyn, and are expecting again in summer 2010.

PRO Delivered the ball in pressure-packed situations and has been critical to several game-winning FGs and record-setting performances by Vikings specialists...Has handled all long-snapping duties from 2004-09, playing in all 96 regular season and 5 playoff games...Has 22 special teams tackles in his 6 seasons...Won the long-snapping position in 2004 training camp...Originally signed by the Vikings on 5/3/04.

2009 Snapped on every special teams play during the regular season and both playoff games...Helped Longwell set a careerbest with 132 points and 26-of-28 (92.9%) FG performance... Longwell's 132 points ranks tied for 2nd-most in a season in Vikings history...Longwell booted career-best 16 straight FGs from game at St. Louis (10/11) through game vs. Cincinnati (12/13), the 4th-longest streak in Vikings history...Snapped on a pair of 52-yard Longwell FGs, helping him set Vikings record for most career 50+ yarders made with 9...Tied career-best with 5 special teams tackles.

2008 Handled long-snapping duties in all 16 games and the Wild Card Playoff vs. Philadelphia (1/4/09)...Delivered the ball to Longwell and Kluwe, who both set team records for single-season and single-game performances...Snapped for Longwell's team-record 6 F6s of 50+ yards and his 3 game-winning kicks... Helped Kluwe break team records for single-season gross punting average, punts of 50+ yards in a game and punts of 50+ yards in a season...Contributed to the coverage units with career-high 5 special teams tackles.

2007 Helped P Chris Kluwe set team records for most punts inside the 20 in a season with 34 and most punts of 50+ yards in a season with 29...Snapped on Ryan Longwell's game-winning 55-yard FG at Chicago (10/14), tied for the 2nd-longest FG in team history...Notched 3 tackles on special teams.

2006 Played in every game and handled all of the longsnapping duties...Snapped on Ryan Longwell's game-winning 31-yard FG with 1:00 left to play in the season opener at Washington (9/11)...Followed that up the next week by being the snapper for Longwell's 19-yard FG in OT win over Carolina (9/17) and also on the fake FG that Longwell threw a 16-yard TD pass to Richard Owens

2005 Played in every regular season game, handling all long-snapping duties...Helped Paul Edinger tie a Vikings' record with 3 FGs of 50+ yards (56, 54, 54)...Snapped on Edinger's team-

record and career-long 56-yard game-winning FG vs. Green Bay (10/23)... Was a part of all 3 game-winning kicks by Edinger... Snapped for rookie punter Chris Kluwe, who led all NFL rookie punters and ended his 1st season ranked 2nd in the NFC and 6th in the NFL with a 44.1-yard average... Helped Kluwe become the only Vikings' rookie to ever earn a Player of the Month honor when he was named NFC Special Teams Player of the Month for September...Led the team with 2 special teams stops at Cincinnati (9/18).

2004 Played in all 16 regular season games and both playoff games as a rookie for the Vikings...Handled longsnapping duties in every game...Recorded a special teams tackle vs. Tennessee (10/24) and at Detroit (12/19) and a stop in the playoffs.

COLLEGE A 3-year letterman for the Longhorns...Handled the majority of snapping duties for his final 3 seasons...Shared UT's Frank Denius Most Valuable Special Teams Player Award and was also awarded the Longhorn Club Sportsmanship Award and 1 of the Longhorns' Dr. Nasser Al-Rashid Strength and Conditioning Awards as a senior in 2003...Played in 11 games and served as the team's snapper on punts as a junior in 2002 and handled FG/PAT snapping duties for 7 games...Named UT's Frank Denuis Special Teams Player of the Week after postiga pair of tackles against North Carolina...Played in all 13 games as a sophomore in 2001 handing punt snaps...Saw limited action at TE but did serve on the Longhorns' kickoff return unit in 2000... Redshirted as a freshman in 1999.

PREP Earned All-District honors at Tom Moore High in Ingram, TX at 4 different positions...Played DE and TE during his opening 3 seasons...Played DE, QB and punted as a senior...Earned All-District honors at DE as a senior...Honorable Mention All-District QB and All-District at punter...All-District TE as a sophomore and junior...A 4-time letterman in football, basketball and participated in state tennis tournament 4 consecutive years...District MVP in hasketball

SNAPPING TO IT

Since coming to the Vikings as a rookie free agent in 2004, Cullen Loeffler has been a valuable component of the special teams and has delivered the ball on some of the biggest plays in team history. In 2007, he snapped for Ryan Longwell's longest FG of his career, a 55-yard game winner at Chicago (10/14/07) as time expired. He has snapped on 4 of the 6 longest game-winning FGs in Vikings history.

 VIKINGS LONGEST GAME-WINNING FGS

 KICKER, GAME
 FG, TIME

 Paul Edinger vs. Green Bay (10/23/06)
 .56, 0:00

 Ryan Longwell @ Chicago (10/14/07)
 .55, 0:00

 Jan Stenerud vs. Tampa Bay (11/4/84)
 .53, 0:02

 Gary Anderson vs. Miami (12/21/02)
 .53, 0:02

 Tyan Longwell vs. NY Giants (12/28/08)
 .50, 0:00

 Paul Edinger @ NY Giants (11/13/05)
 .48, 0:10



GAMES/STARTS (regular season, playoffs) 1997 (16/0, 3/0-GB), 1998 (16/0, 1/0-GB), 1999 (16/0-GB), 2000 (16/0-GB), 2001 (16/0, 2/0-GB), 2002 (16/0, 1/0-GB), 2003 (16/0, 2/0-GB), 2004 (16/0, 1/0-GB), 2005 (16/0-GB), 2006 (16/0), 2007 (16/0), 2008 (16/0, 1/0), 2009 (16/0, 2/0). Total-208/0, 13/0 (64/0, 3/0-Minn., 144/0, 10/0-GB).

- Ranks 15th in NFL history with 1,502 career points and ranks 16th in NFL history for career FGs made with 322.
- · Posted career-best 132 points in 2009.
- . Holds Vikings career record with 9 FGs of 50+ yards.
- Kicked in Super Bowl XXXII as a rookie free agent in 1997 for the Packers.

OFF THE FIELD Married to Sarah, the couple has two children; a son, Reece, and a daughter, Shave...Spends offseason in Orlando...Sarah was formerly a producer at WGBA-TV, an NBC affiliate in Green Bay...An avid golfer with a current USGA handicap at +0.4...Competed in a 2010 US Open Qualifier tournament in Orlando in May...Placed 9th and 10th in the Tahoe Celebrity golf tournament in 2006 and 2007 respectively...Went with family in May 2008 to witness Space Shuttle Discovery launch at Kennedy Space Center...Received the 'Professional Achievement Award' at the 1st annual Lee Remmel Sports Award Banquet, an honor presented to him in recognition of his outstanding 1997 rookie season...Enjoys speaking to school groups and other organizations, in particular church and youth groups, about the benefits of having a positive outlook and attitude...Was the honorary chairman - and participated in - the attempt by Special Olympics Wisconsin to break the world record for the largest group hug, conducted inside Lambeau Field in May of 2001; the effort fell 28 persons shy of the existing mark...Scored his 1st hole-in-one in 2004 at a course in Orlando, Fla....Played in 3 Canadian Tour golf events (2 in Austin, TX, and 1 in Stockton, CA) in 2005 through a Golf Channel exemption; network produced a feature story on him, having him wear a microphone during his rounds...Cousin, Michael Orr, was a member of the 1992 and 1996 U.S. Olympic cycling team.

HONORS Vikings 2008 and 2009 Special Teams MVP as voted by teammates...Named to Football Digest 2nd-Team All-Pro in 2003 and 2004...Named to USA Today All-Joe Team in 2004...NFC Special Teams Player of the Month December 2004, October 2004, September 2002...NFC Special Teams Player of the Week vs. NY Giants 12/28/08; vs. Carolina 9/17/06; at Houston 11/21/04; vs. Chicago 12/7/03; at Minnesota 12/17/00; vs. Philadelphia 9/17/00; at Detroit 12/7/98.

PRO Ranks 15th in NFL history with 1,502 career points and ranks 16th in NFL history with 322 career FGs made...Set Vikings records in 2008 with 3 game-winning FGs and 6 FGs of 50+ yards...Holds Vikings career record with 9 FGs of 50+ yards...Ranks 2nd in Vikings history with 7 game-winning FGs and has 16 career game-winners...Selected as Vikings special teams captain for 2008 and 2009...Connected on career-long 55-yard FG at Chicago (10/14/07) as time expired for a 34-31 win...Has hit 3 of the 6 longest FGs in Vikings history in only 4 seasons with the team...Threw 1st career TD on a fake FG vs. Carolina (9/17/06) on a 16-yard pass to TE Richard Owens, the 1st TD pass by a Vikings K in team history...In the OT period of the same game vs. Carolina, he kicked the game-winning FG and earned NFC Special Teams Player of the Week honors for his

performance...Became the 1st player since George Blanda in 1970 to throw a TD and kick the game-winning FG in a game... Made 4 game-winning FGs in the final minute of games in 2004, a pair of which beat the Vikings, to establish an NFL mark since the 1970 merger for single-season game winners...Set a Green Bay record by connecting on a pair of FGs of 50+ yards in a game at Atlanta (11/13/05)...Has been named NFC Special Teams Player of the Week 7 times in his career, including 2 times since joining the Vikings in 2006...Entered the NFL in 1997 as a rookie free agent with San Francisco, released during training camp and signed with Green Bay...Got his revenge on the 49ers when he scored 8 points in the NFC Championship game later that season to advance to Super Bowl XXXII.

2009 Scored career-best 132 points, tied for the 2nd-highest mark in team history...Named Vikings Special Teams MVP in a vote by teammates...Took over Vikings record for career 50+ yard FGs made with 9...Had a streak of 16 straight FGs made from game at St. Louis (10/11) to game vs. Cincinnati (12/13/), the longest streak of his career and the 4th-longest in Vikings history...His 92.9% (26-of-28) accuracy on FGs was the highest of his career ...Ranked 3rd in the NFL with 132 points...Played in 200th career game at Green Bay (11/1) in emotional return along with Brett Favre to Lambeau Field...Booted 31-yard game-winner vs. Baltimore (10/18) with 1:56 left to play, giving the Vikings the 33-31 advantage...The game-winner vs. Baltimore was the 7th of his Vikings career, tied for 2nd in team history...Booted a pair of 50+ yard FGs-52 yarders each vs. San Franciscso (9/27) and vs. Chicago (11/29).

LONG DISTANCE LONGWELL

Ryan Longwell's distance and accuracy have made him one of the NFL's all-time best clutch kickers and and have made a huge impact on the Vikings record book.

LONGEST FGs IN VIKINGS HISTORY

PLAYER, GAME	FG
Paul Edinger; vs. Green Bay, 10/23/05	56
Ryan Longwell; at Chicago, 10/14/07	55
Ryan Longwell; at Jacksonville, 11/23/08	54
Ryan Longwell; vs. Green Bay, 11/9/08	54
Jan Stenerud; vs. Atlanta, 9/16/84	54
Paul Edinger; vs. Chicago, 1/1/06	54
MOST 50+ YARD FGs IN A SEASON BY A VIKING	
PLAYER, SEASON	50+ FGs
Ryan Longwell, 2008	
Paul Edinger, 2005	3
Faud Reveiz, 1992	
Jan Stenerus, 1984	3
MOST 50+ YARD FGs IN A CAREER BY VIKINGS	
PLAYER, SEASONS	50+ FGs
Ryan Longwell, 2006-08	
Faud Reveiz, 1990-95	8
NFL CAREER 50+ YARD FG PERCENTAGE	
,	0+ FG %
Jeff Wilkins, 1994-2007	
Josh Brown, 2003-09	
Ryan Longwell, 1997-2009 61.1%	(22-36)

2008 Named Vikings Special Teams MVP in a vote by teammates...Vikings special teams captain for season...Had one of the
top seasons by a kicker in Vikings history, setting team records
for game-winning FGs (3) and making FGs of 50+ yards (6)...
Moved to 22nd in NFL history in career scoring (1,370 points)
and moved 21st place with 296 career FGs made...Named NFC
Special Teams Player of the Week vs. NY Giants (12/28)...His
127 points are the most by a Viking since Gary Anderson's 164
in 1998 and the 127 ranks 4th in team history...Tied for 7th in
the NFL in scoring...Sealed NFC North title for the Vikings with
a 50-yard game-winning FG vs. NY Giants (12/28) in the regularseason finale as time expired....Played in 11th career playoff game
in Wild Card matchup vs. Philadelphia (1/4/09).

2007 Hit 20-of-24 FGs for the season, his only misses were from 52, 53 and 57 yards and had a 48-yarder blocked... Connected on career-long 55-yard game-winning FG at Chicago (10/14) in a 34-31 win...His 99 points were his highest total in 3 seasons...Had a pair of successful onside kicks during the season, including the 1st in Vikings history in the 1st quarter of a game vs. Philadelphia (10/28), and vs. Washington (12/23) on NBC Sunday Night Football...Broke the 1,200-point career scoring mark vs. Oakland (11/18)...Had season-high 3 FGs in game vs. Green Bay (9/30) and vs. Philadelphia (10/28)...Made 10-of-11 FGs from 40-49 yards on the season, the 2nd-most 40-49 yarders of his career behind the 13 he booted in 2000...Registerd 9 touchbacks on kickoffs.

2006 Made his debut with the Vikings and led the team in scoring with 90 points...Threw 1st career TD pass vs. Carolina (9/17) when he completed a 16-vard TD pass to TE Richard Owens on a fake FG, the 1st TD pass by a K in Vikings history...The TD pass tied the game 13-13 with 7:48 left to play in the game before going to OT when he kicked the game-winner...Kicked a pair of consecutive game-winning FGs in his opening 2 games with the Vikings, hitting a 31-yarder with 1:00 to play in the season opener at Washington (9/11) on Monday Night Football and connecting on a 19-yarder in OT vs. Carolina (9/17)...Earned NFC Special Teams Player of the Week honors for his performance vs. Carolina (9/17)...Became only the 2nd player in NFL history, joining George Blanda, to throw a TD pass and kick a game-winning FG in the same contest...Connected on 21 of his 25 FG attempts, his only misses coming from 46 yards and longer...Only missed a FG of 49 yards and had a 51-yarder blocked in the Metrodome, his 1st season kicking indoors.

2005 Etched his name in the Green Bay record book by connecting on a pair of 50-yard FGs at Atlanta (11/13)...Ranked 2nd in team history by connecting on a career-high 4 FGs of 50+yards, trailing only Chris Jacke's 6 in 1993...Hit a FG for the 15th consecutive game vs. Tampa Bay (9/25), breaking his own team record of 14 straight games in 1997-98, but the streak ended at 15 as he didn't have a FG attempt the following week...Had a streak of 156 consecutive PATs snapped in game vs. Tampa Bay (9/25), setting a new Packers mark and what was the 4th-longest active streak in the NFL...Led Green Bay in scoring for 9th straight year... Scored in all 16 games for the 9th straight year, keeping his scoring streak alive at 144 games, every game in his career.

2004 Ranked 2nd in NFC with 120 points and led Green Bay for a team-record 8th consecutive season (breaking tie with Hutson, 1939-45)...Made all 48 PATs, extending his streak of successful PATs to a team-record 153, dating back to 12/23/01; broke Chris Jacke's club mark of 134 (set from 1990-94) in Monday Night victory over St. Louis (11/29)...Named NFC Special Teams Player of the Month in October and December, and NFC Special Teams Player of the Week once...A 2nd-team All-Pro honoree by Football Digest, he also landed on the USA Today All-Joe Team as a player who is "overlooked and underappreciated"... Was the NFC Special Teams Player of the Month for October, when he was 7-of-7 on FGs, including a pair from beyond 50 yards, as well as 16-of-16 on PATs...Earned NFC Special Teams Player of the Month in December, when he converted 8-of-9 FGs, including a pair of game-winning kicks to help Green Bay capture a 3rd straight NFC North title...Hit 4 game-winning FGs as time expired on the season, the most by a player in a season since the 1970 AFL-NFL merger...Made 2 of his 4 game-winners against

LONGWELL LIGHTS IT UP

One of the most accurate kickers in the NFL since entering the League as an unheralded rookie free agent in 1997, Ryan Longwell has left a lasting impression on the record book.

NFL FIELD GOALS SINCE 1997
PLAYER FGs
Matt Stover
Jason Elam
Ryan Longwell
NFL SCORING SINCE 1997
PLAYER POINTS
Jason Elam
Ryan Longwell
NFL CAREER FG PERCENTAGE LEADERS (300+ ATTEMPTS)
PLAYER % (FGM/FGA)
Matt Stover
Ryan Longwell

the Vikings...Converted a late 39-yarder to tie the Texans 13-13 and made 3-of-4 F6s on the day...Nailed a 53-yarder at the end of the 1st half of Monday Night game vs. Tennessee (10/11), the 2nd-longest of his career...Played Minnesota in NFC Wild Card playoff (1/9/05) and converted a 43-yard FG for Green Bay's opening points...Tied the longest postseason scoring streak in team history at 10 games, a mark previously held by Jacke, vs. Minnesota in Wild Card game and hit his 15th career playoff FG, to tie Jacke for tops in team history.

2003 Connected on a career-best 88.5% of his FGs, going 23-of-26, including 100% inside 40 yards (16/16)...Ranked 4th in the NFL at 88.5%, but led kickers with outdoor homes...Perfect on a career-high 51 PAT attempts...His 120 points gave him 844 for his career, topping the 823 of the legendary Don Hutson...Did not have either a field goal or extra point attempt blocked for the 1st time in his career...Voted a team captain by teammates for the playoffs...During the postseason, made 3-of-4 on FGs and 5-of-5 on PATs...A 2nd-Team All-Pro selection by Football Digest...Was named NFC Special Teams Player of the Week for his role in the Packers' come-from-behind victory over Chicago (12/7) as he enjoyed season highs in both points (14) and FGs (4), he scored 13 of the Packers' opening 19 points to help overcome the hole as the team then pulled away in an eventual 34-21 win...With a host of family and friends on hand at San Diego (12/14), he tied Hutson's all-time scoring mark (823) with a 2nd-quarter PAT, then broke the record with a 4th-quarter PAT...In 30-27 Sunday Night triumph at Minnesota (11/2), connected on 3-of-3 FGs, including a 27-yarder with 2:37 left that provided the eventual winning points...Hit on 2-of-3 FGs from 38 and 37 yards vs. San Francisco (11/23) as the 37-yarder gave him the team record for career FGs, topping Jacke's mark of 173...Against Detroit (9/14), punted twice in quick-kick situations, a 28-yarder to the Lions' 5 and a 30-yarder at Tampa Bay (11/16).

2002 Alternate to the NFC Pro Bowl squad, he compiled 128 points...Made a personal-best 14 FGs in a row (3 shy of the team record) before missing on his 2nd attempt at rainy San Francisco (12/15)...Earned NFC Special Teams Player of the Month for September, hitting 9-of-10 FG attempts and scoring 39 points over the opening 4 games; opening-month success included a pair of 13-point efforts, a game-winner against Atlanta and a crucial, late field goal at Detroit (9/22)...Hit the 5th game-winning kick of his NFL career, a 34-yarder in OT of 37-34 win vs. Atlanta (9/8) in season opener...In win at Detroit (9/22), nailed FGs from 46, 34 and 47...Scored 16 points (1 shy of his career best) with 4 FGs and 4 PATs in 40-14 win over Detroit (Nov. 10)...Made FGs of 33 and 19 yards in 26-22, come-from-behind victory over Minnesota (12/8).

2001 Became only the 6th player in Packers history to reach 500 points, in Monday Night victory vs. Washington (9/24), connecting on all 3 FG attempts plus 4 PATs...Tied team record

with a 54-yard FG just before halftime at Tennessee (12/16)... Made 2 vital FGs in NFC Wild Card playoff win over San Francisco (1/13/02), a 26-yarder midway through the 3rd quarter, that gave Green Bay a 9-7 lead, and a 45 yarder with 7:00 remaining, put the Packers on top 18-15 in a 25-15 win.

2000 Made 33 FGs to tie the Packer single-season record, set by Chester Marcol in 1972...His 86.84% success rate ranked 3rd in club annals, just under his own benchmark of 87,88%, achieved in 1998...Earned All-NFC recognition from Football News...Made all 32 PATs...His 131 points led NFC kickers and ranked 2nd in the NFL behind Matt Stover (135)...Became the 1st Packer to lead the NFC since Marcol in 1974...Set a team single-season mark for most points, no TDs, surpassing the 128 jointly held by Marcol (1972), Jacke (1993) and himself (1998)...Punted once for 30 yards in a quick-kick situation out of FG formation...In win at Arizona (9/24), scored a career-high 17 points; tied a team record with 5 FGs on 5-of-5 day...Registered 1st career game-winning FG to beat Philadelphia (9/17), a 38-yarder with :03 remaining, scoring all the points in a 6-3 win en route to NFC Special Teams Player of the Week honors...Hit a 35-varder with :54 left to notch a 31-28 win over San Francisco (10/15)...His 3rd game-winner came in season finale vs. Tampa Bay (12/24), a 22-yarder in overtime for a 17-14 triumph...Had his 6th 4-FG game in 33-28, upset victory at Minnesota (12/17), garnering NFC Special Teams Player of the Week.

1999 Finished with 113 points to lead the team in scoring and become the 1st player in club history to record 3 straight 100-point seasons...Earned NFC Special Teams Player of the Week for the 1st time after making a season-high 4 FGs (42, 49, 38, 43) in a 26-23 win over Tampa Bay (10/10); 3-of-4 either tied the game or gave his club the lead; scored a season-high 14 points in the win...Connected on all 4 FG attempts in gusty winds vs. Detroit (11/21), contributing to a 26-17 victory...Nailed a 50-yarder at Denver (10/17)...Converted a career-best 7 PATs in season finale vs. Arizona (1/2/00), 1 shy of Don Chandler's team mark...Punted vs. Detroit (11/21), when Aguiar was not able to finish contest; his 19-yard effort landed inside the 20.

1998 Was the NFL's 4th-leading scorer among kickers with 128 points, 2nd in the NFC to Minnesota's Gary Anderson...Enjoyed 87.88% (29-of-33) on FG tries – the 2nd-best single-season percentage in team annals, behind only Jan Stenerud's 91.67% (22-of-24) in 1981...Became only 3rd Packer with back-to-back 100-point seasons, joining Hutson (1942-43) and Paul Hornung (1960-61)...Began season a perfect 12-of-12 on FGs, the best

start in team history until he missed a 51-yarder at Pittsburgh (11/9)...Booted at least 1 FG in a team-record 14 consecutive games (8 in 1997, 6 in 1998), breaking the previous mark of 12; snapped the string without an attempt vs. Baltimore (10/25).

1997 Led team and ranked 3rd in NFC scoring with 120 points, the 2nd-highest rookie total in team annals...Of his 6 misses, 2 were blocked and 2 hit the uprights...Had 29-of-89 regular-season kickoffs reach the end zone, including 11 touchbacks (12.4 percent), as the Packers finished 3rd in NFL kickoff coverage...Turned in a stellar performance in the playoffs, hitting 6-of-7 FG attempts (85.7 percent) and 6-of-6 PAT tries, to lead the NFL's kickers in postseason scoring with 24 points...Was 3-of-3 on PATs and converted a 27-yard FG attempt in Super Bowl XXXII vs. Denver (1/25/98)...Connected on 3-of-4 FG tries in NFC Championship victory at San Francisco (1/11)...Earned a roster spot after Brett Conway suffered a quadriceps injury in pregame warmups at Oakland (8/8) in preseason action, making it necessary for the Packers to keep a 2nd kicker into the regular season...Originally signed by San Francisco as an undrafted free agent on 4/28/97, he was waived by the Niners 7/9/97 and claimed the next day by Green Bay.

COLLEGE A 4-year letterwinner (1993-96) at California, acting as both the punter and placekicker during his final 3 seasons... Was successful on 32-of-56 FG attempts and 81-of-85 PAT tries (including Aloha Bowl)...Had a 41.9-yard career punting average at Cal (including bowl games), good for 3rd place (tie) in Golden Bears' annals...As a senior, earned 1st-Team All-Pac 10 Conference honors as a punter and was voted 2nd-Team All-Pac-10 as a placekicker...Ranked 9th in the NCAA in 1996 with a 45.2-yard average on punts, the 2nd-best mark in Cal history... Booted a season-long, 72-yard punt against Navy in the Aloha Bowl...Was a Golden Bears tri-captain during the '96 campaign.

PREP Highly-rated kicking prospect coming out of Bend (OR) High... A 3-year letterman in football where he was All-Conference as a junior and senior...Served as backup OB as a senior...Was a standout 3rd baseman where he garnered all-conference honors as a junior and senior.

ESKIMOS WERE NFL'S FIRST FORAY IN MINNESOTA

The Vikings embark on their 50th season in 2010 but owe a debt to the forerunners of pro football in Minnesota that dates back to the roaring 20s. Early semi-pro football clubs played throughout the state and the Twin Cities was a hotbed of football action featuring teams as diverse as the St. Paul Ideals to the established Minneapolis Marines, who evolved into the Minneapolis Red Jackets by the end of the 20s. The most famous team was the Duluth Eskimos with Hall of Famer Ernie Nevers.

The original pro franchise in northern Minnesota, the Duluth Kelleys, a name derived from their primary sponsor and outfitter Kelley Hardware Store. The team floundered from 1923-25 before changing ownership when local Duluth businessman Ole Haugsrud, a 23-year-old entrepreneur who jumped at the chance to be involved in pro football ownership. Haugsrud used his high school connection from Superior, WI, to Stanford All-America fullback Ernie Nevers, the hero of the 1925 Rose Bowl, to put Duluth on the sports map.

Haugsrud convinced Nevers, who was pitching for the St. Louis Browns, to leave pro baseball behind and compete in pro football to push NY Yankees star Red Grange as the biggest box-office draw in the fledgling NFL. Haugsrud knew to market his team around its

star, renaming the team Ernie Nevers' Duluth Eskimos. The other NFL owners, eager to get fans in the stands of their growing game, were happy to schedule the Eskimos but not as excited to travel to Duluth. Thus, the Eskimos were designated as a "road team" travelling to such locales as Canton, Providence, Hartford and New York. The Eskimos took to the rails, traveling feverishly and playing 29 games in just under 17 weeks, including games in 5 cities in 8 days.

The appeal of Nevers, who was playing for the unheard-of salary of \$50,000 for the 1926 and '27 campaigns, helped the home teams draw crowds they had previously only dreamed of Ultimately, the \$3,000-\$4,000 paydays the Eskimos were taking in from games was not enough to keep the team afloat. After the 1927 season Nevers returned to Stanford as an assistant coach, the team suspended operations and remained dormant until Haugsrud sold his franchise to East Coast investors who wanted teams in larger population centers. As part of his sale agreement, Haugsrud had a stipulation in the deal that if an NFL franchise returned to Minnesota that he would have first rights to buy into the team. Haugsrud did not let the NFL owners forget the agreement and in 1960 purchased 10% of the expansion Vikings for \$60,000. Haugsrud was a Vikings director until his death in 1976.



Early NFL star Ernie Nevers

LONGWELL'S GAME WINNERS			
DATE	FG	TIME	FINAL
12/27/98 @ Detroit	50	9:49	16-13
9/17/00 vs. Philadelphia	38	0:03	6-3
10/15/00 vs. San Francisco	35	0:54	31-28
12/24/00 vs. Tampa Bay	22	6:31 OT	17-14
11/14/04 vs. Minnesota	33	0:00	34-31
11/21/04 @ Houston	46	0:00	16-13
12/12/04 vs. Detroit	23	0:02	16-13
12/24/04 @ Minnesota	29	0:00	34-31
12/11/05 vs. Detroit	28	5:17 OT	16-13
9/11/06 @ Washington	31	1:00	19-16
9/17/06 vs. Carolina	19	7:25 OT	16-13
10/14/07 @ Chicago	55	0:00	34-31
10/6/08 @ New Orleans	30	0:13	30-27
10/12/08 vs. Detroit	38	0:09	12-10
12/28/08 vs. NY Giants	50	0:00	20-19
10/18/09 vs. Baltimore	31	1:56	33-31

NFC SPEC	IAL TEAMS PLAY	ER OF	THE W	EEK HO	NORS
		PAT	FG	PTS	FGs (missed)
10/10/99	vs. Tampa Bay	2-2	4-5	14	42,49,38,43(45)
9/17/00	vs. Philadelphia	0-0	2-3	6	(40), 37, 38
12/17/00	@Minnesota	3-3	4-4	15	34, 35, 43, 36
12/7/03	vs. Chicago	2-2	4-4	14	24, 38, 35, 45
11/21/04	@Houston	1-1	3-4	10	(49), 23,39, 46
9/17/06	vs. Carolina	1-1	3-4	10	26, 22, (51B), 19
12/28/08	vs. NY Giants	2-2	2-2	8	48, 50

LONGWELL'S 50 YARDERS (22)		
DATE	FG	FINAL
9/2/97@ Detroit	50	W 20-10
10/17/99@ Denver	50	L 10-31
10/8/00@ Detroit	51	L 24-31
10/29/00@ Miami	51	L 20-28
11/12/00@ Tampa Bay	52	L 15-20
12/16/01@ Tennessee	54	L 20-26
10/5/03vs. Kansas City	50	L 34-40
10/11/04@ Tennessee	53	L 27-48
10/17/04@ Detroit	50	W 38-10
9/11/05@ Detroit	50	L 3-17
10/23/05@ Minnesota	53	L 20-23
11/13/05@ Atlanta	. 53, 51	W 33-25
10/14/07@ Chicago	55	W 34-31
9/14/08vs. Indianapolis	53	L 15-18
10/6/08@ New Orleans	53	W 30-27
11/9/08vs. Green Bay	54	W 28-27
11/12/08@ Jacksonville	54	W 30-12
12/7/08@ Detroit	50	W 20-16
12/28/08vs. NY Giants	50	W 20-19
9/27/09 vs. San Francisco	52	W 27-24
11/29/09vs. Chicago	52	W 36-10

NFC SPECIAL TEAMS PLAYER OF THE MONTH HONORS

September 2002 October 2004 December 2004

AMONG LEAGUE LEADERS

Ryan Longwell enters his 14th NFL season in 2010 and continues to climb the rankings among the NFL's all-time best kickers.

NFL CAREER FGS MADE PLAYER FGs 1. Morten Andersen 565

CLUTCH KICKING

Ryan Longwell is closing in on the Vikings record for career game-winning kicks in only his 5th season with the team in 2010. Fred Cox holds the mark but kicked from 1963-77.

VIKINGS CAREER GAME-WINNING FGS
PLAYER GAME WINNERS
1. Fred Cox
2. Ryan Longwell
3. Fuad Reveiz
VIKINGS GAME-WINNING FGS IN A SEASON
PLAYER GAME WINNERS
1t. Ryan Longwell, 2008
1t. Paul Edinger, 2005
1t Benny Bicardo 1983

Points of Interest

Ryan Longwell's 1,502 points rank 15th in NFL history as he enters the 2010 season.

NFL CAREER POINTS PI AYFR 9. Jon Kasay 1,731

FINE FROM FIFTY

Ryan Longwell ranks among the NFL all-time leaders in 50-yard FG accuracy at 61.1% and his 22 long-range FGs are tied for 8th in NFL history entering 2010.

PLAYER 50+ FGs 1. Jason Hanson 42 (42-79) 2. Morten Andersen 40 (40-84)
2. Morten Andersen
3. Jason Elam
4. John Kasay
5. Jeff Wilkins
6t. Josh Brown
6t. Sebastian Janikowski
8t. Ryan Longwell
8t. Nick Lowery

LONGWELL'S NFL TOTAL		SCORING								
Year GP	FG	FGA	Pct	Lg	Blk	ХP	XPA	Pct	Blk	Pts
1997 (GB) 16	24	30	80.0	50	2	48	48	1.00	0	120
Playoffs3	6	7	85.7	43	0	6	6	1.00	0	24
1998 (GB)16	29	33	87.9	45	0	41	43	95.3	1	128
Playoffs1	2	3	66.7	37	0	3	3	1.00	0	9
1999 (GB)16	25	30	83.3	50	3	38	38	1.00	0	113
2000 (GB) 16	33	38	86.8	52	1	32	32	1.00	0	131
2001 (GB) 16	20	31	64.5	54	1	44	45	97.8	1	104
Playoffs2	3	3	100.0	45	0	3	4	75.0	0	12
2002 (GB) 16	28	34	82.4	49	1	44	44	1.00	0	128
Playoffs1	0	2	0.00		0	1	1	1.00	0	1
2003 (GB) 16	23	26	88.5	50	0	51	51	1.00	0	120
Playoffs2	3	4	.750	31	0	5	5	1.00	0	14
2004 (GB) 16	24	28	85.7	53	0	48	48	1.00	0	120
Playoffs 1	1	2	50.0	43	0	2	2	1.00	0	5
2005 (GB) 16	20	27	74.1	53	1	30	31	96.7	0	90
2006 (Minn)16	21	25	84.0	49	1	27	28	96.4	0	90
2007 (Minn)16	20	24	83.3	55	1	39	40	97.5	0	99
2008 (Minn)16	29	34	85.2	54	2	40	40	1.00	0	127
Playoffs 1	0	0	0.0		0	2	2	1.00	0	2
2009 (Minn)16	26	28	92.9	52	1	54	55	98.2	1	132
Playoffs2	2	2	100.0	28	0	4	4	100.0	0	14
Totals 208	322	388	83.0	55	12	536	543	98.7	3	1,502
Playoffs13	17	23	73.9	45	0	26	27	96.8	0	81
•										
		LD GOALS								
Year 1-19	Pct	20-29	Pct	30-39	Pct	40-49	Pct	50+	Pct	
1997 (GB)4/4	100.0	7/8	87.5	10/13	76.9	2/4	50.0	1/1	100.0	
Playoffs1/1	100.0	3/3	100.0	1/1	100.0	1/2	50.0	0/0	0.0	
1998 (GB)1/1	100.0	6/6	100.0	13/15	86.7	9/10	90.0	0/1	0.0	
Playoffs0/0	0.0	1/1	100.0	1/1	100.0	0/0	0.0	0/1	0.0	
1999 (GB)0/0	0.0	8/9	88.9	8/9	88.9	8/10	80.0	1/2	50.0	
2000 (GB)0/0	0.0	7/8	87.5	10/10	100.0	13/15	86.7	3/5	60.0	
2001 (GB)0/0	0.0	3/4	75.0	9/10	90.0	7/14	50.0	1/3	33.3	
Playoffs0/0	0.0	2/2	100.0	0/0	0.0	7/1	<i>100.0</i>	0/0	0.0	
2002 (GB)1/1	100.0	8/9	88.9	12/13	92.3	7/10	70.0	0/1	0.0	
Playoffs0/0	<i>0.0</i> 0.0	0/0	<i>100.0</i> 100.0	<i>0/0</i> 11/11	<i>0.0</i> 100.0	<i>0/2</i> 6/9	<i>0.0</i> 66.7	0/0	0.0	
2003 (GB)0/0	0.0 0.0	5/5 <i>2/2</i>	100.0 100.0	1//1	100.0 100.0	0/9	0.0	1/1 <i>0/0</i>	100.0 <i>0.0</i>	
<i>Playoffs</i>	0.0	8/8	100.0	8/9	88.9	6/8	75.0	2/3	66.7	
Playoffs0/0	0.0	0/1	0.0	0/0	0.0	1/1	100.0	0/0	0.0	
2005 (GB)0/0	100.0	7/7	100.0	6/10	60.0	3/5	60.0	4/5	80.0	
2006 (Minn)2/2	100.0	7/7	100.0	8/8	100.0	4/6	66.7	0/2	0.0	
2007 (Minn)0/0	0.0	3/3	100.0	6/6	100.0	10/11	90.9	1/4	25.0	
2008 (Minn)0/0	0.0	10/10	100.0	7/9	77.7	6/9	66.6	6/6	100.0	
Playoffs0/0	0.0	0/0	0.0	0/0	0.0	0/0	0.0	0/0	0.0	
2009 (Minn)1/1	100.0	10/10	100.0	5/6	83.3	8/9	88.8	2/2	100.0	
Playoffs0/0	0.0	2/2	100.0	0/0	0.0	0/0	0.0	0/0	0.0	
Totals 9/9	100.0	89/94	94.7	113/129	87.6	89/120	74.2	22/36	61.1	
Playoffs 1/1	100.0	10/11	90.9	3/3	100.0	3/7	42.8	0/1	0.0	
,,	-	-, - ,		-,-		-,-	***	-/ -		
SINGLE-GAME CAREER H										
FG Attempts										
FG Made				idianapolis,	9/14/08					
Long FG										
PAT Attempts										
PAT Made	7 vs Ar	izona 1/2/	nn vs Nev	w Orleans	10/9/05					

FG Attempts	6vs. Indianapolis, 9/14/08
FG Made	5vs. Arizona, 9/24/00; vs. Indianapolis, 9/14/08
Long FG	55@ Chicago, 10/14/07
PAT Attempts	7vs. Arizona, 1/2/00; vs. New Orleans, 10/9/05
PAT Made	7vs. Arizona, 1/2/00; vs. New Orleans, 10/9/05
Kickoff Touchbacks	25 times, last @ Carolina, 10/3/05
Points	17vs. Arizona, 9/24/00
Punts	2@ Tampa Bay, 11/16/03
Punting Yards	49@ Tampa Bay, 11/16/03
Long Punt	30@ Tampa Bay, 11/16/03
Punts inside the 20	2@ Tampa Bay, 11/16/03
Pass Attempts	1vs. Carolina, 9/17/06
Completions	1vs. Carolina, 9/17/06
Passing Yards	16vs. Carolina, 9/17/06
Passing TDs	1vs. Carolina, 9/17/06 (16 yards to R. Owens)

LONGWELL'S CAREER GAME-BY-GAME	12/03 @Chicago	4-4	0-0	4	
1997 GREEN BAY PAT FG PTS FGs (missed)	12/10 Detroit	2-2	3-4	11	22, 27, (45), 45
9/1 Chicago 3-3 3-3 12 38, 36, 29	12/17 @Minnesota	3-3	4-4	15	34, 35, 43, 36
9/7 @Philadelphia 0-0 3-4 9 22, 18, 27,(28)	12/24 Tampa Bay	2-2	1-1	5	22
9/14 Miami 2-2 3-3 11 26, 24, 39	TOTALS	32/32		131	52lg
9/21 Minnesota 5-5 1-1 8 34		02,02	00,00		02.g
9/28 @Detroit 0-0 3-3 9 36, 19, 50	2001 GREEN BAY	PAT	FG	PTS	FGs (missed)
10/5 Tampa Bay 3-3 0-1 3 (47B)	9/9 @ Detroit	4-4	0-1	4	(48)
		4-4	3-3	13	
	9/24 Washington				28, 32, 30
10/27 @New England 4-4 0-0 4	9/30 Carolina	2-2	2-3	8	42, 46, (37)
11/2 Detroit 2-2 2-2 8 23, 44	10/7 @ Tampa Bay	1-1	1-1	4	35
11/9 St. Louis 2-2 1-1 5 44	10/14 Baltimore	4-4	1-2	7	33, 47
11/16 @Indianapolis 5-5 1-1 8 18	10/21 @ Minnesota	1-1	0-2	1	(51), (42)
11/23 Dallas 6-6 1-2 9 (34),32	11/4 Tampa Bay	3-3	0-1	3	(41)
12/1 @Minnesota 3-3 2-3 9 30, (35), 19	11/11 @ Chicago	2-2	2-2	8	40, 31
12/7 @Tampa Bay 2-2 1-2 5 (31B), 27	11/18 Atlanta	2-2	2-2	8	39, 45
12/14 @Carolina 4-4 1-1 7 31	11/22 @ Detroit	3-3	2-2	9	46, 39
12/20 Buffalo 4-4 1-2 7 (45), 35	12/3 @ Jacksonville	4-4	0-2	4	(52), (29B)
TOTALS 48/48 24/30 120 50lg	12/9 Chicago	2-2	1-2	5	(41), 27
PLAYOFFS	12/16 @Tennessee	2-2	2-2	8	33, 54
	12/10 @Tellilessee	3-4	1-2		
				6	39, (45)
1/11/98 @San Francisco 3-3 3-4 12 19, (47), 43, 25	12/30 Minnesota	3-3	1-1	6	24
1/25/98 Denver (SB XXXII) 3-3 1-1 6 27	1/6/02 @NY Giants	4-4	2-3	10	(45), 44, 43
	TOTALS	44-45	20-31	104	54lg
1998 GREEN BAY PAT FG PTS FGs (missed)	PLAYOFFS				
9/6 Detroit 5-5 1-1 8 32	1/13/02 San Francisco	2-3	2-2	8	26, 4
9/13 Tampa Bay 2-2 3-3 11 38, 27, 20	1/20 /02 @St. Louis	2-2	1-1	5	28
9/20 @Cinnicinati 1-1 2-2 7 30, 35					
9/27 @Carolina 4-5 1-1 7 41	2002 GREEN BAY	PAT	FG	PTS	FGs (missed)
10/5 Minnesota 3-3 1-1 6 40	9/08 Atlanta	4-4	3-4	13	28, (42), 42, 34
10/15 @Detroit 2-2 2-2 8 28, 40	9/15 @New Orleans	2-2	2-2	8	27, 36
10/25 Baltimore 4-4 0-0 4	9/22 @ Detroit	4-4	3-3	13	46. 34. 47
			1-1		-, - ,
		2-2		5	30
11/09 @Pittsburgh	10/7 @ Chicago	4-4	2-5	10	49, (28), (36), 35, (50)
11/15 @NY Giants 4-4 3-5 13 (39), 39, 24, 31, (48)	10/13 @New England	4-4	0-1	4	(42)
11/22 @Minnesota 2-2 0-0 2	10/20 Washington	3-3	3-3	12	36, 41, 28
11/29 Philadelphia 3-3 1-1 6 33	11/04 Miami	3-3	1-1	6	27
12/07 @Tampa Bay 1-1 3-3 10 33, 36, 35	11/10 Detroit	4-4	4-4	16	30, 40, 36, 33
12/13 Chicago 2-2 4-4 14 35, 43, 40, 24	11/17 @ Minnesota	3-3	0-0	3	
12/20 Tennessee 3-3 3-3 12 38, 40, 40	11/24 @Tampa Bay	1-1	0-0	1	
12/20 Tennessee 3-3 3-3 12 38, 40, 40					
					21. 31. 27
12/27 @Chicago 1-2 1-2 4 (39), 18	12/01 Chicago	3-3	3-3	12	21, 31, 27 33, 19
12/27 @Chicago 1-2 1-2 4 (39), 18 TOTALS 41/43 29/33 128 45lg	12/01 Chicago 12/08 Minnesota	3-3 2-2	3-3 2-2	12 8	33, 19
12/27 @Chicago 1-2 1-2 4 (39), 18 TOTALS 41/43 29/33 128 45Ig PLAYOFFS	12/01 Chicago 12/08 Minnesota 12/15 @ San Francisco	3-3 2-2 2-2	3-3 2-2 2-3	12 8 8	33, 19 48, (42), 33
12/27 @Chicago 1-2 1-2 4 (39), 18 TOTALS 41/43 29/33 128 45lg	12/01 Chicago 12/08 Minnesota 12/15 @ San Francisco 12/22 Buffalo	3-3 2-2 2-2 1-1	3-3 2-2 2-3 1-1	12 8 8 4	33, 19 48, (42), 33 33
12/27 @Chicago 1-2 1-2 4 (39), 18 TOTALS 41/43 29/33 128 45Ig PLAYOFFS 1/3/99 @San Francisco 3-3 2-3 9 23, (50),37	12/01 Chicago 12/08 Minnesota 12/15 @ San Francisco 12/22 Buffalo 12/29 @NY Jets	3-3 2-2 2-2 1-1 2-2	3-3 2-2 2-3 1-1 1-1	12 8 8 4 5	33, 19 48, (42), 33 33 23
12/27 @Chicago 1-2 1-2 4 (39), 18 TOTALS 41/43 29/33 128 45lg PLAYOFFS 1/3/99 @San Francisco 3-3 2-3 9 23, (50),37 1999 GREEN BAY PAT FG PTS FGs (missed)	12/01 Chicago 12/08 Minnesota 12/15 @ San Francisco 12/22 Buffalo 12/29 @NY Jets TOTALS	3-3 2-2 2-2 1-1 2-2	3-3 2-2 2-3 1-1	12 8 8 4	33, 19 48, (42), 33 33
12/27 @Chicago 1-2 1-2 4 (39), 18 170TALS 41/43 29/33 128 45lg PLAYOFFS 1/3/99 @San Francisco 3-3 2-3 9 23, (50),37 1999 GREEN BAY PAT FG PTS FGs (missed) 9/12 Oakland 4-4 0-0 4	12/01 Chicago 12/08 Minnesota 12/15 @ San Francisco 12/22 Buffalo 12/29 @NY Jets TOTALS PLAYOFFS	3-3 2-2 2-2 1-1 2-2 44-44	3-3 2-2 2-3 1-1 1-1 28-34	12 8 8 4 5 128	33, 19 48, (42), 33 33 23 49 lg
12/27 @Chicago 1-2 1-2 4 (39), 18 10TALS 41/43 29/33 128 45Ig PLAYOFFS 1/3/99 @San Francisco 3-3 2-3 9 23, (50),37 1999 GREEN BAY PAT FG PTS FGs (missed) 9/12 Oakland 4-4 0-0 4 9/19 @Detroit 1-1 2-2 7 45, 24	12/01 Chicago 12/08 Minnesota 12/15 @ San Francisco 12/22 Buffalo 12/29 @NY Jets TOTALS	3-3 2-2 2-2 1-1 2-2	3-3 2-2 2-3 1-1 1-1	12 8 8 4 5	33, 19 48, (42), 33 33 23
12/27 @Chicago 1-2 1-2 4 (39), 18 170TALS 41/43 29/33 128 45lg PLAYOFFS 1/3/99 @San Francisco 3-3 2-3 9 23, (50),37 1999 GREEN BAY PAT FG PTS FGs (missed) 9/12 Oakland 4-4 0-0 4	12/01 Chicago 12/08 Minnesota 12/15 @ San Francisco 12/22 Buffalo 12/29 @NY Jets TOTALS PLAYOFFS	3-3 2-2 2-2 1-1 2-2 44-44	3-3 2-2 2-3 1-1 1-1 28-34 0-2	12 8 8 4 5 128	33, 19 48, (42), 33 33 23 49lg (47), (44)
12/27 @Chicago 1-2 1-2 4 (39), 18 10TALS 41/43 29/33 128 45Ig PLAYOFFS 1/3/99 @San Francisco 3-3 2-3 9 23, (50),37 1999 GREEN BAY PAT FG PTS FGs (missed) 9/12 Oakland 4-4 0-0 4 9/19 @Detroit 1-1 2-2 7 45, 24	12/01 Chicago 12/08 Minnesota 12/15 @ San Francisco 12/22 Buffalo 12/29 @NY Jets TOTALS PLAYOFFS	3-3 2-2 2-2 1-1 2-2 44-44	3-3 2-2 2-3 1-1 1-1 28-34	12 8 8 4 5 128	33, 19 48, (42), 33 33 23 49 lg
12/27 @Chicago 1-2 1-2 4 (39), 18 TOTALS 41/43 29/33 128 45Ig PLAYOFFS 1/3/99 @San Francisco 3-3 2-3 9 23, (50),37 1999 GREEN BAY PAT PAT FG PTS FGs (missed) 9/12 Oakland 4-4 0-0 4 9/19 @Detroit 1-1 2-2 7 45, 24 9/26 Minnesota 2-2 3-3 11 28, 35, 34 10/10 Tampa Bay 2-2 4-5 14 42, 49, 38, 43, (45) 10/17 @Denver 1-1 1-1 4 50	12/01 Chicago 12/08 Minnesota 12/15 @ San Francisco 12/22 Buffalo 12/29 @NY Jets TOTALS PLAYOFFS 1/4/03 Atlanta	3-3 2-2 2-2 1-1 2-2 44-44	3-3 2-2 2-3 1-1 1-1 28-34 0-2	12 8 8 4 5 128	33, 19 48, (42), 33 33 23 49lg (47), (44)
12/27 @Chicago 1-2 1-2 4 (39), 18 TOTALS 41/43 29/33 128 45Ig PLAYOFFS 1/3/99 @San Francisco 3-3 2-3 9 23, (50),37 1999 @REEN BAY PAT FG FG FGs (missed) 9/12 Oakland 4-4 0-0 4 9/19 @Detroit 1-1 2-2 7 45, 24 9/26 Minnesota 2-2 3-3 11 28, 35, 34 10/10 Tampa Bay 2-2 4-5 14 42, 98, 43, (45) 10/17 @Denver 1-1 1-1 4 50	12/01 Chicago 12/08 Minnesota 12/15 @ San Francisco 12/22 Buffalo 12/29 @NY Jets TOTALS PLAYOFFS 1/4/03 Atlanta 2003 GREEN BAY	3-3 2-2 2-2 1-1 2-2 44-44 1-1	3-3 2-2 2-3 1-1 1-1 28-34 0-2	12 8 8 4 5 128 1	33, 19 48, (42), 33 33 23 491g (47), (44) FGs (missed)
12/27 @Chicago 1-2 1-2 4 (39), 18 TOTALS 41/43 29/33 128 45lg PLAYOFFS 1/3/99 @San Francisco 3-3 2-3 9 23, (50),37 1999 GREEN BAY PAT FG PTS FGs (missed) 9/12 Oakland 4-4 0-0 4 9/19 @Detroit 1-1 2-2 7 45, 24 9/26 Minnesota 2-2 3-3 11 28, 35, 34 10/10 Tampa Bay 2-2 4-5 14 42, 49, 38, 43, (45) 10/17 @Denver 1-1 1-1 4 50	12/01 Chicago 12/08 Minnesota 12/15 @ San Francisco 12/29 Buffalo 12/29 @NY Jets TOTALS PLAYOFFS 1/4/03 Atlanta 2003 GREEN BAY 9/07 Minnesota	3-3 2-2 2-2 1-1 2-2 44-44 1-1 PAT 2-2	3-3 2-2 2-3 1-1 1-1 28-34 0-2 FG 1-1	12 8 8 4 5 128 1 PTS 5	33, 19 48, (42), 33 33 23 49lg (47), (44) FGs (missed) 27
12/27 @Chicago 1-2 1-2 4 (39), 18 TOTALS 41/43 29/33 128 45lg PLAYOFFS 1/3/99 @San Francisco 3-3 2-3 9 23, (50),37 1999 GREEN BAY PAT FG PS FGs (missed) 9/12 Oakland 4-4 0-0 4 9/19 @Detroit 1-1 2-2 7 45, 24 9/26 Minnesota 2-2 3-3 11 28, 35, 34 10/10 Tampa Bay 2-2 4-5 14 42, 49, 38, 43, (45) 10/17 @Denver 1-1 1-1 4 50 10/24 @San Diego 4-4 1-1 7 46 11/1 Seattle 1-1 0-1 1 (50B)	12/01 Chicago 12/08 Minnesota 12/15 @ San Francisco 12/22 Buffalo 12/29 @NY Jets TOTALS PLAYOFFS 1/4/03 Atlanta 2003 GREEN BAY 9/07 Minnesota 9/14 Detroit 9/21 @Arizona	3-3 2-2 2-2 1-1 2-2 44-44 1-1 PAT 2-2 4-4	3-3 2-2 2-3 1-1 1-1 28-34 0-2 FG 1-1 1-1	12 8 8 4 5 128 1 PTS 5 7	33, 19 48, (42), 33 33 23 49lg (47), (44) FGs (missed) 27 46
12/27 @Chicago	12/01 Chicago 12/08 Minnesota 12/15 @ San Francisco 12/22 Buffalo 12/29 @NY Jets TOTALS PLAYOFFS 1/4/03 Atlanta 2003 GREEN BAY 9/07 Minnesota 9/14 Detroit 9/21 @Arizona 9/29 @Chicago	3-3 2-2 2-2 1-1 2-2 44-44 1-1 PAT 2-2 4-4 1-1	3-3 2-2 2-3 1-1 1-1 28-34 0-2 FG 1-1 1-1 2-2	12 8 8 4 5 128 1 PTS 5 7	33, 19 48, (42), 33 33 23 49lg (47), (44) FGs (missed) 27 46 40, 40
12/27 @Chicago 1-2 1-2 4 (39), 18 TOTALS 41/43 29/33 128 45Ig PLAYOFFS 1/3/99 @San Francisco 3-3 2-3 9 23, (50),37 1999 GREEN BAY PAT PAT FG PTS FGs (missed) 9/12 Oakland 4-4 0-0 4 9/19 @Detroit 1-1 2-2 7 45, 24 9/26 Minnesota 2-2 3-3 11 28, 35, 34 10/10 Tampa Bay 2-2 4-5 14 42, 49, 38, 43, (45) 10/17 @Denver 1-1 1-1 4 50 10/14 @San Diego 4-4 1-1 7 46 11/1 Seattle 1-1 0-1 1 (50B) 11/14 @Dallas 1-1 2-3 7 38, (44B), 31	12/01 Chicago 12/08 Minnesota 12/15 @ San Francisco 12/29 @Infalo 12/29 @NY Jets TOTALS PLAYOFFS 1/4/03 Atlanta 2003 GREEN BAY 9/07 Minnesota 9/14 Detroit 9/21 @Arizona 9/29 @Chicago 10/05 Seattle	3-3 2-2 2-2 1-1 2-2 44-44 1-1 PAT 2-2 4-4 1-1 5-5 5-5	3-3 2-2 2-3 1-1 1-1 28-34 0-2 FG 1-1 1-1 2-2 1-1 0-0	12 8 8 4 5 128 1 PTS 5 7 7 8 5	33, 19 48, (42), 33 33 23 49lg (47), (44) FGs (missed) 27 46 40, 40 34
12/27 @Chicago	12/01 Chicago 12/08 Minnesota 12/15 @ San Francisco 12/22 @Uffalo 12/29 @NY Jets TOTALS PLAYOFFS 1/4/03 Atlanta 2003 GREEN BAY 9/07 Minnesota 9/14 Detroit 9/21 @Arizona 9/29 @Chicago 10/5 Seattle 10/12 Kansas City	3-3 2-2 2-2 1-1 2-2 44-44 1-1 PAT 2-2 4-4 1-1 5-5 5-5 4-4	3-3 2-2 2-3 1-1 1-1 28-34 0-2 FG 1-1 1-1 2-2 1-1 0-0 2-2	12 8 8 4 5 128 1 PTS 5 7 7 8 5 10	33, 19 48, (42), 33 33 23 49lg (47), (44) FGs (missed) 27 46 40, 40 34 50, 41
12/27 @Chicago	12/01 Chicago 12/08 Minnesota 12/15 @ San Francisco 12/22 Buffalo 12/29 @NY Jets TOTALS PLAYOFFS 1/4/03 Atlanta 2003 GREEN BAY 9/07 Minnesota 9/14 Detroit 9/21 @Arizona 9/29 @Chicago 10/5 Seattle 10/12 Kansas City 10/19 @St. Louis	3-3 2-2 2-2 1-1 2-2 44-44 1-1 PAT 2-2 4-4 1-1 5-5 5-5 4-4 3-3	3-3 2-2 2-3 1-1 1-1 28-34 0-2 FG 1-1 1-1 2-2 1-1 0-0 2-2 1-1	12 8 8 4 5 128 1 PTS 5 7 7 8 5 10 6	33, 19 48, (42), 33 33 23 49Ig (47), (44) F6s (missed) 27 46 40, 40 34 50, 41 33
12/27 @Chicago	12/01 Chicago 12/08 Minnesota 12/15 @ San Francisco 12/22 Buffalo 12/29 @NY Jets TOTALS PLAYOFFS 1/4/03 Atlanta 2003 GREEN BAY 9/07 Minnesota 9/14 Detroit 9/21 @Arizona 9/29 @Chicago 10/5 Seattle 10/12 Kansas City 10/19 @St. Louis 11/02 @Minnesota	3-3 2-2 2-2 1-1 2-2 44-44 1-1 5-5 5-5 4-4 3-3 3-3	3-3 2-2 2-3 1-1 1-1 28-34 0-2 FG 1-1 1-1 2-2 1-1 0-0 2-2 1-1 3-3	12 8 8 4 5 128 1 PTS 5 7 7 8 5 10 6 12	33, 19 48, (42), 33 33 23 49ig (47), (44) FGs (missed) 27 46 40, 40 34 50, 41 33 21, 43, 27
12/27 @Chicago	12/01 Chicago 12/08 Minnesota 12/15 @ San Francisco 12/29 @Infalo 12/29 @NY Jets TOTALS PLAYOFFS 1/4/03 Atlanta 2003 GREEN BAY 9/07 Minnesota 9/14 Detroit 9/21 @Arizona 9/29 @Chicago 10/5 Seattle 10/12 Kansas City 10/19 @St. Louis 11/10 @Minnesota 11/10 Philadelphia	3-3 2-2 2-2 1-1 2-2 44-44 1-1 5-5 5-5 4-4 3-3 3-3 2-2	3-3 2-2 2-3 1-1 1-1 28-34 0-2 FG 1-1 1-1 2-2 1-1 0-0 2-2 1-1 3-3 0-1	12 8 8 4 5 128 1 PTS 5 7 7 8 5 10 6 12 2	33, 19 48, (42), 33 33 23 49lg (47), (44) FGs (missed) 27 46 40, 40 34 50, 41 33 21, 43, 27 (45)
12/27 @Chicago	12/01 Chicago 12/08 Minnesota 12/15 @ San Francisco 12/22 Buffalo 12/29 @NY Jets TOTALS PLAYOFFS 1/4/03 Atlanta 2003 GREEN BAY 9/07 Minnesota 9/14 Detroit 9/14 Oetroit 9/21 @Arizona 9/29 @Chicago 10/5 Seattle 10/12 Kansas City 10/19 @St. Louis 11/02 @Minnesota 11/10 Philadelphia 11/16 @Tampa Bay	3-3 2-2 2-2 1-1 2-2 44-44 1-1 5-5 5-5 4-4 3-3 3-3 2-2 2-2	3-3 2-2 2-3 1-1 1-1 28-34 0-2 FG 1-1 1-1 2-2 1-1 0-0 2-2 1-1 3-3 0-1 2-2	12 8 8 4 5 128 1 PTS 5 7 7 8 5 10 6 12 2 8	33, 19 48, (42), 33 33 23 49lg (47), (44) F6s (missed) 27 46 40, 40 34 50, 41 33 21, 43, 27 (45) 31, 33
12/27 @Chicago	12/01 Chicago 12/08 Minnesota 12/15 @ San Francisco 12/29 @Infalo 12/29 @NY Jets TOTALS PLAYOFFS 1/4/03 Atlanta 2003 GREEN BAY 9/07 Minnesota 9/14 Detroit 9/21 @Arizona 9/29 @Chicago 10/5 Seattle 10/12 Kansas City 10/19 @St. Louis 11/10 @Minnesota 11/10 Philadelphia	3-3 2-2 2-2 1-1 2-2 44-44 1-1 5-5 5-5 4-4 3-3 3-3 2-2	3-3 2-2 2-3 1-1 1-1 28-34 0-2 FG 1-1 1-1 2-2 1-1 0-0 2-2 1-1 3-3 0-1	12 8 8 4 5 128 1 PTS 5 7 7 8 5 10 6 12 2	33, 19 48, (42), 33 33 23 49lg (47), (44) FGs (missed) 27 46 40, 40 34 50, 41 33 21, 43, 27 (45)
12/27 @Chicago	12/01 Chicago 12/08 Minnesota 12/15 @ San Francisco 12/22 Buffalo 12/29 @NY Jets TOTALS PLAYOFFS 1/4/03 Atlanta 2003 GREEN BAY 9/07 Minnesota 9/14 Detroit 9/14 Oetroit 9/21 @Arizona 9/29 @Chicago 10/5 Seattle 10/12 Kansas City 10/19 @St. Louis 11/02 @Minnesota 11/10 Philadelphia 11/16 @Tampa Bay	3-3 2-2 2-2 1-1 2-2 44-44 1-1 5-5 5-5 4-4 3-3 3-3 2-2 2-2 2-2	3-3 2-2 2-3 1-1 1-1 28-34 0-2 FG 1-1 1-1 2-2 1-1 0-0 2-2 1-1 3-3 0-1 2-2 2-3 0-0	12 8 8 4 5 128 1 PTS 5 7 7 8 5 10 6 12 2 8	33, 19 48, (42), 33 33 23 49lg (47), (44) FGs (missed) 27 46 40, 40 34 50, 41 33 21, 43, 27 (45) 31, 33 38, (49), 37
12/27 @Chicago	12/01 Chicago 12/08 Minnesota 12/15 @ San Francisco 12/22 Buffalo 12/29 @NY Jets TOTALS PLAYOFFS 1/4/03 Atlanta 2003 GREEN BAY 9/07 Minnesota 9/14 Detroit 9/14 Oetroit 10/12 Kansas City 10/19 @St. Louis 11/02 @Minnesota 11/10 Philadelphia 11/16 @Tampa Bay 11/23 San Francisco 11/27 @Detroit 12/17 Chicago	3-3 2-2 2-2 1-1 2-2 44-44 1-1 PAT 2-2 4-4 1-1 5-5 5-5 4-4 3-3 3-3 2-2 2-2 2-2 2-2 2-2	3-3 2-2 2-3 1-1 1-1 28-34 0-2 FG 1-1 1-1 2-2 1-1 0-0 2-2 1-1 3-3 0-1 2-2 2-3 0-0 4-4	12 8 8 4 5 128 1 PTS 5 7 7 8 5 10 6 12 2 8 8 2 14	33, 19 48, (42), 33 33 23 49lg (47), (44) F6s (missed) 27 46 40, 40 34 50, 41 33 21, 43, 27 (45) 31, 33
12/27 @Chicago	12/01 Chicago 12/08 Minnesota 12/15 @ San Francisco 12/22 Buffalo 12/29 @NY Jets TOTALS PLAYOFFS 1/4/03 Atlanta 2003 GREEN BAY 9/07 Minnesota 9/14 @Arizona 9/29 @Chicago 10/5 Seattle 10/12 Kansas City 10/19 @St. Louis 11/10 Philadelphia 11/16 @Tampa Bay 11/23 San Francisco 11/27 @Detroit 12/7 Chicago	3-3 2-2 2-2 1-1 2-2 44-44 1-1 5-5 5-5 4-4 3-3 3-3 2-2 2-2 2-2	3-3 2-2 2-3 1-1 1-1 28-34 0-2 FG 1-1 1-1 2-2 1-1 0-0 2-2 1-1 3-3 0-1 2-2 2-3 0-0	12 8 8 4 5 128 1 PTS 5 7 7 8 5 10 6 12 2 8 8 2	33, 19 48, (42), 33 33 23 49lg (47), (44) FGs (missed) 27 46 40, 40 34 50, 41 33 21, 43, 27 (45) 31, 33 38, (49), 37
12/27 @Chicago	12/01 Chicago 12/08 Minnesota 12/15 @ San Francisco 12/22 Buffalo 12/29 @NY Jets TOTALS PLAYOFFS 1/4/03 Atlanta 2003 GREEN BAY 9/07 Minnesota 9/14 Detroit 9/14 Oetroit 10/12 Kansas City 10/19 @St. Louis 11/02 @Minnesota 11/10 Philadelphia 11/16 @Tampa Bay 11/23 San Francisco 11/27 @Detroit 12/17 Chicago	3-3 2-2 2-2 1-1 2-2 44-44 1-1 PAT 2-2 4-4 1-1 5-5 5-5 4-4 3-3 3-3 2-2 2-2 2-2 2-2 2-2	3-3 2-2 2-3 1-1 1-1 28-34 0-2 FG 1-1 1-1 2-2 1-1 0-0 2-2 1-1 3-3 0-1 2-2 2-3 0-0 4-4	12 8 8 4 5 128 1 PTS 5 7 7 8 5 10 6 12 2 8 8 2 14	33, 19 48, (42), 33 33 23 49lg (47), (44) FGs (missed) 27 46 40, 40 34 50, 41 33 21, 43, 27 (45) 31, 33 38, (49), 37 24, 38, 35, 45
12/27 @Chicago	12/01 Chicago 12/08 Minnesota 12/15 @ San Francisco 12/22 Buffalo 12/29 @NY Jets TOTALS PLAYOFFS 1/4/03 Atlanta 2003 GREEN BAY 9/07 Minnesota 9/14 @Arizona 9/29 @Chicago 10/5 Seattle 10/12 Kansas City 10/19 @St. Louis 11/10 Philadelphia 11/16 @Tampa Bay 11/23 San Francisco 11/27 @Detroit 12/7 Chicago	3-3 2-2 2-2 1-1 2-2 44-44 1-1 2-2 4-4 1-1 5-5 5-5 4-4 3-3 3-3 2-2 2-2 2-2 2-2 2-2 2-2 2-2 2-2	3-3 2-2 2-3 1-1 1-1 28-34 0-2 FG 1-1 1-1 2-2 1-1 0-0 2-2 1-1 3-3 0-1 2-2 2-3 0-0 4-4 1-1	12 8 8 4 5 128 1 PTS 5 7 7 8 5 10 6 12 2 8 8 2 14 8	33, 19 48, (42), 33 33 23 49lg (47), (44) FGs (missed) 27 46 40, 40 34 50, 41 33 21, 43, 27 (45) 31, 33 38, (49), 37 24, 38, 35, 45 32 31, 27
12/27 @Chicago	12/01 Chicago 12/08 Minnesota 12/15 @ San Francisco 12/22 Buffalo 12/29 @NY Jets TOTALS PLAYOFFS 1/4/03 Atlanta 2003 GREEN BAY 9/07 Minnesota 9/14 Detroit 9/21 @Arizona 9/29 @Chicago 10/5 Seattle 10/12 Kansas City 10/19 @St. Louis 11/02 @Minnesota 11/10 Philadelphia 11/16 @Tampa Bay 11/23 San Francisco 11/27 Chicago 12/14 @San Diego 12/12 @Oakland 12/28 Denver	3-3 2-2 2-2 44-44 1-1 2-2 4-4 1-1 5-5 5-5 4-4 3-3 3-3 2-2 2-2 2-2 2-2 2-2 5-5 4-4	3-3 2-2 2-3 1-1 1-1 28-34 0-2 FG 1-1 1-1 1-1 2-2 1-1 0-0 2-2 1-1 3-3 3-3 3-3 0-1 2-2 2-3 0-0 4-4 1-1 2-1 2-1 2-1 2-1 2-1 2-1 2-1 2-1 2-1	12 8 8 4 5 128 1 PTS 5 7 7 8 5 10 6 6 12 2 8 8 8 2 14 8 14 7	33, 19 48, (42), 33 33 23 49lg (47), (44) FGs (missed) 27 46 40, 40 34 50, 41 33 21, 43, 27 (45) 31, 33 38, (49), 37 24, 38, 35, 45 32 31, 27 33, (40)
12/27	12/01 Chicago 12/08 Minnesota 12/15 @ San Francisco 12/22 Buffalo 12/29 @NY Jets TOTALS PLAYOFFS 1/4/03 Atlanta 2003 GREEN BAY 9/07 Minnesota 9/14 Detroit 9/21 @Arizona 9/29 @Chicago 10/5 Seattle 10/12 Kansas City 10/19 @St. Louis 11/02 @Minnesota 11/10 Philadelphia 11/16 @Tampa Bay 11/23 San Francisco 11/27 @Detroit 12/7 @Detroit 12/7 @Detroit 12/28 @Oakland 12/28 Denver TOTALS	3-3 2-2 2-2 44-44 1-1 2-2 44-4 1-1 5-5 5-5 5-5 5-5 5-5 5-5 5-5	3-3 2-2 2-3 1-1 1-1 28-34 0-2 FG 1-1 1-1 1-1 2-2 1-1 0-0 2-2 1-1 3-3 3-3 3-3 0-1 2-2 2-3 0-0 4-4 1-1 2-1 2-1 2-1 2-1 2-1 2-1 2-1 2-1 2-1	12 8 8 4 5 128 1 PTS 5 7 7 8 5 10 6 6 12 2 8 8 2 14 8 8 11	33, 19 48, (42), 33 33 23 49lg (47), (44) FGs (missed) 27 46 40, 40 34 50, 41 33 21, 43, 27 (45) 31, 33 38, (49), 37 24, 38, 35, 45 32 31, 27
12/27	12/01 Chicago 12/08 Minnesota 12/15 @ San Francisco 12/22 Buffalo 12/29 @NY Jets TOTALS PLAYOFFS 1/4/03 Atlanta 2003 GREEN BAY 9/07 Minnesota 9/14 Detroit 9/21 @Arizona 9/29 @Chicago 10/5 Seattle 10/12 Kansas City 10/19 @St. Louis 11/10 Philadelphia 11/16 @Tampa Bay 11/23 San Francisco 11/27 @Detroit 12/7 Chicago 12/14 @San Diego 12/22 @Oakland 12/28 Denver TOTALS PLAYOFFS	3-3 2-2 2-2 1-1 2-2 44-44 1-1 PAT 2-2 4-4 1-1 5-5 5-5 5-5 4-4 3-3 3-3 2-2 2-2 2-2 2-2 2-2 4-5 5-5 5-5 5-5	3-3 2-2 2-3 1-1 1-1 28-34 0-2 FG 1-1 1-1 2-2 1-1 0-0 2-2 2-3 0-0 4-4 1-1 2-2 1-2 2-3 1-1 2-2 2-3 1-1 2-2 2-3 2-3 2-3 2-3 2-3 2-3 2-3 2-3 2-3	12 8 8 4 4 5 128 1 PTS 5 7 7 8 5 5 10 6 6 12 2 8 8 8 2 14 8 8 11 7 120	33, 19 48, (42), 33 33 23 49lg (47), (44) FGs (missed) 27 46 40, 40 34 50, 41 33 21, 43, 27 (45) 31, 33 38, (49), 37 24, 38, 35, 45 32 31, 27 33, (40) 50lg
12/27 @Chicago	12/01 Chicago 12/08 Minnesota 12/15 @ San Francisco 12/29 Buffalo 12/29 @NY Jets TOTALS PLAYOFFS 1/4/03 Atlanta 2003 GREEN BAY 9/07 Minnesota 9/14 Detroit 9/21 @Arizona 9/29 @Chicago 10/5 Seattle 10/12 Kansas City 10/19 @St. Louis 11/10 Philadelphia 11/16 @Tampa Bay 11/23 San Francisco 11/27 @Detroit 12/7 Chicago 12/14 @San Diego 12/28 Denver TOTALS PLAYOFFS 1/4/03 Seattle	3-3 2-2 2-2 1-1 2-2 44-44 1-1 PAT 2-2 4-4 1-1 5-5 5-5 5-5 4-4 3-3 3-3 2-2 2-2 2-2 2-2 2-2 2-2 2-2 3-3 3-3	3-3 2-2 2-3 1-1 1-1 28-34 0-2 FG 1-1 1-1 1-2-2 1-1 0-0 2-2 1-1 1-1 2-2 1-1 1-1 2-2 1-1 1-1 2-2 1-1 2-3 0-0 4-4 1-1 1-1 2-2 2-3 2-3 2-3 3-1 2-1 2-2 1-1 2-2 2-2 1-2 2-2 2-2 2-2 2	12 8 8 4 5 128 1 PTS 5 7 7 8 5 10 6 12 2 8 8 8 2 14 8 11 7 120 9	33, 19 48, (42), 33 33 23 49lg (47), (44) FGs (missed) 27 46 40, 40 34 50, 41 33 21, 43, 27 (45) 31, 33 38, (49), 37 24, 38, 35, 45 32 31, 27 33, (40) 50lg 31, 27, 47
12/27	12/01 Chicago 12/08 Minnesota 12/15 @ San Francisco 12/22 Buffalo 12/29 @NY Jets TOTALS PLAYOFFS 1/4/03 Atlanta 2003 GREEN BAY 9/07 Minnesota 9/14 Detroit 9/21 @Arizona 9/29 @Chicago 10/5 Seattle 10/12 Kansas City 10/19 @St. Louis 11/10 Philadelphia 11/16 @Tampa Bay 11/23 San Francisco 11/27 @Detroit 12/7 Chicago 12/14 @San Diego 12/22 @Oakland 12/28 Denver TOTALS PLAYOFFS	3-3 2-2 2-2 1-1 2-2 44-44 1-1 PAT 2-2 4-4 1-1 5-5 5-5 5-5 4-4 3-3 3-3 2-2 2-2 2-2 2-2 2-2 4-5 5-5 5-5 5-5	3-3 2-2 2-3 1-1 1-1 28-34 0-2 FG 1-1 1-1 2-2 1-1 0-0 2-2 2-3 0-0 4-4 1-1 2-2 1-2 2-3 1-1 2-2 2-3 1-1 2-2 2-3 2-3 2-3 2-3 2-3 2-3 2-3 2-3 2-3	12 8 8 4 4 5 128 1 PTS 5 7 7 8 5 5 10 6 6 12 2 8 8 8 2 14 8 8 11 7 120	33, 19 48, (42), 33 33 23 49lg (47), (44) FGs (missed) 27 46 40, 40 34 50, 41 33 21, 43, 27 (45) 31, 33 38, (49), 37 24, 38, 35, 45 32 31, 27 33, (40) 50lg
12/27 @Chicago	12/01 Chicago 12/08 Minnesota 12/15 @ San Francisco 12/29 Buffalo 12/29 @NY Jets TOTALS PLAYOFFS 1/4/03 Atlanta 2003 GREEN BAY 9/07 Minnesota 9/14 Detroit 9/21 @Arizona 9/29 @Chicago 10/5 Seattle 10/12 Kansas City 10/19 @St. Louis 11/10 Philadelphia 11/16 @Tampa Bay 11/23 San Francisco 11/27 @Detroit 12/7 Chicago 12/14 @San Diego 12/28 Denver TOTALS PLAYOFFS 1/4/03 Seattle	3-3 2-2 2-2 1-1 2-2 44-44 1-1 PAT 2-2 4-4 1-1 5-5 5-5 5-5 4-4 3-3 3-3 2-2 2-2 2-2 2-2 2-2 2-2 2-2 3-3 3-3	3-3 2-2 2-3 1-1 1-1 28-34 0-2 FG 1-1 1-1 1-2-2 1-1 0-0 2-2 1-1 1-1 2-2 1-1 1-1 2-2 1-1 1-1 2-2 1-1 2-3 0-0 4-4 1-1 1-1 2-2 2-3 2-3 2-3 3-1 2-1 2-2 1-1 2-2 2-2 1-2 2-2 2-2 2-2 2	12 8 8 4 5 128 1 PTS 5 7 7 8 5 10 6 12 2 8 8 8 2 14 8 11 7 120 9	33, 19 48, (42), 33 33 23 49lg (47), (44) FGs (missed) 27 46 40, 40 34 50, 41 33 21, 43, 27 (45) 31, 33 38, (49), 37 24, 38, 35, 45 32 31, 27 33, (40) 50lg 31, 27, 47
12/27 @Chicago	12/01 Chicago 12/08 Minnesota 12/15 @ San Francisco 12/29 Buffalo 12/29 @NY Jets TOTALS PLAYOFFS 1/4/03 Atlanta 2003 GREEN BAY 9/07 Minnesota 9/14 Detroit 9/21 @Arizona 9/29 @Chicago 10/5 Seattle 10/12 Kansas City 10/19 @St. Louis 11/10 Philadelphia 11/16 @Tampa Bay 11/23 San Francisco 11/27 @Detroit 12/7 Chicago 12/14 @San Diego 12/28 Denver TOTALS PLAYOFFS 1/4/03 Seattle	3-3 2-2 2-2 1-1 2-2 44-44 1-1 PAT 2-2 4-4 1-1 5-5 5-5 5-5 4-4 3-3 3-3 2-2 2-2 2-2 2-2 2-2 2-2 2-2 3-3 3-3	3-3 2-2 2-3 1-1 1-1 28-34 0-2 FG 1-1 1-1 1-2-2 1-1 0-0 2-2 1-1 1-1 2-2 1-1 1-1 2-2 1-1 1-1 2-2 1-1 2-3 0-0 4-4 1-1 1-1 2-2 2-3 2-3 2-3 3-1 2-1 2-2 1-1 2-2 2-2 1-2 2-2 2-2 2-2 2	12 8 8 4 5 128 1 PTS 5 7 7 8 5 10 6 12 2 8 8 8 2 14 8 11 7 120 9	33, 19 48, (42), 33 33 23 49lg (47), (44) FGs (missed) 27 46 40, 40 34 50, 41 33 21, 43, 27 (45) 31, 33 38, (49), 37 24, 38, 35, 45 32 31, 27 33, (40) 50lg 31, 27, 47
12/27	12/01 Chicago 12/08 Minnesota 12/15 @ San Francisco 12/29 Buffalo 12/29 @NY Jets TOTALS PLAYOFFS 1/4/03 Atlanta 2003 GREEN BAY 9/07 Minnesota 9/14 Detroit 9/21 @Arizona 9/29 @Chicago 10/5 Seattle 10/12 Kansas City 10/19 @St. Louis 11/10 Philadelphia 11/16 @Tampa Bay 11/23 San Francisco 11/27 @Detroit 12/7 Chicago 12/14 @San Diego 12/28 Denver TOTALS PLAYOFFS 1/4/03 Seattle	3-3 2-2 2-2 1-1 2-2 44-44 1-1 PAT 2-2 4-4 1-1 5-5 5-5 5-5 4-4 3-3 3-3 2-2 2-2 2-2 2-2 2-2 2-2 2-2 3-3 3-3	3-3 2-2 2-3 1-1 1-1 28-34 0-2 FG 1-1 1-1 1-2 2-2 1-1 3-3 0-1 2-2 2-3 0-0 4-4 1-1 1-1 2-2 2-3 0-0 2-2 2-3 2-3 2-3 2-3 2-3 2-3 2-3 2-3 2-3	12 8 8 4 5 128 1 PTS 5 7 7 8 5 10 6 12 2 8 8 8 2 14 8 11 7 120 9	33, 19 48, (42), 33 33 23 49lg (47), (44) FGs (missed) 27 46 40, 40 34 50, 41 33 21, 43, 27 (45) 31, 33 38, (49), 37 24, 38, 35, 45 32 31, 27 33, (40) 50lg 31, 27, 47
12/27 @Chicago	12/01 Chicago 12/08 Minnesota 12/15 @ San Francisco 12/29 Buffalo 12/29 @NY Jets TOTALS PLAYOFFS 1/4/03 Atlanta 2003 GREEN BAY 9/07 Minnesota 9/14 Detroit 9/21 @Arizona 9/29 @Chicago 10/5 Seattle 10/12 Kansas City 10/19 @St. Louis 11/10 Philadelphia 11/16 @Tampa Bay 11/23 San Francisco 11/27 @Detroit 12/7 Chicago 12/14 @San Diego 12/28 Denver TOTALS PLAYOFFS 1/4/03 Seattle	3-3 2-2 2-2 1-1 2-2 44-44 1-1 PAT 2-2 4-4 1-1 5-5 5-5 5-5 4-4 3-3 3-3 2-2 2-2 2-2 2-2 2-2 2-2 2-2 3-3 3-3	3-3 2-2 2-3 1-1 1-1 28-34 0-2 FG 1-1 1-1 1-2 2-2 1-1 3-3 0-1 2-2 2-3 0-0 4-4 1-1 1-1 2-2 2-3 0-0 2-2 2-3 2-3 2-3 2-3 2-3 2-3 2-3 2-3 2-3	12 8 8 4 5 128 1 PTS 5 7 7 8 5 10 6 12 2 8 8 8 2 14 8 11 7 120 9	33, 19 48, (42), 33 33 23 49lg (47), (44) FGs (missed) 27 46 40, 40 34 50, 41 33 21, 43, 27 (45) 31, 33 38, (49), 37 24, 38, 35, 45 32 31, 27 33, (40) 50lg 31, 27, 47
12/27 @Chicago	12/01 Chicago 12/08 Minnesota 12/15 @ San Francisco 12/29 Buffalo 12/29 @NY Jets TOTALS PLAYOFFS 1/4/03 Atlanta 2003 GREEN BAY 9/07 Minnesota 9/14 Detroit 9/21 @Arizona 9/29 @Chicago 10/5 Seattle 10/12 Kansas City 10/19 @St. Louis 11/10 Philadelphia 11/16 @Tampa Bay 11/23 San Francisco 11/27 @Detroit 12/7 Chicago 12/14 @San Diego 12/28 Denver TOTALS PLAYOFFS 1/4/03 Seattle	3-3 2-2 2-2 1-1 2-2 44-44 1-1 PAT 2-2 4-4 1-1 5-5 5-5 5-5 4-4 3-3 3-3 2-2 2-2 2-2 2-2 2-2 2-2 2-2 3-3 3-3	3-3 2-2 2-3 1-1 1-1 28-34 0-2 FG 1-1 1-1 1-2 2-2 1-1 3-3 0-1 2-2 2-3 0-0 4-4 1-1 1-1 2-2 2-3 0-0 2-2 2-3 2-3 2-3 2-3 2-3 2-3 2-3 2-3 2-3	12 8 8 4 5 128 1 PTS 5 7 7 8 5 10 6 12 2 8 8 8 2 14 8 11 7 120 9	33, 19 48, (42), 33 33 23 49lg (47), (44) FGs (missed) 27 46 40, 40 34 50, 41 33 21, 43, 27 (45) 31, 33 38, (49), 37 24, 38, 35, 45 32 31, 27 33, (40) 50lg 31, 27, 47
12/27	12/01 Chicago 12/08 Minnesota 12/15 @ San Francisco 12/29 Buffalo 12/29 @NY Jets TOTALS PLAYOFFS 1/4/03 Atlanta 2003 GREEN BAY 9/07 Minnesota 9/14 Detroit 9/21 @Arizona 9/29 @Chicago 10/5 Seattle 10/12 Kansas City 10/19 @St. Louis 11/10 Philadelphia 11/16 @Tampa Bay 11/23 San Francisco 11/27 @Detroit 12/7 Chicago 12/14 @San Diego 12/28 Denver TOTALS PLAYOFFS 1/4/03 Seattle	3-3 2-2 2-2 1-1 2-2 44-44 1-1 PAT 2-2 4-4 1-1 5-5 5-5 5-5 4-4 3-3 3-3 2-2 2-2 2-2 2-2 2-2 2-2 2-2 3-3 3-3	3-3 2-2 2-3 1-1 1-1 28-34 0-2 FG 1-1 1-1 1-2 2-2 1-1 3-3 0-1 2-2 2-3 0-0 4-4 1-1 1-1 2-2 2-3 0-0 2-2 2-3 2-3 2-3 2-3 2-3 2-3 2-3 2-3 2-3	12 8 8 4 5 128 1 PTS 5 7 7 8 5 10 6 12 2 8 8 8 2 14 8 11 7 120 9	33, 19 48, (42), 33 33 23 49lg (47), (44) FGs (missed) 27 46 40, 40 34 50, 41 33 21, 43, 27 (45) 31, 33 38, (49), 37 24, 38, 35, 45 32 31, 27 33, (40) 50lg 31, 27, 47
12/27	12/01 Chicago 12/08 Minnesota 12/15 @ San Francisco 12/29 Buffalo 12/29 @NY Jets TOTALS PLAYOFFS 1/4/03 Atlanta 2003 GREEN BAY 9/07 Minnesota 9/14 Detroit 9/21 @Arizona 9/29 @Chicago 10/5 Seattle 10/12 Kansas City 10/19 @St. Louis 11/10 Philadelphia 11/16 @Tampa Bay 11/23 San Francisco 11/27 @Detroit 12/7 Chicago 12/14 @San Diego 12/28 Denver TOTALS PLAYOFFS 1/4/03 Seattle	3-3 2-2 2-2 1-1 2-2 44-44 1-1 PAT 2-2 4-4 1-1 5-5 5-5 5-5 4-4 3-3 3-3 2-2 2-2 2-2 2-2 2-2 2-2 2-2 3-3 3-3	3-3 2-2 2-3 1-1 1-1 28-34 0-2 FG 1-1 1-1 1-2 2-2 1-1 3-3 0-1 2-2 2-3 0-0 4-4 1-1 1-1 2-2 2-3 0-0 2-2 2-3 2-3 2-3 2-3 2-3 2-3 2-3 2-3 2-3	12 8 8 4 5 128 1 PTS 5 7 7 8 5 10 6 12 2 8 8 8 2 14 8 11 7 120 9	33, 19 48, (42), 33 33 23 49lg (47), (44) FGs (missed) 27 46 40, 40 34 50, 41 33 21, 43, 27 (45) 31, 33 38, (49), 37 24, 38, 35, 45 32 31, 27 33, (40) 50lg 31, 27, 47

PTS

7 37, 27

15

8 28. 32 42, (48) 53, 33, 30

12 4

11 42, 23

4

9 54, (47)

7 43, 37 12

10 23, 27 8 35, 50

5 (34b)

5 <u>2</u>9

8 48, 50

127 54lg

2

PTS

10 21, 37 9 26, 46 9

8 47

15 5 18

8 41 22, 35 9 5 12

5 25

12 1 (39)

6 41

14

132 52lg

10 23, 28

FGs (missed)

(38b), 26

54, 32, 22

FGs (missed)

40, 52 (44b)

40, 22, 29, 31


52, 37, 20

41, 23, 44

36, 24, 27

45,27,53,46,28,(48)

2004	GREEN BAY	PAT	FG	PTS	FGs (missed)	2008 MINNESOTA	PAT	FG
9/13	Carolina	3-3	1-1	6	41	9/8 @ Green Bay	1-1	2-2
9/19	Chicago	1-1	1-2	4	25, (45)	9/14 Indianapolis	0-0	5-6
9/26	@Indianapolis	4-4	1-2	7	38, (52)	9/21 Carolina	2-2	2-2
10/3	NY Giants	1-1	0-0	1	00, (02)	9/28 @ Tennessee	2-2	1-2
	Tennessee	3-3	2-2	9	39, 53	10/6 @ New Orleans	3-3	3-3
	@Detroit	5-5	1-1	8	50	10/12 Detroit	1-1	1-2
	Dallas	5-5	2-2	11	26, 40	10/19 @ Chicago	5-5	2-2
	@Washington	2-2	2-2	8	37, 39	11/2 Houston	4-4	0-0
	Minnesota	4-4	2-2	10	43, 33	11/9 Green Bay	3-3	1-2
	@Houston	1-1	3-4	10	(49), 23, 39, 46	11/16 @ Tampa Bay	1-1	2-2
	St. Louis	6-6	1-1	9	27	11/23 @ Jacksonville	3-3	3-3
12/5	@Philadelphia	2-2	1-1	5		11/30 Chicago	3-3 4-4	2-2
					40			
	Detroit	1-1	3-3	10	36, 28, 23	12/7 @ Detroit	2-2	2-2
	Jacksonville	2-2	1-2	5	35, (31)	12/14 @ Arizona 12/21 Atlanta	5-5	0-1
	@Minnesota	4-4	2-2	10	42, 29		2-2	1-1
	@Chicago	4-4	1-1	7	20	12/28 NY Giants	2-2	2-2
TOTAL		48/48	24/28	120	53lg	Totals	40-40	29-34
PLAYO		0.0	4.0	-	40 (00)	PLAYOFFS		0.0
1/9/05	Minnesota	2-2	1-2	5	43, (28)	1/4/09 Philadelphia	2-2	0-0
2005 (GREEN BAY	PAT	FG	PTS	FGs (missed)	2009 MINNESOTA	PAT	FG
9/11	@Detroit	0-0	1-1	3	50	9/13 @ Cleveland	4-4	2-2
9/18	Cleveland	3-3	1-1	6	34	9/20 @ Detroit	3-3	2-2
9/25	Tampa Bay	1-2	1-2	4		9/27 San Francisco	3-3	2-3
		1-1	0-0	1	(42), 32		3-3 4-4	0-0
10/3	@Carolina New Orleans	7-7	1-1	10	0.0	10/5 Green Bay 10/11 @ St. Louis	5-5	1-1
10/9					26			
	@Minnesota	2-2	2-4	8	(53),53,(42),39	10/18 Baltimore	3-3	4-4
	@Cincinnati	2-2	0-0	2	40 (04)	10/25 @ Pittsburgh	2-2	1-1
11/6	Pittsburgh	1-1	1-2	4	40, (31)	11/1 @ Green Bay	5-5	1-1
	@Atlanta	3-3	4-4	15	46, 23, 53, 51	11/15 Detroit	3-3	2-2
	Minnesota	2-2	1-1	5	46	11/22 Seattle	5-5	0-0
	@Philadelphia	2-2	0-0	2		11/29 Chicago	3-3	3-3
12/4	@Chicago	1-1	0-0	1		12/6 @ Arizona	2-2	1-1
	Detroit	1-1	3-4	10	36, (38b), 39, 28	12/13 Cincinnati	3-3	3-3
	@Baltimore	0-0	1-1	3	27	12/20 @ Carolina	1-1	0-1
	Chicago	2-2	1-3	5	(38), (39), 26	12/28 @ Chicago	3-4	1-1
	Seattle	2-2	3-3	11	26, 32, 28	1/3/10 NY Giants	5-5	3-3
Totals		30/31	20/27	90	53lg	Totals	54-55	26-28
	ALLEN COTA			рто	FO: (:::::::1)	PLAYOFFS		
	WINNESOTA	PAT	FG	PTS	FGs (missed)	1/17/10 Dallas	4-4	2-2
9/11	@Washington	1-1	2-3	7	46, (54), 31	1/24/10 @ New Orleans	4-4	0-0
9/18	Carolina	1-1	3-4	10	26, 22, (51b), 19	MEAN DEPOSITE AND DESCRIPTION	NIL PLANT	CARD.
9/24	Chicago	1-1	3-3	10	31, 26, 41	THE RESERVE OF THE PERSON NAMED IN	2148	14
10/1	@ Buffalo	0-0	2-2	6	37, 49		100	1
10/8	Detroit	2-3	2-2	8	26, 20	10 May - 10 May 1	100	15
	@ Seattle	4-4	1-2	7	33, (46)		23.46	100
	New England	1-1	0-0	1			10	
11/5	@ San Francisco	0-0	1-1	3	21	- E		0
	Green Bay	2-2	1-1	5	34	The state of	die V	40
	@ Miami	2-2	2-2	8	35, 19		100	100
	Arizona	3-3	1-1	6	40	TO THE PARTY OF		
12/3	@ Chicago	1-1	2-2	7	23, 30			
	@ Detroit	3-3	1-1	6	30		0	1
	NY Jets	1-1	0-1	1	(49)		20	1
	@ Green Bay	1-1	0-0	1		AVIII TO		
	St. Louis	3-3	0-0	3			=	1
Totals		27/28	21/25	90	49lg		=a	. 4
2007 8	MINNECOTA	DAT	EC	пте	ECo (missed)		A.P	
2007 F 9/9	MINNESOTA Atlanta	PAT 3-3	FG 1-1	PTS 6	FGs (missed) 49			
	Atlanta			-		State of the last	-	
	@ Detroit	2-2	1-2	5	32, (52)		1	
9/23	@ Kansas City	1-1	1-1	4	22		-	
9/30	Green Bay	1-1	3-3	10	44, 35, 48	COLUMN TO SERVICE STATE OF THE PARTY OF THE		
	@ Chicago	4-4	2-2	10	48, 55			2 7
	@ Dallas	2-2	0-1	2	(48b)			-
	Philadelphia	1-1	3-3	10	39, 32, 48		CONTRACT	
11/4	San Diego	5-5	0-1	5	(57)		-	
	@ Green Bay	0-0	0-0	0	00.00		Car.	2 A
	Oakland	3-3	2-2	9	30, 38		1	S Barrell
	@ NY Giants	5-5	2-2	11	46, 26	No. of Control of Control		2 -
12/2	Detroit	6-6	0-0	6	10 10	THE REAL PROPERTY.	ar.	50
12/9	@ San Francisco	3-3	2-2	9	48, 46	Ryan Longwell and	Brett	Favre
12/1/	Chicago	0-1	2-2	6	42 48	,		



Ryan Longwell and Brett Favre were teammates for 9 seasons in Green Bay before the duo was reunited in Minnesota during the 2009 season. The pair helped the Vikings sweep the Packers for the 1st time since 2005 and add annother chapter to the legendary border battle.

12/17 Chicago

12/23 Washington

12/30 @ Denver

Totals

0-1 2-2 6 42. 48

3-3 0-1 9 (53)

0-0 1-1 3 <u>2</u>2

39-40 20-24

99 551q



BRYANT MCKINNIE

TACKLE

Height: 6-8 Weight: 335

DOB: 9-23-79 College: Miami

Acquired: D1 (#7) for 2002 NFL Season: 9 Vikings Season: 9



GAMES/STARTS (regular season, playoffs) 2002 (8/7), 2003 (16/16), 2004 (16/16, 2/2), 2005 (16/16), 2006 (16/16), 2007 (16/16), 2008 (12/12, 1/1), 2009 (16/16, 2/2). **Total-**116/115, 5/5.

- Has blocked for 5 of the top 7 single-season rushers in team history, including a 1,000-yard rusher in the past 4 seasons.
- The #7 overall choice in the 2002 NFL Draft, he is the 2ndhighest drafted offensive lineman in team history behind Hall of Famer Ron Yary, #1 in 1968.

OFF THE FIELD An increasingly active tennis player and fan, he played a charity match against former UM teammate Jonathan Vilma and attended Wimbledon in 2010...Hosted celebrity basketball game in New Jersey during June 2009 that featured Vikings teammates and celebrity athletes and musicians to benefit his alma mater- Woodbury (NJ) High School and breast cancer research...Helped launch Swagga Entertainment in 2009 that represents recording artists, including R&B star Pleasure P...Hosted a fundraising tennis event with Serena and Venus Williams...Joined his mother and grandmother to participate in the 2008 Susan G. Komen Race for the Cure at Mall of America... Hosted Laureus Sport for Good Foundation celebrity fundraiser in Miami during 2008 offseason, an organization started by Dr. Nelson Mandela that helps needy children worldwide through the positive power of sport...Donated a coach bus to his home church, St. Mathews Baptist in Williamstown, NJ, for events and trips...Donated complete weight room to Lackawanna Junior College in Pennsylvania, where he played for 2 seasons prior to transferring to Miami...Majored in sociology...Participated in the NFL Moms fashion shows in recent offseasons.

HONORS Named to Pro Bowl squad in 2009.

PRO Selected to Pro Bowl in 2009, the 1st of his career and part of a 10-member Vikings group honored with Pro Bowl berths...Helped Adrian Peterson become the 1st Viking to lead the NFL in rushing yards and set team record with 1,760 yards... Has started 115 straight games and 5 playoff games over the past 8 seasons at LT...Has started every game but 1 in his career (100/99), playing in but not starting his 1st career game vs. NY Giants (11/10/02)...Started the following week vs. Green Bay (11/17/02) and kicked off his current streak of starts...Agreed to long-term contract extension heading into 2006 season opener at Washington...Since entering the league and taking over starting LT job, the Vikings' offense has posted 4 top-5 offensive rankings (#1-2003, #2-2002, #4-2004, #5-2009) and ranked #1 in the NFL in rushing in 2004 and 2007...Drafted #7 overall in the 2002 NFL Draft...Was the team's highest draft choice since Chris Doleman was selected #4 in 1985...The 2nd highest OL choice in team history behind Ron Yary, the #1 pick in 1968...Joins Yary as the 2nd Outland Trophy winner the Vikings have drafted.

2009 Helped Peterson rush for the 3rd-most yards in a season in team history and his 3rd-straight 1,000-yard season...Paved the way for Peterson to rush for Vikings-record 18 TDs...Protected Brett Favre as he set career-highs in several passing categories... Vikings offense ranked #5 in the NFL in total offense and jumped to #8 in passing offense after ranking #25 in 2008...Helped



Vikings post 12-4 regular season mark, tied for the 2nd-most wins in team history...Started all 16 regular season games for the 6th time in his career

2008 Helped Peterson become the 1st Vikings RB to lead the NFL in rushing and set a Vikings single-season rushing record with 1,760 yards and establish team record with 10 games over the 100-yard mark...Started all 12 regular season games he played and the NFC Wild Card game vs. Philadelphia (1/4/09)... Protected QB Gus Frerotte as he connected with WR Bernard Berrian on the longest scrimmage play in Vikings history and tied for the longest in NFL history with a 99-yard passing TD vs. Chicago (11/30).

2007 Continued to raise his level of play and was recognized as a Pro Bowl alternate...Received votes in Associated Press All-Pro balloting...Paved the way for the Vikings running game to rank #1 in the NFL and the offense ranked #13 overall, a 10-spot jump from 2006...Key element of the Vikings running game that set a team record with 2,634 yards on the ground and tied a team record with 8 games featuring a 100-yard rusher...Paved the way for Peterson to set an NFL record with 296 rushing yards in a game vs. San Diego (11/4) and ran for 224 yards at Chicago (10/14), a team record before he broke his own mark with his performance against San Diego.

2006 Started all 16 games for the 4th consecutive season... Helped Chester Taylor rush for 1,216 yards...Paved the way for Taylor to rush for 100+ yards 4 times during the season...Helped write Vikings history as Taylor ran for a team-record 95-yard TD run at Seattle (10/22) and tied the 6th-best rushing day in team history with 169 yards on the ground.

2005 The only Vikings offensive player to start all 16 games... Protected Vikings QBs as they set a team record for the most games without an INT on the season with 9...Helped Brad Johnson lead the NFL with an INT percentage of 1.4%, as he threw only 4 picks in 294 attempts...The Vikings went 3-0 in games with a 100-yard rusher...Helped Mewelde Moore break the 100-yard mark vs. New Orleans (9/25) and at Green Bay (11/21).

2004 Opened all 16 regular season games and both playoff games...Helped protect QB Daunte Culpepper's blind side as he posted the best season by a Vikings QB in franchise history and earned a berth in the Pro Bowl...Helped pave the way for the #4-ranked offense in the NFL...Forced out of game at Detroit (12/19) with back spasms and was replaced by rookie Nat Dorsey, but bounced back to start the following game vs. Green Bay (12/24)...Returned to play a Monday Night game and a playoff game in Philadelphia.

2003 Started all 16 games at LT...Was part of a line that opened all 16 games as a unit, 1 of only 5 teams in the NFL in 2003 to accomplish that feat...Helped pave the way for the

Vikings' offense to rank #1 in the NFL for the 1st time in team

2002 Stepped into starting lineup a week after signing with the team and opened the final 7 games of the season...Started 1st career game vs. Green Bay (11/17), becoming the 1st Vikings rookie to start at LT since Todd Steussie in 1994...Saw 1st NFL action at LT vs. NY Giants (11/10), splitting time with Everett Lindsay...Was 1 of 5 Miami players drafted in the 1st round of the draft, tying an NFL Draft record set by USC in 1968... Was the 1st of 11 Hurricanes players drafted in 2002, 3 from the 'Canes O-line.

COLLEGE Consensus All-America and Outland Trophy winner as a senior for the 2001 National Champs...Played 2 seasons at

Miami after transferring from Lackawanna JC...Finished 8th in 2001 Heisman voting, receiving 26 1st-place votes.....Redshirted at Miami in 1999 after transferring from Lackawanna...Did not allow a sack during his high school or college career.

PREP Played 2 seasons at Woodbury (NJ) High School.. Notched 13 sacks as a senior...Helped team to an 8-2 mark and a berth in the state playoffs in 1996...Served as team captain... Lettered twice in track and field.



GAMES/STARTS (regular season, playoffs) 2006 (IR-NE), 2007 (1/0), 2008 (8/0), 2009 (0/0). Total-9/0.

- · A 2nd-generation Tulsa player, his father, Mike, was a Golden Hurricane lineman.
- · Played in career-high 8 games in 2008.

OFF THE FIELD Earned degree in management with a minor in accounting...Earned Academic All-America honors as a senior...Parents are Tulsa grads...Father and uncle both played football for Golden Hurricane...Participated in Vikings Victory Visits to local children's hospitals during his tenure in Minnesota...Married in 2009 offseason...Earned scuba certification in 2010 and did dives in Turks & Caicos Islands.

PRO Played in career-best 8 games in 2008...Posted career highs in season opener at Green Bay (9/8/08) on Monday Night Football...Saw 1st career game action in 2007 finale at Denver (12/30/07) and caught 1st career passes...Signed by Vikings after his release in final roster cuts by New England in 2007...Inactive for opening 9 games of rookie campaign before going on injured reserve on 11/14/06.

2009 Started season on practice squad before moving to 53-man roster on 12/8...Inactive for final 3 regular season games and both playoff games...Went through preseason, was waived on 9/5 and signed to practice squad on 9/6.

2008 Saw action in the opening 7 contests of the season... Tallied 5 catches for 65 yards on the year...Recorded career highs in catches (3), receiving yards (49), and long reception (23) in his 2nd career game on Monday Night Football in the Vikings season opener at Green Bay (9/8)...Saw 3 of his 5 receptions go for 1st downs...Was inactive for 9 of the last 10 games on the year including the Wild Card Playoff game vs. Philadelphia (1/4/09) while battling injuries.

2007 Grabbed a pair of passes in 1st career game, hauling in 2 passes for 26 yards with a long of 18 from Tarvaris Jackson... Was inactive for opening 15 games of season before dressing in the regular season finale...Joined Vikings on 9/2/07, claimed off waivers from New England after final roster cuts to 53-man roster...Spent training camp with Patriots.

2006 Inactive for opening 9 games of season for Patriots before being placed on injured reserve on 11/14/06...Joined Patriots as a 4th-round draft pick, #106 overall.

COLLEGE Prolific pass catcher for Tulsa, ending career with 201 receptions to rank 2nd all-time among Division I-A TEs and ranked 2nd with 2,389 yards...Set an NCAA Division I record for TEs with 1,235 yards receiving as a senior...His 87 catches as a senior in 2005 ranked 2nd on the all-time single-season list by TEs...Left Tulsa ranked 4th in school history with 23 career TDs... Tulsa was the only school to recruit him as a TE.

PREP Helped traditional powerhouse Jenks High win 3 Oklahoma state titles...Team went 40-1 during his tenure...Was a 3-time letterman in basketball.

MILLS' NFL TOTALS

			RECE	IVING			RUSHING				
Year	GP/GS	No.	Yds.	Avg.	Lg	TD	No	Yds	Avg	LG	TD
2007 (Mini	n) 1/0	2	26	13.0	18	0	0	0	0.0	0	0
2008 (Mini	n) 8/0	5	65	13.0	23	0	0	0	0.0	0	0
Totals	9/0	7	91	13.0	23	0	0	0	0.0	0	0

SINGLE-GAME CAREER HIGHS

Receptions	3	.@	Green	Вау,	9/8/08
Receiving Yards	.49	.@	Green	Вау,	9/8/08
Long Catch	23	(a)	Green	Rav	9/8/08



JAYME MITCHELL

DEFENSIVE END

Height: 6-6 Weight: 285

DOB: 3-15-84
College: Mississippi

Acquired: Rookie FA for 2006

NFL Season: 5 Vikings Season: 5



GAMES/STARTS (regular season, playoffs) 2006 (13/0), 2007 (10/0), 2008 (IR), 2009 (4/0, 1/0). **Total-**27/0, 1/0.

- Notched 1st career sack in dramatic fashion, catching QB Tom Brady twice on Monday Night Football vs. New England (10/30/06).
- Became the only undrafted rookie to post 2.0+ sacks in a game in team history.

OFF THE FIELD Started partnership in uniform and laundry service business during 2009 offseason...Has volunteered his time with the Minneapolis Park and Recreation Department... Maiored in liberal arts.

PRO Teammates at Ole Miss with Vikings DB Jamarca Sanford and WR Taye Biddle...Has shown flashes of strong pass-rush ability in his 3 seasons with the Vikings, notching 4.0 sacks in limited action...Originally signed as an undrafted rookie free agent following the 2006 NFL Draft...Is the only Vikings' undrafted rookie with 2.0+ sacks in a game in franchise history.

2009 Saw time in 1st career playoff game at New Orleans (1/24/10) in NFC Championship Game...Played in 4 regular season games...Had season-high 2 tackles at Carolina (12/20)... Posted 5 QB hurries in 4 games.

2008 Spent the entire 2008 season on the injured reserve list after injuring his knee in the 1st game of the preseason vs. Seattle (8/8).

2007 Posted a sack and 9 QB hurries while playing in 10 games...Ended season strong with 4 tackles each vs. Chicago (12/17) on Monday Night Football and the following week vs. Washington (12/23) on Sunday Night Football, making a splash in the prime-time games...Sacked Lions QB Jon Kitna vs. Detroit (12/2)...Played in the final 5 games after being inactive for the

preceding 4 games...Made the most of his playing time at the end of the season, notching 13 tackles, 6 QB hurries and sack in that 5-game span.

2006 Played in 13 games after signing as an undrafted rookie free agent...Joined fellow undrafted rookie free agent CB Charles Gordon as contributors on the 8th-ranked Vikings' defense... Helped the Vikings rank #1 in the NFL in rushing defense... Tied for 3rd-most sacks in a game by a rookie with 2.0 vs. New England (10/30) and ranks as the only Vikings' undrafted rookie with 2.0+ sacks in a game...Matched season-high with 2 QB hurries at Green Bay (12/21)...Shared a sack vs. NY Jets (12/17), catching QB Chad Pennington...Posted half a sack of QB Matt Leinart and had 2 QB hurries vs. Arizona (11/26)...Finished with a season-high 3 tackles vs. Green Bay (11/12)...Posted 1st sacks of his career when he caught Patriots QB Tom Brady on Monday Night Football, ending the game with 2 tackles and his 1st career forced fumble...Saw 1st career regular-season action vs. Chicago (9/24)...Called to the active roster off the Vikings practice squad to help fill the void left by DE Erasmus James going on injured reserve...Spent the opening 2 weeks of the regular season on the practice squad and was inactive at Seattle (10/22).

COLLEGE Started 20 of the 45 games he played during his career at Mississippi...Finished with 105 tackles, including 67 solo stops and 19 tackles for a loss...Notched 5.0 career sacks... As a senior, started all 11 games at LDE.

PREP Attended Forest Hill High School in Jackson, MS...
All-State 1st-team selection by the Mississippi Association of
Coaches (5A) as well as *The Clarion-Ledger*...Named All-District
and Defensive Most Valuable Player in region...Selected to 2002
Alabama/Mississippi All-Star game.

MITCHELL'S NFL TOTALS

							Special				
Year	GP/GS	Solo	Asst.	Total	Sacks	INTs	PBU	TFL	QBH	FF/FR	Teams
2006 (Minn)	13/0	5	5	10	3.0	0	1	0.0	5	1/0	0
2007 (Minn)	10/0	8	7	15	1.0	0	0	1.0	9	0/0	0
2008 (Minn)	INJ	URED RES	SERVE								
2009 (Minn)	4/0	3	0	3	0.0	0	0	0	5	0/0	0
Playoffs	1/0	0	0	0	0.0	0	0	0	0	0/0	0
Total	27/0	16	12	28	4.0	0	1	1.0	19	1/0	0

SINGLE-GAME CAREER HIGHS

Tackles	4	vs. Chicago, 12/17/07; vs. Washin	gton, 12/23/07
		vs. New England, 10/30/06	
QB Hurries	2	3 times, last vs. Chicago, 12/17/07	MITCHELL'S S
Tackles For Loss	1.0	vs. Washington, 12/23/07	vs. New Englar
Forced Fumble	1	vs. New England, 10/30/06	vs. Arizona. 11

Pass Defensed1.....vs. Green Bay, 11/12/06

MITCHELL'S SACKS		
GAME	QB	SACKS
GAME vs. New England, 10/30/06	Tom Brady	2.0
vs. Arizona, 11/26/06	Matt Leinart	0.5
vs. NY Jets, 12/17/06	Chad Pennington	0.5
vs. Detroit, 12/2/07	Jon Kitna	1.0
Total		4.0



GAMES/STARTS (regular season, playoffs) 2005 (7/1-Phi.), 2006 (8/0-Phi.), 2007 (IR-Phi.), 2008 (9/0-Hou.), 2009 (14/2-Hou.), **Total**-38/3 (23/2-Hou., 15/1-Phi.).

- Scored career-best 3 TDs on the ground at Buffalo (11/1/09), erasing a 10-9 deficit with the final 3 TDs of the day in a 30-10 win.
- Has interned with EA Sports in past years, pursuing his passion for developing video game graphics.

OFF THE FIELD Majored in sociology and continues working toward his degree through online classes...Married to Tamishia, the couple is expecting a child in fall 2010.

PRO Joined Vikings as a free agent on 6/14/10...Released by Houston on 6/10/10...Has started 3 career games...Notched a pair of 100-yard rushing days-114 yards vs. MV Giants (12/11/05) and 126 yards at Buffalo (11/1/09)...Had career-year in 2009 with Houston, rushing for 390 yards and 4 TDs...Joined Texans practice squad on 10/7/08 and called to active roster on 10/25/08... Signed with Arizona practice squad on 9/17/08 and released by Cardinals on 10/1/08...Spent 2007 season on injured reserve with Philadelphia...Originally drafted by Philadelphia in 3rd round (77th overall) of 2005 Draft.

2009 Started 2 games and played in career-best 14...Led Texans with 4 rushing TDs...Had best game of his career with 126 yards on 23 carries and scored 3 rushing TDs along with catching 2 passes for 25 yards at Buffalo (11/1)...Tied for NFL-high with 3 rushing TDs in a game in 2009 against Buffalo...Caught lone TD pass of season at Indianapolis (11/8)...Started games at

Indianapolis (11/8) and at Miami (12/27).

2008 Played in final 9 games of the season for Houston... Served as return man for Texans, returning 9 kickoffs...Ran for 1st TD as a Texan in regular season finale vs. Chicago (12/28)... Joined Texans practice squad on 10/7 and moved to active roster on 10/25...Spent training camp and preseason with Philadelphia before his release on 8/29...Joined Arizona practice squad on 9/17 and was released on 10/1...Battled back from season-ending leg injury in August 2007 to return to the Eagles for training camp and preseason.

2007 Placed on Eagles injured reserve on 8/27 after suffering leg injury in preseason action vs. Baltimore (8/13).

2006 Saw action in 8 games...Standout on special teams notched 14 tackles...Had season-high 11 carries vs. Atlanta (12/31).

2005 Played in 7 games and started 1 in his rookie campaign...
Started 1st career game on Christmas Eve 4 Arizona (12/24)...
Played in 1st career game vs. San Diego (10/23)...Had 1st carry
vs. Green Bay (11/27)...Posted career-long run with a 59-yard
TD at St. Louis (12/18)...Notched 1st career 100-yard game
vs. NY Giants (12/11) with 114 yards on 11 carries and a pair
of rushing TDs.

COLLEGE Ended career at Louisiana Tech by earning WAC Player of the Year honors...Finalist for Doak Walker award as a senior...Ran for 1,774 yards and 18 TDs in senior year...Capped career with 3,176 yards and 28 TDs.

MOATS' NFL TOTALS

RUSHING							RUSHING						
Year	GP/GS	Att	Yds.	Avg.	Lg	TD	No	Yds	Avg	LG	TD		
2005 (Phil)	7/1	55	278	5.1	59t	3	4	7	1.8	9	0		
2006 (Phil)	8/0	22	69	3.1	13	0	0	0	0.0	0	0		
2007 (Phil)	inj	ured rese	rve										
2008 (Hou)	9/0	26	94	3.6	12	1	3	14	4.7	5	0		
2009 (Hou)	14/2	101	390	3.9	17	4	13	106	8.2	20	1		
Totals	38/3	204	831	4.1	59t	8	20	127	6.4	20	1		

SINGLE-GAME CAREER HIGHS

Rushing Attempts	23@ Buffalo, 11/1/09
Rushing Yards	126@ Buffalo, 11/1/09
Rushing TDs	3@ Buffalo, 11/1/09
Long Rush	59t@ St. Louis, 12/18/05
Receptions	4@ Miami, 12/27/09
Receiving Yards	39@ Miami, 12/27/09
Long Catch	20@ Buffalo, 11/1/09
Receiving TD	1@ Indianapolis, 11/8/09

MOATS' TOUCHDOWNS	
GAME	PLAY
vs. NY Giants, 12/11/05	40 run, 18 run
@ St. Louis, 12/18/05	59 run
vs. Chicago, 12/28/08	2 run
@ Buffalo, 11/1/09	11 run, 1 run, 3 run
@ Indianapolis, 11/8/09	1 pass from M. Schaub
vs. Seattle, 12/23/09	4 run
Total	9

MOATS' 100-YARD RUSHING DAYS	
GAME	YARDS-ATT-TD
vs. NY Giants. 12/11/05	
@ Buffalo	126-23-3



MIKE MONTGOMERY

DEFENSIVE END
Height: 6-5 Weight: 282

DOB: 8-18-83

College: Texas A&M

Acquired: UFA (Green Bav) for 2010

NFL Season: 6 Vikings Season: 1 99

GAMES/STARTS (regular season, playoffs) 2005 (12/0-GB), 2006 (11/0-GB), 2007 (9/0, 2/0-GB), 2008 (14/8-GB), 2009 (10/0, 0/0-GB). **Total**-56/8, 2/0 (56/8, 2/0-GB).

- Joins former Packers Ryan Longwell and Brett Favre on the 2010 Vikings roster.
- Attended Navarro JC before transferring to Texas A&M, just like fellow Vikings lineman Pat Williams.
- Mother was an All-America basketball player at Stephen F. Austin and played professionally.

OFF THE FIELD Avid traveler in his free time...Mother, Rosie Walker, was an All-America basketball player at Stephen F. Austin and briefly played in the Women's Professional Basketball League for the Nebraska Wranglers...As an infant, underwent heart surgery to correct an irregular heartbeat...Snared chickens as one of his first jobs on a Tyson Foods farm...Joins fellow Vikings defensive lineman Pat Williams as players who began their collegiate careers at Navarro Junior College and transferred to Texas A&M...Majored in agricultural and life sciences... Learning to play piano.

PRO Signed by Vikings as a free agent on 3/30/10 to provide depth along the defensive front...Had most productive season in 2008 when he started career-best 8 games and notched 2.5 sacks with career-high 71 tackles...Battled injuries in 2006 and 2007 but rebounded to have strong 2008 campaign...Saw action in 12 games as a rookie in 2005...Originally drafted in 6th round (#180) by Green Bay in 2005.

2009 Played in 10 games during regular season...Inactive for 6 games and the Wild Card playoff game at Arizona.

2008 Enjoyed best season of his career, nearly tripling his previous-best tackle totals with 71 stops and added 2.5 sacks... Started 8 games and played in 14...Had best game of his career

with 15 tackles and a sack at Tennessee (11/2)...Started 1st career game vs. Atlanta (10/5), replacing Cullen Jenkins... Notched career-high 1.5 sacks at Chicago (12/22) along with 6 tackles...Posted 7 tackles vs. Houston (12/7).

2007 Saw action in 9 regular season games and both playoff games, including NFC Championship game vs. NY Giants...Had season-best 9 tackles at Chicago (12/23)...Hampered early in the season by knee injury sustained in preseason action...Got on field for 1st game of the season at Kansas City (11/4)... Had tackle for loss at Detroit (11/22).

2006 Played in 11 games...Sidelined for final 4 regular season games with knee injury, landing on injured reserve (12/16)... Posted 1.5 sacks during the season...Picked up a kickoff at Buffalo (11/5) and returned the ball 14 yards.

2005 Saw time in 12 games as a rookie...Posted a sack at Chicago (12/4) when he caught Kyle Orton...Played in 1st career game at Detroit (9/11)...Part of Packers goal-line stand vs. Detroit (12/11)...Inactive for 4 games during the season...Drafted in the 6th round by Green Bay, the 180th overall pick.

COLLEGE Served as team captain and was named defensive MVP as a senior at Texas A&M...Started all 12 games as as senior en route to 1st-Team All-Big 12 honors...Played final 2 years at A&M after starting college career at Navarro JC where he was named JUCO All-America.

PREP Played football as a junior and senior at Center, TX High...Named All-State as a senior in football and All-Region in basketball.

MONTGOMERY'S NFL TOTALS

							Special			
Year GP/GS	Solo	Asst.	Total	Sacks	INTs	PBU	TFL	QBH	FF/FR	Teams
2005 (GB) 12/0	15	10	25	1.0	0	0			0/0	3
2006 (GB) 11/0	16	5	21	1.5	0	1			0/0	5
2007 (GB) 9/0	15	7	22	0.0	0	0			0/0	5
Playoffs2/0) 1	1	2	0.0	0	0			0/0	0
2008 (GB) 14/8	50	21	71	2.5	0	1			1/0	3
2009 (GB) 10/0	2	0	2	0	0	0			0/0	0
Total56/8	98	43	141	5.0	0	2			1/0	16

SINGLE-GAME CAREER HIGHS

Tackles	15	@ Tennesseee, 11/2/08
Sacks	1.5	@ Chicago, 12/22/08
Forced Fumble	1	vs. Houston, 12/7/08
Pass Defensed	1	vs. New Orleans, 9/17/06
		vs. Tennessee, 11/2/08

MONTGOMERY'S SACKS		
GAME	QB	SACKS
@ Chicago, 12/4/05	Kyle Orton	
vs. St. Louis, 10/8/06	Marc Bulger	0.5
@ Miami, 10/22/06		
@ Tennessee, 11/2/08	Kerry Collins	1.0
@ Chicago, 12/22/08	Kyle Orton	1.5
Total	-	5.0



GAMES/STARTS (regular season, playoffs) 2009 (16/0, 2/0). Totals- 16/0, 2/0.

- Spent 2007 and 2008 seasons with the CFL's Edmonton Eskimos, the team where Hall of Fame QB Warren Moon started his pro football career before moving to the NFL.
- Joins Vikings TE Jim Kleinsasser (North Dakota) as former Division II players from the North Central Conference on the Vikings roster.

OFF THE FIELD Earned bachelor's degree in communications at the University of Nebraska-Omaha...Has an identical twin brother, Taiwo, who was his teammate at Nebraska-Omaha and now is LBs coach on the Mavericks' staff...His full name is Olayiwola Kendae Onatolu...name is pronounced Aw-lie-wah-la On-nuh-toe-loo...Was born in Chicago, but spent 3 years as a child in his parents home country of Nigeria...Aspires to a career in broadcasting...Father is a business professor.

PRO Made immediate impact with Vikings in 2009 when he tied for team lead with 24 special teams tackles...Recovered a Reggie Bush fumble on punt return during NFC Championship Game...Signed by the Vikings as a free agent on 12/29/08... Spent 2 seasons with the Edmonton Eskimos of the CFL, showing great improvement from his rookie season to becoming a starter in 2008...Was 3rd on the Eskimos in tackles (60), tied for 4th in sacks (3.0), and tied for 1st in tackles for a loss (4) in 2008 after playing mostly on special team in 2007.

2009 In NFL debut, made the most of his opportunities by seeing action in all 16 games and both playoff contests...Tied for team lead in special teams tackles with 24...Had a special teams stop in Divisional Playoff game vs. Dallas (1/17/10) and recovered a fumble in NFC Championship Game on punt coverage when Reggie Bush had the ball forced out by fellow Vikings coverage man Eric Frampton...Notched at least 1 special teams tackle in 14 regular season games...Posted season-best 3 special teams tackles in 3 dames.

2008 Set career highs in all major statistical categories... Tallied 60 tackles in 14 games, good for 3rd on the team, with another 8 coming on special teams...Tied for 1st on the team with 4 TFLs, tied for 2nd with 2 FBs and tied for 4th with 3 sacks...Tied for the lead in tackles with 5 in the Eskimos East Semi-Final game vs. Winnipeg (11/8)...Led or tied for the team lead in tackles in 7 out of the 14 games he played in...Saw action in 14 of 18 regular season games with 12 starts, including the final 11 contests...Started both postseason matchups.

2007 Saw action in 10 games mainly on special teams... Recorded 8 defensive tackles and 4 special teams stops, adding 1 sack and 1 FF...Notched his 1st career sack vs. Calgary (9/7)... Tallied a season-high 3 tackles vs. Winnipeg (7/13).

COLLEGE Earned Division II All-America honors as a junior and senior by Collegesportsreport.com...Recorded 324 career total tackles in his collegiate career, 5th in school history...Was named All-North Central Conference after each of his 4 seasons (2nd-team his sophomore year)...Captured team's Outstanding LB award in 2005 and Defensive MVP award in 2006.

PREP Attended Papillion North (NE) High School where he excelled in football and track...Set the school's all-time record for rushing yards in a game with 326...Rushed for 1,500 yards and scored 16 TDs his senior year en route to 2nd team All-State honors...Played in Nebraska Shrine Bowl following his senior campaign.



Kenny Onatolu spent 2 seasons with the Edmonton Eskimos before coming to the Vikings in 2009. He tied for the team lead with 24 special teams tackles and played in every game for the Vikings last season.

ONATOLU'S NFL TOTALS

Tackles											Special		
Year	GP/GS	Solo	Asst.	Total	Sacks	INTs	PBU	TFL	QBH	FF/FR	Teams		
2009 (Minn)	16/0	1	0	1	0.0	0	0	0	0	0/0	24		
Playoffs	2/0	0	0	0	0.0	0	0	0	0	0/1	1		
Totals	16/0	1	0	1	0.0	0	0	0	0	0/0	24		
Playoffs	2/0	0	0	0	0.0	0	0	0.0	0	0/1	1		

SINGLE-GAME CAREER HIGHS



GAMES/STARTS (regular season, playoffs) 2007 (0/0-Sea.), 2008 (2/2-Sea.). **Totals**- 2/2 (2/2-Sea.).

- . Former Golden Gophers standout returns to Minnesota.
- Has seen action in a pair of NFL games, both starts with Seattle during the 2008 season.

OFF THE FIELD Earned bachelor's degree in housing studies from University of Minnesota...Aspires to a career in family home construction business or real estate development following his football-playing days...Honor roll student for 4 years in high school.

PRO Spent time with Detroit and Kansas City's practice squad in 2009...Started a pair of games for Seattle in 2008 to open the season before season-ending injury sidelined him... Caught 3 passes in 2008 with a career-long 22-yarder at Buffalo (9/7/08)...Originally entered the NFL as a rookie free agent with Seattle in 2007.

2009 Spent time on the practice squads of Detroit and Kansas City...Went to training camp with Seattle and spent time on Seahawks practice squad before his release.

2008 Stepped into Seahawks starting lineup for the opening 2 games of the season, at Buffalo (9/7) and vs. San Francisco (9/14)...Suffered knee injury against 49ers and was placed on injured reserve on 9/16/08.

PAYNE'S NFL TOTALS

	RECEIVING								
Year	GP/GS	No.	Yds.	Avg.	Lg	TD			
2008 (Sea)	2/2	3	39	13.0	22	0			
Total	2/2	3	39	13.0	22	0			

SINGLE-GAME CAREER HIGHS

Receptions	2	.@	Buffalo, 9)/7/08
Receiving Yards	25	.@	Buffalo, 9	9/7/08
Long Reception	22	.@	Bufflo, 9/	7/08

2007 Moved from practice squad, where he spent the entire regular season, to the active roster for playoffs...Was inactive for both playoff games...Inactive for Wild Card Playoff game win over Washington and Divisional Playoff game loss at Green Bay... Originally joined Seattle as a rookie free agent.

COLLEGE Led Golden Gophers as a senior with 59 catches for 804 yards and 9 TDs...Hauled in 96 career receptions...Played in 46 games in his career...Burst onto Gophers scene as a junior with 37 catches for 529 yards and 2 TDs after playing a limited role as a freshman and sophomore.


PREP Standout at Land O' Lakes High in the Tampa area... Earned All-State honors as a senior...Named Player of the Year for the county and area as a senior...Hauled in 74 catches for 1,250 yards and 23 TDs as a senior...Ended career with 30 TD catches... Intercepted 8 passes as a DB...Was team MVP in basketball and played baseball.

SKAL VIKINGS

The Vikings and their fans have a soundtrack to their football exploits- Skol Viking. The fight song was penned by James "Red" McCleod and is still a part of the Vikings vibrant game day experience today.

Skol Vikings, let's win this game, Skol Vikings, honor your name, Go get that first down, Then get a touchdown. Rock 'em . . . Sock 'em Fight! Fight! Fight! Fight! Go Vikings, run up the score, You'll hear us yell for more. . . V-I-K-I-N-G-S Skol, Vikings, let's go!





ADRIAN PETERSON

RUNNING BACK

Height: 6-1 Weight: 217 DOB: 3-21-85

DUB: 3-21-85 College: Oklahoma Acauired: D1 (#7) for 2007

NFL Season: 4 Vikings Season: 4



GAMES/STARTS (regular season, playoffs) 2007 (14/9), 2008 (16/15, 1/1), 2009 (16/15, 2/2), Totals- 46/39, 3/3.

- Annually hosts Punt, Pass and Kick event for Special Olympics Minnesota athletes.
- Set Vikings record by scoring 18 rushing TDs in 2009, leading

the NFL in scoring by non-kickers for the season.

- Became the 1st Vikings RB to lead the NFL in rushing in 2008, setting the team record with 1,760 yards.
- Set NFL single-game rushing record with 296 yards vs. San Diego in 2007, the 8th game of his career.

OFF THE FIELD Spent 10 days on a trip to Africa with fellow OU stars Tommie Harris, Roy Williams and Mark Clayton, working with charitable groups in Uganda and South Africa in spring 2010...Works with youth through his All Day Foundation, with the motto "Giving Back Every Day, All Day"...Hosted Special Olympics of Minnesota Punt, Pass and Kick events at Winter Park...Comes from an athletic family as mother, Bonita Jackson, was a track and field star and father, Nelson Peterson, was a collegiate basketball player at Idaho State...His uncle, Ivory Lee Brown, was an NFL player and suited up for the Vikings in 1993...Endured the tragic loss of his brother as a youth and his stepbrother the night before the NFL Scouting Combine...Majored in sociology...Hosted football camp in Norman, OK the past 3 summers...Has a daughter, Adeja.

HONORS 2008 and 2009 Associated Press All-Pro 1st Team...2008 Bert Bell Player of the Year Award by Maxwell







Club...2008 FedEx Ground Player of the Year...2007, 2008, 2009 Pro Bowl starter...Pro Bowl MVP as rookie...2007 Associated Press Offensive Rookie of the Year...2007 Diet Pepsi NFL Rookie of the Year...2007 Associated Press All-Pro 2nd Team...2007 and 2008 Vikings Offensive MVP as voted by teammates...2007 Pro Football Weekly All-Rookie Team...NFL Rookie of the Month in September 2007 and October 2007...NFC Offensive Player of the Week at Chicago (10/14/07), vs. San Diego (11/4/07), vs. San D

PRO In 3 seasons with the Vikings he has posted 3 of the top 4 single-season rushing yardage marks in club history- #1, #3 and #4...Ranks 2nd in team history for career 100-yard rushing

RUN ON RECORDS

Entering only his 4th season in 2010, Adrian Peterson has virtually re-written the Vikings record book and has established himself on par with the legendary backs the NFL has seen through the early stages of their careers. He led the NFL with 18 rushing TDs in 2009 and set a Vikings record along the way. In 3 seasons, he has 3 of the top 4 single-season Vikings rushing totals in team history.

NEL SINGLE-CAME BUSHING

NEL SINGLE-GAME RUSHING	
RB, GAME	YARDS
Adrian Peterson (Minn.) vs. San Diego, 11/4/07	296
Jamal Lewis (Balt.) vs. Cleveland, 9/14/03	295
Corey Dillon (Cinn.) vs. Denver, 10/22/00	
VIKINGS TOP RUSHING GAMES	
RB, GAME	YARDS
Adrian Peterson vs. San Diego, 11/4/07	296
Adrian Peterson @ Chicago, 10/14/07	224
Chuck Foreman @ Philadelphia, 10/24/78	200
Adrian Peterson vs. Green Bay, 11/9/08	192
Adrian Peterson @ Cleveland, 9/13/09	180
VIKINGS TOP RUSHING SEASONS	
RB, SEASON	YARDS
Adrian Peterson, 2008	
Robert Smith, 2000	1,521

BIG PLAY POTENTIAL

Adrian Peterson has showcased his ability to change games by running the ball, catching passes and fielding returns. Peterson set a team record as a rookie with 4 runs of 50+ yards in 2007 and followed that with 3 more during the 2008 season.

PETERSON'S LONGEST PLAYS	
OPPONENT PLAY	Υ
at Chicago, 10/14/0773t rusl	h
vs. NY Giants, 12/28/0867t rusl	h
at Chicago, 10/14/0767t rusl	h
at Cleveland, 9/13/09 64t rusl	
vs. San Diego, 11/4/0764t rusl	h
at Carolina, 12/20/0963 reception	n
vs. Atlanta, 9/9/0760t reception	n
vs. Chicago, 11/30/0859 rusl	h
vs. Baltimore, 10/18/09 58 rusl	h
vs. Green Bay, 9/30/0755 rusl	h
at Chicago, 10/19/0854t rusl	
at Chicago, 10/14/0753 kickoff return	n
vs. Green Bay, 9/30/0751 kickoff return	n

MOST CAREER 50+ RUNS IN VIKINGS HISTORY
PLAYER, SEASONS 50+ YARD RUNS
Robert Smith, 1993-2000
Adrian Peterson, 2007-089
Michael Bennett, 2001-054
Tommy Mason, 1961-66

games with 19, trailing Robert Smith's 29...Set Vikings record with 18 rushing TDs in 2009 and ranks 2nd in team history for total TDs in a season, trailing Chuck Foreman's 22 in 1975... Set Vikings single-season rushing record with 1,760 yards in 2008, now holding the 1st and 3rd-best single-season totals in team history in only 2 seasons...Moved into 5th place in Vikings history in career rushing yards with 4,484 and tied for 3rd place with 40 career rushing TDs...Became the 1st Viking to lead the NFL in rushing in 2008... Tabbed by the Maxwell Club as the Bert Bell Award winner as the Player of the Year...Ranks 5th in NFL history for most rushing yards in a players' opening 3 seasons with 4,484 yards...Re-wrote the Vikings rookie record book with one of the biggest debut seasons in NFL history en route to the NFL Offensive Rookie of the Year and Diet Pepsi NFL Rookie of the Year awards...Set NFL single-game rushing mark with 296 yards vs. San Diego (11/4/07)...Came to the Vikings as the 10th RB selected by the team in the 1st round...The only Vikings RBs selected as high or higher were Tommy Mason (#1, 1961), Clinton Jones (#2, 1967) and Darrin Nelson (#7, 1982)...The lone OU Sooner drafted by the Vikings in the 1st round.

2009 Earned 1st-Team Associated Press All-Pro and selected to the Pro Bowl...Set Vikings record with 18 rushing TDs and led all NFL non-kickers in scoring...Posted the 3rd-highest single-season rushing total in team history...Teamed with Sidney Rice to form the NFC's top rushing-receiving tandem with a combined 2,695 yards (1,383 rushing/1,312 receiving)...Moved into tie for 3rd in team history with 40 career rushing TDs...Moved into 2nd in Vikings history with 19 career 100-yard rushing games... Ranked 2nd in the NFC in rushing yards...Had career-best 43 receptions for 436 yards...Ran for 3 TDs to set a team playoff record and tied a team playoff record with 3 total TDs with his performance at New Orleans (1/24/10) in NFC Championship game...His 122 rushing yards at New Orleans are the 3rd-most in a playoff game in Vikings history...Set a Vikings opening-day record with 180 yards rushing at Cleveland (9/13).

2008 Led NFL in rushing and set Vikings single-season record with 1,760 yards, becoming the 1st Vikings RB to lead the League in rushing yards... Recognized by Maxwell Club with the Bert Bell Player of the Year award, 1st-Team Associated Press All-Pro honoree, Pro Bowl starter and voted by teammates as Vikings Offensive MVP...Tied for 2nd in Associated Press voting for Offensive Player of the Year and finished 4th in AP polling for NFL MVP...Set Vikings record with 10 games over the 100-yard mark...Set team record for rushing attempts with 363, breaking the old record held by Chester Taylor in 2006 by 60 carries...Set Vikings record for yards rushing per game at 110.0...Ran for 192 yards vs. Green Bay (11/9), the 4th-best single-game rushing total



in team history, giving him the 1st, 2nd and 4th-most rushing yards in a game in Vikings history...Named the NFC Offensive Player of the Week for his performance vs. Green Bay (11/9) along with FedEx Ground Player of the Week...Earned FedEx Ground Player of the Week honors for games vs. Houston (11/2) and at Arizona (12/14).

2007 Burst onto the NFL scene with a record-breaking rookie season...Earned Offensive Rookie of the Year honors from Associated Press and Diet Pepsi Rookie of the Year...Named a starter in the Pro Bowl and earned MVP of the game...Led the NFC with 1,341 rushing yards, ranked 2nd in the NFL and had the 2nd-best single season in Vikings history...Set an NFL single-game record with 296 rushing yards vs. San Diego (11/4), breaking the old record of 295 by Jamal Lewis...Set the #1 and #2 single-game rushing totals in Vikings history with the 296 vs. San Diego and 224 at Chicago (10/14)...Ranked 1 behind the Vikings single-season record with 12 rushing TDs...Teamed with Chester Taylor to set a Vikings record for combined rushing yards with 2,185...The Vikings set a team rushing record with 2,634 yards and helped team rank #1 in the NFL in rushing offense...Led the NFL in rushing yards per game with 95.8...Set Vikings record with an average of 5.6 yards per carry...Set Vikings record with 4 rushes of 50+ yards during the season and tied a Vikings record with 7 plays of 50+ yards (4 runs, 1 reception, 2 kickoff returns).

COLLEGE A 3-time All-Big 12 1st-Team honoree...2004 Heisman Trophy runner-up...2004 AP 1st-Team All-America, the 1st OU true freshman to earn the honor and the 1st true freshman on the team since 1996 (Dre Bly)...Played 31 games over 3 seasons...Set the school record with 1,925 yards as a freshman in 2004, breaking Billy Sims' record of 1,896 in 1978...Broke Ron Dayne's NCAA freshman rushing record...Ranks 3rd in OU history with 4,045 yards and 4th with 41 rushing TDs...The only OU RBs with more career yards are Billy Sims and Joe Washington...Broke the 100-yard mark 22 times in 31 games.

PREP Was the consensus national player of the year as a senior at Palestine (TX) High...Broke the 2,000-yard mark as a junior and senior...Competed in basketball and track.

ALL DAY. ALL THE WAY

Adrian Peterson has flashed his dynamic playmaking ability and scorched defenses for big plays since entering the NFL. He has already etched his name throughout the Vikings record book in 3 seasons.

100-YARD GAMES IN A CAREER BY VIKINGS	
RB GAMES	
Robert Smith	
Adrian Peterson	
Chuck Foreman	
Ulluck i Olellian	
100-YARD GAMES IN A SEASON BY VIKINGS	
RB. SEASON GAMES IN A SEASON BY VIKINGS	
Adrian Peterson, 2008	
Robert Smith, 2000	
Adrian Peterson, 2007	
Robert Smith, 19976	
VIKINGS RUSHING TDS IN A SEASON	
RB, SEASON TDs	
Adrian Peterson, 200918	
Terry Allen, 199213	
Chuck Foreman, 1976 13	
Chuck Foreman, 1975 13	
Adrian Peterson, 200712	
VIKINGS RUSHING TDS IN A CAREER	
RB. SEASONS TDs	
Bill Brown, 1962-74	
Chuck Foreman, 1973-79	
Adrian Peterson, 2007-0940	
Ted Brown, 1979-86	
100 DIOWII, 1070 0040	

		RUS	HING				REC	EIVING		
Year GP/GS	No.	Yds.	Avg.	Lg	TD	No.	Yds.	Avg.	Lg	TD
2007 (Minn) 14/9	238	1,341	5.6	73t	12	19	268	14.1	60t	1
2008 (Minn) 16/15	363	1,760	4.8	67t	10	21	125	6.0	16	0
Playoffs 1/1	20	83	4.2	40t	2	0	0	0.0	0	0
2009 (Minn) 16/15	314	1,383	4.4	64t	18	43	436	10.1	63	0
Playoffs 2/2	51	185	3.6	27	3	3	33	11.0	19	0
Total46/39	915	4,484	4.9	73t	40	83	829	10.0	63	1
Playoffs3/3	71	268	3.8	40t	<i>5</i>	3	33	11.0	19	0

KICKOFF RETURNS Νn

Year	GP/GS	No.	Yds.	Avg.	Lg	TD
2007 (Minn).	14/9	16	412	25.8	53	0
2008 (Minn).	16/15	1	16	16.0	16	0
Playoffs	1/1	1	20	20.0	20	0
Total	30/24	17	428	25.2	53	0
Playoffs	1/1	1	20	20.0	20	0

SINGLE-GAME CAREER HIGHS

PETERSON'S NFL TOTALS

Rushing Attempts30vs. San Diego, 11/4/07; vs. Green Bay, 11/9/08
Rushing Yards296vs. San Diego, 11/4/07
Long Rush
Rushing TDs
Receptions
Receiving Yards
Long Reception
Kickoff Returns4@ Chicago, 10/14/07
Kickoff Return Yards128@ Chicago, 10/14/07
Long Kickoff Return53@ Chicago, 10/14/07

PETERSON VS. THE NATIONAL FOOTBALL LEAGUE (REGULAR SEASON AND PLAYOFFS) VS. THE AMERICAN FOOTBALL CONFERENCE

TEAL		0.70	844	37.	

		RU	SHING				REC	CEIVING		
TEAM G/S	Att.	Yards	Avg.	Long	TD	No.	Yards	Avg.	Long	TD
Baltimore1/1	22	143	6.5	58	0	4	23	5.8	10	0
Cincinnati1/1	26	97	3.7	15	2	3	40	13.3	28	0
Cleveland1/1	25	180	7.2	64	3	1	18	18.0	18	0
Denver1/0	11	36	3.3	8	0	0	0	0.0	0	0
Houston1/1	25	139	5.6	40	1	0	0	0.0	0	0
Indianapolis1/1	29	160	5.5	29	0	4	20	5.0	13	0
Jacksonville1/0	17	80	4.7	21	0	0	0	0.0	0	0
Kansas City1/1	25	102	4.1	16	1	3	48	16.0	35	0
Pittsburgh1/0	18	69	3.8	19	1	4	60	15.0	29	0
San Diego1/1	30	296	9.9	64t	3	1	19	19.0	19	0
Tennessee1/1	18	80	4.4	28t	2	4	21	5.3	8	0
VS. THE NATIONAL FOOTBA	LL CONFE	RENCE								
TEAM G/S	Att.	Yards	Avg.	Long	TD	No.	Yards	Avg.	Long	TD
Arizona2/2	41	184	4.5	32	0	6	46	7.7	21	0
Atlanta2/1	41	179	4.4	17	0	3	76	25.3	60t	1
Carolina2/2	29	112	3.9	14	1	3	73	24.3	63	0
Chicago6/6	139	733	5.3	73	11	10	95	9.5	17	0
Dallas2/1	38	126	3.3	20	1	2	31	15.5	19	0
Detroit6/6	115	623	5.4	43	5	13	106	8.2	24	0
Green Bay6/5	122	604	5.0	55	4	10	108	10.8	44	0
New Orleans2/2	46	154	3.3	27	3	3	23	7.7	11	0
NY Giants2/2	30	157	5.2	67	2	1	1	1.0	1	0
Philadelphia2/2	40	153	3.8	40t	2	0	0	0.0	0	0
San Francisco2/1	33	88	2.7	35	0	2	14	7.0	9	0
St. Louis1/1	14	63	4.5	15	2	2	6	3.0	9	0
Seattle1/1	24	82	3.4	16	0	4	16	4.0	11	0
Tampa Bay1/1	19	85	4.5	22	0	1	-3	-3.0	-3	0
Washington1/1	9	27	3.0	18	0	2	21	10.5	14	0

PETERSON'S TOUCHDOWNS	
Game (*playoffs)	Play
vs. Atlanta, 9/9/07	
@ Kansas City, 9/23/07	
@ Chicago, 10/14/07	67 run, 73 run, 35 run
@ Dallas, 10/21/07	
vs. San Diego, 11/4/07	1 run, 64 run, 46 run
vs. Detroit, 12/2/07	16 run, 13 run
vs. Chicago, 12/17/07	1 run, 8 run
@ Green Bay, 9/8/08	3 run
@ Tennessee, 9/28/08	28 run, 3 run
@ Chicago, 10/19/08	1 run, 54 run
vs. Houston, 11/2/08	1 run
vs. Green Bay, 11/9/08	29 run
@ Jacksonville, 11/23/08	
vs. Chicago, 11/30/08	1 run
vs. NY Giants, 12/30/08	67 run
vs. Philadelphia, 1/4/09*	
@ Cleveland, 9/13/09	
@ Detroit, 9/20/09	
vs. Green Bay, 10/5/09	1 run
@ St. Louis, 10/11/09	5 run, 7 run
@ Pittsburgh, 10/25/09	2 run
@ Green Bay, 11/1/09	1 run
vs. Detroit, 11/15/09	22 run, 1 run
vs. Chicago, 11/29/09	5 run
vs. Cincinnati, 12/13/09	1 run, 3 run
@ Carolina, 12/20/09	
@ Chicago, 12/28/09	1 run, 1 run
vs. NY Giants, 1/3/10	
@ New Orleans, 1/24/10*	19 run, 1 run, 2 run
Total	46

PETERSON'S 100-YARD RUSHING DAYS	
GAME (+-starts; *-playoffs)	YARDS-ATT-TD
vs. Atlanta, 9/9/07	103-19-0
@ Kansas City, 9/23/07+	102-25-1
vs. Green Bay, 9/30/07	112-12-0
@ Chicago, 10/14/07+	224-20-3
vs. San Diego, 11/4/07+	296-30-3
vs. Detroit, 12/2/07+	116-15-2
@ Green Bay, 9/8/08+	103-19-1
vs. Indianapolis, 9/14/08+	
vs. Detroit, 10/12/08+	111-25-0
@ Chicago, 10/19/08+	
vs. Houston, 11/2/08+	
vs. Green Bay, 11/9/08+	
vs. Chicago, 11/30/08+	
@ Detroit, 12/7/08+	105-22-0
@ Arizona, 12/14/08+	
vs. NY Giants, 12/28/08+	
@ Cleveland, 9/13/09+	
vs. Baltimore, 10/18/09+	
vs. Detroit, 11/15/09+	
@ New Orleans, 1/24/10*+	

PETERSON'S CAREER GAME-BY-GAME (* Starts)

	IN 5 CAREER GAME-BY-GA									
		RU	JSHING					RECEIV	ING	
2007	MINNESOTA Att.	Yards	Avg.	Long	TD	No.	Yards	Avg.	Long	TD
9/9	Atlanta19	103	5.4	15	0	1	60	60.0	60t	1
9/16	@ Detroit*20	66	3.3	11	0	4	52	13.0	24	0
9/23	@ Kansas City*25	102	4.1	16	1	3	48	16.0	35	0
9/30	Green Bay12	112	9.3	55	0	1	6	6.0	6	0
10/14	@ Chicago*20	224	11.2	73t	3	1	9	9.0	9	0
10/21	@ Dallas12	63	5.3	20t	1	1	12	12.0	12	0
10/28	Philadelphia*20	70	3.5	17	0	0	0	0.0	0	0
11/4	San Diego*30	296	9.9	64t	3	1	19	19.0	19	0
11/11	@ Green Bay*11	45	4.1	12	0	3	14	4.7	11	0
11/18	Oakland	INACTIVE								
11/25	@ NY Giants	INACTIVE								
12/2	Detroit*15	116	7.7	28	2	1	10	10.0	10	0
12/9	@ San Francisco 14	3	0.2	4	0	0	0	0.0	0	0
12/17	Chicago*20	78	3.9	28	2	1	17	17.0	17	0
12/23	Washington*9	27	3.0	18	0	2	21	10.5	14	0
12/30	@ Denver11	36	3.3	8	0	0	0	0.0	0	0
Totals	GP/GS: 14/9 238	1,341	5.6	73t	12	19	268	14.1	60t	1
Totals	GP/GS: 14/9 238	1,341	5.6	73t	12	19	268	14.1	60t	1
			5.6 JSHING	73t	12	19		14.1 RECEIV	-	1
Totals	GP/GS: 14/9 238 MINNESOTA Att.			73t Long	12 TD	19 No.	268 Yards		-	TD
2008 9/8	MINNESOTA Att. @ Green Bay*19	RI	JSHING Avg. 5.4	Long 34			Yards 11	RECEIV	ING Long 11	
2008	MINNESOTA Att. @ Green Bay*19 Indianapolis*23	Ri Yards 103 160	JSHING Avg.	Long	TD	No.	Yards	RECEIV Avg.	ING Long	TD
2008 9/8	MINNESOTA Att. @ Green Bay*19 Indianapolis*23 Carolina*17	RI Yards 103	JSHING Avg. 5.4	Long 34	TD 1	No. 1	Yards 11	RECEIV Avg. 11.0	ING Long 11	TD 0
2008 9/8 9/14 9/21 9/28	MINNESOTA Att. @ Green Bay*19 Indianapolis*23 Carolina*17 @ Tennessee*18	Ri Yards 103 160	JSHING Avg. 5.4 5.5	Long 34 29 14 28t	TD 1	No. 1 4	Yards 11 20	RECEIV Avg. 11.0 5.0	ING Long 11 13	TD 0
2008 9/8 9/14 9/21	MINNESOTA Att. @ Green Bay*19 Indianapolis*23 Carolina*17	RU Yards 103 160 77	JSHING Avg. 5.4 5.5 4.5	Long 34 29 14	TD 1 0	No. 1 4	Yards 11 20 0	RECEIV Avg. 11.0 5.0 0.0	ING Long 11 13	TD 0 0
2008 9/8 9/14 9/21 9/28	MINNESOTA Att. @ Green Bay*	Yards 103 160 77 80	JSHING Avg. 5.4 5.5 4.5 4.4	Long 34 29 14 28t	TD 1 0 0 2 0	No. 1 4 0 4	Yards 11 20 0 21	RECEIV Avg. 11.0 5.0 0.0 5.3	ING Long 11 13 0	TD 0 0 0 0
2008 9/8 9/14 9/21 9/28 10/6 10/12 10/19	MINNESOTA Att. @ Green Bay* 19 Indianapolis* 23 Carolina* 17 @ Tennessee* 18 @ New Orleans* 21 Detroit* 25 @ Chicago* 22	Yards 103 160 77 80 32	JSHING Avg. 5.4 5.5 4.5 4.4 1.5 4.4 5.5	Long 34 29 14 28t 7	TD 1 0 0 2 0 0 0 2	No. 1 4 0 4	Yards 11 20 0 21	RECEIV Avg. 11.0 5.0 0.0 5.3 9.0	ING Long 11 13 0 8 9	TD 0 0 0 0 0 0 0
2008 9/8 9/14 9/21 9/28 10/6 10/12	MINNESOTA Att. @ Green Bay*	RI Yards 103 160 77 80 32	JSHING Avg. 5.4 5.5 4.5 4.4 1.5	Long 34 29 14 28t 7	TD 1 0 0 2 0	No. 1 4 0 4 1	Yards 11 20 0 21 9 -5	RECEIV Avg. 11.0 5.0 0.0 5.3 9.0 -5.0	ING Long 11 13 0 8 9 -5	TD 0 0 0 0 0 0 0 0
2008 9/8 9/14 9/21 9/28 10/6 10/12 10/19	MINNESOTA Att. @ Green Bay* 19 Indianapolis* 23 Carolina* 17 @ Tennessee* 18 @ New Orleans* 21 Detroit* 25 @ Chicago* 22	77 80 32 111 121	JSHING Avg. 5.4 5.5 4.5 4.4 1.5 4.4 5.5	Long 34 29 14 28t 7 13 54t	TD 1 0 0 2 0 0 0 2	No. 1 4 0 4 1 1	Yards 11 20 0 21 9 -5 9	RECEIV Avg. 11.0 5.0 0.0 5.3 9.0 -5.0	ING Long 11 13 0 8 9 -5	TD 0 0 0 0 0 0 0 0 0
2008 9/8 9/14 9/21 9/28 10/6 10/12 10/19 11/2	MINNESOTA Att. @ Green Bay* 19 Indianapolis* 23 Carolina* 17 @ Tennessee* 18 @ New Orleans* 21 Detroit* 25 @ Chicago* 22 Houston* 25	77 80 32 111 121	JSHING Avg. 5.4 5.5 4.5 4.4 1.5 4.4 5.5 5.6	Long 34 29 14 28t 7 13 54t 40	TD 1 0 0 2 0 0 2 1	No. 1 4 0 4 1 1	Yards 11 20 0 21 9 -5 9	RECEIV Avg. 11.0 5.0 0.0 5.3 9.0 -5.0 9.0	ING Long 11 13 0 8 9 -5 9	TD 0 0 0 0 0 0 0 0 0 0 0
2008 9/8 9/14 9/21 9/28 10/6 10/12 10/19 11/2 11/9	MINNESOTA Att. @ Green Bay*	RI Yards 103 160 77 80 32 111 121 139	JSHING Avg. 5.4 5.5 4.5 4.4 1.5 4.4 5.5 5.6 6.4	Long 34 29 14 28t 7 13 54t 40	TD 1 0 0 2 0 0 0 2 1 1	No. 1 4 0 4 1 1 1 0	Yards 11 20 0 21 9 -5 9 0 33	RECEIV Avg. 11.0 5.0 0.0 5.3 9.0 -5.0 9.0 0.0	ING Long 11 13 0 8 9 -5 9 0 16	TD 0 0 0 0 0 0 0 0 0 0 0 0 0 0 0 0 0 0 0
2008 9/8 9/14 9/21 9/28 10/6 10/12 10/19 11/2 11/9 11/16	MINNESOTA Att. @ Green Bay*	RI Yards 103 160 77 80 32 111 121 139 192 85	SHING Avg. 5.4 5.5 4.5 4.4 1.5 4.4 5.5 5.6 6.4	Long 34 29 14 28t 7 13 54t 40 29t 22	TD 1 0 0 2 0 0 2 1 1 0 0	No. 1 4 0 4 1 1 1 0 3	Yards 11 20 0 21 9 -5 9 0 33 3	RECEIV Avg. 11.0 5.0 0.0 5.3 9.0 -5.0 9.0 0.0 11.0 3.0	Long 11 13 0 8 9 -5 9 0 16 3	TD 0 0 0 0 0 0 0 0 0 0 0 0 0 0 0 0 0 0 0
2008 9/8 9/14 9/21 9/28 10/6 10/12 11/9 11/2 11/9 11/16 11/23	MINNESOTA Att. @ Green Bay*	RI Yards 103 160 77 80 32 111 121 139 192 85 80	SHING Avg. 5.4 5.5 4.5 4.4 1.5 4.4 5.5 5.6 6.4 4.5	Long 34 29 14 28t 7 13 54t 40 29t 22 21	TD 1 0 0 2 0 0 2 1 1 0 1	No. 1 4 0 4 1 1 1 0 3 1	Yards 11 20 0 21 9 -5 9 0 33 3	RECEIV Avg. 11.0 5.0 0.0 5.3 9.0 -5.0 9.0 11.0 3.0 0.0	110 Long 111 13 0 8 9 -5 9 0 16 3 0	TD 0 0 0 0 0 0 0 0 0 0 0 0 0 0 0 0 0 0 0
2008 9/8 9/14 9/21 9/28 10/6 10/12 10/19 11/2 11/9 11/16 11/23 11/30	MINNESOTA Att. @ Green Bay*	RIV Yards 103 160 77 80 32 111 121 139 192 85 80	Avg. 5.4 5.5 4.5 4.4 1.5 4.4 5.5 5.6 6.4 4.5 4.7	Long 34 29 14 28t 7 13 54t 40 29t 22 21	TD 1 0 0 2 0 0 2 1 1 0 1 1	No. 1 4 0 4 1 1 1 0 3 1 0 2	Yards 11 20 0 21 9 -5 9 0 33 3 0 -1	RECEIV Avg. 11.0 5.0 0.0 5.3 9.0 -5.0 9.0 0.0 11.0 3.0 0.0	Long 11 13 0 8 9 -5 9 0 16 3 0 1	TD 0 0 0 0 0 0 0 0 0 0 0 0 0 0 0 0 0 0 0

12/21	Atlanta*	22	76	3.5	17	0	2	16	8.0	11	0
12/30	NY Giants*	12	103	4.9	67t	- 1	0	0	0.0	0	0
Totals	GP/GS: 16/15	363	1,760	4.8	67t	10	21	125	6.0	16	0
PLAYOFF	S										
1/4/09	Philadelphia	20	83	4.2	40t	2	0	0	0.0	0	0
			RU	JSHING					RECEIV	/ING	
2009	MINNESOTA	Att.	Yards	Avg.	Long	TD	No.	Yards	Avg.	Long	TD
9/13	@ Cleveland*	25	180	7.2	64t	3	1	18	18.0	18	0
9/20	@ Detroit*	15	92	6.1	27t	1	4	24	6.0	11	0
9/27	San Francisco*	19	85	4.5	35	0	2	14	7.0	9	0
10/5	Green Bay*	25	55	2.2	12	1	1	0	0.0	0	0
10/11	@ St. Louis*	14	63	4.5	15	2	2	6	3.0	9	0
10/18	Baltimore*	22	143	6.5	58	0	4	23	5.8	10	0
10/25	@ Pittsburgh	18	69	3.8	19	1	4	60	15.0	29	0
11/1	@ Green Bay*	25	97	3.9	33	1	1	44	44.0	44	0
11/15	Detroit*	18	133	7.4	43	2	2	10	5.0	11	0
11/22	Seattle*	24	82	3.4	16	0	4	16	4.0	11	0
11/29	Chicago*	25	85	3.4	15	1	2	18	9.0	14	0
12/6	@ Arizona*	13	19	1.5	11	0	6	46	7.7	21	0
12/13	Cincinnati*	26	97	3.7	15	2	3	40	13.3	28	0
12/20	@ Carolina*	12	35	2.9	10	1	3	73	24.3	63	0
12/28	@ Chicago*	24	94	3.9	10	2	3	43	14.3	16	0
1/3/10	NY Giants*	9	54	6.0	23	1	1	1	1.0	1	0
Totals	GP/GS: 16/15	314	1,383	4.4	64t	18	43	436	10.1	63	0
PLAYOFF	S										
1/17/10	Dallas*	26	63	2.4	11	0	1	19	19.0	19	0
1/24/10	@ New Orleans*	25	122	4.9	27	3	2	14	7.0	11	0

VIKINGS BANK BACK-TO-BACK TITLES

The Vikings have won consecutive NFC North titles in 2008 and 2009, a feat not accomplished by the team since 1977-78. The Vikings have won a total of 18 divisional titles in the history of the franchise. The Vikings are 1 of 3 NFL teams entering 2010 that have won back-to-back division titles, joining Arizona and San Diego.

VIKINGS DIVISION CHAMPIONSHIPS

Thursday Division Chinam Tolloring
SEASON/DIVISION W-L PRO BOWLERS
1968NFL CENTRAL8-6Tingelhoff, Brown, Eller, Marshall, Page
1969NFL CENTRAL12-2Eller, Kapp, Krause, Larsen, Marshall, Page, Washington, Tingelhoff
1970NFC CENTRAL12-2Cox, Eller, Kassulke, Larsen, Osborn, Page, Washington
1971NFC CENTRAL11-3Eller, Page, Krause, Yary, Grim
1973NFC CENTRAL12-2Foreman, Gilliam, Krause, Page, Siemon, Yary, Eller
1974NFC CENTRAL10-4Eller, Foreman, Gilliam, Krause, Page, Tarkenton, Yary
1975NFC CENTRAL12-2Bryant, Foreman, Gilliam, Krause, Page, Siemon, Tarkenton, E. White, Yary
1976NFC CENTRAL11-2-1Siemon, E. White, Yary, S. White, Foreman, Tarkenton, Page
1977NFC CENTRAL9-5Blair, Foreman, Siemon, E. White, S. White, Yary
1978NFC CENTRAL8-7-1Blair, Rashad
1980NFC CENTRAL9-7Blair, Rashad
1989NFC CENTRAL10-6Browner, Doleman, Lee, Millard, Studwell, A. Carter, Jordan, McDaniel, Zimmerman
1992NFC CENTRAL11-5Doleman, McDaniel, McMillian, Scott, Thomas, Zimmerman
1994NFC CENTRAL10-6Carter, Del Rio, McDaniel, Moon, Randle, Reveiz
1998NFC CENTRAL15-1Anderson, Carter, Christy, Cunningham, R. McDaniel, E. McDaniel, Moss, Randle, Smith, Steussie
2000NFC CENTRAL11-5Birk, Carter, Culpepper, Griffith, Moss, Smith, Stringer
2008NFC NORTH 10-6Allen, Hutchinson, Peterson, K. Williams, P. Williams, Winfield
2009NFC NORTH 12-4Allen, Hutchinson, Peterson, Favre, Rice, Harvin, McKinnie, K. Williams, Winfield, Farwell





GAMES/STARTS (regular season, playoffs) 2008 (IR), 2009 (PS).

• Spent time on Vikings 2009 practice squad and in 2008 was on Vikings injured reserve.

OFF THE FIELD Holds degree in sociology...Father, Mark, was a LB at Arizona State from 1974-76...Aspires to a career in law enforcement...Enjoys surfing and snowboarding.

PRO Spent final 4 weeks of 2009 regular season and both weeks during playoffs on Vikings practice squad...Returned from shoulder injury that placed him on injured reserve for most of 2008 season...Made the opening-day 53-man roster in 2008 as a rookie free agent.

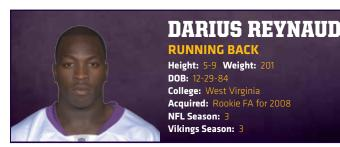
2009 Spent the final 4 weeks of the regular season and both weeks during playoffs with the Vikings practice squad...Spent

training camp and preseason with Vikings until his release on 9/5...Signed to practice squad on 9/6 but waived from practice squad on 9/8 when C Jon Cooper was signed to unit...Joined practice squad again on 12/9 where he remained the rest of the season.

2008 Placed on injured reserve on 10/13...Inactive for opening 6 games of season...Earned place on 53-man roster after preseason.

COLLEGE Started 25 games at T and G...Honorable Mention All-PAC 10 as a senior RT...Started on Rose Bowl title teams as a junior and senior...Invited to Senior Bowl.

PREP Led Mission Viejo (CA) High to undefeated CIF Division II titles in 2001 and 2002...Played in US Army All-America game... Consensus All-America choice as a senior.



GAMES/STARTS (regular season, playoffs) 2008 (3/0), 2009 (11/0, 2/0). **Total**- 14/0, 2/0.

- · Emerged as Vikings primary punt return man in 2009.
- Switched positions from WR to RB following the 2009 season and switched to #27 from #82 as part of the move.
- Climbed his way from a rookie free agent to a spot on the Vikings practice squad and eventually played in 3 games during the 2008 season.

OFF THE FIELD Majored in athletic coaching at WVU... Married to Dominique, the couple has a daughter, Darion.

PRO Showed big play capability as a punt return man in 2009, averaging 10.3 yards per return and had 3 returns of 30+ yards... Started 2008 season on Vikings practice squad for 10 weeks before moving to active roster...Joined Vikings as a rookie free agent in 2008...Declared for NFL Draft following his junior season at WVU.

2009 Took over as punt return man and handled 30 of the Vikings 48 returns on the season...Posted 3 returns of 30+ yards for the season, including a career-best 36-yarder in the season opener at Cleveland (9/13)...Set Vikings opening-day record with longest punt return in club history with his 36-yarder... Notched 32-yard return vs. San Francisco (9/27) and 34-yarder at Carolina (12/20)...Handled punt returns in both playoff games... Recorded 4 kickoff returns during the season with a long of 30 vs.

Cincinnati (12/13)...During the 2009 preseason he had a 64-yard TD reception and an 81-yard punt return TD.

2008 Played in 3 games and served as a kickoff return man... Sidelined for final 3 regular season games and Wild Card Playoff vs. Philadelphia (14/09) with foot injury...Started season on practice squad for opening 10 weeks...Played in 1st career game vs. Jacksonville (11/23)...Rambled for longest kickoff return by a Viking for the season with 49-yarder vs. Chicago (11/30) on Sunday Nijohf Football...Notched 4 special teams tackles.

COLLEGE Left his mark on WVU record book in only 3 seasons...Tied school record with 12 TD catches in 2007 and tied for 4th with 64 catches...Became only the 10th WVU player with more than 3,000 all-purpose yards-1,550 receiving, 1,126 on returns and 410 rushing...Left WVU ranked 3rd with 19 career TD catches...Ranks 2nd with a 26.8 kickoff return average...Named All-Big East 2nd-Team honoree as a sophomore and junior... Scored vs. Maryland in 2006 on a 96-yard kickoff return.

PREP Led Hahnville (LA) High to Louisiana Class 5A state title as a senior with a 15-0 mark...Named MVP of state title game... Named All-State in football as a senior and won state title in the long jump.

REYNAUD'S NFL TOTALS

KICKOFF RETURNS						Special Teams
Year GP/GS	No.	Yds	Avg.	Long	TD	Tackles
2008 (Minn) 3/0	8	201	25.1	49	0	4
2009 (Minn) 11/0	4	90	22.5	30	0	0
Total 14/0	12	291	24.3	49	0	4
PUNT RETURNS						
Year GP/GS	No.	FC	Yds	Avg.	Long	TD
2009 (Minn) 11/0	30	13	308	10.3	36	0
Playoffs2/0	3	4	15	5.0	9	0
Total 11/0	30	13	308	10.3	36	0
Playoffs2/0	3	4	15	5.0	9	0

SINGLE-GAME CAREER HIGHS

Punt Returns5vs. Cincinnati, 12/13/09
Punt Return Yards60vs. Cincinnati, 12/13/09
Long Punt Return36@ Cleveland, 9/13/09
Kickoff Returns4@ Detroit, 12/7/08
Kickoff Return Yards103@ Detroit, 12/7/08
Long Kickoff Return49vs. Chicago, 11/30/08
Special Teams Tacklesvs. Chicago, 11/30/08



GAMES/STARTS (regular season, playoffs) 2007 (13/4), 2008 (13/3, 1/0), 2009 (16/15, 2/2). **Total**- 42/22, 3/2.

- · Capped breakout 2009 season with Pro Bowl honors.
- Tied an NFL playoff record with 3 TD receptions vs. Dallas in Divisional Playoff game.
- Had career-high 201 yards receiving vs. Detroit (11/15/09), the 4th-most in Vikings history.
- Provided tickets to the Dallas playoff game for a Wisconsin girl and her family enduring her battle with cancer.

OFF THE FIELD Joined in NFL Play 60 Challenge day at St. Joseph's Home for Children in 2009...Inspired by a local Fox 9 TV report about fundraising efforts for a family in Wisconsin whose young daughter was battling cancer, he bought tickets for the family to the Dallas playoff game and arranged for them to be special guests of the team at practice the day before the game... Helped lead Vikings Victory Visits to children's hospitals during 2010 offseasom...Majored in African-American studies at USC... Turned 21 during the week of the regular-season opener his rookie year...Recruited to USC by legendary coach Lou Holtz...Played his final 2 collegiate seasons for Steve Spurrier, a former NFL QB and Redskins coach...High school teammates with NFL LB Rocky McIntosh...Aspires to a career in coaching or youth mentoring.

HONORS Named to Pro Bowl in 2009...Named NFC Offensive Player of the Week vs. Detroit (11/15/09).

PRO Had impressive breakout season in 2009, earning Pro Bowl honors and ranking 2nd in the NFC with 1,312 yards...



Became only the 4th player in team history to post 1,300+ yards receiving in a season...Notched 201 receiving yards vs. Detroit (11/15/09), his career-best and the 4th-most in a game by a Viking...Set Vikings record and tied NFL record with 3 receiving TDs in a playoff game vs. Dallas (1/17/10) in Divisional Round game...Did not have a 100-yard game to his credit entering 2009, but had 5 during the season, including playoffs... Has caught a TD pass from all 5 QBs who have started during his tenure with the Vikings...Vikings are 12-4 in games, including playoffs, when Rice catches a TD pass...Had impressive debut season as a rookie in 2007, ranking tied for 1st in the NFC among rookies and 2nd in the NFL with 4 TD catches...Threw the Vikings longest pass of the 2007 season and tied for the longest TD catch of the season...His 4 TD catches in 2007 ranked as the 4th-most by a Vikings rookie...Teamed with RB Adrian Peterson to catch 2 of the 4 longest passes by NFL rookies in 2007...Helped Vikings notch 5 pass plays of 60+ yards in 2007, taking part in 2 of the plays- 1 as the passer and 1 as the receiver... Selected with the 44th overall choice, obtained after trading from #41 to #44 with Atlanta and acquiring an extra 4th-round pick in 2007...Was the 7th WR drafted and the 1st WR taken in the 2nd round... Joined the impressive total of 41 players from the SEC who were drafted in 2007, the most of any conference in college football...



Sidney Rice invited Kathryn Glor and her family to the Dallas playoff game and arranged for the family to be special guests of the team at practice the day before the Divisional Playoff matchup.

Teammates at USC with Vikings 2008 draft pick Jasper Brinkley.

2009 Burst onto scene League-wide, ranking 4th in the NFL with 1,312 yards...Earned Pro Bowl honors...Set career high with 201 yards receiving vs. Detroit (11/15), the 4th-most in Vikings history and earned NFC Special Teams Player of the Week honors for the game...His 201-yard day ranked as the 3rd-highest receiving total in the NFL in 2009...Tied NFL record with 3 receiving TDs in a playoff game in Divisional Round game vs. Dallas (1/17/10) and set team playoff record for receiving TDs and total TDs in a playoff game...Teamed with Adrian Peterson to amass 3,131 yards from scrimmage in 2009, the 2nd-most in team history behind Robert Smith and Randy Moss' 3,311 yards in 2000...Became only the 4th WR in Vikings history to post 1,300+ yards receiving in a season, joining Cris Carter, Jake Reed and Moss...Hauled in passes of 63 and 58 yards vs. Baltimore (10/18), tied for the 2nd-most 50+ yard catches in a game behind Moss' 3 catches of 50+ at Dallas (11/26/98)...Had 4 catches of 50+ yards during the season, including season-long 63 yarder vs. Baltimore (10/18)... Made spectacular TD catch on 4th down and goal from the 6-yard line at Chicago (12/28) with :16 remaining in the game to tie the game 30-30 and force overtime.

2008 Snared 4 TD catches in his 15 receptions during the season...Had 12 of his 15 catches on the season go for 1st downs on 3rd or 4th down...Had season-high 3 catches at Jacksonville (11/23)...Started 3 games and played in 13 during regular season...Played in 1st career playoff action in Wild Card game vs. Philadelphia (11/4/09)...Caught 2 TDs each from starting 0Bs Gus Frerotte and Tarvaris Jackson...Missed 3 games while battling knee injury in early season...Hauled in season-long pass, a 23-yard TD, at Green Bay (9/8) in season opener on Monday Night Football...Opened the scoring in a 28-27 win vs. Green Bay (11/9) on a 3-yard pass from Frerotte.

2007 Had impressive rookie season, ranking tied for 1st in the NFC and 2nd in the NFL among rookies with 4 TD catches...Led Vikings with 4 TD receptions and ranked 2nd on team in vards... Threw the longest pass of the Vikings season, a 79-yarder to TE Visanthe Shiancoe on a reverse pass, setting a team record as the longest pass by a non-QB in franchise history...Completed 2 passes in the Oakland game for 94 yards, hitting Troy Williamson later in the game for 15 yards...Tied for the longest TD catch by a Viking on the season with a 60-yarder at NY Giants (11/25) on the 2nd play of the game en route to a 41-17 upset win over the eventual Super Bowl XLII champs...Caught 2 of the 4 longest TD passes by the Vikings for the season...Started the season opener vs. Atlanta (9/9), only the 5th rookie WR to start the opener in team history...Had season-high 6 catches vs. Green Bay (9/30) and scored 1st career TD on a 15-yard pass from Kelly Holcomb... Caught 4th TD of the season on a 2-yard pass from Tarvaris Jackson vs. Detroit (12/2), a game where rookie draftees Adrian Peterson, Aundrae Allison and Rice all scored TDs.

COLLEGE Was a 1st-Team All-SEC honoree as a sophomore...
Recognized as a 3rd-Team All-America as a freshman and sophore...Set scholo record with 23 career TD catches, breaking the mark of 19 held by Robert Brooks and Jermale Kelly...Set a USC record as the only player to break the 1,000-yard receiving mark in 2 seasons...Left with 2 of the 3 highest single-season reception marks at the school with 72 and 70, trailing Sterling Sharpe's 74...Started 23 of his 24 career games...Broke the 100-yard receiving mark 11 times...Caught a pass in all 24 career games...
Named 2006 Liberty Bowl Offensive MVP in his final college game against Houston...Played in 2005 Independence Bowl against Missouri and caught career-high 12 passes...Granted medical redshirt in 2004.

PREP Standout at Gaffney (SC) High was tabbed as South Carolina Offensive Player of the Year as a senior by High School Sports Report...Top WR prospect in the state caught 25 prep TDs...Helped lead Gaffney to Class 4A state title on the hardwood with a 28-0 record and was named the Player of the Year in Class 4A hoops.

DYNAMIC DUG

Sidney Rice and Adrian Peterson have joined forces to make the Vikings a tough team to defend and have notched some of the top rushing/receiving marks in team history. In the 2009 game vs. Baltimore, Rice and Peterson combined to post 3 plays of 50+ yards- a 63 and 58-yard catches by Rice and a 58-yard run by Peterson. Scrimmage yards are combined rushing/receiving yards by individuals.

200 OR BUST

Sidney Rice had his career-high with 201 yards receiving vs. Detroit (11/15/09), a total that ranks 4th in team history.

VIKINGS SINGLE-GAME RECEIVING YARDS	
PLAYER, GAME	YARDS
Sammy White, vs. Detroit, 11/7/76	210
Randy Moss, at Chicago, 11/14/99	204
Paul Flatley, vs. Detroit, 10/24/65	202
Sidney Rice, vs. Detroit, 11/15/09	201

 VIKINGS SINGLE-SEASON RECEIVING YARDS

 PLAYER, SEASON
 YARDS

 Randy Moss, 2003
 1,632

 Randy Moss, 2000
 1,437

 Randy Moss, 1999
 1,413

 Cris Carter, 1995
 1,371

 Randy Moss, 2002
 1,347

 Jake Reed, 1996
 1,320

 Randy Moss, 1998
 1,313

 Sidney Rice, 2009
 1,312

RICE'S NFL TOTA	ALS											
			CEIVING					HING				
	iP/GS No				TD		Yds.	Avg.	Lg	TD		
2007 (Minn)					4	0	0	0.0	0	0		
2008 (Minn)					4	0	0	0.0	0	0		
Playoffs			7 13.5		0	0	0	0.0	0	0		
2009 (Minn)		-			8	0	0	0.0	0	0		
Playoffs		0 18			4	0	0	0.0	0	0		
Totals					16	0	0	0.0	0	0		
Playoffs	3/2 1	2 21	1 17.1	5 47t	4	0	0	0.0	0	0		
PASSING												
Year G	iP/GS	Att. Co	omp.	Pct.	Yards	Yds/Att	TD	INT	LG	Sk/Yds	s Ra	ting
2007 (Minn)	. 13/4	2	2	100.0	94	47.0	0	0	79	0/0) 11	8.8
2008 (Minn)	. 13/3	1	0	0.0	0	0.0	0	0	0	0/0) 3	39.6
2009 (Minn)	16/15	1	0	0.0	0	0.0	0	0	0	0/0) 3	89.6
Totals	42/22	2	2	50.0	94	23.5	0	0	79	0/0) 9	5.8
						ICE'S TOUC	HDOWNS	3				Dlay
SINGLE-GAME CA	AREER HIGHS	3				ame s. Green Bay	, 9/30/07	,		15 pass fro	m K. Ho	Play Icomb
Receptions			-		vs	s. San Diego	, 11/4/07	'		40 pass fro	m B. Bo	llinger
Receiving Yards.	201.	vs. Det	roit, 11/1	6/09		NY Giants, Detroit, 1:						
Long Reception	63.	vs. Bal	timore, 1	0/18/09		Green Bay						
TD Receptions	2.	vs. Sea	ttle, 11/2	22/09;		s. Houston, s. Green Bay						
		vs. NY	Giants, 1	/3/10		Arizona, 12						
Passing Attempts	32.	vs. Oal	kland, 11	/18/07		. San Franc						
Passing Completi	ions2.	vs. Oal	kland, 11	/18/07	vs. Green Bay, 10/5/09 14 pass from B. Favre vs. Seattle, 11/22/097 pass from B. Favre, 34 pass from T. Jackson							
Long Pass	79.	vs. Oal	kland, 11	/18/07	vs. Cincinnati, 12/13/09							
Passing Yards	0.4				10					C f-	T 1-	
	34.	vs. uai	kland, 11/	18/07								
y	94.	vs. Uai	kland, 11/	18/07	VS	s. NY Giants	, 1/3/10.		4 pa	ss, 12 pass	from B.	Favre
, and		VS. Ua	dand, 11/	/18/0/	vs vs @	s. NY Giants s. Dallas, 1/ New Orlea	s, 1/3/10. 17/10* ns, 1/24/	47 pas	4 pa s, 16 pa	ss, 12 pass ss, 45 pass 5 pass	from B. from B. from B.	Favre Favre Favre
, and g	54.	VS. Ual	dand, 11/	/18/07	vs vs @ To	s. NY Giants s. Dallas, 1/ New Orlea otal	s, 1/3/10. 17/10* ns, 1/24/	47 pas	4 pa s, 16 pa	ss, 12 pass ss, 45 pass 5 pass	from B. from B. from B.	Favre Favre Favre
Ü			·	/18/07	vs vs @ To *I	s. NY Giants s. Dallas, 1/ New Orlea otal playoffs	s, 1/3/10. 17/10* ns, 1/24/	47 pas 10*	4 pa	ss, 12 pass ss, 45 pass 5 pass	s from B. s from B. s from B.	Favre Favre Favre
RICE'S CAREER (ME (*-sta	rts)		vs vs @ To *I	s. NY Giants s. Dallas, 1/ New Orlea otal playoffs 1/30 Chic	s, 1/3/10. 17/10* ns, 1/24/	47 pas 10*1	4 pa	ss, 12 pass ss, 45 pass 5 pass 8.0	s from B. s from B. s from B.	Favre Favre Favre
RICE'S CAREER (2007 9/9 Atlanta.	GAME-BY-GAI No. 2	ME (*-stal Yards 10	rts) Avg. 5.0	Lg 6	vs vs @ To *! TD 12 0 12	s. NY Giants s. Dallas, 1/ New Orlea otal olayoffs 1/30 Chic 2/7 @ C	s, 1/3/10. 17/10* ns, 1/24/ cago Detroit*	17 pas	4 pa ss, 16 pa 	ss, 12 pass ss, 45 pass 5 pass 8.0 10.5 6.0	s from B. s from B. s from B. s from B.	Favre Favre Favre O O O
RICE'S CAREER (2007 9/9 Atlanta. 9/16 @ Detro	GAME-BY-GAI No. 2 oit0	ME (*-stal Yards 10 0	rts) Avg. 5.0 0.0	Lg 6 0	vs vs @ Tr *! TD 12 0 12 0 12	s. NY Giants s. Dallas, 1/ New Orlea otal olayoffs 1/30 Chic 2/7 @ C 2/14 @ A	s, 1/3/10. 17/10* ns, 1/24/ cago Detroit* rizona	47 pas 10*1 2 1	8 21 6 0	8.0 10.5 6.0 0.0	s from B. s from B. s from B. s from B.	Favre Favre Favre 0 0 0
RICE'S CAREER (2007 9/9 Atlanta. 9/16 @ Detrc 9/23 @ Kans.	GAME-BY-GAI No. 2	ME (*-stal Yards 10	rts) Avg. 5.0	Lg 6	VS V	s. NY Giants s. Dallas, 1/ New Orlea otal olayoffs 1/30 Chic 2/7 @ C 2/14 @ A 2/21 Atla	s, 1/3/10. 17/10* ns, 1/24/ cago Detroit*	47 pas 10*1 2 1	4 pa ss, 16 pa 	ss, 12 pass ss, 45 pass 5 pass 8.0 10.5 6.0	s from B. s from B. s from B. s from B.	Favre Favre Favre O O O
RICE'S CAREER (2007) 9/9 Atlanta. 9/16 @ Detro 9/23 @ Kans. 9/30 Green B 10/14 @ Chica	GAME-BY-GAI No	ME (*-stal Yards 10 0 21 75 13	Avg. 5.0 0.0 10.5 12.5	Lg 6 0 11 15t 13	VS V	s. NY Giants s. Dallas, 1/ New Orlea otal olayoffs 1/30 Chic 2/7 @ C 2/14 @ A 2/21 Atla 2/28 NY otals GP/ LAYOFFS	agorizonarizonarizonarigiants	47 pas 10*1 1 1 1 1 	8 21 6 0 9	8.0 10.5 6.0 9.0 9.4	8 15 6 0 9 23t	0 0 0 0 4
RICE'S CAREER (2007 9/9 Atlanta. 9/16 @ Detro 9/23 @ Kans. 9/30 Green B 10/14 @ Chica 10/21 @ Dalla	GAME-BY-GAI No. 2 2 oit. 0 as City* 2 as City 4 as 0	ME (*-stal Yards 10 0 21 75 13 0	ts) Avg. 5.0 0.0 10.5 12.5 13.0 0.0	Lg 6 0 11 15t 13 0	VS V	s. NY Giants s. Dallas, 1/ New Orlea otal olayoffs 1/30 Chic 2/7 @ C 2/14 @ A 2/21 Atla 2/28 NY otals GP/ LAYOFFS	cago Detroit* Giants	47 pas 10*1 1 1 1 1 	8 21 6 9	8.0 10.5 6.0 9.0	8 from B. 8 from B. 8 from B. 8 15 6 0	. Favre . Favre . Favre
RICE'S CAREER (2007) 9/9 Atlanta. 9/16 @ Detro 9/23 @ Kans. 9/30 Green B 10/14 @ Chica 10/21 @ Dalla 10/28 Philadel	GAME-BY-GAI No. 2 oit. 00 as City* 2 lay 6 ago 1 phia 3 go* 4	ME (*-star Yards 10 0 21 75 13 0 27 66	Avg. 5.0 0.0 10.5 12.5	Lg 6 0 11 15t 13	VS V	s. NY Giants s. Dallas, 1/1 New Orlea Dallas, 1/2 New Orlea Dallas, 1/2 New Orlea Dallas, 1/2 Dallas,	; 1/3/10. 17/10* ns, 1/24/ letroit* rizona rizona Giants GS: 13/3 adelphia	47 pas 10*1 1 1 15 15	8 21 6 0 9 141 27	8.0 10.5 6.0 9.0 9.4 13.5 Avg.	8 from B. 8 from B. 8 from B. 15 6 0 9 23t 14	0 0 0 0 4 TD
RICE'S CAREER (2007 9/9 Atlanta. 9/16 @ Detro 9/23 @ Kans 9/30 Green B 10/14 @ Chica 10/21 @ Dalla 10/28 Philadel 11/4 San Die	GAME-BY-GAI No	ME (*-star Yards 10 0 21 75 13 0 27 66 inactive	Avg. 5.0 0.0 10.5 12.5 13.0 0.0 9.0	Lg 6 0 11 15t 13 0 13 40	VS V	s. NY Giants s. Dallas, 1/1 New Orlea total	cago	47 pas 10*1 2 1 15 2	8 21 6 0 9 141 27 Yards	8.0 10.5 6.0 9.0 9.4 13.5 Avg. 8.5	8 15 6 0 9 23t 14 Long 9	0 0 0 0 4 0 TD 0
RICE'S CAREER (2007 9/9 Atlanta. 9/30 @ kans. 9/30 Green B 10/14 @ Chica 10/21 @ Dalla 10/28 Philadel 11/14 San Die 11/11 Green B 11/18 Oakland	GAME-BY-GAI No. 2 oit. 00 as City* 2 lay 6 ago 1 phia 3 go* 4	ME (*-star Yards 10 0 21 75 13 0 27 66	rts) Avg. 5.0 0.0 10.5 12.5 13.0 0.0 9.0	Lg 6 0 11 15t 13 0 13	vs vs vs vs vs vs vs vs	s. NY Giants s. Dallas, 1/1 New Orlea total	; 1/3/10. 17/10* ns, 1/24/ letroit* rizona rizona Giants GS: 13/3 adelphia	47 pas 10*1 2 15 15	8 21 6 0 9 141 27	8.0 10.5 6.0 9.0 9.4 13.5 Avg.	8 from B. 8 from B. 8 from B. 15 6 0 9 23t 14	0 0 0 0 4 TD
RICE'S CAREER (2007) 9/9 Atlanta. 9/16 @ Detro 9/23 @ Kans. 10/14 @ Chica 10/21 @ Dallal 10/28 Philadel 11/4 San Die 11/11 Green B 11/11 Green B 11/125 @ NY G 12/2 Detroit.	GAME-BY-GAI No. 20it	ME (*-star Yards 10 0 21 75 13 0 27 66 inactive 18 82 53	Avg. 5.0 0.0 10.5 12.5 13.0 0.0 9.0 16.5 9.0 27.3 10.6	Lg 6 0 11 15t 13 0 13 40 11 60t 22	vs vs vs vs vs vs vs vs	S. NY Giants S. Dallas, 1/1 New Orlea otal	i, 1/3/10. 17/10* ns, 1/24/ letroit* rizona diants Giants GS: 13/3 adelphia leteveland* leteroit* Francisce en Bay*	47 pas 10*	8 21 6 0 9 141 27 Yards 17 29 56	8.0 10.5 6.0 0.0 9.4 13.5 Avg . 8.5 9.7 14.0	8 15 6 0 9 23t 14 Long 9 13 30t 24	0 0 0 0 4 0 TD 0 0 1 1
RICE'S CAREER (2007 9/9 Atlanta. 9/16 @ Detro 9/23 @ Kans 9/30 Green B 10/14 @ Chica 10/21 @ Dalla 10/28 Philadel 11/14 San Die 11/14 Green B 11/18 Oakland 11/25 @ NY G 12/2 Detroit. 12/9 @ San F	GAME-BY-GAI No. 2 2 oit. 0 as City* 2 kay 6 g0 1 s. 0 phia 3 g0* 4 kay * 2 iants* 3 Francisco 2	ME (*-star Yards 10 0 21 75 13 0 27 66 inactive 18 82 53 21	Avg. 5.0 0.0 10.5 12.5 13.0 0.0 9.0 27.3 10.6 10.5	Lg 6 0 11 15t 13 0 13 40 11 60t 22 12	vs vs vs vs vs vs vs vs	S. NY Giants S. Dallas, 1/1 New Orlea otal	ago		8 8 21 6 0 9 141 27 Yards 17 29 566 70 61	8.0 10.5 6.0 9.0 9.4 13.5 Avg. 8.5 9.7 14.0 14.0 20.3	8 15 6 0 9 23t 14 Long 9 13 30t 24 47	0 0 0 4 0 TD 0 0 1 1 0 0 0 0 1 0 0 0 0 0 0 0 0 0 0
RICE'S CAREER (2007 9/9 Atlanta. 9/16 @ Detro 9/23 @ Kans. 9/30 Green B 10/14 @ Chica 10/21 @ Dalla 10/28 Philadel 11//4 San Die 11//11 Green B 11//18 Oakland 11/25 @ NY G 12/2 Detroit. 12/9 @ San F 12/17 Chicago 12/23 Washin	GAME-BY-GAI No. 2 2 oit. 0 as City* 2 iay. 6 igo. 1 s. 0 phia 3 go* 4 iay * 2 iants* 3 5 rancisco 2 tgton.	ME (*-stal Yards 10 0 21 75 13 0 27 66 inactive 18 82 253 21 10 inactive	Avg. 5.0 0.0 10.5 12.5 13.0 0.0 9.0 16.5 9.0 27.3 10.6	Lg 6 0 11 15t 13 0 13 40 11 60t 22	vs vs vs vs vs vs vs vs	S. NY Giants. S. Dallas, 1/ New Orlea. Jlayofts 1/30 Chicker 2/27 @ C 2/7 4 @ C 2/27 Atla 5/228 NY 6/228 NY 6/209 Phil 6/20 @ C 6/20 @ C 6/20 G 6/20	i, 1/3/10. 17/10* ns, 1/24/ letroit* rizona diants GS: 13/3 adelphia leteveland* leteroit* Francisc en Bay*		8 21 6 0 9 141 27 Yards 17 29 56	8.0 10.5 6.0 0.0 9.4 13.5 Avg . 8.5 9.7 14.0	8 from B. 8 from B. 8 from B. 15 6 0 9 23t 14 Long 9 13 30t 24 47 63 34	Favre Favre Favre O O O O O O O O O O O O O O O O O O O
RICE'S CAREER (2007 9/9 Atlanta. 9/16 @ Detro 9/23 @ Kans. 9/30 Green B 10/14 @ Chica 10/21 @ Dalla 10/28 Philadel 11/14 San Die 11/14 Green B 11/18 Oakland 11/25 @ NY G 12/2 Detroit. 12/9 @ San F 12/17 Chicago 12/23 Washini 12/30 @ Denv	GAME-BY-GAI No	ME (*-star Yards 10 0 21 755 13 0 27 66 inactive 18 82 53 3 21 10 inactive inactive	Avg. 5.0 0.0 10.5 12.5 13.0 0.0 9.0 16.5 9.0 27.3 10.6 10.5 10.5	Lg 6 0 11 15t 13 0 13 40 11 60t 22 12 10	vs vs vs vs vs vs vs vs	S. NY Giants S. Dallas, 1/1 New Orlea otal	i, 1/3/10. 17/10* ns, 1/24/* ns, 1/24/* cago rizona nita Giants GS: 13/3 adelphia conent cleveland* letroit* Francisc er Bay* it. Louis* itmore* ititsburgh irreen Bay irreen Bay	47 pas 10*1 2 15 2 	8 21 6 0 9 141 27 Yards 176 176 176 176 176 40	8.0 10.5 6.0 9.0 9.4 13.5 Avg. 8.5 9.7 14.0 20.3 29.3 12.4	8 from B. 8 from B. 8 from B. 8 from B. 15 6 0 9 23t 14 Long 9 13 30t 24 47 63 34 14	Favre Favre Favre Favre O O O O O O O O O O O O O O O O O O O
RICE'S CAREER (2007 9/9 Atlanta. 9/16 @ Detro 9/23 @ Kans. 9/30 Green B 10/14 @ Chica 10/21 @ Dalla 10/28 Philadel 11/14 San Die 11/14 Green B 11/18 Oakland 11/25 @ NY G 12/2 Detroit. 12/9 @ San F 12/17 Chicago 12/23 Washini 12/30 @ Denv	GAME-BY-GAI No. 2 2 oit. 0 as City* 2 iay. 6 igo. 1 s. 0 phia 3 go* 4 iay * 2 iants* 3 5 rancisco 2 tgton.	ME (*-stal Yards 10 0 21 75 13 0 27 66 inactive 18 82 253 21 10 inactive	Avg. 5.0 0.0 10.5 12.5 13.0 0.0 9.0 27.3 10.6 10.5	Lg 6 0 11 15t 13 0 13 40 11 60t 22 12	vs vs vs vs vs vs vs vs	S. NY Giants. S. Dallas, 1/ New Orlea total layofts //30 Chicker //31 @ C	in 1/3/10. in 17/10* in s, 1/24/* cago cago citeroit* crizona nta Giants Giants deleveland betroit* Francisc en Bay* it. Louis* itt. Louis* itteroit Bay roit		4 pa s, 16 pa 3 21 6 0 9 141 27 Yards 17 29 56 70 61 176 136 40 201	8.0 10.5 6.0 9.0 9.4 13.5 Avg. 8.5 9.7 14.0 20.3 29.3 12.4	8 from B. 8 from B. 8 from B. 15 6 0 9 23t 14 Long 9 13 30t 24 47 63 34	Favre Favre Favre Favre O O O O O O O O O O O O O O O O O O O
RICE'S CAREER (2007) 9/9 Atlanta. 9/16 @ Detro 9/23 @ Kans. 9/30 Green B 10/14 @ Chica 10/21 @ Dalla 10/28 Philadel 11/4 San Die 11/4 Green B 11/18 Oakland 11/25 @ NY G 12/2 Detroit. 12/9 @ San F 12/17 Chicago 12/23 @ Denv Totals CAREER (2008)	GAME-BY-GAI No. 2 oit	ME (*-star Yards 100 21 755 133 0 27 666 inactive 18 822 53 21 100 inactive inactive 396	Avg. 5.0 0.0 10.5 12.5 13.0 0.0 9.0 16.5 10.6 10.5 10.6 40.8 Avg.	Lg 6 0 11 15t 13 0 13 40 11 60t 22 12 10 60t Long	vs vs vs vs vs vs vs vs	S. NY Giants S. Dallas, 1/1 New Orlea otal	i, 1/3/10. 17/10* ns, 1/24/* ns, 1/24/* etroit* rizona nta Giants GS: 13/3 adelphia onent eleveland* letroit* Francisc en Bay* it. Louis* imore* firtsburgh freen Bay orit ttle* ago*		4 pas s, 16 pas 8 8 21 6 0 0 9 1411 27 Yards 17 29 566 70 61 136 40 201 89 89	8.0 10.5 6.0 9.0 9.4 13.5 Avg. 8.5 9.7 14.0 20.3 29.3 12.4 10.0 28.7 14.8	8 8 15 60 8 9 23t 14 Long 9 13 30t 24 47 63 34t 13 34t 33	Favre O 0 0 0 0 0 0 0 0 0 0 0 0 0 0 0 0 0 0
RICE'S CAREER (2007 9/9 Atlanta. 9/16 @ Detro 9/23 @ Kans. 9/30 Green B 10/14 @ Chica 10/21 @ Dalla 10/28 Philadel 11/4 San Die 11/14 Green B 11/18 Oakland 11/25 @ N Y G 12/2 Detroit. 12/9 @ San F 12/17 Chicago 12/23 Washin 12/17 Chicago 12/23 Washin 12/30 @ Denv Totals GP/GS:	GAME-BY-GAI No. 2 2 sit	ME (*-star Yards 10 0 21 755 13 0 27 66 inactive 18 82 53 3 21 10 inactive inactive inactive 396 Yards 31	Avg. 5.0 0.0 10.5 12.5 13.0 9.0 16.5 9.0 27.3 10.6 10.5 10.0 12.8 Avg. 15.5	Lg 6 0 11 15t 13 0 13 40 11 60t 22 12 10	vs vs vs vs vs vs vs vs	S. NY Giants S. Dallas, 1/1 New Orlea otal	i, 1/3/10. 17/10* ns, 1/24/* ns, 1/24/* cago rizona nta Giants Giants Giants conent leveland 'letroit* rizona adelphia conent leveland 'letroit* rit. Louis* timore* ritteburgh ritteburgh ritteburgh rittes cago * rizona*	47 passage	4 pas s, 16 pas 8 8 21 6 0 0 9 141 27 Yards 17 29 56 61 176 1176 1176 1189 89 89 89	8.0 10.5 6.0 0.0 9.0 9.4 13.5 Avg. 8.5 9.7 14.0 14.0 20.3 29.3 12.4 10.0 28.7 14.8 14.8 10.3	8 8 15 6 6 0 9 23t 14 Long 9 13 30t 24 47 663 34t 333 14	Favre O O O O O O O O O O O O O O O O O O O
RICE'S CAREER (2007 9/9 Atlanta. 9/16 @ Detro 9/23 @ Kans. 9/30 Green B 10/14 @ Chica 10/21 @ Dalla 10/28 Philadel 11/4 San Die 11//13 Green B 11//13 Qakland 11//25 @ NY G 12/2 Detroit. 12/9 @ San F 12/17 Chicago 12/23 Washin 12/30 @ Denv Totals GP/GS: 2008 9/8 @ Grees 9/8 @ Grees 9/14 Indiana 9/21 Carolina	GAME-BY-GAI No. 20:1	ME (*-stal Yards 10 0 21 13 0 27 66 inactive 18 82 25 3 21 10 inactive inactive 396 Yards 31 0 inactive inactive 30 inactive 30 inactive inactive 30 inactive inactive 30 inactive 30 inactive	Avg. 5.0 0.0 10.5 12.5 13.0 0.0 9.0 16.5 10.6 10.5 10.0 12.8 Avg. 15.5 0.0	Lg 6 0 11 15t 13 0 13 40 11 60t 22 12 10 60t Long 23t 0	VS V	S. NY Giants S. Dallas, 1/1 New Orlean Jayofts 1/30 Chickers Children Chil	i, 1/3/10. 17/10* ns, 1/24/* ns, 1/24/* eago rizona nta Giants GS: 13/3 adelphia onent eleveland* eleveland* elevit* ritsburgh irien Bay oit ritsburgh irien Bay oit eago* rizona* einnati* earolina* earolina* earolina*		4 pas s, 16 pas 8 8 21 6 0 0 9 1411 27 Yards 17, 29 566 70 61 1168 40 2011 89 89 72 39 69	8.0 10.5 6.0 9.0 9.4 13.5 Avg. 8.5 9.7 14.0 20.3 29.3 29.3 12.4 10.0 28.7 14.8 10.3 9.8 17.3	8 8 15 60 8 9 23t 14 Long 9 13 30t 24 447 63 34t 14 16 55	Favre O 0 0 0 0 0 0 0 0 0 0 0 0 0 0 0 0 0 0
RICE'S CAREER (2007 9/9 Atlanta. 9/16 @ Detro 9/23 @ Kans. 9/30 Green B 10/14 @ Chica 10/21 @ Dalla 10/28 Philadel 11/4 San Die 11/4 San Die 11/4 San Die 11/18 Oakland 11/25 @ NY G 12/2 Detroit. 12/9 @ San F 12/17 Chicago 12/23 @ Denv 12/17 Chicago 12/23 @ Denv 12/18 GP/GS: 2008 Oppone 9/8 @ Greer 9/14 Indianar 9/21 Carolina 9/28 @ Tenn	GAME-BY-GAI No	ME (*-star Yards 10 0 21 755 13 0 27 66 inactive 18 82 53 3 21 10 inactive inactive 396 Yards 31 0 0 inactive	Avg. 5.0 0.0 10.5 12.5 13.0 9.0 16.5 9.0 27.3 10.6 10.5 10.0 12.8 Avg. 15.5	Lg 6 0 11 15t 13 0 13 40 11 60t 22 12 10	vs vs vs vs vs vs vs vs	S. NY Giants S. Dallas, 1/1 New Orlea otal	aggo		4 pas s, 16 pas 8 8 21 6 0 0 9 141 27 Yards 17 29 56 70 61 176 116 40 201 89 972 39 69 69	8.0 10.5 6.0 0.0 9.0 9.4 13.5 Avg. 8.5 9.7 14.0 20.3 29.3 12.4 10.0 28.7 14.8 10.3 9.8 17.3 9.8 17.3 9.3	8 15 6 6 0 9 23t 14 Long 9 13 30t 24 47 66 34t 14 56 6 34t 14 56 6 25 12	Favre O O O O O O O O O O O O O O O O O O O
RICE'S CAREER (2007 9/9 Atlanta. 9/16 @ Detror. 9/23 @ Kans. 9/30 Green B 10/14 @ Chica 10/21 @ Dalla: 11/4 San Die 11//11 Green B 11//18 Oakland 11/25 @ NY G 12/2 Detroit. 12/9 @ San I 12/17 Chicago 12/23 Washing 12/30 @ Demy Totals GP/GS: 2008 Oppone 9/14 Indianay 9/21 Carolina 19/28 @ Greet 10/6 @ New	GAME-BY-GAI No. 20:1	ME (*-star Yards 10 0 21 75 13 0 27 66 inactive 18 82 53 21 10 inactive inactive inactive 396 Yards 31 0 inactive	Avg. 5.0 0.0 10.5 12.5 13.0 0.0 9.0 16.5 10.6 10.5 10.0 12.8 Avg. 15.5 0.0	Lg 6 0 11 15t 13 0 13 40 11 60t 22 12 10 60t Long 23t 0	vs vs vs vs vs vs vs vs	S. NY Giants. S. Dallas, 1/5 New Orlea S. Dallas, 1/7 O. D. Dallas S. D	i, 1/3/10. 17/10* ns, 1/24/* ns, 1/24/* eago rizona nta Giants GS: 13/3 adelphia onent eleveland* eleveland* elevit* ritsburgh irien Bay oit ritsburgh irien Bay oit eago* rizona* einnati* earolina* earolina* earolina*		4 pas s, 16 pas 8 8 21 6 0 0 9 1411 27 Yards 17, 29 566 70 61 1168 40 2011 89 89 72 39 69	8.0 10.5 6.0 9.0 9.4 13.5 Avg. 8.5 9.7 14.0 20.3 29.3 29.3 12.4 10.0 28.7 14.8 10.3 9.8 17.3	8 8 15 60 8 9 23t 14 Long 9 13 30t 24 447 63 34t 14 16 55	Favre O 0 0 0 0 0 0 0 0 0 0 0 0 0 0 0 0 0 0
RICE'S CAREER (2007) 9/9 Atlanta. 9/16 @ Detro 9/23 @ Kans. 9/30 Green B 10/14 @ Chica 10/21 @ Dalla 11/48 Can Die 11/48 Can Die 11/47 Chicago 12/29 @ San F 12/17 Chicago 12/23 Washin 12/20 Washin 12/20 @ Detroit. 12/30 @ Denv Totals GP/GS: 2008	GAME-BY-GAI No. 2 2 oit. 0 as City* 2 siay. 6 go 1 s. 0 ophia 3 go* 4 day. 5 Francisco 2 1 13/4 31 nt. No. n Bay* 2 coolis* 0 n Bay* 2 ncessee 1 Orleans	ME (*-star Yards 100 0 21 755 133 0 27 666 inactive 18 82 2 1 100 inactive inactive 396 Yards 31 0 inactive inactive 6 inactive inactive 100 100 100 100 100 100 100 100 100 10	Avg. 5.0 0.0 10.5 12.5 13.0 0.0 9.0 16.5 10.6 10.5 10.0 12.8 Avg. 15.5 0.0 6.0 0.0	Lg 6 0 11 15t 13 0 13 40 11 60t 22 12 10 60t Long 23t 0 6	vs vs vs vs vs vs vs vs	S. NY Giants S. Dallas, 1/1 New Orlean otal	i, 1/3/10. 17/10* ns, 1/24/* his, 1/24		4 pas s, 16 pas 8 21 6 0 0 9 141 27 Yards 17 29 566 136 40 201 118 89 9 72 39 69 56 112 1,312	8.0 10.5 6.0 0.0 9.0 9.4 13.5 Avg. 8.5 9.7 14.0 20.3 29.3 12.4 10.0 28.7 14.8 10.3 9.8 17.3 9.3 18.7 15.8	8 15 6 0 9 23t 14 Long 9 13 30 14 45 66 34t 15 50 63	Favre O O O O O O O O O O O O O O O O O O O
RICE'S CAREER (2007) 9/9 Atlanta. 9/16 @ Detror. 10/21 @ Dallar 10/21 @ Dallar 10/22 Philadel 11/4 San Die 11/11 Green B 11/18 Oakland 11/25 @ NY G 12/2 Detroit. 12/9 @ San I 12/17 Chicago 12/23 Washin; 12/30 @ Denv Totals GP/GS: 2008	GAME-BY-GAI No	ME (*-star Yards 10 0 21 13 0 0 27 66 inactive 18 82 53 21 10 inactive inactive 396 inactive inactive inactive 0 0 8	Avg. 5.0 0.0 10.5 13.0 0.0 9.0 16.5 10.0 10.0 12.8 Avg. 15.5 0.0 6.0 0.0 8.0	Lg 6 0 11 15t 13 0 13 40 11 60t 22 12 10 60t Long 23t 0 6	vs vs vs vs vs vs vs vs	S. NY Giants. S. Dallas, 1/ New Orlea S. Dallas, 1/ S. Dalla	i, 1/3/10. i, 1/3/10. ins, 1/24/		4 pas s, 16	8.0 10.5 6.0 0.0 9.0 9.4 13.5 Avg. 8.5 9.7 14.0 14.0 20.3 12.4 10.0 20.3 18.7 15.8 23.5	8 8 15 6 6 0 9 9 23t 14 Long 9 13 30t 24 47 16 63 34t 16 62 55 66 347t 47t 47t 47t 47t 47t 47t 47t 47t 47t	Favre Favre Favre Favre Favre Favre Favre Favre Favre Communication Comm
RICE'S CAREER (2007 9/99 Atlanta. 9/16 @ Detro 9/23 @ Kans. 10/14 @ Chica 10/21 @ Dalla 10/28 Philadel 11/4 San Die 11/4 San Die 11/17 Chicago 12/29 @ San F 12/17 Chicago 12/23 Washin 12/30 @ Denv Totals GP/GS: 2008 Oppone 9/8 @ Greet 9/14 Indianay 10/12 Detroit. 10/19 @ Chica 10/19 Detroit. 10/19 Detroit. 10/19 Detroit. 10/19 Detroit. 11/16 @ Tamp	GAME-BY-GAI No. 20it	ME (*-stal Yards 10 0 21 755 13 0 27 66 inactive 22 22 22 22 22 22 22 22 22 22 22 22 22	Avg. 5.0 0.0 10.5 12.5 13.0 0.0 9.0 16.5 10.6 10.5 10.0 12.8 Avg. 15.5 0.0 6.0 0.0	Lg 6 0 11 15t 13 0 13 40 11 60t 22 12 10 60t Long 23t 0 6	vs vs vs vs vs vs vs vs	S. NY Giants. S. Dallas, 1/1 New Orlea S. Dallas, 1/2 S. Dallas, 1/2 S. Dallas S.	i, 1/3/10. 17/10* ns, 1/24/* his, 1/24		4 pas s, 16 pas 8 21 6 0 0 9 141 27 Yards 17 29 566 136 40 201 118 89 9 72 39 69 56 112 1,312	8.0 10.5 6.0 0.0 9.0 9.4 13.5 Avg. 8.5 9.7 14.0 20.3 29.3 12.4 10.0 28.7 14.8 10.3 9.8 17.3 9.3 18.7 15.8	8 15 6 0 9 23t 14 Long 9 13 30 14 45 66 34t 15 50 63	Favre O O O O O O O O O O O O O O O O O O O
RICE'S CAREER (2007 9/99 Atlanta. 9/16 @ Detro 9/23 @ Kans. 10/14 @ Chica 10/21 @ Dallal 10/28 Philadel 11/4 San Die 11/4 San Die 11/17 Chicago 12/29 @ San F 12/17 Chicago 12/23 @ Denv Totals GP/GS: 2008 Oppone 9/8 @ Grene 9/14 Indianay 19/21 Qareni 10/6 @ New 10/12 Detroit. 10/19 @ Chica 11/2 Detroit. 10/19 @ Chica 11/2 Detroit. 10/19 @ Chica 11/2 Houstor	GAME-BY-GAI No. 20it. 00 as City* 22 ialay. 61 is. 00 phia 3 go* 4 iay. 65 is. 3 go* 4 iay. 61 in. 13 in. No. 1 in.	ME (*-star Yards 10 0 21 13 0 0 21 13 0 0 21 13 0 0 21 14 15 15 15 15 15 15 15 15 15 15 15 15 15	Avg. 5.0 0.0 10.5 12.5 13.0 0.0 9.0 16.5 9.0 27.3 10.6 10.5 10.0 12.8 Avg. 15.5 0.0 6.0	Lg 6 0 11 15t 13 0 13 40 11 60t 22 12 10 60t Long 23t 0 6	vs vs vs vs vs vs vs vs	S. NY Giants. S. Dallas, 1/1 New Orlea S. Dallas, 1/2 S. Dallas, 1	in 1/3/10. in 1/3		4 pas s, 16 pas 8 8 21 6 0 0 9 141 27 Yards 17 29 56 70 61 136 40 201 11 89 89 72 39 69 56 112 1,312	8.5 45 pass 8.0 10.5 6.0 0.0 9.0 9.4 13.5 Avg. 8.5 9.7 14.0 14.0 20.3 29.3 12.4 10.0 28.7 14.8 14.8 10.3 9.3 18.7 7 15.8 23.5 10.8	8 8 15 66 0 9 23t 14 Long 9 13 30t 24 477 14 566 34t 15 15 12 50 63 47t 20	Favre O 0 0 0 0 0 0 0 0 0 0 0 0 0 0 0 0 0 0



GAMES/STARTS (regular season, playoffs) 2007 (16/5), 2008 (15/0, 1/1), 2009 (16/0, 2/0). **Total-** 47/5, 3/1.

- All-Rookie honoree in 2007, ranked 3rd among NFL rookies with 4.5 sacks.
- Exceptional UT athlete was a full-time starter his final 3 seasons in football and was NCAA runner-up in the shot put.

OFF THE FIELD Majored in liberal arts at Texas...Father played collegiate football on the Ranger (TX) Junior College team that won a national title...Wife, Jayme Miller, is an accomplished rodeo barrel racer...Competed in shot put during 2009 offseason, re-kindling his track and field skills as an unattached thrower.

HONORS 2007 Pro Football Weekly All-Rookie Team.

PRO Productive player who provides quality depth along the Vikings star-studded defensive line...Notched sacks in 3 of the final 4 regular season games in 2009....Was the last Viking to sack Packers OB Brett Favre.

2009 Tied career-best with 4.5 sacks on the season...Posted sacks in 3 of the final 4 regular season games...Played in all 16 games and both playoff contests...Ranked 4th on team with 13 QB hurries...Had 1.5 of the Vikings 8.0 sacks against Green Bay (10/5), which was 1 sack shy of the Vikings team record in a game...Posted 3 tackles at Arizona (12/6).

2008 Saw action in 15 of the 16 regular season games as All-Pro DE Jared Allen's primary backup...Had a team-best 7 QB hurries in the Wild Card Playoffs vs. Philadelphia (1/4/09), also registering 2 solo tackles, and a tackle for a loss...Started Wild Card game in place of injured Ray Edwards, his lone start

of the season...Notched his 2nd sack and 1st forced fumble of the year when he knocked the ball free from Kurt Warner at Arizona (12/14)...Saw extensive action vs. NY Giants (12/28) after Edwards was injured and posted career-high 7 tackles...Sat out at Detroit (12/7) with knee injury, the 1st game of his NFL career he has missed.

2007 Earned spot on *Pro Football Weekly's* All-Rookie Team and started 5 games...Opened the final 4 straight games at RDE and started 1st career game at Detroit (9/16) at LDE...Ranked 3rd in the NFL for sacks among rookies with 4.5...Burst onto the scene with 2.0 sacks in the regular season opener vs. Atlanta (9/9)...Sacked Packers QB Brett Favre (9/30) on the day he broke the NFL TD passes record.

COLLEGE Etched his name throughout the Texas foot-ball and track record books...His 6 career blocked kicks set a UT record and his 4 blocks in 2003 tied a single-season record...2006 NCAA runner-up in shot put as a junior and won Big 12 shot put title in 2005 and 2006...Won Big 12 shot and discus titles in 2006...Holds the school record in the shot put at 68-4.25 and ranks 3rd in UT history with a discus mark of 195-10...Helped Longhorns win 2005 national championship with Rose Bowl win over USC...Earned consensus 2nd-Team All-Big 12 honors as a junior in 2005.

PREP All-State in football and track at Splendora (TX) High... Won Class 3A discus title as a junior and senior and shot title as a senior...Had best throws in all Texas classes as a senior at 215-2 in the discus and 66-2 in the shot...Had #40 jersey retired at Splendora High in 2004.

ROBISON'S NFL TOTALS

		Tacki	es								Special
Year	GP/GS	Solo	Asst.	Total	Sacks	INTs	PBU	TFL	QBH	FF/FR	Teams
2007 (Minn)	16/5	15	10	25	4.5	0	0	6.0	14	1/0	2
2008 (Minn)	15/0	12	8	20	2.5	0	1	3.0	19	1/0	0
Playoffs	1/1	2	0	2	0.0	0	0	1.0	7	0/0	0
2009 (Minn)	16/0	10	2	12	4.5	0	0	2.0	13	0/0	1
Playoffs	2/0	1	0	1	0.0	0	0	0.0	2	0/0	0
Totals	47/5	37	20	57	11.5	0	1	11.0	46	2/0	3
Playoffs	3/1	3	п	3	0.0	n	п	1.0	g	n/n	п

SINGLE-GAME CAREER HIGHS

Tackles	7	vs. NY Giants, 12/28/08
Sacks	2.0	vs. Atlanta, 9/9/07
Forced Fumble	1	vs. Oakland, 11/18/07;
		@ Arizona, 12/14/08
QB Hurries	5	@ Arizona, 12/14/08
Tackle For Loss	1.0	11, last @ Arizona, 12/6/09
Pass Defensed	1	vs Houston 11/2/08

ROBISON'S SACKS		
GAME	QB	SACKS
vs. Atlanta, 9/9/07	. Joey Harrington	2.0
vs. Green Bay, 9/30/07	. Brett Favre	1.0
@ Dallas, 10/21/07	. Tony Romo	0.5
vs. Oakland, 11/18/07	. Daunte Culpepper	1.0
vs. Green Bay, 11/9/08	. Aaron Rodgers	1.0
vs. Chicago, 11/30/08	. Kyle Orton	0.5
@ Arizona, 12/14/08	. Kurt Warner	1.0
vs. Green Bay, 10/5/09	. Aaron Rodgers	1.5
vs. Cincinnati, 12/13/09	. Carson Palmer	1.0
@ Chicago, 12/28/09	. Jay Cutler	1.0
vs. NY Giants, 1/3/10	. Eli Manning	1.0
Total	· ·	11.5



GAMES/STARTS (regular season, playoffs) 2001 (0/0-Wash.) 2002 (4/0-Mia.), 2003 (2/0-Mia.), 2004 (3/1-Mia.), 2005 (4/1-Mia.), 2006 (4/0-Hou.), 2007 (9/5-Hou.), 2008 (6/5-Hou.), 2009 (0/0-Minn.). **Total-** 32/12 (13/2-Mia, 19/10-Hou).

- . Started 10 games in 2 seasons for Houston.
- Native of Maquoketa, IA, starred at Iowa State, leading the Cyclones to their 1st bowl game in 22 years as a senior, topping Pitt in the Insight.com Bowl.

OFF THE FIELD Holds degree in marketing from Iowa State...Married to Maria with daughters, Ava and Lola, and a son, Peyton...Member of National Honor Society at Maquoketa High... Got involved in the community early in his Vikings career, helping stuff Easter baskets for victims of the Red River flooding in the spring of 2009...Avid golfer.

PRO Did not see action in 2009 with the Vikings, backing up Brett Favre and Tarvaris Jackson for the entire season...Acquired by the Vikings in a trade with Houston on 2/27/09...Has a 6-4 record in his past 10 starts...Has thrown a TD pass in 14 of the past 15 games he has played in... Has only been sacked 19 times in 562 career attempts...Has started games for Miami and Houston during his career...Originally entered the NFL as a 4thround draft pick (#109) by Washington in 2001...Traded from Washington to Miami during 2002 preseason...Spent 2002-05 seasons with Miami and 2006-08 with Houston...Signed as a free agent with Houston on 3/12/06...Went on injured reserve with broken throwing wrist on 11/28/06, suffering injury when he filled in as the holder on FG at NY Jets (11/26/06) and covered a missed FG, making the tackle on the play...Threw career-best 4 TDs vs. Tennessee (10/21/07) after coming into the game for injured starter Matt Schaub and threw for 249 yards in the 4th quarter, the 2nd-most 4th-quarter passing yards in NFL history... Had career-best 294 passing vs. Baltimore (11/9/08) against stingy Ravens defense...Notched career-best 4-1 record in 5 starts for the Texans in 2007...Played under Dave Wannstedt and interim coach Jim Bates for opening 3 seasons in Miami and under Nick Saban for the 2005 season with Dolphins... Spent rookie season of 2001 in Washington with head coach Marty Schottenheimer and traded by head coach Steve Spurrier to Miami during 2002 preseason...Darrell Bevell was a graduate assistant in 1997 at Iowa State when Rosenfels was a redshirt freshman QB.

2009 Did not see game action, serving as Vikings 3rd QB throughout the regular season and both playoff games...Was slated to battle Tarvaris Jackson for starting job during the season before veteran Brett Favre came out of retirement and joined the team after the 1st preseason game of the season...Started preseason opener at Indianapolis (8/14).

2008 Started 5 games in place of regular starter Schaub during the season...Helped Texans rank #3 in the NFL in total offense and #4 in passing offense...Threw for career-high 294 yards vs. Baltimore (11/9/08) in his 2nd start of the season, including a 60-yard TD pass to WR Kevin Walter...Had season-best 103.2 passer rating vs. the Vikings when he replaced Schaub at the Metrodome (11/2), completing 21-of-29 passes in the game... Won final 2 starts of the season at Cleveland (11/23) and vs. Jacksonville (12/1).

2007 Had best statistical season of his career, throwing for 1,684 yards and 15 TDs...Went 4-1 in 5 starts on the season, including wins over playoff-bound Tampa Bay and Jacksonville... Guided team to 1st career win in a start at Oakland (11/4)... Ranked behind only Patriots QB Tom Brady for 4th-quarter passing rating of 112.9... Threw 11 of his 15 TDs in the 4th quarter to lead the NFL...Ranks tied for 2nd in Texans history with 15 TD passes in a season...Notched 1st career rushing TD with a 5-yarder vs. Denver (12/13)...Had impressive outing vs. Tennessee (10/21) when he replaced Schaub in the 2nd quarter and went on to throw for 290 yards and 4 TDs, with 249 of the yards and all 4 TDs coming in the 4th quarter, as he rallied the team from a 32-7 deficit in the 4th quarter to take a 36-35 lead before a late Titans FG gave them the win... Had a pair of seasonlong 53-yard passes- a TD to WR Andre Davis vs. Tennessee (10/21) and a 53-yard gain to RB Ahman Green at Oakland (11/4)...Had a TD pass in each of the 9 games he played and 3 multiple-TD days.

2006 Saw action in 4 games...Threw all 3 TDs on the season at Tennessee (10/29) when he entered the game in the 2nd half, notching his 1st career passer rating of 100+ points, finishing with a 116.0 mark...Connected with Andre Johnson for a 10-yard pass, his 1st as a Texan, and added a pair of 4th-quarter scores to TE Owen Daniels.

2005 Played in 4 games and started 1...Threw TDs in 3 of his 4 appearances...Sparked the biggest comeback win in Dolphins history vs. Buffalo (12/4) when he rallied the team from a 23-3 4th-quarter deficit to take a 24-23 win, throwing for 272 yards and a pair of TDs, hitting RB Ronnie Brown on a 23-yard score with 7:35 remaining to cut the Bills lead and throwing the 4-yard game-winner to WR Chris Chambers with :06 remaining in the game...Entered game vs. NY Jets (12/18) in the 2nd half and engineered another 4th-quarter comeback win, trailing 17-10 entering the final quarter and guiding the Dolphins to 2 TDs, including a 50-yard TD pass to WR Marty Booker...Made his 1 pass attempt in 4th-quarter duty vs. Kansas City (10/21) memorable with a career-long 77-yard TD to Chambers.

2004 Played in 3 games and started 1st career contest in season finale at Baltimore (1/2/05)...Got off to a fast start vs. Ravens by throwing a 76-yard TD to Chambers on the 1st play from scrimmage and ended day with 264 yards...Only other action of the season came in games vs. Cleveland (12/26) and at San Francisco (11/28) when he didn't attempt a pass.

2003 Saw time in 2 games...Threw 1st career TD in 1st action of the season, hitting Donald Lee for a 21-yard score at Tennessee (11/9) with :20 left in the game...Connected on 1st career NFL pass with a 5-yard completion to RB Travis Minor in Tennessee game, ending day going 4-of-6 for 50 yards.

2002 Played in 4 games on the season but attempted all 3 passes in his 1st career game at Green Bay (11/4) on Monday Night Football, going 0-for-3...Spent training camp and bulk of preseason with Washington...Acquired by Dolphins from Redskins on 8/22/02 for a draft choice in the 2003 Draft.

2001 Spent rookie season primarily as Redskins 3rd QB after being drafted in the 4th round (#109)...Spent 2 weeks as the backup QB but did not play...Played under head coach Marty

Schottenheimer on the 8-8 Redskins club in the veteran coach's lone season with the team.

COLLEGE Was full-time starter as a junior and senior at lowa State...Guided Cyclones to Insight.com Bowl against Pittsburgh as a senior in 2000, the 1st bowl game for the school in 22 years... Team went 9-3 in 2000, including bowl win over Pitt...Ran for 14 TDs during his collegiate career, 10 of those coming as a senior... Served as co-captain as a senior... Redshirted as a freshman in 1996....Vikings coach Darrell Bevell was on ISU staff in 1997.

PREP Multi-sport athlete at Maquoketa High in rural eastern lowa...Earned All-State honors at DB...Lettered in football, basketball, baseball, tennis and track...Earned All-State honors in football, basketball and baseball and ran in the state track meet... Played #1 singles for the Cardinals tennis team.

ROSENFELS' NFL TOTALS

PASSING

Year	GP/GS	Att.	Comp.	Pct.	Yards	Yds/Att	TD	INT	LG	Sk/Yds	Rating
2001 (Was	h) 0/0	0	0	0.0	0	0.0	0	0	0	0/0	0.0
2002 (Mia)	4/0	3	0	0.0	0	0.0	0	0	0	0/0	39.6
2003 (Mia)	2/0	6	4	66.7	50	8.3	1	0	21t	0/0	131.9
2004 (Mia)	3/1	39	16	41.0	264	6.8	1	3	76t	3/16	41.0
2005 (Mia)	4/1	61	34	55.7	462	7.6	4	3	77t	0/0	81.5
2006 (Hou)	4/0	39	27	69.2	265	6.8	3	1	28	1/5	103.0
2007 (Hou)	9/5	240	154	64.2	1,684	7.0	15	12	53t	6/48	84.8
2008 (Hou)	6/5	174	116	66.7	1,431	8.2	6	10	61	9/58	79.5
2009 (Minr	1) 0/0	0	0	0	0	0.0	0	0	0	0/0	0
Totals	32/12	562	351	62.5	4,156	7.4	30	29	77t	19/127	81.2

Record as Starter (regular/playoffs): 6-6; 0-1 in 2004, 0-1 in 2005; 4-1 in 2007; 2-3 in 2008.

RUSHING

Year	Att.	Yards	Avg.	LG	TD
2002	2	-9	-4.5	-2	0
2003	1	-1	-1.0	-1	0
2005	6	15	2.5	12	0
2006	4	5	1.3	7	0
2007	21	51	2.4	19	1
2008	11	37	3.4	15	0
Totals	45	98	2.2	19	1

SINGLE-GAME CAREER HIGHS

Attempts	38vs .Baltimore, 11/9/08; @ Baltimor	e, 1/2/05
Completions	27vs. Tampa Bay, 12/9/07	
Passing Yards	294vs. Baltimore, 11/9/08	
TD Passes	4vs. Tennessee, 10/21/07	
Long Pass	77tvs. Kansas City, 10/21/05	
Highest QB Rating	.116.6vs. Tampa Bay, 12/9/07	
Rushing Attempts	7@ Oakland, 11/4/07	
Rushing Yards	25@ Tennessee, 12/2/07	Sage F
Long Rush	19@ Tennessee, 12/2/07	during
Rushing TDs	1vs. Denver, 12/13/07	of the

ROSENFELS' TD TARGETS
PLAYER TDs
Andre Johnson9
Kevin Walter5
Owen Daniels4
Chris Chambers3
David Anderson2
Ronnie Brown1
Marty Booker1
Andre Davis1
Joel Dreesen1
Vonta Leach 1
Donald Lee 1
Jeb Putzier 1
Total30

ROSENFELS RISES

Sage Rosenfels was the 6th QB drafted in 2001 by Washington during the 1-season tenure of Marty Schottenheimer as coach of the Redskins. In 2010, the Vikings will play againt 2 of Rosenfels' former teams- Washington and Miami.

UBS IN THE ZUUT NEL DRAFT	
PLAYER, TEAM	DRAFT POSITION
Michael Vick, Atlanta	1st Roud, #1 overall
Drew Brees, San Diego	2nd Round, #32 overall
Quincy Carter, Dallas	2nd Round, #53 overall
Marques Tuiasosopo, Oakland	2nd Round, #59 overall
Chris Weinke, Carolina	4th Round, #106 overall
Sage Rosenfels, Washington	4th Round, #109 overall
Jesse Palmer, NY Giants	4th Round, #125 overall
Mike McMahon, Detroit	5th Round, #149 overall
A.J. Feeley, Philadelphia	5th Round, #155 overall
Josh Booty, Seattle	6th Round, #172 overall
Josh Heupel, Miami	6th Round, #177 overall

ROSENFELS' CAREER GAME-BY-GAN	IE (* starts	; W-L for (games sta	rted onl	y)				
2002 MIAMI Att.	Comp.	Yards	Pct.	TD	INT	Lg	Sk/Yds	Rating	Score
11/4@ Green Bay	0	0	0.0	0	0	0	0/0	39.6	
11/240	0	0	0.0	0	0	0	0/0	0.0	
12/10 Buffalo0	0	0	0.0	0	0	0	0/0	0.0	
12/90	0	0	0.0	0	0	0	0/0	0.0	
Totals3	0	0	0.0	0	0	0	0/0	39.6	
2003 MIAMIAtt.	Comp.	Yards	Pct.	TD	INT	Lg	Sk/Yds	Rating	Score
11/9@ Tennessee6	4	50	66.7	1	0	21t	0/0	131.9	
11/270 Dallas0	0	0	0.0	0	0	0	0/0	0.0	
Totals 6	4	50	66.7	1	0	21t	0/0	131.9	
2004 MIAMIAtt.	Comp.	Yards	Pct.	TD	INT	Lg	Sk/Yds	Rating	Score
11/280 San Francisco0	0	0	0.0	0	0	0	0/0	0.0	
12/261	0	0	0.0	0	0	0	0/0	39.6	
1/2/05@ Baltimore*38	16	264	42.1	1	3	76t	3/16	42.0	L 23-30
Totals39	16	264	41.0	1	3	76t	3/16	41.0	
2005 MIAMI Att.	Comp.	Yards	Pct.	TD	INT	Lg	Sk/Yds	Rating	Score
10/211	1	77	100.0	1	0	77t	0/0	158.3	
11/20 @ Cleveland*10	5	14	50.0	0	2	7	0/0	16.7	L 0-22
12/4Buffalo37	22	272	59.4	2	1	57	0/0	89.0	
12/1813	6	99	46.1	1	0	50t	0/0	97.9	
Totals61	34	462	55.7	4	3	77t	0/0	81.5	
2006 HOUSTON Att.	Comp.	Yards	Pct.	TD	INT	Lg	Sk/Yds	Rating	Score
10/15 Dallas11	8	70	72.7	0	0	21	0/0	89.2	
10/29@ Tennessee25	18	186	72.0	3	1	28	0/0	116.0	
11/12 Jacksonville	1	9	33.3	0	0	9	1/5	42.4	
11/26 @ NY Jets 0	0	0	0.0	0	0	0	0/0	0.0	
Totals39	27	265	69.2	3	1	28	1/5	103.0	
2007 HOUSTON Att.	Comp.	Yards	Pct.	TD	INT	Lg	Sk/Yds	Rating	Score
10/14 Jacksonville 12	11	82	91.7	1	0	14	0/0	122.9	
10/21Tennessee35	22	290	62.9	4	3	53t	0/0	91.4	
10/28@ San Diego27	17	176	63.0	1	2	28t	1/1	63.2	
11/4@ Oakland*19	11	181	57.9	1	1	53	0/0	85.6	W 24-17
12/2@ Tennessee30	17	185	56.7	1	1	28t	1/16	72.2	
12/9	27	209	75.0	3	0	17	3/23	116.6	W 28-14
12/1327	16	200	59.3	1	1	29	0/0	79.2	W 31-13
12/23@ Indianapolis*36	22	233	61.1	2	3	28	0/0	63.8	L 15-38
12/3018	11	128	61.1	1	1	20	1/8	78.0	W 42-28
Totals240	154	1,684	64.2	15	12	53t	6/48	84.8	
2008 HOUSTON Att.	Comp.	Yards	Pct.	TD	INT	Lg	Sk/Yds	Rating	Score
10/51ndianapolis*33	21	246	63.6	1	1	39	2/11	83.6	L 27-31
11/2@ Minnesota29	21	224	72.4	2	1	23	2/16	103.2	
11/9Baltimore*38	23	294	60.5	1	4	60t	2/14	53.9	L 13-41
11/16 @ Indianapolis* 18	13	192	72.2	0	1	61	2/13	83.6	L 27-33
11/23 @ Cleveland*	24	275	75.0	1	2	22	1/4	84.8	W 16-6
12/124	14	200	58.3	1	1	46	0/0	81.9	W 30-17
Totals 174	116	1,431	66.7	6	10	61	9/58	79.5	

ROSENFELS' TOUCHDOWNS	
GAME	PLAY
@ Tennessee, 11/9/03 (1)	21 pass to Donald Lee
@ Baltimore, 1/2/05 (1)	
vs. Kansas City, 10/21/05 (1)	
vs. Buffalo. 12/4/05 (2)	
vs. NY Jets, 12/18/05 (1)	50 pass to Marty Booker
@ Tennessee, 10/29/06 (3)	
	1 pass to Vonta Leach
vs. Tennessee, 10/21/07 (4)	7 pass to D. Anderson, 6 pass to K. Walter, 7 pass to J. Putzier, 53 pass to A. Johnson
@ San Diego, 10/28/07 (1)	
@ Oakland, 11/4/07 (1)	
@ Tennessee, 12/2/07 (1)	28 pass to A. Johnson
vs. Tampa Bay, 12/9/07 (3)	
vs. Denver, 12/13/07 (2)	
@ Indianapolis, 12/23/07 (2)	
vs. Jacksonville, 12/30/07 (1)	2 pass to 0. Daniels
vs. Indianapolis, 10/5/08 (1)	
@ Minnesota, 11/2/08 (2)	3 pass to David Anderson, 14 pass to A. Johnson
vs. Baltimore, 11/9/08 (1)	
@ Cleveland, 11/23/08 (1)	
vs. Jacksonville, 12/1/08 (1)	
TOTAL	31

Vikings Honored 25th and 40th teams

As the Vikings celebrate the 50th season in 2010, past honors have been bestowed upon some of the greats in franchise history. The team recognized an all-time team in 1985 as part of the celebration of the 25th season and in 2000 announced the 40th-season all-time team.

VIKINGS 25TH SEASON ALL-TIME TEAM 1961-85

OFFENSE

WRs: Ahmad Rashad, Sammy White Ts: Ron Yary, Grady Alderman Gs: Ed White, Milt Sunde C: Ed White, Milt Sunde C: Es Stu Voigt GB: Fran Tarkenton

RBs: Bill Brown, Chuck Foreman

Head Coach: Bud Grant

RBS: BIII Brown, Unuck Foreman

K: Fred Cox

DEFENSE

DEs: Jim Marshall, Carl Eller
DTs: Alan Page, Gary Larsen
OLBs: Matt Blair, Roy Winston
ILBs: Jeff Siemon, Scott Studwell
Ss: Paul Krause, Karl Kassulke
CBs: Bobby Bryant, Ed Sharockman
P: Greg Coleman

VIKINGS 40TH SEASON ALL-TIME TEAM 1961-2000

OFFENSE
WRS: Ahmad Rashad, Cris Carter
Ts: Ron Yary, Tim Irwin
Gs: Ed White, Randall McDaniel
C: Mick Tingelhoff
TE: Steve Jordan
GB: Fran Tarkenton
RBs: Chuck Foreman, Robert Smith

K: Fred Cox

Head Coach: Bud Grant

Special Teams Coverage: Bill Brown

DEFENSE

DEs: Jim Marshall, Carl Eller
DTs: Alan Page, John Randle
LBs: Jeff Siemon, Matt Blair, Scott Studwell
Ss: Paul Krause, Joey Browner
CBs: Bobby Bryant, Carl Lee
P: Greg Coleman
Special Teams Returns: Darrin Nelson







GAMES/STARTS (regular season, playoffs) 2009 (14/1, 2/0), Total- 14/1, 2/0.

- Started vs. Cincinnati (12/13/09), making a clean sweep of the 2009 Vikings rookie class to all start a game during the season.
- Related to former Vikings 1st-round draft pick LB Dwayne Rudd and cousin of 2009 Falcons 1st-round DT Peria Jerry, a fellow Ole Miss teammate.

OFF THE FIELD Helped Vikings kick off the 2010 Vikings Children's Fund Summer Lunch Program at Ames Elementary School in St. Paul...Took part in the Vikings Planet Purple tree planting with 450 students at Jenny Lind School during the fall of 2009...Majored in criminal justice at Mississippi, earning his bachelor's degree in December 2008...Comes from a football family, cousin Peria Jerry was a fellow 2009 NFL Draft pick and related to Dwayne Rudd, a 1st-round pick by the Vikings in 1997...Recognized after 2008 spring practice with the Chucky Mullins Courage Award and wore the #38 patch to recognize the late Rebels player during the season.

PRO Collegiate teammates at Ole Miss with fellow Vikings Jayme Mitchell and Taye Biddle...The 5th of 5 members of the Vikings draft class in 2009 to start a game during the season... Joins a group of 4 SEC players selected by the Vikings and helped the SEC lead all college football conferences with 37 players drafted...The last Ole Miss player drafted by the Vikings was OT Everett Lindsay in 1993.

2009 Started 1st career game vs. Cincinnati (12/13), making him the 5th of 5 members of the Vikings 2009 rookie class to start a game during the regular season...Joined fellow defensive rookie MLB Jasper Brinkley starting on the Vikings defense vs. Cincinnati...Became 1st Vikings rookie to start a game at safety since Willie Offord in 2002...Posted season-best 5 tackles on defense at Arizona (12/6)...Ranked 3rd on Vikings with 19 special teams tackles, trailing only Pro Bowler Heath Farwell and Kenny Onatolu...Had season-high 3 special teams tackles vs. Baltimore (10/18) and vs. Cincinnati (12/13)...Inactive for 2 of opening 4 games, but played in final 12 regular season games and both playoff contests.

COLLEGE Durable and productive player for the Rebels, started all 44 games he played at Ole Miss...Served as a team captain as a senior...Was the SEC's active tackles leader during his career...Helped Rebels defense rank #2 in the SEC and #4 in

the country in rushing defense...Named SEC Defensive Player of the Week for his performance against Florida with career-high 11 solo tackles as a senior when the Rebels handed the eventual national champion Gators their only loss of the season and a rare loss at The Swamp...Started 10 games as a junior at SS...Started all 11 games he played as a sophomore in 2006, opening 7 at SS and 4 at LB...Redshirted in 2004.

PREP Led South Panola High in Batesville, MS to a 15-0 mark and the Class 5A state title as a senior...Helped team ascend to #9 in USA Today high school rankings...Named MVP of state title game...Team was 14-1 and state runner-up as a junior... All-State OLB as a senior.



Jamarca Sanford helped students plant trees at Jenny Lind School as part of the Vikings Planet Purple week in 2009.

SANFORD'S NFL TOTALS

Tackles										Special	
Year	GP/GS	Solo	Asst.	Total	Sacks	INTs	PBU	TFL	QBH	FF/FR	Teams
2009 (Minn)	14/1	12	3	15	0.0	0	0	0	0	1/0	19
Playoffs	2/0	0	0	0	0.0	0	0	0	0	0/0	1
Totals	14/1	12	3	15	0.0	0	0	0	0	1/0	19
Playoffs	2/0	0	0	0	0.0	0	0	0	0	0/0	1

SINGLE-GAME CAREER HIGHS

Tackles55	Arizona, 12/6/09
Forced Fumble1vs.	Seattle, 11/22/09
Special Teams Tackles3vs.	Baltimore, 10/18/09; vs. Cincinnati, 12/13/09



GAMES/STARTS (regular season, playoffs) 2004 (15/1-KC), 2005 (16/3-KC), 2006 (11/0-KC), 2007 (14/2-KC), 2008 (14/4, 1/1), 2009 (16/7, 2/2). **Total**- 86/17, 3/3 (30/11, 3/3-Minn., 56/6-KC).

- Has started 11 games in the past 2 seasons for the Vikings, including a career-best 7 in 2009.
- Childhood friends with NFL CB Asante Samuel from their days in Ft. Lauderdale.

OFF THE FIELD Majored in sociology...Has a son, Benny III, and a daughter, Brianna...Teammates at Iowa with Vikings LB Chad Greenway...High school teammates with Eagles CB Asante Samuel at Boyd Anderson High in Ft. Lauderdale.

PRO Veteran DB has 17 career starts to his credit, including 2 starts in the 2010 Playoffs...Started 1st career playoff game vs. Philadelphia (1/4/09) in NFC Wild Card game...Teammates with DE Jared Allen in Kansas City...Started 4 games in 2008, his 1st season with the Vikings...Set career-high with 2 INTs in 2008... Joined the Vikings as a free agent on 3/25/08...Started 6 career games in his 4-year career with Chiefs, including career-best 3 in 2005...Had career-best 2.5 sacks in 2005 and career-high 30 tackles...Served as a backup in 2006 and 2007 to veteran CB Ty Law...Played under Dick Vermeil in his final season as an NFL head coach in 2005...Originally entered the NFL as a rookie free agent with Kansas City in 2004.

2009 Had career-best 7 starts in the regular season and started both playoff contests...Stepped in at CB when starter Antoine Winfield was sidelined by injury...Wings went 5-2 in the 7 starts...During 6-game span when he filled in for Winfield at LCB he notched 25 tackles, 2 passes defensed and 2 forced fumbles... Beat his previous career high in tackles by 10 for the season with 55 and had a career-best 7 passes defensed...Notched season-high 7 tackles at St. Louis (10/11) along with a tackle for loss and batting down a pass in the end zone...Started both playoff games, the 1st time in his career he advanced to a Championship game.

2008 Was active for all but 2 games including 11 straight to end the season...Got starts in 3 consecutive weeks as the nickel back vs. Chicago (11/30), at Detroit (12/7), and at Arizona (12/14)...Ranked 2nd among Vikings with 13 INT-return yards for the season and tied for team-high with 2 picks... Led the Vikings in special teams tackles in Wild Card Playoff vs. Philadelphia (14/409), adding 3 on the defensive side of the ball...Posted a season-high 7 tackles against Arizona (12/14)... Grabbed 1st INT as a Viking at Jacksonville (11/23)...Snared his 2nd INT is consecutive weeks, grabbing a Kyle Orton pass vs. Chicago (11/30).

2007 Had 2 starts in his 14 games...Snared 2nd career INT vs. Green Bay (11/4), taking a pass off Brett Favre back 15 yards to set up a Chiefs TD...Moved into kickoff return role, posting 15 returns...Joined LB Donnie Edwards to force a fumble vs. Oakland (11/25) and recovered on the same play.

2006 Notched 10 special teams tackles while playing in 11 games...Had career-best 3 special teams stops vs. Denver (11/23/06)...Inactive for AFC Wild Card Playoff game at Indianapolis (1/6/07)...Missed 5 games with knee injury suffered vs. San Francisco (10/1).

2005 Saw action in all 16 games and started career-best 3 contests...Had 2.5 sacks, his career total for sacks...Had 1st career sack and forced a fumble on the play with a strip of Raiders OB Kerry Collins at Oakland (9/18)...Started 1st career game vs. Philadelphia (10/2), opening the game at CB and followed it with starts at Houston (11/20) and at Dallas (12/11)...Shared a sack of Gus Frerotte at Miami (10/21) and had a full sack of Jon Kitna vs. Cincinnati (1/1/06) in regular season finale...Posted career-high 10 tackles at Houston (11/20).

2004 Saw action in 15 games and started 1...Started 1st career game when Chiefs opened in dime defense at Jacksonville (10/17)...Snared 1st career INT off Kerry Collins vs. Oakland (12/25/04)...Played 1st career game vs. Carolina (9/19)...Forced a fumble on Chargers RB Michael Turner at San Diego (1/2/05).

COLLEGE Started 15 games in his 24 contests at Northern lowa for his final 2 collegiate seasons...Earned 1st-Team All-Gateway Conference recognition as a senior with 48 tackles, 2 INTs and 18 passes defensed while also seeing time on offense with 7 catches for 147 yards and 2 TDs...In his 1st season at UNI, was named to the Gateway's All-Newcomer Team in 2002... Notched 4 INTs as a junior in 2002...Started 20 of the 24 games he played at lowa as a freshman and sophomore...Started all 12 games in 2001 as a sophomore and 8 times in 2000.

PREP Honorable Mention All-State honoree at Boyd Anderson High in Ft. Lauderdale, FL...Named 1st-Team All-Broward County...Lettered in football, wrestling, volleyball and track.



Benny Sapp and teammates showed off their carpentry skills at the annual Vikings Playground Build at Nellie Stone Johnson School in Minneapolis.

		Tackl	es								Special
Year	GP/GS	Solo	Asst.	Total	Sacks	INTs	PBU	TFL	QBH	FF/FR	Teams
2004 (KC)	15/1	9	6	15	0.0	1 (0)	3	-	1	1/0	13
2005 (KC)	16/3	30	15	45	2.5	0	6	-	3	1/0	6
2006 (KC)	11/0	10	1	11	0.0	0	0	-	0	0/0	10
2007 (KC)	14/2	27	3	30	0.0	1 (15)	2	-	0	1/1	1
2008 (Minn)	14/4	12	10	22	0.0	2 (13)	4	0.0	0	0/0	8
Playoffs	1/1	3	0	3	0.0	0	0	0.0	0	0/0	2
2009 (Minn)	16/7	47	8	55	0.0	0	7	3.0	0	2/0	5
Playoffs	2/2	5	0	5	0.0	0	0	0.0	0	0/0	0
Totals	86/17	135	43	178	2.5	4 (28)	22	3.0	4	5/1	43
Playoffs	3/3	8	0	8	0.0	0	0	00.0	0	0/0	2

SINGLE-GAME CAREER HIGHS

SAPP'S NFL TOTALS

T	10 0 10 10 14 10005
rackies	10@ Houston, 11/2005
Interception	1vs. Oakland, 12/25/04; vs. Green Bay, 11/4/07; @ Jacksonville, 11/23/08; vs. Chicago, 11/30/08
Long INT Return	15vs. Green Bay, 11/4/07
Sack	1.0@ Oakland, 9/18/05; vs. Cincinnati, 1/1/06
Passes Defensed	2vs. Denver, 12/19/04; @ Jacksonville, 11/23/08
Forced Fumble	13, last vs. San Diego, 11/25/07
Fumble Recovery	1vs. Oakland, 11/25/07
Special Teams Tackles	3vs. Denver, 11/23/06

SAPP'S INTERCEPTIONS			SAPP'S SACKS		
GAME	QB	INT	GAME	QB	SACK
vs. Oakland, 12/25/04	Kerry Collins	1 (0)	@ Oakland, 9/18/05	Kerry Collins	1.0
vs. Green Bay, 11/4/07	Brett Favre	1 (15)	@ Miami, 10/21/05	Gus Frerotte	0.5
@ Jacksonville, 11/23/08	David Garrard	1 (-1)	vs. Cincinnati, 1/1/06	Jon Kitna	1.0
vs. Chicago, 11/30/08	Kyle Orton	1 (14)	Total		2.5
Total	•	4 (28)			
		` '			

VIKINGS OF TOMORROW ON THE BIG STAGE

Not only does football offer youngsters skills to play the game - but more importantly, football provides them with skills and opportunities to succeed in life. The entire Minnesota Vikings organization supports youth of all ages participating in the game we all love, both on and off the field. We recognize that these youngsters are the future of the NFL, making youth football a top priority of the organization.

The mission of the Vikings of Tomorrow youth football program

is to give back to the community by introducing amateur leagues to the fundamentals of football at the professional level. By working hand-in-hand with various youth football programs and partners throughout the region, the Vikings of Tomorrow program is designed to support, promote and expand the sport of amateur football and the broad appreciation of the game.

Since its inception in 2007, the Vikings of Tomorrow youth football program has provided thousands of amateur football players (ages 8-14) with the unforgettable opportunity to play on the Vikings turf in either pregame, halftime or postgame scrimmages at Mall of America Field, including the annual Vikings of Tomorrow vs. Mascot Challenge. In addition to showcasing their talent on the field, the youth players also have the chance to cheer on the Purple from the stands, appear on the video board and received a commemorative photograph to capture the lasting memories of their experience.

For more information on the Vikings of Tomorrow program, visit Vikings.com.





The Vikings of Tomorrow program allows youth to play on the same field the Vikings do on Sunday mornings.



LITO SHEPPARD

CORNERBACK

Height: 5-10 Weight: 194

DOB: 4-8-81 College: Florida Acquired: FA for 2010 NFL Season: 9

Vikings Season: 1



GAMES/STARTS (regular season, playoffs) 2002 (12/0, 0/0-Phil.), 2003 (16/9, 2/0-Phil.), 2004 (15/15, 3/3-Phil.), 2005 (10/10-Phil.), 2006 (13/13, 1/1-Phil.), 2007 (11/11-Phil.), 2008 (16/3, 3/0-Phil.), 2009 (11/9, 3/2-NYJ). Total- 104/70, 12/6 (93/61, 9/4-Phil., 11/9, 3/2-NYJ).

- \bullet Joined Vikings the day before the 2010 NFL Draft as a free agent.
- Played under Vikings coaches Brad Childress and Leslie Frazier during his tenure with the Philadelphia Eagles.
- Has returned 3 career INTs for TDs, including an NFL-record 2 INT returns of 100+ yards, both against the Dallas Cowboys.
- Played in Super Bowl XXXIX with Philadelphia and named to Pro Bowl in 2004 and 2005.

OFF THE FIELD Majored in sociology...Married to Nicole, has daughters Reighan and Mya and sons, Terrell and Boston... Avid car collector, lists his '73 Caprice as his favorite...Works with disadvantaged and at-risk kids through his Good Sheppard Foundation...Has the name of his slain cousin, Terrell, tattooed on his chest and named his son after his close friend he considered a brother...Influenced heavily as a child by his grandfather, Lovell Sheppard...Cousin of Florida and NFL WR Jabar Gaffney.

HONORS Tabbed as 1st-Team Associated Press All-Pro in 2004...Named to Pro Bowl following 2004 and 2006 seasons... NFC Defensive Player of the Month in October 2004...Earned NFC Defensive Player of the Week vs. Dallas (11/4/07), vs. Dallas (10/8/06), vs. Carolina (10/17/04).

PRO Seasoned veteran has most the 2nd-most career INTs among any active Vikings with 19...Holds NFL record with 2 INT returns of 100+ yards, a 102-yarder for a TD off Drew Bledsoe vs. Dallas (10/8/06) and a 101-yarder for a TD off Vinny Testaverde at Dallas (11/15/04)...Has 3 career INT-return TDs... Has been named to a pair of Pro Bowls, going to the all-star game following the 2004 and 2005 seasons...Started in Super Bowl XXXIX for Philadelphia...Ranked 2nd in NFL with 157 INT

ALOHA VIKINGS

Vikings CB Lito Sheppard joins a strong list of Vikings players who have earned Pro Bowl trips in their careers. There are 12 current Vikings who have been Pro Bowlers with Sheppard marking the 5th defensive player on the Vikings roster to be honored.

PRO BOWL BERTHS AMONG CURRENT VIKINGS

PLAYER	SEASON
Brett Favre, QB 1992, '93, '95, '9	6, '97, '01, '02, '03, '07, '08, '09
Steve Hutchinson, G20	003, '04, '05, '06, '07, '08, '09
Kevin Williams, DT	2004, '06, '07, '08, '09
Pat Williams, DT	2006, '07, '08
Adrian Peterson, RB	2007, '08, '09
Jared Allen, DE	2007, '08, '09
Antoine Winfield, CB	
Lito Sheppard, CB	2004, '06
Heath Farwell, ST	2009
Percy Harvin, KR	2009
Bryant McKinnie, T	2009
Sidney Rice, WR	2009





return yards in 2006, trailing only Champ Bailey's 162...Ranked 3rd in the NFL with career-best 172 INT return yards in 2004... Started 6 of the 12 playoff games he has been in...Played in 2008 NFC Championship game for Philadelphia and 2009 AFC Championship Game for NY Jets...Selected with the #26 overall pick by Philadelphia in 2002.

2009 Started 9 of his 11 games during the regular season and 2 of 3 in the playoffs in his lone season with the Jets...Helped team advance to AFC Championship game against Indianapolis... Grabbed an INT and ranked 4th on team with 9 passes defensed... Acquired by NVJets in trade with Philadelphia on 2/28/09.

2008 Played in all 16 games in the regular season and all 3 playoff contests, starting 3 games in the regular season...Helped Eagles advance to NFC Championship game at Arizona...Helped preserve win vs. Atlanta (10/26) when he intercepted Rookie of the Year Matt Ryan in the end zone.

2007 Started all 11 games he played in...Grabbed an INT off Tony Romo at Dallas (12/16) that set up an Eagles TD in the 10-6 win...Earned NFC Defensive Player of the Week honors for his game at Dallas...Had both INTs during the season off Romo.

2006 Earned 2nd trip to the Pro Bowl...Had career-best 6 INTs during the season and ranked 2nd in the NFL with 157 INT return yards, trailing only Champ Bailey's 162...Started all 13 games he played in during the regular season and 1 playoff contest... Had longest INT return of his career and longest in the NFL in 2006 with 102-yard TD return vs. Dallas (10/8), scoring with :16 remaining in the game to give Philadelphia a 38-24 win...Earned NFC Defensive Player of the Week honors for game vs. Dallas when he had a pair of INTs off Drew Bledsoe...Preserved an Eagles win vs. Carolina (12/4) when he picked off Jake Delhomme in the end zone with seconds remaining to seal a 27-24 win.

2005 Had promising season cut short by injury after 10 games when he led the team with 3 INTs...Posted 1st career game with a sack and INT vs. San Francisco (9/18)...Forced a fumble on WR Keyshawn Johnson at Dallas (10/9) that was recovered by fellow DB Sheldon Brown and returned 80 yards for a TD...Had season-long 33-yard INT return of a Drew Brees pass vs. San Diego (10/23).

2004 Earned 1st career Pro Bowl honors and tabbed as a 1st-Team All Pro by Associated Press and Pro Football Weekly... Started all 15 games he played during the regular season and all 3 playoff games, culminating in starting Super Bowl XXXIX against New England...Led team with 5 INTs and posted career-best 172 INT return yards and had career-best 2 INT return TDS...Named NFC Defensive Player of the Month for October...Garnered 1st career NFC Defensive Player of the Week when he had 2 INTs off Jake Delhomme vs. Carolina (10/17), including his 1st career

TD on a 64-yard INT return... Returned 2nd TD of the season at Dallas (11/15) with a 101-yard return TD.

2003 Started 9 games and played in all 16 during the regular season and played in both post-season games...Had 1st career INT and returned it 34 yards at Atlanta (11/2) off Kurt Kittner...Posted a forced fumble vs. New Orleans (11/23).

2002 Played in 12 games during rookie campaign during regular season but was inactive for playoff game...Notched career-best 13 special teams tackles...Selected #26 overall in the NFL Draft.

COLLEGE Twice earned All-America honors during his 3 seasons at Florida...Was only the 4th UF sophomore to be named All-America in 2000...Declared for NFL draft after his junior season...Returned a pair of kickoff returns for TDs...Started 22 games for the Gators.

PREP Standout DB at Jacksonville's Raines High...USA Today and Parade All-America...Named nation's top DB by Parade... Earned Class 4A All-State as a junior and senior...Notched 18 picks in final 2 seasons...Competed in track and field.

SHEPPARD'S NFL TOTALS

SHEFFARD S NEL TOTALS	•									
	Tack	les								Special
Year GP/GS	Solo	Asst.	Total	Sacks	INTs	PBU	TFL	QBH	FF/FR	Teams
2002 (Phil)12/0	7	1	8	0.0	0	0			0/0	13
2003 (Phil)16/9	39	16	55	0.0	1 (34)	15			1/0	2
Playoffs	1	0	1	0.0	0	0			0/0	0
2004 (Phil) 15/15	49	10	59	1.0	5 (172)	11			0/0	1
Playoffs 3/3	9	2	11	0.0	0	5			0/0	0
2005 (Phil) 10/10	24	9	33	1.0	3 (72)	6			1/0	0
2006 (Phil) 13/13	24	7	31	0.0	6 (157)	9			0/1	0
Playoffs 1/1	3	1	4	0.0	0	0			1/0	0
2007 (Phil) 11/11	39	8	47	0.0	2 (25)	3			0/0	0
2008 (Phil)16/3	17	6	23	0.0	1 (0)	5			1/0	1
Playoffs 3/0	2	0	2	0.0	0	0			0/0	0
2009 (NYJ) 11/9	24	6	30	0.0	1 (0)	9	0.0	0	0/0	0
Playoffs 3/2	8	1	9	0.0	0	1	0.0	0	0/0	0
Totals104/70	223	63	286	2.0	19 (460)	58			3/1	17
Playoffs12/6	21	6	27	0.0	0 (0)	6			1/0	0

SINGLE-GAME CAREER HIGHS

Total

Tackles	11@ Cleveland, 10/24/04
Solo Tackles	8@ Cleveland, 10/24/04
Interception	2vs. Carolina, 10/17/04; vs. Dallas, 10/8/06
Long INT Return	102tvs. Dallas, 10/8/06
Sack	1.0@ Chicago, 10/3/04; vs. San Francisco, 9/18/05
Passes Defensed	4vs. Atlanta, 10/26/08
Forced Fumble	13 times, last @ Cincinnati, 11/16/08
Fumble Recovery	1@ NY Giants, 12/17/06

SHEPPARD'S INTERCEPT	TONS		SHEPPARD'S SACKS		
GAME	QB	INT (Yds)	GAME	QB	SACK
@ Atlanta, 10/26/03	Kurt Kittner	1 (34)	@ Chicago, 10/3/04	Jonathan Quinn	1.0
vs. Carolina, 10/17/04	Jake Delhomme	22 (64)	vs. San Francisco, 9/18/05	5 Tim Rattay	1.0
@ Cleveland, 10/24/04	Jeff Garcia	1 (0)	Total		2.0
@ Dallas, 11/15/04	Vinny Testavero	le1 (101t)			
vs. Dallas, 12/19/04	Vinny Testavero	ie1 (7)	SHEPPARD'S TOUCHDOW	VNS	
vs. San Francisco, 9/18/0	5 Tim Rattay	1 (34)	GAME		PLAY
vs. San Diego, 10/23/05	Drew Brees	1 (33)	vs. Carolina, 10/17/04	64 interce	ption return
vs. Dallas, 11/14/05	Drew Bledsoe	1 (5)	@ Dallas, 11/15/04	101 interce	ption return
vs. Dallas, 10/8/06	Drew Bledsoe	2 (102)	vs. Dallas, 10/8/06	102 interce	ption return
@ New Orleans, 10/15/06	Drew Brees	1 (29)	Total		3
@ Indianapolis, 11/26/06.	Peyton Manning	g1 (25)			
vs. Carolina, 12/4/06	Jake Delhomme	21 (0)			
@ Dallas, 12/25/06	Tony Romo	1 (1)			
vs. Dallas, 11/4/07	Tony Romo	1 (9)			
@ Dallas, 12/16/07	Tony Romo	1 (16)			
@ Atlanta, 10/26/08	Matt Ryan	1 (0)			
@ Houston, 9/13/09	Matt Schaub	1 (0)			

19 (460)



VISANTHE SHIANCOE

TIGHT END

Height: 6-4 Weight: 250

DOB: 6-18-80

College: Morgan State Acquired: UFA (NYG) for 2007

NFL Season: 8 Vikings Season: 4 81

GAMES/STARTS (regular season, playoffs) 2003 (16/7-NyG), 2004 (16/7-NyG), 2005 (16/5, 1/0-NYG), 2006 (16/4, 1/0-NYG), 2007 (16/15), 2008 (16/15, 1/1), 2009 (16/16, 2/2). Total- 112/69, 5/3 (48/46, 3/3-Minn, 64/23, 2/0-NYG).

- . Set Vikings record for TD catches by a TE with 11 in 2009.
- Tied for 3rd-most TD catches in the NFL over the past 2 seasons, trailing only Larry Fitzgerald and Randy Moss.
- Took part in Holiday season by hosting Shop With A Viking for youth from A-Mon-Nue Sports Association.

OFF THE FIELD Joined Vikings owner Zygi Wilf on a Vikings You Made the Team Community Tour to Austin, MN along with Sidney Rice...Hosted kids from A-Mon-Nue Sports Association for Shop With A Viking event at Sports Authority during the Holiday season, adding money out of his own pocket to the gift cards the kids were presented...Joined several teammates for A Gelebration of Sorts, assembling Hallowene costumes from donated items in fall 2009...Owns two ferrets...Majored in information technology at Morgan State...Assisted the coaching staff at Morgan State during the 2009 offseason...Hosted a free youth football camp in Prince George County, MD during summer 2010 with fellow NFLer Darnell Dockett...2009 recipient of the Korey Stringer Good Guy Award which is voted on by Twin Cities media members.

PRO Had career-best season in 2009 with 11 TDs, a new Vikings record for TDs by a TE in a season...Ranks 2nd in team history for career TD catches by a TE with 19, trailing Steve Jordan...Has caught a pass in every game during the 2008 and 2009 seasons...Has blocked for a 1,200+ yard rusher in each of his 7 NFL seasons...Durable vet who has not missed a game in his 7 NFL seasons, playing in 112 regular season games and 5 playoff contests...Part of the Vikings 2009 and 2008 NFC North titles and Giants 2005 NFC East championship team...Giants advanced to the playoffs in 2005 and 2006...Helped RB Tiki Barber rush for over 1,200 yards in each of his 4 seasons in New York...Helped Barber rush for the top 3 single-season totals in team history and for 5 of the top 6 single-game rushing totals in the Giants record book...A 3rd-round pick (#91) by the Giants in 2002.

2009 Set team record for a Vikings TE with 11 TD catches... Tied for 4th-most receiving TDs in the NFL during the season and had 2nd-most by a TE...Caught 1st career playoff TD vs. Dallas (1/17/10)...Set career playoff high with 83 yards in NFC Championship game at New Orleans (1/24/10)...Posted 2nd career 2-TD day vs. Baltimore (10/18), playing against his hometown team...Caught career-high 8 passes vs. Seattle (11/22)... Helped block for Adrian Peterson as he rushed for 1,383 yards, the 3rd-highest rushing total in team history, and set new Vikings record with 18 rushing TDs...Big reason the Vikings passing offense jumped to #8 in the NFL, a 17-position improvement over the previous season.

2008 Developed into a consistent playmaker and threat in his 2nd Vikings season...Had career-best season in all statistical categories...Led NFC and ranked 3rd among NFL TEs with 7 TD catches...Tied with WR Bernard Berrian for Vikings TD reception lead...Fell 1 TD shy of matching then-Vikings record for TD receptions in a season of 8 held by Joe Senser in 1981...Posted the 2nd-best receiving yards in a game by a Vikings TE with 136 vs. Atlanta (12/21), trailing only Steve Jordan's 179 at Washington (11/2/86), and tied Vikings record for TDs by a TE in a game at 2...Hauled in 4-vard TD pass from RB Chester Taylor on Monday Night Football at New Orleans (10/6)...Entered 2008 with 576 career receiving yards, a total he passed in the 15th game of the season, ending with 596 yards...Helped RB Adrian Peterson set Vikings single-season rushing record with 1,760 yards and become the 1st Vikings RB to lead the NFL...Caught a pass in all 16 regular season games and the Wild Card playoff game.

2007 Helped Vikings lead NFL in rushing and set team rushing record...Enjoyed best season of his career catching the ball with 27 receptions and his 323 yards ranked 4th on the team...Hauled in the longest catch by a Viking on the season with 79-yarder against Oakland (11/18) on a reverse pass from WR Sidney Rice... Set Vikings record with the longest catch by a TE on 79-yard reception against Raiders...Had the longest catch by a TE in the NFL in 2007 and ranked tied for 7th-longest in the NFL for the season...Caught 1st TD as a Viking on a 9-yard pass from Kelly Holcomb vs. Philadelphia (10/28).

FAVRE'S FAVES

Visanthe Shiancoe enjoyed the best season of his career in 2009 and became a favorite red-zone target of Brett Favre. Shiancoe's 11 receiving TDs led the Vikings in 2009, set a Vikings record for most receiving TDs by a TE and he joined elite company from across Favre's 19-year NFL career. His 11 TDs ranks as the 5th-most to a single player in Favre's career and the most to a TE.

TD RECEPTIONS FROM BRETT FAVRE IN A SEASON

PLAYER, SEASON	TDs
Sterling Sharpe, WR, 1994	18
Antonio Freeman, WR, 1998	14
Robert Brooks, WR, 1995	13
Antonio Freeman, WR, 1997	12
Visanthe Shiancoe, TE, 2009	11
Sterling Sharpe, WR, 1993	11
Greg Jennings, WR, 20007	11

TDs BY TES

Visanthe Shiancoe set a new Vikings record for TD catches by a TE with 11 in 2009 and is closing in on Vikings all-time great Steve Jordan for the career TD mark. Shiancoe's 11 TDs led the Vikings in 2009.

SINGLE-SEASON TO CATCHES BY VIKINGS TES PLAYER. SEASON TDs/TOTAL CATCHES

Visanthe Shiancoe.	2009	11/56
Joe Senser 1981		8/79
	2008	
Joe Senser, 1980		//42

CAREER TD CATCHES BY VIKINGS TES

PLAYER, SEASON	TDs
Steve Jordan, 1982-94	28
Visanthe Shiancoe, 2007-09	19
Stu Voigt, 1970-80	17



2006 Played in all 16 games and started 4 in the regular season...Hauled in season-long 16-yard pass vs. Washington (10/8)...Helped Barber rush for 1,662 yards, the 2nd-best total in his career and Giants history...Paved the way for Barber to set the Giants single-game record with 234 rushing yards in the regular-season finale at Washington (12/31)...Helped Giants advance to the NFC Wild Card Playoff game at Philadelphia

2005 Played in all 16 and started 5 games for the NFC East champions...Had season-high 3 catches for 40 yards at Washington (12/24)...Started games vs. Arizona (9/11), at San Francisco (11/6), vs. Philadelphia (11/20), at Philadelphia (12/11) and at Oakland (12/31)...Caught a pass vs. Carolina (1/8/06) in NFC Wild Card Playoff game, his 1st career post-season action.

2004 Started 7 games and played in all 16...Regular contributor on special teams and a regular in 2-TE formations...Caught 3rd TD of his career when he hauled in a 2-yard score from Eli Manning vs. Dallas (1/2/05)...Had a pair of catches for 14 yards vs. Detroit (10/24) and caught 2 passes in the regular-season finale vs. Dallas (1/2/05)...Caught a pass at Minnesota (10/31).

2003 Stepped into lineup as a rookie to start 7 games and play in all 16...Hauled in a pair of TDs on the season...Caught 1st

SHIANCOE'S NFL TOTALS

		RECI	IVING		
Year GP/GS	No.	Yds.	Avg.	Lg	TD
2003 (NYG) 16/7	10	56	5.6	10	2
2004 (NYG) 16/7	5	25	5.0	9	1
2005 (NYG) 16/5	8	91	11.4	17	0
Playoffs 1/0	7 1	4	4.0	4	0
2006 (NYG) 16/4	12	81	6.8	16	0
Playoffs 1/0	7 1	4	4.0	4	0
2007 (Minn) 16/15	27	323	12.0	79	1
2008 (Minn) 16/15	42	596	14.2	40	7
Playoffs 1/1	1	7	7.0	7	0
2009 (Minn) 16/16	56	566	10.1	27	11
Playoffs2/2	2 5	94	18.8	26	1
Totals 112/69	160	1,736	10.9	79	22
Playoffs5/3	8	109	13.6	26	1

SINGLE-GAME CAREER HIGHS

Receptions	8vs	. Seattle, 11/22/09
Receiving Yards	136vs	. Atlanta, 12/21/08
Long Reception	79vs	. Oakland, 11/18/07

TD Receptions2.....vs. Atlanta, 12/21/08; vs. Baltimore, 10/18/09

SHANK SHOWS 'EM

In the past 2 seasons, Visanthe Shiancoe has established himself as a go-to threat at TE and his 18 TDs in that span are among the tops in the NFL while leading all TEs.

NFL TOUCHDOWN RECEPTIONS 2008-09
PLAYER TDs
Larry Fitzgerald, WR
Randy Moss, WR24
Visanthe Shiancoe, TE18
Roddy White, WR
,
NFL TOUCHDOWN RECEPTIONS BY A TE 2008-09
PLAYER TDs
Visanthe Shiancoe
Dallas Clark
Antonio Gates
Tony Gonzalez
RECEIVING YARDS IN A GAME BY VIKINGS TES
PLAYER, GAME YARDS
Steve Jordan, vs. Washington (11/2/86)
Visanthe Shiancoe, vs. Atlanta (12/21/08)
Gordon Smith, vs. San Francisco (11/26/61)
Joe Senser, vs. NY Jets (12/26/82)
,

career TD at New Orleans (12/14) and ended day with 3 receptions for 19 yards...Pulled down 2nd TD of his career on a 1-yard score from Jesse Palmer...Caught 3 passes for 20 yards at Dallas (12/21)...Caught 1st career pass on a 3-yard reception at New England (10/12)...Started 1st career game in the season opener vs. St. Louis (9/7)...Joined team as a 3rd-round draft choice, the 91st overall selection.

COLLEGE Was a standout TE with 52 catches for 1,001 yards and 11 TDs during his career at Morgan State...Ranked 2nd on team with 25 catches as a senior with a 20.4-yard average and 5 TDs.

PREP Multi-position talent at Blair High in Laurel, MD who played WR, QB and TE...Named to All-County team.

SHIANCOE'S TOUCHDOWN	-
Game	Play
	4 pass from J. Palme
	1 pass from J. Palme
	2 pass from E. Manning
vs. Philadelphia, 10/28/07	9 pass from K. Holcomb
vs. Carolina, 9/21/08	34 pass from G. Frerotte
@ New Orleans, 10/6/08	4 pass from C. Taylo
@ Chicago, 10/19/08	24 pass from G. Frerotte
vs. Houston, 11/2/08	25 pass from G. Frerotte
@ Detroit, 12/7/08	11 pass from T. Jackson
vs. Atlanta, 12/21/08	21 pass, 17 pass from T. Jackson
@ Detroit, 9/20/09	1 pass from B. Favro
vs. Green Bay, 10/5/09	1 pass from B. Favro
@ St. Louis, 10/11/09	13 pass from B. Favro
vs. Baltimore, 10/18/09	19 pass, 1 pass from B. Favro
@ Green Bay, 11/1/09	12 pass from B. Favro
vs. Seattle, 11/22/09	8 pass from B. Favro
	6 pass from B. Favro
@ Arizona, 12/6/09	3 pass from B. Favro
	6 pass from B. Favro
vs. NY Giants, 1/3/10	10 pass from B. Favro
vs. Dallas, 1/17/10*	11 pass from B. Favr
	2
*playoffs	

SHIANC	OE'S CAREER GAME-B'	Y-GAME (*-etarte)			12/2	Detroit*1	7	7.0	7	0
	Giants No.	Yards	Avg.	Lg	TD	12/9	@ San Francisco*2	11	5.5	9	0
10/12	@ New England1	3	3.0	3	0	12/23	Washington*4	20	5.0	6	0
11/9	Atlanta1	7	7.0	7	0	Totals	GP/GS: 16/1527	323	12.0	79	1
12/14	@ New Orleans*3	19	6.3	10	1	Totals	ui /uu. 10/1021	020	12.0	13	
12/14	@ Dallas*3	20	6.7	8	0	2000 M	innesota No.	Yards	Aug	Long	TD
12/21	Carolina*2	20 7	3.5	6	1	9/8	@ Green Bay*3	rarus 21	Avg . 7.0	Long 9	TD 0
Totals		56	5.6	10	2	9/o 9/14	•	23		23	0
Tutais	GP/GS: 16/710	90	0.0	10	2		Indianapolis*1		23.0		
0004.00	(O' 1 1	W				9/21	Carolina*2	38	19.0	34t	1
2004 NY		Yards	Avg.	Long	TD	9/28	@ Tennessee*4	47	11.8	22	0
10/24	Detroit*2	14	7.0	9	0	10/6	@ New Orleans*2	16	8.0	12	1
10/31	@ Minnesota1	5	5.0	5	0	10/12	Detroit*1	10	10.0	10	0
1/2/06	Dallas2	6	3.0	4	1	10/19	@ Chicago*4	68	17.0	24t	1
Totals	GP/GS: 16/7 5	25	5.0	9	1	11/2	Houston1	25	25.0	25t	1
						11/9	Green Bay*3	4	1.3	4	0
	Y Glants No.	Yards	Avg.	Long	TD	11/16	@ Tampa Bay*2	41	20.5	23	0
9/25	@ San Diego1	5	5.0	5	0	11/23	@ Jacksonville*3	60	20.0	40	0
11/20	Philadelphia*1	15	15.0	15	0	11/30	Chicago*1	20	20.0	20	0
12/11	@ Philadelphia*2	15	7.5	15	0	12/7	@ Detroit*5	65	13.0	25	1
12/24	@ Washington3	40	13.3	17	0	12/14	@ Arizona*1	8	8.0	8	0
12/31	@ Oakland*1	16	16.0	16	0	12/21	Atlanta* 7	136	19.4	31	2
Totals	GP/GS: 16/5 8	91	11.4	17	0	12/28	NY Giants*2	14	7.0	8	0
PLAYOF	FS					Totals	GP/GS: 16/1542	596	14.2	40	7
1/8/06	Carolina1	4	4.0	4	0	PLAYO	FFS				
						1/4/09	Philadelphia*1	7	7.0	7	0
						1/4/09	riiiautipiila	1	1.0	- 1	U
2006 NY	Y Giants No.	Yards	Avg.	Long	TD	1/4/09	rilliaucipiliai	,	7.0	,	U
2006 NY 9/17		Yards 9	•	Long 9	TD 0		innesota No.	Yards			
9/17	@ Philadelphia1		9.0	9	0	2009 M	innesota No.		Avg.	Long	TD
	@ Philadelphia1 @ Seattle1	9	9.0 5.0			2009 M 9/13	linnesota No. @ Cleveland*3	Yards	Avg . 8.7		
9/17 9/24 10/8	@ Philadelphia1 @ Seattle1 Washington2	9 5 18	9.0 5.0 9.0	9 5 16	0 0 0	2009 M 9/13 9/20	iinnesota No. @ Cleveland*3 @ Detroit*1	Yards 26 1	Avg. 8.7 1.0	Long 13 1t	TD 0 1
9/17 9/24 10/8 10/29	@ Philadelphia1 @ Seattle1 Washington2 Tampa Bay1	9 5 18 13	9.0 5.0 9.0 13.0	9 5 16 13	0 0 0	2009 M 9/13 9/20 9/27	linnesota No. @ Cleveland*3 @ Detroit*1 San Francisco*2	Yards 26 1 22	Avg. 8.7 1.0 11.0	Long 13 1t 12	TD 0 1 0
9/17 9/24 10/8 10/29 11/12	@ Philadelphia	9 5 18 13 4	9.0 5.0 9.0 13.0 2.0	9 5 16 13 2	0 0 0 0	2009 M 9/13 9/20 9/27 10/5	Innesota	Yards 26 1 22 18	Avg. 8.7 1.0 11.0 6.0	Long 13 1t 12 9	TD 0 1 0 1
9/17 9/24 10/8 10/29 11/12 12/3	@ Philadelphia @ Seattle 1 Washington 2 Tampa Bay 1 Chicago 2 Dallas	9 5 18 13 4 7	9.0 5.0 9.0 13.0 2.0 7.0	9 5 16 13 2 7	0 0 0 0 0	2009 M 9/13 9/20 9/27 10/5 10/11	innesota No. @ Cleveland*3 @ Detroit*1 San Francisco*2 Green Bay*3 @ St. Louis*4	Yards 26 1 22 18 49	Avg. 8.7 1.0 11.0 6.0 12.3	Long 13 1t 12 9 17	TD 0 1 0 1 1
9/17 9/24 10/8 10/29 11/12 12/3 12/10	@ Philadelphia	9 5 18 13 4 7 9	9.0 5.0 9.0 13.0 2.0 7.0 9.0	9 5 16 13 2 7 9	0 0 0 0 0 0	2009 M 9/13 9/20 9/27 10/5 10/11 10/18	Innesota	Yards 26 1 22 18 49 48	Avg. 8.7 1.0 11.0 6.0 12.3 12.0	Long 13 1t 12 9 17 21	TD 0 1 0 1 1 2
9/17 9/24 10/8 10/29 11/12 12/3 12/10 12/17	@ Philadelphia	9 5 18 13 4 7 9	9.0 5.0 9.0 13.0 2.0 7.0 9.0 4.0	9 5 16 13 2 7 9 4	0 0 0 0 0 0	2009 M 9/13 9/20 9/27 10/5 10/11 10/18 10/25	October Octo	Yards 26 1 22 18 49 48 27	8.7 1.0 11.0 6.0 12.3 12.0 6.8	Long 13 1t 12 9 17 21 9	TD 0 1 0 1 1 2 0
9/17 9/24 10/8 10/29 11/12 12/3 12/10 12/17 12/30	@ Philadelphia	9 5 18 13 4 7 9 8	9.0 5.0 9.0 13.0 2.0 7.0 9.0 4.0 8.0	9 5 16 13 2 7 9 4 8	0 0 0 0 0 0 0	2009 M 9/13 9/20 9/27 10/5 10/11 10/18 10/25 11/1	No. @ Cleveland* .	Yards 26 1 22 18 49 48 27 12	Avg. 8.7 1.0 11.0 6.0 12.3 12.0 6.8 12.0	Long 13 1t 12 9 17 21 9	TD 0 1 0 1 1 2 0 1
9/17 9/24 10/8 10/29 11/12 12/3 12/10 12/17 12/30 Totals	@ Philadelphia	9 5 18 13 4 7 9	9.0 5.0 9.0 13.0 2.0 7.0 9.0 4.0	9 5 16 13 2 7 9 4	0 0 0 0 0 0	2009 M 9/13 9/20 9/27 10/5 10/11 10/18 10/25 11/1 11/15	Innesota No. @ Cleveland*	Yards 26 1 22 18 49 48 27 12 43	Avg. 8.7 1.0 11.0 6.0 12.3 12.0 6.8 12.0 14.3	Long 13 1t 12 9 17 21 9 12t 21	TD 0 1 0 1 1 2 0 1 0 1 0
9/17 9/24 10/8 10/29 11/12 12/3 12/10 12/17 12/30 Totals PLAYOF	@ Philadelphia	9 5 18 13 4 7 9 8 8 8	9.0 5.0 9.0 13.0 2.0 7.0 9.0 4.0 8.0 6.8	9 5 16 13 2 7 9 4 8 16	0 0 0 0 0 0	2009 M 9/13 9/20 9/27 10/5 10/11 10/18 10/25 11/1 11/15 11/22	Innesota	Yards 26 1 22 18 49 48 27 12 43 78	Avg. 8.7 1.0 11.0 6.0 12.3 12.0 6.8 12.0 14.3 9.8	Long 13 1t 12 9 17 21 9 12t 21 14	TD 0 1 0 1 1 2 0 1 0 1
9/17 9/24 10/8 10/29 11/12 12/3 12/10 12/17 12/30 Totals	@ Philadelphia	9 5 18 13 4 7 9 8	9.0 5.0 9.0 13.0 2.0 7.0 9.0 4.0 8.0	9 5 16 13 2 7 9 4 8	0 0 0 0 0 0 0	2009 M 9/13 9/20 9/27 10/5 10/11 10/18 10/25 11/1 11/15 11/22 11/29	No.	Yards 26 1 22 18 49 48 27 12 43 78 51	8.7 1.0 11.0 6.0 12.3 12.0 6.8 12.0 14.3 9.8 10.2	Long 13 1t 12 9 17 21 9 12t 21 14 21	TD 0 1 0 1 1 2 0 1 1 0 1 1 1
9/17 9/24 10/8 10/29 11/12 12/3 12/10 12/17 12/30 Totals PLAYOF	@ Philadelphia	9 5 18 13 4 7 9 8 8 8	9.0 5.0 9.0 13.0 2.0 7.0 9.0 4.0 8.0 6.8	9 5 16 13 2 7 9 4 8 16	0 0 0 0 0 0 0 0	2009 M 9/13 9/20 9/27 10/5 10/11 10/18 10/25 11/1 11/15 11/22 11/29 12/6	innesota No. @ Cleveland*	Yards 26 1 22 18 49 48 27 12 43 78 51	8.7 1.0 11.0 6.0 12.3 12.0 6.8 12.0 14.3 9.8 10.2 7.0	Long 13 1t 12 9 17 21 9 12t 21 14 21 11	TD 0 1 0 1 1 2 0 1 1 1 1 1 1
9/17 9/24 10/8 10/29 11/12 12/3 12/10 12/17 12/30 Totals PLAYOF 1/7/07	@ Philadelphia	9 5 18 13 4 7 9 8 8 8 81 4	9.0 5.0 9.0 13.0 2.0 7.0 9.0 4.0 8.0 6.8 4.0	9 5 16 13 2 7 9 4 8 16 4	0 0 0 0 0 0 0 0 0	2009 M 9/13 9/20 9/27 10/5 10/11 10/18 10/25 11/1 11/15 11/22 11/29 12/6 12/13	innesota No. @ Cleveland*	Yards 26 1 22 18 49 48 27 12 43 78 51 14	Avg. 8.7 1.0 11.0 6.0 12.3 12.0 6.8 12.0 14.3 9.8 10.2 7.0 9.5	Long 13 1t 12 9 17 21 9 12t 21 14 21 11 13	TD 0 1 0 1 1 2 0 1 1 1 1 0 0 1 1 1 0 0
9/17 9/24 10/8 10/29 11/12 12/3 12/10 12/17 12/30 Totals PLAYOF 1/7/07	@ Philadelphia	9 5 18 13 4 7 9 8 8 81 4 Yards	9.0 5.0 9.0 13.0 2.0 7.0 9.0 4.0 8.0 6.8 4.0 Avg. 9.0	9 5 16 13 2 7 9 4 8 16 4 Long	0 0 0 0 0 0 0 0 0 0	2009 M 9/13 9/20 9/27 10/5 10/11 10/18 10/25 11/1 11/15 11/22 11/29 12/6 12/13 12/20	Innesota No. @ Cleveland*	Yards 26 1 22 18 49 48 27 12 43 78 51 14 19 24	Avg. 8.7 1.0 11.0 6.0 12.3 12.0 6.8 12.0 14.3 9.8 10.2 7.0 9.5 8.0	Long 13 1t 12 9 17 21 9 12t 21 14 21 11 13 8	TD 0 1 0 1 1 2 0 1 1 1 1 0 0 0
9/17 9/24 10/8 10/29 11/12 12/3 12/10 12/17 12/30 Totals PLAYOF 1/7/07 2007 Mi 9/9 9/23	@ Philadelphia	9 5 18 13 4 7 9 8 8 81 4 Yards 18 51	9.0 5.0 9.0 13.0 2.0 7.0 9.0 4.0 8.0 6.8 4.0 Avg. 9.0 17.0	9 5 16 13 2 7 9 4 8 16 4 Long 10 25	0 0 0 0 0 0 0 0 0 0 0 0 0 0 0 0	2009 M 9/13 9/20 9/27 10/5 10/11 10/18 10/25 11/1 11/15 11/22 11/29 12/6 12/13 12/20 12/28	Innesota	Yards 26 1 22 18 49 48 27 12 43 78 51 14 19 24 40	Avg. 8.7 1.0 11.0 6.0 12.3 12.0 6.8 12.0 14.3 9.8 10.2 7.0 9.5 8.0 10.0	Long 13 1t 12 9 17 21 9 12t 21 14 21 11 13 8 18	TD 0 1 0 1 1 2 0 1 1 1 1 0 0 0 1 1
9/17 9/24 10/8 10/29 11/12 12/30 12/17 12/30 Totals PLAYOF 1/7/07 2007 Mi 9/9 9/23 9/30	@ Philadelphia	9 5 18 13 4 7 9 8 8 81 4 Yards 18 51 38	9.0 5.0 9.0 13.0 2.0 7.0 9.0 4.0 8.0 6.8 4.0 Avg. 9.0 17.0 9.5	9 5 16 13 2 7 9 4 8 16 4 Long 10 25 15	0 0 0 0 0 0 0 0 0 0 0 0	2009 M 9/13 9/20 9/27 10/5 10/11 10/18 10/25 11/1 11/15 11/22 11/29 12/6 12/13 12/20 12/28 1/3/10	innesota No. @ Cleveland*	Yards 26 1 22 18 49 48 27 12 43 78 51 14 19 24 40 94	Avg. 8.7 1.0 11.0 6.0 12.3 12.0 6.8 12.0 14.3 9.8 10.2 7.0 9.5 8.0 10.0 13.4	Long 13 1t 12 9 17 21 9 12t 21 14 21 11 13 8 18 27	TD 0 1 1 2 0 1 1 1 0 0 0 1 1 1
9/17 9/24 10/8 10/29 11/12 12/3 12/10 12/17 12/30 Totals PLAYOF 1/7/07 2007 Mi 9/9 9/23 9/30 10/28	@ Philadelphia	9 5 18 13 4 7 9 8 8 8 81 4 Yards 18 51 38 50	9.0 5.0 9.0 13.0 2.0 7.0 9.0 4.0 8.0 6.8 4.0 Avg. 9.0 17.0 9.5	9 5 16 13 2 7 9 4 8 16 4 Long 10 25 15 12	0 0 0 0 0 0 0 0 0 0 0 0 0 0 0 0 0 0 0	2009 M 9/13 9/20 9/27 10/5 10/11 10/18 10/25 11/1 11/15 11/29 12/6 12/13 12/20 12/28 1/3/10 Totals	innesota No. @ Cleveland*	Yards 26 1 22 18 49 48 27 12 43 78 51 14 19 24 40	Avg. 8.7 1.0 11.0 6.0 12.3 12.0 6.8 12.0 14.3 9.8 10.2 7.0 9.5 8.0 10.0	Long 13 1t 12 9 17 21 9 12t 21 14 21 11 13 8 18	TD 0 1 0 1 1 2 0 1 1 1 1 0 0 0 1 1
9/17 9/24 10/8 10/29 11/12 12/3 12/10 12/17 12/30 Totals PLAYOF 1/7/07 2007 Mi 9/9 9/23 9/30 10/28 11/4	@ Philadelphia	9 5 18 13 4 7 9 8 8 8 81 4 Yards 51 38 50 14	9.0 5.0 9.0 13.0 2.0 7.0 9.0 4.0 8.0 6.8 4.0 Avg. 9.0 17.0 9.5 10.0	9 5 16 13 2 7 9 4 8 16 4 Long 10 25 15 12 8	0 0 0 0 0 0 0 0 0 0 0 0 0 0 0	2009 M 9/13 9/20 9/27 10/5 10/11 10/18 10/25 11/1 11/15 11/22 11/29 12/6 12/13 12/20 12/28 1/3/10 Totals PLAYOI	Innesota	Yards 26 1 22 18 49 48 27 12 43 78 51 14 19 24 40 94 566	Avg. 8.7 1.0 11.0 6.0 12.3 12.0 6.8 12.0 14.3 9.8 10.2 7.0 9.5 8.0 10.0 13.4 10.1	Long 13 1t 12 9 17 21 9 12t 21 14 21 11 13 8 18 27 27	TD 0 1 1 0 1 1 1 1 1 0 0 0 1 1 1 1 1 1 1
9/17 9/24 10/8 10/29 11/12 12/3 12/10 12/17 12/30 Totals PLAYOF 1/7/07 2007 Mi 9/9 9/23 9/30 10/28 11/4 11/11	@ Philadelphia	9 5 18 13 4 7 9 8 8 8 8 81 4 Yards 51 38 50 14 7	9.0 5.0 9.0 13.0 7.0 9.0 4.0 8.0 6.8 4.0 Avg. 9.0 17.0 9.5 10.0 7.0	9 5 16 13 2 7 9 4 8 16 4 Long 10 25 15 12 8 7	0 0 0 0 0 0 0 0 0 0 0 0 0 0 0 0 0 0 0	2009 M 9/13 9/20 9/27 10/5 10/11 10/18 10/25 11/1 11/15 11/22 11/29 12/6 12/13 12/20 12/28 1/3/10 Totals PLAYOI	Innesota	Yards 26 1 22 18 49 48 27 12 43 78 51 14 19 24 40 94 566	Avg. 8.7 1.0 11.0 6.0 12.3 12.0 6.8 12.0 14.3 9.5 8.0 10.0 13.4 10.1 11.0	Long 13 1t 12 9 17 21 9 12t 21 14 21 11 13 8 18 27 27	TD 0 1 1 0 1 1 1 1 0 0 0 1 1 1 1 1 1 1 1
9/17 9/24 10/8 10/29 11/12 12/3 12/10 12/17 12/30 Totals PLAYOF 1/7/07 2007 Mi 9/9 9/23 9/30 10/28 11/4	@ Philadelphia	9 5 18 13 4 7 9 8 8 8 81 4 Yards 51 38 50 14	9.0 5.0 9.0 13.0 2.0 7.0 9.0 4.0 8.0 6.8 4.0 Avg. 9.0 17.0 9.5 10.0	9 5 16 13 2 7 9 4 8 16 4 Long 10 25 15 12 8	0 0 0 0 0 0 0 0 0 0 0 0 0 0 0	2009 M 9/13 9/20 9/27 10/5 10/11 10/18 10/25 11/1 11/15 11/22 11/29 12/6 12/13 12/20 12/28 1/3/10 Totals PLAYOI	Innesota	Yards 26 1 22 18 49 48 27 12 43 78 51 14 19 24 40 94 566	Avg. 8.7 1.0 11.0 6.0 12.3 12.0 6.8 12.0 14.3 9.8 10.2 7.0 9.5 8.0 10.0 13.4 10.1	Long 13 1t 12 9 17 21 9 12t 21 14 21 11 13 8 18 27 27	TD 0 1 1 0 1 1 1 1 1 0 0 0 1 1 1 1 1 1 1



Visanthe Shiancoe and several teammates hosted youth from A-Mon-Nue Sports Association for the Shop With A Viking event during the holiday season at Sports Authority in Eden Prairie, MN.



GAMES/STARTS (regular season, playoffs) 2008 (16/0, 1/0), 2009 (16/16, 2/2). Total-32/16, 3/2.

- Stepped into starting role at center for 2009 and opened every game in his 2nd pro season.
- · 3-time state wrestling champion as a prep in Connecticut.
- · Attended same high school as NFL great Steve Young.

OFF THE FIELD Active in Twin Cities community with visits to the University of Minnesota Amplatz Children's Hospital, helping teammate Steve Hutchinson host holiday meals for patients and their families...Avid sporting clays shooter at Minnesota Horse and Hunt Club, competing in league shooting the past 2 years...Active with youth outdoor mentoring activities through the Minnesota Department of Natural Resources... Graduated with degree in marketing in spring semester 2007 and played his senior season of football at Notre Dame in graduate studies...Attended same high school as former 49ers great Steve Young...Excelled in wrestling, winning heavyweight state titles as a sophomore, junior and senior and placed 7th in national meet.

PRO Joined rookie RT Phil Loadholt in 2009 as new starters along the Vikings line...Held down middle of the Vikings line in 2009, his 1st season as a starter, opening all 16 games and both playoff contests...Was the 4th C drafted in 2008 and became the 1st Notre Dame C drafted since 2003 when Jeff Faine was taken by Cleveland in the 1st round...The last Notre Dame C the Vikings drafted was Dave Huffman, #43 in 1979...The last Irish player selected by the Vikings was Vikings Radio Network color analyst Pete Bercich, #211 in 1994...Recruited to Notre Dame and played his freshman and sophomore seasons under former Vikings assistant coach Tyrone Willingham.

2009 Had impressive debut season, starting every game during the regular season and playoffs...Helped Vikings offense rank #5 in the NFL and ranked #8 in passing offense, a 17-position jump from the previous season...Paved the way for Adrian Peterson to rush for 1,383 yards and set a Vikings record with 18 rushing TDs...Protected QB Brett Favre, who joined the team following training camp, to post his best statistical season...Along with rookie RT Phil Loadholt, made debut as a starter along the line.

2008 Played in all 16 regular season games and the Wild Card Playoff contest vs. Philadelphia (1/4/09)...Saw time on special teams as part of kickoff return unit.

COLLEGE Starter in BCS Bowl games as a sophomore and junior, opening the Sugar Bowl vs. LSU as a junior and Fiesta Bowl vs. Ohio State as a sophomore...Guided Irish to 10-3 mark in 2006 and 9-3 record in 2005...Played final 3 seasons in South Bend under former New England Patriots offensive coordinator Charlie Weis...Played in 47 and started 43 games for the Irish... Paved the way for a 1,000-yard rusher as a sophomore and junior and protected Brady Quinn as a sophomore and junior as he threw for 3,000 yards...Served as 1 of 5 Irish captains as a senior...Preseason All-America choice by Street & Smith as a senior...Started all 12 games as a sophomore.

PREP Named Gatorade's Connecticut Player of the Year as a senior at Greenwich High...Named All-America by SuperPrep and Parade while earning 2nd-team notice by *USA Today* and ESPN.com...Selected to U.S. Army All-America Bowl game in San Antonio...Helped team to 12-1-1 mark as a senior and a berth in the state title game...Posted 138-6 record as a heavyweight wrestler, winning 3 state championships.

NEW FACES MAKE TRIP TO NEW ENGLAND

The last time the Vikings traveled to New England for a game, 11/24/02, there were only 2 current Vikings who were part of the squad- Jim Kleinsasser and Bryant McKinnie, who was a rookie.

The Vikings and Patriots have only met 10 times, the fewest meetings for the Vikings of any of the pre-1970 AFL-NFL merger teams. New England leads the all-time series 6-4 and have won 2 of those games in 0T-1991 and 1994.

The series between the teams has included some remarkable moments and team records. The teams have also shared some famous alums. The Vikings traded Chuck Foreman to the Patriots for the 1980 season and former Vikings QB Rich Gannon was drafted by the Patriots in the 4th round of the 1987 Draft before trading him to the Vikings for a pair of draft picks. In a 1991 game at New England, Gannon set the Vikings record for passing attempts in a game when he dropped back 61 times a team record that has stood for 30 years was set by RB Rickey Young in a 1979 game at New England when he caught 15 passes against the Patriots, still the most pass receptions in a game by a Viking.

The Patriots and Vikings played a unique game to open the 1971 preseason, squaring off at Minneapolis' Parade Stadium on 8/8/71. The game was born as a fundraising effort for the University of Minnesota's Williams Scholarship Fund. The seed for the idea was planted during a conversation between Vikings owner Bernie Ridder and UM President Dr. Malcolm Moos.



The Vikings and Patriots have only played 10 times in team history and have not tangled in New England since the 2002 season.



NAUFAHU TAHI

FULLBACK

Height: 6-0 Weight: 254

DOB: 10-30-81

College: Brigham Young
Acquired: PS (Cinn.) for 2006

NFL Season: 5 Vikings Season: 5



GAMES/STARTS (regular season, playoffs) 2006 (0/0), 2007 (10/0), 2008 (16/5, 1/0), 2009 (15/2, 2/0). Total-41/7, 3/0.

- Continues to pave the way for Adrian Peterson to set team records, establishing a mark for rushing TDs (18) in 2009 and set team rushing yardage record (1,760) in 2008.
- Spent 2000-03 out of football on a Mormon mission, returning to BYU for the 2003 season.

OFF THE FIELD Family is native of Tonga, but he was born in California before moving to Utah as a child...Married to Alisa with children Maile and Lincoln...Joined teammates visiting the Minnesota VA Physical Therapy Clinic in 2009...Spent most of 2009 offseason at BYU working on his degree...Big fan of Bob Marley's music...Hosting a football camp in Salt Lake City as part of the Grid Island Football Training and Education program he works with.

PRO Helped Adrian Peterson set team record with 18 rushing TDs in 2009...Won starting job in 2008 and paved the way for Peterson to lead the NFL and set Vikings single-season rushing record...Signed by the Vikings off Cincinnati's practice squad on the same day veteran FB Tony Richardson was placed on injured reserve...Entered the NFL as an undrafted free agent with the Bengals and spent the opening 10 weeks of the 2006 season on their practice squad.

2009 Scored 1st career TD on a 1-yard pass from Brett Favre in the regular-season finale vs. NY Giants (1/3/10)...Set career-high with 67 receiving yards, including a career-long 32-yard catch at St. Louis (10/11)...Helped Peterson set new team record with 18 rushing TDs, a mark that also led the NFL.

2008 Stepped into starting role for 1st time in his career...

Helped pave the way for 2008 NFL rushing king Adrian Peterson, who set Vikings records for single-season rushing yards (1,760) and games of 100+ yards (10) en route to becoming the 1st Viking to lead the NFL in rushing...Became the Vikings primary FB in the 3rd week of the season, replacing Thomas Tapeh...Caught career-high 16 passes out of the backfield.

2007 Earned his way onto the field as a rugged contributor on special teams and as a FB...Played in 1st career game in season opener vs. Atlanta (9/9) and posted 1st stats with 2 carries in the game...Missed game at Dallas (10/21) with knee injury suffered at Chicago (10/14).

2006 Signed by the Vikings off Cincinnati's practice squad on 11/22/06 but did not suit up for any games...lnactive for 6 games with Vikings to end the season...College free agent with the Bengals, signing on 5/5/06...Spent the opening 10 weeks of the 2006 season on the Bengals' practice squad...Went to training camp with Cincinnati and was released in final roster cuts on 9/2/06, then signed to the Bengals' practice squad on 9/4/06.

COLLEGE Equally adept at rushing the ball and catching it out of the backfield...Best single game of his career came against Notre Dame as a senior when he had 136 yards from scrimmage...Led team in rushing as a freshman...Went to BYU as a freshman in 1999 before leaving on a Mormon mission in Jacksonville, FL for 3 years...Returned to school from 2003-05 to complete his college football career.

PREP Attended Granger High in West Valley City, Utah... Named the *USA Today* Player of the Year for the state of Utah as a senior...Set a state record for rushing TDs...Ran for over 5,700 yards as a prep player.

TAHI'S NFL TOTALS

			RUSHING					RECEIVING				
Year	GP/GS	No.	Yds.	Avg.	Lg	TD	No.	Yds.	Avg.	Lg	TD	Tackles
2006 (Min	n) 0/0	0	0	0.0	0	0	0	0	0.0	0	0	0
2007 (Min	n) 10/0	6	15	2.5	6	0	1	7	7.0	7	0	2
2008 (Min	n) 16/5	0	0	0.0	0	0	16	37	2.3	7	0	5
Playoffs.	1/0	0	0	0.0	0	0	0	0	0.0	0	0	0
2009 (Min	n) 15/2	2	3	1.5	2	0	10	67	6.7	32	1	0
Playoffs.	2/0	0	0	0.0	0	0	0	0	0.0	0	0	0
Total	41/7	8	18	2.3	6	0	27	111	4.1	32	1	7
Playoffs	3/0	0	0	0.0	0	0	0	0	0.0	0	0	0

SINGLE-GAME CAREER HIGHS

Rushing Attempts	4vs. Oakland, 11/18/07	Game vs. NY Gi
Rushing Yards	.10vs. Oakland, 11/18/07	VS. NY GI
Long Rush	6vs. Oakland, 11/17/07	
Receptions	3@ Pittsburgh, 10/25/09	
Receiving Yards	.32@ St. Louis, 10/11/09	
Kickoff Returns	1vs. Green Bay, 11/9/08; vs. Atlanta,	12/21/08
Long Kickoff Return	.20vs. Green Bay, 11/9/08	

GAMES



GAMES/STARTS (regular season, playoffs) 2003 (16/16), 2004 (16/16, 2/2), 2005 (14/14), 2006 (16/16), 2007 (16/16), 2008 (16/16, 1/1), 2009 (16/16, 2/2). **Total**-110/110, 5/5.

- Has keyed Vikings rushing defense that ranked #1, #1, #1 and #2 in the NFL from 2006-09.
- Has earned 5 Pro Bowl honors, trailing only Alan Page (9) and John Randle (6) among DTs in Vikings history.
- Scored 2 TDs on INT returns in 2007 and holds the Vikings record for career INTs by a lineman with 4.

OFF THE FIELD Married in June 2005 to Tasha, couple has a son...Tasha ended her collegiate basketball career in 2006 as a senior at Louisiana Tech, helping the Lady Techsters to the NCAA Tournament and earned All-Conference honors...Majored in general studies and earned his degree in the spring of 2003... Active in the Twin Cities community through the Vikings/United Way Hometown Huddle ARC-Hennepin County Clothing Drive, supports the Minnesota National Guard and the Vikings and Friends Holiday Party for the Salvation Army...Shares the same hometown as legendary football coach Paul "Bear" Bryant... Enjoys the outdoors and is an avid fisherman...Current position coach, Karl Dunbar, was his collegiate position coach.

HONORS Selected to Pro Bowl in 2004, 2006, 2007, 2008 and 2009...Named AP 1st Team All-Pro in 2004, 2006, 2007, 2008 and 2009...Vikings 2008 Defensive MVP...NFC Defensive Player of the Week vs. Jacksonville (11/28/04)...2003 All-Rookie Team...December 2003 Defensive Rookie of the Month.

PRO Moved into 9th in Vikings history with 48.5 career sacks, good for the 5th-most by a Vikings DT...Key part of the Vikings record-setting run defense in recent seasons...Helped Vikings rank #1 in NFL rushing defense for the 3rd straight seasons from 2006-2008, the 1st NFL team since the 1970 AFL-NFL merger to lead the League in 3 straight seasons...His 5 Pro Bowls rank behind only Alan Page (9) and John Randle (6) by Vikings DTs... Named a 1st-Team Associated Press All-Pro in 2009, 2008,

4 SCORES, MAYBE MORE

Kevin Williams tied a Vikings record with his 4th career defensive TD at San Francisco in 2007. He has scored on 2 FRs and 2 INT returns in his career. He is the only Vikings defensive lineman in team history to score 4 TDs and was part of the Vikings record-tying 6 INT return TDs during the 2007 season. Williams returned an INT at San Francisco with only :14 expired in the game, making it the 2nd-fastest score in Vikings history.

VIKINGS ALL-TIME DEFENSIVE TDs

PLAYER	TDs
Kevin Williams	4 (2 INT, 2 FR)
Orlando Thomas	4 (2 INT, 2 FR)
Dewayne Washington	4 (3 INT, 1 FR)
Joey Browner	4 (3 INT, 1 FR)
Bobby Bryant	4 (3 INT. 1 FR)
Paul Krause	
Ed Sharockman	











2007, 2006 and 2004, leading all DTs in the voting in 2004... Named an NFC starter in the Pro Bowl following the 2009, 2008, 2007, 2006 and 2004 seasons...Joined fellow DT Pat Williams and DE Jared Allen in the Pro Bowl following 2008, the 3rd time in Vikings history a trio of defensive linemen earned Pro Bowl berths...Joined fellow Vikings DT Pat Williams in Pro Bowl following 2006, 2007 and 2008 season, the only Vikings DT tandem to play in 3 Pro Bowls...Led NFL DTs in sacks in 2004, notching team-high 11.5...Became only the 2nd Vikings rookie defender to start all 16 games in 2003, joining CB Dewayne Washington in 1994...Led the Vikings with 10.5 sacks, ranking behind only Baltimore's Terrell Suggs among rookies...Consensus All-Rookie honoree...Selected with the 9th overall pick in the 2003 Draft, the Vikings' highest draft choice on defense since

CENTURY MARK MEN

The Vikings have 11 players who have eclipsed the elusive 100-game mark in their careers and a pair of players- Brett Favre and Ryan Longwell- have passed 200 career games.

VIKINGS CAREER GAMES PLAYED ENTERING 2010 PLAYER, POSITION Brett Favre, QB......

Brett Favre, QB	289
Ryan Longwell, K	208
Pat Williams, DT	185
Antoine Winfield, CB	154
Jim Kleinsasser, TE	149*
Steve Hutchinson, G	132
Ben Leber, LB	120
Bryant McKinnie, T	116*
Visanthe Shiancoe, TE	112
Kevin Williams, DT	110*
Lito Sheppard, CB	104
* all games with Vikings	

Chris Doleman was selected #4 in 1985...Was the 3rd defensive lineman drafted in 2003

2009 Tied for NFL lead among DTs with 6.0 sacks...Served as a defensive captain for the season...Earned 1st-Team All-Pro honors and named an NFC starter in the Pro Bowl...Helped Vikings defense rank #6 in the NFL in total defense for the 2nd straight year, the 1st time since 1993-94 with back-to-back top-10 finishes...Keyed Vikings rushing defense that ranked #2 in the NFL after ranking #1 for the 3 previous seasons...Played and started every game for the 4th straight season...Tied career-high with 3 passes defensed at Green Bay (11/1)...Played in 100th career regular season game vs. Baltimore (10/18), celebrating game with a pair of sacks against Ravens QB Joe Flacco...Notched 14 tackles in playoff action, leading the line with 8 tackles in NFC Championship game.

2008 Voted by his teammates as the Vikings Defensive MVP... Earned 1st-Team All-Pro honors and named an NFC starter in the Pro Bowl...Took over as defensive captain after E.J. Henderson's season-ending injury...Tied for NFL lead among all DTs with 8.5 sacks...Key component of the Vikings run defense that led the NFL in rushing defense for the 3rd straight season, the 1st time since the 1970 AFL-NFL merger a team ranked #1 in 3 straight years...Helped Vikings rank #6 in the NFL in total defense, the highest ranking since the 1994 season...Set career-high and tied the 2nd-best single-game sack total in a game with 4.0 vs. Detroit (10/12)...Blocked FG attempt at New Orleans (10/6) that Antoine Winfield returned 59 yards for a TD on Monday Night Football, the 1st returned FG for a TD in Vikings history...Blocked FG in season opener at Green Bay (9/8)...Forced a fumble on Packers QB Aaron Rodgers while sacking him, which Rodgers recovered and attempted to throw from the end zone, resulting in an intentional grounding penalty and safety.

2007 Returned to Pro Bowl for 3rd time in his career and 2nd straight season...Joined teammate Pat Williams as the starting DTs for the NFC in the Pro Bowl, the 2nd time in Vikings history a pair of DTs went to consecutive Pro Bowls, following Alan Page and Gary Larsen in 1969 and 1970...Named 1st-Team All-Pro by Associated Press...Set a Vikings record for defensive linemen and tied a Vikings record with 4 career defensive TDs...Scored on a pair of INT returns, a 54-yarder vs. Atlanta (9/9) and an 18-yarder at San Francisco (12/9)...Scored the 2nd-fastest TD in Vikings history when he picked off 49ers QB Trent Dilfer and scored on the 18-yard return on the 1st offensive play of the game with only 14 seconds expired in the game...Keyed the Vikings defensive effort that ranked #1 in the NFL against the run for the 2nd straight year...Led Vikings defensive linemen with 78 tackles and ranked 6th on team...Helped Vikings rank 3rd in the NFL by allowing only 7 rushing TDs on the season...Held opponents to an average if 74.1 rushing yards per game and limited some of the NFL's top talents during their games- holding Chargers All-Pro and 2007 NFL rushing champion LaDainian Tomlinson to 40 yards, Philadelphia All-Pro Brian Westbrook to 46 yards and Kansas City star Larry Johnson to 42 yards.

2006 Earned Associated Press All-Pro and starting job in the Pro Bowl for the 2nd time each in his career... Key part of the Vikings ranking #1 in the NFL in rushing defense...Helped defensive turnaround that ended with the defense ranking #8 overall in the NFL, the highest ranking since 1994... Teamed with fellow DT Pat Williams to lead run defense that allowed 985 rushing yards for the season (61.6 yards per game)...Both Vikings DTs earned Pro Bowl trips, the 1st time the Vikings sent a pair of DTs to the game since 1970 when Alan Page and Gary Larsen were honored...Started all 16 games for the 3rd time in his 4 NFL seasons...Scored 2nd career TD when he recovered a Seahawks fumble in the end zone at Seattle (10/22)...Set career-high with 6 QB hurries vs. Carolina (9/17) and vs. Arizona (11/26), winning both games...Helped hold Arizona (11/26) to only 6 rushing attempts, matching an NFL record for fewest rushing attempts in a game...Helped limit Lions to -3 rushing yards at Detroit (12/10)... Had sacks in 3 consecutive games, at Buffalo (10/1), vs. Detroit (10/8) and at Seattle (10/22).

2005 Ranked 2nd on the team with 4.0 sacks despite missing 2 games...Opened at UT when team played 4-3 defense and at LDE when Vikings played 3-4...Had a season-high 4 QB hurries and added 6 tackles vs. New Orleans (9/25)...Posted 7 tackles and a forced fumble at Atlanta (10/2)...Recorded 6 tackles and a sack of Kyle Orton at Chicago (10/16)...Started vs. Cleveland (11/27) but left game with right knee injury...Inactive for game at Detroit (12/4), snapping his streak of 43 straight games started... Returned from injury to play vs. eventual Super Bowl XL champion Pittsburgh (12/18) where he sacked Ben Roethliisberger.

2004 Built on his impressive rookie debut in his 2nd campaign, earning Associated Press All-Pro honors, a starting berth in the Pro Bowl and led the NFL in sacks by a DT with 11.5...Led Vikings in sacks for 2nd straight season...Led all NFL DTs in All-Pro votes and was named to numerous media outlets All-Pro and All-NFC squads...Named NFC Defensive Player of the Week for performance vs. Jacksonville (11/28) when he had 6 tackles, a sack and returned a fumble for a TD in the final 2:00 of the game... Set a Vikings record for most sacks by a Viking in his opening 2 seasons with 22.0 sacks, breaking the mark of 21.5 held by Keith Millard...Marked the 3rd time in Vikings history that a player led the team in sacks as a rookie and his 2nd season, joining Alan Page (1967-68) and Keith Millard (1985-86), although Millard played in the USFL in 1984, his debut in pro football...Along with Lance Johnstone's 11.0 sacks, joined only 2 other NFL tandems to post 10+ sacks each in 2004, Atlanta's duo of Pat Kerney/ Rod Coleman and Indianapolis' Dwight Freeney/Robert Mathis... Combined with Johnstone's 11.0 sacks to mark the 1st Vikings duo to post consecutive 10+ sack seasons since Chris Doleman/ John Randle in 1992-93...Led Vikings linemen and ranked 5th on the team with 98 tackles...Notched most tackles by a Vikings line-

PROLIFIC PRO BOWLS

Kevin Williams has earned trips to the Pro Bowl in 5 of his 7 NFL seasons, including the past 4 consecutive seasons. Williams has also earned 4 straight 1st-Team All-Pro honors from Associated Press. Only Hall of Famers Alan Page and John Randle has more Pro Bowl by Vikings DTs.

VIKINGS ALL-TIME PRO BOWL DTs	
PLAYER	PRO BOWLS
Alan Page	9
John Randle	6
Kevin Williams	5
Pat Williams	
Gary Larsen	2
Keith Millard	
Henry Thomas	

SACK ATTACK

Kevin Williams moved into 9th place in Vikings history for career sacks. Williams tied for the NFL lead in sacks among DTs in 2008 and 2009.

VIKINGS CAREER SACKS	
PLAYER S	ACKS
Carl Eller	130.0
Jim Marshall	127.0
John Randle	
Alan Page	108.5
Chris Doleman	. 96.5
Doug Martin	60.5
Henry Thomas	. 56.0
Keith Millard	53.0
Kevin Williams	48.5

DEFENSIVE TDS

Kevin Williams blocked a pair of FGs during the 2008 season, including an attempt at New Orleans (10/6/08) that Antoine Winfield returned for a TD to mark the 1st return of a blocked FG for a score in Vikings history.

VIKINGS ALL-TIME BLOCKED FIELD GOALS	
PLAYER	BLOCKS
Alan Page	8
Carl Eller	8
Tim Irwin	8
Bobby Bryant	
Jim Prestel	3
Kevin Williams	2
Jim Marshall	2
Jeff Siemon	2
Fred McNeill	2
Mark Mullaney	2
Randy Holloway	2

VIKINGS SINGLE-SEASON BLOCKED FIELD GOALS	
PLAYER, SEASON	BLOCKS
Alan Page, 1976	3
Kevin Williams, 2008	2
Bobby Bryant, 1971	2
Carl Eller, 1973	2
Randy Holloway, 1979	2
Matt Blair, 1980	2
Tim Irwin, 1984, 1985, 1993	2

man since Chris Doleman's 101 in 1991...Set Vikings record for passes defensed by a lineman with 10, breaking the mark of 7 by Randy Holloway...Scored 1st career TD on a 77-yard return of a Byron Leftwich fumble vs. Jacksonville (11/28), the longest return in Vikings history by a lineman and the 3rd-longest overall... Intercepted his 2nd career pass when he picked Patrick Ramsey

at Washington (1/2/05).

2003 Made presence felt immediately, leading the Vikings with 10.5 sacks, the 2nd-most sacks by a Vikings rookie behind Keith Millard's 11.0 in 1985...Consensus All-Rookie team honoree... Started opening 12 games of the season at LDE and moved inside to start at NT in final 4 games...Set Vikings rookie record with 3.0 sacks in season finale at Arizona (12/28)...Named NFC Defensive Rookie of the Month for December when he had 18 tackles, 5.0 sacks, a forced fumble and an interception in the 4-game stretch...Joined Carl Eller (1964) and Al Noga (1988) as the only rookie DEs in team history to start the season opener when he opened game at Green Bay (9/7) in the 1st regular season contest in the newly-renovated Lambeau Field, a 30-25 Vikings win... Joined DE Lance Johnstone as players with 10.0+ sacks, the 1st time for the Vikings since 1993 when Chris Doleman and John Randle accomplished the feat.

COLLEGE Was a mainstay on the Cowboys' defensive front, starting 42 games...All-Big 12 1st-team pick by the league's coaches and the Associated Press as a senior...Earned Big 12 Player of the Week honors for his performance vs. Nebraska... Started 10 of 11 games as a junior with 9 starts at DT and 1 at DE...Named 3rd-team Freshman-All American selection by The Sporting News in 1999...All-Big 12 3rd-team selection by the league's coaches and started all 11 games as a redshirt freshman...Redshirted as a true freshman in 1998.

PREP Played TE and DL at Fordyce (AR) High...Was an All-State selection in basketball.

WILLIAMS' NFL TOTALS

Year GP	GS So	lo A	sst.	Total	Sacks	INTs	PBU	TFL	QBH	FF/FR
2003 (Minn) 16	/16	34	22	56	10.5	1 (3)	3	5.0	19	2/1 (0)
2004 (Minn) 16	/16	63	35	98	11.5	1 (7)	10	5.0	20	2/3 (77)
Playoffs	2/2	6	2	8	0.0	0	0	0.0	4	0/0
2005 (Minn) 14	/14	46	23	69	4.0	0	8	2.0	20	1/1 (6)
2006 (Minn) 16	/16	42	31	73	5.0	0	7	9.0	51	2/3 (0)
2007 (Minn) 16	/16	37	13	50	3.0	2 (72)	6	8.0	33	1/1
2008 (Minn) 16	/16	62	22	84	8.5	0	5	7.0	52	1/0
Playoffs	1/1	3	3	6	0.0	0	0	0.0	2	0/0
2009 (Minn) 16	/16	37	21	58	6.0	0	6	6.0	36	1/1
Playoffs	2/2	10	4	14	0.0	0	1	3.0	8	0/1
Totals 110/	10 3	21	167	488	48.5	4 (82)	45	42.0	223 1	0/10 (83)
Playoffs	5/5	19	<i>g</i>	28	0.0	0	1	3.0	14	0/1

SINGLE-GAME CAREER HIGHS

11

@ Green Ray 9/8/08

Tackles

Tuokioo Tii	
Sacks4.0vs. Detroit, 10/12/08	
QB Hurries	
Forced Fumble	
Interception	
Long INT Return 54tvs. Atlanta, 9/9/07	
Fumble Recoveries19 times, last @ Dallas, 10/21/07	
Long Fumble Return 77tvs. Jacksonville, 11/28/04	
Passes Defensed	
Tackles For Loss	
Blocked FG1	

WILLIAMS' SACKS		
GAME	QB	SACKS
vs. San Francisco, 9/28/03		
vs. Denver, 10/19/03		
vs. NY Giants, 10/26/03	Kerry Collins	1.0
vs. Green Bay, 11/2/03	Brett Favre	1.0
@ Oakland, 11/16/03	Rick Mirer	1.0
vs. Seattle, 12/7/03	Matt Hasselbeck	1.0
@ Chicago, 12/14/03	Rex Grossman	1.0
@ Arizona, 12/28/03	Josh McCown	3.0
vs. Dallas, 9/12/04	Vinny Testaverde	1.0
vs. Chicago, 9/26/04	Rex Grossman	1.0
@ Houston, 10/10/04	David Carr	1.0
vs. Tennessee, 10/24/04	Billy Volek	1.0
vs. NY Giants, 10/31/04	Kurt Warner	1.0
@ Indianapolis, 11/8/04	Peyton Manning	1.0
vs. Jacksonville, 11/28/04	Byron Leftwich	1.0
@ Chicago, 12/5/04	Chad Hutchinson	2.0
vs. Seattle, 12/12/04	Matt Hasselbeck	1.0
@ Washington, 1/2/05	Patrick Ramsey	1.5
@ Chicago, 10/16/05	Kyle Orton	1.0
vs. Pittsburgh, 12/18/05	Ben Roethlisberger	1.0
vs. Chicago, 1/1/06	Kyle Orton	2.0
vs. Carolina. 9/17/06	Jake Delhomme	1.0
@ Buffalo. 10/1/06	J.P. Losman	1.0
vs. Detroit. 10/8/06	Jon Kitna	1.0
@ Seattle, 10/22/06	Seneca Wallace	1.0
@ San Francisco, 11/5/06		
vs. Atlanta, 9/9/07		
	,	

@ Dallas, 10/21/07	Tony Romo	1.0
vs. Detroit, 12/2/07		
vs. Carolina, 9/21/08	Jake Delhomme	2.0
vs. Detroit, 10/12/08	Dan Orlovsky	4.0
vs. Houston, 11/2/08	Sage Rosenfels	1.0
@ Jacksonville, 11/23/08	David Garrard	1.5
@ Cleveland, 9/13/09		
@ St. Louis, 10/11/09	Kyle Boller	1.0
vs. Baltimore, 10/18/09	Joe Flacco	2.0
@ Pittsburgh, 10/25/09	Ben Roethlisberger	1.0
vs. Detroit, 11/15/09	Matthew Stafford	1.0
Totals		48.5
WILLIAMS' INTERCEPTIONS		
GAME		INTs
@ Arizona, 12/28/03	Josh McCown	1 (3)
@ Washington, 1/2/05		
vs. Atlanta, 9/9/07		
@ San Francisco, 12/9/07	Trent Dilfer1	(18t)
Totals	4	(82)

WILLIAMS' TOUCHDOWNS GAME	Play
vs. Jacksonville, 11/28/04	77 fumble return
@ Seattle, 10/22/06	0 fumble return
vs. Atlanta, 9/9/07	54 interception return
@ San Francisco, 12/9/07	18 interception return
Totals	4 (2 FR, 2 INT)

VIKINGS COMMUNITY TOURS

In 2007, the Vikings launched the "You Made The Team" Community Tour, a new initiative designed to connect with fans, community partners and local leaders throughout Minnesota. With each stop, the tour brings players, team executives and ownership

to build the excitement of Vikings football while also donating to local charities and encouraging physical fitness and a healthy lifestyle among youth.

The tour, which kicked off during the team's 2007 training camp in Mankato, has made 14 stops and continues to reach fans throughout the state.

VIKINGS YOU MADE THE TEAM COMMUNITY TOUR 2007

Mankato, MN	Rick Spielman, Zygi Wilf
Willmar, MN	Rick Spielman
Red Wing, MN	Bob Lurtsema, Zygi Wilf
Rochester, MN	Paul Allen, Mewelde Moore
Fergus Falls, MN	Pete Bercich, Mark Wilf
Grand Rapids, MN	Bob Lurtsema, Zygi Wilf
St. Cloud, MN	Greg Coleman, Bobby Wade

VIKINGS YOU MADE THE TEAM COMMUNITY TOUR

E000	
Brainerd, MN	Adrian Peterson, Zygi Wilf
Iowa City, IA	Chad Greenway, Zygi Wilf
Moorhead, MN	Jared Allen, Mark Wilf
Duluth, MN	Bernard Berrian, Bobby Wade, Zygi Wilf

VIKINGS YOU MADE THE TEAM COMMUNITY TOUR

Marshall, MN.......Chad Greenway, Ben Leber, Mark Wilf Owatonna, MN.......Phil Loadholt, Bryant McKinnie, Mark Wilf Austin, MN......Sidney Rice, Visanthe Shiancoe, Zygi Wilf







GAMES/STARTS (regular season, playoffs) 2004 (16/13-Cinn.), 2005 (4/3-Cinn.), 2006 (16/16-Cinn.), 2007 (13/13-Cinn.), 2008 (9/9, 1/1), 2009 (16/16, 2/2). **Total**-74/70, 3/3 (25/25, 3/3-Minn., 49/45-Cinn.).

- · Native of Sierra Leone, moved with family to Maryland at age 9.
- Snared an INT in his 1st game as a Viking vs. Houston (11/2/08).
- Donated generously to the University of Maryland to help create the Madieu Williams Center for Global Health Initiatives during the 2009 bye week.

OFF THE FIELD Served as the Vikings 2009 spokesman for United Way...Recognized by the University of Maryland as a Distinguished Alumni by the School of Public Health in spring 2009...Works with Twin Cities youth through his Dieu's Crew program...Spent his childhood in Sierra Leone, move to the Untied States at age 9 and settled with family in Maryland...Has degree in family studies...Made visit to University of Minnesota Children's Hospital when he came to Twin Cities on free agent visit...His Madieu Williams foundation works with kids to encourage a healthy lifestyle and education...After signing free agent contract with Vikings, honored his commitment to build a playground in Cincinnati during spring 2008, partnering with the non-profit Kaboom! on the project...Has a website associated with his foundation-www.madieuwilliams.org.

HONORS 2004 USA Today All-Joe Team.

PRO Came on strong in 2009 to lead the Vikings DBs in tackles and ranked 4th on the team...Became the 8th player in Vikings history to have an INT in their 1st career game with the club...The Vikings' 1st defensive free agent signed during the 2008 period, joining the team on 5/1/08...Played under Vikings defensive coordinator Leslie Frazier in Cincinnati when he held the same position for the Bengals...Has 14 career takeaways (11 INTS, 3 FRs)...Scored a 51-yard INT-return TD on his 1st career pick, taking back a Billy Volek pass at Tennessee (10/31/04)... Has snared 9 of his 11 career INTs on the road...Started at LCB for the Bengals as a rookie in the 2004 opener...Started games at CB, FS, SS during rookie campaign...Drafted #56 overall by Bengals in 2004...Teammates at Maryland with fellow Vikings E.J. Henderson, Jeff Dugan and Erin Henderson.

2009 Led Vikings DBs and ranked 4th on team with 76 tack-les...Started every game during regular season and playoffs after being hampered by injuries in 2008...Recovered a Steelers fumble at their 3-yard line that was forced by Pat Williams...Posted season-high 9 tackles at Carolina (12/20)...Stepped up his game in the playoffs, notching 5 tackles in Divisional Round game vs. Dallas (1/17/10) and 6 stops in NFC Championship game at New Orleans (1/24/10).

2008 Started the final 9 games of the season opposite Darren Sharper in the defensive backfield...Tallied 45 tackles and 2 INTs in those 9 games...Recorded 5 tackles, T-2nd among DBs, in the Wild Card Playoff vs. Philadelphia (1/4/09)...Intercepted a pass vs. Houston (11/2) off QB Sage Rosenfels, becoming the 8th player in Vikings history to record an INT in their 1st game with the club...Led Vikings DBs in tackles vs. Houston...Grabbed 2nd INT of season off of David Garrard in Jacksonville (11/23)... Inactive for opening 7 games with a neck injury suffered during

preseason.

2007 Ranked 6th on Bengals defense with 73 tackles and was 2nd among DBs...Matched his career-best with 2.0 sacks... Ranked 3rd on team with 40 yards on INT returns, including a 35-yarder off Matt Hasselbeck at Seattle (9/23)...Had 1st career game with a forced fumble and a fumble recovery in the season opener vs. Baltimore (9/10)...Started opening 12 games at FS and 13 total but ended season on injured reserve for the final game.

2006 Started all 16 games and played the most snaps of any Bengals player...Tied career-high with 3 INTs, including a season-long 25-yard return of a Drew Brees pass at New Orleans (11/19)...Forced a fumble on special teams at New Orleans (11/19) on Saints return man Michael Lewis that was recovered by return team...Forced a fumble on defense at Cleveland (11/26)...Tied career-high with 11 tackles at Tampa Bay (10/15)... Posted Bengals 1st INT of the season in opener at Kansas City (9/10) when he grabbed a Trent Green pass.

2005 Opened season as starter at FS but was sidelined by mid-October with shoulder injury...Had season-best 9 tackle and intercepted Bears 0B Kyle Orton at Chicago (9/25)...Started opening 3 games at FS but missed 4th and 5th games of the season with shoulder injury...Started in 6th game of season at Tennessee (10/16) but re-aggravated injury...Placed on injured reserve on 10/31.

2004 Played in all 16 games with 13 starts...Started games at CB, FS, SS during season...Had career-high 95 tackles...1st career start was at LCB in opener at NY Jets (9/12)...Scored a 51-yard TD on 1st career INT at Tennessee (10/31) off a Billy Volek pass...Had 1st career sack vs. Pittsburgh (11/21) when he caught Ben Roethlisberger for an 11-yard loss that pushed the Steelers out of FG range...Led team with 9 tackles and snared an INT off Vinny Testaverde vs. Dallas (11/7).

COLLEGE Began collegiate career at Towson State before transferring to Maryland as a walk-on player...Was full-time starter for the Terps in his final 2 seasons, opening 27 games and helping with Maryland's rise in the polls...Teams went 21-6 in his tenure and outscored West Virginia (41-7) and Tennessee (30-3) by a combined 71-10 in the Gator Bowl and Peach Bowl respectively...Sat out 2001 season as a transfer...Played at Towson in 1999 and 2000.

PREP Standout CB at Duval High in Lanham, MD...Lettered in track and baseball.

WILLIAMS' NFL TOTALS

			Tacl	kles							Special
Year	GP/GS	Solo	Asst.	Total	Sacks	INTs	PBU	TFL	QBH	FF/FR	Teams
2004 (Cinn)	16/13	71	24	95	2.0	3 (51)	11			0/2	13
2005 (Cinn)	4/3	18	5	23	0.0	1 (2)	4			0/0	3
2006 (Cinn)	16/16	60	17	77	0.0	3 (33)	12			2/0	9
2007 (Cinn)	13/13	54	19	73	2.0	2 (40)	4			1/1	5
2008 (Minn)	9/9	34	11	45	0.0	2 (-1)	3	0.0	1	0/0	0
Playoffs	1/1	4	1	5	0.0	0	0	0.0	0	0/0	0
2009 (Minn)	16/16	56	20	76	0.0	0	7	0.0	2	0/1	8
Playoffs	2/2	10	1	11	0.0	0	0	0.0	0	0/0	2
Totals	74/70	293	96	389	4.0	11 (125)	41		3	3/4	38
Playoffs	3/3	14	2	16	0.0	0	0	0.0	0	0/0	2

SINGLE-GAME CAREER HIGHS

Tackles	11	@ Tampa Bay, 10/15/06
Forced Fumble	1	3 times, last vs. Baltimore, 9/10/07
Fumble Recovery	1	4 times, last @ Pittsburgh, 10/25/09
Interception	1	11 times, last @ Jacksonville, 11/23/08
Long INT Return	. 51t	@ Tennessee, 10/31/04
INT Return TD	1	@ Tennessee, 10/31/04
Sack	1.0	4 times, last vs. Arizona, 11/18/07
QB Hurry	1	3 times, last @ Arizona, 12/6/09

WILLIAMS' SACKS			@ Chicago, 9/25/05Kyle Orton	1 (2)
GAME	QB	SACKS	@ Kansas City, 9/10/06Trent Green	1 (-1)
vs. Pittsburgh, 11/21/04	Ben Roethlisber	ger 1.0	@ Pittsburgh, 9/24/06Ben Roethlist	perger1 (9)
vs. NY Giants, 12/26/04	Eli Manning	1.0	@ New Orleans, 11/19/06Drew Brees	1 (25)
@ Kansas City, 10/14/07	Damon Huard	1.0	@ Seattle, 9/23/07Matt Hasselbe	eck 1 (35)
vs. Arizona, 11/18/07	Kurt Warner	1.0	@ Pittsburgh, 12/7/07Ben Roethlist	perger 1 (5)
Total		4.0	vs. Houston, 11/2/08Sage Rosenfe	els 1 (0)
			@ Jacksonville, 11/23/08David Garrard	J1 (-1)
WILLIAMS' INTERCEPTIO	NS		Total	11 (125)
GAME	QB	INTs		
@ Tennesse, 10/31/04	Billy Volek	1 (51t)	WILLIAMS' TOUCHDOWNS	
vs. Dallas, 11/7/04	Vinny Testaverd	e 1 (0)	GAME	PLAY
@ Baltimore, 12/5/04	Kyle Boller	1 (0)	@ Tennessee, 10/31/04	51 INT return

OPENING DAY STARTING LINEUPS

The Vikings take the field for the 50th season in franchise history in 2010 and have seen the NFL change dramatically over the years. The players who started the upset win over Chicago in the 1961 opener were a mix of future stars and aging veterans who were embarking on a new adventure with the NFL's fledgling franchise. The team started veteran signal-caller George Shaw instead of rookie phenom Fran Tarkenton, a footnote in history to Tarkenton's Hall of Fame career. Tarkenton came off the bench late in the 1st quarter to spearhead the Vikings to a win over the same Bears club that posted a dominating 30-7 win only two weeks prior in a preseason game played in Cedar Rapids, IA.

Tarkenton thew 4 TDs passes and hit on 17-of-23 for 250 yards. The Vikings opened the scoring in the game with a Mike Mercer FG. Tarkenton connected with Bob Schnelker on the 1st TD pass of his career on a 14-yard toss. Tarkenton went on to throw TDs to Jerry Reichow from 29 yards, Hugh McElhenny from a yard out and ran for a 3-yard TD himself on a QB keeper. He rounded out the day with a 2-yard TD pass to Dave Middleton and the upstart Vikings notched a 37-13 win.

to Davo IVI	iddioton and the apotait vitaligo notelled a or 10 mi
VIKINGS S	TARTING LINEUP IN 1961 OPENER VS. CHICAGO
WR	Dave Middelton, 6-1, 190, 7th Year, Auburn
LT	Grady Alderman, 6-3, 235, 2nd Year, Detroit
LG	Gary Huth, 5-11, 228, 4th Year, Wake Forest
C	Bill Lapham, 6-3, 250, 2nd Year, Iowa
RG	Mike Rabold, 6-2, 240, 3rd Year, Indiana
RT	Frank Youso, 6-4, 260, 4th Year, Minnesota
TE	Bob Schnelker, 6-4, 215, 9th Year, Bowling Green
WR	Dick Haley, 5-10, 195, 2nd Year, Pittsburgh
QB	George Shaw, 6-0, 185, 7th Year, Oregon
HB	.Hugh McElhenny, 6-1, 190, 10th Year, Washington
FB	Mel Triplett, 6-1, 215, 7th Year, Toledo



THE NATIONAL FOOTBALL LEAGUE'S

VIKINGS STARTING LINEUP IN 1961 OPENER VS. CHICA	4GO
DEJim Marshall, 6-3, 230, 2nd Year, Ohio S	tate
DT Bill Bishop, 6-4, 250, 10th Year, North Texas S	tate
DTEd Culpepper, 6-1, 255, 4th Year, Alaba	ıma
DE Don Joyce, 6-3, 255, 11th Year, Tul	ane
LB Dick Grecni, 6-1, 230, Rookie, C	hio
LB Rip Hawkins, 6-3, 230, Rookie, North Caro	lina
LB Clancy Osborne, 6-3, 217, 3rd Year, Arizona S	tate
CB Jack Morris, 6-0, 190, 4th Year, Ore	gon
CBDick Pesonen, 6-0, 190, 2nd Year, Minnesota-Dul	luth
SS Rich Mostardi, 5-11, 188, 2nd Year, Kent S	tate
FS Charlie Sumner 6-1 195 5th Year William & M	larv



PAT WILLIAMS

DEFENSIVE TACKLE

Height: 6-3 Weight: 317

DOB: 10-24-72 College: Texas A&M

Acquired: UFA (Buff.) for 2005

NFL Season: 14 Vikings Season: 6



GAMES/STARTS (regular season, playoffs) 1997 (1/0-Buff.), 1998 (14/0, 1/0-Buff.), 1999 (16/0, 1/0-Buff.), 2000 (16/4-Buff.), 2001 (13/13-Buff.), 2002 (16/16-Buff.), 2003 (16/16-Buff.), 2004 (16/16-Buff.), 2005 (16/16), 2006 (16/16), 2007 (16/16), 2008 (14/14), 2009 (15/15, 2/2). Total- 185/142, 4/2 (77/77, 2/2-Minn., 108/65, 2/0-Buff.).

- Earned consecutive **Pro Bowl** berths from 2006-08, earning his 1st Pro Bowl honors in his 10th NFL season.
- Named 2003 winner of the Ed Block Courage Award by Buffalo Bills teammates.
- Helped Vikings rank #1 in the NFL against the run from 2006-08, marking the 1st time since the 1970 AFL-NFL merger a team led the league 3 straight years.

OFF THE FIELD Owns an automobile detailing company in the Twin Cities called Automotive Concepts and finds much of his free time being spent at the shop...Hosts "Team Williams Week" in his hometown of Monroe, LA...Has volunteered his time at the North Minneapolis Probation House to encourage positive relationships with youth and law enforcement...Hosted the Viking Children's Fund's "Bowl with the Vikings" event in recent years...Named the Bills 2003 recipient of the Ed Block Courage Award as voted by teammates for displaying courage and leadership...Married to Valarie, the couple has daughters, Crystal and Allesha, and a son, Pat....His daughters are students at Southern University and Xavier, respectively.

HONORS Selected to Pro Bowl in 2006, 2007 and 2008... Associated Press 2nd-Team All-Pro in 2007...Named to Sports Illustrated's Dr. Z's All-Pro Team in 2005 and 2006...2003 Buffalo Bills Ed Block Courage Award winner...

PRO Has been a part of NFL top-10 total defenses in 8 of the past 12 seasons, including finishing in the top 10 with the Vikings in 3 of the past 4 seasons-#8 in 2006, #6 in 2008 and 2009...Started both playoff games for the Vikings, including his 1st career Championship game...Joined fellow Vikings DT Kevin Williams and DE Jared Allen in the Pro Bowl after the 2008 season, the 1st time since 1969 a trio of Vikings linemen went

NOWHERE TO RUN

The Vikings ranked #1 in NFL rushing defense from 2006-08 and ranked #2 in 2009. Since the start of 2006, the Vikings have allowed just 3 opposing RBs to break the 100-yard mark in a game over that 64-game span, the last was Jonathan Stewart at Carolina (12/20/09).

NFL RUSHING YARDS ALLOWED PER GAME	
TEAM, AVG. YARDS PER GAME	NFL RANK
2009- Minnesota, 87.1 yds	#2
2008- Minnesota, 76.9 yds	#1
2007- Minnesota, 74.1 yds	#1
2006- Minnesota, 61.6 yds	#1
NFL RUSHING YARDS ALLOWED 2006-09	
TEAM, YARDS	AVG./GAME
Minnesota, 4,794	74.9
Baltimore, 5,276	82.4







to the Pro Bowl...Earned 1st career Pro Bowl honors in 2006 and followed up in 2007 and 2008 with Pro Bowl berths...Named to Associated Press 2nd-Team All-Pro squad in 2007... Key element in the Vikings' #1-ranked NFL rush defense in 2006, 2007 and 2008, the 1st time since the 1970 AFL-NFL merger a team has led the NFL in rushing defense for 3 straight seasons...Entered the NFL as an rookie free agent and did not start a game until his 4th season...Helped the Vikings' defense hold opponents to 985 rushing vards in 2006, a team record and the 2nd-lowest total in the NFL since the 1970 merger...Has scored 2 career defensive TDs, a fumble return and an INT return...Signed by Vikings on 3/3/05, the 1st signing for the team in 2005 free agency and a priority signing...Was a teammate of CB Antoine Winfield in Buffalo when the Bills defense ranked among the NFL leaders...Had career-best 108 tackles in 2002, ranking 2nd on team behind LB London Fletcher...Intercepted 1st career pass and returned it 20 yards for a TD, picking off A.J. Feeley at Miami (12/5/04), sealing the win for Buffalo 42-32, breaking open a 3-point game with 1:55 left to play...Named to USA Today's All-Joe Team in 2000, recognizing the NFL's "overlooked, ignored and hard-working" players.

2009 Keyed the Vikings dominant run defense again, leading the team to the #2 ranking in the NFL after leading the League from 2006-08...Started both playoff games, the 1st time he has seen playoff action since 1999...Played in 1st career Championship game at New Orleans (1/24/10)...Helped Vikings defense rank #6 in total defense for the 2nd straight year, the 1st time since 1993-94 the team has posted consecutive top-10 finishes...Forced a pair of fumbles during the regular season and had another in NFC Championship game...Posted sack at Green Bay (11/1) and vs. Chicago (11/29)...Had season-best 9 tackles

PRO BOWL PAIRS

Pat Williams and linemate Kevin Williams have grown into one of the dominant DT tandems in the NFL and in Vikings history; their 3 Pro Bowls leads Vikings duos.

CAREER PRO BOWL BERTHS BY VIKINGS DT DUOS	
PLAYERS	SEASON
Pat Williams, Kevin Williams	2008
Pat Williams, Kevin Williams	2007
Pat Williams, Kevin Williams	2006
Gary Larsen, Alan Page	1970
Gary Larsen, Alan Page	1969

TOP OF THE HEAP

Pat Williams has been a part of several strong defensive units. He has played on an NFL top-10 defense 8 times in the past 12 seasons, including 3 top-10 finishes with the Vikings in the past 4 seasons.

TOP DEFENSIVE RANKINGS OF	WILLIAMS' TEAMS
TEAM, SEASON	NFL TOTAL DEFENSE
Buffalo, 1998	#6
Buffalo, 1999	#1
Buffalo, 2000	#3
Buffalo, 2003	#2
Buffalo, 2004	#2
Minnesota, 2006	#8
Minnesota, 2008	#6
Minnesota, 2009	#6

vs. San Francisco (9/27)...Team allowed 5 rushing TDs, fewest in Childress era in Minnesota.

2008 Tabbed for 3rd straight Pro Bowl berth, joining fellow Vikings DT Kevin Williams in the game, making them the only Vikings DT duo to earn trips to the game 3 times...Along with DE Jared Allen, the Vikings sent trio of defensive linemen to the Pro Bowl for the 1st time since 1969...Key part of #1-ranked NFL rush defense for the 3rd straight season...Helped Vikings rank #6 in total defense, the highest rank since the 1994 season... Part of Vikings defense that did not allow a 100-yard rusher in a game throughout the season...Notched Ione sack of season at Jacksonville (11/23)...Sidelined for final 2 regular season games and Wild Card Playoffs with shoulder injury.

2007 Earned starting job in Pro Bowl, his 2nd straight season being selected to the all-star game...Tabbed as an Associated Press 2nd-Team All-Pro...Keved the Vikings defensive effort that ranked #1 in the NFL against the run for the 2nd straight year... Led Vikings defensive linemen with 78 tackles and ranked 6th on team...Helped Vikings rank 3rd in the NFL by allowing only 7 rushing TDs on the season...Held opponents to an average of only 74.1 rushing yards per game and limited some of the NFL top talents during their games- holding Chargers All-Pro and 2007 NFL rushing champion LaDainian Tomlinson to 40 yards, Philadelphia All-Pro Brian Westbrook to 46 yards and Kansas City star Larry Johnson to 42 yards...Notched a sack at Detroit (9/16) when he caught J.T. O'Sullivan and at San Francisco (12/9) when he snared Shaun Hill, forcing and recovering a fumble on Hill.. Posted a pair of fumble recoveries, matching his career-best 2 he had in 2000.

2006 Earned Pro Bowl honors for 1st time in his career in his 10th season...Named to Dr. Z's All-Pro team in Sports ///ustrated...Was a key part in the Vikings ranking #1 in the NFL against the run and #8 in total defense, the first time since 1994 the team ranked in the NFL's top 10 in total defense...Helped the Vikings defense hold opponents to 985 rushing yards on the season, a team record and the 2nd-lowest total in the NFL since the 1970 merger...Helped limit Detroit (12/10) to -3 rushing vards for the game...Forced Arizona (11/26) to only 6 rushes in the game, matching an NFL record for fewest attempts...Helped the Vikings' run defense shut down the Packers' rushing game vs. Green Bay (11/12), limiting the team to 47 rushing yards...Ended the day with season-best 12 tackles, 9 solo, and 4 tackles for a loss...Had a pair of tackles, a TFL, a QB hurry and a pass defensed at San Francisco (11/5)...Sacked Jon Kitna, his 1st of the season, and forced a fumble that was recovered by Vikings' LB Ben Leber for a TD vs. Detroit (10/8)...Started at Buffalo (10/1) and ended the game with 7 tackles, a QB hurry and a pass defensed.

2005 Made his considerable presence felt quickly with the Vikings as he anchored the defensive line at NT...Earned votes in the Associated Press All-Pro balloting and was named to Dr. Z's All-Pro team in Sports Illustrated...Started all 16 games for the 4th straight season in his career...Led Vikings linemen with 88 tackles and led the team with 9 tackles for loss...Had double-digit tackles in 3 games on the season...Posted 5 tackles and a sack

on Brian Griese in his Vikings debut vs. Tampa Bay (9/11)... Recorded 10 tackles and 2 QB hurries at Cincinnati (9/18).

2004 Started all 16 games for the 3rd straight season...Scored 2nd career TD on 1st career INT return when he took an A.J. Feeley pass 20 yards for a score at Miami (12/5)...Key element of the Bills #2 ranked defense in the NFL...Played under 1st-year Bills head coach Mike Mularkey, a former Vikings TE from 1983-88...Following an 0-4 start, the Bills rebounded to win 9 of their final 12 games...Sacked Rich Gannon at Oakland (9/19) and had 4 tackles...Shared a sack of Jay Fiedler vs. Miami (10/17).

2003 Ranked 5th on team with 90 tackles, the 2nd-highest total of his career...Selected as an alternate to the Pro Bowl... Scored 1st career TD when he scooped up a Billy Volek fumble and returned it 28 yards for a TD at Tennessee (12/14)...Had season-best 10 tackles at New England (12/27).

2002 Notched career-best 108 tackles and started all 16 games for the 1st time in his career...Ranked 2nd on team in tackles behind only LB London Fletcher...Selected as Pro Bowl alternate...Notched career-best 12 tackles vs. Chicago (9/29) and held the Bears to 52 team yards rushing...Shared a sack of Daunte Culpepper at Minnesota (9/15) with Aaron Schobel that forced a fumble which was recovered for a TD...Recovered a fumble at Miami (10/20) that was turned into a Buffalo FG.

2001 Started 13 games before suffering leg injury that sidelined him for final 3 games...Led Buffalo linemen with 74 tackles... Entering the final 4 games of the season, he was tied with CB Antoine Winfield for the Bills lead in tackles...Recorded 9 tackles and shared a sack with Shawn Price on Kordell Stewart vs. Pittsburgh (9/30)...Led the team with 8 tackles and added his 1st full sack of the season at Jacksonville (10/18).

2000 Enjoyed breakout season when he played in all 16 games and started 4...Was selected to \(USA \) \(Today \) All-Joe \(Team \) that recognizes "\(\) verlooked, ignored, and hard-working" players... \(Made \) an impact in season opening win when he had 8 tackles, forced a fumble and sacked Titans \(OB \) Steve \(McNair vs. \) Tennessee \((9/3) \)... \(Sacked \) Packers \(OB \) Brett Favre the following week vs. \(Green \) Bay \((9/10) \)... In his \(1st \) NFL start he tied his career-high at the time with 8 tackles at \(NY \) Jets \((9/17) \)... Had \(1st \) career fumble recovery vs. \(San \) Diego \((10/15) \)... \(Recovered a \) fumble and \(blocked a \) FG attempt at \(Kansas \) City \((11/19) \).

1999 Played in all 16 games for the 1st time in his career...

Had 3 tackles, a sack and forced fumble on QB Brad Johnson
at Washington (11/7)...Notched 4 tackles and a sack on Drew
Bledsoe at New England (12/26)...Made 2nd career playoff
appearance in Wild Card Game at Tennessee (1/8/00).

1998 Played big role in 14 regular season games and in the Wild Card game at Miami (1/2/99)...Was credited with his 1st sack when he shared a sack on Mark Brunell vs. Jacksonville (10/18)...Had a career day at Cincinnati (12/6) with 7 tackles and sacked Jeff Blake 3 times in the 4th quarter... Became the 7th Bills player with 3.0 sacks in a game, 1 shy of the team record...Had 3 tackles in 1st career playoff game at Miami (1/2/99).

1997 Signed with the Bills as a rookie free agent and made the team after an impressive preseason...Spent all 16 games of the

RIDING IN STYLE

Pat Williams has a lifelong passion for cars and turned his dreams into reality when he came to Minnesota. Williams owns Automotive Concepts, a shop that specializes in custom work including paint, wheels, audio/video and everything that makes your car an extension of your personality. Williams has many Vikings teammates and other Twin Cities pro athletes as customers



....28 fumble recovery 20 interception return

season on the 53-man roster...Was deactivated for every game except NFL debut on the kickoff return team vs. Denver (10/26).

COLLEGE Started 8 games and appeared in 11 as a senior at A&M...Earned 2nd-team All-SWAC honors as a junior in 1995 in only 6 starts...Transferred to A&M from NE Oklahoma in '94...A 2-time JUCO All-American at Navarro (TX) JC from 1992-93... Played basketball at Navarro.

PREP Attended Woosman High in Monroe, LA...Lettered in basketball, baseball, track and football...Hails from same hometown as former Vikings star WR Sammy White.

WILLIAMS' NFL TOTALS

	Tac	kles							
Year GP/GS	Solo	Asst.	Total	Sacks	INTs	PBU	TFL	QBH	FF/FR
1997 (Buff) 1/0	0	0	0	0.0	0	0		0	0/0
1998 (Buff) 14/0	14	5	19	3.5	0	0		4	0/0
Playoffs 1/0	1	1	2	0.0	0	0		0	0/0
1999 (Buff) 16/0	33	15	48	2.5	0	0		10	1/0
Playoffs 1/0	3	0	3	0.0	0	0		0	0/0
2000 (Buff) 16/4	50	30	80	2.5	0	0		5	1/2 (0)
2001 (Buff) 13/13	55	19	74	1.5	0	0		4	0/0
2002 (Buff) 16/16	74	34	108	0.5	0	1		7	2/1 (0)
2003 (Buff) 16/16	65	25	90	0.0	0	3		5	0/1 (28t)
2004 (Buff) 16/16	41	10	51	2.5	1 (20t)	1		1	0/0
2005 (Minn) 16/16	59	29	88	1.5	0	1	9.0	9	1/0
2006 (Minn) 16/16	39	20	59	1.0	0	5	11.0	14	1/0
2007 (Minn) 16/16	45	33	78	2.0	0	9	10.0	9	0/2 (0)
2008 (Minn) 14/14	37	24	61	1.0	0	3	4.0	5	0/1 (0)
2009 (Minn) 15/15	44	18	62	2.0	0	3	8.0	4	2/0
Playoffs2/2	3	5	8	0.0	0	0	0	0	1/0
Totals 185/142	556	262	818	20.5	1 (20t)	26	42.0	77	8/7 (28)
Playoffs 4/2	7	6	13	0.0	0	0	-	0	1/0

SINGLE-GAME CAREER HIGHS


Tackles	12vs. Chicago, 9/29/02; vs. Green Bay, 11/12/06
Sacks	3.0@ Cincinnati, 12/6/98
Blocked FG	1@ Kansas City, 11/19/00
Interceptions	1@ Miami, 12/5/04
Long Int. Return	20t@ Miami, 12/5/04
Fumble Recoveries	1
Long Fumble Return	28t@ Tennessee, 12/14/03
Forced Fumbles	16 times, last vs. Detroit, 10/8/06
Passes Defensed	1 times, last @ Chicago, 12/3/06

WILLIAMS' SACKS	
GAME QB SA	ACKS
vs. Jacksonville, 10/18/98Mark Brunell	0.5
@ Cincinnati, 12/6/98Jeff Blake	3.0
@ Washington, 11/7/99Brad Johnson	1.0
@ NY Jets, 11/21/99Ray Lucas	0.5
@ New England, 12/26/99Drew Bledsoe	1.0
vs. Tennessee, 9/3/00Steve McNair	1.0
vs. Green Bay, 9/10/00Brett Favre	1.0
vs. Miami, 12/3/00Jay Fiedler	0.5
vs. Pittsburgh, 9/30/01Kordell Stewart	0.5
vs. Jacksonville, 10/18/01Rob Johnson	1.0
@ Minnesota, 9/15/02Daunte Culpepper	0.5
@ Oakland, 9/19/04Rich Gannon	1.0
vs. Miami, 10/17/04Jay Fiedler	0.5
vs. Pittsburgh, 1/2/05Tommy Maddox	1.0
vs. Tampa Bay, 9/11/05Brian Griese	1.0
@ NY Giants, 11/13/05Eli Manning	0.5

vs. Detroit, 10/8/06	Jon Kitna	1.0
@ Detroit, 9/16/07	J.T. O'Sullivan	1.0
@ San Francisco, 12/9/07	Trent Dilfer	1.0
@ Jacksonville, 11/23/08	David Garrard	1.0
@ Green Bay, 11/1/09		
vs. Chicago, 11/29/09		
Totals		20.5
WILLIAMS' INTERCEPTIONS		
GAME	QB	INTs
@ Miami, 12/5/04	A.J. Feelev	1 (20t)
•	•	, ,
WILLIAMS' TOUCHDOWNS		
GAME		Plav

@ Tennessee, 12/14/03.

@ Miami, 12/5/04 ..



ANTOINE WINFIELD

CORNERBACK

Height: 5-9 Weight: 180

DOB: 6-24-77
College: Ohio State

Acquired: UFA (Buff.) for 2004

NFL Season: 12 Vikings Season: 7



GAMES/STARTS (regular season, playoffs) 1999 (16/2, 1/1-Buff.), 2000 (11/11-Buff.), 2001 (16/16-Buff.), 2002 (13/13-Buff.), 2003 (16/16-Buff.), 2004 (14/12, 2/2), 2005 (16/16), 2006 (16/16), 2007 (10/10), 2008 (16/16, 1/1), 2009 (10/9, 2/2). Total-154/137, 6/6 (82/79, 5/5-Minn, 72/58, 1/1-Buff).

- Earned Pro Bowl berths in 2008 and 2009, also earned 2nd-Team AP All-Pro honors in 2008, his 10th NFL season.
- Has scored a TD in each of the past 3 seasons, scoring careerbest 2 TDs in 2008, 1 by FR and 1 on the 1st blocked FG return in franchise history.
- Has helped Vikings tie for NFL lead since 2006 with 15 defensive TDs (9 INTs, 6 FRs).

OFF THE FIELD Majored in communications at OSU... Visited Hennepin County Medical Center emergency room nurses in 2006 to recognize their under-appreciated work...Volunteered in the community through the inaugural Vikings Blood Drive at the Mall of America...Donated cars to 3 single mothers in 2005 through the Minneapolis Urban League Employment and Training Program, making life easier for each of the families by taking away the burden of finding transportation every day... Annually hosts the "Camp 26" football camp in his hometown of Akron, OH...He and wife, Erniece, have sons, Antoine Jr., Austin. and Ethan.

HONORS Selected to Pro Bowl in 2008 and 2009...Named AP 2nd-Team All-Pro in 2008...NFC Defensive Player of the Week at New Orleans (10/6/08)...2006 Vikings Defensive MVP as voted teammates...NFL Defensive Player of the Week at Green Bay (Wild Card Playoffs) 1/9/05...2005 and 2006 USA Today All-Joe Team.

PRO Overcame adversity to earn Pro Bowl honors in 2009 for the 2nd straight season...Missed time during middle of 2009 season but rebounded to play in final 4 regular season contests and start both playoff games...Earned long-deserved credit in 2008, honored as Pro Bowler and a 2nd-Team Associated Press All-Pro...Has a nose for the ball with 16 regular season and playoff

PLAYMAKER

Antoine Winfield has been a driving force in the opportunistic Vikings defense in the past 4 seasons, scoring 4 TDs over that span. The Vikings record for return TDs is 6, set by former DB Ed Sharockman. Currently, Vikings defensive stalwarts Winfield and Kevin Williams are both tied for 2nd in club history with 4 TDs by return.

VIKINGS CAREER RETURN TDs (AL	L RETURNS)
PLAYER	TDs
Ed Sharockman, CB	6 (3 INT, 2 BP, 1 FR)
Antoine Winfield, CB	4 (2 INT, 1 FR, 1 BFG)
Kevin Williams, DT	4 (2 INTs, 2 FRs)
Joey Browner, S	4 (3 INT, 1 FR)
Bobby Bryant, CB	4 (3 INT, 1 FR)
Paul Krause, S	4 (2 INT, 2 FR)
Anthony Parker, CB	4 (2 INT, 2 FR)
Orlando Thomas, S	4 (2 INT, 2 FR)
DeWayne Washington, CB	4 (3 INT, 1 FR)





INTs and 7 FRs since joining Minnesota, with the Vikings posting an 11-5 record in games he had a pick...During the 2006-2008 seasons he has helped the Vikings lead the NFL with 15 defensive TDs, 9 INTs and 6 FRs, with Winfield contributing 2 INTs for TDs. a FR for TD to the total, a forced fumble that resulted in a another TD and became the 1st Viking to return a blocked FG for a TD, which counts as a special teams score but doesn't add to the defensive total of 15...Key part of the Vikings ranking #6 in the NFL in total defense in 2008, the highest mark since the 1994 season...His ability in run support from the secondary has been instrumental in the Vikings ranking #1 in the NFL in rushing defense from 2006-08- marking the 1st time since the 1970 AFL-NFL merger a team has led the NFL in rush defense 3 straight years...Has been a part of 6 defenses during his NFL career that were ranked in the top 8 in the League, including the top-ranked unit in Buffalo as a rookie in '99...Reunited with Vikings' LB coach Fred Pagac, who was the Buckeyes' defensive coordinator during his time there...Teammate of DT Pat Williams in Buffalo.

2009 Tabbed for Pro Bowl honors for the 2nd straight season...Fought back from foot injury that cost him 6 games... Returned in fine form, notching 10 tackles vs. Cincinnati (12/13) and a forced fumble to lead the team...Helped lead Vikings defense to #6 ranking in the NFL in total defense for the 2nd straight year, the 1st time since 1993-94 the Vikings had consecutive top-10 rankings...Key part of the smothering defense in the NFC Divisional Round playoff game vs. Dallas (1/17/10) that held the Cowboys to 3 points, a Vikings record for scoring defense in a playoff game...Snared an INT off Packers QB Aaron Rodgers vs. Green Bay (10/5).

2008 Enjoyed best season of his exceptional career, capped by his 1st Pro Bowl berth and being recognized as an Associated Press 2nd-Team All-Pro...Scored career-high 2 TDs- 1 by FR and 1 on a blocked FG return, the 1st scored in Vikings history... Honored as NFC Defensive Player of the Week for performance at New Orleans (10/6) when he had 8 tackles, 4 tackles for loss, a sack, a forced fumble and recovered a fumble for 9 yards along with picking up a Saints FG that was blocked by Kevin Williams and returned for 59 yards for a TD, the 1st blocked FG returned for a TD in team history...Had a sack and forced fumble on QB Jake Delhomme he picked up and returned for a 19-yard TD vs. Carolina (9/21)...Helped Vikings rank #6 in the NFL in total defense, the highest rank since 1994...Part of unprecedented rush defense that led the NFL for the 3rd straight season, a feat not accomplished since the 1970 AFL-NFL merger...Ranked 3rd on team with 96 tackles...Posted double-digit tackles in 3 games.

2007 Snared his 2nd career INT-return TD in the opener vs. Atlanta (9/9) when he took a Joey Harrington pass back 14 yards for a 4th-quarter score, the 2nd INT-return TD of the game, joining Kevin Williams' 54-yarder in the 1st quarter...His INT-return TD helped the Vikings tie a team record with 6 TDs during the season off INTs...Forced a fumble on Cowboys WR

Patrick Crayton at Dallas (10/21) that was recovered by Ben Leber and lateralled to Cedric Griffin and returned for a TD...Posted 67 tackles in only 10 games...Was 2nd on team with 13 passes defensed despite missing 6 games...Had season-best 12 tackles at Detroit (9/16).

2006 Posted a career-high 20 passes defensed and tied his career high with 4 interceptions...Finished 5th on the team with 88 tackles and 3rd on the team with 13 special teams tackles... Was an integral part of a defense that finished the season ranked 8th overall, the 1st time the Vikings have had a top-10 defense since 1994...Scored the 1st TD of his career when he picked off Rex Grossman vs. Chicago (9/17) and returned it 7 yards for the score...Added a team-high 11 tackles, a tackle for loss, and 2 passes defensed against the Bears...Led the team with 11 tackles at Buffalo, which was his 1st trip to face his former team...Posted his 2nd INT of the season when he picked off Alex Smith at San Francisco (11/5)...Picked off Joey Harrington at Miami (11/19) and set up a Vikings' field goal....Led the team the following week with 10 tackles and 2 passes defensed vs. Arizona (11/26)... Intercepted Rex Grossman for the 2nd time on the season at Chicago (12/3)...Recorded 6 tackles, a tackle for loss, a fumble recovery, and 4 passes defensed at Green Bay (12/21).

2005 Posted a career-high 4 interceptions and led all DBs with 100 tackles, 3rd-best on the team...Tied for 3rd on the team and led all DBs with 6 tackles for loss...Tied for 2nd on the team with 12 passes defensed...Tied team high with a pair of fumble recoveries on special teams...Posted 9 tackles at Cincinnati (9/18) to lead the DBs...Notched a pair of takeaways when he picked off Aaron Brooks vs. New Orleans (9/25) and recovered an Aaron Stecker fumble on the opening kickoff of the game that turned into the Vikings' 1st TD pass of the season on the following play... Posted season-high 12 tackles to lead the team vs. Detroit (11/6) and grabbed his 2nd INT of the season along with a season-high 3 special teams tackles...Had 9 tackles and a pass defensed at NY Giants (11/13) and added a fumble recovery on the opening kickoff of the game...Recorded 3rd INT of the season vs. Cleveland (11/27) off of Trent Dilfer and a season-high 3 passes defensed, playing against his home state team...Had 9 tackles and picked off Ryan Fitzpatrick vs. St. Louis (12/11) for his career-high 4th INT on the year.

2004 Gave the Vikings an immediate boost in the secondary, leading the team in interceptions and raising the energy of the entire defensive unit with his aggressive style of play...Ranked 4th in the regular season with 99 tackles despite missing parts of 4 games...Led the Vikings during the playoffs with 22 tackles... Named the NFL Defensive Player of the Week for Wild Card Playoff game at Green Bay (1/9/05) where he had an interception and helped disrupt Packers QB Brett Favre into throwing 4 INTs in the game...Earned a vote in Associated Press All-Pro balloting...Started 12 of the 14 games he played in the regular season and both playoff contests...Fought back from ankle sprain that hampered his performance over the final 4 games of the regular season...Led team with 5.0 tackles for loss...Led team with 18 special teams tackles...Led or tied for team lead in tackles in 3 games, vs. Dallas (9/12), at Houston (10/10) and at Indianapolis (11/8)...His 16 tackles at Indianapolis (11/8) were a career-high and tied for the Vikings high for the season...His 3 interceptions were a career-high and led the Vikings...Posted back-to-back interception games for 1st time in his career at New Orleans (10/17) and vs. Tennessee (10/24)...Notched career-long interception return at New Orleans (10/17) off Aaron Brooks, taking back a pass 56 yards to set up a Vikings TD...Had 12 tackles in each of the opening 2 games of the season vs. Dallas (9/12) and at Philadelphia (9/20) on Monday Night Football...Inactive for games vs. Seattle (12/12) and at Detroit (12/19) with sprained ankle...Played in final 2 regular season games in limited role with an ankle brace vs. Green Bay (12/24) and at Washington (1/2/05).

2003 Started all 16 games at LCB...Ranked 3rd on the team in total tackles with 124...Tied with Lawyer Milloy to lead team with 14 passes defensed...Recorded the 1st sack of his career, bringing down QB Peyton Manning vs. Indianapolis (11/23)... Also posted 9 tackles and a pass defensed in the game...Tied for team-high 12 tackles and helped shut down the running

FIRSTS FOREMOST

The 2010 Vikings feature 9 players who were 1st-round draft picks, 5 taken by the Vikings in the 1st round.

FORMER 1ST-ROUND DRAFT PICKS	
PLAYER, TEAM	SEASON, SELECTION
Antoine Winfield, Buffalo	1999, #23
Steve Hutchinson, Seattle	2001, #17
Bryant McKinnie, Minnesota	2002, #7
Lito Sheppard, Philadelphia	2002, #26
Kevin Williams, Minnesota	2003, #9
Jimmy Kennedy, St. Louis	2003, #12
Chad Greenway, Minnesota	2006, #17
Adrian Peterson, Minnesota	2007, #7
Percy Harvin, Minnesota	2009, #22

game vs. New England (9/7)...Recorded 5 tackles, 3 for a loss, and 2 passes defensed at Jacksonville (9/14)...Tied for team lead with 11 tackles, including 3 for loss, and forced a fumble at Miami (9/21)...Posted 11 tackles, 2 tackles for loss and a pass defensed vs. Philadelphia (9/28)...Led the team with 11 tackles vs. Cincinnati (10/5)...Recorded 7 solo tackles at NY Jets (10/12)...Had 2 QB hurries, 3 passes defensed and 7 tackles vs. Washington (1019)...Led the team with 11 tackles and a QB hurry at Kansas City (10/26)...Recorded a team-leading and season-high 4 passes defensed and made 5 tackles at Dallas (11/9)...Led the secondary with 9 tackles and recorded his only interception of the season, taking Tony Banks' pass and returning it 8 yards vs. Houston (11/16).

2002 Started 13 games at LCB, missing 3 games late in the season due to a knee injury...Finished 2 short of his career-high when he notched 11 tackles in an overtime win at the Metrodome against the Vikings (9/15)...Was 2nd on the team with 9 tackles at Denver (9/22)...Recorded 4 tackles vs. Chicago (9/29), contributing to the Bills' best defensive performance of the season in which they gave up just 52 yards rushing...Suffered knee injury at Houston (10/13) and was inactive due to the injury at Miami (10/20), vs. Detroit (10/27) and vs. New England (11/3)...In his 1st game back, recorded 8 tackles and a pass defensed at Kansas City (11/17)...Had 4 tackles at NY Jets (11/24)...Recorded his 2nd career fumble recovery and it led directly to a TD vs. Miami (12/1)...Finished with 4 tackles and 2 passes defensed after physical game at Green Bay (12/22)...Made a memorable hit on Packer Terry Glenn just before halftime that separated the receiver from his helmet...Had 3 tackles and a pass defensed in seasonending victory vs. Cincinnati (12/29).

2001 Led the team in tackles with a career-high 106 (79 solo) and became the 1st CB in Bills' history to finish #1 in tackles... Added 13 passes defensed as well as the 1st forced fumble and fumble recovery of his career...Started all 16 games for the 1st time in his NFL career...Was the Bills leading tackler in 3 games... Opened the season with 8 solo tackles vs. New Orleans (9/9)... Recorded his 1st career forced fumble as well as his 4th career interception off Peyton Manning at Indianapolis (9/23)...Snared 3 of his opening 4 career interceptions off Manning... Recorded his 5th career interceptions off Manning... Recorded his 5th career interception and his 1st career fumble recovery at New England (11/11)...Had a season-high 9 tackles in 4 straight games – at San Francisco (12/2), vs. Carolina (12/9), vs. New England (12/16) and at Atlanta (12/23).

2000 Started opening 11 games before being placed on injured reserve with a shoulder problem...Intercepted Peyton Manning pass vs. Indianapolis (10/1)...Recorded 8 tackles at Miami (10/8)...Posted 9 tackles and a pass defensed vs. San Diego (10/15)...Tied his season-high with 9 tackles vs. NY Jets (10/29)...Started vs. Chicago (11/12), but left with an injured shoulder and did not returm...Started at Kansas City (11/19) the following week, but injured his shoulder again and did not returm...Placed on IR on 11/22/00 and missed final 5 games.

1999 Picked off a deflected Peyton Manning pass to notch his 1st career interception at Indianapolis (9/12)... Recorded 5 special teams tackles at Miami (10/4)... Picked off his 2nd interception of

TAKEAWAY 'TOINE

Antoine Winfield's nose for the ball and instinctive play has quickly moved him into elite company in Vikings history. Few Vikings CBs have had as much success making big plays and taking the ball away. For a player entering his 6th Vikings season, Winfield is poised to climb higher in the team record book and continue turning the tide for the Vikings defense

CAREER TAKEAWAYS	BY VIKINGS CBs	
PLAYER	TAKEAWAYS	GAMES
Bobby Bryant	58 (51 INT/7 FR)	160
Ed Sharockman	46 (40 INT/6 FR)	141
Nate Wright	35 (31 INT/4 FR)	126
Carl Lee	34 (29 INT/5 FR)	169
John Turner	26 (22 INT/4 FR)	103
Antoine Winfield	22 (15 INT/7 FR)	82
Audray McMillian	21 (19 INT/2 FR)	79
Earsell Mackbee	20 (15 INT/5 FR)	66
Willie Teal	20 (15 INT/5 FR)	81

the season vs. Miami (11/14) and returned it 10 yards...Replaced injured teammate Ken Irvin at Arizona (12/19) and recorded 3 tackles and 3 QB hurries...Started in Irvin's place for the final 2 games of the regular season as well as the Bills Wild Card playoff game at Tennessee (1/8)...Recorded a career-high 13 solo tackles vs. Indianapolis (1/2)...Finished his rookie season

by recording 6 tackles and his 1st postseason interception off a Steve McNair pass at Tennessee (1/8)....Selected with the 23rd pick in 1999 NFL Draft.

COLLEGE Won the Jim Thorpe Award as the nation's outstanding defensive back following his senior season, becoming the 1st Ohio State player to ever earn the honor. .Earned All-America honors following his junior and senior seasons...A 2-time All-Big Ten selection...Finished college career with 278 total tackles (224 solos)...Became the 1st non-LB in OSU school history (only 5th player ever) to top 200 career tackles...Played in all 50 games and started 29 in 4 seasons...Named Ohio State's Defensive Player of the Year as a senior...As a junior, became the 1st Ohio State DB selected as team MVP.

PREP Named All-State and Division I Defensive Player of the Year as a senior at Garfield High in his hometown of Akron...In addition to defense, rushed for 1,069 yards on 150 carries (7.1 average) as a senior...Helped lead the team to 3 Akron city titles and a 10-1 mark as a senior.

WINFIELD'S NFL TOTALS

WINTIELD O MIL TOTALO										
		Tac	kles							Special
Year GP/GS	Solo	Asst.	Total	Sacks	INTs	PBU	TFL	QBH	FF/FR	Teams
1999 (Buff) 16/2	40	12	52	0.0	2 (13)	12		3	0/0	28
Playoffs 1/1	2	1	3	0.0	1 (0)	1		0	0/0	0
2000 (Buff) 11/11	55	7	62	0.0	1 (8)	9		0	0/0	9
2001 (Buff) 16/16	79	27	106	0.0	2 (0)	13		0	1/1	0
2002 (Buff) 13/13	44	21	65	0.0	0	12		0	0/1	0
2003 (Buff) 16/16	97	27	124	1.0	1 (8)	14	8.0	2	1/0	0
2004 (Minn) 14/12	77	22	99	0.0	3 (89)	10	5.0	2	2/1	18
Playoffs2/2	21	1	22	1.0	1 (3)	1	2.0	0	1/0	0
2005 (Minn) 16/16	92	8	100	0.0	4 (5)	12	6.0	4	1/2	12
2006 (Minn) 16/16	65	23	88	0.0	4 (33)	20	8.0	4	0/1	13
2007 (Minn) 10/10	50	17	67	0.0	1 (14)	13	3.0	1	1/1	4
2008 (Minn) 16/16	74	22	96	2.0	2 (5)	14	9.0	2	4/2	6
Playoffs 1/1	6	1	7	0.0	0	1	0.0	0	0/0	0
2009 (Minn)10/9	47	11	58	1.0	1 (0)	8	2.0	0	1/0	0
Playoffs2/2	4	1	5	0.0	0	0	0.0	0	0/0	0
Totals 154/137	720	197	917	4.0	21 (175)	137	41.0	18	11/9	90
Playoffs 6/6	<i>33</i>	4	<i>37</i>	1.0	2 (3)	3	2.0	0	1/1	0

SINGLE-GAME CAREER HIGHS

Tackles16@ Indianapolis, 11/8/04
Forced Fumble
Fumble Recovery19 times, last @ New Orleans, 10/6/08
Interception121 times, last vs. Green Bay, 10/5/09
Long INT Return56@ New Orleans, 10/17/04
INT Return TD1vs. Chicago, 9/24/06; vs. Atlanta, 9/9/07
Passes Defensed
Sack1.0vs. Indianapolis, 11/23/03; vs. Carolina, 9/21/08; @ New Orleans, 10/6/08; @ Carolina, 12/20/09
QB Hurries2
Blocked FG Return
Long Blkd FG Return 59t@ New Orleans, 10/6/08
Blocked FG Return TD

4 (2 INT, 1 FR, 1 BFG)

V	s. Indianapolis, 11/23/03	Peyton Manning	1.0
@	Philadelphia, 1/16/05*	Donovan McNabb	1.0
v	s. Carolina. 9/21/08	Jake Delhomme	1.0
@	New Orleans, 10/6/08	Drew Brees	1.0
@	Carolina, 12/20/09	Matt Moore	1.0
	otal		5.0
v	/INFIELD'S INTERCEPTIONS		
G	AME	QB	INTs
@	Indianapolis, 9/12/99	Peyton Manning	1 (3)
v	s. Miami, 11/14/99	Damon Huard	1 (10)
@	Tennessee, 1/8/00*	Steve McNair	1 (0)
v	s. Indianapolis, 10/1/00	Peyton Manning	1 (8)
@	Indianapolis, 9/23/01	Peyton Manning	1 (0)
@	New England, 11/11/01	Tom Brady	1 (0)
v	s. Houston, 11/16/03	Tony Banks	1 (11)
@	New Orleans, 10/17/04	Aaron Brooks	1 (56)
v	s. Tennessee, 10/24/04	Billy Volek	1 (30)
v	s. Detroit, 11/21/04	Joey Harrington	1 (3)
@	Green Bay, 1/9/05*	Brett Favre	1 (3)
v	s. New Orleans, 9/25/05	Aaron Brooks	1 (1)
v	s. Detroit, 11/6/05	Joey Harrington	1 (4)
v	s. Cleveland, 11/27/05	Trent Dilfer	1 (0)
	s. St. Louis, 12/11/05		

.Rex Grossman.

OB

WINFIELD'S SACKS

vs. Chicago, 9/24/06.

GAME

@ San Francisco, 11/5/06	Alex Smith1(0)
@ Miami, 11/19/06	Joey Harrington 1 (26)
@ Chicago, 12/3/06	Rex Grossman 1 (0)
vs. Atlanta, 9/9/07	Joey Harrington 1 (14t)
vs. Indianapolis, 9/14/08	Peyton Manning
vs. Houston, 11/2/08	Matt Schaub 1 (4)
	Aaron Rodgers 1 (0)
Total	23 (178)
WINFIELD'S TOUCHDOWNS	- (/
GAME	Plav
vs. Chicago, 9/17/06	7 INT return
	14 INT return
	19 FR
	59 blocked FG return
@ 14044 O1104110, 10/0/00	

Total * playoffs

SACKS



GAMES/STARTS (regular season, playoffs) 2009

- . Spent time on 3 practice squads in 2009 with Vikings, Lions and Giants.
- · College teammates with Vikings lineman Ryan Cook.

OFF THE FIELD Majored in university studies...Enjoys playing tennis and golf...Interested in owning his own business after his playing days are over.

PRO Will compete for spot in Vikings defensive backfield and on special teams during his 2nd pro season in 2010...Spent time on practice squads of Giants and Lions in 2009...Originally entered the NFL as a 6th-round draft pick by NY Giants in 2009... Teammates at New Mexico with Vikings lineman Ryan Cook.

2009 Signed by Vikings to practice squad for 9 weeks and both playoff games...Joined Vikings practice squad on 10/21 and released on 12/8...Re-signed to practice squad on 12/15 where he remained for the rest of the season...Released by NY Giants in final roster cuts on 9/5 and spent the opening week on the Giants practice squad before his release on 9/15...Joined Detroit practice squad on 9/30 and spent 2 weeks with the Lions before his release on 10/13...Drafted by Giants in the 6th-round (#200 overall).

COLLEGE Started 43 of his 48 games as a Lobo...Opened 36 games at CB and the others at FS...Ended collegiate career with 10 INTs and tied for 6th in school history with 25 passes defensed...Earned 2nd-Team All-Mountain West Conference honors as a senior... Was a 1st-Team All-MWC choice as a junior when he led the team with 3 INTs and 12 passes defensed... Named 2nd-Team All-MWC as a sophomore, ending season with career-best 4 INTs and 14 passes defensed...Recognized as an Honorable Mention Freshman All-America by The Sporting News in 2005 in a season where he had 46 tackles, 4.0 sacks and 2 FFs in 11 games.

PREP Standout RB at Gwynn Park High in Clinton, MD... All-County honoree as a senior...Rushed for over 1.300 yards as a senior.



ALBERT YOUNG

RUNNING BACK

Height: 5-10 Weight: 209

DOB: 2-2-85 College: lowa

Acquired: Rookie FA for 2008

NFL Season: 2 Vikings Season: 2 34

GAMES/STARTS (regular season, playoffs) 2008 (PS), 2009 (7/0, 1/0). **Total**- 7/0, 1/0.

- Saw 1st action on offense vs. Cincinnati (12/13/09), rushing for 13 yards on 2 carries.
- Spent 2008 on Vikings practice squad as a rookie and earned spot on 53-man roster in 2009.

OFF THE FIELD Majored in health and sports studies at lowa...Member of Hawkeyes 2006 and 2007 Leadership Group... Interested in a career in advertising or packaging following his playing days...Active in youth mentorship in his hometown... Guest of Vikings RB Adrian Peterson in Hawaii for Pro Bowl festivities during 2009 offseason.

PRO Spent entire 2008 season on Vikings practice squad...Was able to learn the pro game from a pair of 1,000-yard rushers on the Vikings roster. Chester Taylor and Adrian Peterson...Position coach with the Vikings, Eric Bieniemy, is a former NFL RB... Teammates at lowa with Vikings LB Chad Greenway.

2009 Saw 1st career game action after spending rookie season on practice squad...Made Vikings 53-man roster out of the preseason and played in 7 regular season games, inactive for 9...Played in Divisional Round playoff game vs. Dallas (1/17/10) and was inactive for NFC Championship game at New Orleans (1/24/10)...Posted 1st career rushing yards vs. Cincinnati (1/213), carrying 2 times for 13 yards with a long of 8...Had career-best 10 carries in regular season finale vs. NY Giants

(1/3/10) for 40 yards with a long of 10...Notched 3 tackles on special teams in the regular season and added another during playoffs...Had 2 special teams tackles vs. NY Giants (1/3/10).

2008 Signed by Vikings to practice squad on 8/30/08, the day following his release after the preseason...Spent all 17 weeks of the regular season and the Wild Card playoffs on the Vikings practice squad...Originally signed as a rookie free agent with the Vikings on 4/27/08.

COLLEGE Named Honorable Mention All-Big Ten in 2005 and 2007...A 2-time recipient of Iowa's offensive MVP award... Only the 3rd player in Iowa history to rush for over 3,000 yards in a career...Ended Hawkeye tenure with 3,173 yards and 23 TDs.... Hauled in 79 career passes for 705 yards...Broke the 100-yard rushing mark in 7 straight games as a sophomore in 2005, setting an Iowa record...Team captain during senior year...Named semi-finalist for Doak Walker Award...Posted career-high 202 rushing yards against Northwestern as a sophomore.

PREP Named the New Jersey Offensive Player of the Year as a senior at Moorestown High in Moorestown, NJ...Earned 1st-Team All-State as a senior...Team MVP as a junior and senior...Ran for 2,180 yards and 32 TDs in senior year...Ended prep career with South Jersey record of 5,411 rushing yards.

YOUNG'S NFL TOTALS

	RUSHING					RECEIVING					
Year	GPGS	No.	Yds.	Avg.	Lg	TD	No	Yds	Avg	LG	TD
2009 (Minn)	7/0	12	53	4.4	10	0	0	0	0.0	0	0
Playoffs	1/0	0	0	0.0	0	0	0	0	0.0	0	0
Total	7/0	0	0	0.0	0	0	0	0	0.0	0	0
Playoffs	1/0	0	0	0.0	0	0	0	0	0.0	0	0

Special Teams Tackles: 2009 (3 regular season, 1 playoffs).

SINGLE-GAME CAREER HIGHS

Rushing Attempts	.10vs.	NY Giants, 1/3/10
Rushing Yards	.40vs.	NY Giants, 1/3/10
Long Rush	.10vs.	NY Giants, 1/3/10
Special Teams Tackles	2 vs	NY Giants 1/3/10



ROOKIES



CHRIS COOK

CORNERBACK

Height: 6-2 Weight: 212

DOB: 2-15-87 College: Virginia

Acquired: D2a (#34) for 2010

NFL Season: Rookie Vikings Season: Rookie



- . The highest CB drafted by the Vikings at 34th overall since Dewayne Washington was taken with the 18th overall pick in
- . The 1st Virginia Cavalier drafted by the Vikings in team history and the 1st player selected in 2010 by the Vikings.

OFF THE FIELD Majored in general studies...Cousin, Vic Hall (2005-08), was a teammate at Virginia also playing in the Cavaliers' secondary...Hobbies include drawing and listening to all types of music and making his own music... Enjoys working with kids and participated in tutoring programs at a local middle school and volunteered at a local recreation center in Charlottesville, VA...Son of Evanette Cook...Worked at a Sears warehouse loading trucks with major appliances while he was academically ineligible.

PRO Was the highest CB drafted by the Vikings at 34th overall since Dewayne Washington was taken with the 18th overall pick in 1994...Is the 1st University of Virginia draftee selected by the Vikings...Was selected with a pick the Vikings acquired following a Day 1 draft trade with Detroit, giving the Lions the #30 overall pick for the Lions' 2nd round pick (#34), the Lions' 4th-round pick (#100)

COLLEGE Started 31-of-38 games at UVA...After being ruled academically ineligible and missing the entire 2008 season, he

Chris Cook is the highest-drafted CB by the Vikings since Dewayne Washington was taken #18 overall in 1994. Cook is tied for the 3rd-highest drafted CB in team history and is the 1st player drafted from the UVA in Vikings history. Teammate Cedric Griffin was the #48 pick in 2006.

HIGHEST-DRAFTED CBs IN VIKINGS HIST	ORY
PLAYER, YEAR	DRAFT POSITION
Dewayne Washington, North Carolina St.	#18, 1994
Willie Teal, LSU	#30, 1980
Chris Cook, Virginia	#34, 2010
Jackie Wallace, Arizona	#34, 1973
George Rose, Auburn	#34, 1964
Cedric Griffin, Texas	#48, 2006
John Turner, Miami	#48, 1978

returned in 2009 as a captain and was an All-Atlantic Coast Conference 1st-team selection by The NFL Draft Report...Started all 12 games at left CB...Totaled a team-high 4 INTs (66 yards, 1 TD) as a senior...Deflected 6 passes, including 4 on 3rd down...Made 25 tackles after receptions for 300 yards (12.0



ypc)...Returned 5 kickoffs for 101 yards...Competed in 9 games with 7 starts as a junior in 2007...Tied for 3rd on the team with 6 pass breakups and 1 INT...Played in all 12 contests and started the final 11 contests at right CB as a sophomore...Played in 5 games with 1 start as a freshman CB and S before missing the second half of the season with a broken leg.

PREP Played RB, WR, QB and CB at Heritage HS in Lynchburg, VA...Named 1st-Team All-State as a junior and senior...Earned 1st-Team All-State honors as a junior as a DB while collecting more than 50 tackles and 8 INTs...Accounted for 21 rushing, passing and receiving TDs as a senior.



Ł

0.

n

.0

FF/FR

n/n

1/0

0/1 0/0 1/1

COOK'S COLLEGE TOTALS

COOK & COLLEG	iE IUIALS								
			Tac	kles					
Year	GP/GS	Solo	Asst.	Total	Sacks	INTs	TD	PBU	TF
2005	5/1	5	1	6	0.0	1 (30)	1	2	0.0
2006	12/11	46	12	58	0.0	1 (0)	0	5	4.0
2007	9/7	25	14	39	0.0	1 (25)	0	6	1.0
2009	12/12	34	6	40	0.0	4 (66)	1	6	1.0
Totals	38/31	110	33	143	0.0	7 (121)	2	19	6.
				Returns					
Year	KOR	Yds	Avg	TD	LG				
2009	5	101	20.2	0	28				
Totals	5	101	20.2	0	28				

TOBY GERHART

RUNNING BACK

Height: 6-0 Weight: 231

DOB: 3-28-87 College: Stanford

Acquired: D2b (#51) for 2010 NFL Season: Rookie Vikings Season: Rookie



- Recipient of the Doak Walker Award after his senior season as the nation's top RB and runner-up in Heisman Trophy voting.
- Earned degree in spring 2010 in management science and engineering.

OFF THE FIELD Valedictorian of his Norco High class of over 700 students. A 3-year letterman on the Stanford baseball team as an OF...Helped the baseball team reach the 2008 College World Series while earning All-Tournament Team honors... A 1st-team Pac-10 All Academic choice as a senior...Turned down a professional baseball contract in 2009 to continue playing college football...Graduated in June with a degree in management science and engineering...Brother, Garth is an OL at Arizona State...Father, Todd was a RB at Cal State-Fullerton before joining the USFL for 2 seasons and went to training camp with the Vikings in 1986...Has triplet sisters who all play college softball, two at Stanford and one at Cal Poly-SLO.

PRO Selected with #51 overall pick after the Vikings traded up with the Houston Texans...Will compete for Vikings #2 RB behind All-Pro Adrian Peterson...Joins Peterson (2004) as former Heisman Trophy runner-ups with the Vikings.

COLLEGE Started 26 of 38 career games...Finished his collegiate career ranked 2nd on Stanford's all-time career rushing list with 3,522 yards...Ranked 1st in career rushing touchdowns with 44, and rushing attempts with 671...His 268 career points rank 2nd...Holds the 2 top single-season rushing marks in school history...Was just the 2nd RB in school history to rush for 1,000+yards in consecutive seasons, joining former Viking Darrin Nelson...Ran for 100+ yards 19 times in his career, including 3 contests in which he rushed for 200 or more yards...Rushed for

Stanford Standard

Toby Gerhart left his mark on the legendary Stanford football program's record book during his Cardinal career. He joined former Vikings 1st-round pick Darrin Nelson as the only Stanford backs with consecutive 1,000-yard seasons.

STANFORD CAREER RUSHING LEADERS	
PLAYER, YEARS	YARDS
Darrin Nelson, 1977-81	4,033
Toby Gerhart, 2006-09	3,522
STANFORD SINGLE-SEASON RUSHING LEADERS	
PLAYER, YEAR	YARDS

 Toby Gerhart, 2009
 1,871

 Toby Gerhart, 2008
 1,136

 Tommy Vardell, 1991
 1,084

at least 1 TD in 18 of his final 20 games...Rushed for 2+ TDs 14 times in his career, including 3+ TDs in 6 games...Set Stanford's single-game rushing record with a 223 yard performance against Oregon in 2009...Consensus All-America and named the Pacific-10 Offensive Player of the page 12 of the page 13 of the page 14 of the page 14 of the page 15 o

games as a freshman, making 1 start.



PREP Was coached by his father at Norco (CA) High...Set the California high school rushing record with 9,662 yards... Earned consensus All-American honors...A 1st-team All-State, All-CIF Southern Selection, CIF Southern Player of the Year, CIF Division V Player of the Year and Los Angeles Times Player of the Year as a senior...Gatorade's High School Player of the Year for California...Rushed for 3,233 yards and 39 TDs as a senior... All-State in baseball as a junior and senior...Played 3 seasons of basketball.

his sophomore season due to a knee injury...Played in all 12



GERHART'S COLLEGE TOTALS

	0 0022202 .0										
			RUSHING				RE				
Year	GP/GS	Att	Yds	Avg	LG	TD	No	Yds	Avg	LG	TD
2006	12/1	106	375	3.5	38	0	15	125	8.3	16	0
2007	1/0	12	140	11.7	48	1	0	0	0.0	0	0
2008	12/12	210	1,136	5.4	46	15	13	112	8.6	21	0
2009	13/13	343	1,871	5.4	61	28	11	157	14.3	33	0
Totals	38/26	671	3,522	5.3	61	44	39	395	10.1	33	0



EVERSON GRIFFEN

DEFENSIVE END

Height: 6-3 Weight: 273

DOB: 12-22-87

College: Southern California **Acquired:** D4 (#100) for 2010

NFL Season: Rookie Vikings Season: Rookie



- The highest USC player drafted by the Vikings since DE Kenechi Udeze was taken #20 overall in 2004.
- Attended same high school, Agua Fria in Avondale, AZ, as Vikings Hall of Famer Randall McDaniel.

OFF THE FIELD Majored in sociology at USC...Enjoys being on the water in his free time, with boating, wave runners and water skiing among his favorite activities...Enjoys fishing... Looked up to Vikings legend Randall McDaniel as a young athlete.

PRO Selected with the 2nd pick in the 4th round of the 2010 NFL Draft, the 100th player selected overall...Was the 3rd player of 8 selected by the Vikings in 2010 and the only defensive lineman of the group...Was the 4th of 7 players drafted from USC and the only Trojan defensive lineman...Declared for the draft after his junior season....Played under USC head coach Pete Carroll in his final season before going to Seattle.

COLLEGE Helped USC win or tie for PAC 10 titles in 2007 and 2008...Trojans won Rose Bowl as a freshman and sophomore, topping Illinois as a freshman and Penn State as a sophomore...USC won Emerald Bowl over Boston College as a junior...Earned 2nd-Team All-Pac 10 honors as a junior...Part of a Trojan defense in 2008 that posted back-to-back shutouts against Arizona State (28-0) and Washington State (69-0), the 1st time with consecutive shutouts since 1971 for USC...Burst onto the scene as a true freshman with the Trojans, starting 2 games and playing in all 13...Started 2007 opener vs. Idaho as a true freshman, becoming the 1st USC true freshman to start an opener since Tim Ryan in 1986 and the 1st true freshman to start a game along the defensive line since Shaun Cody in 2001... Notched career-high 3.5 sacks vs. Oregon State as a true freshman...Had season-best 3.0 sacks at Notre Dame as a junior in 2009...Posted 8.0 sacks as a junior and had a streak of 6 straight

FINDS IN THE FOURTH

Vikings rookie DE Everson Griffen was taken with the 2nd pick in the 4th round of the 2010 Draft. The Vikings have had success recently with 4th-round picks, including Ray Edwards and Brian Robison. Edwards exploded in 2009, setting a team record with 3.0 sacks in the playoff win over Dallas while Robison was an All-Rookie choice in 2007.

RECENT VIKINGS 4TH-ROUND PICKS

PLAYER	DRAFT POSITION
Everson Griffen, Southern California	2010 4th Rd (#100)
Brian Robison, Texas	2007 4th Rd (#102)
47 games, 5 starts, 11,5 sacks, 57 ta	ickles

 games with a sack, highlighted by 3.0 against Notre Dame and 2.0 vs. Oregon State in back-to-back games...Notched 4.5 sacks as a sophomore and had 5.5 sacks as a true freshman...Posted 1st career sack vs. Arizona in 2007... Had career-high 7 tackles against Oregon as a junior and notched 6 tackles at Ohio State in 2007... Had a pair of 6-tackle games again



Had a pair of 6-tackle games against Oregon State and at Arizona State as a true freshman.

PREP Attended Agua Fria High in Avondale, AZ...Named Super Prep and Scout.com Player of the Year...Consensus All-America... Gatorade Circle of Champions Player of the Year for Arizona...Had 16.0 sacks on defense and ran for 1,251 yards and 20 TDs on offense as a senior...Earned 1st-Team All-Region in basketball... Competed in track and field as a shot putter...Played AAU hoops throughout high school.



GRIFFEN'S COLLEGE TOTALS

Tackles											
Year	GP/GS	Solo	Asst.	Total	Sacks	INTs	PBU	TFL	FF/FR		
2007	12/2	15	6	21	5.5	0	2	5.5	2/1		
2008	12/3	11	7	18	4.5	0	0	7.0	0/0		
2009	12/12	22	23	45	8.0	0	1	9.5	1/1		
Totals	36/17	48	36	84	18.0	0	3	22.0	3/2		



CHRIS DEGEARE

GUARD

Height: 6-4 Weight: 335

DOB: 2-17-87

College: Wake Forest

Acquired: D5a (#161) for 2010

NFL Season: Rookie Vikings Season: Rookie



- Will compete for a backup role on the veteran-heavy Vikings offensive line.
- Spent 3 years at G before moving to LT during his final season at Wake Forest.

OFF THE FIELD Majored in sociology...Born in Chandler, AZ and lived in England and Germany as a child...Father was in the United States Air Force.

PRO The only offensive lineman taken by the Vikings in the 2010 NFL Draft, selected with the 30th choice in the 5th Round (161st overall)...Has the ability to play both guard and tackle...Is the 1st player drafted from Wake Forest by the Vikings since DT Fred Robbins in 2000.

COLLEGE Started all 12 games at LT in his redshirt senior season of 2009 and was named All-ACC Honorable Mention... Led the offensive line in knockdown blocks 3 times and graded out at better than 90 percent in games against Miami and Florida State...Missed the 2008 season after being declared academically ineligible...Started 8 games at RG as a junior in 2007... Missed the North Carolina game due to injury and was slowed in several others...Was on the field for 617 offensive snaps, the 4th-highest total on the team...Ranked 2nd on the squad with 44 knockdown blocks...Started all 14 games at offensive guard as a true sophomore...Saw action on 699 snaps, ranking 3rd on the team...Named honorable mention Freshman All-American and to the ACC All-Freshman Team by The Sporting News in 2005... Blocked for ACC Player of the Year Chris Barclay and helped Wake Forest lead the conference in rushing...Played in all 11 games and started against NC State...Enrolled at Wake Forest in January and participated in spring practice.

PREP Rated by Rivals.com as the 32nd-best offensive guard in the nation coming out of Glenn High School in his hometown of Kernersville, NC...Rated the 2nd-best lineman and the 11th-best overall player in the state...Member of the North Carolina team in the 2004 Shrine Bowl...Earned all-conference and all-area honors as a junior and a senior playing for head coach Dick Cline... Team captain as a senior.





TAKE 'EM OUT TO THE BALL GAM

Vikings rookies Toby Gerhart and R.J. Archer made names for themselves on the football field, but couldn't turn their backs on baseball during their college days either. Gerhart helped lead Stanford to the College World Series in 2009 as a hot-hitting OF

for the Cardinal while Archer stepped back up on the mound as a senior in 2010 to serve as a relief pitcher at William & Mary. The Vikings have had several connections to baseball over the years, highlighted by taking future Cooperstown inductee Dave Winfield with their 17th-round pick in the 1973 NFL Draft. Winfield was a 2-sport star at the University of Minnesota, excelling in baseball and basketball for the Gophers.







NATE TRIPLETT

LINEBACKER

Height: 6-3 Weight: 247

DOB: 3-15-87 College: Minnesota

Acquired: D5b (#167) for 2010

NFL Season: Rookie Vikings Season: Rookie



- . Joins Vikings teammates Rhys Lloyd and Marcus Sherels as fellow Minnesota high school and University of Minnesota products.
- . Becomes the highest-drafted Golden Gophers LB since Mark Dusbabek went to the Houston Oilers in 1987.

OFF THE FIELD Earned bachelors degree in construction management in December 2009...Aspires to a career in construction or project management after football...Grew up in suburban Twin Cities hometown of Delano...Helped high school team advance to state title game as a junior, playing the championship game at Metrodome in 2003....Grew up an avid Vikings fan... Enjoys outdoor activities...Competed in regional Punt, Pass and Kick event prior to a Vikings game as a youth...Is the eldest of 3 brothers.

PRO Becomes the 1st Golden Gopher drafted by the Vikings in a decade, since Tyrone Carter in 2000...Is the highest-drafted Gophers LB since Mark Dusbabek in 1987 by Houston Oilers in the 4th round.

COLLEGE Ended college career with impressive senior season when he ranked 2nd on team with 105 tackles...Earned Big Ten and national Player of the Week honors for his game against Air Force when he returned a Falcons fumble 52 yards for a goahead TD and notched 17 tackles in the 1st game at the University of Minnesota's new TCF Bank Stadium..His 17 tackles ranked as the best single-game mark in the Big Ten in 2009...Ranked 8th in the Big Ten with an average of 8.1 tackles per game...Started all 13 games as a senior, including Insight Bowl vs. Iowa State in his final collegiate game...Posted double-digit tackles vs. Air Force, vs. California, at Northwestern and at Penn State...Had big

Nate Triplett is the higest-drafted LB from the University of Minnesota since 1987 when Mark Dusbabek was taken in the 4th round by the Houston Oilers, In 1996, Gophers LB Craig Sauer was selected in the 6th round by the Atlanta Falcons. Both players went on to play with the Vikings- Dusbabek from 1989-92 and Sauer in 2000. The previous Gophers LB duo join Triplett as native Minnesotans as well, Dusbabek hailing from Faribault and Sauer from Sartell, Triplett is the 1st Gophers player drafted by the Vikings since Tyrone Carter in the 4th round of the 2000 Draft.

RECENT GOLDEN GOPHER LBs IN THE NEL DRAFT

PLAYER, YEAR	DRAFTED
Nate Triplett, 2010	5th Round (#167), Vikings
Craig Sauer, 1996	6th Round (#188), Falcons
Mark Dusbabek, 1987	4th Round (#105), Oilers

day vs. Wisconsin with 9 tackles, an INT with a 25-yard return and a fumble recovery...Played in all 13 games as a junior and made 1st career start vs. Iowa...Blocked a FG against Montana State... Posted season-best 7 tackles at Wisconsin...Earned Bobby Bell Award as the Gophers' special teams most valuable player...



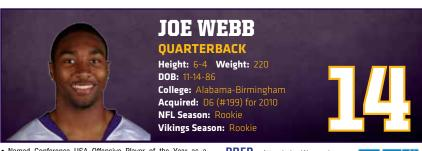
Walked on with Golden Gophers in 2005 and redshirted.

PREP Named 2nd-Team All-State as a senior...Earned All-Metro accolades from Star Tribune and KARE-11 TV...Helped Delano High team advance to state championship game as a iunior



TRIPLETT'S COLLEGE TOTALS

Year	GP/GS	Solo	Asst.	Total	Sacks	INTs	PBU	TFL	FF/FR
2006	1/0	0	0	0	0.0	0	0	0.0	0/0
2007	12/0	6	3	9	0.0	0	0	0.5	0/0
2008	13/1	18	13	31	0.0	0	2	1.0	0/1
2009	13/13	62	43	105	0.0	2	5	5.0	0/2
Totals	39/14	86	59	145	0.0	2	7	6.5	0/3



- Named Conference USA Offensive Player of the Year as a senior in 2009.
- Ran for 1,427 yards as a senior, the 3rd-most rushing yards by a QB in NCAA football history.

OFF THE FIELD Earned degree in criminal justice in December 2009...Interested in career in investigations following his days on the gridiron...Member of National Honor Society in high school...Worked at Foot Locker as a teen...Brother, Yohance Myles, is an actor who has appeared in film, TV and stage.

PROWas the 6th of 8 Vikings selections in 2010 NFL Draft...
Took part in Senior Bowl as a WR...Is the 9th player in UAB history to be drafted in the NFL and the 1st since WR Roddy White was a 1st-round pick of the Atlanta Falcons in 2005...Is only the 2nd offensive player drafted from UAB, which started its football program in 1991.

COLLEGE Earned Conference USA Offensive Player of the Year and led the NCAA in rushing yards by a QB...Team captain as a senior...His 1,427 rushing yards as a senior ranked as the 3rd-most by a QB in college football history......Was UAB's fulltime starting QB as a junior and senior after playing WR as a sophomore...Played in final 2 games as a redshirt freshman in 2006 at QB, starting his 1st career game in the season finale at Central Florida...Became the 1st player in NCAA history to pass for 2,000+ yards and rush for 1,000+ yards in back-to-back seasons...Caught 3 passes in Senior Bowl for 18 yards...Ranked #5 in the nation as a senior with 310.5 yards per game of total offense and ranked #10 in the country with 118.9 yards rushing per game...Threw for 21 TDs and rushed for 11 as a senior ... Threw 21 TDs with only 8 INTs...Rushed for 11 TDs as a junior and senior...As a senior, threw career-best 4 TD passes against Florida Atlantic and tossed for career-high 378 yards the following game at Memphis...Threw a TD in 10 of the 12 games as a senior...Broke the 100-yard rushing mark in 8 games as a senior, including career-high 198 in the season opener vs. Rice...Ran for 100+ vards in 7 of the final 8 games of 2009...Had remarkable game at UTEP as a senior when he caught a TD pass, threw a TD pass and rushed for a TD...As a junior, ran for career-high 3 TDs in a pair of games, vs. Memphis and at Tulane...Had career-best 6 receptions in 3 games as a sophomore, at Michigan State, at Florida State and vs. Tulane...Caught TD passes at Michigan State and at Florida State in consecutive games, the opening 2 games of the season...Had career-best 106 yards receiving vs. Tulane.

PREP Attended Wenonah High in Birmingham, AL...Earned Honorable Mention All-State as a senior...Passed for over 2,000 yards and 18 TDs as a senior... Team advanced to state playoffs as a senior...Set school record with a 415-yard passing day... Team captain as a senior and more deam MVP...Played through a broken wrist in a high sc



through a broken wrist in a high school game and tossed 4 TDs... Played basketball and baseball.



WEBB'S COLLEGE TOTALS

Year	GP/GS	Att/Comp	Yds	Pct	TD	Att	Yds	TD	No	Yds	TD
2006	2/1	51/33	426	.647	1	24	38	1	0	0	0
2007	11/9	117/65	679	.556	5	67	288	1	30	459	3
2008	12/12	353/208	2,367	.589	10	198	1,021	11	0	0	0
2009	12/12	271/162	2,299	.598	21	227	1,427	11	2	12	1
Totals	37/34	792/468	5,771	.591	37	516	2,774	24	32	471	4



MICKEY SHULER

TIGHT END

Height: 6-4 Weight: 251

DOB: 10-9-86

College: Penn State
Acquired: D7a (#214) for 2010

NFL Season: Rookie Vikings Season: Rookie



 Mickey Jr. is a second generation Nittany Lion, his father played tight end from 1975-1977 before heading to the NFL where he played 13 seasons with the Jets and Eagles.

· Earned Academic All-Big Ten Conference honors.

OFF THE FIELD Graduated in December with a degree in kinesiology...Excelled in the classroom, graduating with a 3.44 GPA and earning All-Big Ten Conference honors...His mom was his track coach in high school....Father was a was a three-year letter-winner for the Nittany Lions from 1975-1977 and was selected in the 3rd Round of the 1976 NFL Draft by the NY Jets at TE...Shuler, Sr. went on to play 13 seasons in the NFL with the Jets and Eagles...The Shulers have left quite an impression on the Penn State program, his father's last reception was a TD against West Virginia in 1977 and Mickey, Jr's 1st reception was a 17-yard TD against Florida International.

PRO Shuler was selected with pick 214 in the 7th round which was obtained through the 1st round trade with the Detroit Lions...Shuler joins Jimmy Kennedy as the only Nittany Lions on the Vikings roster.

COLLEGE Started 13-of-41 games at Penn State...During his career the Nittany Lions were 14-3 in games where Shuler recorded a reception...Set a career-high with 2 TDs during his senior season to go along with 11 receptions and 89 receiving yards...Played in 13 games for the 3rd straight season includ-


ing a Capital One Bowl victory over LSU...Shuler's blocking and receiving helped lead Penn State to the NCAAs 14th ranked offense in 2008...As a junior he started in a career-high 6 of the 13 games in which he saw playing time, including the Rose Bowl versus USC...To start the 2007 season Shuler hauled in a 17-yard TD



pass against FIU, which was his 1st career catch...As a sophomore he saw action in all 13 games, including their Alamo Bowl victory over Texas A&M, and recorded 3 starts...Saw limited action during his redshirt freshman season in 2 games against Northwestern and Temple...Redshirted during the 2005 season.

PREP Three-sport standout at East Pennsboro (PA) HS... Over his last 2 seasons, Shuler recorded 80 receptions for 1,126 yards and 10 TDs... Was selected as Team MVP for outstanding play on both sides of the ball...Received 2nd-Team All-State honors and was named 1st-Team All-Conference as a TE a LB... Ran the 400 meters and hurdles which were coached by his mother...Two-time MVP of his basketball squad and 1st-Team All-Conference selection...Ranked as one of the Top 30 TEs in the East by Rivals.com.





Vikings rookie TE Mickey Shuler is a 2nd-generation NFL player, following in the footsteps of his father, Mickey, who played 13 seasons with the NY Jets and Philadelphia, earning Pro Bowl honors as a Jet.

SHULER'S COLLEGE TOTALS

	RECEIVING									
Year	GP/GS	No	Yds	Avg	LG	TD				
2006	2/0	0	0	0.0	0	0				
2007	13/3	7	91	13.0	19	1				
2008	13/6	9	120	13.3	24	1				
2009	13/4	11	89	8.1	20	2				
Totals	41/13	27	300	11.1	24	4				



RYAN D'IMPERIO

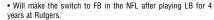
FULLBACK

Height: 6-3 Weight: 240

DOB: 8-15-87 College: Rutgers

Acquired: D7b (#237) for 2010

NFL Season: Rookie Vikings Season: Rookie



· Helped lead Rutgers to 4 bowl games, setting a school record.

OFF THE FIELD Majored in history at Rutgers...Interested in a career in youth or high school football coaching after his playing days are over.

PRO Taken by the Vikings in the 2010 NFL Draft, selected with the 30th choice in the 7th Round (237th overall)...Will play FB as a pro after starring 4 years at LB for Rutgers...Has not played FB since high school.

COLLEGE Part of a Rutgers 2009 senior class that led the squad to 36 wins and 4 bowl games; the 36 wins is tied for the 2nd-most by a senior class in school history and the 4 bowl games set a school record...Started 24 of his final 25 games at Rutgers...Moved exclusively to LB upon enrolling at Rutgers after a stellar high school career at both LB and FB...Served as 1 of 3 Rutgers captains his senior season... Returned an INT 38 yards for a TD against Florida International as a senior...Earned 2nd Team All-BIG EAST honors as a junior, started all 13 games at MLB...Ranked 5th in the Big East with 7.15 tackles per contest...Had at least one TFL in each of the last nine games of the season...Posted a career-high 3 sacks at South Florida...Earned Big East Defensive Player of the Week honors with 11 tackles against Connecticut...Made his 1st career INT in the PapaJohns. com Bowl against North Carolina State... Projected starter at MLB but missed the start of his sophomore season in 2007 after breaking his leg during spring drills...Played in 11 games with 14 tackles, including 2.5 for loss on the year...Played in all 13 games as a true freshman.

PREP Starred at both LB and FB throughout his scholastic career at Washington Township High School in Sewell, NJ...

Rushed for 1,268 yards on 173 carries, a 7.3 yards per carry at FB in leading his team to a 7-3 record as senior...Named 1st-Team All-South Jersey by the Philadelphia Inquirer and the Courier-Post...A 1st-Team All-Group IV and All-County selection...Named team's offensive MVP and captain...Selected



to play in the New Jersey North/South All-Star Classic at Rutgers Stadium...Named to the New Jersey Football Coaches Association Super 100 team...Was a hurdler in track and a standout baseball player.



D'IMPERIO'S COLLEGE TOTALS

			I au	NIG9					
Year	GP/GS	Solo	Asst.	Total	Sacks	INTs	PBU	TFL	FF/FR
2006	0/13	1	1	2	0.0	0	0	0	0/0
2007	1/11	5	9	14	0.5	0	0	2.5	0/1
2008	13/13	41	52	93	5.5	1	3	13.0	1/2
2009	12/13	42	34	76	1.0	1	3	8.0	0/0
Totals	26/50	89	96	185	7.0	2	6	23.5	1/3

Tackles

2010 VIKINGS ROOKIE FREE AGENTS

#16 R.J. Archer, QB, William & Mary, Rookie, HT: 6-2, WT: 220, DOB: 8/5/87

OFF THE FIELD Earned degree in spring 2010 in economics and minor in psychology...Active in FCA...Played on William & Mary baseball team, pitching for the Tribe...Had not played baseball for 5 years before taking the hill in a win over North Carolina where he threw a shutout inning in relief...Interned with Wells Fargo during college and is interested in a career in wealth management.

PRO Signed as a Vikings rookie free agent on 4/24/10...Will learn the professional game from a fellow W&M alum, Vikings QB

coach Kevin Rogers...Played against Vikings DB Chris Cook in a W&M upset win over Cook's Virginia squad.

COLLEGE Spent only the 2009 season as the Tribe's full-time starter at OB, having played WR as a freshman and sophomore... Threw for 19 TDs and 10 INTs with 3,175 yards in his career...Had the 2 longest pass completions in W&M school history in 2009, a 98-yard TD pass at Villanova in the NCAA Semi-Finals and a 91-yard score against Delaware...Completed 60.3% of his passes as asenior for 2,788 yards with 16 TDs and 9 INTs while rushing 100 times with 5 TDs...Served as W&M's primary punt return man as a sophomore...Was a 2nd-Team All-Colonial Athletic Conference honoree as a senior...Ranks 2nd in school history for

tions with his 2009 totals of 433 and 261 respectively, while he ranks 10th in single-season passing yards with 2,788...Caught lone TD of his career as a sophomore against James Madison... Started final 7 games of his freshman season at WR...Had careerbest 6 catches for 122 yards against Towson as a freshman... Spent 2005 as a redshirt where he piloted the scout team offense at QB.

PREP Earned Commonwealth District Offensive Player of the Year as a senior at Albemarle High...Named 1st-Team All-District and All-Region...Threw for 41 career TDs and 4,568 yards... Lettered in basketball and baseball.

#63 Thomas Austin, G, Clemson, Rookie, HT: 6-4, WT: 310, DOB: 11/14/86

OFF THE FIELD Earned his degree in political science at Clemson in August of 2009...Married the former Margaret Hall on July 5, 2008...Wants to pursue the ministry full-time after his football career is over...Father, Tom Austin, played football at West Point and his great uncle, Billy Austin, played football for Auburn's 1957 National Championship team. President of FCA in high school...High school honor student.

PRO Signed as a Vikings rookie free agent on 4/24/10.

COLLEGE 2009 All-Atlantic Coast Conference Second team as voted on by the media...Helped Clemson rank in the top 25 in the nation in scoring offense and had a school record streak of 6 straight games with at least 34 points...Preseason All-America and Outland Trophy candidate heading into his senior season... Second-Team All-ACC center by AP/ACSMA as a junior...Started 7 games at center and 6 at G in 2008...First-team Academic All-ACC selection...Three-time ACC Offensive Lineman-of the-Week in 2008, bringing his career total to 5...Led the team in knockdown blocks (98) for the 2nd-straight year...Led or tied for the lead in knockdown blocks in each of the last six games of the regular season and started 12 games during his sophomore season in 2007, including four at RG and 8 at C...Played just one game at center in his high school career and none at center prior to 2007 season at Clemson for the ACC's top-scoring offense...Honorable mention sophomore All-American by CollegeFootballNews.com... Won ACC Offensive Lineman-of-the-Week honors for the South Carolina game...Ranked 3rd on the team in offensive snaps (780)...Red-shirted as a freshman in 2005 and was voted scout team player-of-the-year on offense by the coaching staff...named to the Academic Honor Roll for the fall semester.

PREP All-State selection by The State, High School Sports Report, and SCVarsity.com as a senior at Camden (SC) High School...Upstate Lineman-of-the-Year as a senior...All-county, all-region, and all-area selection as a junior and senior...Played every position on the offensive line in high school...Three-year letterman in wrestling who won the AAA state wrestling title as a junior and had a 66-4 career record...Four-year letterman in football; he played on the AAA state championship team as a freshman offensive tackle.

#79 Adrian Battles, G, Minnesota State, Rookie, HT: 6-3, WT: 311, DOB: 10/30/86

OFF THE FIELD Majored in sports management...Aspires to a career in athletic administration after his football-playing days are over...High school teammates with Detroit Lions LB DeAndre Levy...Attended college in Mankato, MN at Minnesota State, the summer home of the Vikings during training camp since 1966.

PRO Signed as a Vikings rookie on 5/4/10 after impressive showing in Vikings rookie camp.

COLLEGE Started 43 of his 46 career games...Tabbed as Daktronics 2nd-Team All-Region choice as a senior...Earned All-Northern Sun Conference South honors as a senior and Honorable Mention All-North Central Conference in 2007...Helped MSU to Division II playoffs as a senior, hosting the 1st playoff game in school history...Part of MSU program as the team switched conferences from the North Central to the Northern Sun for his final 3 seasons...Regular starter for the Mavericks during entire MSU career...Caught a TD on a tackle-eligible play during 2006 game against Minnesota-Duluth...Redshirted in 2005.

PREP Was a 3-time team captain at Milwaukee's Vincent High... Selected to Wisconsin All-Star game as a senior...Helped team to state championship in track and field where he excelled in shot put and discus...Played baseball.

#13 Marquis Hamilton, WR, Iowa State, Rookie, HT: 6-3, WT: 222, DOB: 6/18/87

OFF THE FIELD Majored in communications studies and was named to the Big 12 Commissioner's Honor Roll 3 times for earning a semester grade-point average above 3.0...Named to the Chick-Fil-A Big 12 Fall Community of Champions in 2009 for having a GPA above 3.0 and involvement with a student organization or athletic department community program, as well as exhibiting sportsmanship on and off the field...Earned 2nd Team All-Academic Big 12 Team as a senior.

PRO Signed as a Vikings rookie free agent on 4/24/10.

COLLEGE Finished his career ranked 7th on lowa State's all-time receiving list with 127 receptions and 8th with 1,509 yards... Led the Cyclones with 46 receptions for 574 yards and 4 TDs during the regular season as a senior...Caught 26 passes for 301 yards and 3 TDs as a junior in 2008, including 2 TD receptions against Kansas...Had strong season sophomore season with 45 receptions for 534 yards and a TD...Had career-high 7 catches vs. Northern lowa (97 yards) and Oklahoma...Had 6 catches for 68 yards as a redshirt freshman in 2006...Redshirted in 2005.

PREP All-State selection as a senior at Edmond North High School, catching 46 passes for 750 yards and 4 TDs.

#67 Tommy Hernandez, C, Cal-Davis, Rookie, HT: 6-2, WT: 290, DOB: 4/26/87

OFF THE FIELD Majored in organizational studies...High school teammate of Vikings RB Ian Johnson...Enjoys playing golf with his friends in spare time...Born in Pomona, CA.

PRO Signed as a rookie free agent on 4/24/10.

COLLEGE One of 2 team captains his senior year...Started the final 34 games of his career at C at UC-Davis...Earned UC-Davis' Outstanding Lineman Award and 1st Team All-Great West Conference honors as a senior...Named to Sports Network's All-America Third Team and 1st Team All-Great West Conference as a junior...Started all 11 games and garnered All-GWC Honorable Mention recognition as a sophomore in 2007...Played in all 11 games, starting at LG at Northern Colorado and TCU as a freshman in 2006.

PREP Garnered first-team All-Sierra League honors in 2004 after earning 2nd-team distinction as a junior at Damien High School... Also named as the league's Lineman of the Year as a senior... Added All-Inland Valley and San Gabriel Valley All-Star in 2004...Helped lead team to back-to-back league titles.

#66 Cedric McKinley, DE, Minnesota, Rookie, HT: 6-6, WT: 286, DOB: 3/26/87

OFF THE FIELD Majored in communications studies...Is the youngest of 6 children in his family...Aspires to a career in teaching or counseling after football...Enjoys fishing in his free time.

PRO Signed as a rookie free agent on 5/4/10 after preformance in Vikings rookie camp where he participated on a tryout basis... Teammate of Alabama standout Terrence Cody in junior college.

COLLEGE Played final 2 collegiate seasons for the Golden Gophers after transferring from Mississippi Gulf Coast Junior College...Posted a pair of sacks as a senior and added a team-best 3 FRs...Burst onto Gophers scene in 2008 Insight Bowl with 2.0 sacks against Kansas...Helped junior college squad to a 12-0 season and a share of the 2007 NJCAA national title...Posted 5.0 sacks and scored a TD on a FR as a sophomore at Gulf Coast...Team went 19-2 in his 2 seasons.

PREP Standout in football and basketball at Northview High in Bratt, FL as a senior...Spent early high school career in Demopolis, AL before moving for his senior year... Played in Northwest All-Star game as a senior in football.

#61 Bill Noethlich, T, SW Minnesota State, Rookie, HT: 6-7, WT: 308, DOB: 11/10/86

OFF THE FIELD Majored in agricultural business... Joins Chad Greenway and Ben Leber as the 3rd native of South Dakota on the Vikings roster, hailing from Doland, SD...College offensive coordinator was former NFL and Minnesota Gophers QB Cory Sauter.

PRO Signed as a rookie free agent on 5/3/10 after attending the Vikings rookie camp and impressing Vikings coaches and scouts.

COLLEGE Started 41 of his 44 career games on the line, including 40 consecutive starts from the end of 2006 through his senior season...Served as a team captain in 2009, helping the Mustangs average 36 points per game and rank 13th nationally in scoring and passing offense...Played in the Cactus Bowl, featuring 80 top Division II players from all over the country...Named 2nd Team All-NSIC South Division as a senior...Honorable Mention All-NSIC South as a junior in 2008, starting all 11 games at LT.. Earned SMSU offensive player of the week honors vs. Jamestown and vs. Northern State...Started 8-of-11 games at LT as a redshirt freshman in 2006.

PREP Played 9-man football at tiny Doland-Conde High School in rural South Dakota...Earned all-conference honors and all-state honorable mention...Member of 2004 state runner-up squad... Named hardest worker by team in 2004...Competed in track.

#35 Marcus Sherels, CB, Minnesota, Rookie, HT: 5-10, WT: 175, DOB: 9/30/87

OFF THE FIELD Earned bachelor's degree in political science in spring 2010...Aspires to attend law school after his playing career...Older brother, Mike, played LB for the Gophers from 2004-07 and captained the team as a junior and senior....Earned Academic All-Big Ten as a sophomore...Is the 3rd current Vikings player who played his high school football in Minnesota, joining Rhys Lloyd (Eastview) and Nate Triplett (Delano).

PRO Signed as a rookie free agent on 5/4/10 after preformance in Vikings rookie camp where he participated on a tryout basis.

COLLEGE Worked his way from walk-on to full-time starter as a junior and senior at CB for the Gophers...Excelled on special teams during career as a return man and in coverage...Had a pair of INTs as a junior and senior...Notched an 88-yard fumble return as a senior.

PREP Earned Honorable Mention All-State as a senior RB at Rochester John Marshall...Standout in basketball.

#41 Terrell Skinner, S, Maryland, Rookie, HT: 6-2, WT: 214, DOB: 2/24/87

OFF THE FIELD Majored in kinesiology...Worked with Big Brothers program...Brother, Darrian, plays DB at Murray State... Father is a policeman in St. Petersburg, FL.

PRO Signed as a Vikings rookie free agent on 4/24/10... Teammates at Maryland with Vikings LB Erin Henderson.

COLLEGE Started 23-of-44 games played for the Terrapins... Started career-best 12 games as a senior...Notched career-high 67 tackles as a senior...Started 11 games as a junior...Saw action in 13 games as a sophomore...Earned defensive scout team player of the year during his redshirt freshman season...Came to Maryland as a WR.

PREP Played QB, CB and LB at Boca Ciega High in St. Petersburg area...Led team to district title as a senior...Named Pinellas County Player of the Year as a junior...Lettered twice in basketball.

#85 Ray Small, WR, Ohio State, Rookie, HT: 5-11, WT: 180, DOB: 3/25/87

OFF THE FIELD Majored in sociology...Joins veteran CB Antoine Winfield as the only Buckeyes on the Vikings roster.

PRO Signed as a Vikings rookie free agent on 4/24/10...Will compete for role at WR and on special teams...Shared time at WR during collegiate career with Duron Carter, the son of Vikings legend Cris Carter.

COLLEGE Part of Ohio State club that won the Big Ten title each of his 4 seasons...Ended college career with 61 catches, 659 vards and 3 TDs...Career-best 20 catches came as a sophomore... Scored on a punt return, kick return and on 3 receptions during his career...Ended career with 10.1-yard return average over his career and a 21.0 yard average on punt returns...Scored on kickoff return against Wisconsin as a senior...Ranked in NCAA's top-10 in punt return average as a junior and scored on an 80-yard return against Ohio...Had career-best 6 catches against USC as a junior and against Purdue as a sophomore...Hauled in 1st career TD pass against Bowling Green as a true freshman in 2006 from Troy Smith.

PREP All-State honoree and Big 33 game participant as a senior...Standout at DB and WR at Glenville High in Cleveland... Earned league MVP honors as a senior.



R.J. Archer



Cedric McKinley



Thomas Austin



Bill Noethlich







Terrell Skinner





Rav Small

2010 VIKINGS ROSTER

lo. Name 2Sage Rosenfels	Pos	Ht 6-4	Wt	Birthdate	Exp	College Iowa State	HS Hometown	Acquired
			223	10/10/69	20	Southern Mississippi	Kiln. MS	FA '09
						UCLA		
						Alabama State		
						California		
9 Khys Lloyd	K	6-U	238	6/5/82	4	Minnesota	Apple Valley, MN	FA '10
11Jayınar Juninsun 12 Percy Harvin	Wh	0-0 5-11	184	7/10/64 5/28/88	2	Florida	Virginia Reach VA	DOD 00
13 Marguis Hamilton	WR	6-3	222	6/18/87	R	Iowa State	Edmond, OK	FA '10
14 Joe Webb	QB	6-4	220	11/14/86	R	Alabama-Birmingham	Birmingham, AL	D6 '10
						Mississippi		
16 R.J. Archer	QB	6-2	220	8/5/87	R	William & Mary Illinois	Earlysville, VA	FA '10
17 Grey Lewis	Wh	6-0 6-4	202	9/1/86	0 4	South Carolina	Gaffney SC	FA U9
						Maryland		
21 Asher Allen	CB	5-9	194	1/22/88	2	Georgia	Tucker, GA	D3 '09
						Northern Iowa		
23 Cedric Griffin	CB	6-0	203	11/11/82	5	Texas New Mexico	San Antonio, TX	D2a '06
						Arkansas State		
						Ohio State		
27 Darius Reynaud	RB	5-9	201	12/29/84	3	West Virginia	Boutte, LA	FA '08
28 Adrian Peterson	RB	6-1	217	3/21/85	4	Oklahoma	Palestine, TX	D1 '07
29 Lito Sheppard	CB	5-10	194	4/8/81	9	Florida	Jacksonville, FL	FA '10
						Louisiana Tech		
						Stanford		
						Mississippi		
34 Albert Young	RB	5-10	209	2/25/85	2	Iowa	Moorestown, NJ	FA '08
						Minnesota		
37 Eric Frampton	S	5-11	205	2/6/84	4	Washington State	San Jose, CA	W (Det) '07
						BYU Washington State		
IO Nusani Abuunan IO .lim Kleinsasser	S TF	6-0 6-3	272	1/31/77	3 12	North Dakota	Carrington ND	FA 06
1 Terrell Skinner	SS	6-2	214	2/24/87	R	Maryland	St. Petersburg, FL	FA' 10
2 lan Johnson	RB	5-11	212	10/10/86	1	Boise State	San Dimas, CA	FA '09
						Rutgers		
						Tulsa		
6 Gullen Loemer	LS	b-5 5-10	241 101	1/2//81	/	Texas	Ingram, IX	FA 'U4
0 Frin Henderson	LB	6-3	244	7/1/86	3	Maryland	Aberdeen. MD	FA '08
51 Ben Leber	LB	6-3	244	12/7/78	9	Kansas State	Vermillion, SD	UFA (SD) '06
						lowa		
						South Carolina		
						Nebraska-Omaha		
						Illinois		
58 Nate Triplett	LB	6-3	247	3/15/87	R	Minnesota	Delano. MN	D5b '10
59 Heath Farwell	LB	6-0	235	12/31/81	6	San Diego State	Corona. CA	FA '05
						Southern California		
						Southwest Minnesota St		
						New Mexico		
						Tennessee		
55 John Sullivan	C	6-4	301	8/8/85	3	Notre Dame	Old Greenwich, CT	D6a '08
66 Cedric McKinley	DE	6-6	281	3/26/87	R	Minnesota	Bratt, FL	FA '10
7 Tommy Hernandez	C	6-2	290	4/26/87	R	UC-Davis	Chino Hills, CA	FA' 10
						Oklahoma		
						Idaho State Oklahoma		
'2 Chris DeGeare	 T	6-6 6-4	335	1/21/00 2/17/87	2 R	Wake Forest	Kernersville NC	D2 09 D5a'10
3 Jimmy Kennedy	DT	6-5	320	11/15/79	8	Penn State	Yonkers, NY	FA (Jac) '08
4 Bryant McKinnie	T	6-8	335	9/23/79	9	Miami	Woodbury, NJ	D1 '02
						Southern Mississippi		
6 Steve Hutchinson	G	6-5	313	11/1/77	10	Michigan	Ft. Lauderdale, FL	RFA (Sea) '(
8 Patrick Brown	I	ხ-5	211	12/25/86	I	Central Florida Minnesota State	St. Unaries, IL Milwaukoo Wi	FA 'U9
1 Visanthe Shiancoe	TF	6-4	250	6/18/80	8	Morgan State	Laurel. MD	UFA (NYG)
2 Mickey Shuler	TE	6-4	251	10/9/86	R	Penn State	Enola, PA	D7a '10
3 Jeff Dugan	TE	6-4	258	4/8/81	7	Maryland	Pittsburgh, PA	D7 '04
						Minnesota		
						Ohio State		
						Fresno State Texas StSan Marcos		
						Purdue		
						Mississippi		
3 Kevin Williams	DT	6-5	311	8/16/80	8	Oklahoma State	Fordyce, AR	D1 '03
4 Pat Williams	DT	6-3	317	10/24/72	14	Texas A&M	Monroe, LA	UFA (Buf) '0
5 Tremaine Johnson	DT	6-2	285	9/26/85	1	LSU	Galena Park, TX	FA '09
						Texas		
						Southern California Florida State		
	UI	∪-4				Texas A&M		



2009 SEASON REVIEW

2009 REGULAR SEASON STATISTICS

9/13 W 9/20 W 9/27 W 10/5 W 10/11 W 10/18 W 10/25 L 11/1 W 11/16 W 11/22 W 11/29 W	27-13 @ 27-24 Sa 30-23 Gr 38-10 @ 33-31 Ba 17-27 @ 38-26 De 27-10 De 35-9 Se 36-10 Cr	Cleveland Detroit in Francisco een Bay St. Louis Iltimore Pittsburgh Green Bay etroit iattle iicago		70,560 56,269 63,390 63,840 60,160 63,689 65,597 71,213 63,854 63,854	9 3 5 6 7 7 3 4 4	(SO) (SO) (SO) (SO) (SO) (SO) (SO) (SO)	Rushing Peterson Taylor Harvin Young Dugan Favre Tahi Jackson VIKINGS OPPONENTS		Att. 314 94 15 12 3 9 3 17 467 357	Yds. 1383 338 135 53 7 7 5 -10 1918 1394	Avg. 4.4 3.6 9.0 4.4 2.3 0.8 1.7 -0.6 4.1 3.9	Long 64t 25 35 10 5 4 2 6 64t 42	TD 18 1 0 0 0 0 0 0 0
1/3/10 W	30-10 Ci 7-26 @ 0-36 OT @ 44-7 Ne	Arizona ncinnati Carolina Chicago ew York Giant	Minn.	64,12 ⁻ 63,854 73,515 62,479 63,854	1 5 9 1	(SO) (SO) (SO) (SO) (SO)	Receiving Rice Harvin Shiancoe Berrian Taylor		No. 83 60 56 55 44	Yds. 1312 790 566 618 389	Avg. 15.8 13.2 10.1 11.2 8.8	63 51t 27 40 33	TD 8 6 11 4
Total First Downs Rushing Passing Penalty 3rd Down: Mad 3rd Down: Pet. 4th Down: Mad 4th Down: Pct Possession Avg	e/Atte/Att.		99 220 24 100/223 44.8 8/12		6	63 183 25 !9/200 34.5 5/12 41.7	Peterson Kleinsasser Tahi Lewis Dugan J. Johnson Favre VIKINGS OPPONENTS		43 10 10 8 6 1 1 377 341	436 70 67 96 52 9 -2 4403 3812	10.1 7.0 6.7 12.0 8.7 9.0 -2.0 11.7	63 21 32 32t 25 9 -2 63 63	0 0 1 1 2 0 0 34 26
Total Net Yards Avg. Per Game Total Plays Avg. Per Play Net Yards Rushing Avg. Per Game Total Rushes Net Yards Passing Avg. Per Game Sacked/Yards L			379.6 1054 5.8 119.9 467 4156			. 4888 .305.5 940 5.2 . 1394 87.1 357 .3494 .218.4	Interceptions Griffin Greenway A. Allen T. Johnson Winfield J. Allen VIKINGS OPPONENTS		No. 4 3 1 1 1 1 1 7	Yds. -2 49 0 0 0 -4 43 120	Avg. -0.5 16.3 0.0 0.0 0.0 -4.0 3.9	Long 0 36 0 0 0 -4 36 82t	TD 0 0 0 0 0 0 0 0 0 0 1
Gross Yards Pa Att./Completion Completion Pct Had Intercepted Punts/Average Net Punting Avg Penalties/Yards Fumbles/Ball Lost Touchdowns Rushing	ssings		4403 553/377 68.2 7 73/43.9 37.8 . 101/757 19/11		89	3812 .5/341 63.7 11 .9/44.7 38.2 9/902 35/13 36	Opp. Fumble Rec. Greenway J. Allen Farwell E.J. Henderson Edwards T. Johnson Leber K. Williams		No. 3 2 2 1 1 1 1	Yds. 0 52 0 6 0 0	Avg. 0.0 26.0 0.0 6.0 0.0 0.0 0.0	Long 0 52t 0 6 0 0	TD 0 1 0 0 0 0 0 0 0 0 0 0 0 0
Passing Returns Score by Periods VIKINGS							M. Williams VIKINGS OPPONENTS Punt Returns	No.	1 13 11 FC	0 58 119 Yds	0.0 4.5 10.8	0 52t 77t Long	0 1 2 TD
OPPONENTS Scoring Longwell Peterson	29 Ru Re Rt 0 0 0 18 0 0 0 11 0	101 1 pt. 54/55		120 FG 26/28	6 S	312 T 132 108 66	Reynaud J. Johnson Berrian VIKINGS OPPONENTS	30 16 2 48 33	13 3 0 18 13	308 134 13 455 260	10.3 8.4 6.5 9.5 7.9	36 24 8 36 67t	0 0 0 0 0
Shiancoe Harvin Rice Berrian Dugan Taylor J. Allen Lewis Tahi VIKINGS OPPONENTS	0 11 0 0 6 2 0 8 0 0 4 0 0 2 0 1 1 0 0 0 1 0 1 0 19 34 3 5 26 5	- - - - - - - - 54/55	-	26/28	1	48 48 24 12 12 8 6 6 470 312	Kickoff Returns Harvin Dugan Reynaud Robison Kennedy Rice Tahi VIKINGS OPPONENTS		No. 42 5 4 2 1 1 5 6 91	Yds 1156 38 90 7 6 0 0 1297 2060	Avg 27.5 7.6 22.5 3.5 6.0 0.0 0.0 23.2 22.6	Long 101t 13 30 7 6 0 0 101t 77	TD 2 0 0 0 0 0 0 0 0 2 0
Field Goals Longwell VIKINGS Opponents	1-19 1/1 1/1 0/0	10/10 10/10	30-39 5/6 5/6 10/10	40-49 8/9 8/9 4/7		50+ 2/2 2/2 0/1	Punting Kluwe Vikings Opponents	No. 73 73 89	Yds 3202 3202 3979	Avg 43.9 43.9 44.7	Net 37.8 37.8 38.2	TB 120 9 24 9 24 6 21	LG BK 60 0 60 0 67 0

Longwell: (21, 37) (26, 46) (40, 52, 44B) (1) (47) (40, 22, 29, 31) (18) (41) (22,35) (1) (52,37,20) (25) (41,23,44) (39N) (41) (36, 24, 27) Opponents: (37, 20) (30, 48) (37) (31) (29) (29, 44N) (39, 27) (37, 26, 51N) (48N,30) (40) (38) (31,30,29) (22) (1,22, 42, 41, 45N) ()

Passing	Att.	Cmp.	Yards	Pct	Yd./Att.	TD	TD%	Int.	Int%	Lg	Sack/Lost	Rating
Favre	531	363	4202	68.4	7.91	33	6.2	7	1.3	63	34/247	107.2
Jackson	21	14	201	66.7	9.57	1	4.8	0	0.0	34t	0/0	113.4
Rice	1	0	0	0.0	0.00	0	0.0	0	0.0	0	0/0	39.6
VIKINGS	553	377	4403	68.2	7.96	34	6.1	7	1.3	63	34/247	107.3
OPPONENTS	535	341	3812	63.7	7.13	26	4.9	11	2.1	63	48/318	92.5

2009 REGULAR SEASON DEFENSIVE STATISTICS

		Tackle				Pass	Tackles			QB
	Solo	Ast.	Total	Sacks	Int.	Def.	For Loss	FF	FR	Hurry
Greenway, Chad	88	39	127	0.0	3	7	4	1	3	4
Henderson, E.J.	76	24	100	2.0	0	5	.4	0	1	.8
Allen, Jared	63	16	79	14.5	1	5	13	6	3	47
Williams, Madieu	56	20	76	0.0	0	6	0	0	1	2
Edwards, Ray	50	25	75	8.5	0	3	9	3	1_	39
Griffin, Cedric	57	14	71	0.0	4	8	2	2	0	0
Johnson, Tyrell	55	16	71	0.0	1	7	1	0	0	0
Leber, Ben	47	23	70	2.5	0	9	6	0	1	5
Williams, Pat	44	18	62	2.0	0	3	8	2	0	4
Winfield, Antoine	47	11	58	1.0	1_	9	2	1	0	0
Sapp, Benny	47	8	55	0.0	0	7	3	2	0	0
Williams, Kevin	36	19	55	6.0	0	6	6	1	1	36
Brinkley, Jasper	25	7	32	0.0	0	0	1	0	0	3
Kennedy, Jimmy	18	11	29	3.0	0	2	4	0	0	7
Allen, Asher	20	3	23	1.0	1_	2	1	11	0	0
Sanford, Jamarca	12	3	15	0.0	0	0	0	0	0	0
Paymah, Karl	12	2	14	0.0	0	4	1	0	0	0
Robison, Brian	10	2	12	4.5	0	0	2	0	0	13
Evans, Fred	7	4	11	0.0	0	0	0	0	0	5
Farwell, Heath	5	3	8	0.0	0	1_	0	0	0	0
Abdullah, Husain	3	1	4	1.0	0	1	0	0	0	0
Mitchell, Jayme	3	0	3	0.0	0	0	0	0	0	5
Guion, Letroy	2	1	3	0.0	0	1	0	0	0	7
Dugan, Jeff	1	0	1	0.0	0	0	0	0	0	0
Favre, Brett	1	0	1	0.0	0	0	0	0	0	0
Onatolu, Kenny	1	0	1	0.0	0	0	0	0	0	0
MISCELLANEOUS										
Rice, Sidney	1	0	1							
Taylor, Chester	1	0	1							
TEAM	1	Ō	1							
TOTALS	788	270	1058	48.0	11	86	67	19	11	185

2009 SEASON SPECIAL TEAMS

		Tackles			
	Solo	Asst.	Total	FF/FR	BK
Onatolu, Kenny	19	5	24	0/0	0
Farwell, Heath	18	6	24	0/2	0
Sanford, Jamarca	15	4	19	1/0	0
Frampton, Eric	12	6	18	1/0	0
Abdullah, Husain	10	7	17	0/0	0
Brinkley, Jasper	7	5	12	0/0	0
Paymah, Karl	8	3	11	0/0	0
Williams, Madieu	8	0	8	00	0
Johnson, Tyrell	4	2	6	0/0	0
Sapp, Benny	4	1	5	0/0	0
Allen, Asher	3	2	5	0/0	0
Henderson, Erin	3	2	5	0/0	0
Loeffler, Cullen	3	2	5	0/0	0
Griffin, Cedric	4	0	4	1/0	0
Lewis, Greg	3	0	3	0/0	0
Winfield, Antoine	3	0	3	0/0	0
Young, Albert	0	3	3	0/0	0
Leber, Ben	1	1	2	0/0	0
Greenway, Chad	11	0	1	0/0	0
Robison, Brian	0	1	1	0/0	0
Edwards, Ray	0	0	0	0/0	1
Totals	126	49	175	3/2	1

2009 POSTSEASON STATISTICS

PLAYOFFS 1/17/10 W	34-3	Dall	las		63.54	7	(SO)	Rushing Peterson		Att. 51	Yds. 185	Avg. 3.6	Long 27		TD 3
1/24/10 L 28-	-31 OT	@ N	lew Orlean	IS	71,27	6	(SO)	Taylor		10	51	5.1	14		0
							. ,	Harvin		7	38	5.4	14		0
				Minn			Opp.	Favre		í	0	0.0	0		0
Total First Downs				47	'		31	VIKINGS		69	274	4.0	27		3
Rushing				14	l		10	OPPONENTS		48	160	3.3	17		1
Passing				28	3		18	OFFUNLINIS		40	100	3.3	17		,
Penalty								Receiving		No.	Yds.	Avg.	Long		TD
3rd Down: Made								Berrian		12	134	11.2	30		0
3rd Down Pct								Rice		10	184	18.4	47t		4
4th Down: Made								Harvin		6	39	6.5	4/1 20		0
4th Down Pct										5 5					-
Possession Ava								Shiancoe			94	18.8	26		1
								Taylor		5	34	6.8	11		0
Total Net Yards								Peterson		3	33	11.0	19		0
Avg. Per Game								Kleinsasser		2	26	13.0	14		0
Total Plays								VIKINGS		43	544	12.7	47t		5
Avg. Per Play								OPPONENTS		39	395	10.1	38t		3
Net Yards Rushing															
Avg. Per Game				137.0)		80.0	Interceptions		No.	Yds.	Avg.	Long		TD
Total Rushes				69			48	Leber		1	10	10.0	10		0
Net Yards Passing .				524	١		345	VIKINGS		1	10	10.0	10		0
Avg. Per Game								OPPONENTS		2	29	14.5	26		0
Sacked/Yards Lo								**********		_					-
Gross Yards								Opp. Fumble Rec.		No.	Yds.	Ava.	Long		TD
Attempts/Compl								Leber		1	0	0.0	ő		0
Completion Pct.								Onatolu		1	Ö	0.0	0		Ō
Had Intercepted								K. Williams		i	Õ	0.0	0		0
								VIKINGS		3	0	0.0	0		0
Punts/Average								OPPONENTS		3	5	1.7	5		0
Net Punting Avg								UPPUNENTS		3	0	1.7	0		U
Penalties/Yards								Punt Returns	No.	FC	Yds	Avg	Lona		TD
Fumbles/Ball Lost .								Reynaud	3	4	15	5.0	LUII y		0
Touchdowns									3	4	15	5.0	9		0
Rushing					3		1	VIKINGS							
Passing					i		3	OPPONENTS	2	4	0	0.0	0		0
Returns				()		0	Vielett Detume		No.	V-I-	A			TD
								Kickoff Returns			Yds	Avg	Long		TD
Score by Periods		1	2	3	4	OT.	T	Harvin		2	33	16.5	17		0
VIKINGS		21	10	7	24	0	62	VIKINGS		2	33	16.5	17		0
OPPONENTS		7	10	7	7	3	34	OPPONENTS		13	291	22.4	61		0
OI I ONLINIO		•	10	,	,	٠	01								
Scorina	Ru R	e Rt	1 pt.	2 pt.	FG	S	Т	Punting	No.	Yds	Avg	Net	TB 120		
Longwell		0 0	54/55	- p	26/28	-	132	Kluwe	9	384	42.7	40.4	1 3	61	0
Rice	Ō	4 0	-	-		-	24	VIKINGS	9	384	42.7	40.4	1 3	61	0
Peterson		0 0	_	_	_		18	OPPONENTS	10	496	49.6	48.1	0 6	63	0
Longwell		0 0	8/8	-	2/2	_	14								
Shiancoe	-	1 0	0/0		-		6								
		5 0	8/8	-	2/2	-	62								
VIKINGS OPPONENTS		3 0	6/6 4/4		2/4	-	34								
Field Goals		1-19	20-29	30-39	40-49		50+								
Longwell		0/0	2/2	0/0	0/0		0/0								
			2/2	0/0	0/0		0/0								
		0/0													
VIKINGS OPPONENTS		0/0 0/0	0/0	1/1	1/3		0/0								

Longwell: (23, 28) () Opponents: (48N, 33, 49N) (40)

Passing	Att.	Cmp.	Yards	Pct	Yd./Att.	TD	TD%	Int.	Int%	Lg	Sack/Lost	Rating
Favre	70	43	544	61.4%	7.8	5	7.1%	2	2.9%	47t	3/20	97.6
VIKINGS	70	43	544	61.4%	7.8	5	7.1%	2	2.9%	47t	3/20	97.6
OPPONENTS	66	30	395	59 1%	6.0	3	4 5%	1	1.5%	38t	7/50	85.1

2009 POSTSEASON DEFENSIVE STATISTICS

		Tackle	ıs .			Pass	Tackles			QB
	Solo	Ast.	Total	Sacks	Int.	Def.	For Loss	FF	FR	Hurry
Leber, Ben	16	2	18	0.0	1	4	3	0	1	1
Greenway, Chad	12	5	17	1.0	0	2	1	0	0	1
Williams, Kevin	10	4	14	0.0	0	1	3	0	1	8
Edwards, Ray	11	1	12	4.0	0	0	3	2	0	7
Williams, Madieu	10	1	11	0.0	0	0	0	0	0	0
Griffin, Cedric	9	2	11	0.0	0	1	0	0	0	0
Brinkley, Jasper	8	2	10	0.0	0	0	1	0	0	0
Allen, Jared	5	4	9	1.0	0	2	1	1	0	9
Williams, Pat	3	5	8	0.0	0	0	0	1	0	1
Evans, Fred	6	0	6	0.0	0	0	2	0	0	5
Johnson, Tyrell	3	3	6	0.0	0	0	0	0	0	0
Sapp, Benny	5	0	5	0.0	0	0	0	0	0	0
Winfield, Antoine	4	1	5	0.0	0	0	0	0	0	0
Kennedy, Jimmy	3	0	3	1.0	0	0	0	0	0	0
Allen, Asher	2	0	2	0.0	0	0	0	0	0	0
Robison, Brian	1	0	1	0.0	0	0	0	0	0	2
TOTALS	108	30	138	7.0	1	10	14	4	2	34

2009 SEASON SPECIAL TEAMS

		Tackles			
	Solo	Asst.	Total	FF/FR	BK
Abdullah, Husain	4	1	5	0/0	0
Frampton, Eric	4	1	5	1/0	0
Farwell, Heath	3	1	4	0/0	0
Johnson, Tyrell	1	2	3	0/0	0
Williams, Madieu	1	1	2	0/0	0
Allen, Asher	1	0	1	0/0	0
Brinkley, Jasper	1	0	1	0/0	0
Griffin, Cedric	1	0	1	0/0	0
Onatolu, Kenny	1	0	1	0/1	0
Young, Albert	1	0	1	0/0	0
Sanford, Jamarca	0	1	1	0/0	0
TOTALS	18	7	25	1/1	0



2009 VIKINGS PARTICIPATION

KEY: (S=Started, P=I Date	9/13	9/20	9/27	10/5	10/11	10/18	10/25	11/1	11/15	11/22	11/29	12/6	12/13	12/20	12/28	1/3	20		1/17	1/24	Playof
Opponent		@ Det	SF	GB	@ Stl	Bal	@ Pit	@ GB	Det	Sea	Chi	@ Ari	Cin	@ Car		NYG	GP	GS	Dal	@ NO	GP
Abdullah, Husain		- 1	-	Р	P	Р	Р	Р	P	Р	Р	Р	P	P	Р	Р	14	0	P	P	2
Allen, Asher		- 1	- 1	- 1	I	- 1	P	Р	P	P	Р	S	P	Р	Р	Р	10	1	P	Р	2
Allen, Jared		S	S	S	S	S	S	S	S	S	S	S	S	S	S	S	16	16	S	S	2
Anderson, Colt		PS	PS	PS	PS	PS	PS	PS	PS	PS	PS	PS	PS	PS	PS	PS	0	0	PS	PS	0
Berrian, Bernard		S	S	S	S	P	S	S	S	S	S	S	S	S	S	S	16	15	S	S	2
Brinkley, Jasper		P	Р	Р	P	P	Р	P	P	Р	Р	P	S	S	S	S	16	4	P	P	2
Brown, Patrick		N	N	PS	PS	PS	PS	PS	PS	PS	PS	PS	PS	PS	PS	PS	0	0	PS	PS	0
Clark, Chris		PS	PS	PS	PS	PS	PS	PS	PS	PS	PS	PS	PS	PS	PS	PS	0	0	PS	PS	0
Cook, Ryan	Р	P	Р	Р	P	Р	Р	Р	P	Р	Р	P	P	Р	Р	Р	16	0	P	Р	2
Cooper, Jon	PS	PS	PS	PS	DNP						DNP	P					1	0			0
Dugan, Jeff		P	Р	S	P	S	Р	Р	S	Р	Р	P	P	Р	Р	Р	16	3	P	Р	2
Edwards, Ray	S	S	S	S	S	S	S	S	S	S	S	S	S	S	S	S	16	16	S	S	2
Evans, Fred		P	Р	Р	P	Р	Р	P	Р	- 1	Р	- 1	P	P	Р	Р	13	0	P	P	2
Farwell, Heath		P	Р	Р	P	Р	Р	Р	P	Р	Р	Р	P	Р	Р	Р	16	0	l P	Р	2
Favre, Brett		S	S	S	S	S	S	S	S	S	S	S	s	S	S	S	16	16	S	S	2
Frampton, Eric		P	P	Р	P	P	Р	P	Р	Р	P	P	Р	P	P	Р	16	0	Р	P	2
Greenway, Chad		S	S	S	S	S	S	S	S	S	S	S	s	S	S	S	16	16	s	S	2
Griffin, Cedric		S	S	S	Š	S	S	S	Š	S	S	S	Š	S	S	S	16	16	Š	S	2
Guion, Letroy		P	P	ĭ	ĭ	ĭ	ĭ	ĭ	Ιĭ	P	ĭ	P	١ĭ	ĭ	P	P	7	0	Ιĭ	ĭ	٥
Harvin, Percy		P	P	P	Š	P	Ś	P	s	S	P	Š	Ιi	Ś	P	S	15	7	þ	Ś	2
Henderson, E.J	······································	S	S	S	S	S	S	S	S	S	S	S	İR	IR	İR	IR	12	12	İR	IR	0
Henderson, Erin		Ĭ	Ĭ	Ĭ	ĭ	Ĭ	Ī	P	ľ	Ĭ	i	Ĭ	P	SUS	SUS	SUS	2	0	SUS	RE	Ö
Herrera, Anthony		Ś	Š	Š	Š	Š	Ś	s	s	Ś	i.	i.	s	S	S	S	14	14	S	S	2
Hicks, Artis		P	P	P	S	P	P	P	P	P	Ś	Š	P	P	P	P	16	3	P	P	2
Hutchinson, Steve		Š	S	S	S	S	S	S	s	S	S	S	s	Š	Š	S	16	16	s	S	2
Jackson, Tarvaris		P	DNP	DNP	P	DNP	DNP	DNP	P	P	P	DNP	P	DNP	DNP	P	8	0	DNP	DNP	Ô
Johnson, Ian		PS	PS	PS	PS	PS	PS	PS	PS	PS	PS	PS	PS	PS	PS	PS	0	0	PS	PS	0
Johnson, Jaymar		I	I	P	P	P	P	P	1	l I	l I	I	P	l I	I	I I	6	0	l i	I	0
Johnson, Tremaine .		PS	PS	PS	PS	PS	PS	PS	PS	PS	PS	PS	PS	PS	PS	PS	0	0	PS	PS	0
			S	S							S	S	P3	S		S	15		S	S	2
Johnson, Tyrell Kennedy, Jimmy		<u> </u>		P P	S P	S P	S P	<u>S</u> P	S P	S P	 P	<u>э</u> Р	P		S S		13	15 1	P	 P	2
		S	P	S	P	S	P	S	P	P	S	P	S	P	S	P	16	8	S	P	2
Kleinsasser, Jim		D P	P	P P	P	о Р	P	о Р	P	P	P P	P	P	P	P P	P	16	0	P	P	2
Kluwe, Chris		S	S	S	S	S	P	P	S	S	S	P	S	S	S	S	16	13	S	S	2
Leber, Ben		N N												3	3	3	0	0	0	3	
Leman, J			N P	N P	N	N P	N S	N P	N	N	N_	N P	PS P	P	P	P			P	P	2
Lewis, Greg		I			!				P	P	P						13	1			
Loadholt, Phil		S	S	S	Ī	S	S	S	S	S	S	S	S	S	S	S	15	15	S	S	2
Loeffler, Cullen		P	Р	Р	P	Р	Р	P	P	Р	P	P	P	Р	Р	Р	16	0	P	P P	2
Longwell, Ryan		P	Р	P	P	P	Р	P	P	P	P	P	P	P	Р	P	16	0	P		2
McKinnie, Bryant		S	S	S	S	S	S	S	S	S	S	S	S	S	S	S	16	16	S	S	2
Mills, Garrett		PS	PS	PS	PS	PS	PS	PS	PS	PS	PS	PS	1	1	- 1	- 1	0	0		1	0
Mitchell, Jayme		P	1	1	P	1	1	1	1	1	1	1	1	P	Ī	1	4	0	!	P	1
Onatolu, Kenny		Р	Р	P	P	Р	Р	P	P	Р	Р	Р	P	P	Р	Р	16	0	P	Р	2
Paymah, Karl		Р	Р	P	P	P	S	S	P	P	P	P	1	- 1	- 1	- 1	12	2	1.	- 1	0
Perretta, Vinny		N	N	PS	PS	PS	PS	PS	PS	PS	PS	PS	PS	PS	PS	PS	0	00	PS	PS	0
Peterson, Adrian		S	S	S	S	S	Р	S	S	S	S	S	S	S	S	S	16	15	S	S	2
Radovich, Drew		N	N	N	N	N	N	N	N	N	N	N	PS	PS	PS	PS	0	0	PS	PS	0
Reynaud, Darius		Р	Р	- 1	- 1	- 1	- 1	- 1	P	Р	Р	Р	P	P	Р	Р	11	0	P	Р	2
Rice, Sidney		S	S	S	S	S	S	S	P	S	S	S	S	S	S	S	16	15	S	S	2
Robison, Brian	Р	Р	P	Р	Р	P	Р	Р	P	Р	P	Р	P	Р	Р	Р	16	0	P	P	2
Rosenfels, Sage	I	- 1	- 1	- 1	- 1	- 1	- 1	- 1	- 1	- 1	- 1	- 1		- 1	- 1	- 1	0	0	1	- 1	0
Sanford, Jamarca		Р	Р	- 1	P	P	Р	Р	P	Р	Р	P	S	Р	Р	Р	14	1	P	Р	2
Sapp, Benny	Р	Р	Р	Р	Р	P	S	S	S	S	S	S	Р	Р	Р	S	16	7	S	S	2
Shiancoe, Visanthe		S	S	Р	S	S	S	S	S	S	S	Р	S	S	S	S	16	14	S	S	2
Sullivan, John		S	S	S	S	S	S	S	S	S	S	S	S	S	S	S	16	16	S	S	2
Tahi, Naufahu	P	P	S	P	P	P	P	Ĭ	P	P	P	S	S	P	P	P	15	2	P	P	2
Taylor, Chester		P	P	P	P	P	P	P	P	P	P	P	P	P	P	P	16	0	P	P	2
Williams, Kevin		S	s	S	S	S	s	S	s	S	S	S	s	S	S	s	16	16	s	S	2
Williams, Madieu		S	S	S	S	S	S	S	S	S	S	S	Š	S	S	S	16	16	S	S	2
	S	S	S	S	S	S	S	S	S	S	S	S	S	S	ı	S	15	15	S	S	2
										o	٥	o	. 0			٥	10	10	1 0	٥	
Williams, Pat Winfield, Antoine		S	S	S	S	S	ī	ī		ī		ī	S	S	S	P	10	9	S	S	2

2009 GAME-BY-GAME STARTERS

Offense

CHAM	@ NO	1/24	Berrian	McKinnie	Hutchinson	Sullivan	Herrera	Loadholt	Shiancoe	Rice	Favre	Peterson	,	Harvin	
DIV	DAL	1/17	Berrian	McKinnie	Hutchinson	Sullivan	Herrera	Loadholt	Shiancoe	Rice	Favre	Peterson	1	1	Majagagaga
16	NYG	1/3	Berrian	McKinnie	Hutchinson	Sullivan	Herrera	Loadholt	Shiancoe	Rice	Favre	Peterson	1	Harvin	
15	© CHI	12/28	Berrian	McKinnie	Hutchinson	Sullivan	Herrera	Loadholt	Shiancoe	Rice	Favre	Peterson	;	;	Manage and a second
14	@ CAR	12/20	Berrian	McKinnie	Hutchinson	Sullivan	Herrera	Loadholt	Shiancoe	Rice	Favre	Peterson	1	Harvin	
5	CIN	12/13	Berrian	McKinnie	Hutchinson	Sullivan	Herrera	Loadholt) Shiancoe	Rice	Favre	Peterson	1	1	100-100
12	@ ARI	12/6	Berrian	McKinnie	Hutchinson	Sullivan	Herrera	Loadholt	Harvin (WR	Rice	Favre	Peterson	Tahi	1	
F	CHI	11/29	Berrian	McKinnie	Hutchinson	Sullivan	Herrera	Loadholt	Shiancoe	Rice	Favre	Peterson	;	;	101-1-1-1
2	SEA	11/22	Berrian	McKinnie	Hutchinson	Sullivan	Herrera	Loadholt	Shiancoe	Rice	Favre	Peterson	;	Harvin	
6	DET	11/15	Berrian	McKinnie	Hutchinson	Sullivan	Herrera	Loadholt	Shiancoe	Harvin	Favre	Peterson	1	1	
	@ GB	1,11	Berrian	McKinnie	Hutchinson	Sullivan	Herrera	Loadholt	Shiancoe	Rice	Favre	Peterson	1	1	Maria and a Maria
7	@ PIT	10/25	Berrian	McKinnie	Hutchinson	Sullivan	Herrera	Loadholt	Shiancoe	Rice	Favre	Peterson	;	Harvin	
9	BAL	10/18	Dugan (TE)	McKinnie	Hutchinson	Sullivan	Herrera	Loadholt	Shiancoe	Rice	Favre	Peterson	1	1	
2	@ StL	10/11	Berrian	McKinnie	Hutchinson	Sullivan	Herrera	Hicks	Shiancoe	Rice	Favre	Peterson		Harvin	
4	GB	10/5	Berrian	McKinnie	Hutchinson	Sullivan	Herrera	Loadholt	Kleinsasser	Rice	Favre	Peterson	;	;	
က	SF	9/27	Berrian	McKinnie	Hutchinson	Sullivan	Herrera	Loadholt	Shiancoe	Rice	Favre	Peterson	Tahi	;	
2	@ DET	9/20	Berrian	McKinnie	Hutchinson	Sullivan	Herrera	Loadholt	Shiancoe	Rice	Favre	Peterson	;		National Section 1
-	@ CLE	9/13	Berrian	McKinnie	Hutchinson	Sullivan	Herrera	Loadholt	Shiancoe	Rice	Favre	Peterson	1	1	101-11-1-1
			WR	5	FG	ပ	BG	FI	끧	WR	0B	88	æ		

Defense

M	<u> </u>	_	ards	Villiams	Villiams	llen	enway	srinkley		field	E.	Williams	ohnson	а
٥	•	_	ш	ш	×	_	٠	ш	•	-	٠	_	_	Sap
_	_	•	_	_	_	-	_	Brinkley		_	_	_		Sapp
16	NYG	1/3	Edwards	P. Williams	K. Williams	J. Allen	Greenway	Brinkley	Leber	Sapp	Griffin	M. William	T. Johnson	
15	© CHI	12/28	Edwards	P. Williams	K. Williams	J. Allen	Greenway	Brinkley	Leber	Winfield	Griffin	M. Williams	T. Johnson	;
14	@ CAR	12/20	Edwards	P. Williams	K. Williams	J. Allen	Greenway	Brinkley	Leber	Winfield	Griffin	M. Williams	T. Johnson	
13	CIN	12/13	Edwards	P. Williams	K. Williams	J. Allen	Greenway	Brinkley	Leber	Winfield	Griffin	M. Williams	Sanford	
12	@ ARI	12/6	Edwards	P. Williams	K. Williams	J. Allen	Greenway	EJ Henderson	,	Sapp	Griffin	M. Williams	T. Johnson	A. Allen
=	ᇙ	11/29	Edwards	P. Williams	K. Williams	J. Allen	Greenway	EJ Henderson	Leber	Sapp	Griffin	M. Williams	T. Johnson	:
10	SEA	11/22	Edwards	P. Williams	K. Williams	J. Allen	Greenway	EJ Henderson	Leber	Sapp	Griffin	M. Williams	T. Johnson	
	DET	11/15	Edwards	P. Williams	K. Williams	J. Allen	Greenway	EJ Henderson	Leber	Sapp	Griffin	M. Williams	T. Johnson	
	@ GB	11/1	Edwards	P. Williams	K. Williams	J. Allen	Greenway	EJ Henderson		Paymah	Griffin	M. Williams	T. Johnson	Sapp
7	@ PIT	10/25	Edwards	P. Williams	K. Williams	J. Allen	Greenway	EJ Henderson		Paymah	Griffin	M. Williams	T. Johnson	Sapp
9	BAL	10/18	Edwards	P. Williams	K. Williams	J. Allen	Greenway	EJ Henderson	Leber	Winfield	Griffin	M. Williams	T. Johnson	
ıc.	@ StL	10/11	Edwards	P. Williams	K. Williams	J. Allen	Greenway	EJ Henderson	Leber	Winfield	Griffin	M. Williams	 Johnson 	
4	GB	10/5	Edwards	P. Williams	K. Williams	J. Allen	Greenway	EJ Henderson	Leber	Winfield	Griffin	M. Williams	T. Johnson	
9	SF	9/27	Edwards	P. Williams	K. Williams	J. Allen	Greenway	EJ Henderson	Leber	Winfield	Griffin	M. Williams	T. Johnson	
2	@ DET	9/20	Edwards	P. Williams	K. Williams	J. Allen	Greenway	EJ Henderson	Leber	Winfield		M. Williams		,
_	@ CLE	9/13	Edwards	P. Williams	K. Williams	J. Allen	Greenway	EJ Henderson	Leber	Winfield	Griffin	M. Williams	T. Johnson	
	-		끸	LDT	RDT	쀭	SLB	MLB	WLB	FCB	RCB	SS	S	08

Underline denotes: Rookie

THE LAST TIME (PLAYOFF PERFORMANCES IN ITALICS)

BY THE VIKINGS	CATEGORY	BY AN OPPONENT
487 yards, vs. New York Giants, 1/3/10 475 yards, at New Orleans, 1/24/10	400 Yards Total Offense	448 yards, vs. Baltimore, 10/18/09 518 yards, at N.Y. Giants, 1/14/01
537 yards, vs. Chicago, 11/29/09 Has never happened	500 Yards Total Offense	504 yards, at Cincinnati, 9/18/05 518 yards, at N.Y. Giants, 1/14/01
Brett Favre, 316 yards, vs. New York Giants, 1/3/10 Brett Favre, 310 yards, at New Orleans, 1/24/10	300 Yards Passing In A Game By A Player	Joe Flacco, 385 yards, vs. Baltimore, 10/18/09 Donovan McNabb, 300 yards, vs. Philadelphia, 1/4/08
Daunte Culpepper, 404 yards, at Detroit, 12/19/04 Jeff George, 424 yards, at St. Louis, 1/16/00	400 Yards Passing In A Game By A Player	Matt Leinart, 405 yards, vs. Arizona, 11/26/06 Has never happened
Brett Favre, vs. New York Giants, 1/3/10 Brett Favre, vs. Dallas, 1/17/10	4 TD Passes In A Game By A Player	Jay Cutler, at Chicago, 12/28/09 Kerry Collins (5), at N.Y. Giants, 1/14/01
Adrian Peterson, 133 yards, vs. Detroit, 11/15/09 Adrian Peterson, 122 yards, at New Orleans, 1/24/10	100 Yards Rushing In A Game By A Player	Jonathan Stewart, 109 yards, at Carolina 12/20/09 Terry Kirby, 120 yards, at San Francisco, 1/3/98
Adrian Peterson, 296 yards, vs. San Diego, 11/4/07 Has never happened	200 Yards Rushing In A Game By A Player	Walter Payton, 275 yards, at Chicago, 11/20/77 Has never happened
Adrian Peterson, at Cleveland, 9/13/09 Adrian Peterson, at New Orleans, 1/24/10	3 TDs Rushing In A Game By A Player	Steven Jackson, vs. St. Louis, 12/31/06 Has never happened
Sidney Rice, 112 yards, vs. New York Giants, 1/3/10 Bernard Berrian, 102 yards, at New Orleans, 1/24/10	100 Yards Receiving In A Game By A Player	Devin Aromashodu, 150 yards, at Chicago, 12/28/09 Ike Hilliard, 155 yards, at N.Y. Giants, 1/14/01
Sidney Rice, 201 yards, vs. Baltimore, 10/18/09 Anthony Carter, 227 yards, at S.F., 1/9/88	200 Yards Receiving In A Game By A Player	Steve Smith, 201 yards, at Carolina, 10/30/05 Has never happened
Marcus Robinson (15, 15, 2), vs. Cleveland, 11/27/05 Sidney Rice, (47, 16, 45), vs. Dallas, 1/17/10	3 TD Catches In A Game By A Player	Marvin Harrison (4, 15, 18), at Indianapolis, 12/24/00 Has never happened
Adrian Peterson, at Cleveland, 9/13/09 (3 rushing) Adrian Peterson, at New Orleans, 1/24/10 (3 rushing)	3 TD In A Game By A Player	Marshall Faulk, at St. Louis, 11/30/03 (3 rushing) Mario Bates, vs. Arizona, 1/10/99 (3 rushing)
Ahmad Rashad, vs. San Francisco, 9/2/79 (4 receiving) Has never happened	4 TD In A Game By A Player	Steven Jackson, vs. St. Louis, 12/31/06 (3 rushing, 1 rec.) Has never happened
Darren Sharper, at N.Y. Giants, 11/13/05 Has never happened	3 INTs In A Game By A Player	Deltha O'Neal, at Cincinnati, 9/18/05 Has never happened
Bernard Berrian, 82 yards, at Arizona, 12/14/08 Anthony Carter, 84 yards, at New Orleans, 1/3/88	Punt Returned For A TD	Joshua Cribbs, 67 yards, at Cleveland, 9/13/09 Golden Richards, 63 yards, at Dallas, 12/30/73
Percy Harvin, 88 yards, at Pittsburgh, 10/25/09 Has never happened	Kickoff Returned For A TD	J.J. Arrington, 99 yards, vs. Arizona, 11/26/06 Tony Horne, 95 yards, at St. Louis, 1/16/00
Kevin Williams, 18 yards, at San Francisco, 12/9/07 Reggie Rutland, 27 yards, at San Francisco, 1/9/88	INT Returned For A TD	Keyaron Fox, 82 yards, at Pittsburgh, 10/25/09 Asante Samuel, 44 yards, vs. Philadelphia, 1/4/08
Jared Allen, 52 yards, at St. Louis, 10/11/09 Nate Wright, 20 yards, vs. St. Louis, 12/21/74	Fumble Returned For A TD	LaMarr Woodley, 77 yards, at Pittsburgh, 10/22/09 Kevin Miniefield, 48 yards, vs. Chicago, 1/1/95
Jim Kleinsasser, vs. Chicago, 1/1/06 Scott Studwell, at L.A. Rams, 12/31/78	Punt Blocked	Craig Steltz, at Chicago, 10/19/08 Spencer Tillman, at San Francisco, 1/6/90
Issiac Holt, recovered in end zone, vs. San Francisco, 10/12/86 (Blocked by Gerald Robinson) Terry Brown, recovered in end zone, vs. Pittsburgh 1/12/75 (Blocked by Matt Blair)	Punt Blocked For TD	Garrett Wolfe, 17 yds, at Chicago, 10/19/08 (Blocked by Craig Steltz) Doug Rogers recovered blocked kirk in end zone, vs. Atlanta, 1/9/83 (Blocked by Paul Davis)
Mike Merriweather, vs. L.A. Rams, 11/5/89 Has never happened	Punt Blocked For Safety	Kevin Miniefield, vs. Chicago, 10/28/96 Has never happened
Aaron Rodgers sacked in end zone by Jared Allen, 424 yards, vs. Green Bay, 10/5/09 Ron Jaworski tackled in end zone by Doug Martin and Matt Blair, at Philadelphia, 1/3/81	Safety Scored	Chris Kluwe out of bounds, at Jacksonville, 11/23/08 Fran Tarkenton tackled in end zone, vs. Pittsburgh, 1/12/75
Pat Williams, at Chicago, 10/19/08 Matt Blair, at Philadelphia, 1/3/81	Field Goal Blocked	Ray McDonald, vs. San Francisco, 9/27/09 at Green Bay, 1/9/05
Antoine Winfield, 59 yards, at New Orleans, 10/6/08 Bobby Bryant, 90 yards, vs. L.A. Rams, 12/26/76	Blocked FG Returned For A TD	Nate Clements, 59 yards, vs. San Francisco, 9/27/09 Has never happened
Ryan Longwell, vs. Chicago, 12/17/07 Chuck Nelson, at San Francisco, 1/1/89	PAT Missed (1 pt.)	Jason Hanson (kick aborted), at Detroit, 12/19/04 Mike Cofer, at San Francisco, 1/6/90
Ray Edwards, at Carolina, 12/20/09 Carl Eller, at Dallas, 1/1/78	PAT Blocked	Israel Idonije, at Chicago, 12/28/09 Has never happened
Minnesota 50, Jacksonville 10, 12/20/98 Has never happened	50 Points Scored In A Game	San Francisco 51, Minnesota 7, 12/8/84 Has never happened
Minnesota 44, New York Giants 7, vs. New York, 1/3/10 Minnesota 41, Arizona 21, 1/10/99	40 Points Scored In A Game	Chicago 48, Minnesota 21, at Chicago, 10/19/08 N.Y. Giants 41, Minnesota 0, 1/14/01
Minnesota 13, Detroit 0, 12/5/93 Has never happened	Shutout Scored	Green Bay 34, Minnesota 0, 11/11/07 N.Y. Giants 41, Minnesota 0, 1/14/01
Minnesota 16, Carolina 13, 9/17/06 Has never happened	Overtime Victory	Chicago 36, Minnesota 30, 12/28/09 New Orleans 31, Minnesota 28, 1/24/10
Tarvaris Jackson run, at Denver, 12/30/07 Leroy Hoard run, at St. Louis, 1/16/00	Two-Point Conversion	Dominic Rhodes run, vs. Indianapolis, 9/14/08 Has never happened

2009 FINAL NFL STANDINGS

AMERICAN FOOT	BALL	CONFE	RENC	E			NATIONAL FOOT	BALL (CONFE	RENC	E		
		EAST	DIVIS	ION					EAST	DIVIS	ION		
	W	L	T	%	Pts.	Opp.		W	L	T	%	Pts.	Opp.
New England*	10	6	0	.625	427	285	Dallas*	11	5	0	.688	361	250
NY Jets#	9	7	0	.563	348	236	Philadelphia#	11	5	0	.688	429	337
Miami	7	9	0	.438	360	390	NY Giants	8	8	0	.500	402	427
Buffalo	6	10	0	.375	258	326	Washington	4	12	0	.250	266	336
	ı	NORTH	I DIVI	SION				-	NORTH	l DIVI	SION		
Cincinnati*	10	6	0	.625	305	291	Minnesota*	12	4	0	.750	470	312
Baltimore#	9	7	0	.563	391	261	Green Bay#	11	5	0	.688	461	297
Pittsburgh	9	7	0	.563	368	324	Chicago	7	9	0	.438	327	375
Cleveland	5	11	0	.313	245	375	Detroit	2	14	0	.125	262	494
	:	SOUTH	DIVI	SION				;	SOUTH	l DIVI	SION		
Indianapolis*	14	2	0	.875	416	307	New Orleans*	13	3	0	.813	510	341
Houston	9	7	0	.563	388	333	Atlanta	9	7	0	.563	363	325
Tennessee	8	8	0	.500	354	402	Carolina	8	8	0	.500	315	308
Jacksonville	7	9	0	.438	290	380	Tampa Bay	3	13	0	.188	244	400
		WEST	DIVIS	SION					WEST	DIVIS	SION		
San Diego*	13	3	0	.813	454	320	Arizona*	10	6	0	.625	375	325
Denver	8	8	0	.500	326	324	San Francisco	8	8	0	.500	330	281
Oakland	5	11	0	.313	197	379	Seattle	5	11	0	.313	280	390
Kansas City	4	12	0	.250	294	424	St. Louis	1	15	0	.063	175	436

^{*} Divisional Champion # Wild Card Qualifier

2009 NFL POSTSEASON

AFC Wild Card Playoffs N.Y. Jets 24, CINCINNATI 14 Baltimore 33, NEW ENGLAND 14

AFC Divisional Playoffs
INDIANAPOLIS 20, Baltimore 3
N.Y. Jets 17, SAN DIEGO 14

AFC Championship Game INDIANAPOLIS 30, N.Y. Jets 17 NFC Wild Card Playoffs DALLAS 34, Philadelphia 14 ARIZONA 51, Green Bay 45 (OT)

NFC Divisional Playoffs NEW ORLEANS 45, Arizona 13 MINNESOTA 34, Dallas 3

NFC Championship Game NEW ORLEANS 31, Minnesota 28 (OT)

Super Bowl XLIV at Sun Life Stadium, Miami Gardens, FL New Orleans 31, Indianapolis 17

AFC-NFC Pro Bowl at Sun Life Stadium, Miami Gardens, FL AFC 41. NFC 34







NFL TEAMS OF THE DECADES

All-Decade Teams chosen by the Pro Football Hall of Fame

1970s ALL-DECADE TEAM **OFFENSE**

WR - Harold Carmichael

WR - Drew Pearson

WR - Lynn Swann

WR - Paul Warfield

TE - Dave Casper

TE - Charlie Sanders

T - Dan Dierdorf

T - Art Shell

T - Rayfield Wright

T- RON YARY

G - Joe DeLamielleure

G - John Hannah

G - Larry Little

G - Gene Upshaw

C - Jim Langer

C - Mike Webster

QB - Terry Bradshaw

QB - Ken Stabler

QB - Roger Staubach

RB - Earl Campbell

RB - Franco Harris

RB - Walter Payton

RB - O.J. Simpson

K - Garo Yepremian

K - Jim Bakken

DEFENSE

DE - CARL ELLER

DE - L.C. Greenwood

DE - Harvey Martin

DE - Jack Youngblood

DT - Joe Greene

DT - Bob Lilly

DT - Merlin Olsen

DT - ALAN PAGE

LB - Bobby Bell

LB - Robert Brazile

LB - Dick Butkus

LB - Jack Ham

LB - Ted Hendricks

LB - Jack Lambert

CB - Willie Brown

CB - Jimmy Johnson

CB - Roger Wehrli

CB - Louis Wright

S - Dick Anderson

S - Cliff Harris

S - Ken Houston

S - Larry Wilson

P - Ray Guy

1980s ALL-DECADE TEAM OFFENSE

WR - Jerry Rice

WR - Steve Largent

WR - James Lofton

WR - Art Monk TF - Kellen Winslow

TE - Ozzie Newsome

T - Anthony Munoz

T - Jim Covert

T - GARY ZIMMERMAN

T - Joe Jacoby

G - John Hannah

G - Russ Grimm

G - Bill Fralic

G - Mike Munchak

C - Dwight Stephenson

C - Mike Webster

QB - Joe Montana OR - Dan Fouts

RB - Walter Payton

RB - Eric Dickerson

RB - Roger Craig RB - John Riggins

DEFENSE

DE - Reggie White

DE - Howie Long DE - Lee Roy Selmon

DE - Bruce Smith

DT - Randy White

DT - Dan Hampton DT - Dave Butz

DT - KEITH MILLARD

LB - Mike Singletary

LB - Lawrence Taylor

LB - Ted Hendricks

LB - Jack Lambert

LB - Andre Tippett

LB - John Anderson

LB - Carl Banks

CB - Mike Haynes

CB - Mel Blount

CB - Frank Minnifield

CB - Lester Haves

S - Ronnie Lott

S - Kenny Easley

S - Deron Cherry

S - JOEY BROWNER

S - Nolan Cromwell

SPECIALISTS

P - Sean Landeta P - Reggie Roby

K - Morten Andersen

K - Gary Anderson

K - Eddie Murray

PR - Billy Johnson

PR - John Taylor KR - Mike Nelms

KR - Rick Upchurch

1990s ALL-DECADE TEAM OFFENSE

WR - CRIS CARTER

TE - Ben Coates

T - William Roaf

T - GARY ZIMMERMAN

T - Richmond Webb

G - Larry Allen

QB - Brett Favre

RB - Emmitt Smith

RB - Terrell Davis

DE - Bruce Smith

DE - CHRIS DOLEMAN

DF - Neil Smith

DT - Warren Sapp

LB - Kevin Greene

LB - Junior Seau

LB - Derrick Thomas

LB - Cornelius Bennett

LB - Levon Kirkland

CB - Deion Sanders

CB - Rod Woodson

CB - Darrell Green

CB - Aeneas Williams

S - Steve Atwater

S - LeRoy Butler

S - Ronnie Lott

P - Darren Bennett

P - Sean Landeta

K - GARY ANDERSON

PR - Mel Grav KR - Michael Bates

2000s ALL-DECADE TEAM OFFENSE

WR - RANDY MOSS

WR - Marvin Harrison

WR - Torry Holt

WR - Terrell Owens TE - Tony Gonzalez

TF - Antonio Gates

T - Walter Jones

T - Jonathan Ogden

T - Orlando Pace

T - Willie Roaf

G - Alan Faneca **G - STEVE HUTCHINSON**

G - Larry Allen

G - Will Shields

C - Kevin Mawae

C - Olin Kreutz

QB - Tom Brady

QB - Peyton Manning

RB - LaDainian Tomlinson

RB - Edgerrin James

RB - Shaun Alexander

RB - Jamal Lewis

FB - Lorenzo Neal

DEFENSE

DE - Dwight Freeney DE - Michael Strahan

DE - Julius Peppers

DE - Jason Taylor

DT - Warren Sapp

DT - Richard Seymour DT - La'Roi Glover

DT - KEVIN WILLIAMS

LB - Derrick Brooks

LB - Ray Lewis LB - Brian Urlacher

LB - Joey Porter

LB - Zach Thomas

LB - DeMarcus Ware

CB - Champ Bailey

CB - Charles Woodson

CB - Ronde Barber CB - Ty Law

S - Ed Reed

S - Brian Dawkins

S - Troy Polamalu S - DARREN SHARPER

SPECIALISTS

P - Shane Lechler

P - Brian Moorman

K - David Akers

PR - Dante Hall PR - Devin Hester

KR - Josh Cribbs

WR - Jerry Rice

WR - Tim Brown

WR - Michael Irvin

TE - Shannon Sharpe

T - Tony Boselli

G - Bruce Matthews

G - RANDALL McDANIEL

G - Steve Wisniewski

C - Dermontti Dawson

C - Mark Stepnoski QB - John Elway

RB - Barry Sanders

RB - Thurman Thomas

DEFENSE

DE - Reggie White

DT - Cortez Kennedy

DT - JOHN RANDLE

DT - Bryant Young

LB - Hardy Nickerson

S - Carnell Lake

SPECIALISTS

K - Morten Andersen

PR - Deion Sanders

KR - Mel Gray

KR - Dante Hall



RECORDS

ATTENDANCE RECORDS

TOTAL ATTENDANCE

Year	Home	Average	Away	Pre-Season	Post-Season	Total
1961	242,102 (7)	34,586	271,056 (7)	82,683 (5)		595,841
1962	226,535 (7)	32,362	267,674 (7)	103,588 (5)		597,797
1963	230 843 (7)	32 978	303 946 (7)	140 321 (5)		675 110
1964	274,026 (7)	39,147	341,973 (7)	110,438 (5)		726,437
1965	321.119 (7)	45.874	352.378 (7)	158.541 (5)		832.038
1966	315.837 (7)	45.120	331,515 (7)	241.728 (5)		889,080
1967	304.901 (7)	43.557	331,903 (7)	224.182 (5)		
1968	328 072 (7)	46.867	359,484 (7)	155 591 (5)	83 199	926,346
1969	342.570 (7)	48,939	397,616 (7)	225.513 (6)	176.362	1.142.061
			360,221 (7)			
1971	344 720 (7)	49 246	431,452 (7)	266 156 (6)	49 100	1 091 428
1972	344 720 (7)	49 245	407,582 (7)	281 687 (5)		1 033 989
1072	337 637 (7)	48 234	406,216 (7)	265 436 (5)	174 823	1 184 112
			436,717 (7)			
			443,906 (7)			
1076	339,009 (1)	40,441 46 EDE	404,705 (7)	203,200 (0)	107.050	1 107 051
19/0	323,743 (7)	40,030 46,004	421,116 (7)	209,001 (0)	197,000	1 1 47 615
19//	323,371 (7)	40,224	472,664 (8)	270,422 (0)	124,300	1,147,010
19/8	353,497 (8)	44,187	4/2,004 (8)	178,082 (4)	180,031	1,0/4,4/4
19/9	359,781 (8)	44,9/3	464,373 (8)	195,286 (4)		1,019,440
1980	367,259 (8)	45,907	428,831 (8)	168,436 (4)	68,434	1,032,960
			479,160 (8)			
			241,213 (4)			
1983	466,264 (8)	58,283	468,406 (8)	202,745 (4)		
1984	444,399 (8)	55,534	456,682 (8)	193,303 (4)		1,094,384
1985	453,701 (8)	56,713	394,985 (8)	223,951 (4)		1,072,637
1986	463,555 (8)	57,944	396,168 (8)	221,757 (4)		1,081,480
1987	403,095 (8)	50,387	306,445 (7)	225,608 (4)	185,886	1,121,034
1988	463.181 (8)	57.898	462,499 (8)	177.631 (4)	119.514	1.222.825
1989	463,496 (8)	57.936	493,423 (8)	208,695 (4)	64.585	1.230.199
1990	452.064 (8)	56.508	506.596 (8)			1.158.683
1991	410 942 (8)	51 368	436,581 (8) 454,059 (8)	206 195 (4)		1 053 718
1992	453 214 (8)	56 652	454 059 (8)	186 365 (4)	57 353	1 150 991
1002	458 424 (8)	57 303	440,870 (8)	284 074 (5)	75 080	1 258 457
1994	474 744 (8)	59 343	506,678 (8)	247 114 (5)	60.347	1 288 883
			462.368 (8)			
			404,460 (8)			
1007		50,245 58 10/	513,269 (8)	172 755 (5)	1/19 799	1 351 600
			491,291 (8)			
1990	310,741 (0)	00,040	570,672 (8)	241,002 (4)	120,020	1,004
1999	513,051 (0)	04,131		275,001 (4)	130,230	1,400,974
			515,910 (8)			
2001	513,344 (8)	64,186	532,346 (8)	234,482 (4)		1,280,172
2002	512,517 (8)	64,065	533,211 (8)	230,466 (4)		1,2/6,194
2003	513,437 (8)	64,180	503,860 (8)	239,888 (4)		1,257,185
2004	512,969 (8)	64,121	532,986 (8)	248,439 (4)	138,799	1,433,193
2005	511,960 (8)	64,031	511,828 (8)	267,980 (4)		1,291,768
2006	509,743 (8)	63,718	565,622 (8)	244,647 (4)		1,320,012
2007	506,046 (8)	63,256	559,085 (8)	268,178 (4)		1,333,309
2008	506.136 (8)	63.267	517.640 (8)	256.001 (4)	61.746	1.341.523
			523,920 (8)			
	0.000.000.(070)	E0 E40	21.417.561 (370)	40 000 540 (000)	0.004.070	E4 040 470

LARGEST CROWDS

HOME

Regular Season

64,482 vs. Green Bay, 11/2/03 64,471 vs. Green Bay, 11/22/98 64,381 vs. Denver, 10/19/03

Postseason

64,060 vs. Atlanta, 1/17/99 64,056 vs. Dallas, 1/9/00

Preseason

63,845 vs. Tennessee, 8/23/02 63,804 vs. Indianapolis, 8/24/01

AWAY

Regular Season

90,608, vs. Washington, 9/11/06 83,505 vs. Cleveland, 10/31/65

Postseason

103,438 vs. Oakland (Super Bowl XI in Pasadena), 1/9/77

Preseason

84,236 vs. Atlanta (at Cleveland), 9/2/67

SMALLEST CROWDS

HOME

Regular Season

13,911 vs. Green Bay, 10/4/87 (Metrodome) 26,728 vs. LA Rams, 11/25/62

Postseason

44,626 vs. St. Louis, 12/21/74 57,353 vs. Washington, 1/2/93 (Metrodome)

Preseason

27,982 vs. LA Rams, 9/10/61 34,367 vs. San Diego, 8/3/96 (Metrodome)

AWAY

Regular Season

12,992 vs. Dallas 9/24/61 14,167 vs. Atlanta, 12/15/85

Postseasor

22,961 vs. Dallas (at Miami), 1/5/69 54,593 vs. Washington, 1/15/83

Preseason

4,954 vs. Dallas (at Sioux Falls), 8/5/61

VIKINGS ALL-TIME LEADERS

RUSHING

Hoomina					
Player	Yards	Att.	Avg.	Long	TD
1. Smith, Robert (1993-00)	6,818	1,411	4.8	78t	32
2. Foreman, Chuck (1973-79)	5,879	1,529	3.8	51	52
3. Brown, Bill (1962-74)	5,757	1,627	3.5	48	52
4. Brown, Ted (1979-86)	4,546	1,117	4.1	60	40
5. Peterson, Adrian (2007-09)	.4,484	915	4.9	73t	40
6. Osborn, Dave (1965-75)	4,320	1,172	3.7	73	29
7. Nelson, Darrin (1982-89, '91-92)	4,231	981	4.3	72	18
8. Mason, Tommy (1961-66)	3,252	761	4.3	71	28
9. Bennett, Michael (2001-05)	3,174	713	4.5	85t	12
10. Taylor, Chester (2006-09)	2,797	655	4.3	95t	18

RECEIVING

	Player	No.	Yards	Avg.	Long	TD
1.	Carter, Cris (1990-01)	1,004	12,383	12.3	78t	110
2.	Moss, Randy (1998-04)	574	9,142	15.9	82t	90
3.	Jordan, Steve (1982-94)	498	6,307	12.7	68t	29
4.	Carter, Anthony (1985-93)	478	7,635	16.0	73t	52
5.	Reed, Jake (1991-99, 01)	413	6,433	15.6	82t	33
6.	Rashad, Ahmad (1976-82)	400	5,489	13.7	76t	34
7.	White, Sammy (1976-86)	393	6,400	16.3	69t	50
8.	Brown, Ted (1979-86)	339	2,850	8.4	67t	13
9.	Foreman, Chuck (1973-79)	336	3,057	9.1	66t	23
10.	Young, Rickey (1978-83)	292	2,255	7.6	48	14

RUSHING-RECEIVING YARDS

Player	Rushing	Receiving	Total
1. Carter, Cris (1990-01)	24	12,383	12,407
2. Moss, Randy (1998-04)	159	9,142	9,301
3. Foreman, Chuck (1973-79)	5,879	3,057	8,936
4. Brown, Bill (1962-74)	5,757	3,177	8,934
5. Smith, Robert (1993-00)	6,818	1,292	8,100

PASSER RATING (MINIMUM 1,500 ATTEMPTS)

Player Att.	Cmp.	Pct.	Yards	TD	Int	Lg	Rtg
1. Culpepper, Daunte 2,607 (1999-05)	1,678	64.4	20,162	135	86	82t	91.5
2. Johnson, Brad 1,670 (1992-98, 05-06)	1,036	62.0	11,098	65	48	82t	82.5
3. Tarkenton, Fran 4,569 (1961-66, 72-78)	2,635	57.7	33,098	239	194	89t	80.1

SCORING

Player	TD	2 pt.	PAT	FG	Tota
1. Cox, Fred (1963-77)		_	519	282	1,365
2. Carter, Cris (1990-01)	110	5	_	_	670
3. Reveiz, Fuad (1990-95)		_	199	133	598
4. Moss, Randy (1998-04)	91	3	_	_	552
5. Anderson, Gary (1998-02)		_	215	109	542
6. Brown, Bill (1962-74)	76	_	_	_	456
7. Foreman, Chuck (1973-79)	75	_	_	_	450
8. Longwell, Ryan (2006-09)		_	160	96	448
9. Danmeier, Rick (1978-83)		_	154	70	364
10. Carter, Anthony (1985-93)	54	_	_	_	324

FIELD GOAL PCT. (MINIMUM 100 MADE)

Player	Att.	Made	Pct.	Long
1. Anderson, Gary (1998-02)	. 129	109	84.5	53
2. Reveiz, Fuad (1990-95)	. 171	133	77.8	52

PUNTING AVERAGE (MINIMUM 200)

	,			
Player	No.	Avg.	Long	Blk.
1. Kluwe, Chris (2005-09)	. 391	44.4	70	- 1
Newsome, Harry (1990-93)	.308	43.8	84	2
3. Berger, Mitch (1996-01)	.386	43.5	75	2

INTERCEPTIONS

1	Player	No.	Yards	Avg.	Long	TD	
	1. Krause, Paul (1968-79)	53	852	16.1	81	2	
	2. Bryant, Bobby (1967-80)	51	749	14.7	46t	3	
	3. Sharockman, Ed (1962-72)	40	804	20.1	47t	3	
	4. Browner, Joey (1983-91)	37	465	12.6	45	3	
	5. Wright, Nate (1971-80)	31	272	8.8	44	0	
	6. Lee, Carl (1983-93)	29	350	12.1	58t	2	
	7. Turner, John (1979-83, 85,87)	22	227	10.3	36	1	
	Thomas, Orlando (1995-01)	22	225	10.2	45t	2	
	9. McMillian, Audray (1989-93)	19	227	11.9	51t	3	
	Kassulke, Karl (1963-72)	19	187	9.8	27	0	

SAC

SACKS		
Player	No.	Yards
1. Eller, Carl (1964-78)	130.0	1,030
2. Marshall, Jim (1961-79)	127.0	1,015
3. Randle, John (1990-00)	114.0	722
4. Page, Alan (1967-78)	108.0	797
5. Doleman, Chris (1985-93, 99)	96.5	729

TACKLES (SPECIAL TEAMS AND DEFENSE)

Player	Solo	Asst.	Total
1. Studwell, Scott (1977-90)	1,308	673	1,981
2. Blair, Matt (1974-85)	986	466	1,452
3. Siemon, Jeff (1972-82)	1,008	374	1,382
4. Page, Alan (1967-78)	868	252	1,120
5. Browner, Joey (1983-91)	743	355	1,098

PUNT RETURNS (MINIMUM 50 RETURNS)

Player	No.	Yards	Avg.	Long	TD
1. Moore, Mewelde (2004-07)	74	768	10.4	71t	2
2. Palmer, David (1994-00)	162	1,610	9.9	74t	2
3. Lewis, Leo (1981-91)	194	1,812	9.3	78t	- 1
4. Payton, Eddie (1980-82)	94	733	7.8	35	0
5. West, Charlie (1968-73)	123	820	6.7	98t	1

KICKOFF RETURNS (MINIMUM 75 RETURNS)

MIGHOLD I HELDING (MINIME	,,,,,	UILLIUI	1140)			
Player	No.	Yards	Avg.	Long	TD	
1. West, Charlie (1968-73)	78	1,991	25.5	82	0	
2. Jones, Clinton (1967-72)	89	2,209	24.8	96t	- 1	
3. Nelson, Darrin (1982-89, 91-92)	.159	3,619	22.8	50	0	
4. Payton, Eddie (1980-82)	.104	2,353	22.6	99t	- 1	
5. Palmer, David (1994-00)	.145	3,274	22.6	88t	1	

COMBINED YARDAGE

0	THID INCLUDING	IIDIIG	-						
	Player	Total	Rush	Rec.	Int. Ret.	Punt Ret.		Fum. Ret.	_
1.	Carter, Cris (1990-01)	. 12,410	24	12,383	_	_	_	3	
2.	Nelson, Darrin (1982-89, 91-92)	. 10,365	4,231	2,202	_	313	3,619	_	
3.	Moss, Randy (1998-04)	9,496	159	9,142	-	162	33	_	
4.	Brown, Bill(1962-74)	9,237	5,757	3,177	-	0	303	_	
5.	Foreman, Chuck (1973-79)	8,970	5,879	3,057	-	0	34	_	

RI		

2005 2006

2007

2008

2009

*Peterson, Adrian

Peterson, Adrian

Peterson, Adrian

KUS	HING						
Year	Player	Att.	Yards	Avg.	Lg.	TD	NFL/NFC
1961	McElhenny, Hugh	120	570	4.8	41	3	15
1962	Mason, Tommy	167	740	4.4	71	2	10
1963	Mason, Tommy	166	763	4.6	70t	7	5
1964	Brown, Bill	226	866	3.8	48	7	4
1965	Brown, Bill	160	699	4.5	40	6	6
1966	Brown, Bill	251	829	3.3	33t	6	4
1967	Osborn, Dave	215	972	4.5	73t	2	2
1968	Brown, Bill	222	805	3.6	32	11	8
1969	Osborn, Dave	186	643	3.5	58t	7	10
1970	Osborn, Dave	207	681	3.2	16	5	13T/8
1971	Jones, Clinton	180	675	3.7	73t	4	20/10
1972	Reed, Oscar	151	639	4.2	43	2	26/12
1973	*Foreman, Chuck	182	801	4.4	50t	4	18/9
1974	Foreman, Chuck	199	777	3.9	32	9	11/4
1975	Foreman, Chuck	280	1,070	3.8	31t	13	5/2
1976	Foreman, Chuck	278	1,155	4.1	46	13	6/4
1977	Foreman, Chuck	270	1,112	4.1	51	6	6/3
1978	Foreman, Chuck	237	749	3.2	21	5	22/8
1979	Young, Rickey	188	708	3.8	23t	3	22T/10T
1980	Brown, Ted	219	912	4.2	55t	8	10/7
1981	Brown, Ted	274	1,063	3.9	34	6	15/9
1982	Brown, Ted	120	515	4.3	30	1	19T/9T
1983	Nelson, Darrin	154	642	4.2	56t	1	31/16
1984	*Anderson, Alfred	201	773	3.8	23	2	20/12
1985	Nelson, Darrin	200	893	4.5	37	5	19/11
1986	Nelson, Darrin	191	793	4.2	42	4	16/10
1987	Nelson, Darrin	131	642	4.9	72	2	16/8
1988	Nelson, Darrin	112	380	3.4	27	1	53/23
1989	Walker, Herschel	169	669	4.0	47	5	20/10
1990	Walker, Herschel	184	770	4.2	58t	5	19/9
1991	Walker, Herschel	198	825	4.2	71t	10	11/5
1992	Allen, Terry	266	1,201	4.5	51	13	6/3
1993	Graham, Scottie	118	488	4.1	31	3	34/16
1994	Allen, Terry	255	1,031	4.0	45	8	8/4
1995	Smith, Robert	139	632	4.5	58t	5	30/15
1996	Smith, Robert	162	692	4.3	57	3	24/10
1997	Smith, Robert	232	1,266	5.5	78t	6	7/3
1998	Smith, Robert	249	1,187	4.8	74t	6	11/5
1999	Smith, Robert	221	1,015	4.6	70t	2	14/7
2000	Smith, Robert	295	1,521	5.2	72t	7	2/1
2001	*Bennett, Michael	172	682	4.0	31t	2	27/13
2002	Bennett, Michael	255	1,296	5.1	85t	5	11/3
2003	Williams, Moe	174	745	4.3	61	5	27/14
2004	Smith, Onterrio	124	544	4.4	38	2	36/18
2005	Moore, Mewelde	155	662	4.3	33	1	29/11
2006	Taylor, Chester	303	1,216	4.0	95t	6	9/5

4.8

4.4

95t 73t

67t 10

64t 18

12

2/1

1/1

5/2

238 1,341 5.6

363 1,760

314 1,383

DASSING

ı	PAS	SSING								
I	Year	Player	Att.	Cmp.	Pct.	Yds.	TD	Int.	Rtg.	NFL/NFC
ı	1961	*Tarkenton, F.	280	157	56.1	1,997	18	17	74.7	8
ı	1962	Tarkenton, F.	329	163	49.5	2,595	22	25	66.9	12
ı	1963	Tarkenton, F.	297	170	57.2	2,311	15	15	78.0	6
ı	1964	Tarkenton, F.	306	171	55.9	2,506	22	11	91.8	2
ı	1965	Tarkenton, F.	329	171	52.0	2,609	19	-11	83.8	6
ı	1966	Tarkenton, F.	358	192	53.6	2,561	17	16	73.8	6
ı	1967	Kapp, J.	214	102	47.7	1,386	8	17	48.2	19
ı	1968	Kapp, J.	248	129	52.1	1,695	10	17	58.8	13
ı	1969	Kapp, J.	237	120	50.6	1,726	19	13	78.5	10
ı	1970	Cuozzo, G.	257	128	49.8	1,720	7	10	64.3	20/10
ı	1971	Cuozzo, G.	168	75	44.6	842	6	8	52.2	25T/14
ı	1972	Tarkenton, F.	378	215	56.9	2,651	18	13	80.2	3/3
ı	1973	Tarkenton, F.	274	169	61.7	2,113	15	7	93.2	2/2
ı	1974	Tarkenton, F.	351	199	56.7	2,598	17	12	82.1	7/4
ı	1975	Tarkenton, F.	425	273	64.2	2,994	25	13	91.8	2/1
ı	1976	Tarkenton, F.	412	255	61.8	2,961	17	8	89.3	6/3
ı		Tarkenton, F.	258	155	60.1	1,734	9	14	69.2	9/3
ı	1978	Tarkenton, F.	572	345	60.3	3,468	25	32	68.9	12/4
ı		Kramer, T.	566	315	55.7	3,397	23	24	69.3	17T/6T
ı	1980	Kramer, T.	522	299	57.3	3,582	19	23	72.2	19/9
ı	1981	Kramer, T.	593	322	54.3	3,912	26	24	72.6	18/10
ı	1982	Kramer, T.	308	176	57.1	2,037	15	12	77.3	13T/8
ı	1983	Dils, S.	444	239	53.8	2,840	11	16	66.8	22/11
ı	1984	Kramer, T.	236	124	52.5	1,678	9	10	70.6	23/12
ı	1985	Kramer, T.	506	277	54.7	3,522	19	26	67.8	21/11
ı	1986	Kramer, T.	372	208	55.9	3,000	24	10	92.6	1/1 16/8
ı		Wilson, W. Wilson, W.	264 332	140 204	53.0 61.4	2,106 2,746	14 15	13 9	76.7 91.5	3/1
ı		Wilson, W.	342	184	53.8	2,740	9	12	71.1	21/9
ı		Gannon, R.	349	182	52.1	2,407	16	16	68.9	23T/12
ı	1990	Gannon, R.	354	211	59.6	2,166	12	6	81.5	11/6
ı	1992	Gannon, R.	279	159	57.0	1,905	12	13	72.9	18/11
ı	1993	McMahon, J.	331	200	60.4	1,968	9	8	76.3	16/7
ı	1994	Moon, W.	601	371	61.7	4,264	18	19	79.9	13/7
ı	1995	Moon, W.	606	377	62.2	4.228	33	14	91.5	7/6
ı	1996	Johnson, B.	311	195	62.7	2,258	17	10	89.4	3/3
ı	1997	Johnson, B.	452	275	60.8	3.036	20	12	84.5	9/4
ı	1998			259	60.9	3.704	34	10	106.0	1/1
ı	1999	George, J.	329	191	58.1	2,816	23	12	94.2	3/3
ı	2000		474	297	62.7	3,937	33	16	98.0	4/3
ı	2001	Culpepper, D.	366	235	64.2	2,612	14	13	83.3	11/6
ı	2002	Culpepper, D.	549	333	60.7	3,853	18	23	75.3	26/11
ı	2003	Culpepper, D.	454	295	65.0	3,479	25	11	96.4	3/1
I	2004	Culpepper, D.	548	379	69.2	4,717	39	11	110.9	2/1
I	2005	Johnson, B.	294	184	62.6	1,885	12	4	88.9	11/3
I		Johnson, B.	439	270	61.5	2,750	9	15	72.0	27/15
I	2007	Jackson, T.	294	171	58.2	1,911	9	12	70.8	28/13

2009 Favre, B. *rookie

2008 Frerotte, G.



Bill "Boom Boom" Brown is tied with Chuck Foreman for the team record with 52 career rushing TDs. Brown came to the Vikings in a 1962 trade with Chicago.



301 178 59.1 2,157 12 15 73.7 531 363 68.4 4,202 33 7 107.2

28/14

2/2

Joe Kapp led the Vikings to Super Bowl IV against Kansas City.

PUNTING

Year	Player	No.	Yds.		Long		NFL/NFC	Year	Player	No.	Avg.	Long	Blckd	NFL/NFC
961	Reichow, Jerry	50	859	17.2	51t	11	12T	1961	*Mercer, Mike	63	39.0	59	2	12
962	Reichow, Jerry	39	561	14.4	41	3	22T	1962	Mercer, Mike	19	43.5	77	0	12
1963	Flatley, Paul	51	867	17.0	62	4	10T	1963	Cox, Fred	70	38.7	57	0	15
964	Brown, Bill	48	703	14.6	64	9	11	1964	Walden, Bobby	72	46.4	73	0	1
1965	Flatley, Paul	50	896	17.9	58	7	10T	1965	Walden, Bobby	51	42.1	61	0	8
1966	Flatley, Paul	50	777	15.0	41	3	12T	1966	Walden, Bobby	60	41.1	70	0	9
1967	Osborn, Dave	34	272	8.0	29	1	30T	1967	Walden, Bobby	75	41.6	76	0	6
1968	Washington, Gene	46	756	16.3	61	6	9	1968	Hill, King	35	41.0	53	0	DNQ
1969	Washington, Gene	39	821	21.1	83t	9	29	1969	Lee, Bob	67	40.0	56	0	10
1970	Washington, Gene	44	702	15.9	49t	4	16T/11T	1970	McNeill, Tom	61	38.0	64	0	25/12
1971	Grim, Bob	45	691	15.3	55t	7	13T/7	1971	Lee, Bob	89	39.6	58	0	20/10
1972	Gilliam, John	47	1,035	22.0	66t	7	10T/5T	1972	Eischeid, Mike	62	42.7	61	1	5T/2T
1973	Gilliam, John	42	907	21.6	54t	8	19T/8T	1973	Eischeid, Mike	66	39.8	57	0	21/12
1974	Foreman, Chuck	53	586	11.1	66t	6	8/6	1974	Eischeid, Mike	73	36.1	50	1	25/12
1975	Foreman, Chuck	73	691	9.5	33	9	1/1	1975	*Clabo, Neil	73	41.1	62	2	7/4
1976	Foreman, Chuck	55	567	10.3	41t	1	5/2	1976	Clabo, Neil	69	38.8	55	0	19/8
1977	Rashad, Ahmad	51	681	13.4	48t	2	5T/1	1977	Clabo, Neil	83	39.8	69	Ö	11/7
1978	Young, Rickey	88	705	8.0	48	5	1/1	1978	Coleman, Greg	51	39.0	59	1	14/7
1979	Rashad, Ahmad	80	1,156	14.5	52t	9	2/1	1979	Coleman, Greg	90	39.5	70	1	20/10
1980	Rashad, Ahmad	69	1,095	15.9	76t	5	5/4	1980	Coleman, Greg	81	38.8	67	Ö	24/13
1981	Brown, Ted	83	694	8.4	63	2	3/2	1981	Coleman, Greg	88	41.4	73	Ö	12/7
1982	Brown, Ted	31	207	6.7	29	2	32T/17T	1982	Coleman, Greg	58	41.1	67	0	13/9
1983	Nelson, Darrin	51	618	12.1	68	0	33T/18T	1983	Coleman, Greg	91	41.5	65	0	12T/4T
1984	Lewis, Leo	47	830	17.7	56	4	44/23	1984	Coleman, Greg	82	42.4	62	0	7/2
1985	Jordan, Steve	68	795	11.7	32	0	15/7	1985	Coleman, Greg	67	42.8	62	Ö	7/4
1986	Jordan, Steve	58	859	14.8	68t	6	29T/12	1986	Coleman, Greg	67	41.4	69	0	11/7
1987	Carter, Anthony	38	922	24.3	73t	7	48T/19T	1987	Coleman, Greg	45	39.7	54	1	19/9
1988	Carter, Anthony	72	1.225	17.0	67t	6	9T/7T	1988	Scribner, Bucky	84	40.3	55	2	15T/8
1989	Carter, Anthony	65	1.066	16.4	50	4	17/12	1989	Scribner, Bucky	72	39.8	55	0	19/9
1990	Carter, Anthony	70	1,000	14.4	56t	8	12/6	1990	Newsome, Harry	78	42.3	61	1	7T/5
1991	Carter, Cris	72	962	13.4	50	5	9T/4	1991	Newsome, Harry	68	45.5	65	Ö	2/1
1992	Carter, Cris	53	681	12.8	44	6	33T/20	1992	Newsome, Harry	72	45.0	84	1	2/1
1993	Carter, Cris	86	1.071	12.5	58	9	4T/4T	1993	Newsome, Harry	90	42.9	64	0	12T/6T
1993	Carter, Cris	122	1,256	10.3	65t	7	1/1	1993	Saxon, Mike	77	42.9	67	0	7T/5
1995				11.2	60t	17	2T/2T	1994		72	40.9	60	0	23T/11T
1996	Carter, Cris	122 96	1,371	12.1	43t	10	5/4	1995	Saxon, Mike	88		63	2	26/13
1996	Carter, Cris	96 89	1,163		431	13	5/4 4/3		Berger, Mitch	73	41.1	65	0	26/13 13T/5T
	Carter, Cris		1,069	12.0				1997 1998	Berger, Mitch		42.9		0	
1998	Carter, Cris	78	1,011	13.0	54t	12	11T/5		Berger, Mitch	55	44.7	67		7T/3
1999	Carter, Cris	90	1,241	13.8	68	13	5T/2	1999	Berger, Mitch	61	45.4	75	0	2/1
2000	Carter, Cris	96	1,274	13.3	53	9	6/3	2000	Berger, Mitch	62	44.7	60	0	4T/1
2001	Moss, Randy	82	1,233	15.0	73t	10	16/7	2001	Berger, Mitch	47	43.5	67	0	7T/2T
2002	Moss, Randy	106	1,347	12.7	60	7	3/1	2002	Richardson, Kyle	62	39.9	59	1	28T/14
2003	Moss, Randy	111	1,632	14.7	72	17	2/2	2003	*Johnson, Eddie	56	39.1	55	1	27/14
2004	Wiggins, Jermaine	71	705	9.9	39	4	28/14	2004	Bennett, Darren	57	39.3	61	0	29/15
2005	Wiggins, Jermaine	69	568	8.2	24	1	29T/12T	2005	*Kluwe, Chris	71	44.1	62	0	6/2
2006	Taylor, Travis	57	651	11.4	36	3	48T/26T	2006	Kluwe, Chris	93	42.3	68	0	25/14
2007	Wade, Bobby	54	647	12.0	40	3	52T/27T	2007	Kluwe, Chris	81	44.7	70	0	8/4
2008	Wade, Bobby	53	645	12.2	59t	2	56T/24T	2008	Kluwe, Chris	73	47.6	62	1	4/3
2009	Rice, Sidney	83	1,312	15.8	63	8	12T/6T	2009	Kluwe, Chris	73	43.9	60	0	15/7

*rookie



RECEIVING

Jerry Reichow's team-record 11 TD catches in a season stood from 1961 until Cris Carter broke it in 1995.



Greg Coleman led the Vikings in punting from 1978-87 and still holds several career punting records.



Gene Washington led the Vikings in receiving from 1968-70

SCORING

<u>SCU</u>	RING					
Year	Player	TD	PAT	FG	Tot.	NFL/NFC
1961	Reichow, Jerry	11	_	_	66	16T
1962	Christopherson, Jim	_	28	11	61	20
1963	Cox, Fred	_	39	12	75	10
1964	Cox, Fred	_	40	21	103	6
1965	Cox, Fred	_	44	23	113	3
1966	Cox, Fred	_	34	18	88	11
1967	Cox, Fred	_	26	17	77	8
1968	Cox, Fred	_	31	19	88	6
1969	Cox, Fred	_	43	26	121	1
1970	Cox, Fred	_	35	30	125	1/1
1971	Cox, Fred	_	25	22	91	8T/4T
1972	Cox, Fred	_	34	21	97	9T/5T
1973	Cox. Fred	_	33	21	96	12/8
1974	Foreman, Chuck	15	- 33		90	4T/3
1975	Foreman, Chuck	22	_	_	132	2/1
1976	Cox. Fred	-22	32	19	89	5/3
1976		9	32	19	54	24T/9T
1977	Foreman, Chuck		_	_		
4070	White, Sammy	9			54	24T/9T
1978	Danmeier, Rick	_	36	12	72	19T/7T
1979	Danmeier, Rick	_	28	13	67	30/12
1980	Danmeier, Rick	_	33	16	81	16T/7T
1981	Danmeier, Rick	_	34	21	97	15/8
1982	Danmeier, Rick	_	23	. 8	47	26/15
1983	Ricardo, Benny	_	33	25	108	13/9
1984	Stenerud, Jan	_	30	20	90	24/12
1985	Stenerud, Jan	_	41	15	86	25/14
1986	Nelson, Chuck	_	44	22	110	4/3
1987	Nelson, Chuck	_	36	13	75	20T/10
1988	Nelson, Chuck	_	48	20	108	9T/4T
1989	Karlis, Rich	_	27	31	120	3T/3T
1990	Igwebuike, Donald	_	19	14	61	39/21
1991	Reveiz, Fuad	_	34	17	85	21T/11T
1992	Reveiz, Fuad	_	45	19	102	12/5
1993	Reveiz, Fuad	_	27	26	105	14T/7
1994	Reveiz, Fuad	_	30	34	132	2T/1T
1995	Reveiz, Fuad	_	44	26	122	7T/4T
1996	Sisson, Scott	_	30	22	96	21/9
1997	Carter, Cris	13	_	3 (2pt)	84	26T/11T
1998	Anderson, Gary	_	59	35	164	1/1
1999	Anderson, Gary	_	46	19	103	20/7
2000	Anderson, Gary	_	45	22	111	11/6
2001	Anderson, Gary	_	29	15	74	33T/15
2002	Anderson, Gary	_	36	18	90	28T/14
2003	Elling, Aaron	_	48	18	102	17T/8T
	Moss, Randy	17	_	_	102	17T/8T
2004	Andersen, Morten	-	45	18	99	20T/7T
2005	Edinger, Paul	_	31	25	106	19/7
2006	Longwell, Ryan	_	27	21	90	31/14
2007	Longwell, Ryan	_	39	20	99	24T/11T
2007	Longwell, Ryan	_	40	29	127	7T/6T
2000	Longwell, Ryan	_	54	29	132	3/2
2003	Longwell, myall	_	J4	20	102	3/2

| FIELD GOALS

Year	Player	Att.	Made	Pct.	Long	NFL/NFC
1961	*Mercer, Mike	21	9	42.9	34	11
1962	Christopherson, Jim	20	11	55.0	44	6T
1963	Cox, Fred	24	12	50.0	46	7T
1964	Cox, Fred	33	21	63.6	47	3
1965	Cox, Fred	35	23	65.7	53	1
1966	Cox, Fred	33	18	54.5	44	10
1967	Cox, Fred	33	17	51.5	44	7
1968	Cox, Fred	29	19	65.5	45	3
1969	Cox. Fred	37	26	70.3	48	1
1970	Cox, Fred	46	30	65.2	47	8/5
1971	Cox, Fred	32	22	68.7	47	5/3
1972	Cox. Fred	33	21	63.6	43	13T/4T
1973	Cox, Fred	35	21	60.0	41	19T/9T
1974	Cox, Fred	20	12	60.0	46	14T/7T
1975	Cox. Fred	17	13	76.4	52	6/4
1976	Cox, Fred	31	19	61.3	49	11/7
1977	Cox, Fred	17	8	47.1	42	23/12
1978	Danmeier, Rick	19	12	63.2	47	18/11
1979	Danmeier, Rick	22	13	59.1	44	22/11
1980	Danmeier, Rick	26	16	61.5	47	18T/9
1981	Danmeier, Rick	25	21	84.0	45	2/2
1982	Danmeier, Rick	14	8	57.1	43	24T/12T
1983	Ricardo, Benny	33	25	75.8	47	14/7
1984	Stenerud, Jan	23	20	87.0	54	1/1
1985	Stenerud, Jan	26	15	57.7	49	25/12
1986	Nelson, Chuck	28	22	78.6	53	4/2
1987	Nelson, Chuck	24	13	54.2	51	27/13
1988		25	20	80.0	49	6/2
1989	Nelson, Chuck Karlis, Rich	39	31	79.5	51	5/3
			14		48	
1990 1991	Igwebuike, Donald	16	17	87.5	48 50	4/1 17/9
	Reveiz, Fuad	24		70.8		
1992	Reveiz, Fuad	25	19	76.0	52	12/6
1993	Reveiz, Fuad	35	26	74.3	51	10T/6T
1994	Reveiz, Fuad	39	34	87.2	51	3/1
1995	Reveiz, Fuad	36	26	72.2	51	13T/6T
1996	Sisson, Scott	29	22	75.9	44	18T/8T
1997	Murray, Eddie	17	12	70.6	49	28T/14
1998	Anderson, Gary	35	35	100.0	53	2/1
1999	Anderson, Gary	30	19	63.3	44	23T/9T
2000	Anderson, Gary	23	22	95.7	49	17T/9
2001	Anderson, Gary	18	15	83.3	44	29/14
2002	Anderson, Gary	23	18	78.3	53	23/12
2003	Elling, Aaron	25	18	72.0	51	23T/12
2004	Andersen, Morten	22	18	81.8	48	23T/11T
2005	Edinger, Paul	34	25	73.5	56	12T/6T
	Longwell, Ryan	25	21	84.0	49	22T/11
2006						
2007	Longwell, Ryan	24	20	83.3	55	28/14
			20 29 26	83.3 85.3 92.9	55 54 52	28/14 8T/5T

2009 *rookie



Chuck Foreman scored a Vikings-record 22 TDs in 1975.



Ryan Longwell has kicked a team-record 9 FGs of 50+ yards.



Fuad Reveiz made 34 consecutive FGs between the 1994-95 seasons.

DNQ

9T/4

0

Year	Player	No.	Yds.	Avg.	Long	TD	NFL/NFC
1961	*Mason, Tommy	25	603	24.1	42	0	15
1962	Butler, Billy	26	588	22.6	45	0	17
963	Butler, Billy	33	713	21.6	35	0	17
1964	Butler, Billy	26	597	23.0	34	0	17
965	*Rentzel, Lance	23	602	26.2	101t	1	10
966	Fitzgerald, Mike	14	301	21.5	28	0	21
967	Jones, Clinton	25	597	23.8	96t	1	14
968	*West, Charlie	22	576	26.1	82	0	6
969	Jones, Clinton	17	444	26.1	71	0	7
970	Jones, Clinton	19	452	23.7	41	0	17/7
971	West, Charlie	24	556	23.0	36	0	19/13
972	Gilliam, John	14	369	26.3	47	0	8/6
973	McClanahan, Brent	16	410	25.6	45	0	14/5
974	McClanahan, Brent	23	549	23.9	52	0	20/10
975	McClanahan, Brent	17	360	21.2	42	0	30/15
976	*Willis, Leonard	24	552	23.0	57	0	19T/8
977	Moore, Manfred	24	523	21.8	48	0	25/15
978	*Miller, Kevin	40	856	21.4	38	0	24T/101
979	Edwards, Jimmy	44	1,103	25.1	83	0	2/1
980	Payton, Eddie	53	1,184	22.3	59	0	14T/7
981	Payton, Eddie	39	898	23.0	99t	1	11/6
982	Redwine, Jarvis	12	286	23.8	76	0	5/3
983	Nelson, Darrin	18	445	24.7	50	0	3/1
984	Nelson, Darrin	39	891	22.8	47	0	6/3
985	*Rhymes, Buster	53	1,345	25.4	88	0	5/4
986	Bess, Rufus	31	705	22.7	43	0	9/4
987	Guggemos, Neal	36	808	22.4	42	0	7T/5T
988	*Harris, Darryl	39	833	21.4	30	0	12T/4T
989	Nelson, Darrin	14	307	21.9	32	0	DNC
990	Walker, Herschel	44	966	22.0	64	0	7/5
991	Nelson, Darrin	31	682	22.0	50	0	9/6
992	Nelson, Darrin	29	626	21.6	53	0	10T/7
993	*Ismail, Qadry	42	902	21.5	47	0	10/7
994	Ismail, Qadry	35	807	23.1	61	0	13/10
995	Ismail, Qadry	42	1,037	24.7	71	0	7T/2
996	Ismail, Qadry	28	527	18.8	32	0	38/19
997	Palmer, David	32	711	22.2	62	0	20/13
998	Palmer, David	50	1,176	23.5	88t	1	18/9
999	Tate, Robert	25	627	25.1	76t	1	4/3
.000	*Walters, Troy	30	692	23.1	38	0	18/9
001	Jacquet, Nate	46	1,012	22.0	53	0	24T/13
002	Williams, Moe	24	516	21.5	51	0	32/20
003	*Smith, Onterrio	27	588	21.8	46	0	24/13
004	Campbell, Kelly	35	760	21.7	55	0	26/14
005	Robinson, Koren	47	1,221	26.0	86t	1	5/1
1006	Johnson, Bethel	45	1,054	23.4	65	0	21/10
007	*Allison, Aundrae	20	574	28.7	104t	1	3/1
800	Hicks, Maurice	29	690	23.8	38	0	24/13
009	*Harvin, Percy	42	1,156	27.5	101t	2	4/3T

PUNT RETURNS

Year	Player	No.	Yds.	Avg.	Long	TD	NFL/NFC
1961	*Mason, Tommy	14	146	10.4	23	0	5
1962	Butler, Billy	12	169	14.1	46	0	DNQ
1963	Butler, Billy	21	220	10.5	60t	1	4
1964	Butler, Billy	22	156	7.1	32	0	12
1965	Mason, Tommy	9	63	7.0	17	0	DNQ
1966	Sharockman, Ed	9	95	10.5	76	0	DNQ
1967	Grim, Bob	25	101	4.0	81	0	12
1968	*West, Charlie	20	201	10.0	98t	1	4
1969	West, Charlie	39	245	6.3	55	0	6
1970	West, Charlie	29	169	5.8	53	0	24/10
1971	West, Charlie	18	94	5.2	16	0	22/9
1972	Gilliam, John	16	110	6.8	23	0	13T/6T
1973	Bryant, Bobby	25	140	5.6	16	0	26/12
1974	Wallace, Jackie	25	191	7.6	30	0	30/15
1975	Bryant, Bobby	19	125	6.6	16	0	25/15
1976	*Willis, Leonard	30	207	6.9	29	0	27T/13T
1977	Moore, Manfred	47	277	5.9	28	0	33/15
1978	*Miller, Kevin	48	239	5.0	47	0	30/15
1979	Edwards, Jimmy	33	186	5.6	42	0	26/12
1980	Payton, Eddie	34	251	7.4	19	0	25/13
1981	Payton, Eddie	38	303	8.0	28	0	18/10
1982	Payton, Eddie	22	179	8.1	35	0	13/6
1983	Bess, Rufus	21	158	7.5	23	0	25/13
1984	Nelson, Darrin	23	180	7.8	21	0	19/9
1985	Nelson, Darrin	16	133	8.3	21	0	DNQ
1986	Bess, Rufus	23	162	7.0	15	0	20/10
1987	Lewis, Leo	22	275	12.5	78t	1	5T/3T
1988	Lewis, Leo	58	550	9.5	64	0	12/5
1989	Lewis, Leo	44	446	10.1	65	0	8/7
1990	Lewis, Leo	25	180	7.2	30	0	18T/12
1991	Lewis, Leo	30	225	7.5	44	0	19/14
1992	Parker, Anthony	33	336	10.2	42	0	9/4
1993	*Guliford, Eric	29	212	7.3	50	0	21/10
1994	*Palmer, David	30	193	6.4	20	0	24/11
1995	Palmer, David	26	342	13.2	74t	1	1/1
1996	Palmer, David	22	216	9.8	69t	1	12/6
1997	Palmer, David	34	444	13.1	57	0	3/1
1998	Palmer, David	28	289	10.3	53	0	14/8
1999	Moss, Randy	17	162	9.5	64t	1	DNQ
2000	*Walters, Troy	15	217	14.5	63	0	DNQ
2001	Jacquet, Nate	29	219	7.6	23	0	22/12
2002	*Davis, Nick	24	190	7.9	57	0	17/12
2003	*Howry, Keenan	35	247	7.1	52	0	25/11
2004	Burleson, Nate	25	214	8.6	91t	1	16/7
2005	Moore, Mewelde	21	245	11.7	71t	1	3/2
2006	Moore, Mewelde	36	365	10.1	71t	1	11/4
2007	Moore, Mewelde	13	130	10.0	42	0	DNQ

114

30 308 10.3 36

16.3 82t

*rookie

Berrian, Bernard

Reynaud, Darius

2008

2009



Hugh McElhenny returned the 1st punt for a TD in team history in 1961, an 81-yarer at Chicago.



Darrin Nelson holds the team record with 159 career kickoff returns.



David Palmer scored 3 TDs on returns during his career- 2 on punt returns and took back 1 kickoff.

INTERCEPTIONS

Player	HALL	HOLI HONO						
1962 Sharockman, Ed 6 92 15.3 32 0 9T 1963 Sharockman, Ed 5 93 18.6 477 1 14T 1964 Rose, George 6 48 8.0 32 1 5T 5T 1965 Sharockman, Ed 6 118 19.7 40 1 3T 1966 Hackbart, Dale 5 73 14.6 411 1 9T 1967 Mackbee, Earsell 5 98 19.6 40 1 13T 1968 Krause, Paul 7 82 11.7 29 0 7T 1969 Byant, Bobby 8 97 12.1 56 0 2T 1970 Sharockman, Ed 7 132 18.8 43 1 5T/ZT 1971 West, Charlie 7 236 33.7 89 6 73 1972 Krause, Paul 6 199 18.1 35 2 7T/3T 1973 Bryant, Bobby 7 105 15.0 46 1 3/1 1974 Wright, Nate 6 91 15.2 44 0 9T/AT 1975 Krause, Paul 10 201 20.1 81 0 2/1 1976 Wright, Nate 7 47 6.6 21 0 67/AT 1978 Bryant, Bobby 7 69 9.9 23 0 67/AT 1979 Bryant, Bobby 7 69 9.9 23 0 67/AT 1979 Bryant, Bobby 7 69 9.9 23 0 67/AT 1979 Hannon, Tommy 4 85 21.3 52 0 32T/13T 1980 Turner, John 6 22 3.7 13 0 32T/13T 1981 Hannon, Tommy 4 228 7.0 28 0 32T/20T 1981 Teal, Willie 4 15 3.8 3 3 3 3 3 3 1 17/AT 1983 Turner, John 6 32 3.7 3.0 32T/13T 1983 Turner, John 6 32 3.7 3.0 32T/13T 1983 Turner, John 6 37 6.7 22 0 57/AT 1986 Horner, John 6 37 6.7 22 0 57/AT 1986 Hort, Issiac 8 54 6.8 27 0 53T/AT 1986 Hort, Issiac 8 54 6.8 27 0 57/AT 1989 Browner, Joey 5 70 14.0 34 0 167/9T 1999 Browner, Joey 5 70 14.0 34 0 167/9T 1999 Browner, Joey 5 70 14.0 34 0 167/9T 1999 Browner, Joey 5 70 14.0 34 0 167/9T 1999 Browner, Joey 5 70 14.0 34 0 167/9T 1999 Browner, Joey 5 70 14.0 34 0 167/9T 1999 Browner, Joey 5 70 14.0 34 0 167/9T 1999 Browner, Joey 5 70 14.0 34 0 167/9T 1999 Browner, Joey 5 70								
1963								
1965 Sharockman, Ed 6								
1965	1964			48		32	1	5T
1966 Hackbart, Dale 5 73 14.6 411 1 9T 1967 Mackbee, Earsell 5 98 19.6 40 1 13T 1968 Krause, Paul 7 82 11.7 29 0 7T 1969 Bryant, Bobby 8 97 12.1 56 0 2T 1970 Sharockman, Ed 7 132 18.8 43 1 5T/2T 1971 West, Charlie 7 236 33.7 89 0 667/3 1972 Krause, Paul 6 109 18.1 35 2 7T/3T 1973 Bryant, Bobby 7 105 15.0 46 1 37/1 1974 Wright, Nate 6 91 15.2 44 0 9T/4T 1975 Krause, Paul 10 201 20.1 81 0 21 1976 Wright, Nate 7 47 6.6 21 0 6T/4T 1977 Bryant, Bobby 4 44 11.0 41 0 29T/15T 1978 Bryant, Bobby 7 69 9.9 23 0 6T/4T 1979 Hannon, Tommy 4 85 21.3 52 0 32T/13T 1980 Turner, John 6 22 3.7 13 0 31T/15T 1981 Hannon, Tommy 4 28 7.0 28 0 32T/20T 1982 Teal, Willie 4 23 5.8 15 0 32T/20T 1982 Teal, Willie 4 23 5.8 15 0 32T/20T 1983 Turner, John 6 12 2.0 11 15T/8T 1986 Holt, Issiac 8 54 6.8 27 0 53T/43T 1989 Browner, Joey 6 67 11.2 23 0 21T/10T 1980 Turner, John 5 62 12.4 25 0 21T/10T 1980 Turner, John 5 62 12.4 25 0 21T/10T 1981 Hannon, Tommy 7 103 14.7 31 1 3T/2T 1986 Holt, Issiac 8 54 6.8 27 0 53T/24T 1987 Browner, Joey 6 67 11.2 23 0 21T/2T 1991 Browner, Joey 7 103 14.7 31 1 3T/2T 1992 Molfillian, Audray 8 157 19.6 61t 2 11T/10T 1994 Parker, Anthony 4 99 24.8 44t 2 21T/12T 1995 Browner, Joey 5 70 14.0 34 0 16T/9T 1996 Holt, Issiac 8 54 6.8 27 0 23T/16T 1997 Washington, D. 4 71 71.8 27 0 23T/16T 1998 Browner, Joey 5 70 14.0 34 0 16T/9T 1999 Griffith, Robert 2 28 14.0 14 0 65T/34T 1990 Wong, Kailee 2 28 14.0 14 0 65T/34T 1990 Sinth, Dwight 4 112 28.0 31 1 23T/11T 2001	1965			118			1	
1966							1	
1969 Bryant, Bobby 8 97 12.1 56 0 2T	1967		5	98	19.6	40	1	13T
1969 Bryant, Bobby 8 97 12.1 56 0 2T	1968	Krause, Paul	7	82	11.7	29	0	7T
1971 West, Charlie 7 236 33.7 89 0 67/3 1972 Krause, Paul 6 109 181 35 2 77/37 1973 Bryant, Bobby 7 105 15.0 46 1 3/1 1974 Wright, Nate 6 91 15.2 44 0 97/47 1975 Krause, Paul 10 201 20.1 81 0 2/1 1976 Wright, Nate 7 47 6.6 21 0 67/47 1977 Bryant, Bobby 4 44 11.0 41 0 297/157 1978 Bryant, Bobby 7 69 9.9 23 0 67/47 1978 Bryant, Bobby 7 69 9.9 23 0 67/47 1979 Hannon, Tommy 4 85 21.3 52 0 327/37 1980 Turner, John 6 22 3.7 13 0 37/47 1981 Hannon, Tommy 4 28 7.0 28 0 327/201 1982 Teal, Willie 4 23 5.8 15 0 327/201 1983 Turner, John 6 37 6.7 22 0 157/81 1984 Bess, Rufus 3 7 2.4 7 0 537/241 1985 Turner, John 5 62 12.4 25 0 217/101 1986 Holt, Issiac 8 54 6.8 27 0 217/101 1988 Ee, Carl 8 118 14.8 58t 2 27/27 1990 Browner, Joey 6 6.7 11.2 23 0 217/21 1991 Browner, Joey 5 70 14.0 34 0 16/79 1992 McMillian, Audray 8 157 19.6 61t 2 217/121 1993 Glenn, Vencie 5 49 9.8 23 0 217/121 1994 Drams, Orlando 5 57 11.4 34 0 16/79 1995 Glenn, Wencie 5 49 9.8 23 0 217/127 1996 Thomas, Orlando 5 57 11.4 34 0 11/67 1997 Washington, D 4 71 17.8 27 0 237/161 1997 Washington, D 4 71 17.8 27 0 237/161 1998 Growner, Joey 7 242 34.6 79t 3 51/27 2001 Wong, Kailee 2 28 14.0 14 0 657/341 1997 Washington, D 4 71 17.8 27 0 237/161 1998 Browner, Orlando 5 57 11.4 34 0 11/67 2004 Winfield, Antoine 2 28 14.0 14 0 657/341 2005 Sharper, Darren 4 61 5.5 4 0 72/737 2006 Smith, Dwight 4 112 28.0 38t 1 237/111 2007 Smith, Dwight 4 112 28.0 38t	1969	Bryant, Bobby	8	97	12.1	56	0	2T
1972 Krause, Paul	1970	Sharockman, Ed	7	132	18.8	43	1	5T/2T
1973 Bryant, Bobby 7 105 15.0 46 1 3/1 1974 Wright, Nate 6 91 15.2 44 0 9T/AT 1975 Krause, Paul 10 2011 20.1 81 0 2/1 1976 Wright, Nate 7 47 6.6 21 0 6T/AT 1977 Bryant, Bobby 7 69 9.9 23 0 6T/AT 1978 Bryant, Bobby 7 69 9.9 23 0 6T/AT 1979 Hannon, Tommy 4 85 21.3 52 0 32T/AT 1980 Turner, John 6 22 3.7 13 0 13T/AT 1981 Hannon, Tommy 4 28 7.0 28 0 32T/20T 1982 Teal, Willie 4 15 3.8 13 0 9T/AT 1983 Turner, John 6 37 6.7 22 0 5T/AT 1983 Turner, John 6 37 6.7 22 0 5T/AT 1984 Bess, Rufus 3 7 2.4 7 0 53T/24T 1985 Turner, John 5 62 12.4 25 0 2T/T/DT 1986 Holt, Issiac 8 54 6.8 27 0 5T/AT 1987 Browner, Joey 5 70 14.0 34 0 16T/9T 1998 Browner, Joey 5 97 19.4 45 0 8T/ST 1999 Browner, Joey 5 97 19.4 45 0 8T/ST 1990 Browner, Joey 5 97 19.4 45 0 8T/ST 1991 Browner, Joey 5 97 19.4 45 0 8T/ST 1992 McMillian, Waldray 8 157 19.6 61t 2 17/1 1993 Glenn, Vencie 5 49 9.8 23 0 21T/12T 1994 Browner, Joey 5 97 19.4 45 0 8T/ST 1995 Thomas, Orlando 9 108 12.0 45t 1 1/1 1996 Thomas, Orlando 5 57 11.4 34 0 117/6T 1997 Washington, D 4 71 77 8 27 0 23T/AT 1998 Giffith, Robert 2 25 12.5 14 0 23T/AT 2001 Biekert, Greg 4 26 6.5 20 0 21T/12T 2002 Biekert, Greg 4 26 6.5 20 0 21T/12T 2003 Bussell, Brian 9 185 20.6 50 0 117/17T 2004 Winfield, Antoine 4 33 8.3 26 1 181/7T 2005 Sharper, Darren 4 61 15.3 41 1 23T/11T 2006 Smith, Dwight 4 112 28.0 30 1 23T/11T 2007 Smith, Dwight 4 112 28.0 30 1 23T/11T 2008 Leeke Ben 2 29 14.5 28 0 31T/		West, Charlie	7	236	33.7	89	0	6T/3
1975 Wright, Nate 6 91 15.2 44 0 9T/4T 1976 Wright, Nate 7 47 6.6 21 0 6T/4T 1977 Bryant, Bobby 4 44 11.0 41 0 29T/15T 1978 Bryant, Bobby 7 69 9.9 23 0 6T/4T 1979 Hannon, Tommy 4 85 21.3 52 0 32T/13T 1980 Turner, John 6 22 3.7 13 0 3T/15T 1981 Hannon, Tommy 4 28 7.0 28 0 32T/20T 1982 Teal, Willie 4 23 5.8 15 0 32T/20T 1982 Teal, Willie 4 23 5.8 15 0 32T/20T 1983 Turner, John 6 37 6.7 22 0 15T/8T 1984 Bess, Rufus 3 7 2.4 7 0 53T/24T 1985 Turner, John 5 62 12.4 25 0 21T/10T 1986 Holt, Issiac 8 54 6.8 27 0 51T/41T 1987 Browner, Joey 6 67 11.2 23 0 21T/2T 1988 Browner, Joey 6 67 11.2 23 0 21T/2T 1991 Browner, Joey 5 70 14.0 34 0 16T/9T 1992 McMillian, Audray 8 157 19.6 61t 2 11T/10T 1993 Browner, Joey 5 97 14.0 34 0 16T/9T 1994 Parker, Anthony 4 99 24.8 44t 2 21T/12T 1995 Glenn, Vencie 4 55 13.8 32 0 21T/17T 1996 Thomas, Orlando 5 57 11.4 34 0 11T/6T 1997 Washington, D. 4 71 17.8 27 0 23T/16T 1998 Growner, Joey 5 70 14.0 34 0 16T/9T 1999 Griffith, Robert 2 28 14.0 14 0 65T/34T 1991 Tale, Robert 2 28 14.0 14 0 65T/34T 1992 McMillin, Audray 7 242 34.6 79t 3 51/2T 2002 Bickert, Greg 4 26 6.5 20 0 22T/13T 2004 Winfield, Antoine 2 28 14.5 41 0 11T/17 2007 Smith, Dwight 4 112 28.0 38t 1 23T/11T 2008 Lee, Ben 2 29 14.5 28 0 31T/15T 2008 Lee, Ben 2 29 14.5 28 0 31T/15T 2008 Lee, Ben 2 29 14.5 28 0 31T/15T 2008 Lee, Lee, Ben 2 29 14.5 28 0 31T/15T 2008 Lee, Lee, Ben 2 29 14.5 28 0 31T/15T 2008 Lee, Lee, Ben 2 29 1	1972	Krause, Paul		109	18.1	35	2	7T/3T
1976 Krause, Paul 10 201 20.1 81 0 2/1 1976 Wright, Nate 7 47 6.6 21 0 671/41 1978 Bryant, Bobby 4 44 11.0 41 0 291/157 1978 Bryant, Bobby 7 69 9.9 23 0 671/41 1979 Bryant, Bobby 7 69 9.9 23 0 671/41 1979 Hannon, Tommy 4 85 21.3 52 0 3271/31 1980 Turner, John 6 22 3.7 13 0 1371/41 1981 Hannon, Tommy 4 28 7.0 28 0 3272/01 1981 Hannon, Tommy 4 28 7.0 28 0 3272/01 1982 Teal, Willie 4 23 5.8 15 0 3271/201 1982 Teal, Willie 4 15 3.8 13 0 971/41 1983 Turner, John 6 37 6.7 22 0 157/81 1984 Bess, Rufus 3 7 2.4 7 0 5371/241 1985 Turner, John 5 62 12.4 25 0 2171/101 1986 Holt, Issiac 8 54 6.8 27 0 5371/41 1987 Browner, Joey 5 70 14.0 34 0 1671/91 1988 Lee, Carl 8 118 14.8 58t 2 217/21 1989 Browner, Joey 5 97 19.4 45 0 871/51 1991 Browner, Joey 5 97 19.4 45 0 871/51 1992 McMillian, Audray 8 157 19.6 61t 2 171/12 1993 Glenn, Vencie 4 55 13.8 32 0 2171/21 1994 Browner, Joey 5 70 14.0 34 0 1671/91 1995 Thomas, Orlando 9 108 12.0 45t 1 1/1 1996 Thomas, Orlando 5 57 11.4 34 0 1871/21 1997 Washington, D 4 71 78 27 0 2371/61 1998 Browner, Joey 5 70 14.4 34 0 171/61 1999 Thomas, Orlando 5 57 11.4 34 0 171/61 1990 Browner, Joey 5 70 14.4 34 0 171/61 1991 Winshington, D 4 71 78 27 0 2371/61 1992 Mashington, D 4 71 78 27 0 2371/61 1993 Glenn, Vencie 2 28 14.0 14 0 657/341 2000 Winfield, Antoine 2 28 12.5 4 0 7217/37 2001 Giffith, Robert 2 2 6.0 12 0 657/341 2002 Biekert, Greg 4 26 6.5 20 0 2271/11 2003 Russell, Brian 9 185	1973	Bryant, Bobby	7	105	15.0		1	3/1
1976 Wright, Nate 7		Wright, Nate			15.2			
1977 Bryant, Bobby 4 44 11.0 41 0 29T/15T 1978 Bryant, Bobby 7 69 9.9 23 0 671/4T 1979 Hannon, Tommy 4 85 21.3 52 0 32T/13T Wright, Nate 4 44 11.0 32 0 32T/13T 1980 Turner, John 6 22 3.7 13 0 13T/4T 1981 Hannon, Tommy 4 28 7.0 28 0 32T/20T Teal, Willie 4 23 5.8 15 0 32T/20T 1982 Teal, Willie 4 15 3.8 13 0 9T/18T 1983 Turner, John 6 37 6.7 22 0 15T/8T 1984 Bess, Rufus 3 7 2.4 7 0 53T/8T 1985 Turner, John 5 62 12.4 25 0 21T/10T 1986 Holt, Issiac 8 54 6.8 27 0 51T/8T 1987 Browner, Joey 6 67 11.2 23 0 2T/2T 1988 Lee, Carl 8 118 14.8 58t 2 2T/2T 1989 Browner, Joey 5 70 14.0 34 0 161/9T 1990 Browner, Joey 5 97 19.4 45 0 817/5T 1991 Browner, Joey 5 70 14.0 34 0 161/9T 1992 McMillian, Audray 8 157 19.6 61t 2 117/12 1993 Glenn, Vencie 4 55 13.8 32 0 21T/2T 1994 Browner, Joey 5 70 14.0 34 0 161/9T 1995 Thomas, Orlando 9 108 12.0 45t 1 1/1 1996 Thomas, Orlando 5 57 11.4 34 0 117/6T 1997 Washington, D. 4 77 17.8 27 0 23T/6T 1998 Glenn, Vencie 2 28 14.0 14 0 65T/34T 1999 Giffth, Robert 2 12 6.0 12 0 72T/3T 2002 Bickert, Greg 4 26 6.5 20 0 22T/1T 2003 Russell, Brian 9 185 20.6 50 0 171/1T 2004 Minfield, Antoine 3 89 29.7 56 0 48T/23T 2005 Sharper, Darren 9 276 30.7 921 2 31/11 2004 Winfield, Antoine 4 33 8.2 0 21T/17 2007 Smith, Dwight 4 112 28.0 93t 1 23T/11T 2008 Lee, Ben 2 29 14.5 28 0 31T/15T 2008 Lee, Ben 2 29 14.5 28 0 31T/15T 2008 Lee, Ben 2 27 14.5 28 0 31T/15T 2009 Winfield, Antoine 2 5 5.5 4 0 31T/15T								
1978 Bryant, Bobby 7 69 9.9 23 0 61/4T 1979 Hannon, Tommy 4 85 21.3 52 0 32T/13T 1980 Turner, John 6 22 3.7 13 0 13T/4T 1981 Hannon, Tommy 4 28 7.0 28 0 32T/20T 1981 Hannon, Tommy 4 28 7.0 28 0 32T/20T 1982 Teal, Willie 4 23 5.8 15 0 32T/20T 1983 Turner, John 6 37 6.7 22 0 15T/8T 1984 Bess, Rufus 3 7 2.4 7 0 53T/24T 1985 Turner, John 5 62 12.4 25 0 21T/10T 1986 Holt, Issiac 8 54 6.8 27 0 53T/4T 1986 Holt, Issiac 8 54 6.8 27 0 51T/4T 1986 Holt, Issiac 8 54 6.8 27 0 5T/4T 1988 Lee, Carl 8 118 14.8 58t 2 2T/2T 1988 Lee, Carl 8 118 14.8 58t 2 2T/2T 1989 Browner, Joey 5 70 14.0 34 0 16T/9T 1990 Browner, Joey 5 97 19.4 45 0 8T/5T 1991 Browner, Joey 5 97 19.4 45 0 8T/5T 1992 McMillian, Audray 8 157 19.6 61t 2 11/1 1994 Parker, Anthony 4 99 24.8 44t 2 21T/12T 1995 Thomas, Orlando 5 57 11.4 34 0 117/6T 1996 Thomas, Orlando 5 57 11.4 34 0 117/6T 1997 Washington, D 4 71 71 73 27 0 23T/3T 1998 Hitchcock, Jimmy 7 242 346 79t 3 51/2T 2000 Bickert, Greg 4 26 6.5 20 0 217/13T 2001 Griffith, Robert 2 25 12.5 14 0 721/3T 2002 Bickert, Greg 4 26 6.5 20 0 217/13T 2004 Winfield, Antoine 3 89 29.7 56 0 817/73T 2007 Smith, Dwight 4 81 20.3 47 0 1817/75 2008 Lee, Ben 2 29 14.5 28 0 3117/15T 2008 Lee, Ben 2 29 14.5 28 0 3117/15T 2008 Lee, Lee, Ben 2 29 14.5 28 0 3117/15T 2008 Lee, Lee, Ben 2 29 14.5 28 0 3117/15T 2009 Holt, Androine 2 5 5 5 0 0 317/15T 2000 Holt, Androine 2 5 5 5 0 0 317/15T 2001 Lee, Lee, Ben 2 29 14.5								
1979								
Wright, Nate 4 44 11.0 32 0 32T/13T								
1980 Tumer, John 6 22 3.7 13 0 13T/4T	1979							
1981 Hannon, Tommy								
Teal, Willie								
1982 Teal, Willie 4 15 3.8 13 0 91/4T 1983 Turner, John 6 37 6.7 22 0 157/8T 1984 Bess, Rufus 3 7 2.4 7 0 537/24T 1985 Turner, John 5 62 12.4 25 0 217/10T 1986 Holt, Issiac 8 54 6.8 27 0 517/4T 1987 Browner, Joey 6 67 11.2 23 0 217/2T 1988 Lee, Carl 8 118 14.8 58t 2 271/2T 1989 Browner, Joey 5 70 14.0 34 0 167/9T 1990 Browner, Joey 7 103 14.7 31 37/2T 1991 Browner, Joey 7 103 14.7 31 37/2T 1992 McMillian, Audray 8 157 19.6	1981							
1983 Tumer, John 6 37 6.7 22 0 157/8T 1984 Bess, Rufus 3 7 2.4 7 0 537/24T 1985 Tumer, John 5 62 12.4 25 0 217/10T 1986 Holt, Issiac 8 54 6.8 27 0 517/11 1987 Browner, Joey 6 67 11.2 23 0 217/21 1988 Lee, Carl 8 118 14.8 58t 2 21/27 1989 Browner, Joey 7 103 14.7 31 1 37/21 1990 Browner, Joey 7 103 14.7 31 1 37/21 1991 Browner, Joey 7 103 14.7 31 1 37/21 1992 McMillian, Audray 8 157 19.6 61t 2 117/11 1993 Glenn, Vencie 4 <t< td=""><td>4000</td><td></td><td></td><td></td><td></td><td></td><td></td><td></td></t<>	4000							
Swain, John 6								
1984 Bess, Rufus 3 7 2.4 7 0 537/24T 1986 Holt, Issiac 8 54 6.8 27 0 517/4T 1987 Browner, Joey 6 67 11.2 23 0 217/2T 1988 Lee, Carl 8 118 14.8 58t 2 27/2T 1989 Browner, Joey 5 70 14.0 34 0 167/9T 1990 Browner, Joey 7 103 14.7 31 1 31/2T 1991 Browner, Joey 7 103 14.7 31 1 31/2T 1992 McMillian, Audray 8 157 19.6 61t 2 17/1 1993 Brer, Anthony 4 99 24.8 43 0 117/6T 1994 Parker, Anthony 4 99 24.8 44 2 217/12T 1995 Thomas, Orlando 9	1963						-	
1985 Turner, John 5 62 12.4 25 0 21T/10T 1986 Holt, Issiac 8 54 6.8 27 0 5T/17 1987 Browner, Joey 6 67 11.2 23 0 2T/2T 1988 Lee, Carl 8 118 14.8 58t 2 2T/2T 1989 Browner, Joey 5 70 14.0 34 0 167/9T 1992 McMillian, Audray 8 157 19.6 61t 2 117/12T 1993 Glenn, Vencie 5 49 9.8 23 0 147/6T 1994 Parker, Anthony 4 99 24.8 44t 2 117/12T 1995 Thomas, Orlando 5 57 11.4 34 0 1117/6T 1995 Thomas, Orlando 5 57 11.4 34 0 1117/6T 1995 Thomas, Orlando <td< td=""><td>1004</td><td></td><td></td><td></td><td></td><td></td><td></td><td></td></td<>	1004							
1986								
1987 Browner, Joey 6 67 11.2 23 0 21/2T 1988 Lee, Carl 8 118 14.8 58t 2 27/2T 1989 Browner, Joey 7 103 14.7 31 1 31/2T 1991 Browner, Joey 7 103 14.7 31 1 31/2T 1992 McMillian, Audray 8 157 19.6 61t 2 17/1 1993 Glenn, Vencie 5 49 98 23 0 147/6T 1994 Parker, Anthony 4 99 24.8 44t 2 217/12T 1995 Thomas, Orlando 9 108 12.0 45t 1 1/1 1996 Thomas, Orlando 9 108 12.0 45t 1 1/1 1997 Washington, D. 4 71 17.8 27 0 237/16T 1998 Hiltchcock, Jimmy								
1988 Lee, Carl 8 118 14.8 58t 2 217/2T 1989 Browner, Joey 7 70 14.0 34 0 167/9T 1990 Browner, Joey 7 103 14.7 31 1 37/2T 1991 Browner, Joey 5 97 19.4 45 0 81/5T 1992 McMillian, Audray 8 157 19.6 61t 2 117/12T 1993 Glenn, Vencie 4 55 13.8 32 0 147/6T 1994 Parker, Anthony 4 99 24.8 44t 2 217/12T 1995 Thomas, Orlando 9 108 12.0 45t 1 1/11 1996 Thomas, Orlando 5 57 11.4 43 1 11/12 1997 Washington, D. 4 71 17.8 27 0 237/16T 1998 Hitchcock, Jimmy								
1989 Browner, Joey 5 70 14.0 34 0 167/9T 1990 Browner, Joey 7 103 14.7 31 31/2T 1991 Browner, Joey 5 97 19.4 45 0 81/5T 1992 McMillian, Audray 8 157 19.6 61t 2 117/1 1993 McMillian, Audray 4 99 24.8 44t 2 217/12T 1994 Parker, Anthony 4 99 24.8 44t 2 217/12T 1995 "Thomas, Orlando 9 108 12.0 45t 1 1/1 1996 Thomas, Orlando 9 108 2 45t 1 1/1 1997 Washington, D. 4 71 17.8 27 0 237/16T 1998 Hitchcock, Jimmy 7 242 34.6 79t 3 517/2T 2000 Wong, Kailee 2								
1990 Browner, Joey 7 103 14,7 31 1 31/2T 1991 Browner, Joey 7 97 19,4 45 0 87/51 1992 McMillian, Audray 8 157 19,6 61t 2 117/1 1993 Glenn, Vencie 5 49 9,8 23 0 147/6T 1994 Parker, Anthony 4 99 24.8 44t 2 217/12T 1995 Thomas, Orlando 9 108 12.0 45t 1 1/1 1996 Thomas, Orlando 5 57 11.4 34 0 11761 1997 Washington, D. 4 71 17.8 27 0 237/16T 1998 Hitchcock, Jimmy 7 242 34.6 79t 3 51/2T 1999 Griffith, Robert 2 28 14.0 14 0 657/34T 2000 Wong, Kailee							_	
1991 Browner, Joe'y 5 97 19.4 45 0 81/5T 1992 McMillian, Audray 8 157 19.6 61t 2 17/11 1993 Glenn, Vencie 5 49 9.8 23 0 147/6T 1994 Parker, Anthony 4 99 24.8 44t 2 217/12T 1995 Thomas, Orlando 9 108 12.0 45t 1 1/1 1996 Thomas, Orlando 5 57 11.4 34 0 117/6T 1997 Washington, D 4 71 17.8 27 0 237/6T 1998 Hitchcock, Jimmy 7 242 34.6 79t 3 57/2T 1998 Hitchcock, Jimmy 7 242 34.6 79t 3 57/2T 1998 Griffith, Robert 2 28 14.0 14 0 657/34T 2000 Wong, Kailee 2 28 14.0 14 0 657/34T 2010 Griffith, Robert 2 12 6.0 12 0 657/34T 2010 Griffith, Robert 2 25 12.5 14 0 727/37T 2020 Bickert, Greg 4 26 6.5 20 0 227/117T 2031 Russell, Brian 9 185 20.6 50 0 17/17T 2040 Winfield, Antoine 3 89 29.7 56 0 487/23T 2040 Smith, Dwight 4 81 20.3 47 0 1817/7T 2071 Smith, Dwight 4 112 28.0 93t 1 237/11T 2081 Lepte, Ben 2 29 14.5 28 0 317/15T 2082 Lepte, Ben 2 29 14.5 28 0 317/15T 2083 Lepte, Ben 2 29 14.5 28 0 317/15T 2084 Winfield, Antoine 2 5 2.5 4 0 317/15T 2085 Lepte, Ben 2 29 14.5 28 0 317/15T 2086 Winfield, Antoine 2 5 2.5 4 0 317/15T 2087 Winfield, Antoine 2 5 2.5 4 0 317/15T 2088 Lepte, Ben 2 29 14.5 28 0 317/15T 2098 Winfield, Antoine 2 5 2.5 4 0 317/15T 2098 Winfield, Antoine 2 5 2.5 4 0 317/15T 2099 Winfield, Antoine 2 5 2.5 4 0 317/15T 2001 Winfield, Antoine 2 5 2.5 4 0 317/15T 2002 Winfield, Antoine 2 5 2.5 4 0 317/15T 2003 Winfield, Antoine 2 5 2.5 4 0 317/15T 2004 Winfield, Antoine 2 5 2.5 4 0 317/15T 2005 Winfield, Antoine 2 5 2.5 4								
1992 McMillian, Audray 8 157 19.6 61t 2 17/1 1993 Glenn, Vencie 5 49 9.8 23 0 147/67 1994 Parker, Anthony 4 99 24.8 44t 2 217/12T 1995 Thomas, Orlando 9 108 12.0 451 1/1 1996 Thomas, Orlando 5 57 11.4 34 0 117/6T 1997 Washington, D. 4 71 17.8 27 0 237/16T 1998 Hitchcock, Jimmy 7 242 34.6 79t 3 57/2T 1999 Griffith, Robert 2 126 0 0 0 43/21 2000 Wong, Kallee 2 28 14.0 14 0 657/34T 2001 Griffith, Robert 2 25 12.5 14 0 727/37T 202 Bikert, Greg 4								
1993 Glenn, Vencie 5 49 9.8 23 0 147/6T 1994 Parker, Anthony 4 99 24.8 44t 2 217/12T 1995 Thomas, Orlando 9 108 12.0 45t 1 1/1 1996 Thomas, Orlando 5 57 11.4 34 0 117/6T 1997 Washington, D. 4 71 17.8 27 0 237/16T 1998 Hitchcock, Jimmy 7 242 34.6 79t 3 51/27 2000 Wong, Kailee 2 28 14.0 14 0 657/34T 2001 Griffith, Robert 2 12 6.0 12 0 657/34T 2002 Bickert, Greg 4 26 6.5 20 0 227/13T 2003 Russell, Brian 9 185 20.6 50 0 117/17 2004 Winfield, Antoine				157			2	
1994 Parker, Anthony 4 99 24.8 44t 2 2171/2T								
1995 "Thomas, Orlando" 9 108 12.0 45t 1 1/1 1996 Thomas, Orlando 9 108 12.0 45t 1 1/1 1997 Washington, D. 4 7/1 17.8 27 0 237/16T 1998 Hitchcock, Jimmy 7 242 34.6 79t 3 51/27 2000 Wong, Kailee 2 28 14.0 14 0 657/34T 2001 Griffith, Robert 2 25 12.5 14.0 0 727/37T 2002 Bickert, Greg 4 26 6.5 20 0 277/37T 2003 Russell, Brian 9 185 20.6 50 0 117/17 2004 Winfield, Antoine 3 89 29.7 56 0 487/23T 2005 Sharper, Darren 9 185 20.6 50 0 117/17 2005 Sharper, Darre	1994			99	24.8	44t	2	21T/12T
1996 Thomas, Orlando 5 57 11.4 34 0 117/6T 1997 Washington, D. 4 71 17.8 27 0 237/16T 1998 Hitchock, Jimmy 7 242 34.6 79t 3 57/2T 1999 Griffith, Robert 3 0 0.0 0 0 43/21 2000 Wong, Kailee 2 28 14.0 14 0 657/34T 2001 Griffith, Robert 2 25 12.5 14 0 727/37T 2001 Griffith, Robert 2 25 12.5 14 0 727/37T 2001 Griffith, Robert 2 -7 -3.5 2 0 727/37T 2002 Biskert, Greg 4 26 6.5 20 0 227/11T 2003 Russell, Brian 9 185 20.6 50 0 17/17 2004 Sharper, Darren		Glenn, Vencie	4	55	13.8	32	0	21T/12T
1997 Washington, D. 4 71 17.8 27 0 23T/16T 1998 Hitchcock, Jimmy 7 242 34.6 79t 3 5T/2T 1999 Griffith, Robert 3 0 0.0 0 0 43/21 2000 Wong, Kaliee 2 28 14.0 14 0 65T/34T 2001 Griffith, Robert 2 25 12.5 14 0 72T/37T *Kelly, Eric 2 -7 -3.5 2 0 72T/37T 2002 Bickert, Greg 4 26 6.5 20 0 22T/11T 2003 Russell, Brian 9 185 20.6 50 0 2T/13T 2004 Winfield, Antoine 3 89 29.7 56 0 478/23T 2005 Sharper, Darren 4 81 20.3 47 0 181/71 2005 Smith, Dwight 4	1995	*Thomas, Orlando	9	108	12.0	45t	1	1/1
1998 Hitchcock, Jimmy 7 242 34.6 79t 3 5T/ZT 1999 Griffith, Robert 3 0 0 0 0 43/21 2000 Wong, Kallee 2 28 14.0 14 0 65T/34T 2001 Tate, Robert 2 12 6.0 12 0 65T/34T 2001 Griffith, Robert 2 2.5 12.5 14 0 72T/37T 2002 Biekert, Greg 4 26 6.5 20 0 22T/11T 2003 Bussell, Brian 9 185 20.6 50 0 17T/11T 2004 Winfield, Antoine 3 89 2.9.7 56 0 48T/23T 2005 Sharper, Darren 9 276 30.7 92t 30.1 18T/7T 2006 Smith, Dwight 4 81 20.3 47 0 18T/7T 2007 Smith, Dwight	1996	Thomas, Orlando	5	57	11.4	34	0	11T/6T
1999 Griffith, Robert 3 0 0.0 0 0 43/21 2000 Wong, Kailee 2 28 14.0 14 0 65T/34T 2001 Tate, Robert 2 12 6.0 12 0 65T/34T 2001 Griffith, Robert 2 25 12.5 14 0 72T/37T 2002 Bickert, Greg 4 26 6.5 20 0 22T/11T 2003 Russell, Brian 9 185 20.6 50 0 21T/11T 2004 Winfield, Antoine 3 89 29.7 56 0 48T/23T 2005 Sharper, Darren 9 276 30.7 92t 2 3/1 2005 Sharper, Darren 4 81 20.3 47 0 18T/7T 2007 Smith, Dwight 4 81 20.3 32 1 18T/7T 2007 Smith, Dwight <	1997	Washington, D.		71	17.8			23T/16T
2000 Wong, Kailee		Hitchcock, Jimmy		242	34.6			
Tate, Robert 2 12 6.0 12 0 651/34T								
2001 Griffith, Robert 2 25 12.5 14 0 72T/37T	2000							
Nelly, Eric 2								
2002 Blekert, Greg 4 26 6.5 20 0 22T/11T 2003 Russell, Brian 9 185 20.6 50 0 17/17 2004 Winfeld, Antoine 3 89 29.7 56 0 48T/23T 2005 Sharper, Darren 9 276 30.7 92t 2 3/1 2006 Smith, Dwight 4 81 20.3 47 0 18T/7T Sharper, Darren 4 10 2.5 10 0 18T/7T 2007 Smith, Dwight 4 112 28.0 93t 1 23T/11T 2007 Smith, Dwight 4 112 28.0 93t 1 23T/11T 2008 Leber, Ben 2 29 14.5 28 0 31T/15T 2008 Leber, Ben 2 29 14.5 28 0 31T/15T 2007 Minfledd, Antoine 2	2001							
2003 Russell, Brian 9 185 20.6 50 0 17/1T 2004 Winfield, Antoine 3 89 29.7 56 0 487/23T 2005 Sharper, Darren 9 276 30.7 92t 2 3/1 2006 Smith, Dwight 4 81 20.3 47 0 1817/T Sharper, Darren 4 10 2.5 10 0 1817/T 2007 Smith, Dwight 4 112 28.0 93t 1 237/11T 2007 Smith, Dwight 4 112 28.0 93t 1 237/11T 2007 Smith, Dwight 4 112 28.0 93t 1 237/11T 2008 Leber, Ben 2 29 14.5 28 0 317/15T 2008 Leber, Ben 2 29 14.5 24 0 317/15T 2007 Winfledd, Antoine 2								
2004 Winfield, Antoine 3 88 29.7 56 0 48T/23T							-	
2005 Sharper, Darren 9 276 30.7 92t 2 3/1 2006 Smith, Dwight 4 81 20.3 47 0 187/77 Winfield, Antoine 4 33 8.3 26 1 1817/71 Sharper, Darren 4 10 2.5 10 0 1817/71 2007 Smith, Dwight 4 112 28.0 93t 1 237/117 2008 Leber, Ben 4 61 15.3 41 1 237/117 2008 Leber, Ben 2 29 14.5 28 0 317/15T 3app, Benny 2 13 6.5 14 0 317/15T Winfield, Antoine 2 5 2.5 4 0 317/15T Williams, Madleu 2 -1 -0.5 0 0 317/15T								
2006 Smith, Dwight 4 81 20.3 47 0 1817/T								
Winfield, Antoine								
Sharper, Darren 4 10 2.5 10 0 187/7T	2000							
2007 Smith, Dwight 4 112 28.0 93t 1 237/11T Sharper, Darren 4 61 15.3 41 1 237/11T 2008 Leber, Ben 2 29 14.5 28 0 317/15T Sapp, Benny 2 13 6.5 14 0 317/15T Williams, Madieu 2 5 2.5 4 0 317/15T Williams, Madieu 2 -1 -0.5 0 0 317/15T								
Sharper, Darren 4 61 15.3 41 1 23T/11T	2007							
2008 Leber, Ben 2 29 14.5 28 0 317/15T Sapp, Benny 2 13 6.5 14 0 317/15T Winfield, Antoine 2 5 2.5 4 0 317/15T Williams, Madieu 2 -1 -0.5 0 0 317/15T	2001							
Sapp, Benny 2 13 6.5 14 0 31T/15T Winfield, Antoine 2 5 2.5 4 0 31T/15T Williams, Madieu 2 -1 -0.5 0 0 31T/15T	2008							
Winfield, Antoine 2 5 2.5 4 0 31T/15T Williams, Madieu 2 -1 -0.5 0 0 31T/15T	2000							
Williams, Madieu 2 -1 -0.5 0 0 31T/15T								
	2009							

TACKLES (DEFENSIVE ONLY)

IACI	(TEQ (DELENSIV			
Year	Player	Solo	Assists	Total
1961	*Hawkins, Rip	100	26	126
1962	Hawkins, Rip	74	16	90
1963	Hawkins, Rip	94	20	114
1964	Hawkins, Rip	61	38	99
1965	Vargo, Larry	78	10	88
1966	Warwick, Lonnie	66	26	92
1967	Warwick, Lonnie	90	23	113
1968	Page, Alan	66	30	96
1969	Warwick, Lonnie	70	6	76
1970	Warwick, Lonnie	60	11	71
1971	Hilgenberg, Wally	87	23	110
1972	Page, Alan	99	33	132
1973	Siemon, Jeff	112	43	155
1974	Siemon, Jeff	105	46	151
1975	Page, Alan	82	40	122
1976	Siemon, Jeff	120	41	161
1977	McNeill, Fred	92	44	136
1978	Siemon, Jeff	170	59	229
1979	Blair, Matt	132	37	169
1980	Studwell, Scott	151	54	205
1981	Studwell, Scott	156	74	230
1982	Studwell, Scott	85	37	122
1983	Studwell, Scott	132	83	215
1984	Studwell, Scott	142	71	213
1985	Studwell, Scott	107	97	204
1986	Browner, Joey	98	41	139
1987	Solomon, Jesse	92	29	121
	Browner, Joev	87	34	121
1988	Studwell, Scott	81	45	126
1989	Studwell, Scott	101	71	172
1990	Merriweather, Mike	99	54	153
1991	Merriweather, Mike	101	88	189
1992	Del Rio, Jack	110	39	149
1993	Del Rio, Jack	108	61	169
1994	Del Rio, Jack	118	67	185
1995	McDaniel, Ed	96	40	136
1996	Brady, Jeff	89	57	146
1997	McDaniel, Ed	77	58	135
1998	McDaniel, Ed	100	55	155
1999	McDaniel, Ed	110	56	166
2000		94	40	134
2000	Wong, Kailee	90	40 26	116
	Wong, Kailee			
2002	Biekert, Greg	72	75	147
2003	Chavous, Corey	86	22	108
2004	Henderson, E.J.	92	43	125
2005	Cowart, Sam	70	34	104
2006	Henderson, E.J.	95	47	142
2007	Henderson, E.J.	117	38	155
2008	Greenway, Chad	103	47	150
2009	Greenway, Chad	88	39	127

SACKS

0	110					
Year	Player	Sacks	Year	Player	Sacks	_
1961	Marshall, Jim	6.0	1985	*Millard, Keith	11.0	
1962	Marshall, Jim	9.0	1986	Millard, Keith	10.5	
1963	Hultz, Don	10.5	1987	Doleman, Chris	11.0	
	Marshall, Jim	10.5	1988	Millard, Keith	8.0	
1964	Marshall, Jim	11.5		Doleman, Chris	8.0	
1965	Marshall, Jim	7.5	1989	Doleman, Chris	21.0	
1966	Marshall, Jim	7.0	1990	Doleman, Chris	11.0	
1967	*Page, Alan	8.5	1991	Randle, John	9.5	
1968	Page, Alan	11.0	1992	Doleman, Chris	14.5	
1969	Eller, Carl	15.0	1993	Doleman, Chris	12.5	
1970	Eller, Carl	13.0		Randle, John	12.5	
1971	Page, Alan	9.0	1994	Randle, John	13.5	
1972	Eller, Carl	7.0	1995	Randle, John	10.5	
1973	Eller, Carl	11.0	1996	Randle, John	11.5	
1974	Page, Alan	11.0	1997	Randle, John	15.5	
1975	Page, Alan	13.0	1998	Randle, John	10.5	
1976	Page, Alan	18.0	1999	Randle, John	10.0	
1977	Eller, Carl	15.0	2000	Randle, John	8.0	
1978	Mullaney, Mark	9.0	2001	Hovan, Chris	6.0	
1979	Mullaney, Mark	8.0	2002	Johnstone, Lance	7.0	
1980	*Martin, Doug	5.0	2003	*Williams, Kevin	10.5	
	Mullaney, Mark	5.0	2004	Williams, Kevin	11.5	
	Sutherland, Doug	5.0	2005	Johnstone, Lance	7.5	
1981	Blair, Matt	6.0	2006	Scott, Darrion	5.5	
	Holloway, Randy	6.0	2007	Edwards, Ray	5.0	
	Martin, Doug	6.0		Leber, Ben	5.0	
1982	Martin, Doug	10.5		Udeze, Kenechi	5.0	
1983	Martin, Doug	12.0	2008	Allen, Jared	14.5	
1984	Holloway, Randy	5.0	2009	Allen, Jared	14.5	
	Johnson, Charlie	5.0				

*rookie

RECORDS

VIKINGS INDIVIDUAL RECORDS

1961-77 - 14 games; 1978-2009 - 16 games

Note: The 1982 regular season was reduced to nine games and the 1987 season to 15 games due to players' strike

COACHES

Games

- 259 Bud Grant, 1967-83, 85
- 159 Dennis Green, 1992-01 95 Jerry Burns, 1986-91

Wins

- 158 Bud Grant, 1967-83, 85
- 97 Dennis Green, 1992-01
- 52 Jerry Burns, 1986-91
- Consecutive Wins
 - 13 Bud Grant, 1974-75
 - 12 Bud Grant, 1969
 - 10 Dennis Green, 1999-00 9 Bud Grant, 1973
 - 9 Dennis Green, 1998-99
 - 9 Mike Tice, 2002-03
- Losses 96 Bud Grant, 1967-83, 85

 - 62 Dennis Green, 1992-01 51 Norm Van Brocklin, 1961-66
- **Consecutive Losses**
- 7 Norm Van Brocklin, 1961
 - 7 Norm Van Brocklin, 1961-62
 - 6 Les Steckel, 1984
- Winning Percentage
- 62.0 Bud Grant, 1967-83, 85 (158-96-5) 61.0 Dennis Green, 1992-01 (97-62)
 - 56.3 Brad Childress, 2006-09 (36-28)
 - 54.7 Jerry Burns, 1986-91 (52-43)
- Seasons

- 18 Bud Grant, 1967-83, 85 10 Dennis Green, 1992-01
- 6 Norm Van Brocklin, 1961-66 6 Jerry Burns, 1986-91
- Consecutive Winning Seasons

6 Bud Grant, 1973-78

- 5 Dennis Green, 1996-00
- 4 Bud Grant, 1968-71
- 4 Jerry Burns, 1986-89

Division Titles

- 11 Bud Grant, 1968-71, 73-78, 80 4 Dennis Green, 1992, 94, 98, 2000
- 2 Brad Childress, 2008-09
- 1 Jerry Burns, 1989

Consecutive Division Titles

- 6 Bud Grant, 1973-78 4 Bud Grant, 1968-71

 - 2 Brad Childress, 2008-09

SERVICE

- **Most Seasons** 19 Jim Marshall, 1961-79
 - 17 Mick Tingelhoff, 1962-78
 - 15 Carl Eller, 1964-78
 - 15 Ron Yary, 1968-82
 - 15 Roy Winston, 1962-76
- 15 Fred Cox, 1963-77
- Most Games Played

270 Jim Marshall, 1961-79

- 240 Mick Tingelhoff, 1962-78
 - 210 Fred Cox, 1963-77
 - 209 Carl Eller, 1964-78
- 202 Scott Studwell, 1977-90
- **Most Consecutive Games Played**

270 Jim Marshall, 1961-79

- 240 Mick Tingelhoff, 1962-78
- 210 Fred Cox, 1963-77
- **Most Games Started**

- 270 Jim Marshall, 1961-79
 - 240 Mick Tingelhoff, 1962-78
 - 201 Carl Eller, 1964-78
- **Most Consecutive Games Started**
 - 270 Jim Marshall, 1961-79 240 Mick Tingelhoff, 1962-78
 - 181 Tim Irwin, 1982-93

SCORING

Most Seasons Leading Team

- 12 Fred Cox, 1963-73, 1976 5 Rick Danmeier, 1978-82

 - 5 Fuad Reveiz, 1991-95
 - 5 Gary Anderson, 1998-02

Most Consecutive Seasons Leading Team

- 11 Fred Cox, 1963-73
 - 5 Rick Danmeier, 1978-82
 - 5 Fuad Reveiz, 1991-95 5 Gary Anderson, 1998-02
- POINTS

Career

- 1,365 Fred Cox, 1963-77 (519-pat, 282-fg)
- 670 Cris Carter 1990-01, (110-td, 5-2 pt)
- 598 Fuad Reveiz 1991-95, (199-pat, 133-fg) 552 Randy Moss 1998-04 (91-td, 3-2 pt)
- 542 Gary Anderson 1998-02 (215-pat, 109-fg)

Season

- 164 Gary Anderson, 1998 (59-pat, 35-fg) 132 Ryan Longwell, 2009, (54-pat, 26-fg)
- 132 Fuad Reveiz, 1994 (30-pat, 34-fg) 132 Chuck Foreman, 1975 (22-td)
- Most Seasons, 100 or More Points
 - 4 Fred Cox, 1964-65, 1969-70 4 Fuad Reveiz, 1992-95
- 3 Gary Anderson, 1998-2000 Season, Rookie
 - 106 Randy Moss, 1998 (17-td, 2-2 pt) 78 Adrian Peterson, 2007 (13-td)
 - 60 Sammy White, 1976 (10-td)

Game

- 24 Chuck Foreman, @ Buff., 12/20/75 (4-tds) 24 Ahmad Rashad, vs. SF, 9/2/79 (4-tds) 21 Rich Karlis, vs. LA Rams, 11/5/89 (7-fg)
- Game, Opponent
 30 Shaun Alexander, @ Sea., 9/29/02 (5-tds)
 28 Paul Hornung, @ G.B., 9/16/62
 (3-tds, 4-pat, 2-fg)

Most Consecutive Games Scoring

151 Fred Cox, 1963-73

- TOUCHDOWNS
- Most Seasons Leading Team 5 Bill Brown, 1964, 1966-68, 1972
 - 5 Ted Brown, 1980-81, 1983-85
 - 5 Cris Carter, 1993, 1995-97, 1999 5 Randy Moss, 1998, 2000-01, 2003-04
- Most Consecutive Seasons Leading Team

4 Chuck Foreman, 1974-77

Career

- 110 Cris Carter, 1990-01 (110-p)
- 91 Randy Moss, 1998-04 (90-p, 1-rt)
- 76 Bill Brown, 1962-74 (52-r, 23-p, 1-rt) 75 Chuck Foreman, 1973-79 (52-r, 23-p

Season

- 22 Chuck Foreman, 1975 (13-r, 9-p)
- 18 Adrian Peterson, 2009 (18-r)
- 17 Cris Carter, 1995 (17-p)
- 17 Randy Moss, 1998 (17-p)
- 17 Randy Moss, 2003 (17-p)

16 Bill Brown, 1964 (7-r, 9-p)

- Season, Rookie
- 17 Randy Moss, 1998 (17-p)

13 Adrian Peterson, 2007 (12-r, 1-p)

- 4 Chuck Foreman, @ Buff., 12/20/75 (2-r, 2-p)

4 Ahmad Rashad, vs. S.F., 9/2/79 (4-p)

Game, Opponent

5 Shaun Alexander, @ Sea., 9/29/02

- **Most Consecutive Games Scoring TD**
 - 10 Randy Moss, 2003-04
 - 7 Moe Williams, 2002
 - Cris Carter, 1999
 - Randy Moss, 1998
 - 7 Chuck Foreman, 1974
 - 6 Tommy Mason, 1965 6 Bill Brown, 1968
 - 6 Ted Brown, 1980 6 Cris Carter, 1996-1997

6 Cris Carter, 1998-99

- POINTS AFTER TOUCHDOWN
- Most Attempted, Career
 - 538 Fred Cox, 1963-77
 - 217 Gary Anderson, 1998-02 201 Fuad Reveiz, 1990-95
- Most Attempted, Season 59 Gary Anderson, 1998
 - 55 Ryan Longwell, 2009 49 Chuck Nelson, 1988
 - 48 Fred Cox, 1975 48 Aaron Elling, 2003

Most Attempted, Game

- 7 Fred Cox, vs. Balt., 9/28/69
- Fred Cox, vs. Pitt., 11/23/69 7 Fred Cox, vs. Hou., 10/13/74 7 Chuck Nelson, @ T.B., 10/23/88

Most Made, Career

- 519 Fred Cox, 1963-77
 - 215 Gary Anderson, 1998-02
- 199 Fuad Reveiz, 1990-95 Most Made, Season
 - 59 Gary Anderson, 1998
 - 54 Ryan Longwell, 2009
 - 48 Chuck Nelson, 1988 48 Aaron Elling, 2003
- Most Made, Game

 - 7 Fred Cox, vs. Balt., 9/28/69 7 Fred Cox, vs. Pitt., 11/23/69 7 Chuck Nelson, @ T.B., 10/23/88
- Most Made, Game, Opponent

8 Jim Bakken, @ St. L., 10/6/63

- 7 Roger LeClerc, @ Chi., 12/17/61

 Most Consecutive Made
 - 199 Fred Cox, 1968-74
- 151 Gary Anderson, 1998-01 133 Fred Cox, 1964-68 Highest Percentage, Career
- (minimum 200 made)

99.1 Gary Anderson, 1998-02 (215-217) Most Made, No Misses, Season 59 Gary Anderson, 1998

- 48 Aaron Elling, 2003

46 Gary Anderson, 1999 FIELD GOALS

- Most Attempted, Career 455 Fred Cox, 1963-77 171 Fuad Reveiz, 1990-95
 - 129 Gary Anderson, 1998-02
- Most Attempted, Season 46 Fred Cox, 1970
 - 39 Rich Karlis, 1989 39 Fuad Reveiz, 1994
- Most Attempted, Game 7 Rich Karlis, vs. LA Rams, 11/5/89
 - 6 Fred Cox, vs. N.O., 9/27/70
 - 6 Fred Cox, @ Chi., 9/23/73
 - Fred Cox, vs. Clev., 11/4/73
 Rich Karlis, vs. Cin., 12/25/89
 - 6 Fuad Reveiz, vs. G.B., 9/26/93 6 Gary Anderson, @ Balt., 12/13/98
 - 6 Ryan Longwell, vs. Ind., 9/14/08

- Most Attempted, Game, Opponent
- 8 Garo Yepremian, vs. Det., 11/13/66

7 Jason Hanson, @ Det., 10/17/99

- 6 Raul Allegre, vs. NYG, 11/16/86
- Most Made, Career 282 Fred Cox, 1963-77
 - 133 Fuad Reveiz, 1990-95
 - 109 Gary Anderson, 1998-02
- Most Made, Season

35 Gary Anderson, 1998 34 Fuad Reveiz, 1994

31 Rich Karlis, 1989

- Most Made, Season, Rookie 9 Mike Mercer, 1961 Most Made, Game
- 7 Rich Karlis, vs. LA Rams, 11/5/89 Most Made, Game, Opponent

6 Garo Yepremian, vs. Det., 11/13/66 6 Jason Hanson, @ Det., 10/17/99

Most Made, No Misses, Game 7 Rich Karlis, vs. LA Rams, 11/5/89 Most Made, One Quarter

3 Many times, last Ryan Longwell, vs. Cin., 12/13/09 (2nd)

Most Consecutive Field Goals Made 35 Gary Anderson, 1998 31 Fuad Reveiz, 1994-95

55 Ryan Longwell, @ Chi., 10/14/07 6.818 Robert Smith, 1993-00 54 Jan Stenerud, vs. Atl., 9/16/84 5.879 Chuck Foreman, 1973-79 54 Paul Edinger, vs. Chi., 1/1/06 5.757 Bill Brown, 1962-74 Game (10 att.) 12.2 Tommy Mason, vs. Balt., 11/17/63 54 Ryan Longwell, vs. G.B., 11/9/08 54 Ryan Longwell, @ Jax., 11/23/08 1,760 Adrian Peterson, 2008 11.7 Terry Állen, @ G.B., 9/6/62 53 Fred Cox, @ G.B., 12/5/65 1,521 Robert Smith, 2000 53 Jan Stenerud, vs. T.B., 11/4/84 1,383 Adrian Peterson, 2009 53 Chuck Nelson, vs. T.B., 11/30/86 1,341 Adrian Peterson, 2007 TOUCHDOWNS 53 Gary Anderson, vs. Jax., 12/20/98 1,296 Michael Bennett, 2002 Most Seasons Leading Team 53 Gary Anderson, vs. Mia., 12/21/02 1 266 Robert Smith 1997 6 Chuck Foreman, 1973-78 53 Paul Edinger, vs. T.B., 9/11/05 1,216 Chester Taylor, 2006 6 Ted Brown, 1980-81, 1983-86 53 Ryan Longwell, vs. Ind., 9/14/08 1,201 Terry Allen, 1992 Most Consecutive Seasons 53 Ryan Longwell, @ N.O., 10/6/08 1,187 Robert Smith, 1998 **Leading Team** Longest Field Goal, Opponent 1,155 Chuck Foreman, 1976 6 Chuck Foreman, 1973-78 55 Donald Igwebuike, vs. T.B., 11/30/86 1.112 Chuck Foreman, 1977 4 Ted Brown, 1983-86 55 Kevin Butler, @ Chi., 10/25/93 Season, Rookie Career 54 Michael Husted, @ T.B., 11/21/93 52 Chuck Foreman, 1973-79 1.341 Adrian Peterson, 2007 54 Todd Peterson, @ Sea., 11/10/96 801 Chuck Foreman, 1973 52 Bill Brown, 1962-74 54 Mike Hollis, vs. Buf., 9/15/02 773 Alfred Anderson 1984 40 Ted Brown, 1979-86 Most Made, 50 or More Yards, Career Came 40 Adrian Peterson, 2007-09 296 Adrian Peterson, vs. S.D., 11/4/07 224 Adrian Peterson, @ Chi., 10/14/07 9 Ryan Longwell, 2006-09 Season 18 Adrian Peterson, 2009 8 Fuad Reveiz, 1990-95 Most Made, 50 or More Yards, Season 200 Chuck Foreman, @ Phil., 10/24/76 13 Chuck Foreman, 1975 192 Adrian Peterson, vs. G.B., 11/9/08 13 Chuck Foreman, 1976 6 Ryan Longwell, 2008 180 Adrian Peterson, @ Cle., 9/13/09 3 Jan Stenerud 1984 13 Terry Allen, 1992 3 Fuad Reveiz, 1992 179 Robert Smith @ St I 9/13/98 Season, Rookie 3 Paul Edinger, 2005 179 Ted Brown, @ G.B., 10/23/83 172 Terry Allen, @ Pitt., 12/20/92 12 Adrian Peterson 2007 Most Made, 50 or More Yards, Game 5 Fran Tarkenton 1961 170 Robert Smith, @ Chi., 10/15/00 2 Fuad Reveiz, @ T.B., 12/8/91 (50,50) 5 D.J. Dozier, 1987 Highest Field Goal Percentage, Career Game. Rookie 5 Onterrio Smith 2003 296 Adrian Peterson, vs. S.D., 11/4/07 Game (100 made) 84.5 Gary Anderson, 1998-02 (109-129) 224 Adrian Peterson, @ Chi., 10/14/07 3 Tommy Mason, @ S.F., 10/24/65 77.8 Fuad Reveiz, 1990-95 (133-171) 62.0 Fred Cox, 1963-77 (282-455) 148 Onterrio Smith, @ Chi., 12/14/03 3 Clinton Jones, vs. Det., 11/15/70 3 Chuck Foreman, @ G.B., 9/15/74 Game, Opponent Highest Field Goal Percentage, 275 Walter Payton. @ Chi., 11/20/77 3 Chuck Foreman, vs. S.D., 11/23/75 Season (Qualifiers) 3 D.J. Dozier, vs. Den., 10/26/87 220 Barry Sanders, vs. Det., 11/24/91 3 Herschel Walker, @ Phoe., 10/27/91 100.0 Gary Anderson, 1998 (35-35) 219 James Wilder, vs. T.B., 11/6/83 203 Earl Campbell, @ Hou., 12/21/80 95.7 Gary Anderson, 2000 (22-23) 3 Daunte Culpepper, vs. Chi., 9/3/00 92.9 Rvan Longwell, 2009 (26-28) 3 Onterrio Smith, vs. K.C., 12/20/03 3 Artose Pinner, @ Det., 12/10/06 Longest Run Highest Field Goal Percentage, Season, 95 Chester Taylor, @ Sea., 10/22/06 (td) 85 Michael Bennett, @ T.B., 11/3/02 (td) Rookie (Qualifiers) 3 Adrian Peterson, @ Chi., 10/14/07 42.9 Mike Mercer, 1961 (9-21) 84 Chester Taylor, @ S.F., 12/9/07 (td) 3 Adrian Peterson, vs. S.D., 11/4/07 80 Clinton Jones, vs. Chi., 11/2/69 (td) 78 Robert Smith. @ Buf., 8/31/97 (td) SAFETIES Career Game, Opponent 3.0 Jared Allen, 2008 78 Michael Bennett, vs. NYG, 11/10/02 (td) 76 Robert Smith, vs. Ind., 12/21/97 74 Robert Smith, @ St.L., 9/13/98 (td) 73 Dave Osborn, vs. S.F., 9/17/67 2.5 Chris Doleman, 1985-93 4 Lenny Moore, @ Balt., 10/1/61 2.0 Carl Eller, 1964-78 4 Barry Sanders, vs. Det., 11/24/91 2.0 Alan Page, 1967-78 4 Marshall Faulk. @ St. L. 12/10/00 73 Clinton Jones, vs. Atl., 11/28/71 (td) Season 2 Alan Page, 1971 73 Adrian Peterson. @ Chi., 10/14/07 (td) 4 Shaun Alexander, @ Sea., 9/29/02 2 Jared Allen, 2008 Longest Run. Opponent (All TDs) Most Consecutive Games w/Rushing TD 99 Tony Dorsett, vs. Dal., 1/3/83 7 Moe Williams, 2002 Game 1 Many Times, last vs. G.B., 10/5/09, Aaron 75 James Wilder, vs. T.B., 11/6/83 6 Bill Brown, 1968 Rodgers sacked by Jared Allen in EZ 73 Dick Bass, vs. LA Rams, 12/3/61 5 Tommy Mason, 1965 73 LaDainian Tomlinson, vs. S.D., 11/9/03 **PASSING** RUSHING Most Seasons, 1,000+ Yards 4 Robert Smith, 1997-00 3 Chuck Foreman, 1975-77

3 Adrian Peterson, 2007-09

Most Consecutive Seasons, 1,000+ Yards

2 Terry Allen, 1992, 1994

4 Robert Smith, 1997-00

3 Chuck Foreman, 1975-77

3 Adrian Peterson, 2007-09

Most Games, 100+ Yards, Career

19 Adrian Peterson, 2007-09

17 Chuck Foreman, 1973-79

Most Games, 100+ Yards, Season

8 Bill Brown, 1962-74

10 Adrian Peterson, 2008

8 Robert Smith, 2000

6 Robert Smith, 1997

6 Adrian Peterson, 2007

5 Chuck Foreman, 1975

5 Michael Bennett 2002

Most Consecutive Games, 100+ Yards

5 Robert Smith, 11/6/00-11/30/00

4 Michael Bennett, 10/27/02-11/17/02

4 Adrian Peterson, 10/12/08-11/9/08

3 Chuck Foreman, 11/9/75-11/23/75

3 Adrian Peterson, 9/23/07-10/14/07

3 Adrian Peterson, 11/30/08-12/14/08

4.90 Adrian Peterson, 2007-09 (915-4,484)

4.75 Robert Smith, 1993-99 (1,116-5,297)

4.45 Michael Bennett, 2001-05 (723-3,174)

5 Robert Smith, 1998

AVERAGE GAIN

Career (700 att.)

9 Michael Bennett, 2001-05

29 Robert Smith, 1993-00

YARDS

Career

Most Seasons Leading Team

Longest Field Goal

56 Paul Edinger, vs. G.B., 10/23/05

- 6 Chuck Foreman, 1973-78
- 6 Robert Smith, 1995-00
- 5 Darrin Nelson, 1983, 1985-88
- Most Consecutive Seasons Leading Team

6 Chuck Foreman, 1973-78

- 6 Robert Smith, 1995-00
- 4 Darrin Nelson, 1985-88
- ATTEMPTS

- 1.627 Bill Brown, 1962-74
- 1,529 Chuck Foreman, 1973-79
- 1.411 Robert Smith, 1993-00

Season

- 363 Adrian Peterson, 2008
- 314 Adrian Peterson, 2009
- 303 Chester Taylor, 2006

Season, Rookie

- 238 Adrian Peterson, 2007
- 201 Alfred Anderson, 1984
- 182 Chuck Foreman, 1973

Game

- 33 Chuck Foreman, @ Det., 12/17/77
- 33 Chuck Foreman, vs. S.D., 11/23/75
- 33 Terry Allen, @ Pitt., 12/20/92

33 Scottie Graham, vs. K.C., 12/26/93

- Game, Opponent
 - 40 Walter Payton, @ Chi., 11/20/77 36 James Jones, vs. Det., 9/7/86
 - 35 Earl Campbell, vs. N.O., 11/24/85

Consecutive Attempts Without Fumble

- 478 Robert Smith, 1996-98
- 349 Scottie Graham, 1993-96

Season (Qualifiers)

- 5.6 Adrian Peterson, 2007 (238-1,341) 5.5 Robert Smith, 1997 (232-1,266)

5.4 Chester Taylor, 2007 (157-844)

- 11.4 Michael Bennett, @ T.B., 11/3/02
- 11.2 Adrian Peterson, @ Chi., 10/14/07

- 3 Chester Taylor, vs. Oak., 11/18/07
- 3 Adrian Peterson, at Clev., 9/13/09
- - Billy Kilmer, vs. S.F., 10/15/61

Most Seasons Leading Team

- 13 Fran Tarkenton, 1961-66, 1972-78
- 7 Tommy Kramer, 1979-82, 1984-86

Most Consecutive Seasons **Leading Team**

- Fran Tarkenton, 1972-78
- 6 Fran Tarkenton, 1961-66
 - 5 Daunte Culpepper, 2000-04

4 Tommy Kramer, 1979-82 RATING

Highest, Career (1,500 att.)

- 91.5 Daunte Culpepper, 1999-05
- 82.5 Brad Johnson, 1992-98, 2005-06
- 80.2 Fran Tarkenton, 1961-66, 1972-78
- Highest, Season (qualifiers)
 - 110.9 Daunte Culpepper, 2004 107.2 Brett Favre, 2009
 - 106.0 Randall Cunningham, 1998
- 98.0 Daunte Culpepper, 2000
- 96.4 Daunte Culpepper, 2003
- Highest, Rookie, Season (qualifiers)

74.5 Fran Tarkenton, 1961

Game (20 att.)

- 157.2 Gus Frerotte, vs. S.F., 9/28/03
- 152.9 Warren Moon, vs. N.O., 11/19/95
- 152.4 Brad Johnson vs. Ari., 12/1/96

151.8 Fran Tarkenton, vs. Hou., 10/13/74 151.3 Daunte Culpepper, vs. G.B., 12/24/04 ATTEMPTS

Career

- 4,569 Fran Tarkenton, 1961-66, 1972-78
- 3,648 Tommy Kramer, 1977-89
- 2,607 Daunté Culpepper, 1999-05

Most Seasons, 3,000 or More Passing Yards Season 606 Warren Moon, 1995

601 Warren Moon, 1994 593 Tommy Kramer, 1981

Season, Rookie 280 Fran Tarkenton, 1961

214 Joe Kapp, 1967 58 Ron VanderKelen, 1963

63 Rich Gannon, @ N.E., 10/20/91 62 Steve Dils, @ T.B., 9/5/81

61 Tommy Kramer, @ N.E., 12/16/79 Game, Opponent

70 Drew Bledsoe, @ N.E., 11/13/94

57 Troy Aikman, @ Dal., 11/26/98 55 Doug Williams, vs. T.B., 11/16/80

COMPLETIONS

Career

2,635 Fran Tarkenton, 1961-66, 1972-78 2,011 Tommy Kramer, 1977-89

1,678 Daunté Culpepper, 1999-05

Season

379 Daunte Culpepper, 2004 377 Warren Moon, 1995 371 Warren Moon, 1994 363 Brett Favre, 2009

Season, Rookie

157 Fran Tarkenton 1961 Game

38 Tommy Kramer, vs. Clev., 12/14/80 38 Tommy Kramer, vs. G.B., 11/29/81 37 Steve Dils, @ T.B., 9/5/81

37 Daunte Culpepper, @ Phi., 9/20/04 Game, Opponent

45 Drew Bledsoe, @ N.E., 11/13/94 45 Drew Bledsoe, vs. Buf., 9/15/02 34 Troy Aikman, @ Dal., 11/26/98 34 Jim Miller, @ Chi., 11/14/99

Consecutive Passes Completed 16 Tommy Kramer, @ G.B., 11/11/79 14 Wade Wilson, vs. Det., 11/6/88

COMPLETION PERCENTAGE Career (1,500 att.)

64.4 Daunte Culpepper, 1999-05 (1,678-2,607) 62.0 Brad Johnson, 1992-98, 2005-06 (1,036-1,670) 57.6 Fran Tarkenton, 1961-66, 1972-78

(2,635-4,569)

Season (qualifiers)

69.2 Daunte Culpepper, 2004 (379-548) 68.4 Brett Favre, 2009 (363-531)

65.0 Daunte Culpepper, 2003 (295-454) 64.2 Fran Tarkenton, 1975 (273-425) 64.2 Daunte Culpepper, 2001 (235-366)

62.7 Brad Johnson, 1996 (195-311) 62.7 Daunte Culpepper, 2000 (297-474)

Season, Rookie (qualifiers) 56.1 Fran Tarkenton, 1961 (157-280) Game (20 attempts)

88.0 Brett Favre, vs. Sea., 11/22/09 (22-25) 85.2 Brett Favre, @ Det., 9/20/09 (23-27)

84.0 Randall Cunningham, @ T.B., 11/1/98 (21-25)

83.9 Fran Tarkenton, vs. Sea., 11/14/76 (26-31) 80.6 Brett Favre, vs. NYG, 1/3/10 (25-31) YARDS GAINED

Career

33.098 Fran Tarkenton, 1961-66, 1972-78

24,775 Tommy Kramer, 1977-89

20,162 Daunte Culpepper, 1999-05 Season

4,717 Daunte Culpepper, 2004

4,264 Warren Moon, 1994 4,228 Warren Moon, 1995

4,202 Brett Favre, 2009 Season, Rookie

1,997 Fran Tarkenton, 1961

1.386 Joe Kapp, 1967 475 Tarvaris Jackson, 2006

490 Tommy Kramer, @ Wash., 11/2/86 (OT) 456 Tommy Kramer, vs. Clev., 12/14/80 449 Joe Kapp, vs. Balt., 9/28/69

Game, Rookie

277 Fran Tarkenton, @ S.F., 11/26/61 252 Fran Tarkenton, vs. LA Rams, 12/3/61

250 Fran Tarkenton, vs. Chi., 9/17/61 Game, Opponent

486 Doug Williams, T.B., 11/16/80 463 Drew Bledsoe, vs. Buf., 9/15/02 455 Troy Aikman, vs. Dal., 11/26/98 5 Tommy Kramer, 1979-81, 1985-86

4 Daunte Culpepper, 2000, 2002-04

Most Games, 300 or More Passing Yards.

19 Tommy Kramer, 1977-89 19 Daunte Culpepper, 1999-05 10 Warren Moon, 1994-95

Most Games, 300 or More Passing Yards,

6 Warren Moon, 1994 6 Daunte Culpepper, 2004

6 Brett Favre, 2009

5 Tommy Kramer, 1981

5 Tommy Kramer, 1985 5 Daunte Culpepper, 2000

Most Consecutive Games, 300 or More Passing Yards

4 Daunte Culpepper, 2004 3 Randall Cunningham, 1998

3 Warren Moon, 1994 3 Warren Moon, 1995 3 Tommy Kramer, 1985

Longest Pass Completion (All TDs) 99 Gus Frerotte (to B. Berrian), vs. Chi.,

11/30/08 89 Fran Tarkenton (to C. Ferguson), @ Chi., 11/11/62

86 Gus Frerotte (to B. Berrian), vs. Det., 10/12/08 85 Joe Kapp (to G. Washington), vs. St. L., 10/8/67

85 Warren Moon (to Q. Ismail), vs. Det 9/10/95

83 Joe Kapp (to G. Washington), vs. Balt., 9/28/69

82 Brad Johnson (to J. Reed), @ Oak., 11/17/96 82 Daunte Culpepper (to R. Moss), @ Det.,

12/19/04 80 Fran Tarkenton (to J. Gilliam) vs. Hou., 10/13/74

80 Jeff George (to M. Hatchette), vs. S.F., 10/24/99 80 Todd Bouman (to M. Bennett), @ Pitt.,

12/2/01 80 Brad Johnson (to K. Robinson). @ Det., 12/4/05

Opponent/Longest Pass Comp. (All TDs)

95 Lynn Dickey (to Steve Odom), vs. G.B., 10/2/77 94 Ken Anderson (to Billy Brooks), vs. Cin.,

11/13/77 93 Rodney Peete (to Herman Moore).

vs. Det., 10/31/93 AVERAGE GAIN

Career (1,500 att.)

7.73 Daunte Culpepper, 1999-05 (2,607-20,162) 7.29 Wade Wilson, 1981-91 (1,665-12,135)

7.24 Fran Tarkenton, 1961-66, 1972-78 (4,569-33,098)

6.79 Tommy Kramer, 1977-89 (3,648-24,775) Season (qualifiers)

8.72 Randall Cunningham, 1998 (425-3,704) 8.61 Daunte Culpepper, 2004 (548-4,717)

8.56 Jeff George, 1999 (329-2,816)

8.31 Daunte Culpepper, 2000 (474-3,937) Game (20 att.)

14.0 Tommy Kramer, @ Wash., 11/2/86 (35-490) 13.9 Fran Tarkenton, vs. Det., 11/7/76 (25-347) 13.8 Randall Cunningham, @ G.B., 10/5/98

(32-4420 TOUCHDOWNS

Career

239 Fran Tarkenton, 1961-66, 1972-78 159 Tommy Kramer, 1977-89

135 Daunte Culpepper, 1999-05

Season

39 Daunte Culpepper, 2004 34 Randall Cunningham, 1998 33 Warren Moon, 1995

33 Daunte Culpepper, 2000 33 Brett Favre, 2009

Season, Rookie

18 Fran Tarkenton, 1961 Game

7 Joe Kapp, vs. Balt., 9/28/69 6 Tommy Kramer, vs. G.B., 9/28/86

5 Tommy Kramer, vs. Chi., 11/28/82 5 Daunte Culpepper, vs. Dall., 9/12/04 5 Daunte Culpepper, @ Hou., 10/10/04 5 Daunte Culpepper, @ N.O., 10/17/04 Game. Rookie

4 Fran Tarkenton, vs. Chi., 9/17/61 4 Fran Tarkenton, vs. LA Rams, 12/3/61

4 Fran Tarkenton, @ Chi., 12/17/61

Game, Opponent

5 Gary Cuozzo, vs. Balt., 11/14/65 5 John Brodie, vs. S.F., 11/28/65

5 Gary Danielson, @ Det., 12/9/78 5 John Elway, @ Den., 11/18/84 5 Brett Favre, @ G.B., 9/21/97

5 Brad Johnson, @ T.B., 11/3/02

Most Games, Four or More Touchdown Passes, Career 9 Tommy Kramer, 1977-89

7 Fran Tarkenton, 1961-66, 1972-78 6 Daunte Culpepper, 1999-05

Most Games, Four or More Touchdown Passes, Season

4 Randall Cunningham, 1998 4 Daunte Culpepper, 2004 3 Fran Tarkenton, 1961

3 Tommy Kramer, 1981

Most Consecutive Games, Four or More Touchdown Passes 2 Tommy Kramer, 1981

2 Warren Moon, 1995 2 Randall Cunningham, 1998

2 Randall Cunningham, 1998 2 Daunte Culpepper, 2004

Most Consecutive Games, Touchdown Pass 24 Daunte Culpepper, 2000-01 21 Daunte Culpepper, 2003-04

15 Brad Johnson, 1996-97 13 Fran Tarkenton, 1974-75 HAD INTERCEPTED Career

194 Fran Tarkenton, 1961-66, 1972-78 157 Tommy Kramer, 1977-89 86 Daunte Culpepper, 1999-2005

Season 32 Fran Tarkenton 1978 26 Tommy Kramer, 1985

25 Fran Tarkenton, 1962 Game 5 Many Times, last time by Daunte

Culpepper, @ Cin., 9/18/05 Game, Opponent 6 Vinny Testaverde. @ T.B., 10/23/88

5 Billy Wade, @ Chi., 11/11/62 5 Kim McQuilken, vs. Atl., 11/9/75 5 Eric Hipple, vs. Det., 9/25/83

5 Rvan Fitzpatrick, vs. StL., 12/11/05 Consecutive Attempts. No Interceptions 193 Warren Moon, 1995

162 Randall Cunningham, 1997-98 159 Brett Favre, 2009 156 Rich Gannon, 1990-91

Most Attempts, No Interceptions, Game 63 Rich Gannon, @ N.E., 10/20/91

Most Attempts, No Interceptions, Game, Opponent

70 Drew Bledsoe, @ N.E., 11/13/94

LOWEST PERCENTAGE PASSES INTERCEPTED Career (1,500 att.)

2.9 Brad Johnson, 1992-98, 2005-06 (1,670-48) 3.3 Daunte Culpepper, 1999-05, (2,607-86) 4.2 Fran Tarkenton, 1961-66, 1972-78

(4.569-194)

Season (qualifiers) 1.1 Sean Salisbury, 1992 (175-2)

1.3 Brett Favre, 2009 (531-7) 1.3 Tarvaris Jackson, 2008 (149-2) 1.4 Brad Johnson, 2005, (294-4) 1.7 Rich Gannon, 1991 (354-6)

Season, Rookie (qualifiers) 6.1 Fran Tarkenton, 1961 (280-17)

TIMES SACKED

Career

417 Fran Tarkenton, 1961-66, 1972-78 248 Tommy Kramer, 1977-89

228 Daunte Culpepper, 1999-05 47 Daunte Culpepper, 2002

46 Fran Tarkenton, 1964 46 Daunte Culpepper, 2004 45 Fran Tarkenton, 1962

Game

- 11 Archie Manning, @ Chi., 10/28/84
- 9 Fran Tarkenton, @ Chi., 12/17/61
- 9 Fran Tarkenton, vs. Balt., 9/23/62 9 Fran Tarkenton, vs. Det., 10/11/64 9 Daunte Culpepper, @ Atl., 10/2/05

Game, Opponent

- 9 Bill Munson, vs. Det., 10/6/68
- 9 Bobby Douglass, vs. Chi., 11/2/69 9 Randy Johnson, @ Atl., 12/20/70
- 9 Jim Harbaugh, @ Chi., 10/25/93

Highest Attempts/Sack Ratio,

Career (1,000 att.)

- 18.0 Warren Moon, 1994-95 (1,207-67)
- 16.7 Brad Johnson, 1992-98, '05-06 (1,670-100)
- 14.7 Tommy Kramer, 1977-89 (3,648-248) 12.4 Rich Gannon, 1987-92 (1,003-81)

Highest Attempts/Sack Ratio,

Season (qualifiers)

- 31.2 Tommy Kramer, 1981 (593-19)
- 21.3 Randall Cunningham, 1998 (425-20) 20.6 Fran Tarkenton, 1974 (351-17)

PASS RECEIVING

RECEPTIONS

Most Seasons, Leading Team

- 10 Cris Carter, 1991-00
- 4 Anthony Carter, 1987-90

Most Consecutive Seasons, Leading Team

10 Cris Carter, 1991-00 4 Anthony Carter, 1987-90

Career

- 1,004 Cris Carter, 1990-01
- 574 Randy Moss, 1998-04
- 498 Steve Jordan 1982-94

Season

- 122 Cris Carter, 1994
- 122 Cris Carter, 1995
- 111 Randy Moss, 2003 106 Randy Moss, 2002

Season, Rookie

- 69 Randy Moss, 1998
- 60 Percy Harvin, 2009 51 Paul Flatley, 1963
- 51 Sammy White, 1976

Game

- 15 Rickey Young, @ N.E., 12/16/79
 - 14 Cris Carter, @ Ariz., 10/2/94 12 Bob Grim. @ NYG. 10/31/71
 - 12 Rickey Young, @ N.O., 9/3/78
 - 12 Ted Brown, @ T.B., 9/5/81
 - 12 Darrin Nelson, vs. S.D., 10/20/85
 - 12 Cris Carter, vs. N.O., 11/6/94
 - 12 Cris Carter, vs. Hou., 10/8/95
 - 12 Cris Carter, @ Ariz., 11/12/95
 - 12 Cris Carter, vs. N.O., 11/19/95
 - 12 Cris Carter, @ S.F., 12/18/95
 - 12 Jake Reed, @ Chi., 9/7/97
 - 12 Randy Moss, @ Chi., 11/14/99
 - 12 Mewelde Moore, @ Hou., 10/10/04

Game Rookie

9 Sammy White, vs. LA Rams, 9/19/76

9 Sammy White, @ Mia., 12/11/76

Game, Opponent

- 14 Jerry Rice, @ S.F., 12/18/95
- 13 James Wilder, @ T.B., 9/15/85
- 13 Peerless Price, vs. Buf., 9/15/02 12 Keith Jackson, @ Phil., 11/19/89
- 12 James Brooks, vs. Cin., 12/25/89
- 12 Brett Perriman, @ Det., 11/23/95
- 12 Eric Moulds, vs. Buf., 10/22/00
- 12 Peerless Price, @ Atl., 10/5/03
- 12 Laveranues Coles, vs. NYJ, 12/17/06

Most Consecutive Games, Pass Reception

- 111 Cris Carter, 1991-98
 - 105 Anthony Carter, 1985-92
 - 101 Randy Moss, 1998-04
- Most Seasons 50 or More Pass Receptions

11 Cris Carter, 1991-01

- 6 Ahmad Rashad, 1976-81
- 6 Randy Moss, 1998-03
- 5 Steve Jordan, 1985-86, '88, '91, '93

5 Anthony Carter, 1988-91, '93

VARDS

Most Seasons Leading Team 6 Randy Moss, 1998-03

- 5 Anthony Carter, 1985, 1987-90
- 5 Cris Carter, 1991-95

Most Consecutive Seasons Leading Team

- 6 Randy Moss, 1998-03
- 5 Cris Carter, 1991-95
- 4 Gene Washington, 1967-70 4 Anthony Carter, 1987-90

Career

- 12,383 Cris Carter, 1990-01
- 9,142 Randy Moss, 1998-04 7,635 Anthony Carter, 1985-93

Season

- 1,632 Randy Moss, 2003
- 1,437 Randy Moss, 2000 1,413 Randy Moss, 1999
- 1,371 Cris Carter, 1995

Season, Rookie

1,313 Randy Moss, 1998 906 Sammy White, 1976

867 Paul Flatley, 1963 Game

- 210 Sammy White, vs. Det., 11/7/76
- 204 Randy Moss, @ Chi., 11/14/99 202 Paul Flatley, @ S.F., 10/24/65
- 201 Sidney Rice, vs. Det., 11/5/09

- Game, Rookie 210 Sammy White, vs. Det., 11/7/76 190 Randy Moss, @ G.B., 10/5/98
 - 174 Paul Flatley, vs. Det., 11/24/63

Game, Opponent

- 289 Jerry Rice, @ S.F., 12/18/95 201 Steve Smith, @ Car., 10/30/05
- 198 Billy Brooks, vs. Cin., 11/13/77

Longest Pass Reception (All TDs)

- 99 Bernard Berrian (from G. Frerotte). vs. Chi., 11/30/08
- 89 Charley Ferguson (from F. Tarkenton), @ Chi 11/11/62
- 86 Bernard Berrian (from G. Frerotte) vs. Det., 10/12/08
- 85 Gene Washington (from J. Kapp), vs St I 10/8/67
- 85 Qadry Ismail (from W. Moon), vs. Det., 9/10/95
- 83 Gene Washington (from J. Kapp).
- vs. Balt., 9/28/69 82 Jake Reed (from B. Johnson)
- @ Oak., 11/17/96 82 Randy Moss (from D. Culpepper).
- @ Det., 12/19/04 80 John Gilliam (from F. Tarkenton).
- vs. Hou., 10/13/74 80 Matthew Hatchette (from J. George).
- vs. S.F., 10/24/99 80 Michael Bennett (from T. Bouman). @ Pitt., (12/2/01)
- 80 Koren Robinson (from B. Johnson). @ Det., 12/4/05

Most Seasons

1,000+ Yards Pass Receiving

- 8 Cris Carter, 1993-00 6 Randy Moss, 1998-03
- 4 Jake Reed, 1994-97

Most Games, 100+ Yards, Career

- 41 Randy Moss, 1998-04
- 40 Cris Carter, 1990-01

22 Anthony Carter, 1985-93

- Most Games, 100+ Yards, Season 8 Randy Moss, 2000
 - 8 Randy Moss, 2003

 - 7 Randy Moss, 1999 7 Randy Moss, 2002
 - 6 Cris Carter, 2000

Most Consecutive Games, 100+ Yards

- - 4 Jake Reed, 1997 4 Cris Carter, 1999

4 Randy Moss, 2000 4 Randy Moss, 2003

- AVERAGE GAIN Career (200 receptions) 16.8 Hassan Jones, 1986-92 (222-3,733)
 - 16.3 Sammy White, 1976-86 (393-6,400)
 - 16.0 Paul Flatley, 1963-67 (202-3,222)

16.0 Anthony Carter, 1985-93 (478-7,635)

Season (25 receptions)

- 24.3 Anthony Carter, 1987 (38-923) 22.2 John Gilliam, 1974 (26-577)
- 22.0 John Gilliam, 1972 (47-1,034)

- Game (3 receptions) 54.3 Randy Moss, @ Dal., 11/26/98 (3-163)
 - 53.0 Leo Lewis, @ Wash., 11/2/86 (3-159) 44.0 Hassan Jones, @ Dal., 11/13/88 (3-132)

TOUCHDOWNS

- 110 Cris Carter, 1990-01
 - 90 Randy Moss, 1998-04 52 Anthony Carter, 1985-93

 - 50 Sammy White, 1976-86

Season

- 17 Cris Carter, 1995
- 17 Randy Moss, 1998
- 17 Randy Moss, 2003
- 15 Randy Moss, 2000 13 Cris Carter, 1997
- 13 Cris Carter, 1999

13 Randy Moss, 2004 Season, Rookie

17 Randy Moss, 1998 Game

- 4 Ahmad Rashad, vs. S.F., 9/2/79
- 3 Jerry Reichow, @ Chi., 12/17/61
- 3 Charley Ferguson, @ Chi., 11/11/62 3 Gene Washington, vs. Clev., 11/9/69
- 3 Sammy White, @ Mia., 12/11/76
- 3 Sammy White, vs. Chi., 11/28/82
- 3 Cris Carter, vs. Mia., 9/25/94
- 3 Cris Carter, vs. Ind., 12/21/97 3 Randy Moss. @ Dal., 11/26/98
- 3 Randy Moss, vs. Chi., 12/6/98
- 3 Cris Carter, @ Chi., 11/14/99 3 Randy Moss, @ Det., 10/1/00
- 3 Randy Moss, vs. NYG, 11/19/01
- 3 Randy Moss, vs. S.F., 9/28/03

3 Marcus Robinson, vs. Cle., 11/27/05

Game, Opponent 3 Many times, last by Marvin Harrison,

@ Ind., 12/24/00

- Most Consecutive Games, Touchdown Randy Moss, 1998
 - Cris Carter, 1999
 - 6 Cris Carter, 1996-97 6 Cris Carter, 1998-99

RUSHING-RECEIVING

Most Seasons Leading Team

6 Chuck Foreman 1973-78

4 Bill Brown, 1964-66, 1968 Most Consecutive Seasons Leading Team

- 6 Chuck Foreman, 1973-78
- Bill Brown, 1964-66
- 3 Ted Brown, 1980-82 3 Anthony Carter, 1987-89

3 Cris Carter, 1993-95 3 Adrian Peterson, 2007-09

ATTEMPTS

- Career
 - 1,911 Bill Brown, 1962-74 (ru-1,627, re-284)

1,865 Chuck Foreman, 1973-79 (ru-1,529, re-336)

- 1,589 Robert Smith, 1993-00 (ru-1,411, re-178)
- Season 384 Adrian Peterson, 2008 (ru-363, re-21)
 - 357 Ted Brown, 1981 (ru-274, re-83)

357 Adrian Peterson, 2009 (ru-314, re-43) 353 Chuck Foreman, 1975 (ru-280, re-73)

345 Chester Taylor, 2006 (ru-303, re-42)

- Season, Rookie
 - 257 Adrian Peterson, 2007 (ru-238, re-19) 219 Chuck Foreman, 1973 (ru-182, re-37)



Sammy White holds the team record with 210 receiving yards in a game.

39 Ted Brown, vs. T.B., 11/8/81 (ru-31, re-8) 37 Chuck Foreman, vs. S.D., 11/23/75

(ru-33, re-4) 35 Chuck Foreman, vs. NYJ, 10/12/75

(ru-25, re-9) 35 Scottie Graham, vs. K.C., 12/26/93

(ru-33, re-2)

Consecutive Attempts Without Fumble 532 Robert Smith, 9/8/96-10/25/98

399 Ted Brown, 10/18/81-9/8/83

YARDS Career

12,407 Cris Carter, 1990-01 (ru-24, re-12,383) 9,301 Randy Moss, 1998-04 (ru-159, re-9,142) 8,936 Chuck Foreman, 1973-79

(ru-5,879, re-3,057)

8,934 Bill Brown, 1962-74 (ru-5,757,re-3,177)

Season

1,885 Adrian Peterson, 2008 (ru-1,760, re-125) 1,869 Robert Smith, 2000 (ru-1,521, re-348)

1,819 Adrian Peterson, 2009 (ru-1,383, re-436) 1,761 Chuck Foreman, 1975 (ru-1,070, re-691) 1,757 Ted Brown, 1981 (ru-1,063, re-694)

Season, Rookie

1,609 Adrian Peterson, 2007 (ru-1,341, re-268) 1,317 Randy Moss, 1998 (re-1,313, ru-4) 1,163 Chuck Foreman, 1973 (ru-801, re-362)

Game 315 Adrian Peterson, vs. S.D., 11/4/07

(ru-296, re-19) 265 Chuck Foreman. @ Phil., 10/24/76 (ru-200, re-65) 256 Darrin Nelson, vs. G.B., 11/13/83 (ru-119, re-137)

PUNTING

PUNTS Career

721 Greg Coleman, 1978-87 391 Chris Kluwe, 2005-09

386 Mitch Berger, 1996-01 308 Harry Newsome, 1990-93

93 Chris Kluwe, 2006

91 Greg Coleman, 1983 90 Greg Coleman, 1979

90 Harry Newsome, 1993

Season, Rookie 73 Neil Clabo, 1975

71 Chris Kluwe, 2005

63 Mike Mercer, 1961 Game

12 Greg Coleman, @ G.B., 11/21/82 11 Bucky Scribner, @ Clev., 12/17/89

10 Neil Clabo, @ Det., 9/26/76 10 Greg Coleman, vs. Buf., 12/9/79

10 Mike Saxon, vs. G.B., 10/20/94

10 Chris Kluwe, @ G.B., 12/21/06 Game, Opponent

12 Tom Blanchard, @ N.O., 11/16/75 11 King Hill, @ St. L., 10/19/69

Longest Punt

84 Harry Newsome, @ Pitt., 12/20/92 77 Mike Mercer, @ G.B., 9/16/62

Longest Punt, Opponent 82 Tommy Davis, @ S.F., 9/30/62

75 Boyd Dowler, vs. G.B., 10/22/61 AVERAGE GROSS YARDS

Career (200 punts)

44.4 Chris Kluwe, 2005-09 (391-17,360) 43.8 Harry Newsome, 1990-93 (308-13,501)

43.5 Mitch Berger, 1996-01 (386-16,795)

Season (Qualifiers)

47.6 Chris Kluwe, 2008 (73-3,473) 46.4 Bobby Walden, 1964 (72-3,341) 45.5 Harry Newsome, 1991 (68-3,095)

45.4 Mitch Berger, 1999 (61-2,769) Season, Rookie

44.1 Chris Kluwe, 2005 (71-3,130) 41.1 Neil Clabo, 1975 (73-2,997)

39.1 Eddie Johnson, 2003 (56-2,191) 39.0 Mike Mercer, 1961 (63-2,458)

39.0 John McCormick, 1962 (46-1,795)

Game (4 punts) 57.5 Chris Kluwe, @ Det., 9/16/07 (4-230)

55.8 Mitch Berger, vs. Cin., 11/15/98 (4-223) 54.3 Chris Kluwe, vs. T.B., 9/11/05 (4-217)

Game, Opponent (4 punts)

54.9 Mike Scifres, vs. S.D., 11/4/07 54.8 Tom Rouen, @ Den., 10/31/99 53.3 Mat McBriar, @ Dal., 10/21/07

AVERAGE NET YARDS

Career (200 punts)

38.2 Bobby Walden, 1964-67 (258-9,856) 36.3 Chris Kluwe, 2005-09 391-14.201)

35.3 Harry Newsome, 1990-92 (308-10,879)

41.8 Bobby Walden, 1964 (72-3,010) 38.8 Bobby Walden, 1967 (75-2,910)

Game (4 punts)

38.4 Mitch Berger, 1999 (61-2,343)

48.2 Mitch Berger, vs. Cin., 11/15/98 (4-193) 47.8 Greg Coleman, vs. Pitt., 9/21/86 (4-191)

46.4 Greg Coleman, vs. N.O., 11/24/85 (5-232)

Game, Opponent (4 punts)

48.0 Billy Van Heusen, @ Den., 10/15/72 (5-240) HAD BI OCKED Career

3 Greg Coleman, 1978-87

2 Many Players 2 Mike Mercer, 1961

Season

2 Neil Clabo, 1975 2 Mike Wood, 1978

2 Bucky Scribner, 1988 2 Mitch Berger, 1996

Most Consecutive Punts, None Blocked 565 Greg Coleman, 1979-87 INSIDE 20

Career

154 Greg Coleman, 1978-87 126 Chris Kluwe, 2005-09 109 Mitch Berger, 1996-01

Season

34 Chris Kluwe, 2007

28 Greg Coleman, 1983 28 Mike Saxon, 1994 28 Chris Kluwe 2006

26 Bobby Walden, 1964 26 Mitch Berger, 1996

Game

5 Fred Cox, vs. LA Rams, 11/3/63 5 Mike Saxon, vs. N.O., 11/6/94

5 Mitch Berger, @ Chi., 9/15/96 5 Mitch Berger, @ Ind., 12/24/00 5 Chris Kluwe, vs. Atl., 9/9/07

Fewest Touchbacks in a Season

(Minimum 30 punts) 1 King Hill, 1968

2 John McCormick, 1962 2 Bobby Walden, 1967

2 Grea Coleman, 1984

PUNT RETURNS

Most Seasons Leading Team 5 Charlie West, 1968-72

5 Leo Lewis, 1987-91

5 David Palmer, 1994-98 Most Consecutive Seasons Leading Team

5 Charlie West, 1968-72 5 Leo Lewis, 1987-91 5 David Palmer, 1994-98

RETURNS

Career

194 Leo Lewis, 1981-91 162 David Palmer, 1994-00 123 Charlie West, 1968-73

58 Leo Lewis, 1988 48 Kevin Miller, 1978

47 Manfred Moore, 1977 Season, Rookie

48 Kevin Miller, 1978

35 Keenan Howry, 2003 30 Leonard Willis, 1976 30 David Palmer, 1994

8 Kevin Miller, @ LA Rams, 12/2/79 7 Manfred Moore, vs. G.B., 10/2/77

7 Kevin Miller, vs. Buf., 12/9/79

7 Nate Jacquet, vs. Chi., 11/25/01

Game, Opponent 7 Johnnie Gray, @ G.B., 11/21/76 7 Robbie Martin, vs. Det., 10/21/84

7 Evan Cooper, @ Phil., 12/1/85 7 Charles Woodson, @ G.B., 12/21/06

FAIR CATCHES Career

96 David Palmer, 1994-00

91 Leo Lewis, 1981-91 75 Bobby Bryant, 1967-80

27 Leo Lewis, 1989

20 David Palmer, 1996 19 Charlie West, 1969

19 Leo Lewis, 1988

19 David Palmer, 1997

Game

5 Billy Butler, vs. Balt., 11/17/63 5 Anthony Carter, vs. T.B., 9/30/90

Game, Opponent

4 Carl Lockhart, @ NYG, 10/31/71

4 Terry Obee, @ Chi., 10/25/93 4 Winslow Oliver, vs. Car., 10/6/96

4 Jimmy Williams, @ Sea., 10/22/06 YARDS GAINED

Career

1,812 Leo Lewis, 1981-91 1,610 David Palmer, 1994-00 820 Charlie West, 1968-73

Season

550 Leo Lewis, 1988 446 Leo Lewis, 1989 444 David Palmer, 1997 Season, Rookie

247 Keenan Howry, 2003 239 Kevin Miller, 1978 212 Eric Guliford, 1993

Game

107 Charlie West, vs. Wash., 11/3/68 101 Leo Lewis, vs. T.B., 10/1/89

98 Leo Lewis, vs. Atl., 11/22/87 98 Leo Lewis, vs. Chi., 12/19/88 Game, Opponent

176 Reggie Bush, @ N.O., 10/6/08 131 Dexter Carter, @ S.F., 10/3/93 109 Karl Williams, vs. T.B., 12/15/96 Longest Punt Return

98 Charlie West, vs. Wash., 11/3/68 (td) 91 Nate Burleson, @ Ind., 11/8/04 (td) 82 Bermard Berrian, @ Ari., 12/14/08 (td)

81 Hugh McElhenny, @ Chi., 12/17/61 (td) 81 Bob Grim, vs. NYG, 11/5/67 78 Leo Lewis, vs. Atl., 11/22/87 (td)

76 Ed Sharockman, vs. LA Rams, 10/16/66 74 David Palmer, @ Det., 11/23/95 (td) 71 Mewelde Moore, @ NYG, 11/13/05 (td)

Longest Punt Return, Opponent (All TDs) 89 Devin Hester, @ Chi., 10/14/07 87 Eddie Payton, @ Det., 12/17/77 78 Dexter Carter. @ S.F., 12/18/95

AVERAGE YARDAGE Career (50 returns) 10.4 Mewelde Moore, 2004-07 (74-768)

9.9 David Palmer, 1994-00 (162-1.610) 9.3 Leo Lewis, 1981-91 (194-1.812)

Season (Qualifiers)

13.2 David Palmer, 1995 (26-342) 13.1 David Palmer, 1997 (34-444)

12.5 Leo Lewis, 1987 (22-275) Season, Rookie (Qualifiers)

10.4 Tommy Mason, 1961 (14-146) 10.0 Charlie West, 1968 (20-201)

7.9 Nick Davis, 2002 (24-190) Game (3 returns)

35.6 Charlie West, vs. Wash., 11/3/68 (3-107) 29.0 Mewelde Moore, @ NYG, 11/13/05 (3-87) 26.0 Troy Walters, vs. Det., 11/30/00 (3-78)

Game, Opponent (3 returns) 35.2 Reggie Bush @ N.O., 10/6/08 (5-176) TOUCHDOWNS

Career 2 David Palmer, 1994-00

2 Mewelde Moore, 2004-07 Billy Butler, 1962-64 Leo Lewis, 1981-91

Hugh McElhenny, 1961-62 Charlie West, 1968-73 Randy Moss, 1998-04

1 Nate Burleson, 2003-05 1 Bernard Berrian, 2008-09 Season

1 Hugh McElhenny, 1961 Billy Butler, 1963 Charlie West, 1968

Leo Lewis, 1987 1 David Palmer, 1995 David Palmer, 1996

1 Randy Moss, 1999 1 Nate Burleson, 2004 Mewelde Moore, 2005 Mewelde Moore, 2006 1 Bernard Berrian, 2008

2010 VIKINGS 237 TEAM GUIDE

Game

- 1 Hugh McElhenny, @ Chi., 12/17/61
- 1 Billy Butler, vs. S.F., 9/29/63
- 1 Charlie West, vs. Wash., 11/3/68
- 1 Leo Lewis, vs. Atl., 11/22/87
- 1 David Palmer, @ Det., 11/23/95
- David Palmer, @ NYG, 9/29/96 1 Randy Moss, @ K.C., 12/12/99
- 1 Nate Burleson, @ Ind., 11/8/04
- 1 Mewelde Moore, @ NYG, 11/13/05
- 1 Mewelde Moore, vs. N.E., 10/30/06
- 1 Bernard Berrian, @ Ari., 12/14/08

KICKOFF RETURNS

Most Seasons Leading Team

5 Darrin Nelson, 1983-84, '89, '91-92 4 Qadry Ismail, 1993-96

Most Consecutive Seasons Leading

4 Qadry Ismail, 1993-96

3 Billy Butler, 1962-64 3 Brent McClanahan, 1973-75

RETURNS Career

- - 159 Darrin Nelson, 1982-89, 1991-92 147 Qadry Ismail, 1993-96
- 145 David Palmer, 1994-00

- Season
 - 53 Eddie Payton, 1980 53 George "Buster" Rhymes, 1985 50 David Palmer, 1998
- Season, Rookie

53 Ruster Rhymes 1985

- 42 Qadry Ismail, 1993
- 42 Percy Harvin, 2009 40 Kevin Miller, 1978

Game

- - 9 Nate Jacquet, @ Phi., 11/11/01 8 Qadry Ismail, @ Det., 11/23/95 8 Troy Walters, vs. G.B., 12/17/00
 - 8 Troy Walters, @ N.O., 10/7/01
 - 8 Nate Jacquet, vs. Jack., 12/23/01 8 Bethel Johnson, vs. StL., 12/31/06

Game, Opponent

- 8 Vernon Turner, @ T.B., 10/30/94
- 8 Tyrone Hughes, @ N.O., 11/19/95 8 Roell Preston. @ G.B., 10/5/98
- 8 Corey Harris. @ Balt., 12/13/98
- 8 Charlie Rogers, vs. Buf., 9/15/02 8 Ahmad Bradshaw, @ NYG, 11/25/07
- 8 Domenik Hixon, vs. NYG, 1/3/10

YARDS Career

- 3,619 Darrin Nelson, 1982-89, 1991-92
- 3,274 David Palmer, 1994-00 3,273 Qadry Ismail, 1993-96
- Season

1,345 Buster Rhymes, 1985

- 1,221 Koren Robinson, 2005
- 1,184 Eddie Payton, 1980 Season, Rookie

1,345 Buster Rhymes, 1985

- 1,156 Percy Harvin, 2009
- 902 Qadry Ismail, 1993

237 Nate Jacquet, @ Phi., 11/11/01

- 225 Bethel Johnson, vs. StL., 12/31/06
- 216 Robert Smith, @ Det., 12/17/94

Game, Opponent

- 256 Roell Preston, @ G.B., 10/5/98
- 243 Corey Harris, @ Balt., 12/13/98

242 Vernon Turner, @ T.B., 10/30/94 Longest Kickoff Return

- 104 Aundrae Allison, vs. Det., 12/2/07 (td)
- 101 Lance Rentzel, vs. Balt., 11/14/65 (td)
- 101 Percy Harvin, vs. S.F., 9/27/09 (td)
- 99 Eddie Payton, vs. Oak., 9/14/81 (td)
- 96 Clinton Jones, vs. NYG 11/5/67 (td)
- 93 Herschel Walker, @ Phi., 11/19/89 (td)
- 92 Dave Osborn, @ LA Rams, 10/3/65
- 88 Buster Rhymes, vs. Phi., 12/22/85
- 88 David Palmer, @ Balt., 12/13/98 (td)
- 88 Percy Harvin, @ Pit., 10/25/09 (td)
- Longest Kickoff Return, Opponent (All TDs)
- 103 Abe Woodson, @ S.F., 9/29/63

 - 101 Don McCall, @ Pitt., 11/23/69
 - 101 Dave Hampton, @ G.B., 10/4/70 101 Roell Preston, @ G.B., 10/5/98

AVERAGE YARDAGE

Career (75 returns)

25.5 Charlie West, 1968-73 (78-1,991)

- 24.8 Clinton Jones, 1967-72 (89-2,209)
- 22.8 Darrin Nelson, 1982-89, '91-92 (159-3,619)

Season (Qualifiers)

- 28.7 Aundrae Allison, 2007 (20-574)
- 27.5 Percy Harvin, 2009 (42-1,156) 26.3 John Gilliam, 1972 (14-369)

- Season, Rookie (Qualifiers) 28.7 Aundrae Allison, 2007 (20-574)
 - 27.5 Percy Harvin, 2009 (42-1,156)
- 26.2 Lance Rentzel, 1965 (23-602)

Game (3 returns) 48.0 Aundrae Allison, vs. Det., 12/2/07 (3-144)

- 45.0 Percy Harvin, vs. S.F., 9/27/09 (4-180)
- 44.0 Jimmy Edwards, @ T.B., 11/25/79 (3-132) Game, Opponent (3 returns)

57.0 Tyrone Hughes, vs. N.O., 11/28/93 (3-171) 45.8 Michael Lewis, @ N.O., 12/15/02 (4-183) TOUCHDOWNS

Career

- 2 Percy Harvin, 2009
- Season
- 2 Percy Harvin, 2009 Game
 - 1 13 times, last by Percy Harvin, @ Pit., 10/25/09

Game, Opponent 1 Many times, last by J.J. Arrington, vs Ari 11/26/06

COMBINED KICK RETURNS

MOST RETURNS

Career

- 307 David Palmer, 1994-00 (p-162, k-145)
- 202 Leo Lewis, 1981-91 (p-194, k-8) 201 Charlie West, 1968-73 (p-123, k-78)
- Season
 - 88 Kevin Miller, 1978 (p-48, k-40)

 - 87 Eddie Payton, 1980 (p-34, k-53) 78 David Palmer, 1998 (p-28, k-50)

11 David Palmer, vs. G.B., 12/1/97 (p-5, k-6) 10 Darrin Nelson, vs. Chi., 11/25/84 (p-3, k-7)

Game, Opponent 10 Tyrone Hughes, vs. Chi., 11/9/97 (p-5, k-5)

YARDS GAINED

- Career 4,884 David Palmer, 1994-00, (p-1,610, k-3,274) 3,932 Darrin Nelson, 1982-89, 1991-92
 - (p-313, k-3,619)
 - 3.273 Qadry Ismail. 1993-96 (k-3.273)

Season

- 1.465 David Palmer, 1998 (p-289, k-1.176)
- 1.435 Eddie Payton, 1980 (p-251, k-1,184) 1.345 Buster Rhymes, 1985 (p-0, k-1,345)

- Game 237 Nate Jacquet, @ Phil., 11/11/01 (p-0, k-237) 225 Bethel Johnson, vs. StL., 12/31/06
 - (p-0, k-225) 217 Jimmy Edwards, vs. Chi., 10/21/79

(p-46, k-171) Game, Opponent

- 289 Eddie Payton, @ Det., 12/17/77
- (p-105, k-184)

TOUCHDOWNS

- Career 3 David Palmer, 1994-00 (p-2, k-1)
 - 2 Mewelde Moore, 2004-07 (p-2, k-0)
 - 2 Percy Harvin, 2009 (p-0, k-2)

- 2 Percy Harvin, 2009 (k-2)
 - 1 Many times, last by Percy Harvin,

@ Pit., 10/25/09

Game, Opponent

- 2 Eddie Payton, @ Det., 12/17/77 (p-1,k-1)
- 2 Reggie Bush, @ N.O., 10/6/08 (p-2)

COMBINED NET YARDS

Rushing, receiving, interception returns, kickoff returns, punt returns and fumble returns

- Most Seasons Leading Team 6 Chuck Foreman, 1973-78
 - 4 Bill Brown, 1964-66, 1968
- **Consecutive Seasons Leading Team**
 - 6 Chuck Foreman, 1973-78 3 Many times, last by Qadry Ismail, 1993-95

ATTEMPTS

- Career
 - 1,931 Bill Brown, 1962-74 1,867 Chuck Foreman, 1973-79
- 1,609 Robert Smith, 1993-00

Season

385 Adrian Peterson, 2008

- 357 Ted Brown, 1981
- 357 Adrian Peterson, 2009

Game

39 Ted Brown vs. Tampa Bav.

- 11/8/81 (ru-31, re-8) 37 Chuck Foreman vs. San Diego,
- 11/23/75 (ru-33, re-4)
- 35 Chuck Foreman vs. NY Jets 10/12/75 (ru-25, re-9, rt-1)
- 35 Scottie Graham, vs. K.C. 12/26/93 (ru-33, re-2)
- 35 Michael Bennett, vs. Chi. 10/27/02 (ru-29, re-6)

YARDS Career

- 12,410 Cris Carter, 1990-01
- 10,365 Darrin Nelson, 1982-89, 1991-92 9.496 Randy Moss, 1998-04

Season

- 2,081 Percy Harvin, 2009 (ru-135,
- re-790, rt-1,156) 2,051 Herschel Walker, 1990 (ru-770,
- re-315, rt-966) 2,021 Adrian Peterson, 2007 (ru-1,341, rt-412, re-268)

Season Rookie

- 2,081 Percy Harvin, 2009 (ru-135,
- re-790, rt-1,156) 2.021 Adrian Peterson, 2007 (ru-1.341, rt-412 re-268)
- 1,514 Alfred Anderson, 1984 (ru-773, rt-639, re-102)
- Game 361 Adrian Peterson, at Chicago, 10/14/07 (ru-224, rt-128, re-9)
 - 315 Adrian Peterson, vs. San Diego.
 - 11/4/07 (ru-296, re-19) 278 Darrin Nelson, vs. Green Bay, 11/13/83 (ru-119, re-137, rt-22)

INTERCEPTIONS BY

- Most Seasons Leading Team 4 Ed Sharockman, 1962-63, 1965, 1970
- 4 Bobby Bryant, 1968, 1972, 1977-78 4 Joev Browner, 1987, 1989-91
- Most Consecutive Seasons Leading Team 3 Joev Browner, 1989-91

3 Darren Sharper, 2005-07

- Career
 - 53 Paul Krause, 1968-79 51 Bobby Bryant, 1967-80
- 40 Ed Sharockman, 1962-72
- Season
 - 10 Paul Krause, 1975
 - 9 Orlando Thomas, 1995
 - 9 Brian Russell, 2003 9 Darren Sharper, 2005
 - 8 Bobby Bryant, 1969
 - 8 Issiac Holt, 1986
- 8 Carl Lee, 1988 8 Audray McMillian, 1992
- 8 Corey Chavous, 2003
- Season, Rookie 9 Orlando Thomas, 1995
- 6 George Rose, 1964
 - 5 Rip Hawkins, 1961 3 Many times, last time by Darren Sharper,

@ NYG, 11/13/05 Game, Opponent

3 Many times, last time by Deltha O'Neal, @ Cin., 9/18/05

- **Consecutive Games With Interception**
 - 6 Paul Krause, 1968
 - 6 Brian Russell, 2003 4 Issiac Holt 1986
 - 4 Carl Lee, 1988 4 Orlando Thomas 1995
- VARDS

Career

- 852 Paul Krause, 1968-79
- 804 Ed Sharockman, 1962-72 749 Bobby Bryant, 1967-80 Season 276 Darren Sharper, 2005

242 Jimmy Hitchcock, 1998 236 Charlie West, 1971

- Season, Rookie 135 Dewayne Washington, 1994
 - 108 Orlando Thomas, 1995 85 Tim Newton, 1985

OPPONENTS' FUMBLES RETURNED FOR TOUCHDOWNS

Career

Game

Game, Opponent

Longest Returns

TOUCHDOWNS

Career

Season

FUMBLES

Career

Season

(All TDs)

123 Darren Sharper, @ NYG, 11/13/05

112 Dwight Smith, @ NYG, 11/25/07

151 Tommy Myers, @ N.O., 9/3/78

97 Reggie Rutland, vs. LA Rams, 12/15/91

116 Marcus Turner, @ NY Jets, 11/20/94

93 Dwight Smith, @ NYG, 11/25/07 (td)

90 Issiac Holt, vs. Det., 10/8/89 (td)

84 Jack Del Rio, @ Chi., 11/2/92 (td)

100 Barry Wilburn, vs. Wash., 12/26/87

97 Tommy Myers, @ N.O., 9/3/78

3 Rip Hawkins, 1961-65

3 Ed Sharockman, 1962-72

3 Bobby Bryant, 1967-80

3 Joey Browner, 1983-91

3 Audray McMillian, 1989-93

3 Jimmy Hitchcock, 1998-99

3 Darren Sharper, 2005-08

3 Jimmy Hitchcock, 1998 2 Rip Hawkins, 1964

2 Audray McMillian, 1992

2 Dewayne Washington, 1994

OPPONENTS' FUMBLES RECOVERED

2 Anthony Parker, 1994

2 Darren Sharper, 2005

2 Kevin Williams 2007

29 Jim Marshall, 1961-79

23 Carl Eller, 1964-78

19 Matt Blair, 1974-85

18 Alan Page, 1967-78

9 Don Hultz, 1963

7 Alan Page, 1970

6 Fred McNeil, 1978

3 Joev Browner, vs. S.F., 9/8/85

94 Dwayne Rudd, vs. Chi., 12/6/98

88 Ed Sharockman, @ Det., 12/9/62

70 Paul Krause, @ Det., 12/14/75

65 Alan Page, @ Chi., 10/11/70

65 Willie Teal, @ Phil., 12/1/85

Longest Fumble Returns, Opponents

99 Adrian Wilson, vs. Ari., 11/26/06

90 Aeneas Williams, @ St. L., 11/30/03

80 Bobby Jackson, vs. NY Jets, 12/26/82

77 Kevin Williams, vs. Jack., 11/28/04

@ S.F., 12/9/07

Longest Fumble Returns (All TDs)

2 Many times, last by E.J. Henderson.

2 Carl Lee 1988

3 Dewayne Washington, 1994-97

89 Charlie West, @ Chi., 12/19/71

92 Darren Sharper, @ NYG, 11/13/05 (td)

88 Darren Sharper, vs. T.B., 9/11/05 (td)

81 Dewayne Washington, @ Chi., 9/18/94 (td) Longest Return, Opponent (all TDs)

97 Reggie Rutland, vs. LA Rams, 12/15/91 (td)

94 Walker Lee Ashley, vs. Chi., 12/19/88 (td)

2 Roy Winston, 1962-76

2 Paul Krause, 1968-79

2 Charlie Johnson, 1982-84 2 Chris Martin, 1983-88

2 Henry Thomas, 1987-92

2 Anthony Parker, 1992-94

2 Orlando Thomas, 1995-01 2 Dwayne Rudd, 1997-00

2 Kevin Williams, 2003-08 Season

2 Dwayne Rudd, 1998

SACKS

Most Seasons Leading Team

9 John Randle, 1991, 1993-00 6 Jim Marshall, 1961-66

6 Alan Page, 1967-68, 1971, 1975-77 6 Chris Doleman, 1987-90, 1992-93

Most Consecutive Seasons Leading Team

8 John Randle, 1993-00

6 Jim Marshall, 1961-66

4 Doug Martin, 1980-83 4 Chris Doleman, 1987-90

TOTAL SACKS Career

130 Carl Eller, 1964-78 127 Jim Marshall, 1961-79

114 John Randle, 1990-00 Season 21 Chris Doleman 1989

18 Alan Page, 1976 18 Keith Millard, 1989

Season, Rookie 11.0 Keith Millard, 1985 10.5 Kevin Williams, 2003

8.5 Alan Page, 1967 Game

5.0 Randy Holloway, vs. Atl., 9/16/84 4.5 Jared Allen, vs. G.B., 10/5/09

4.0 Many times, last by Kevin Williams. vs. Det., 10/12/08

Game, Rookie

3.0 Kevin Williams. @ Ari., 12/28/03 2.5 Gerald Robinson, vs. Chi., 10/19/86

Game, Opponent 4.0 Many times, last by Peter Boulware, @ Balt., 1/7/02

TACKLES

COMBINED TACKLES (DEFENSE & SPECIAL TEAMS TACKLES)

Career 1,981 Scott Studwell, 1977-90

1,452 Matt Blair, 1974-85 1,382 Jeff Siemon, 1972-82

DEFENSIVE TACKLES

Career

1.928 Scott Studwell, 1977-90 1,404 Matt Blair, 1974-85

1.375 Jeff Siemon, 1972-82 Season

230 Scott Studwell, 1981 229 Jeff Siemon, 1978

220 Matt Blair, 1981

24 Scott Studwell, @ Det., 11/17/85 21 Scott Studwell, @ Pitt., 9/24/89

21 Ed McDaniel, @ G.B., 9/4/94 SOLO COMBINED TACKLES

1,308 Scott Studwell, 1977-90 1,008 Jeff Siemon, 1972-82

986 Matt Blair 1974-85

Season 170 Jeff Siemon, 1978

156 Scott Studwell, 1981 153 Scott Studwell, 1980

Game

18 Rip Hawkins, vs. Det., 11/18/62 18 Rip Hawkins, vs. S.F., 12/2/62 17 Rip Hawkins, vs. Balt., 11/12/61

ASSISTED COMBINED TACKLES Career

673 Scott Studwell, 1977-90 466 Matt Blair, 1974-85

386 Fred McNeill 1974-85 Season 97 Scott Studwell 1985

> 88 Mike Merriweather, 1991 83 Scott Studwell 1983

Game 13 Wally Hilgenberg, @ Chi., 10/23/72

13 Scott Studwell, vs. T.B., 9/30/90 SPECIAL TEAMSTACKLES

Career 147 Chris Walsh, 1994-02

140 Harold Morrow, 1996-02 120 Walker Lee Ashley, 1983-88 113 Keith Nord, 1979-85

Season 38 Jney Browner 1989

35 Nate Allen, 1977 32 Harold Morrow, 1997

32 Heath Farwell 2007 Game

7 Heath Farwell, @ NYG, 11/25/07 6 Wymon Henderson, vs. Det., 11/6/88

BLOCKED KICKS

Career

20 Matt Blair, 1974-85 16 Alan Page, 1967-78

10 Tim Irwin, 1981-93 9 Carl Eller, 1964-78

Season 5 Alan Page, 1976

5 Matt Blair, 1979 Game


2 Alan Page, vs. Pitt., 10/4/76 2 Matt Blair, vs. Dal., 10/7/79

2 Matt Blair, @ G.B., 11/11/79 2 Matt Blair, vs. Oak., 9/14/81

2 Tim Irwin, @ Atl., 12/15/85 2 Neil Elshire, @ Wash., 11/2/86

2 Tim Irwin, @ Den., 11/14/93 Game, Opponent

1 Many times, last time by Israel Idonije, @ Chi., 12/28/09



21 ft sacks in 1989

VIKINGS BIG DAYS

RUSHING

nι	Janinu
296	Adrian Peterson, vs. S.D., 11/4/07 (30 att.)
224	Adrian Peterson @ Chi., 10/14/07 (20 att.) Chuck Foreman @ Phil., 10/24/76 (28 att.) Adrian Peterson, vs. G.B., 11/9/08 (30 att.)
200	Chuck Foreman @ Phil., 10/24/76 (28 att.)
192	Adrian Peterson, vs. G.B., 11/9/08 (30 att.)
179	Adrian Peterson, @ Cle., 9/13/09 (25 att.) Ted Brown @ G.B., 10/23/83 (29 att.)
179	Robert Smith @ St. Louis, 9/13/98 (23 att.)
170	Torny Allon @ Ditt 10/00/00 /20 att \
170	Robert Smith @ Chi., 10/15/00 (15 att.)
169	Chester Taylor @ Sea 10/22/06 (24 att.)
167	Robert Smith @ Chi., 10/15/00 (15 att.) Robert Smith @ Buf., 8/31/97 (16 att.) Chester Taylor @ Sea., 10/22/06 (24 att.) Michael Bennett vs. NVG, 11/10/02 (15 att.)
lbb	SCOTTIE Granam vs. K.G., 12/26/93 (33 att.)
164	Adrian Peterson, @ Ari., 12/14/08 (28 att.) Chester Taylor vs. Oak., 11/18/07 (22 att.)
160	Robert Smith vs. Ind., 12/21/97 (17 att.)
160	Robert Smith vs. Ind., 12/21/97 (17 att.) Adrian Peterson, vs. Ind., 9/14/08 (29 att.) Terry Allen @ Chi., 9/18/94 (22 att.) Chuck Foreman @ Det., 12/18/77 (33 att.)
159	Terry Allen @ Chi., 9/18/94 (22 att.)
155	Dave Oshorn vs. G.B. 12/3/67 (21 att.)
155	Dave Osborn vs. G.B., 12/3/67 (21 att.) Clinton Jones vs. Atl., 11/28/71 (22 att.)
150	Chuck Foreman vs. Chi., 10/16/77 (26 att.) Chuck Foreman vs. Pitt., 10/4/76 (27 att.)
148	Unuck Foreman vs. Pitt., 10/4//6 (2/ att.)
148	Herschel Walker vs. G. B., 10/15/89 (18 att.) Robert Smith @ Dal., 11/23/00 (21 att.) Onterrio Smith @ Chi., 12/14/03 (27 att.) Tommy Mason vs. Balt., 11/17/63 (12 att.)
148	Onterrio Smith @ Chi., 12/14/03 (27 att.)
146	Tommy Mason vs. Balt., 11/17/63 (12 att.)
146	Darrin Nelson vs. G.B., 11/10/85 (21 att.) Robert Smith @ NYG, 12/26/99 (16 att.)
146	Onterrio Smith vs. K.C., 12/20/03 (21 att.) Tommy Mason @ Balt., 12/16/62 (20 att.)
143	Tommy Mason @ Balt., 12/16/62 (20 att.)
140	Adrian Peterson, vs. Bal., 10/18/09 (22 att.) Terry Allen @ G.B., 9/6/92 (12 att.) Dave Osborn vs. Chi., 12/5/70 (29 att.)
139	Dave Osborn vs. Chi., 12/5/70 (29 att.)
139	Scottie Graham @ G.B., 12/19/93 (30 att.)
	Adrian Peterson, vs. Hou., 11/2/08 (25 att.)
400	Tommy Mason @ Det., 12/9/62 (16 att.) Bill Brown @ Cle., 10/31/65 (26 att.)
138	Bill Brown & Cie., 10/3/105 (26 att.) Mewelde Moore vs. Tenn., 10/24/04 (20 att.) Tommy Mason vs. Balt., 9/13/64 (20 att.) Robert Smith vs. N.O., 11/8/98 (20 att.) Chester Taylor vs. Ari., 11/26/06 (27 att.) Robert Smith vs. Det., 10/25/98 (19 att.) Robert Smith & Det., 10/10/0 (16 att.)
137	Tommy Mason vs. Balt., 9/13/64 (20 att.)
137	Robert Smith vs. N.U., 11/8/98 (20 att.) Chester Taylor vs. Ari. 11/26/06 (27 att.)
134	Robert Smith vs. Det., 10/25/98 (19 att.)
134	Robert Smith @ Det., 10/1/00 (16 att.)
133	Robert Smith @ T.B., 10/13/96 (18 att.) Adrian Peterson, vs. Det., 11/15/09 (18 att.) Robert Smith @ G.B., 9/21/97 (28 att.)
132	Robert Smith @ G.B., 9/21/97 (28 att.)
131	Adrian Peterson, vs. Cnl., 11/30/08 (28 att.)
129	Michael Bennett vs. G.B., 11/17/02 (19 att.) Ted Brown vs. T.B., 11/8/81 (31 att.)
127	Gridok Orbertal No. 5, 11/3/91 (14 att.) Herschel Walker @ T.B., 12/8/91 (16 att.) Herschel Walker @ Att., 9/8/91 (25 att.) Robert Smith vs. Phil., 9/28/97 (22 att.) Artose Pinner @ Det., 12/10/06 (29 att.)
125	Herschel Walker @ Atl. 9/8/91 (25 att.)
125	Robert Smith vs. Phil., 9/28/97 (22 att.)
125	Artose Pinner @ Det., 12/10/06 (29 att.)
	Tommy Mason vs. Pitt., 10/18/64 (20 att.) Oscar Reed vs. Det., 11/12/72 (23 att.)
123	Chester Taylor vs. Det., 10/8/06 (26 att.)
122	Chuck Foreman @ N.O., 9/3/78 (18 att.)
122	Chester Taylor vs. Det., 10/8/06 (26 att.) Chuck Foreman @ N.O., 9/3/78 (18 att.) Darrin Nelson vs. Det., 11/3/85 (25 att.) Robert Smith @ G.B., 11/9/00 (24 att.)
122	Mewelde Moore @ G.B., 11/21/05 (22 att.)
	Mel Triplett @ Chi., 12/17/61 (15 att.)
120	Adrian Peterson, @ Chi., 10/19/08 (22 att.) Alfred Anderson @ Det., 9/23/84 (19 att.)
120	Robert Smith vs. Car., 10/12/97 (23 att.)
120	Michael Bennett @ G.B., 12/8/02 (19 att.)
118	Darrin Nelson vs. G.B., 11/13/83 (16 att.) Dave Osborn @ Chi., 12/18/66 (19 att.)
118	Darrin Nelson vs. Cle., 10/26/86 (22 att.)
118	Darrin Nelson @ Dal., 11/26/87 (16 att.)
118 117	Robert Smith @ K.C., 12/12/99 (21 att.)
117	Chuck Foreman @ N.O., 11/16/75 (24 att.)
117	Bill Brown vs. Chi., 10/16/65 (15 att.) Chuck Foreman @ N.O., 11/16/75 (24 att.) Robert Smith vs. Ariz., 11/12/00 (20 att.)
116	Chuck Foreman vs. Chi., 9/23/73 (16 att.) Adrian Peterson vs. Det., 12/2/07 (15 att.)
	Bill Brown @ Dal., 9/25/66 (20 att.)
	Dave Osborn vs. NYG, 11/5/67 (16 att.)



The Vikings were 16-1 when Chuck Foreman ran for 100 yards.

115 Robert Smith vs. Det., 10/31/93 (23 att.)
115 Robert Smith @ Pitt., 9/24/95 (15 att.)
115 Scottie Graham @ Cinn., 12/24/95 (25 att.)
115 Robert Smith vs. Det., 11/30/00 (17 att.)
114 Chuck Foreman @ Det., 10/7/73 (16 att.)
114 Michael Bennett @ 1.B., 11/3/02 (10 att.)
113 Ted Brown @ Chi., 9/21/80 (22 att.)
113 Terry Allen vs. Mia., 9/25/94 (15 att.)
113 Terry Allen @ T.B., 10/30/94 (17 att.)
113 Robert Smith vs. Det., 9/1/96 (22 att.)
113 Michael Bennett, vs. Tenn., 12/9/01 (16 att.)
113 Chester Taylor, vs. Car., 9/17/06 (24 att.)
113 Gliestei Taylor, vs. Gal., 9/17/00 (24 att.)
112 Adrian Peterson vs. G.B., 9/30/07 (12 att.)
111 Robert Smith vs. Det., 9/10/95 (20 att.)
111 Adrian Peterson vs. Det., 10/12/08 (25 att.)
109 Bill Brown vs. Chi., 9/29/68 (12 att.) 109 Ted Brown @ G.B., 9/27/81 (21 att.)
109 Ted Brown @ G.B., 9/27/81 (21 att.)
109 Robert Smith vs. Chi., 9/3/00 (14 att.)
109 Mewelde Moore @ N.O., 10/17/04 (15 att.)
108 Ted Brown @ Atl., 11/23/81 (16 att.)
108 Leroy Hoard vs. Oak., 11/17/96 (20 att.)
108 Moe Williams vs. Chi., 9/14/03 (21 att.)
107 Chuck Foreman vs. Det., 10/19/75 (22 att.)
107 Robert Smith vs. Chi., 10/10/99 (12 att.)
106 Bill Brown @ Balt., 11/16/64 (14 att.)
100 Dill DiOWIT @ Dall., 11/10/04 (14 all.)
106 Dave Osborn @ Chi., 10/12/69 (15 att.) 106 Michael Bennett vs. Chi., 10/27/02 (29 att.)
106 Michael Bennett Vs. Chi., 10/27/02 (29 att.)
TUB MICHAEL BENNETT VS. Det., TT/b/U5 (18 att.)
105 Alfred Anderson @ Phi., 9/9/84 (20 att.)
105 Leroy Hoard vs. S.F., 10/24/99 (17 att.) 105 Adrian Peterson @ Det., 12/7/08 (22 att.)
105 Adrian Peterson @ Det., 12/7/08 (22 att.)
104 Tony Galbreath @ Chi., 10/9/83 (16 att.) 104 Robert Smith vs. S.D., 11/28/99 (20 att.)
104 Robert Smith vs. S.D., 11/28/99 (20 att.)
104 Michael Bennett @ G.B., 12/30/01 (25 att.)
103 Bill Brown vs. Balt., 9/13/64 (20 att.)
103 Bill Brown @ NYG, 12/6/64 (18 att.)
103 Dave Osborn @ Atl., 10/29/67 (19 att.)
103 Darrin Nelson vs. T.B., 11/15/87 (17 att.)
103 Herschel Walker vs. Den., 9/29/91 (12 att.)
103 Robert Smith vs. Wash., 10/18/98 (24 att.)103 Robert Smith vs. Car., 11/19/00 (23 att.)
103 RODERI SIIIIII VS. Gar., 11/19/00 (23 att.)
103 Michael Bennett vs. Sea., 12/7/03 (25 att.)
103 Adrian Peterson vs Atl., 9/9/07 (19 att.)
103 Adrian Peterson @ G.B., 9/8/08 (19 att.)
103 Adrian Peterson vs. NYG, 12/28/08 (21 att.
102 Chuck Foreman @ Chi., 10/27/75 (26 att.)
102 Chuck Foreman vs. Atl., 11/9//5 (26 att.)
102 Robert Smith vs. Car., 10/6/96 (27 att.) 102 Moe Williams vs. Buf., 9/15/02 (17 att.)
102 Moe Williams vs. Buf., 9/15/02 (17 att.)
102 Adrian Peterson @ K.C., 9/23/07 (25 att.)
101 Tommy Mason @ G.B., 12/5/65 (21 att.)
101 Clinton Jones vs. Atl., 9/14/68 (17 att.)
101 Bill Brown vs. Det., 11/11/73 (19 att.)
101 Chuck Foreman @ G B 11/27/77 (26 att.)
101 Chuck Foreman @ G.B., 11/27/77 (26 att.) 101 Chuck Foreman @ Dal., 10/26/78 (22 att.)
101 Leroy Hoard vs. T.B., 12/15/96 (20 att.)
101 Dobort Smith up Dot 19/14/07 (20 att.)
101 Robert Smith vs. Det., 12/14/97 (20 att.)
101 Mewelde Moore vs. N.O., 9/25/05 (23 att.)
101 Robert Smith vs. Jax., 12/20/98 (19 att.) 101 Chester Taylor @ S.F., 12/9/07 (8 att.)
101 Citester Taylor @ S.F., 12/9/07 (8 att.)
100 Chuck Foreman vs. G.B., 12/8/73 (19 att.) 100 Chuck Foreman vs. Sea., 11/14/76 (17 att.)
100 Chuck Foreman vs. Sea., 11/14/76 (17 att.)
100 Ted Brown vs. Dal., 1/3/83 (29 att.)
100 Terry Allen vs. G.B., 12/27/92 (20 att.)

Career	100-Yard Rushing Ga	mes
No.	Player	W-L
29	.Robert Smith	22-7
19	Adrian Peterson	14-5
17	.Chuck Foreman	16-1
9	.Michael Bennett	5-4
8	.Bill Brown	4-4
7	.Terry Allen	7-0
6	.Tommy Mason	2-4
6	.Dave Osborn	3-3
	.Ted Brown	
6	.Darrin Nelson	3-3
	.Chester Taylor	
4	.Herschel Walker	3-1
	.Mewelde Moore	
3	.Scottie Graham	2-1
	.Leroy Hoard	
	.Clinton Jones	
	.Alfred Anderson	
	.Moe Williams	
2	.Onterrio Smith	1-1
	.Ray Hayes	
	.Mel Triplett	
	.Oscar Reed	
	.Tony Galbreath	
1	.Artose Pinner	1-0

PASSING

_	
490	Tommy Kramer @ Wash., 11/2/86 (20 of 35)
456	Tommy Kramer vs. Clev., 12/14/80 (38 of 49)
449	Joe Kapp vs. Balt., 9/28/69 (28 of 43)
444	Tommy Kramer @ S.D., 10/11/81 (27 of 43)
442	Randall Cunningham @ G.B., 10/5/98 (20 of 32)
436	Tommy Kramer vs. Chi., 9/19/85 (28 of 55)
425	Daunte Culpepper @ N.O., 10/17/04 (26 of 37)
420	Warren Moon vs. N.O., 11/6/94 (33 of 57)
407	Fran Tarkenton @ S.F., 10/24/65 (21 of 34)
404	Daunte Culpepper @ Det., 12/19/04 (25 of 35)
400	Warren Moon vs. NY Jets, 11/20/94 (33 of 50)
396	Daunte Culpepper @ Oak., 11/16/03 (27 of 49)
396	Daunte Culpepper @ Hou., 10/10/04 (36 of 50)
395	Tommy Kramer vs. Atl., 9/7/80 (30 of 42)
392	Brett Favre vs. Chi., 11/29/09 (32 of 48)
391	Wade Wilson vs. Det., 11/6/88 (28 of 35)
386	Tommy Kramer @ T.B., 10/7/84 (27 of 47)
384	Warren Moon @ Det., 11/23/95 (30 of 47)
384	Tommy Kramer vs. G.B., 11/29/81 (38 of 55)
374	Wade Wilson @ T.B., 12/16/90 (24 of 39)
374	Jeff George @ Chi., 11/14/99 (25 of 44)
370	Daunte Culpepper @ S.D., 11/9/03 (32 of 44)
366	Sean Salisbury @ Den., 11/14/93 (19 of 37)
364	Randall Cunningham vs. Oak., 9/19/99 (23 of 39)
363	Jeff George vs. S.D., 11/28/99 (28 of 43)
363	Daunte Culpepper @ G.B., 11/14/04 (27 of 44)
361	Steve Dils @ T.B., 9/5/81 (37 of 62)
361	Wade Wilson vs. N.O., 12/21/86 (24 of 39)
360	Daunte Culpepper vs. Chi., 9/26/04 (19 of 30)
359	Randall Cunningham @ Dal., 11/26/98 (17 of 35)
357	Daunte Culpepper, vs. Car., 11/19/00 (22 of 29)
355	Warren Moon @ Ari., 10/2/94 (29 of 47)
355	Daunte Culpepper vs. Mia., 9/10/00 (23 of 37)
349	Warren Moon @ N.E., 11/13/94 (26 of 42)
349	Randall Cunningham vs. Chi., 12/6/98 (21 of 31)
348	Todd Bouman vs. Tenn., 12/9/01 (21 of 31)
347	Fran Tarkenton @ Wash., 11/30/75 (27 of 37)
347	Fran Tarkenton vs. Det., 11/7/76 (17 of 25)
347 345	Sean Salisbury vs. S.D., 11/7/93 (29 of 47) Randall Cunningham @ Balt., 12/13/98 (32 of 55)
344	Brett Favre vs. Det., 11/15/09 (20 of 29)
343	Tommy Kramer @ St.L., 10/25/81 (25 of 55)
343	Daunte Culpepper @ Phi., 9/20/04 (37 of 47)
342	Tommy Kramer vs. Chi., 11/28/82 (26 of 35)
342	Warren Moon @ Ariz., 11/12/95 (24 of 43)
339	Wade Wilson vs. T.B., 11/30/86 (22 of 33)
338	Warren Moon vs. N.O., 11/19/95 (25 of 32)
335	Wade Wilson @ T.B., 10/23/88 (22 of 30)
335	Daunte Culpepper vs. G.B., 12/17/00 (23 of 38)
334	Brad Johnson vs. T.B., 9/14/97 (29 of 44)
334	Brett Favre @ Pit., 10/25/09 (34 of 51)
333	Tommy Kramer vs. Det., 9/20/81 (25 of 42)
332	Warren Moon @ T.B., 10/15/95 (33 of 48)
332	Daunte Culpepper @ N.O., 10/7/01 (23 of 34)
330	Tommy Kramer @ Atl., 11/23/81 (24 of 47)

330	Daunte Culpepper @ St.L., 11/30/03 (33 of 47)	152	Ahmad Rashad vs. S.F., 9/2/79 (7 rec.)	122	Gene Washington @ Chi., 10/11/70 (8 rec.)
328	Tommy Kramer vs. NYJ, 12/26/82 (32 of 56)	151	Ahmad Rashad @ Atl., 11/23/81 (9 rec.)	122	Randy Moss vs. Chi., 10/10/99 (8 rec.)
327	Fran Tarkenton vs. LA Rams, 10/16/66 (21 of 31)	151	Cris Carter @ Phil., 10/15/90 (6 rec.)	122	Bernard Berrian vs. Chi., 11/30/08 (4 rec.)
326	Warren Moon vs. Mia., 9/25/94 (26 of 37)	151	Cris Carter vs. N.O., 11/6/94 (12 rec.)	121	Ahmad Rashad vs. S.F., 12/4/77 (7 rec.)
324	Tommy Kramer vs. T.B., 11/16/80 (24 of 37)	151	Randy Moss vs. Den., 10/19/03 (10 rec.)	121	Jake Reed vs. NYJ, 11/20/94 (5 rec.)
322	Tommy Kramer @ S.F., 10/12/86 (26 of 41)	150	Jake Reed @ NY Jets, 11/23/97 (8 rec.)	121	Cris Carter @ Buff., 8/31/97 (8 rec.)
322	Daunte Culpepper vs. T.B., 9/30/01 (30 of 44)	150	Randy Moss @ G.B., 9/7/03 (9 rec.)	120	Sammy White @ Mia., 12/11/76 (9 rec.)
321	Tommy Kramer vs. Phi., 12/22/85 (21 of 36)	150	Marcus Robinson @ Hou., 10/10/04 (9 rec.)	120	Sammy White vs. T.B., 11/16/80 (6 rec.)
321	Brett Favre @ Chi., 12/28/09 (26 of 40)	149	Jake Reed @ Det., 11/23/95 (6 rec.)	120	Terry LeCount @ S.D., 10/11/81 (6 rec.)
319	Fran Tarkenton vs. LA Rams, 11/19/72 (14 of 28)	148	Jake Reed @ Atl., 9/8/96 (4 rec.)	120	Sammy White @ St.L. Cards, 10/25/81 (7 red
318	Rich Gannon @ Cinn., 9/27/92 (25 of 32)	148	Koren Robinson @ Det, 12/4/05 (4 rec.)	120	Randy Moss vs. T.B., 10/3/99 (4 rec.)
317	Fran Tarkenton vs. N.O., 12/1/74 (20 of 29)	146	Anthony Carter vs. Den., 11/4/90 (5 rec.)	120	Randy Moss @ S.D., 11/9/03 (11 rec.)
317	Rich Gannon @ N.E., 10/20/91 (35 of 63)	144	Anthony Carter @ Atl., 12/15/85 (7 rec.)	119	Tommy Mason vs. LA Rams, 11/25/62 (5 rec
316	Fran Tarkenton @ Oak., 12/17/78 (23 of 38)	144	James Brim vs. G.B., 10/4/87 (6 rec.)	119	Gene Washington vs. Cle., 11/9/69 (7 rec.)
316	Brad Johnson vs. N.O., 11/8/98 (28 of 38)	144	Cris Carter @ Den., 10/31/99 (8 rec.)	119	Jake Reed @ G.B., 9/21/97 (9 rec.)
316	Brett Favre vs. NYG., 1/3/10 (25 of 31)	144	Randy Moss @ Dall., 11/23/00 (7 rec.)	119	Cris Carter @ G.B., 10/5/98 (8 rec.)
315	Tommy Kramer @ Atl., 12/15/85 (22 of 43)	144	Randy Moss @ Pitt., 12/2/01 (8 rec.)	119	Cris Carter vs. Ariz., 11/12/00 (11 rec.)
314	Steve Dils @ St.L., 10/30/83 (27 of 38)	144	Randy Moss @ Det., 12/16/01 (7 rec.)	119	Randy Moss vs. Chi., 10/27/02 (9 rec.)
313	Daunte Culpepper @ T.B., 10/29/00 (29 of 53)	142	Jim Phillips vs. LA, 10/16/66 (6 rec.)	119	Randy Moss vs. Chi., 9/26/04 (7 rec.)
312	Brad Johnson @ NYJ, 11/23/97 (24 of 35)	142	Ahmad Rashad vs. Cle., 12/14/80 (9 rec.)	118	Hugh McElhenny vs. G.B., 10/14/62 (5 rec.)
312	Daunte Culpepper @ N.O., 12/15/02 (26 of 36)	142	Sammy White @ Buff., 9/16/82 (9 rec.)	118	Paul Flatley vs. Chi., 10/2/66 (5 rec.)
312	Daunte Culpepper @ Det., 12/29/02 (21 of 29)	142	Qadry Ismail vs. N.O., 11/19/95 (5 rec.)	118	Sam McCullum @ K.C., 12/14/74 (6 rec.)
311	Fran Tarkenton vs. Chi., 9/20/64 (22 of 34)	142	Cris Carter @ Sea., 11/10/96 (7 rec.)	118	Chuck Foreman vs. NYG, 10/17/76 (8 rec.)
311	Tommy Kramer vs. S.D., 10/20/85 (31 of 46)	141	Anthony Carter @ G.B., 10/28/90 (9 rec.)	118	Anthony Carter vs. Cinn., 12/25/89 (7 rec.)
309	Tommy Kramer vs. T.B., 12/8/85 (21 of 36)	141	Cris Carter @ Chi., 11/14/99 (9 rec.)	118	Cris Carter vs. Phoe. Cards, 10/13/91 (6 rec.)
309	Wade Wilson @ G.B., 11/26/89 (23 of 38)	141	Nate Burleson @ G.B., 11/14/04 (11 rec.)	118	Jake Reed @ Chi., 9/7/97 (12 rec.)
309	Randall Cunningham vs. Chi., 10/10/99 (25 of 47)	140	Ted Brown vs. Det., 11/9/80 (9 rec.)	118	Randy Moss vs. T.B., 10/9/00 (5 rec.)
308	Tommy Kramer @ N.E., 12/16/79 (35 of 61)	140	Sammy White vs. Oak., 9/14/81 (7 rec.)	117	John Gilliam vs. N.E., 10/27/74 (5 rec.)
307	Fran Tarkenton @ N.O., 11/16/75 (25 of 39)	140	Hassan Jones vs. Pitt., 9/21/86 (6 rec.)	117	Ahmad Rashad vs. T.B., 10/28/79 (7 rec.)
306	Warren Moon vs. Chi., 12/1/94 (27 of 48)	139	John Gilliam vs. Chi., 11/25/73 (5 rec.)	117	Anthony Carter @ LA Rams, 9/20/87 (4 rec.)
303	Steve Dils vs. G.B., 11/13/83 (21 of 37)	139	John Gilliam @ N.O., 11/16/75 (6 rec.)	117	Jake Reed @ T.B., 11/1/98 (6 rec.)
303	Wade Wilson vs. Cinn., 12/25/89 (19 of 35)	139	Sammy White vs. LA Rams, 9/19/76 (9 rec.)	117	Qadry Ismail @ NYG, 10/10/94 (7 rec.)
302	Daunte Culpepper vs. Ariz., 11/12/00 (25 of 32)	139	Ahmad Rashad @ Det., 12/18/77 (8 rec.)	116	Bill Brown @ LA Rams, 11/19/72 (5 rec.)
301	Brett Favre vs. S.F., 9/27/09 (24 of 46)	138	Cris Carter vs. Car., 11/19/00 (8 rec.)	116	John Gilliam vs. Phil., 10/21/73 (6 rec.)
300	Daunte Culpepper vs. N.O., 9/25/05 (21 of 29)	137	Ray Poage vs. S.F., 9/29/63 (4 rec.)	116	Rickey Young @ N.E., 12/16/79 (15 rec.)
_		137	John Henderson @ Bos., 12/13/70 (8 rec.)	116	Cris Carter vs. N.E., 11/2/97 (8 rec.)
	eer 300-Yard Passing Games	137	Darrin Nelson vs. G.B., 11/13/83 (7 rec.)	116	Cris Carter vs. Dall., 11/8/99 (9 rec.)
No.		137	Cris Carter vs. N.O., 11/19/95 (12 rec.)	115	Ahmad Rashad @ Oak., 12/17/78 (5 rec.)
	Tommy Kramer9-10	136	Jim Lash vs. G.B., 11/17/74 (6 rec.)		Ted Brown vs. Det., 9/20/81 (9 rec.)
	Daunte Culpepper11-8	136	Ahmad Rashad vs. G.B., 9/23/79 (9 rec.)	115	Joe Senser vs. NYJ, 12/26/82 (10 rec.)
	Warren Moon5-5	136	Cris Carter vs. T.B., 12/3/95 (6 rec.)	115	Cris Carter vs. Hou. Oilers, 10/8/95 (12 rec.)
9.	Fran Tarkenton6-3	136	Cris Carter vs. S.D., 11/28/99 (11 rec.)	115	Cris Carter @ T.B., 10/29/00 (7 rec.)

Randy Moss vs. G.B., 12/17/00 (4 rec.)

136 Visanthe Shiancoe vs. Atl., 12/21/08 (7 rec.)

Sidney Rice @ Pit., 10/25/09 (10 rec.)

Rickey Young @ N.O., 9/3/78 (12 rec.)

Cris Carter @ Den., 11/14/93 (6 rec.)

Jake Reed @ Oak., 11/17/96 (4 rec.)

Jake Reed vs. Phil., 9/28/97 (6 rec.)

Randy Moss vs. Atl., 12/1/02 (9 rec.)

Nate Burleson @ N.O., 10/17/04 (6 rec.)

Nate Burleson @ Det., 12/19/04 (5 rec.)

Gene Washington @ Chi., 10/27/68 (6 rec.)

Mike Jones @ LA Raiders, 10/14/84 (5 rec.)

Anthony Carter vs. Phil., 12/22/85 (6 rec.)

Hassan Jones @ Dall., 11/13/88 (3 rec.)

Chuck Foreman @ Dall., 10/6/74 (5 rec.)

Sammy White vs. Dall., 10/7/79 (7 rec.)

Randy Moss vs. G.B., 12/20/99 (5 rec.)

Bernard Berrian vs. Det., 10/12/08 (5 rec.)

Jake Reed vs. T.B., 9/14/97 (6 rec.)

Cris Carter @ NYG. 12/26/99 (5 rec.)

130 Charley Ferguson @ Chi., 11/11/62 (3 rec.)

130 Randy Moss @ G.B., 11/6/00 (6 rec.)

129 John Gilliam vs. Det., 11/11/73 (5 rec.)

Jake Reed vs. G.B., 9/22/96 (7 rec.)

Bill Brown @ Chi., 12/13/64 (3 rec.)

Jake Reed vs. Mia., 9/25/94 (9 rec.)

127 Randy Moss vs. S.D., 11/28/99 (7 rec.)

126 Moe Williams @ S.D., 11/9/03 (11 rec.)

125 Randy Moss @ Det., 10/17/99 (10 rec.)

125 Randy Moss vs. NYG. 10/26/03 (7 rec.)

124 Anthony Carter @ Phil., 12/1/85 (5 rec.)

Cris Carter vs. Chi., 12/1/94 (9 rec.)

123 Anthony Carter @ T.B., 10/23/88 (6 rec.)

123 Anthony Carter vs. Hou., 9/10/89 (7 rec.)

Gordon Smith @ S.F., 11/26/61 (3 rec.)

124 Cris Carter @ Cinn., 9/27/92 (11 rec.)

124 Cris Carter vs. Clev., 12/9/95 (8 rec.)

126 Bob Grim @ Det., 9/20/71 (7 rec.)

Leo Lewis vs. Wash., 11/29/84 (7 rec.)

John Henderson @ Atl., 12/20/70 (7 rec.)

Cris Carter vs. LA Raiders, 12/22/90 (8 rec.)

Paul Flatley vs. G.B., 11/21/65 (6 rec.)

Randy Moss vs. Sea., 12/7/03 (8 rec.)

135 Cris Carter @ Dall., 11/26/98 (7 rec.)

136

134

134

134

134

134

134

134

133

133

133

132

132

132

131

131

131

131

131

131

130

129

129

128

127

127

124

123

19Tommy	Kramer	9-10
19Daunte	Culpepper	11-8
10Warren	Moon	5-5
9Fran Ta	rkenton	6-3
7Wade V	Vilson	5-2
6Randall	Cunningham	4-2
6 Brett Fa	avre	4-2
3Steve D	ils	0-3
3Brad Jo	hnson	1-2
2Rich Ga	ınnon	1-1
2Sean Sa	alisbury	1-1
2Jeff Geo	orge	2-0
1Joe Kar	p	1-0
1Todd B	ouman	1-0

RECEIVING

210 Sammy White vs. Det., 11/7/76 (7 rec.) 204 Randy Moss @ Chi., 11/14/99 (12 rec.) 202 Paul Flatley @ S.F., 10/24/65 (7 rec.) 201 Sidney Rice vs. Det., 11/15/09 (7 rec.) Randy Moss @ G.B., 10/5/98 (5 rec.) 190 188 Anthony Carter vs. Det., 11/6/88 (8 rec.) Anthony Carter @ Dal., 11/26/87 (8 rec.) 184 179 Steve Jordan @ Wash., 11/2/86 (6 rec.) Sammy White vs. Chi., 11/28/82 (10 rec.) 176 Sidney Rice vs. Bal., 10/18/09 (6 rec.) 174 Paul Flatley vs. Det., 11/24/63 (6 rec.) 172 Gene Washington vs. Balt., 9/28/69 (6 rec.) 172 Randy Moss vs. S.F., 9/28/03 (8 rec.) 171 Randy Moss vs. NYG, 11/19/01 (10 rec.) Cris Carter vs. Mia., 9/10/00 (9 rec.) 168 Randy Moss @ Det., 10/1/00 (7 rec.) 168 167 Cris Carter @ Ari., 10/2/94 (14 rec.) 164 Anthony Carter vs. S.D., 11/7/93 (10 rec.) 163 Randy Moss @ Dal., 11/26/98 (3 rec.) 162 Hassan Jones @ T.B., 12/16/90 (7 rec.) Ahmad Rashad vs. Atl., 9/7/80 (11 rec.) 160 160 Randy Moss @ St. L., 11/30/03 (10 rec.) Leo Lewis @ Wash., 11/2/86 (3 rec.) 159 158 Randy Moss vs. Tenn, 12/9/01 (7 rec.) 157 Cris Carter @ Ari., 11/12/95 (12 rec.) Jake Reed vs. N.O.,11/6/94 (8 rec.) 157 156 Paul Flatley vs. Balt., 11/17/63 (7 rec.) 155 Randy Moss vs. Det., 1/2/00 (5 rec.) Jake Reed vs. Chi., 10/28/96 (11 rec.) 153 Randy Moss vs. G.B., 11/22/98 (8 rec.)

152 Gene Washington @ NYG, 9/21/69 (7 rec.)

vs. Chi., 10/10/99 (8 rec.) ian vs. Chi., 11/30/08 (4 rec.) ad vs. S.F., 12/4/77 (7 rec.) NYJ, 11/20/94 (5 rec.) Buff., 8/31/97 (8 rec.) e @ Mia., 12/11/76 (9 rec.) e vs. T.B., 11/16/80 (6 rec.) nt @ S.D., 10/11/81 (6 rec.) e @ St.L. Cards, 10/25/81 (7 rec.) vs. T.B., 10/3/99 (4 rec.) @ S.D., 11/9/03 (11 rec.) on vs. LA Rams, 11/25/62 (5 rec.) gton vs. Cle., 11/9/69 (7 rec.) G.B., 9/21/97 (9 rec.) G.B., 10/5/98 (8 rec.) . Ariz., 11/12/00 (11 rec.) vs. Chi., 10/27/02 (9 rec.) vs. Chi., 9/26/04 (7 rec.) nny vs. G.B., 10/14/62 (5 rec.) s. Chi., 10/2/66 (5 rec.) m @ K.C., 12/14/74 (6 rec.) an vs. NYG, 10/17/76 (8 rec.) er vs. Cinn., 12/25/89 (7 rec.) . Phoe. Cards. 10/13/91 (6 rec.) Chi.. 9/7/97 (12 rec.) vs. T.B., 10/9/00 (5 rec.) vs. N.E., 10/27/74 (5 rec.) ad vs. T.B., 10/28/79 (7 rec.) er @ LA Rams, 9/20/87 (4 rec.) T.B., 11/1/98 (6 rec.) @ NYG, 10/10/94 (7 rec.) LA Rams, 11/19/72 (5 rec.) vs. Phil., 10/21/73 (6 rec.) @ N.E., 12/16/79 (15 rec.) . N.E., 11/2/97 (8 rec.) . Dall., 11/8/99 (9 rec.) ad @ Oak., 12/17/78 (5 rec.) Det., 9/20/81 (9 rec.) s. NYJ. 12/26/82 (10 rec.) . Hou. Oilers, 10/8/95 (12 rec.) 115 Cris Carter @ T.B., 10/29/00 (7 rec.) Randy Moss vs. G.B., 11/17/02 (6 rec.) 115 115 Kelly Campbell @ Oak., 11/16/03 (4 rec.) Cris Carter @ N.E., 10/20/91 (10 rec.) 114 113 Tommy Mason vs. Phil., 10/28/62 (4 rec.) 113 Anthony Carter vs. Phil., 9/25/88 (6 rec.) 113 Cris Carter @ Wash., 12/31/93 (7 rec.) 113 Randy Moss @ N.O., 12/15/02 (11 rec.) 112 Jerry Reichow vs. LA Rams, 12/3/61 (6 rec.) 112 Jim Lash vs. N.O., 12/1/74 (3 rec.) 112 Sammy White @ Chi., 12/6/81 (8 rec.) 112 Steve Jordan vs. G.B., 9/28/86 (6 rec.) 112 Cris Carter vs. G.B., 12/21/91 (7 rec.) 112 Sidney Rice vs. NYG., 11/15/09 (7 rec.) 111 John Gilliam vs. N.O., 11/5/72 (4 rec.) 111 John Gilliam vs. Chi., 12/3/72 (5 rec.) 111 Anthony Carter @ Det., 11/9/86 (5 rec.) 111 Cris Carter vs. Det., 11/24/91 (7 rec.) 111 Anthony Carter @ Den., 11/14/93 (4 rec.) 111 Cris Carter @ Buff., 12/11/94 (9 rec.) 111 Jake Reed @ Cinn., 12/24/95 (5 rec.) 111 Cris Carter @ Chi., 10/15/00 (7 rec.) 111 Cris Carter vs. Det., 10/14/01 (8 rec.) 111 Randy Moss vs. Buf., 9/15/02 (11 rec.) 111 Randy Moss vs. K.C., 12/20/03 (7 rec.) 110 Tony Galbreath vs. T.B., 11/6/83 (11 rec.) 110 Mike Jones @ T.B., 10/7/84 (6 rec.) Terry Allen @ LA Rams, 11/29/92 (10 rec.) 110 110 Randy Moss vs. Buff., 10/22/00 (5 rec.) 110 Randy Moss vs. Mia., 12/21/02 (7 rec.) 110 Nate Burleson vs. G.B., 12/24/04 (2 rec.) 110 Bernard Berrian @ N.O., 10/6/08 (6 rec.) 109 Bill Brown vs. St.L., 10/8/67 (3 rec.) 109 John Gilliam @ Det., 9/24/72 (4 rec.) 109 John Gilliam vs. N.O., 12/1/74 (5 rec.) 109 Ahmad Rashad vs. Chi., 10/10/76 (7 rec.) 109 Ted Brown @ S.D., 10/11/81 (5 rec.) 109 Anthony Carter vs. Det., 10/15/92 (5 rec.) 109 Cris Carter vs. Wash., 10/18/98 (5 rec.) 109 Randy Moss @ Det., 12/29/02 (6 rec.) 108 Jake Reed @ G.B., 9/26/99 (6 rec.) 107 Paul Flatley @ G.B., 11/10/63 (3 rec.) 107 John Gilliam @ S.F., 10/14/73 (7 rec.) Ahmad Rashad vs. Phil., 12/3/78 (9 rec.) 107

107 Terry LeCount vs. S.F., 9/8/83 (5 rec.)

107	Sammy White vs. Dall., 10/2/83 (3 rec.)	102	Randy Moss @ Det., 12/19/04 (4 rec.)	3Qadry Ismail	2-1
107	Jake Reed vs. Dall., 9/17/95 (7 rec.)	102	Troy Williamson vs. Car., 9/17/06 (6 rec.)	3Bill Brown	
107	Cris Carter @ Chi., 9/7/97 (9 rec.)	101	Gene Washington @ Bos., 12/13/70 (7 rec.)	3Ted Brown	3-0
107	Cris Carter vs. Buff., 10/22/00 (7 rec.)	101	Bob Grim @ G.B., 10/17/71 (7 rec.)	3Leo Lewis	1-2
106	Charley Ferguson @ Pitt., 11/3/62 (4 rec.)	101	Joe Senser vs. T.B., 11/8/81 (8 rec.)	3Mike Jones	2-1
106	Ray Poage vs. G.B., 10/13/63 (3 rec.)	101	Leo Lewis @ Det., 9/23/84 (5 rec.)	2Jerry Reichow	2-0
106	John Gilliam @ G.B., 10/29/72 (5 rec.)	101	Hassan Jones vs. T.B., 9/30/90 (5 rec.)	2 Tommy Mason	
106	Chuck Foreman @ N.O., 9/12/76 (7 rec.)	101	Adrian Cooper vs. NYJ, 11/20/94 (7 rec.)	2Charley Ferguson	
106	Hassan Jones vs. G.B., 9/28/86 (6 rec.)	101	Qadry Ismail vs. T.B., 11/27/94 (6 rec.)	2Ray Poage	
106	Anthony Carter vs. Chi., 12/6/87 (3 rec.)	101	Percy Harvin vs. Chi., 11/29/09 (6 rec.)	2John Henderson	
106	Anthony Carter @ T.B., 12/16/90 (8 rec.)	100	Sammy White @ Det., 9/30/79 (6 rec.)	2Bob Grim	2-0
106	Cris Carter @ G.B., 12/19/93 (6 rec.)	100	Joe Senser @ S.D., 10/11/81 (7 rec.)	2Jim Lash	
106	Randy Moss vs. Chi., 12/6/98 (8 rec.)	100	Joe Senser @ St L Cards, 10/25/81 (5 rec.)	2Rickey Young	0-2
106	Randy Moss vs. Car., 11/19/00 (5 rec.)	100	Hassan Jones vs. N.O., 12/21/86 (5 rec.)	2Terry LeCount	
105	Paul Flatley vs. L.A Rams, 11/7/65 (5 rec.)	100	Cris Carter vs. NYJ, 11/20/94 (9 rec.)	2Steve Jordan	
105	John Gilliam @ LA Rams, 11/19/72 (4 rec.)	100	Jake Reed vs. Oak., 9/19/99 (5 rec.)	1Gordie Smith	
105	Chuck Foreman vs. NYJ, 10/12/75 (9 rec.)		, , , , , , , , , , , , , , , , , , , ,	1Hugh McElhenny	0-1
105	Cris Carter @ NYJ, 11/23/97 (6 rec.)	Car	eer 100-Yard Receiving Games	1Tom Hall	1-0
104	Sammy White vs. Det., 10/9/77 (4 rec.)	No.	Player W-L	1Jim Phillips	1-0
104	Mike Jones vs. T.B., 12/8/85 (4 rec.)	41	Randy Moss29-12	1Sam McCullum	1-0
104	Anthony Carter @ T.B., 11/21/93 (9 rec.)	40	Cris Carter30-10	1Terry Allen	1-0
104	Randy Moss vs. Ariz., 11/12/00 (7 rec.)	22	Anthony Carter12-10	1Tony Galbreath	
104	Onterrio Smith vs. Chi., 9/26/04 (6 rec.)	18	Jake Reed7-11	1Darrin Nelson	0-1
104	Randy Moss vs. Seattle, 12/12/04 (4 rec.)	13	John Gilliam12-1	1James Brim	0-1
104	Bernard Berrian vs. Hou., 11/2/08 (2 rec.)	13	Sammy White 6-6-1	1Adrian Cooper	0-1
103	Jerry Reichow vs. Chi., 9/17/61 (3 rec.)	13	Ahmad Rashad8-5	1Moe Williams	
103	Tom Hall @ G.B., 10/4/64 (7 rec.)	7	Paul Flatley3-4	1Kelly Campbell	0-1
103	Ahmad Rashad @ S.F., 11/19/76 (6 rec.)		Hassan Jones5-2	1Marcus Robinson	
103	Anthony Carter @ G.B., 11/26/89 (6 rec.)	6	Gene Washington4-2	1Onterrio Smith	1-0
103	Hassan Jones vs. N.O., 9/16/90 (4 rec.)	4	Bernard Berrian4-0	1Koren Robinson	1-0
102	John Gilliam vs. Hou., 10/13/74 (2 rec.)	4	Sidney Rice3-1	1Troy Williamson	1-0
102	Ahmad Rashad @ LA Rams, 12/2/79 (6 rec.)		Chuck Foreman4-0	1 Visanthe Shiancoe	
102	Anthony Carter vs. Chi., 9/19/85 (4 rec.)	4	Joe Senser2-2	1 Percy Harvin	1-0
102	Anthony Carter @ Det., 11/17/85 (6 rec.)	4	Nate Burleson2-2	BOLD indicates current Vikings p	layers
					-

VIKINGS ALL-TIME SCORING

Fred Cox, K, 1963-77. 15 0 0.0	PLAYER	YRS	TDR	TDP	TDRt	FGM/FGA (type of return)	1PT	2PT	SAF	POINTS
Cris Carfe, WR, 1990-95 Randy Moss, WR, 1998-2001 12 0. 10 10 11 11 1997-01 10 10 10 11 1997-01 10 10 10 10 11 1997-01 10 10 10 10 11 1997-01 10 10 10 10 10 1997-29 10 10 10 10 10 10 10 10 10 1	Fred Cox K 1963-77	15	0	0	0		519/539	0	0	1 365
Fual Reviz, K. 1990-95. Faul Reviz, K. 1990-90. Faul Reviz, K. 1990-90. Faul Reviz, K. 1998-2002. Faul Reviz, K. 1998-2002. Faul Reviz, K. 1998-2002. Faul Reviz, K. 1998-2003. Faul Re										670
Randy Moss, WR, 1998-2004. 7. 0. 90 1 (1 PR)									0	598
Gary Anderson, K. 1998-2002 5 0 0 109129 215/217 0 0 Bill Brown, RB, 1962-74 13 52 23 1 1(K0) -/- 0 0 Chuck Foreman, RB, 1973-79 7 52 23 0 -/- -/- 0 0 Rick Dammier, K. 1998-83 6 0 0 0 70706 154/167 0 0 Anthrony Carter, WR, 1985-93 9 2 52 0 -/- -/- 0 0 Ted Brown, RB, 1979-96 11 0 50 0 -/- -/- 0 0 Sammy White, WR, 1976-86 11 0 50 0 -/- -/- 0 0 Adrian Peterson, RB, 2007-09 3 40 1 0 -/- -/- 0 0 Tommy Mason, RB, 1961-66 6 28 11 0 -/- -/- 0 0 Dave Ostom, RB, 1989-90 8										
Bill Brown, RB, 1982-74	Gary Anderson, K. 1998-2002	5	0	0	0	109/129	215/217		0	542
Chuck Foreman, RB. 1973-79									0	456
Ryan Longwell, K, 2006-09									0	
Rick Danmeler, K. 1978-83									0	448
Anthony Carter, WR, 1985-93. 9. 2. 52. 0//- 0. 0. Ted Brown, RB, 1979-86. 8. 40. 13. 0//- 0. 0. Chuck Nelson, K, 1986-88. 3. 0. 0. 0. 55,77 128/133. 0. 0. Adrian Peterson, RB, 2007-99. 3. 40. 1. 0//- 0. 0. Tornmy Mason, RB, 1961-66. 6. 28. 11. 0//- 0. 0. Robert Smith, RB, 1993-2000. 8. 32. 6. 0//- 0. 0. Ahmad Rashad, WR, 1976-82. 7. 0. 34. 0//- 0. 0. Ahmad Rashad, WR, 1976-82. 7. 0. 34. 0//- 0. 0. Alake Reed, WR, 1991-99, 2001. 10. 0. 33. 0//- 0. 0. Jan Steerud, K, 1984-85. 2. 0. 0. 0. 0. 35/49. 71/74. 0. 0. Jan Steerud, K, 1984-95. 13. 1. 28. 0. 0. 0. 35/49. 71/74. 0. 0. 0. Alfred Anderson, RB, 1986-75. 4. 1. 27. 0//- 0. 0. Alfred Anderson, RB, 1986-91. 8. 22. 5. 0//- 0. 0. Alfred Anderson, RB, 1986-91. 8. 22. 5. 0//- 0. 0. Alfred Ry, 1998-94. 5. 33. 0//- 0. 0. Alfred Ry, 1998-94. 5. 33. 0//- 0. 0. Chuck Washinghas, 1998-94. 5. 33. 0//- 0. 0. Chuck Washinghas, 1998-94. 5. 33. 0//- 0. 0. Chuck Washinghas, 1998-99. 7. 0. 0. Chuck Washinghas, 1998-99. 7. 0. 0. 0. Chuck Washinghas, 1998-99. 7. 0. 0. 0. Chuck Washinghas, 1998-99. 7. 0. 0. 0. Chuck Washinghas, 1998-99. 7. 0. 0. 0. Chuck Washinghas, 1998-99. 1. 0. 0. 0. Chuck Washinghas, 1998-99. 1. 0. 0. 0. 0. Chuck Washinghas, 1998-99. 1. 0. 0. 0. 0. Chuck Washinghas, 1998-99. 1. 0. 0. 0. 0. Chassan Jones, WR, 1986-92. 7. 0. 0. 0. 0. Chassan Jones, WR, 1986-92. 7. 0. 0. 0. Chassan Jones, WR, 1986-92. 7. 0. 0. 0. Chassan Jones, WR, 1986-92. 7. 0. 0. 0. Chassan Jones, WR, 1986-92. 7. 0. 0. 0. Chassan Jones, WR, 1986-92. 7. 0. 0. 0. Chassan Jones, WR, 1986-92. 7. 0. 0. 0. Chassan Jones, WR, 1986-92. 7. 0. 0. 0. Chassan Jones, WR, 1986-92. 7. 0. 0. 0. Chassan Jones, WR, 1986-92. 7. 0. 0. 0. Chassan Jones, WR, 1986-92. 7. 0. 0. 0. Chassan Jones, WR, 1986-92. 7. 0. 0. 0. Chassan Jones, WR, 1986-92. 7. 0. 0. 0. Chassan Jones, WR, 1986-92. 7. 0. 0. 0. Chassan Jones, WR, 1986-92. 7. 0. 0. 0. 0. Chassan Jones, WR, 1986-92. 7. 0. 0. 0. 0. 0. 0. 0. 0. 0. 0. 0. 0. 0.							154/167	0	0	364
Ted Bröwn, RB, 1979-86. 8 40 13 0//- 0. 0. Sammy White, WR, 1976-86. 11 0. 50 0//- 0. 0. Chuck Nelson, K, 1986-88 3 0. 0. 0. 55/77 128/133 0. 0. 0. Adrian Peterson, RB, 2007-09 3. 4d 1. 0//- 0. 0. Tormy Mason, RB, 1961-66. 6. 28 11 0//- 0. 0. Tormy Mason, RB, 1961-66. 6. 28 11 0//- 0. 0. Dave Osborn, RB, 1965-75 11 29 7 0//- 0. 0. Dave Osborn, RB, 1965-75 11 29 7 0//- 0. 0. Ahmad Rashad, WR, 1976-82 7 0. 34 0//- 0. 0. Ahmad Rashad, WR, 1976-82 7 0. 34 0//- 0. 0. Dave Osborn, RB, 1965-75 11 29 7 0//- 0. 0. Dave Osborn, RB, 1965-75 11 29 7 0//- 0. 0. Dave Osborn, RB, 1965-75 11 0. 0. 33 0//- 1. 0. Dave Osborn, RB, 1969-80 7 29 0. 0//- 4 0. Dave Osborn, RB, 1999-9005 7 29 0. 0//- 4 0. Dave Osborn, RB, 1999-9005 7 29 0. 0//- 4 0. Dave Osborn, RB, 1999-9005 7 29 0. 0. 0//- 4 0. Dave Osborn, RB, 1999-9005 7 29 0. 0. 0//- 4 0. Dave Osborn, RB, 1999-9005 7 29 0. 0. 0//- 0. 0. Steve Jordan, TE, 1982-94 13 1. 28 0//- 0. 0. Steve Jordan, TE, 1982-94 13 1. 28 0//- 0. 0. Steve Jordan, TE, 1982-94 13 1. 28 0//- 0. 0. Dave Osborn, RB, 1984-91 8 22 5. 0//- 0. 0. Dave Osborn, RB, 1984-91 8 22 5. 0//- 0. 0. Dave Osborn, RB, 1984-91 8 22 5. 0//- 0. 0. Dave Osborn, RB, 1984-91 8 22 5. 0//- 0. 0. Dave Osborn, RB, 1984-91 8 22 5. 0//- 0. 0. Dave Osborn, RB, 1984-91 8 22 5. 0//- 0. 0. Dave Osborn, RB, 1984-91 8 22 5. 0//- 0. 0. Dave Osborn, RB, 1984-91 8 22 5. 0//- 0. 0. Dave Osborn, RB, 1984-91 8 22 5. 0//- 0. 0. Dave Osborn, RB, 1984-91 8 22 5. 0//- 0. 0. Dave Osborn, RB, 1984-91 8 22 5. 0//- 0. 0. Dave Osborn, RB, 1984-91 8 22 5. 0//- 0. 0. Dave Osborn, RB, 1984-91 8 20 0. 0//- 0. 0. Dave Osborn, RB, 1984-91 8 20 0. 0//- 0. 0. Dave Osborn, RB, 1984-91 8 20 0. 0//- 0. 0. Dave Osborn, RB, 1984-91 8 20 0. 0//- 0. 0. Dave Osborn, RB, 1984-91 8 20 0. 0//- 0. 0. Dave Osborn, RB, 1984-91 8 20 0. 0. 0. 0//- 0									0	324
Sammy White, WR, 1976-86. 11									0	318
Chuck Melson, K, 1986-88 3 0 0 0 5577 128/133 0 0 0 Adrian Peterson, RB, 2007-09 3 40 1 0 0 0 0 1 1 0 0										300
Adrian Peterson, RB, 2007-09 3										293
Tommy Mason, RB, 1981-66. 6 28 11 0. √- √- √- √- 1 0. 0. 7- √- √- √- √- 1 0.										
Robert Smith, RB, 1939-2000										
Dave Osborn, RB, 1965-75.										230
Ahmad Rashad, WR, 1976-82										
Jake Reed, WR, 1991-99, 2001. 10 0 33 0										204
Daunte Culpepper, OB, 1999-2005. 7, 29 0/ 4, 0. Jan Stenerul, K. 1984-85. 2 0. 0 35/49. 71/74. 0. 0 35/49. 71/74. 0. 0 35/49. 71/74. 0. 0 35/49. 71/74. 0. 0 35/49. 71/74. 0. 0 35/49. 71/74. 0. 0 35/49. 71/74. 0. 0 35/49. 71/74. 0. 0 35/49. 71/74. 0. 0 35/49. 71/74. 0. 0. 0 35/49. 71/74. 0. 0. 0 35/49. 71/74. 0. 0. 0 35/49. 71/74. 0. 0. 0 35/49. 71/74. 0. 0. 0 35/49. 71/74. 0. 0. 0 35/49. 71/74. 0. 0. 0 35/49. 71/74. 0. 0. 0 35/49. 71/74. 0. 0. 0 35/49. 71/74. 0. 0. 0 35/49. 71/74. 0. 0. 0 35/49. 71/74. 0. 0. 0 35/49. 71/74. 0. 0. 0 35/49. 71/74. 0. 0. 0 35/49. 71/74. 0. 0. 0 35/49. 3. 0//- 0. 0 0 35/49. 71/74. 0. 0. 0 35/49. 3. 0//- 0. 0 35/49. 3. 0//- 0. 0 35/49. 3. 0//- 0. 0 35/49. 3. 0//- 0. 0 35/49. 3. 0//- 0. 0 35/49. 3. 0//- 0. 0 35/49. 3. 3. 0//- 0. 0 35/49. 3. 3. 0//- 0. 0 35/49. 3. 3. 3. 0//- 0. 0 35/49. 3. 3. 3. 0//- 0. 0 35/49. 3. 3. 3. 0//- 0. 0 35/49. 3. 3. 3. 0//- 0. 0 35/49. 3. 3. 3. 3. 0//- 0. 0 35/49. 3. 3. 3. 3. 3. 3. 3. 3. 3. 3. 3. 3. 3.										
Jan Steve Jordan, Tt. 1984-95. 2. 0 0. 0. 35/49. 71/74 0. 0. 0. Steve Jordan, Tt. 1982-94 13 1 28 0//- 0 0. John Gilliam, WR, 1972-75. 4 1 27 0//- 0 0. 0. Alfred Anderson, RB. 1984-91 8. 22 5 0//- 0 0. 0. Alfred Anderson, RB. 1984-99 4 26 1. 0//- 0 0. 0. Terry Allen, RB, 1996-99 4 26 1. 0//- 0 0. 0. Terry Allen, RB, 1999-94 5 23 3 0//- 0 0. 0. Terry Allen, RB, 1999-94 5 23 3 0//- 0 0. 0. Mos Williams, RB, 1996-2000, V2-05. 9 9. 21 4 1. (1 KO) -/- 1 0. 0. Terschel Walker, RB, 1989-91 3 20 5 1. (1 KO) -/- 0 0. Rickey Young, RB, 1978-83. 6 10 14 0//- 0 0. Rickey Young, RB, 1978-83. 6 10 14 0//- 0 0. Terry Allen, RB, 1989-92 7 0. 24 0//- 0 0. Terry Allen, RB, 1989-92 7 0. 23 0//- 0 0. Darrin Nelson, RB, 1982-89, 91-92 10 18 5 0//- 0 0. Darrin Nelson, RB, 1982-89, 91-92 10 18 5 0//- 0 0. Chester Taylor, RB, 1967-72 6 0. 23 0//- 0 0. Chester Taylor, RB, 1967-72 6 0. 9. 0. 0//- 0 0. Chester Taylor, RB, 1967-72 6 0. 9. 0. 0//- 0 0. Chester Taylor, RB, 1967-72 6 0. 9. 0. 0//- 0 0. Chester Taylor, RB, 1967-72 6 0. 9. 0. 0//- 0. 0. Chester Taylor, RB, 1967-72 6 0. 9. 0. 0//- 0. 0. Chester Taylor, RB, 1967-72 6 0. 9. 0. 0//- 0. 0. Chester Taylor, RB, 1967-72 6 0. 9. 0. 0//- 0. 0. Chester Taylor, RB, 1967-72 6 0. 9. 0. 0//- 0. 0. Chester Taylor, RB, 1967-72 6 0. 9. 0. 0//- 0. 0. Chester Taylor, RB, 1967-72 6 0. 9. 0. 0//- 0. 0. Chester Taylor, RB, 1967-72 6 0. 9. 0. 0//- 0. 0. 0. Chester Taylor, RB, 1967-72 6 0. 9. 0. 0//- 0. 0. 0. Chester Taylor, RB, 1967-72 6 0. 9. 0. 0//- 0. 0. 0. Chester Taylor, RB, 1967-72 6 0. 9. 0. 0//- 0. 0. 0. Chester Taylor, RB, 1967-72 6 0. 9. 0. 0//- 0. 0. 0. Chester Taylor, RB, 1967-72 6 0. 9. 0. 0//- 0. 0. 0. Chester Taylor, RB, 2006-09. 4 18 3. 3. 0//- 0. 0. 0. Chester Taylor, RB, 2006-09. 4 18 3. 3. 0//- 0. 0. 0. Chester Taylor, RB, 2006-09. 4 18 3. 3. 0//- 0. 0. 0. Chester Taylor, RB, 2006-09. 4										
Steve Jordan, TE, 1982-94										
John Gilliam, WR, 1972-75. 4 1 27. 0//- 0. 0. Alfred Anderson, RB, 1984-91 8 22 5 0//- 0. 0. Lerry Hoarf, RB, 1996-99 4 26 1 0//- 0. 0. Terry Allen, RB, 1996-99 4 26 1 0//- 0. 0. Terry Allen, RB, 1996-904 5 23 3 0//- 0. 0. Moe Williams, RB, 1996-2000, '02-05. 9 21 .4 1. (1 KO) -/- 1. 0. Herschel Walker, RB, 1989-91 3 20. 5 1. (1 KO) -/- 0. 0. Rickey Young, RB, 1978-83. 6 10 14 0//- 0. 0. Rickey Young, RB, 1978-83. 6 10 14 0//- 0. 0. Gene Washington, WR, 1967-72 6 0. 23 0//- 0. 0. Gene Washington, WR, 1967-72 6 0. 23 0//- 0. 0. Darrin Nelson, RB, 1982-89, 91-92 10 18 5 0//- 0. 0. Chester Taylor, RB, 2006-09. 4 18 3. 0//- 0. 0. Chester Taylor, RB, 2006-09. 4 18 3. 0//- 0. 0. Clinton Jones, RB, 1967-72 6 19 0. 1 (1 KO) -/- 0. 0. Clinton Jones, RB, 1967-72 6 19 0. 1 (1 KO) -/- 0. 0. Clinton Jones, RB, 1967-72 6 19 0. 1 (1 KO) -/- 0. 0. Clinton Jones, RB, 1967-72 6 19 0. 0//- 0. 0. Clinton Jones, RB, 1967-72 6 19 0. 0//- 0. 0. Clinton Jones, RB, 1967-72 6 19 0. 0. 317.99 277.28 0. 0. Jerry Reichow, WR, 1961-64 4 0. 19 0//- 0. 0. Clinton Jones, RB, 1988-90 1 0. 0. 0. 317.99 277.28 0. 0. Jerry Reichow, WR, 1961-64 4 0. 19 0//- 0. 0. Clinton Jones, RB, RB, 1984-90. 7 13 5. 0//- 0. 0. Clinton Jones, RB, RB, 1984-90. 7 13 5. 0//- 0. 0. Clinton Jones, RB, RB, 1984-90. 7 13 5. 0//- 0. 0. Clinton Jones, RB, 1986-64 4 0. 19 0//- 0. 0. Clinton Jones, RB, 1986-64 4 0. 19 0//- 0. 0. Clinton Jones, RB, RB, 1984-90. 7 13 5. 0//- 0. 0. Clinton Jones, RB, RB, 1984-90. 7 13 5. 0//- 0. 0. Clinton Jones, RB, RB, 1984-90. 7 13 5. 0//- 0. 0. Clinton Jones, RB, RB, RB, RB, RB, RB, RB, RB, RB, RB										
Alfred Anderson, RB, 1984-91 8 22 .5 0//- 0 0 . Lerry Hoard, RB, 1986-99 4 26 1 0//- 0 0 . Terry Allen, RB, 1996-99 4 26 1 0//- 0 0 . Moe Williams, RB, 1996-2000, 02-05 9 21 .4 1										
Leroy Hoard, RB, 1986-99										
Terry Allen, RB, 1990-94 5 23 3 0										
Moe Williams, RB, 1996-2000, '02-05. 9 21 .4 1. (1 KO) .7 1. 0. Herschel Walker, RB, 1989-91. 3 20 5. 1. (1 KO) .7 0. 0. Rickey Young, RB, 1978-83. 6 10 14 0. .7 .7 0. 0. Hassan Jones, WR, 1986-92. 7 0 24 0. .7 .7 0 0. Gene Washington, WR, 1987-72. 6 0 23 0. .7 .7 0 0. Jarrin Nelson, RB, 1982-89, 91-92. 10 18 5 0. .7 .7 0 0. Fran Tarkenton, QB, 1961-66, 72-78. 13 22 .0 0. .7 .7 0 0. Chester Taylor, RB, 2006-09. 4 18 3 0. .7 .7 0 0. Clinton Jones, RB, 1967-72. 6 19 0 1. (1 KO) .7 .0 0. Jerry Reichow, WR, 1961-64										
Herschel Walker, RB, 1988-91 3 20 5. 1. (1 KO) -/- 0. 0. Rickey Young, RB, 1978-83. 6 10 14 0//- 0 0. Hassan Jones, WR, 1986-92 7 0. 24 0//- 0 0. Gene Washington, WR, 1986-92 7 0. 24 0//- 0 0. Darrin Nelson, RB, 1982-89, 91-92 10 18 5. 0//- 0 0. Darrin Nelson, RB, 1982-89, 91-92 10 18 5. 0//- 0 0. Chester Taylor, RB, 2006-09. 4 18 3. 0//- 0 0. Chester Taylor, RB, 2006-09. 4 18 3. 0//- 0 0. Chester Taylor, RB, 2006-09. 4 18 3. 0//- 0 0. Rich Karlis, K, 1989 1 0. 0. 0. 31/39 27/28 0. 0. 0. Jerry Neichow, WR, 1961-64 4 0. 19 0//- 0. 0. Allen Rick, RB, 1984-90 7. 13 6. 0//- 0. 0. Wisanihe Shiancoe, TE, 2007-09 3. 0. 19 0//- 0. 0. Visanihe Shiancoe, TE, 2007-09 3. 0. 19 0//- 0. 0. Stu Yolig, TE, 1970-80. 11 1 1 77 0//- 0. 0. Stu Yolig, TE, 1970-80. 11 1 1 77 0//- 0. 0. Paul Edinger, K, 2005 1 0. 0. 25/33 33/34 0. 0. Paul Edinger, K, 2005 5 1 0. 0//- 1. 0. 0. Marcus Robinson, WR, 1963-67 5 5 0. 17 0//- 0. 0. 0.										
Rickey Young, RB, 1978-8.3. 6 10 14 0										
Hassan Jones, WR, 1986-92										
Gene Washington, WR, 1967-72. 6 0 23 0										
Darrin Nelson, RB, 1982-89, 91-92 .10 18 .5 0										
Fran Tarkenton, QB, 1961-66, 72-78										
Chester Taylor, RB, 2006-09. 4. 18. 3. 0/ 0. 0. Clinton Jones, RB, 1967-72. 6. 19. 0. 1. (1 KC)/ 0. 0 Clinton Jones, RB, 1967-72. 6. 19. 0. 0. 317.99. 277.28. 0. 0 Jerry Reichow, WR, 1961-64. 4. 0. 19. 0// 0. 0 Jerry Reichow, WR, 1961-64. 4. 0. 19. 0// 0. 0 Jerry Reichow, WR, 1961-64. 4. 0. 19. 0// 0. 0 Jerry Reichow, WR, 1961-64. 9. 0. 19. 0// 0. 0 Jerry Reichow, WR, 1961-64. 10. 19. 0 19. 0// 0. 0 Stu Vojit, TE, 1970-80. 11. 1. 17. 0// 0. 0 50. Stu Vojit, TE, 1970-80. 11. 1. 17. 0// 0. 0 Jenny Ricardo, K, 1983-84. 2. 0. 0. 0 25/33. 33/34. 0. 0 Paul Edinger, K, 2005- 1. 0 0. 0 25/34. 31/31. 0. 0 Marcus Robinson, WR, 2004-06. 3. 0. 17. 1//- 1. 0//- 1. 0//- 0. 0// 0. 0/										
Clinton Jones, RB, 1967-72 6 190 1(1 KO) -/0 0. Rich Karlis, K, 1989 1 00 031/39 27/28 0 0 Alery Reichow, WR, 1961-64 4 019 0//0 0 Allen Rice, RB, 1984-90 713 60//0 0 Visanthe Shiance, TE, 2007-09 30 19 0//0 0 Stu Voigt, TE, 1970-80 11 1										
Rich Karlis, K, 1989 1 0 0 0 31/39 27/28 0 0 0 Jerry Reichow, WR, 1961-64 4 0 19 0 -/- /- 0 0 0 Jerry Reichow, WR, 1961-64 4 0 0 19 0 -/- /- 0 0 0 Jerry Reichow, WR, 1961-64 4 0 0 19 0 0 -/- /- 0 0 0 Jerry Reichow, WR, 1984-90 7 13 6 0 0 -/- /- 0 0 0 Jerry Reichow, WR, 1904-90 3 0 19 0 0 -/- /- 0 0 0 Stu Volgt, TE, 1970-80 11 1 1 77 0 -/- /- 0 0 0 Stu Volgt, TE, 1970-80 2 0 0 0 0 25/33 33/34 0 0 0 Paul Edinger, K, 2005 1 0 0 0 25/33 33/34 0 0 0 Marcus Robinson, WR, 2004-06 3 0 17 1 0 -/- /- 1 0 0 Marcus Robinson, WR, 2004-06 3 0 17 0 -/- /- 0 0 0										
Jerry Reichow, WR, 1961-64. 4 0 19 0 -/- -/- 0 0 Allen Rice, RB, 1984-90. 7 13 6 0 -/- -/- 0 0 Visanthe Shiancoe, TE, 2007-09. 3 0 19 0 -/- -/- 0 0 St Voigt, TE, 1970-80. 11 1 17 0 -/- -/- 0 0 Benny Ricardo, K, 1983-84. 2 0 0 0 25/33 33/34 0 0 Paul Edidnger, K, 2005. 1 0 0 0 25/54 31/31 0 0 Marcus Robinson, WR, 2004-06. 3 0 17 1 -/- -/- 1 0 Paul Fattey, WR, 1983-67. 5 0 17 0 -/- -/- 0 0										
Allen Rice, RB, 1984-90. 7. 136. 0// 0 0. Wisanthe Shiancoe, TE, 2007-09 3. 0. 19 0// 0 0. Stu Voigt, TE, 1970-80 11. 1 17. 0// 0 0. Benny Ricardo, K, 1983-84 2. 0. 0. 0. 25/33 33/34 0. 0. 0. Paul Edinger, K, 2005. 1. 0. 0. 0. 25/34 31/31 0. 0. Amrcus Robinson, WR, 2004-06 3. 0. 17. 1// 1. 0. Paul Fatley, WR, 1963-67 5. 0. 17. 0// 0. 0.										
Visanthe Shiancoe, TE, 2007-09 3 0 19 -/- -/- 0 0 Stu Voligi, TE, 1970-80 11 1 17 0 -/- -/- 0 0 Benny Ricardo, K, 1983-84 2 0 0 0 25/33 33/34 0 0 Paul Edinger, K, 2005 1 0 0 0 25/34 31/31 0 0 Marcus Robinson, WR, 2004-06 3 0 17 1 -/- -/- 1 0 Paul Fately, MR, 1963-67 5 0 17 0 -/- -/- 0 0	JETTY REICTIOW, WR, 1901-04	4	U	19	U	/	/	U	U	
Stu Voigt, TE, 1970-80 11 1 17 0 -/- -/- 0 0 Benny Ricardo, K, 1983-84 2 0 0 0 25/33 33/34 0 0 Paul Edinger, K, 2005 1 0 0 25/34 31/31 0 0 Marcus Robinson, WR, 2004-06 3 0 17 1 -/- -/- -/- 1 0 Paul Flatley, WR, 1963-67 5 0 17 0 -/- -/- 0 0										
Benny Ricardo, K, 1983-84 2 0 .0 .25/33 .33/34 .0 0 Paul Edinger, K, 2005 1 0 0 0 .25/54 .31/31 0 0 Marcus Robinson, WR, 2004-06 3 0 .17 1 /- /- .1 0 Paul Flatley, WR, 1963-67 5 0 .17 0 /- /- /- 0 0										
Paul Édinger, K, 2005. 1 0 0. 25/34 31/31 0 0. Marcus Robinson, WR, 2004-06 3 0. 17 1/- /- 1 0. Paul Fatley, WR, 1963-67 5 0 17 0 -//- 0 0.										
Marcus Robinson, WR, 2004-06 3										
Paul Flatley, WR, 1963-67										
Leo Lewis, WK, 1981-91										
Michael Bennett, RB, 2001-2005										

PLAYER	YRS	TDR	TDP	TDRt	FGM/FGA (type of return)	1PT	2PT	SAF	POINTS
Aaron Elling, K, 2003-04					18/25			0	102
Morten Andersen, K, 2004									99
Joe Senser, TE, 1979-84									
Scott Sisson, K, 1996 Sidney Rice, WR, 2007-09					22/29				
Nate Burleson, WR, 2003-05									
Gordon Smith, TF, 1961-65	5 5	0	13		-/-	-/-		0	78
John Beasley, TE, 1967-73									
Rick Fenney, RB, 1987-91	5	11	2	0	/	/	0	0	78
Bernard Berrian, WR, 2008-09									72
Qadry Ismail, WR, 1993-96									
Mike Mercer, K, 1961-62 Jim Lindsev. RB. 1966-72									
Oscar Reed, RB, 1968-74									
Ed Marinaro, RB, 1972-75									
Jim Christopherson, K, 1962	1	0	0	0	11/20	28/28	0	0	61
Donald Igwebuike, K, 1990									
Brent McClanahan, RB, 1973-80	8	6	4	0	/	/	0	0	60
Eddie Murray, K, 1997 Onterrio Smith. RB. 2003-04	1	0 7	U	0	12/17	23/24	0	0	59
Bob Grim, WR, 1967-71, 76-77									54
John Henderson, WR, 1968-72	5	0	9	0	-/-	-/-	0	0	54
Tommy Kramer, QB, 1977-89	13	8	1	0	/	/	0	0	54
Wade Wilson, QB, 1981-91	11	9	0	0	/	/	0	0	54
Tony Galbreath, RB, 1981-83									
D.J. Dozier, RB, 1987-91									
Andrew Glover, TE, 1997-99 Hal Bedsole, TE, 1964-66									
Robert Miller, RB, 1975-80									
Kelly Campbell, WR, 2002-04									
Percy Harvin, WR. 2009	1	0	6	2	(2 KR)	/	0	0	48
Hugh McElhenny, RB, 1961-62	2	3	3	1	(1 PR)	/	0	0	42
Tom Hall, WR, 1964-66, 68-69									42
Jim Phillips, WR, 1965-67	3	0	7	0	/	/	0	0	42
Terry LeCount, WR, 1979-83 Bob Bruer, TE, 1980-84	5		/	0	//	- /	0	0	42
Scottie Graham, RB, 1993-96		U 7	/ n	U	/	-/- -/-	U N	U	42
Amp Lee, RB, 1994-96	3		5	0	-/-	-/-	0	0	42
Jim Kleinsasser, FB/TE, 1999-2009									
Travis Taylor, WR, 2005-06	2	0	7	0	/	/	0	0	42
Charley Ferguson, WR, 1962									
Ed Sharockman, S, 1962-72	11	0	0	6	(3 INT, 2 BP, 1 FR)	/	0	0	36
Roger Craig, RB, 1992-93 Mewelde Moore, RB, 2004-07	2	5	1	0	/	/	0	0	36
Jermaine Wiggins, TE, 2004-06									
Charles Evans, RB, 1993-98		4	1	0	-/-	-/-	1	0	32
Greg Davis, K, 1997									
Joe Kapp, QB, 1967-69	3	5	0	0	/	/	0	0	30
Sam McCullum, WR, 1974-75, 82-83	4	0	5	0	/	/	0	0	30
Bob Tucker, TE, 1977-80									
Mike Mularkey, TE, 1983-88 Mike A. Jones, WR, 1983-85									
Jim Gustafson, WR, 1985-90									
David Palmer, RB, 1994-2000									
D'Wavne Bates, WR, 2002-2003	2	0	5	0		/	0	0	30
Ciatrick Fason, RB, 2005-06	2	5	0	0	/	/	0	0	30
Bobby Wade, WR, 2007-08	2	0	5	0		/	0		30
Andrew Jordan, TE, 1994-97, 99-01 Tarvaris Jackson, QB, 2006-09									28
Chris Walsh, WR, 1994-2002									28
Mel Triplett, RB, 1961-62	9 	3	1	n		/- /-	N	0 N	20
Tom Wilson, RB, 1963	1	4		0	//-	- /	0	0	24
Preston Carpenter, WR, 1966	1	0	4	0	/	/	0	0	24
Bobby Bryant, CB, 1968-80									
Paul Krause, S, 1968-79								0	
Jim Lash, WR, 1973-76 Joey Browner, S, 1983-91				1				0	24
Joey Browner, S, 1983-91 Anthony Parker, CB, 1992-94									
Dewayne Washington, CB, 1994-97									
Orlando Thomas, S, 1995-2001	7	0	0	4	(2 FR, 2 INT)	/	0	0	24
Matthew Hatchette, WR, 1997-2000	4	0	4	0	/	/	0	0	24
TEAM, 1961-2009									
Kevin Williams, DT, 2003-09									
Antoine Winfield, CB, 2004-09 Brad Johnson, QB, 1992-98, 2005-06		U	U	4	(Z IN1, 1 FK, 1 BLK)	·····/- ······	U	U	24
Brad Johnson, QB, 1992-98, 2005-06 Rov Winston, LB, 1962-76									
Mike Merriweather, LB, 1989-92									
Doug Brien, K, 2002									
Rip Hawkins, LB, 1961-65	5	0	0	3	(3 INT)	/	0	0	18
Carl Hilton, TE, 1986-89									
Rich Gannon, QB, 1987-92									
James Brim, WR, 1987 Audray McMillian, CB, 1989-93									
Jimmy Hitchcock, CB, 1989-93									
ommy mionouon, ob, 1330-33		U	U	J		/	U	U	10

PLAYER	YRS	TDR	TDP	TDRt	FGM/FGA (type of return)	1PT	2PT	SAF	POINTS
Johnny McWilliams, TE, 2000 Byron Chamberlain, TE, 2001-02					/				
Koren Robinson, WR, 2005									
Darren Sharper, S, 2005-08	4	Λ	n	3	(3 INT)	-/-		0 N	18
Troy Williamson, WR, 2005-07	3	0	3	0		-/	0	0	18
Billy McMullen, WR, 2006									
Artose Pinner, RB, 2006	1	3	0	0	/	/	0	0	18
Jeff Dugan, TE/FB, 2004-09									
Alan Page, DT, 1967-78									
Chris Doleman, DE, 1985-93, '99									
Wally Hilgenberg, LB, 1968-79									
Issiac Holt, CB, 1985-89									
Henry Thomas, DT, 1987-94 Raymond Hayes, RB, 1961	8	U		2	(2 FK)	/	U	I	14
Dave Middleton, WR, 1961									
Dave Middleton, WK, 1961 Doug Mayberry, RB, 1961-62	I	U	1	U					12
Billy Butler, RB/S, 1962-64		 N			(1 INT 1 PR)	-/-	0 N		12
Ray Poage, WR. 1963									
Earsell Mackbee, CB, 1965-69									
Phil King, RB, 1965-66									
Dale Hackbart, CB, 1966-70	5	0	0	2	(2 INT)	/	0	0	12
Bob Lee, QB, 1969-72, 75-78	8	2	0	0	/	/	0	0	12
Terry Brown, S, 1972-75									
Matt Blair, LB, 1974-85									
Sammy Johnson, RB, 1976-78									
Willie Teal, CB, 1980-86 Charlie Johnson, NT, 1982-84									
Carl Lee, CB, 1983-93									
Chris Martin, LB, 1983-88									
Najee Mustafaa, CB, 1987-92									
Al Noga, DE, 1988-92	5	0	0	2	(1 INT, 1 FR)	/	0	0	12
Brent Novoselsky, TE, 1989-94	6	0	2	0		/	0	0	12
Mike L. Jones, TE, 1990-91									
Carlos Jenkins, LB, 1991-94									
Mike Tice, TE, 1992-93, '95									
Barry Word, RB, 1993									
Dwayne Rudd, LB, 1997-00	4	0	0	2	(2 FR)	/	0	0	12
Travis Prentice, RB, 2001									
Corey Chavous, S, 2002-05 Jared Allen, DE, 2008-09									
Teddy Garcia, K. 1989									
Carl Eller, DE, 1964-78									
Randy Holloway, DE, 1978-84									10
Jim Marshall, DE, 1961-79									
Jim Prestel, DE, 1961-65	5	0	0	1	(1 INT)	/	0	1	8
Tommy Hannon, S, 1977-84	8	0	0	1	(1 INT)	/	0	1	8
Hunter Goodwin, TE, 1996-98, '02-03									
Randall Cunningham, QB, 1997-99 Dale Dawson, K, 1987	3	1	0	0	/	/	1	0	8
Dale Dawson, K, 1987 Bob Schnelker, WR, 1961									
A.D. Williams, WR, 1961									
Oscar Donahue, TE, 1962									
Bob Reed, RB, 1962-63									
Steve Stonebreaker, TE, 1962-63									
Don Hultz, DE, 1963	1	0	0	1	(1 INT)	/	0	0	6
Mike Reilly, LB, 1963									
Jim Boylan, WR, 1963-64									
Ron VanderKelen, QB, 1963-67									
Bill McWatters, RB, 1964									
George Rose, CB, 1964-66 Bill Barnes, RB, 1965-66	 າ	U	U n	I	(1 INT)	- / -	U n	U n	b
Lance Rentzel, WR. 1965-66									
Lonnie Warwick, LB, 1965-72									
Jim Hargrove, LB, 1967-70	4	0	0	1		/	0	0	
Billy Martin, TE, 1968	1	0	1	0	/	/	0		
Mike McGill, LB, 1968-70	3		0	1		/	0	0	6
Charlie West, S, 1968-73	6	0	0	1	(1 PR)	/	0	0	6
Kent Kramer, TE, 1969-70									
Norm Snead, QB, 1971	1	1	0	0	/	/- _.	0		6
Nate Wright, CB, 1971-80									
Amos Martin, LB, 1972-76 Steve Craig. TE. 1974-78									
Fred McNeill, LB, 1974-85									
Nate Allen, CB, 1976-78									
Kevin Miller, WR, 1978-80									
John Turner, S, 1978-83, '85, '87									
Kurt Knoff, S, 1979-82	4	0	0	1	(1 INT)	/	0	0	6
Keith Nord, S, 1979-85									
David Huffman, G/T, 1979-83, 85-90									
Doug Paschal, RB, 1980-81									
Eddie Payton, RB, 1980-82	3	0	0	1	(1 KO)	/	0	0	6
Walker Lee Ashley, LB, 1983-88, '90									
Dwight Collins, WR, 1984 Tim Newton, DT, 1985-89									
11111 NEWLUII, D I, 1300-03	U	U	U	1	(1 1,U)	/	U	U	0

PLAYER	YRS	TDR	TDP	TDRt	FGM/FGA (type of return)	1PT	2PT	SAF	POINTS
Keith Millard, DT, 1985-91	7	0	0	1	(1 FR)	/	0	0	6
Jesse Solomon, LB, 1986-89	4	Ö		1	(1 INT)	/	0	0	6
Jeff Womack, RB, 1987	1	0	1	0	/	/	0	0	6
Darryl Harris, RB, 1988	1	1	0	0	/	/	0	0	6
Brad Edwards, S, 1988-89					(1 INT)	/	0	0	6
Darryl Ingram, TE, 1989	1	0	1	0	/	/	0	0	6
	4	Ö	1	0	/	/	0	0	6
Keith Henderson, RB, 1992	1	1	0	0	/	/	0	0	6
Joe Johnson, WR, 1992	1	0	1	0	-/	/	0	0	6
Jack Del Rio, LB, 1992-95	4	0	0	1	(1 INT)	/	0	O	6
Lamar McGriggs, S, 1993-94	2	Ö		1	(1 INT)	/	0	0	6
James Harris, DE, 1993-95	3	0	0	1	(1 FR)	/	0	0	6
Alfred Jackson, CB, 1995-96	2	0	0	1	(1 INT)	/	0	O	6
Jeff Brady, LB, 1995-97	3	0	0	1	(1 FR)	/	0	0	6
Corev Fuller, CB, 1995-98	4	0	0	1	(1 FR)	/	0	0	6
David Frisch, TE, 1996	1	0	1	0	/	/	0	O	6
	5	Ö	0	1	(1 KO)	/	0	0	6
Kailee Wong, LB, 1998-01	4	0	0	1	(1 INT)	/	0	0	6
Carlester Crumpler, TE, 1999						/	0	0	6
John Davis, TE, 2000	1	Ö	1	0	/	/	0	0	6
Tyrone Carter, S, 2000-02	3	0	0	1	(1 FR)	/	0	0	6
Doug Chapman, RB, 2000-03					/	/	0	O	6
Lance Johnstone, DE, 2001-05	5	0	0	1		/	0	0	6
Derrick Alexander, WR, 2002	1	0	1	0	/	/	0	0	6
Brian Williams, CB, 2002-05					(1 INT)	- /	0	0	6
John Avery, RB, 2003	1	0	11	0	/	/	0	0	6
Chris Claiborne, LB, 2003-04	2	0	0	1	(1 INT)	/	0	0	6
Mike Nattiel, LB, 2003-04	2	0	0	1	(1 INT)	/	0	0	6
Gus Frerotte, QB, 2003-04, 2008	3	1	0	0	/	/	0	0	6
E.J. Henderson, LB, 2003-09	7	0	0	1	(1 INT)	/	0	0	6
Richard Owens, FB/TE, 2004-06	3	0	1	0	/	- /	0	0	6
Dovonte Edwards, CB, 2005-06	2	0	0	1		/	0	0	6
Napoleon Harris, LB, 2005-06, 2008	3	0	0	1	(1 FR)	/	0	0	6
Fred Smoot, CB, 2005-06		0			(1 INT)	/	0	0	6
Ray Edwards DE, 2006-09	4	0	0	1	(1 FR)	/	0	0	6
Ben Leber, LB. 2006-09	4	0	0	1	(1 FR)	/	0	0	6
Cedric Griffin, CB, 2006-09	4	0	0		(1 FR)	/	0	0	6
Dwight Smith, S, 2006-07	2	0	0	1	(1 INT)	/	0	0	6
Aundrae Allison, WR, 2007-08	2	0	0	1	(1 KO)	/	0	0	6
Robert Ferguson, WR, 2007-08	1	0	1	0	/	/	0	0	6
Greg Lewis, WR, 2009	1	0	1	0	/	/	0	0	6
Naufahu Tahi, FB, 2006-09	4	0	1	0	/	/	0	0	6
Jim Leo, DE, 1961-62	2	0	0	0	/	/	0	1	2
Joe Blahak, CB, 1974-75, '77	3	0	0	0	/	/	0	1	2
Autry Beamon, S, 1975-76	2	0	0	0	-/	/	0	1	2
Mark Mullaney, DE, 1975-87	13	Ö		0	/	/	0	1	2
Neil Elshire, DE, 1981-86	6	0	0	0	/	/	0	1	2
Joe Stepanek, DT, 1987					/	/	0	1	2
Ray Berry, LB, 1987-92					/	/	0	1	2
Mark Dusbabek, LB, 1989-92	4	Ö	0	0	/	/	0	1	2
		0			-/	/	0	1	2
Robin Sendlein, LB. 1981-84					-/	/		1	
Brooks Bollinger, 2006-07									
						,			

VIKINGS ALL-TIME STARTING QB RECORDS

Player	Yrs	Starts	Won	Lost	Tied	%	Player	Yrs	Starts	Won	Lost	Tied	%	
Fran Tarkenton, 1961-66, 72-78	13	171	92	73	6	.556	Jim McMahon, 1993	1	12	8	4	0	.667	
Tommy Kramer, 1977-89	13	110	54	56	0	.491	Bob Lee, 1969-72, 75-78	8	11	9	2	0	.818	
Daunte Culpepper, 1999-05	7	80	38	42	0	.475	Jeff George, 1999	1	10	8	2	0	.800	
Brad Johnson, 1992-98, 2005-06	9	46	28	18	0	.609	Sean Salisbury, 1990-94	5	9	5	4	0	.556	
Wade Wilson, 1981-91	11	48	27	21	0	.563	George Shaw, 1961	1	4	1	3	0	.250	
Joe Kapp, 1967-69	3	39	23	13	3	.590	Todd Bouman, 1997-02	6	3	1	2	0	.333	
Warren Moon, 1994-96	3	39	21	18	0	.538	Ron VanderKelen, 1963-67	5	3	0	3	0	.000	
Rich Gannon, 1987-92	6	35	19	16	0	.543	Tony Adams, 1987	1	3	0	3	0	.000	
Randall Cunningham, 1997-99	3	23	16	7	0	.696	Kelly Holcomb, 2007	1	3	0	3	0	.000	
Gary Cuozzo, 1968-71	4	21	16	5	0	.762	Norm Snead, 1971	1	2	2	0	0	1.000	
Brett Favre, 2009	- 1	16	12	4	0	.750	Bob Berry, 1965-67, 73-76	7	2	1	1	0	.500	
Gus Frerotte, 2003-04, 2008	3	13	10	3	0	.769	Archie Manning, 1983-84	2	2	0	2	0	.000	
Tarvaris Jackson, 2006-09	4	19	10	9	0	.526	Spergon Wynn, 2001	1	2	0	2	0	.000	
Steve Dils 1979-84	6	15	6	9	0	400	Brooks Bollinger, 2006-07	2	1	0	- 1	0	000	

VIKINGS ALL-TIME PASSING

PLAYER	ATT	COMP	PCT.	YARDS	TD	INT	LG	SK/YDS	RATING
Brett Favre (2009)								34/247	
Randall Cunningham (1997-99)		427	59.9	5,680	48	23	67t		94.2
Daunte Culpepper (1999-05)		1,678				86	82t		91.5
Warren Moon (1994-96)									
Brad Johnson (1992-98, 2005-06) Fran Tarkenton (1961-66, '72-78)		1,U3b	b2.U	11,U98	ხნ	48	82T	100/673	82.5
Tarvaris Jackson (2006-09)	4,009	2,030	3/./	33,098	239	194	09l	41//3,000	
Rich Gannon (1987-92)	1 002	32U	56.7	3,043	40	10	70+	01/470	73.9
Wade Wilson (1981-91)									73.4
Tommy Kramer (1977-89)									
Steve Dils (1979-84)								49/349	68.8
Gary Cuozzo (1968-71)	556	276	49 f	3 552	18	23	52t	46/334	63.7
Joe Kapp (1967-69)	669	351	50.2	4,807	37	47		82/676	
NON-QUALIFIERS - FEWER THAN 500 A									
PLAYER	ATT	COMP	PCT.	YARDS	TD	INT	LG	SK/YDS	RATING
Todd Bouman (1997-02)	95	54	56.8	880	8	4	80t	6/49	98.6
Jeff George (1999)	329	191	58.1	2,816	23	12	80t	28/228	94.2
Brooks Bollinger (2006-07)									
Gus Frerotte (2003-04, 08)									
Sean Salisbury (1990-94)	404	228		2,772	14	9	35	20/199	80.2
Jim McMahon (1993) Kelly Holcomb (2007)								12/87	
Bob Lee (1969-72, '75-78)									
Archie Manning (1983-84)								18/153	
George Shaw (1961)		JZ	55.5 50 5	54J					
Tony Adams (1987)	87	49	55.0	607	3	5	721 63t	19/130	64.3
Bob Berry (1965-67, '73-76)	194	63	50.8	708	7	я Я	501 59t	17/131	59.J
Ron VanderKelen (1963-67)	252	107	42.2	1 375	 6	11	53	25/224	49.7
Norm Snead (1971)									
Bubby Brister (2000)								1/6	
Spergon Wynn (2001)	98	48	49.0	418	1	6	47t	10/65	38.6
Steve Bono (1985-86)	11	2	18.2	8	0			2/13	29.6
John McCormick (1962)	18	7	39.0	104	0			3/33	
PLAYER Keith Henderson (1992) Darrin Nelson (1982-89, '91-92)	ATT 1	COMP 1	PCT 100.0 100.0	YARDS 36 25	TD 1 1	INT 0	LG 36t 25t	SK/YDS 0/0 0/0	RATING 158.3
Ryan Longwell (2006-09)	1	1	100.0	16	1	0	16t	0/0	158.3
Mewelde Moore (2004-07)									
D.J. Dozier (1987-91)	1	1	100.0	19	1	0	19t	0/0	145.9
Jay Walker (1996-97)				31	0	0			
Hassan Jones (1986-92)	1	1							
Chris Kluwe (2005-09)		1	100.0	18	0	0	18	0/0	118.8
		1	100.0	18 27	0 0	0 0	18 27	0/0 0/0	118.8
Paul Krause (1968-79)	2	1 1	100.0 50.0	18 27 11	0 0 1	0 0 0	18 27 11t	0/0 0/0 0/0	118.8 118.8 106.3
Phil King (1965-66)	2	1 1 1	100.0 50.0 100.0	18 27 119	0 0. 1	0 0 0	18 27 11t 9	0/0 0/0 0/0 0/0	118.8 106.3 104.2
Phil King (1965-66)	2 1 8	1 1 1 4	50.0 50.0 100.0 50.0	18 27 11 9 106	0 0 1 0 2	0 0 0 0 1	18 27 11t 9 37		118.8 106.3 104.2 95.8
Phil King (1965-66)	2 1 8 4	11 1 4 2	50.0 50.0 	18	0 0 1 0 2 0.	0 00 00	18		
Phil King (1965-66)	2 1 8 4 2	11			0 0 1 0 2 0 1	00	18		
Phil King (1965-66)	2	1			0	0			
Phil King (1965-66)	2842	1			0	000		0/0	118.8 118.8 106.3 104.2 95.8 95.8 95.8 91.7
Phil King (1965-66)	2	1		18	0	0	18	0/0	118.8 118.8 106.3 104.2 95.8 95.8 95.8 91.7 78.8 68.5
Phil King (1965-66) Randy Moss (1988-04). Sidney Rice (2007-09). Chester Taylor (2006-09). Mike Eischeid (1972-74). Bill Cappleman (1970). Herschel Walker (1989-91). Fred Cox (1963-77).	2	11 1 2 1 1	50.0 50.0 100.0 50.0 50.0 50.0 100.0 57.1 50.0	18	0	0000	18 27 11t 9 37 79 4t 6 26 12 -1	0/0	118.8 118.8 106.3 104.2 95.8 95.8 95.8 91.7 78.8 68.5 62.5
Phil King (1965-66). Randy Moss (1989-04). Stidney Rice (2007-09). Chester Taylor (2006-09). Mike Eischeid (1972-74). Bill Cappleman (1970). Herschel Walker (1989-91). Fred Cox (1963-77). Alfred Anderson (1984-90).	2	11 1 2 1 1 1		18	0	0000	18	0/0 0/0 0/0 0/0 0/0 0/0 0/0 0/0 0/0 0/0	118.8 118.8 106.3 104.2 95.8 95.8 95.8 91.7 78.8 68.5 62.5
Phil King (1965-66). Randy Moss (1989-4). Stidney Rise (2007-09). Chester Taylor (2006-09). Mike Elscheid (1972-74). Bill Cappleman (1970). Herschel Walker (1989-91). Fred Cox (1963-77). Alfred Anderson (1984-90). Tommy Mason (1961-66).	2	1		18	00	0	18	0/0 0/0 0/0 0/0 0/0 0/0 0/0 0/0 0/0 0/0	118.8 118.8 106.3 104.2 95.8 95.8 91.7 78.8 68.5 62.5 59.3 58.4
Phil King (1985-66). Randy Moss (1989-04). Sidney Rice (2007-09). Chester Taylor (2006-09). Mike Eischeid (1972-74). Bill Cappleman (1970). Herschel Walker (1989-91). Fred Cox (1983-77). Alfred Anderson (1984-90). Tommy Mason (1981-66). Bill Brown (1982-74).	2	11 1 		18	00	0 0 0 0 1 0 0 0 0 0 0 0 0 0 0 1 0 0 1 0			118.8 118.8 106.3 104.2 95.8 95.8 95.8 68.5 62.5 59.3 58.4 550.0
Phil King (1965-66). Randy Moss (1989-04). Stidney Rice (2007-09). Chester Taylor (2006-09). Mike Eischeid (1972-74). Bill Cappleman (1970). Herschel Walker (1989-91). Fred Cox (1963-77). Tommy Mason (1961-66). Bill Brown (1962-74). Jamie Caleb (1961).	2	1		18	00	0 0 0 0 0 0 0 0 0 0 0 0 0 0 1 0	18		118.8 118.8 106.3 104.2 95.8 95.8 95.8 91.7 78.8 68.5 62.5 59.3 58.4 50.0
Phil King (1965-66) Randy Moss (1989-44) Sidney Rice (2007-09) Chester Taylor (2006-09) Mike Eischeid (1972-74) Bill Cappleman (1970) Herschel Walker (1989-91) Fred Cox (1963-77) Alfred Anderson (1984-99) Tommy Mason (1961-66) Bill Brown (1962-74) Jamie Caleb (1961) Anthony Carter (1965-93)	2	1		18	00	0 0 0 0 0 0 0 0 0 0 1	18	0/0 0/0 0/0 0/0 0/0 0/0 0/0 0/0 0/0 0/0	118.8 118.8 106.3 104.2 95.8 95.8 91.7 78.8 68.5 59.3 58.4 50.0 39.6
Phil King (1965-66) Randy Moss (1988-04) Stidney Rice (2007-09) Chester Taylor (2006-09) Mike Eischeid (1972-74) Bill Cappleman (1970) Herschel Walker (1989-91) Fred Cox (1963-77) Artfeed Anderson (1984-90) Tommy Mason (1961-66) Bill Brown (1962-74) Jamie Caleb (1961)	2	1 1 1 4 4 1 1 1 1 1 1 1 1 1 1 1 1 1 1 1		18	0	0 0 0 0 0 0 0 0 0 0 0 0 0 1 2 0	18 27 11 11 1 1 1 1 1 1 1 1 1 1 1 1 1 1 1		118.8 118.8 118.8 106.2 95.8 95.8 95.8 95.7 78.8 68.5 62.5 59.3 95.8 95.8 95.8
Phil King (1985-66). Randy Moss (1998-04). Sidney Rise (2007-09). Chester Taylor (2006-09). Mike Eischeid (1972-74). Bill Cappleman (1970). Herschel Walker (1989-91). Fred Oox (1983-77). Alfred Anderson (1984-90). Tommy Mason (1981-66). Bill Brown (1982-74). Jamie Caleb (1961). Anthony Carter (1985-83). Greg Coleman (1978-87). Bob Grim (1987-71, 76-77). Ilm Lash (1977-76).	2 1 8 8 4 4 2 2 1 1 1 1 1 1 1 1 1 1 1 1 1 1 1 1	1		18. 27. 27. 19. 106. 19. 19. 19. 19. 19. 19. 19. 19. 19. 19	0	0 0 0 0 0 0 0 0 0 0 0 0 0 0 0 0 0 0 0	18 27 111 1 1 1 1 1 1 1 1 1 1 1 1 1 1 1 1		118.8 118.8 118.8 118.8 118.8 118.8 118.8 118.8 118.8 118.8 118.8 119.2 119.5
Phil King (1985-66). Randy Moss (1989-4). Stidney Rice (2007-09). Chester Taylor (2006-09). Mike Eischeid (1972-74). Bill Cappleman (1970). Herschel Walker (1989-91). Fred Cox (1963-77). Affred Anderson (1984-90). Tommy Mason (1961-66). Bill Brown (1962-74). Jamie Caleb (1961). Anthony Carter (1985-93). Greg Coleman (1978-87). Bob Grim (1967-71, 76-77). Jim Lash (1973-76).	2 1 1 2 2 1 1 2 2 2 1 1 2 2 2 1 1 2 2 2 1	1		18. 27. 11. 19. 19. 19. 19. 19. 19. 19. 19. 19	0	0 0 0 1 0	18 27 18 27 19 37 19 41 6 6 26 12 1 43 30 30 30 0		118.8 118.8 118.8 118.8 118.8 10.3 10.2 95.8 95.8 91.7 78.8 62.5 62.5 93.6 93.6 39.6 39.6 39.6
Phil King (1965-66). Randy Moss (1989-04). Stidney Rice (2007-09). Chester Taylor (2006-09). Mike Eischeid (1972-74). Bill Cappleman (1970). Herschel Walker (1989-91). Fred Cox (1963-77). Tommy Mason (1961-66). Bill Brown (1962-74). Jamie Caleb (1961). Anthony Carter (1985-83). Greg Coleman (1978-87). Bob Grim (1967-71, 76-77). Jim Lash (1973-76). Terry LeCount (1979-83). Hugh McElhenny (1961-62).	2	1		18. 27. 19. 106. 19. 19. 19. 19. 19. 19. 19. 19. 19. 19	0 0 1	0 0	18 27 111 9 37 79 41 6 6 6 26 12 1 431 30t 3 0 .		118.8 118.8 118.3 104.2 95.8 95.8 95.8 91.7 78.8 68.5 62.5 90.0 39.6 39.6 39.6
Phil King (1985-66). Randy Moss (1989-04). Sidney Rice (2007-09). Chester Taylor (2006-09). Mike Eischeid (1972-74). Bill Cappieran (1970). Herschel Walker (1989-91). Fred Cox (1983-877). Alfred Anderson (1981-66). Bill Brown (1985-66). Bill Brown (1986-74). Jamie Caleb (1981). Anthony Carter (1985-93). Greg Coleman (1978-87). Bob Grim (1967-71, 76-77). Jim Lash (1973-76). Terry LeCount (1979-83). Hugh McElhenny (1981-62).	2	1		18. 19. 10.	0 0 1 0	0 0			118.8 118.8 118.8 118.8 118.8 10.3 10.2 95.8 95.8 95.8 91.7 78.8 68.5 62.5 59.3 93.6 93.6 93.6 93.6 93.6 93.6 93.6 9
Phil King (1985-66). Randy Moss (1989-4). Stidney Rice (2007-09). Chester Taylor (2006-09). Mike Eischeid (1972-74). Bill Cappleman (1970). Herschel Walker (1989-91). Fred Cox (1963-77). Affred Anderson (1984-90). Tommy Mason (1961-66). Bill Brown (1962-74). Jamie Caleb (1961). Anthony Carter (1985-93). Greg Coleman (1978-87). Bob Grim (1967-71, 76-77). Jim Lash (1973-76). Terry LeCount (1979-83). Hugh McEihenny (1961-62). Harry Newsome (1990-93). Allen Rice (1984-90).		1	100.0 50.0 50.0 50.0 50.0 50.0 100.0 50.0 100.0 50.0 100.0 57.1 50.0 100.0 100.0 100.0 0.0 0.0 0.0 0.0 0.	18. 27. 21. 21. 21. 21. 21. 21. 21. 21. 21. 21	00	0 0 0 0 0 0 0 0 0 0 0 0 0 0 0 0 0 0 0	18		118.8 118.8
Phil King (1965-66). Randy Moss (1989-04). Stidney Rice (2007-09). Chester Taylor (2006-09). Mike Eischeid (1972-74). Bill Cappleman (1970). Herschel Walker (1989-91). Tred Cox (1963-77). Tommy Mason (1961-66). Bill Brown (1962-74). Jamie Caleb (1961). Anthony Carter (1985-93). Greg Coleman (1978-87). Bob Grim (1967-71, 76-77). Jim Lash (1973-76). Terry LeCount (1979-83). Hugh McElhenny (1961-62). Harry Newsome (1990-93). Allen Rice (1984-90). Mike Saxon (1994-95).	2	1		18. 19. 10. 11. 94. 4. 6. 49. 12. 112. 30. 0. 0. 0. 0. 0. 0.	0 0 1 0	0 0 0 0 0 0 0 0 0 0 0 0 0 0 0 0 0 0 0	18	0/0 0/0 0/0 0/0 0/0 0/0 0/0 0/0 0/0 0/0	118.8 118.8 118.8 118.8 118.8 1106.3 104.2 158.8 158.8 158.8 158.8 158.4 159.3
Phil king (1985-66). Randing (1985-66). Sidney Rice (2007-09). Chester Taylor (2006-09). Mike Eischeid (1972-74). Bill Cappleman (1970). Herschel Walker (1989-91). Fred Cox (1983-77). Alfred Anderson (1981-66). Bill Brown (1986-66). Bill Brown (1986-74). Jamie Caleb (1981). Anthony Carter (1995-93). Greg Coleman (1978-87). Bob Grim (1967-71, 76-77). Terry LeCount (1979-83). Hugh McElhenny (1961-62). Harry Newsome (1990-93). Allen Rice (1984-90). Mike Saxon (1994-85). Joe Senser (1978-84).		1. 1. 4. 4. 2. 1. 1. 1. 1. 1. 1. 1. 1. 1. 1. 1. 1. 1.		18. 19. 19. 10. 19.	0 0 1 0	0 0 0 0 0 0 0 0 0 0 0 0 0 0 0 0 0 0 0	18		118.8 118.8
Phil King (1965-66). Randy Mioss (1988-04). Sidney Rice (2007-09). Chester Taylor (2006-09). Mike Eischied (1972-74). Bill Cappleman (1970). Herscheil Walker (1988-91). Fred Cox (1963-77). Alfred Anderson (1984-90). Tommy Mason (1961-66). Bill Brown (1962-74). Jamie Caleb (1961). Anthony Carter (1985-93). Greg Coleman (1978-87). Bob Grim (1967-71, 76-77). Jim Lash (1973-76). Terry LeCount (1979-83). Hugh McElhenny (1961-62). Harry Newsome (1999-93). Allen Rice (1984-90). Mike Saxon (1994-95). Joe Senser (1979-84).		1		18. 27. 27. 39. 106. 49. 49. 42. 30. 30. 30. 0. 0. 0. 0. 0. 0. 0. 0. 0. 0. 0. 0. 0	0 0 1 0	0 0			118.8 118.8
Phil King (1985-66). Randy Moss (1989-04). Sidney Rice (2007-09). Chester Taylor (2006-09). Mike Etscheid (1972-74). Bill Cappleman (1970). Herscheil Walker (1989-91). Fred Cox (1983-77). Alfred Anderson (1984-90). Tommy Mason (1981-66). Bill Brown (1982-74). Jamie Caleb (1961). Anthony Carter (1985-83). Greg Coleman (1978-87). Bob Gim (1967-71, 76-77). Jim Lash (1973-83). Hugh McEineny (1989-93). Allen Rice (1984-90). Mike Saxon (1984-90). Mike Saxon (1984-90). Joe Senser (1979-84). Chris Walsh (1994-00).		1		18. 19. 10. 11. 94. 4. 6. 6. 49. 112. 112. 30. 0. 0. 0. 0. 0. 0.	0 0 1 1 0	0 0 0 0 0 0 0 0 0 0 0 0 0 0 0 0 0 0 0	18		118.8 118.8 118.8 118.8 118.8 1106.3 104.2 158.8 158.8 158.4
Phil King (1985-66). Ranking (1985-66). Sidney Rice (2007-09). Chester Taylor (2006-09). Mike Eischeid (1972-74). Bill Cappleman (1970). Herscheil Walker (1989-91). Fred Cox (1983-77). Alfred Anderson (1984-90). Tommy Mason (1961-66). Bill Brown (1986-74). Jamie Caleb (1961). Anthony Carter (1985-93). Greg Coleman (1978-87). Bob Grim (1967-71, 76-77). Jim Lash (1973-76). Terry LeCourt (1979-83). Hugh McElhenny (1961-62). Harry Newsome (1990-93). Allen Rice (1984-90). Mike Saxon (1994-95). Joe Senser (1994-95). David Palmer (1994-00). David Palmer (1994-00). Jay Fiedler (1998).		1		18. 19.	00	0 0 0 0 0 0 0 0 0 0 0 0 0 0 0 0 0 0 0	18		118.8 118.8
Phil King (1985-66). Randy Moss (1989-4). Stidney Rice (2007-09). Chester Taylor (2006-09). Mike Eischied (1972-74). Bill Cappleman (1970). Herschel Walker (1988-91). Fred Cox (1963-77). Alfred Anderson (1984-90). Tommy Mason (1961-66). Bill Brown (1962-74). Jamie Caleb (1961). Anthony Carter (1985-93). Greg Coleman (1978-87). Bob Grim (1967-71, 76-77). Jim Lash (1973-76). Terry LeCount (1979-83). Hugh McEihenny (1961-62). Harry Newsome (1999-93). Allen Rice (1984-90). Mike Saxon (1994-95). Joe Senser (1979-84). Chris Walsh (1994-00). Jay Fedfer (1994). Jay Fedfer (1993).		1		18. 18. 19. 10. 10. 11. 94. 4. 4. 4. 4. 4. 5. 6. 6. 6. 7. 112. 30. 30. 30. 0. 0. 0. 0.		0 1 1	18		118.8 118.8
Phil King (1985-66). Randy Moss (1989-04). Sidney Rice (2007-09). Chester Taylor (2006-09). Mike Elscheid (1972-74). Bill Cappieran (1970). Herscheil Walker (1989-91). Fred Cox (1983-77). Alfred Anderson (1984-90). Tommy Mason (1981-66). Bill Brown (1985-74). Jamie Caleb (1981). Anthony Carter (1985-93). Greg Coleman (1978-87). Bob Grim (1967-71, 76-77). Jim Lash (1973-76). Terry LeCount (1979-83). Hugh McElhenny (1961-62). Harry Newsome (1990-99). Allen Rice (1984-90). Mike Saxon (1994-95). Joe Senser (1994-09). Jay Fiedler (1999-0). Jay Fiedler (1999). Larry Miller (1981-0). Jay Fiedler (1999). Larry Miller (1987-0). Jay Fiedler (1998). Larry Miller (1987).	2	1. 1		18. 19. 19. 10.		0 0 0 0 0 0 0 0 0 0 0 0 0 0 0 0 0 0 0	18		118.8 118.8 118.8 118.8 118.8 119.6
Phil King (1965-66). Randy Moss (1988-04). Sidney Rice (2007-09). Chester Taylor (2006-09). Mike Eischied (1972-74). Bill Cappleman (1970). Herscheil Walker (1988-91). Fred Cox (1963-77). Alfred Anderson (1984-90). Tommy Mason (1961-66). Bill Brown (1962-74). Jamie Caleb (1961). Anthony Carter (1985-93). Greg Coleman (1978-87). Bob Grim (1967-71, 76-77). Jim Lash (1973-76). Terry LeCount (1979-83). Hugh McElhenny (1961-62). Harry Newsome (1999-93). Allen Rice (1984-90). Mike Saxon (1994-95). Joe Senser (1979-84). Chris Walsh (1994-02). David Palmer (1994-00). Jay Fiedler (1994).		1		18. 19.		0 0 0 0 0 0 0 0 0 0 0 0 0 0 0 0 0 0 0			118.8 118.8

VIKINGS ALL-TIME RECEIVING

					ı				
PLAYER	REC.	YARDS	AVG.	TD	Tony Richardson (2006-07)	24	200	8.3	0
Cris Carter (1990-01)		12,383	12.3	110	Billy McMullen (2006)	23	307	13.3	2
Randy Moss (1998-04)	574	9,142	15.9	90	Jeff Dugan (2004-09)	23	161	7.0	3
Steve Jordan (1982-94)	498	6,307	12.7	28	Johnny McWilliams (2000)	22	180	8.2	3
Anthony Carter (1985-93)	478	7,635	16.0	52	Koren Robinson (2005)	22	347	15.8	1
Jake Reed (1991-99, 2001)	413	6,433	15.6	33	Joe Johnson (1992)	21	211	10.0	1
Ahmad Rashad (1976-82)	400	5,489	13.7	34	Hunter Goodwin (1996-98, '02-03)		147	7.7	1
Sammy White (1976-86)	393	6,400	16.3	50	Scottie Graham (1993-96)	19	125	6.6	0
Ted Brown (1979-86)	339	2,850	8.4	13	James Brim (1987)	18	282	15.7	2
Chuck Foreman (1973-79)	336	3,057	9.1	23	Steve Craig (1974-78)	18	172	9.6	1
Rickey Young (1978-83)	292	2,255	7.6	14	Aundrae Allison (2007-08)	18	231	12.8	0
Bill Brown (1962-74)	284	3,177	11.2	23	John Davis (2000)	17	202	11.9	1
Darrin Nelson (1982-89, '91-92)	251	2,202	8.8	5	Bob Reed (1962-63)	17	174	10.2	1
Hassan Jones (1986-92)	222	3,733	16.8	24	Doug Chapman (2000-03)	17	143	8.4	1
Paul Flatley (1963-67)	202	3,222	16.0	17	Derek Tennell (1992-93)	17	134	7.9	0
Jermaine Wiggins (2005-06)	186	1,659	8.9	6	Oscar Donahue (1962)	16	285	17.8	1
Leo Lewis (1981-91)		2,924	16.1	16	Richard Owens (2004-06)	16	132	8.3	1
Robert Smith (1993-00)	178	1,292	7.3	6	Raymond Hayes (1961)		121	7.6	Ó
Stu Voigt (1970-80)	177	1,919	10.8	17	Ray Poage (1963)		354	23.6	2
Jim Kleinsasser (1999-09)		1,536	8.8	6	Charley Ferguson (1962)		364	26.0	6
Dave Osborn (1965-75)	173	1,412	8.2	7	Carroll Dale (1973)	1/	192	13.7	Ö
Gene Washington (1967-72)	170	3,087	18.0	23	Marlin McKeever (1967)	1/	184	13.1	Ö
Amp Lee (1994-96)		1,348	7.9	5	Harold Morrow (1996-02)	1/	144	10.3	Ö
John Cilliam (1079 75)	105	3,297	20.0	27	Dorrick Alexander (2002)	14	134	9.6	1
John Gilliam (1972-75)	100				Derrick Alexander (2002)	14			
Joe Senser (1979-84)	100	1,822	11.0	16	Mike Tice (1992-93, '95)	14	126	9.0	2
Chester Taylor (2006-09)	160	1,357	8.5	3	Phil King (1965-66)	14	120	8.6	2
Tommy Mason (1961-66)	151	1,689	11.2	11	Brent Novoselsky (1989-94)	14	108	7.7	2
Jerry Reichow (1961-64)		2,183	15.2	19	A.D. Williams (1961)	13	174	13.4	1
Moe Williams (1996-00, '02-05)	131	1,301	9.9	4	Dave Casper (1983-84)	13	172	13.2	0
Sidney Rice (2007-09)	129	1,849	14.3	16	Doug Mayberry (1961-62)	13	118	9.1	1
Nate Burleson (2003-05)	127	1,789	14.1	12	Steve Stonebreaker (1962-63)	12	227	18.9	1
Michael Bennett (2001-05)	126	1040	8.3	5	Mel Triplett (1961-62)	12	71	5.9	1
Visanthe Shiancoe (2007-09)	125	1,485	11.9	19	Dwight Collins (1984)	11	143	13.0	1
Ed Marinaro (1972-75)	125	1,088	8.1	7	Al Denson (1971)		125	12.5	0
Qadry Ismail (1993-96)	118	1,856	15.7	12	Billy Martin (1968)	10	101	10.1	1
Mewelde Moore (2004-07)		1,093	9.4	3	Bethel Johnson (2006)	9	156	17.3	0
John Beasley (1967-73)	115	1,242	10.8	12	Barry Word (1993)		105	11.7	Ö
Alfred Anderson (1984-91)	114	1,042	9.1	5	Sean Berton (2003-04)	9	78	8.7	Ö
Marcus Robinson (2004-06)	107	1,553	14.5	17	Buster Rhymes (1985-87)	8	149	18.6	Ö
Travis Taylor (2005-06)	107	1,255	11.7	7	Greg Lewis (2009)		96	12.0	ĭ
Brent McClanahan (1973-80)	107	772	7.2	4	Doug Kingsriter (1973-75)	7	116	16.6	Ö
Bobby Wade (2007-08)	107	1,292	12.1	5			48	6.9	Ö
		1,582	15.4	11	Tom Wilson (1963)		91	13.0	Ö
Bernard Berrian (2008-09)	100		10.6		Garrett Mills (2007-09)				0
Allen Rice (1984-90)		1,066		6	Bob Brown (1971)	D	141	20.8	
Andrew Jordan (1994-97, '99-01)	97	763	7.9	4	Jim Boylan (1963-64)	b	78	13.0	1
Bob Grim (1967-71, '76-77)	96	1,414	14.8	9	Bob Schnelker (1961)	6	70	11.7	1
Andrew Glover (1997-99)	95	1,227	12.9	9	Sam Harrell (1980-82, '87)	6	43	7.2	0
Bob Tucker (1977-80)	95	1,045	11.0	5	Sammy Johnson (1976-78)	6	43	7.2	0
Robert Miller (1975-80)	95	771	8.1	1	Darryl Harris (1988)	6	30	5.0	0
Oscar Reed (1968-74)		676	7.4	3	Charles Stackhouse (2003)	6	30	5.0	0
Byron Chamberlain (2001-02)	91	1,055	11.6	3	Billy Butler (196264)	5	97	19.4	0
Mike Anthony Jones (1983-85)	90	1,327	14.7	5	John Holland (1974)	5	84	16.8	0
Herschel Walker (1989-91)	86	681	7.9	5	Doug Cunningham (1979)	5	50	10.0	0
Adrian Peterson (2007-09)	83	829	10.0	1	Darryl Ingram (1989)	5	47	9.4	1
John Henderson (1968-72)		1,330	16.2	9	Jeff Womack (1987)	5	46	8.1	1
Tom Hall (1964-66, '68-69)	81	1,163	14.4	7	Mark Kellar (1976-78)	5	17	3.4	0
Tony Galbreath (1981-83)	80	645	8.0	2	Keith Henderson (1992)	4	60	15.0	0
Terry LeCount (1979-83, '87)	79	1,225	15.5	7	Olanda Truitt (1993)	4	40	10.0	0
Troy Williamson (2005-07)	79	1,067	13.5	3	Bill Barnes (1965-66)	4	35	8.8	Ö
Charles Evans (1993-98)	78	531	6.8	1	Martin Nance (2006)	4	33	8.3	Ö
Jim Lash (1973-76)	75	1,252	16.7	3	Steve Finch (1987)	3	54	18.0	Ö
David Palmer (1994-00)	73	631	8.6	1	Tom Adams (1962)	3	51	17.0	Ö
Terry Allen (1990-94)	72	675	9.4	3	Kent Kramer (1969-70)		47	15.7	ĭ
Rick Fenney (1987-91)	71	628	8.8	2	Ricky Parks (1987)	3	46	15.3	ò
Jim Phillips (1965-67)	68	1,091	16.0	7	Dick Haley (1961)	3	43	14.3	Ö
Chris Walsh (1994-02)		719	10.7	4	Leon Clarke (1963)	3	34	11.3	Ö
D'Wayne Bates (2002-03)	65	840	12.9	5	John Henry Mills (1999)		30	10.0	Ö
Percy Harvin (2009)	60	790	13.2	6	Mardye McDole (1981-83)	3	29	9.7	Ö
Leroy Hoard (1996-99)		577	9.6	1	David Frisch (1996)		27	9.0	1
Cordon Cmith (1001 CE)		1,277	22.4				25	7.2	Ó
Gordon Smith (1961-65)	31	1,062		13 8	Phil Frye (1987)		25 19	6.3	0
Jim Lindsey (1966-72)	31	632	18.6	4	Ciatrick Fason (2005-06)		18	6.0	0
			11.3		Jesse Clarke (1989-90)				3
Hugh McElhenny (1961-62)		474	8.9	3	Carl Hilton (1986-89)		17	5.6	
Onterrio Smith (2003-04)	31	523	10.3	2	Keenan Howry (2003-05)	ე	18	6.0	0
Adrian Cooper (1994-95)		570	11.4	0	Will Sherman (1961)		40	20.0	0
Bob Bruer (1980-84)	4b	455	9.8	7	Carlester Crumpler (1999)	2	35	17.5	1
Matthew Hatchette (1997-00)		640	14.9	4	Willie Gillespie (1987)	2	28	14.0	0
Sam McCullum (1974-75, '82-83)		608	14.4	5	Clint Haslerig (1975)		28	14.0	0
Mike Mularkey (1983-88)	42	464	11.0	5	Rhett Dawson (1973)		24	12.0	0
Roger Craig (1992-93)	41	333	8.1	1	Gary Ballman (1973)	2	22	11.0	0
Jim Gustafson (1985-90)	38	491	12.9	5	Ron Daugherty (1987)	2	21	10.5	0
Robert Ferguson (2007-08)	35	416	11.9	1	Robert Tate (1997-01)	2	20	10.0	0
D.J. Dozier (1987-91)	32	298	9.3	2	Doug Paschel (1980-81)	2	18	9.0	0
Clinton Jones (1967-72)	31	306	9.9	0	Steve Harris (1987)	2	17	8.5	0
Dave Middleton (1961)	30	444	14.8	2	Artose Pinner (2006)	2	15	7.5	0
Greg DeLong (1995-98)	30	205	6.8	0	Brett Wilson (1987)	2	14	7.0	Ö
Preston Carpenter (1966)	27	487	17.3	4	Andre Thomas (1987)	2	13	6.5	Ö
Naufahu Tahi (2006-09)	27	111	4.1	1	Lance Rentzel (1965-66)	2	10	5.0	Ö
Hal Bedsole (1964-66)	26	418	16.1	8	Mike L. Jones (1990-91)	2	8	4.0	2
•					l				

A.J 184-18 (4007)		4.5		01-1 (4007 70)	540	0.000	0.7	40
Adam Walker (1987)		1.5	0	Clinton Jones (1967-72)	546	2,008	3.7	19
Bill McWatters (1964)		-0.5	0	Oscar Reed (1968-74)		1,968	4.0	8
Jamie Caleb (1961)	2 -8	-4.0	0	Rickey Young (1978-83)	554	1,744	2.9	10
John Avery (2003)	2 24	12.0	1	Leroy Hoard (1996-99)	438	1.689	3.9	26
Eric Guliford (1993-94)	1 45	45.0	0	Moe Williams (1996-00, '02-05)		1,535	4.1	21
Kevin Miller (1978-80)	1 35	35.0	1	Rick Fenney (1987-91)	358	1,508	4.2	- 11
Art Powell (1968)		31.0	'n	Mewelde Moore (2004-07)		1,285	4.9	- 1
			n					
Cedric James (2002)	1 29	29.0	•	Scottie Graham (1993-96)	349	1,239	3.6	7
Harry Washington (1978)	1 24	24.0	0	Brent McClanahan (1973-80)		1,207	3.3	6
Ted Dean (1964)	1 23	23.0	0	Onterrio Smith (2003-04)	231	1,123	4.9	7
Tommy Kramer (1977-89)	1 23	20.0	1	Ed Marinaro (1972-75)	306	1,007	3.3	4
Marc May (1987)	1 22	22.0	0	Robert Miller (1975-80)		951	3.5	7
Tom Michel (1964)	1 14	14.0	Ō	Allen Rice (1984-90)	307	934	3.0	13
Larry Vargo (1964-65)		13.0	ñ	Tony Galbreath (1981-83)	10/	788	4.1	7
Bill Harris (1969-70)	1 12	12.0	n	Livel Melikeen (1001-00)	134	770	4.5	3
Dill Hd115 (1909-70)	12		•	Hugh McElhenny (1961-62)	1/0			
Richard Angulo (2005)		11.0	0	Rich Gannon (1987-92)		720	5.0	3
Don Hasselbeck (1984)		10.0	0	Wade Wilson (1981-91)		679	4.3	9
Travis Prentice (2001)	10	10.0	0	D.J. Dozier (1987-91)	163	643	3.9	7
Ed Shenk (1987)	1 10	10.0	0	Amp Lee (1994-96)	149	636	4.3	2
Robert Steele (1979)	1 10	10.0	Ō	Mel Triplett (1961-62)	132	567	4.3	3
Larry Ned (2003-04)	1 9	9.0	ñ	Jim Lindsey (1966-72)		558	3.2	6
Larry Neu (2003-04)	3		n	Jill Lillusty (1500-72)	177	540		
Jaymar Johnson (2009)	1 9	9.0	•	Joe Kapp (1967-69)	99		5.5	5
Jay Carroll (1985)		8.0	0	Roger Craig (1992-93)	143	535	3.7	5
Leonard Moore (1987)	1 8	8.0	0	Tommy Kramer (1977-89)		524	2.5	8
Thomas Tapeh (2008)	1 7	7.0	0	Tarvaris Jackson (2006-09)	112	472	4.2	4
Nate Wright (1971-80)	6	6.0	0	Barry Word (1993)	142	458	3.2	2
Bob Goodridge (1968)		5.0	ō	Phil King (1965-66)		405	4.6	ō
Robert Green (1997)		5.0	ñ	Charles Evans (1993-98)	118	364	3.1	4
Troy Walters (2000-01)		5.0	n	Sammy Johnson (1976-78)		356	4.3	2
Truy Walters (2000-01)			•					
Ron Yary (1968-81)	5	5.0	0	Raymond Hayes (1961)		319	4.4	2
Jarvis Redwine (1981-83)	1 4	4.0	0	Randall Cunningham (1997-99)	61	317	5.2	1
Danta Whitaker (1992)		4.0	0	Doug Chapman (2000-03)	90	317	3.5	0
John Gerak (1993-96)		3.0	0	Brad Johnson (1992-98, 2005-06)	121	315	2.6	2
Brad Johnson (1992-98)		3.0	1	Doug Mayberry (1961-62)	87	314	3.6	1
James Stewart (1995)		3.0	Ò	Anthony Carter (1985-93)	47	290	6.2	2
Jimmy Edwards (1979)	1 2	2.0	ñ	Tom Wilson (1963)	73	282	3.8	4
		1.0	n	Artose Pinner (2006)		190	4.4	3
John Ward (1970-74)			•					
Daunte Culpepper (1999-05)	1 0	0.0	0	Bill Barnes (1965-66)		164	3.1	1
Rich Gannon (1987-92)	1 0	0.0	0	Ciatrick Fason (2005-06)		161	3.2	5
Korey Stringer (1995-00)	1 -1	-1.0	0	Randy Moss (1998-04)	23	159	6.9	0
Brett Favre (2009)	1 -2	-2.0	0	Darryl Harris (1988)	34	151	4.4	1
Randall Cunningham (1997-99)	1 -3	-3.0	0	Bob Grim (1967-71, '76-77)	7	147	21.0	0
Ed White (1969-77)		0.0	ō	Jim Kleinsasser (1999-09)	43	147	3.4	- 1
Fran Tarkenton (1961-66, '72-78)		0.0	ñ	James Stewart (1995)		144	4.6	ò
FIAII TAIKEIILUII (1901-00, 72-70)	0 -12		U					
VIII/INIOO ALL TIBEE	DUGUINO			Warren Moon (1994-96)		143	2.1	0
VIKINGS ALL-TIME	RUSHING			John Gilliam (1972-75)	18	136	7.6	1
				Percy Harvin (2009)	15	135	9.0	- 1
PLAYER	ATT. YARDS	AVG.	TD	Percy Harvin (2009)	15	135 129	3.3	0
	ATT. YARDS			Percy Harvin (2009) Tom Michel (1964)	39	129	3.3	
Robert Smith (1993-00)	ATT. YARDS 1,411 6,818	4.8	32	Percy Harvin (2009)	39 35	129 123	3.3 3.5	0
Robert Smith (1993-00) Chuck Foreman (1973-79)	ATT. YARDS 1,411 6,818 1,529 5,879	4.8 3.8	32 52	Percy Harvin (2009)	39 35 26	129 123 116	3.3 3.5 4.5	0 1 1
Robert Smith (1993-00)	ATT. YARDS 1,411 6,818 1,529 5,879 1,627 5,757	4.8 3.8 3.5	32 52 52	Percy Harvin (2009) Tom Michel (1964). David Palmer (1994-00) Ron VanderKelen (1963-67). Keith Henderson (1992).		129 123 116 113	3.3 3.5 4.5 3.3	0 1 1 1
Robert Smith (1993-00)	ATT. YARDS 1,411 6,818 1,529 5,879 1,627 5,757 1,117 4,546	4.8 3.8 3.5 4.1	32 52 52 40	Percy Harvin (2009)		129 123 116 113 110	3.3 3.5 4.5 3.3 4.1	0 1 1 1 0
Robert Smith (1993-00) Chuck Foreman (1973-79). Bill Brown (1962-74). Ted Brown (1979-86). Adrian Peterson (2007-09).	ATT. YARDS1,411 6,8181,529 5,8791,627 5,7571,117 4,546 915 4,484	4.8 3.8 3.5 4.1 4.9	32 52 52 40 40	Percy Harvin (2009) Tom Michel (1964) David Palmer (1994-00) Ron VanderKelen (1963-67) Keith Henderson (1992) Bob Reed (1962-63) Jesse Clark (1989-90)	15 39 35 26 34 27 26	129 123 116 113 110 106	3.3 3.5 4.5 3.3 4.1 4.1	0 1 1 1 0 0
Robert Smith (1993-00)	ATT. YARDS1,411 6,8181,529 5,8791,627 5,7571,117 4,546 915 4,484 1,172 4,320	4.8 3.8 3.5 4.1 4.9 3.7	32 52 52 40 40 29	Percy Harvin (2009) Tom Michel (1964) David Palmer (1994-00) Ron VanderKelen (1963-67) Keith Henderson (1992) Bob Reed (1962-63) Jesse Clark (1993-90) Bobby Walden (1964-67)	15 39 35 26 34 27 26	129 123 116 113 110 106 100	3.3 3.5 4.5 3.3 4.1 4.1 11.1	0 1 1 1 0 0
Robert Smith (1993-00) Chuck Foreman (1973-79) Bill Brown (1962-74) Ted Brown (1979-86) Adrian Peterson (2007-09) Dave Osborn (1965-75) Darin Nelson (1982-89, '91-92)	ATT. YARDS1,411 6,8181,529 5,8791,627 5,7571,117 4,546	4.8 3.8 3.5 4.1 4.9	32 52 52 40 40 29	Percy Harvin (2009) Tom Michel (1964) David Palmer (1994-00) Ron Vanderkelen (1963-67) Keith Henderson (1992) Bob Reed (1962-63) Jesse Clark (1999-90) Bobby Walden (1964-67) Sammy White (1976-86)	15 39 35 26 34 27 26 9	129 123 116 113 110 106	3.3 3.5 4.5 3.3 4.1 4.1	0 1 1 1 0 0
Robert Smith (1983-00) Chuck Foreman (1973-79) Bill Brown (1982-74) Ted Brown (1979-86) Adrian Pelreson (2007-09) Dave Osborn (1965-75) Darrin Melson (1985-75) Darrin Melson (1985-66)	ATT. YARDS1,411 6,8181,529 5,8791,627 5,7571,117 4,546915 4,4841,172 4,320981 4,231961 3,252	4.8 3.8 3.5 4.1 4.9 3.7	32 52 52 40 40 29	Percy Harvin (2009) Tom Michel (1964) David Palmer (1994-00) Ron VanderKelen (1963-67) Keith Henderson (1992) Bob Reed (1962-63) Jesse Clark (1989-90) Bobby Walden (1964-67) Sammy White (1976-86) Jim McMahon (1993)	15 39 35 26 27 26 9 9	129 123 116 113 110 106 100	3.3 3.5 4.5 3.3 4.1 4.1 11.1	0 1 1 1 0 0
Robert Smith (1983-00) Chuck Foreman (1973-79) Bill Brown (1982-74) Ted Brown (1979-86) Adrian Pelreson (2007-09) Dave Osborn (1965-75) Darrin Melson (1985-75) Darrin Melson (1985-66)	ATT. YARDS1,411 6,8181,529 5,8791,627 5,7571,117 4,546915 4,4841,172 4,320981 4,231961 3,252	4.8 3.8 3.5 4.1 4.9 3.7 4.3	32 52 52 40 40 29	Percy Harvin (2009) Tom Michel (1964) David Palmer (1994-00) Ron VanderKelen (1963-67) Keith Henderson (1992) Bob Reed (1962-63) Jesse Clark (1989-90) Bobby Walden (1964-67) Sammy White (1976-86) Jim McMahon (1993)	15 39 35 26 27 26 9 9	129 123 116 113 110 106 100 97	3.3 3.5 4.5 3.3 4.1 4.1 11.1 5.3	0 1 1 1 0 0 0
Robert Smith (1993-00). Chuck Foreman (1973-79). Bill Brown (1982-74) Ted Brown (1979-86). Adrian Peterson (2007-09). Dave Osborn (1995-75). Darrin Nelson (1982-89, '91-92). Tommy Mason (1981-66). Michael Benefit (2001-05)	ATT. YARDS 1,411 6,818 .1,529 5,879 1,627 5,757 .1,117 4,546 .1,172 4,320 .981 4,231 .761 3,252 .7713 3,174	4.8 3.8 3.5 4.1 4.9 3.7 4.3 4.3	32 52 52 40 40 29 18 28 12	Percy Harvin (2009) Tom Michel (1964) David Palmer (1994-00) Ron VanderKelen (1963-67) Keith Henderson (1992) Bob Reed (1962-63) Jesse Clark (1999-90) Bobby Walden (1964-67) Sammy White (1976-86) Jim McMahon (1993) Terry LeCount (1979-93, 87)		129 123 116 113 110 106 100 97 96 90	3.3 3.5 4.5 3.3 4.1 4.1 11.1 5.3 2.9 15.0	0 1 1 1 0 0 0 0
Robert Smith (1983-00) Chuck Foreman (1973-79) Bill Brown (1982-74) Ted Brown (1979-80) Adrian Peterson (2007-09) Dave Osborn (1965-75) Darin Nelson (1982-88 '91-92) Tommy Mason (1961-66) Michael Bernett (2001-05) Chester Taylor (2006-09)	ATT. YARDS .1,411 6,818 .1,529 5,879 .1,117 4,546 .1,172 4,320 .981 4,231 .761 3,252 .713 3,174 .6655 2,797	4.8 3.8 3.5 4.1 4.9 3.7 4.3 4.3 4.5 4.3	32 52 52 40 40 29 18 28 12	Percy Harvin (2009) Tom Michel (1964) David Palmer (1994-00) Ron VanderKelen (1963-67) Keith Henderson (1992) Bob Reed (1962-63) Jesse Clark (1998-90) Bobby Walden (1964-67) Sammy White (1976-86) Jim McMahon (1993) Terry LeCount (1979-93, 87) Kelly Campbell (2002-04)		129 123 116 113 110 106 100 97 96 90 86	3.3 3.5 4.5 3.3 4.1 4.1 11.1 5.3 2.9 15.0 6.1	0 1 1 1 0 0 0 0 0
Robert Smith (1993-00). Chuck Foreman (1973-79). Bill Brown (1962-74). Ted Brown (1979-86). Adrian Peterson (2007-09). Davin Nelson (1985-75). Darrin Nelson (1982-98). '91-92). Tommy Mason (1961-66). Michael Bennett (2001-05). Chester Taylor (2006-09). Terry Allen (1990-94).	ATT. YARDS .1,411 6,818 .1,529 5,879 .1,627 5,757 .1,117 4,546 915 4,484 .1,172 4,320 981 4,231 761 3,252 713 3,174 655 2,797 641 2,795	4.8 3.8 3.5 4.1 4.9 3.7 4.3 4.3 4.5 4.3	32 52 52 40 40 29 18 28 12 18 23	Percy Harvin (2009) Tom Michel (1964) David Palmer (1994-00) Ron VanderKelen (1963-67) Keith Henderson (1992) Bob Reed (1962-63) Jesse Clark (1989-90) Bobby Walden (1964-67) Sammy White (1976-86) Jim McMahon (1993) Terry LeCount (1979-83, '87) Kelly Campbell (2002-04) Gagy Cuozz (1968-71)		129 123 116 113 110 106 100 97 96 90 86 86	3.3 3.5 4.5 3.3 4.1 4.1 11.1 5.3 2.9 15.0 6.1 2.4	0 1 1 1 0 0 0 0 0 0
Robert Smith (1983-00) Chuck Foreman (1973-79) Bill Brown (1962-74) Ted Brown (1979-80) Dave Osborn (1965-75) Dave Osborn (1968-75) Darin Nelson (1982-89, "91-92) Tommy Mason (1961-66) Michael Bennett (2001-05) Chester Taylor (2006-09) Terry Allen (1990-94) Terry Allen (1990-94)	ATT. YARDS .1,411 6,818 .1,529 5,879 .1,117 4,546 .915 4,884 .1,172 4,320 .981 4,231 .761 3,252 .713 3,174 .655 2,797 .641 2,795 .464 2,548	4.8 3.8 3.5 4.1 4.9 3.7 4.3 4.3 4.5 4.4 5.5	32 52 52 40 40 29 18 28 12 18 23 22	Percy Harvin (2009) Tom Michel (1964) David Palmer (1994-00) Ron VanderKelen (1963-67) Keith Henderson (1992) Bob Reed (1962-63) Jesse Clark (1989-90) Bobby Walden (1964-67) Sammy White (1976-86) Jim McMahon (1993) Terry LeCount (1979-83; 87) Kelly Campbell (2002-04) Gary Cuzzo (1968-71) Greg Coleman (1978-87)		129 123 116 113 110 106 100 97 96 90 86 86 85	3.3 3.5 4.5 3.3 4.1 4.1 11.1 5.3 2.9 15.0 6.1 2.4 8.5	0 1 1 1 0 0 0 0 0 0
Robert Smith (1983-00) Chuck Foreman (1973-79) Bill Brown (1982-74) Ted Brown (1979-86) Adrian Pelrason (2007-09) Dave Osborn (1965-75) Darrin Nelson (1985-89, 91-92) Tommy Mason (1961-66) Michael Bennett (2001-05) Chester Taylor (2006-09) Terry Allen (1990-94) Fran Tarkenton (1961-66, 72-78) Daunte Culpepper (1999-05)	ATT. YARDS 1,411 6,818 -1,529 5,879 1,627 5,757 1,117 4,546 -915 4,824 -1,172 4,320 -981 4,231 -761 3,252 -713 3,174 -655 2,797 -641 2,795 -464 2,548 -464 2,548 -464 2,476	4.8 3.8 3.5 4.1 4.9 3.7 4.3 4.3 4.5 4.3 4.4 5.5	32 52 52 40 40 29 18 28 12 18 23 22 29	Percy Harvin (2009) Tom Michel (1964) David Palmer (1994-00) Ron VanderKelen (1963-67) Keith Henderson (1992) Bob Reed (1962-63) Jesse Clark (1983-90) Bobby Walden (1964-67) Sammy White (1976-86) Jim McMahon (1993) Terry LeCourt (1979-83, '87) Kelly Campbell (2002-04) Gary Cuozzo (1968-71) Greg Coleman (1978-87) Harold Morrow (1996-02)		129 123 116 113 110 106 100 97 96 90 86 86 85 75	3.3 3.5 4.5 3.3 4.1 4.1 11.1 5.3 2.9 15.0 6.1 2.4 8.5 4.4	0 1 1 1 0 0 0 0 0 0 0
Robert Smith (1993-00) Chuck Foreman (1973-79) Bill Brown (1962-74) Ted Brown (1979-86) Adrian Peterson (2007-09) Dave Osborn (1965-75) Darrin Nelson (1982-99; 91-92) Tommy Mason (1961-66) Michael Bennett (2001-05) Chester Taylor (2006-09) Terry Allen (1990-94) Fran Tarkenton (1961-66, 72-78) Daunte Culpepper (1999-05) Altired Andreson (1984-41)	ATT. YARDS . 1,411 6,818 . 1,529 5,879 5,757 . 1,117 4,546 . 1,172 4,320 . 981 4,231 . 1,72 4,320 . 761 3,252 . 713 3,174 655 2,797 641 2,784 4,54 2,476 4,54 2,476 6,55 2,374	4.8 3.8 3.5 4.1 4.9 3.7 4.3 4.5 4.3 4.4 5.5 5.5 3.8	32 52 52 40 40 29 18 28 12 18 23 22 29 22	Percy Harvin (2009) Tom Michel (1964) David Palmer (1994-00) Ron VanderKelen (1963-67) Keith Henderson (1992) Bob Reed (1962-63) Jesse Clark (1989-90) Bobbly Walden (1964-67) Sammy White (1976-86) Jim McMahon (1993) Terry LeCount (1979-83, '87) Kelly Campbell (2002-04) Gary Curzzo (1968-71) Greg Coleman (1978-87) Harold Morrow (1996-02). Mark Kellar (1976-78)	15 39 35 26 34 27 26 9 9 18 33 6 14 36 10	129 123 116 113 110 106 100 97 96 90 86 86 85 75	3.3 3.5 4.5 3.3 4.1 4.1 11.1 5.3 2.9 15.0 6.1 2.4 8.5 4.4 3.0	0 1 1 1 0 0 0 0 0 0 0
Robert Smith (1983-00) Chuck Foreman (1973-79) Bill Brown (1982-74) Ted Brown (1979-86) Adrian Pelrason (2007-09) Dave Osborn (1965-75) Darrin Nelson (1985-89, 91-92) Tommy Mason (1961-66) Michael Bennett (2001-05) Chester Taylor (2006-09) Terry Allen (1990-94) Fran Tarkenton (1961-66, 72-78) Daunte Culpepper (1999-05)	ATT. YARDS . 1,411 6,818 . 1,529 5,879 5,757 . 1,117 4,546 . 1,172 4,320 . 981 4,231 . 1,72 4,320 . 761 3,252 . 713 3,174 655 2,797 641 2,784 4,54 2,476 4,54 2,476 6,55 2,374	4.8 3.8 3.5 4.1 4.9 3.7 4.3 4.3 4.5 4.3 4.4 5.5	32 52 52 40 40 29 18 28 12 18 23 22 29	Percy Harvin (2009) Tom Michel (1964) David Palmer (1994-00) Ron Vanderkelen (1963-67) Keith Henderson (1992) Bob Reed (1962-63) Jesse Clark (1983-90) Bobby Walden (1964-67) Sammy White (1976-86) Jim McMahon (1993) Terry LeCount (1979-83, 87) Kelly Campbell (2002-04) Gary Cuozzo (1968-71) Greg Coleman (1978-87) Harold Morrow (1996-02) Mark Kellar (1976-78) Steve Dils (1976-84)	15 39 35 26 34 34 27 26 99 18 33 36 6 10 17 7 25 24	129 123 116 113 110 106 100 97 96 90 86 86 85 75 74 73	3.3 3.5 4.5 3.3 4.1 4.1 11.1 5.3 2.9 15.0 6.1 2.4 8.5 4.4 3.0 3.0	0 1 1 1 0 0 0 0 0 0 0 0 0
Robert Smith (1993-00) Chuck Foreman (1973-79) Bill Brown (1962-74) Ted Brown (1979-86) Adrian Peterson (2007-09) Dave Osborn (1965-75) Darrin Nelson (1982-99; 91-92) Tommy Mason (1961-66) Michael Bennett (2001-05) Chester Taylor (2006-09) Terry Allen (1990-94) Fran Tarkenton (1961-66, 72-78) Daunte Culpepper (1999-05) Altired Andreson (1984-41)	ATT. YARDS . 1,411 6,818 . 1,529 5,879 5,757 . 1,117 4,546 . 1,172 4,320 . 981 4,231 . 1,72 4,320 . 761 3,252 . 713 3,174 655 2,797 641 2,784 4,54 2,476 4,54 2,476 6,55 2,374	4.8 3.8 3.5 4.1 4.9 3.7 4.3 4.5 4.3 4.4 5.5 5.5 3.8	32 52 52 40 40 29 18 28 12 18 23 22 29 22	Percy Harvin (2009) Tom Michel (1964) David Palmer (1994-00) Ron VanderKelen (1963-67) Keith Henderson (1992) Bob Reed (1962-63) Jesse Clark (1989-90) Bobby Walden (1964-67) Sammy White (1976-86) Jim McMahon (1993) Terry LeCount (1979-83, '87) Keily Campbell (2002-04) Gary Cuozco (1966-71) Greg Coleman (1978-87) Harold Morrow (1996-02) Mark Kellar (1976-78) Steve Dils (1978-84) Todd Bouman (1997-02)	15 39 35 26 27 26 27 26 18 33 33 6 14 36 17 25 24	129 123 116 113 110 106 100 97 96 90 86 86 85 75 74 73	3.3 3.5 4.5 3.3 4.1 4.1 11.1 5.3 2.9 15.0 6.1 2.4 8.5 4.3 3.0 7.0	0 1 1 1 0 0 0 0 0 0 0 0 0 0 0
Robert Smith (1993-00) Chuck Foreman (1973-79) Bill Brown (1962-74) Ted Brown (1979-86) Adrian Peterson (2007-09) Dave Osborn (1965-75) Darrin Nelson (1982-99; 91-92) Tommy Mason (1961-66) Michael Bennett (2001-05) Chester Taylor (2006-09) Terry Allen (1990-94) Fran Tarkenton (1961-66, 72-78) Daunte Culpepper (1999-05) Altired Andreson (1984-41)	ATT. YARDS . 1,411 6,818 . 1,529 5,879 5,757 . 1,117 4,546 . 1,172 4,320 . 981 4,231 . 1,72 4,320 . 761 3,252 . 713 3,174 655 2,797 641 2,784 4,54 2,476 4,54 2,476 6,55 2,374	4.8 3.8 3.5 4.1 4.9 3.7 4.3 4.5 4.3 4.4 5.5 5.5 3.8	32 52 52 40 40 29 18 28 12 18 23 22 29 22	Percy Harvin (2009) Tom Michel (1964) David Palmer (1994-00) Ron VanderKelen (1963-67) Keith Hendreson (1992) Bob Reed (1962-63) Jesse Clark (1989-90) Bobby Walden (1964-67) Sammy White (1976-86) Jim McMahon (1993) Terry LeCount (1979-88) Gary Cuozzo (1966-71) Greg Coleman (1978-78) Harold Morrow (1996-62) Mark Kellar (1976-78) Steve Dils (1976-78) Steve Dils (1976-78) Todd Bouman (1997-02) Janvis Redwine (1981-83)	15 39 35 26 34 27 26 29 9 18 33 6 10 10 17 25 24	129 123 116 113 110 106 100 97 96 90 86 86 85 75 74 73 70 70	3.3 3.5 4.5 3.3 4.1 4.1 11.1 5.3 2.9 15.0 6.1 2.4 8.5 4.4 3.0 7.0 4.1	0 1 1 1 0 0 0 0 0 0 0 0 0 0 0 0 0 0 0 0
Robert Smith (1993-00) Chuck Foreman (1973-79) Bill Brown (1962-74) Ted Brown (1979-86) Adrian Peterson (2007-09) Dave Osborn (1965-75) Darrin Nelson (1982-99; 91-92) Tommy Mason (1961-66) Michael Bennett (2001-05) Chester Taylor (2006-09) Terry Allen (1990-94) Fran Tarkenton (1961-66, 72-78) Daunte Culpepper (1999-05) Altired Andreson (1984-41)	ATT. YARDS . 1,411 6,818 . 1,529 5,879 5,757 . 1,117 4,546 . 1,172 4,320 . 981 4,231 . 1,72 4,320 . 761 3,252 . 713 3,174 . 665 2,797 . 641 2,784 4,54 2,476 . 454 2,476 . 655 2,374	4.8 3.8 3.5 4.1 4.9 3.7 4.3 4.5 4.3 4.4 5.5 5.5 3.8	32 52 52 40 40 29 18 28 12 18 23 22 29 22	Percy Harvin (2009) Tom Michel (1964). David Palmer (1994-00) Ron VanderKelen (1963-67). Keith Henderson (1992) Bob Reed (1962-63). Jesse Clark (1983-90). Bobby Walden (1964-67). Sammy White (1976-86). Jim McMahon (1993) Terry LeCourt (1979-83, '87). Kelly Campbell (2002-04). Gary Cuozzo (1968-71). Greg Coleman (1978-87). Harold Morrow (1996-02). Mark Kellar (1976-78). Steve Dils (1979-84). Todd Bouman (1997-02). Jarvis Redwine (1878-83).	15 39 35 26 34 27 26 28 38 38 38 36 36 14 10 10 17 22 4 10 10 8	129 123 116 113 110 106 100 97 96 90 86 86 85 75 74 73	3.3 3.5 4.5 3.3 4.1 4.1 11.1 5.3 2.9 15.0 6.1 2.4 8.5 4.3 3.0 7.0	0 1 1 1 0 0 0 0 0 0 0 0 0 0 0
Robert Smith (1993-00) Chuck Foreman (1973-79) Bill Brown (1962-74) Ted Brown (1979-86) Adrian Peterson (2007-09) Dave Osborn (1965-75) Darrin Nelson (1982-99; 91-92) Tommy Mason (1961-66) Michael Bennett (2001-05) Chester Taylor (2006-09) Terry Allen (1990-94) Fran Tarkenton (1961-66, 72-78) Daunte Culpepper (1999-05) Altired Andreson (1984-41)	ATT. YARDS . 1,411 6,818 . 1,529 5,879 5,757 . 1,117 4,546 . 1,172 4,320 . 981 4,231 . 1,72 4,320 . 761 3,252 . 713 3,174 . 665 2,797 . 641 2,784 4,54 2,476 . 454 2,476 . 655 2,374	4.8 3.8 3.5 4.1 4.9 3.7 4.3 4.5 4.3 4.4 5.5 5.5 3.8	32 52 52 40 40 29 18 28 12 18 23 22 29 22	Percy Harvin (2009) Tom Michel (1964) David Palmer (1994-00). Ron VanderKelen (1963-67). Keith Hendreson (1992). Bob Reed (1962-63). Jesse Clark (1989-90). Bobby Walden (1964-67). Sammy White (1976-86). Jim McMahon (1993). Terry LeCourt (1979-83). '87). Kelly Campbell (2002-04). Gary Cuozzo (1966-71). Grep Coleman (1978-78). Harold Morrow (1996-02). Mark Kellar (1976-78). Steve Dils (1979-84). Todd Bournan (1997-02). Jarvis Redwine (1981-83). Spergon Wynn (2001). Mike Anthony Jones (1983-85).	15 39 39 35 35 26 26 27 27 28 29 38 38 38 38 38 39 40 10 10 17 17 17 18 8 7	129 123 116 113 110 106 100 97 96 90 86 86 85 75 74 73 70 70	3.3 3.5 4.5 3.3 4.1 4.1 11.1 5.3 2.9 15.0 6.1 2.4 8.5 4.4 3.0 7.0 4.1	0 1 1 1 0 0 0 0 0 0 0 0 0 0 0 0 0 0 0 0
Robert Smith (1993-00) Chuck Foreman (1973-79) Bill Brown (1962-74) Ted Brown (1979-86) Adrian Peterson (2007-09) Dave Osborn (1965-75) Darrin Nelson (1982-99; 91-92) Tommy Mason (1961-66) Michael Bennett (2001-05) Chester Taylor (2006-09) Terry Allen (1990-94) Fran Tarkenton (1961-66, 72-78) Daunte Culpepper (1999-05) Altired Andreson (1984-41)	ATT. YARDS . 1,411 6,818 . 1,529 5,879 5,757 . 1,117 4,546 . 1,172 4,320 . 981 4,231 . 1,72 4,320 . 761 3,252 . 713 3,174 . 665 2,797 . 641 2,784 4,54 2,476 . 454 2,476 . 655 2,374	4.8 3.8 3.5 4.1 4.9 3.7 4.3 4.5 4.3 4.4 5.5 5.5 3.8	32 52 52 40 40 29 18 28 12 18 23 22 29 22	Percy Harvin (2009) Tom Michel (1964) David Palmer (1994-00). Ron VanderKelen (1963-67). Keith Hendreson (1992). Bob Reed (1962-63). Jesse Clark (1989-90). Bobby Walden (1964-67). Sammy White (1976-86). Jim McMahon (1993). Terry LeCourt (1979-83). '87). Kelly Campbell (2002-04). Gary Cuozzo (1966-71). Grep Coleman (1978-78). Harold Morrow (1996-02). Mark Kellar (1976-78). Steve Dils (1979-84). Todd Bournan (1997-02). Jarvis Redwine (1981-83). Spergon Wynn (2001). Mike Anthony Jones (1983-85).	15 39 39 35 35 26 26 27 27 28 29 38 38 38 38 38 39 40 10 10 17 17 17 18 8 7	129 123 116 113 110 106 100 97 96 90 86 86 85 75 74 73 70 61	3.3 3.5 4.5 3.3 4.1 4.1 11.1 5.3 2.9 15.0 6.1 2.4 8.5 4.4 3.0 3.0 7.0 4.1 7.6	0 0 1 1 1 1 0 0 0 0 0 0 0 0 0 0 0 0 0 0
Robert Smith (1993-00) Chuck Foreman (1973-79) Bill Brown (1962-74) Ted Brown (1979-86) Adrian Peterson (2007-09) Dave Osborn (1965-75) Darrin Nelson (1982-99; 91-92) Tommy Mason (1961-66) Michael Bennett (2001-05) Chester Taylor (2006-09) Terry Allen (1990-94) Fran Tarkenton (1961-66, 72-78) Daunte Culpepper (1999-05) Altired Andreson (1984-41)	ATT. YARDS . 1,411 6,818 . 1,529 5,879 5,757 . 1,117 4,546 . 1,172 4,320 . 981 4,231 . 1,72 4,320 . 761 3,252 . 713 3,174 . 665 2,797 . 641 2,784 4,54 2,476 . 454 2,476 . 655 2,374	4.8 3.8 3.5 4.1 4.9 3.7 4.3 4.5 4.3 4.4 5.5 5.5 3.8	32 52 52 40 40 29 18 28 12 18 23 22 29 22	Percy Harvin (2009) Tom Michel (1964) David Palmer (1994-00) Ron VanderKellen (1963-67) Keith Henderson (1992) Bob Reed (1962-63) Jesse Clark (1983-90) Bobby Walden (1964-67) Sammy White (1976-86) Jim McMahon (1993) Terry LeCount (1979-83, 87) Kelly Campbell (2002-04) Gary Cuozzo (1968-71) Greg Coleman (1978-87) Harold Morrow (1996-02) Mark Kellar (1976-78) Steve Disi (1976-84) Todd Bouman (1997-02) Janvis Redwine (1981-83) Spergon Wynn (2001) Mike Anthony Jones (1983-85)	15 39 39 39 35 26 26 27 27 27 28 88 36 60 10 17 17 17 24 10 88 87 14	129 123 116 113 110 100 97 96 90 86 85 75 74 73 70 61 60	3.3 3.5 4.5 3.3 4.1 4.1 11.1 5.3 2.9 15.0 6.1 2.4 8.5 4.4 3.0 7.0 4.1 7.6 8.6 4.3	0 1 1 1 1 0 0 0 0 0 0 0 0 0 0 0 0 0 0 0
Robert Smith (1993-00) Chuck Foreman (1973-79) Bill Brown (1962-74) Ted Brown (1979-86) Adrian Peterson (2007-09) Dave Osborn (1965-75) Darrin Nelson (1982-99; 91-92) Tommy Mason (1961-66) Michael Bennett (2001-05) Chester Taylor (2006-09) Terry Allen (1990-94) Fran Tarkenton (1961-66, 72-78) Daunte Culpepper (1999-05) Altired Andreson (1984-41)	ATT. YARDS . 1,411 6,818 . 1,529 5,879 5,757 . 1,117 4,546 . 1,172 4,320 . 981 4,231 . 1,72 4,320 . 761 3,252 . 713 3,174 . 665 2,797 . 641 2,784 4,54 2,476 . 454 2,476 . 655 2,374	4.8 3.8 3.5 4.1 4.9 3.7 4.3 4.5 4.3 4.4 5.5 5.5 3.8	32 52 52 40 40 29 18 28 12 18 23 22 29 22	Percy Harvin (2009) Tom Michel (1964) David Palmer (1994-00) Ron VanderKelen (1963-67) Keith Henderson (1992) Bob Reed (1962-63) Jesse Clark (1989-90) Bobby Walden (1964-67) Sammy White (1976-86) Jim McMahon (1993) Terry LeCount (1979-83, '87) Kelly Campbell (2002-04) Gary Cuozco (1968-71) Greg Coleman (1978-87) Harold Morrow (1996-02) Mark Kellar (1976-78) Steve Dils (1979-84) Jarvis Redwine (1981-83) Spergon Wynn (2001) Mike Anthony Jones (1983-85) Bill McWatters (1964)	15 39 39 35 55 26 26 27 27 27 28 28 38 30 38 30 30 30 10 17 25 25 21 10 10 17 17 18 8 8 7 14 14 22	129 123 116 113 110 106 100 97 96 90 86 86 85 75 74 73 70 61 60 60 59	3.3 3.5 4.5 3.3 4.1 11.1 5.3 2.9 15.0 6.1 2.4 8.5 4.4 3.0 3.0 7.0 4.1 7.6 8.6 8.6 4.3 2.7	0 11 11 10 0 0 0 0 0 0 0 0 0 0 0 0 0 0
Robert Smith (1993-00) Chuck Foreman (1973-79) Bill Brown (1962-74) Ted Brown (1979-86) Adrian Peterson (2007-09) Dave Osborn (1965-75) Darrin Nelson (1982-99; 91-92) Tommy Mason (1961-66) Michael Bennett (2001-05) Chester Taylor (2006-09) Terry Allen (1990-94) Fran Tarkenton (1961-66, 72-78) Daunte Culpepper (1999-05) Altired Andreson (1984-41)	ATT. YARDS . 1,411 6,818 . 1,529 5,879 5,757 . 1,117 4,546 . 1,172 4,320 . 981 4,231 . 1,72 4,320 . 761 3,252 . 713 3,174 . 665 2,797 . 641 2,784 4,54 2,476 . 454 2,476 . 655 2,374	4.8 3.8 3.5 4.1 4.9 3.7 4.3 4.5 4.3 4.4 5.5 5.5 3.8	32 52 52 40 40 29 18 28 12 18 23 22 29 22	Percy Harvin (2009) Tom Michel (1964) David Palmer (1994-00) Ron Vanderkelen (1963-67) Keith Henderson (1992) Bob Reed (1962-63) Jesse Clark (1989-90) Bobby Walden (1964-67) Sammy White (1976-86) Jim McMahon (1993) Terry LeCount (1979-83, 37) Kelly Campbell (2002-04) Gary Cuozzo (1966-71) Greg Coleman (1978-87) Harold Morrow (1996-02) Mark Kellar (1976-78) Steve Dils (1978-84) Todd Bouman (1997-02) Jarvis Redwine (1981-83) Spergon Wynn (2001) Mike Anthony Jones (1983-85) Bill McWatters (1964) Bill butler (1962-64) Bill Butler (1962-64)	15 39 39 39 35 26 26 27 27 27 28 38 38 39 44 27 27 28 38 38 39 40 40 40 40 40 40 40 40 40 40 40 40 40	129 123 116 113 110 106 100 97 96 90 86 85 75 74 73 70 70 60 60 60 55 57	3.3 3.5 4.5 3.3 4.1 4.1 11.1 5.3 2.9 15.0 6.1 2.4 8.5 4.4 3.0 7.0 4.1 7.6 8.6 4.3 2.7 11.4	0 11 11 11 0 0 0 0 0 0 0 0 0 0 0 0 0 0
Robert Smith (1993-00) Chuck Foreman (1973-79) Bill Brown (1962-74) Ted Brown (1979-86) Adrian Peterson (2007-09) Dave Osborn (1965-75) Darrin Nelson (1982-99; 91-92) Tommy Mason (1961-66) Michael Bennett (2001-05) Chester Taylor (2006-09) Terry Allen (1990-94) Fran Tarkenton (1961-66, 72-78) Daunte Culpepper (1999-05) Altired Andreson (1984-41)	ATT. YARDS . 1,411 6,818 . 1,529 5,879 5,757 . 1,117 4,546 . 1,172 4,320 . 981 4,231 . 1,72 4,320 . 761 3,252 . 713 3,174 . 665 2,797 . 641 2,784 4,54 2,476 . 454 2,476 . 655 2,374	4.8 3.8 3.5 4.1 4.9 3.7 4.3 4.5 4.3 4.4 5.5 5.5 3.8	32 52 52 40 40 29 18 28 12 18 23 22 29 22	Percy Harvin (2009) Tom Michel (1964). David Palmer (1994-00). Ron VanderKelen (1963-67). Keith Henderson (1992). Bob Reed (1962-63). Jesse Clark (1983-90). Bobby Walden (1964-67). Sammy White (1976-86). Jim McMahon (1993). Terry LeCourt (1979-83, '87). Kelly Campbell (2002-04). Gary Cuozco (1968-71). Greg Coleman (1978-87). Harold Morrow (1996-02). Mark Kellar (1976-78). Steve Dils (1978-84). Todd Bouman (1997-02). Jarvis Redwine (1981-83). Spergon Whyn (2001). Mike Anthony Jones (1983-85). Bill McMatter (1962-64). Troy Williamson (2005-07). Mibert (1962-64).	15 39 39 35 35 36 26 26 27 27 26 28 38 38 38 66 10 10 10 17 25 24 10 17 7 17 7 14 14 22 5 5 15	129 123 116 113 110 106 100 97 96 90 86 86 85 75 74 70 70 61 60 60 59 57 53	3.3 3.5 4.5 3.3 4.1 4.1 11.1 5.3 2.9 15.0 6.1 2.4 8.5 4.4 3.0 3.0 7.0 4.1 7.6 8.6 4.3 2.7	0 11 11 11 0 0 0 0 0 0 0 0 0 0 0 0 0 0
Robert Smith (1993-00) Chuck Foreman (1973-79) Bill Brown (1962-74) Ted Brown (1979-86) Adrian Peterson (2007-09) Dave Osborn (1965-75) Darrin Nelson (1982-99; 91-92) Tommy Mason (1961-66) Michael Bennett (2001-05) Chester Taylor (2006-09) Terry Allen (1990-94) Fran Tarkenton (1961-66, 72-78) Daunte Culpepper (1999-05) Altired Andreson (1984-41)	ATT. YARDS . 1,411 6,818 . 1,529 5,879 5,757 . 1,117 4,546 . 1,172 4,320 . 981 4,231 . 1,72 4,320 . 761 3,252 . 713 3,174 . 665 2,797 . 641 2,784 4,54 2,476 . 454 2,476 . 655 2,374	4.8 3.8 3.5 4.1 4.9 3.7 4.3 4.5 4.3 4.4 5.5 5.5 3.8	32 52 52 40 40 29 18 28 12 18 23 22 29 22	Percy Harvin (2009) Tom Michel (1964) David Palmer (1994-00) Ron VanderKelen (1963-67) Keith Hendreson (1992) Bob Reed (1962-63) Jesse Clark (1989-90) Bobby Walden (1964-67) Sammy White (1976-86) Jim McMahon (1993) Terry LeCourt (1979-93), '87) Kelly Campbell (2002-04) Gary Cuozzo (1966-71) Gerg Coleman (1978-78) Harold Morrow (1996-02) Mark Kellar (1976-78) Steve Dils (1979-84) Todd Bouman (1997-02) Jarvis Redwine (1981-83) Spergon Wynn (2001) Mike Anthony Jones (1983-85) Bill McWatters (1964) Billy Butter (1962-64) Troy Williamson (2005-07) Albert Young (2009) Doug Pascalk (1980-81)	15 39 35 35 35 36 26 27 27 27 28 31 18 18 18 33 33 36 66 10 10 10 10 11 17 25 24 11 11 12 12 13 14 14 15 16 16 17 17 17 17 17 17 17 17 17 17 17 17 17	129 123 116 113 110 106 100 97 96 86 86 85 75 74 73 70 61 60 60 60 59 57 53	3.3 3.5 4.5 3.3 4.1 11.1 5.3 15.0 6.1 2.4 8.5 4.4 3.0 7.0 4.1 7.6 8.6 4.3 2.7 11.4 4.3 5.5	0 11 11 10 0 0 0 0 0 0 0 0 0 0 0 0 0 0
Robert Smith (1993-00) Chuck Foreman (1973-79) Bill Brown (1962-74) Ted Brown (1979-86) Adrian Peterson (2007-09) Dave Osborn (1965-75) Darrin Nelson (1982-99; 91-92) Tommy Mason (1961-66) Michael Bennett (2001-05) Chester Taylor (2006-09) Terry Allen (1990-94) Fran Tarkenton (1961-66, 72-78) Daunte Culpepper (1999-05) Altired Andreson (1984-41)	ATT. YARDS . 1,411 6,818 . 1,529 5,879 5,757 . 1,117 4,546 . 1,172 4,320 . 981 4,231 . 1,72 4,320 . 761 3,252 . 713 3,174 . 665 2,797 . 641 2,784 4,54 2,476 . 454 2,476 . 655 2,374	4.8 3.8 3.5 4.1 4.9 3.7 4.3 4.5 4.3 4.4 5.5 5.5 3.8	32 52 52 40 40 29 18 28 12 18 23 22 29 22	Percy Harvin (2009) Tom Michel (1964) David Palmer (1994-00) Ron VanderKeilen (1963-67) Keith Henderson (1992) Bob Reed (1962-63) Jesse Clark (1983-90) Bobby Walden (1964-67) Sammy White (1976-66) Jim McMahon (1993) Terry LeCourt (1979-83, 87) Keily Campbell (2002-04) Gary Cuozzo (1968-71) Greg Coleman (1978-87) Harold Morrow (1996-02) Mark Kellar (1976-78) Steve Disi (1978-84) Todd Bouman (1987-83) Spergon Wynn (2001) Mike Anthony Jones (1983-85) Bill McWatters (1964-8) Billy Butler (1962-64) Troy Williamson (2005-07) Albert Young (2009) Doug Paschal (1980-81)	15 39 39 39 35 26 26 27 27 27 28 88 86 66 10 10 17 77 17 24 10 22 22 22 22 25 55	129 123 116 113 110 106 100 97 96 90 86 86 85 75 74 70 70 61 60 60 59 57 53	3.3 3.5 4.5 3.3 4.1 4.1 11.1 5.3 2.9 15.0 6.1 2.4 8.5 4.4 3.0 3.0 7.0 4.1 7.6 8.6 4.3 2.7	11 11 11 10 00 00 00 00 00 00 00 00 00 0
Robert Smith (1993-00) Chuck Foreman (1973-79) Bill Brown (1962-74) Ted Brown (1979-86) Adrian Peterson (2007-09) Dave Osborn (1965-75) Darrin Nelson (1982-99; 91-92) Tommy Mason (1961-66) Michael Bennett (2001-05) Chester Taylor (2006-09) Terry Allen (1990-94) Fran Tarkenton (1961-66, 72-78) Daunte Culpepper (1999-05) Altired Andreson (1984-41)	ATT. YARDS . 1,411 6,818 . 1,529 5,879 5,757 . 1,117 4,546 . 1,172 4,320 . 981 4,231 . 1,72 4,320 . 761 3,252 . 713 3,174 . 665 2,797 . 641 2,784 4,54 2,476 . 454 2,476 . 655 2,374	4.8 3.8 3.5 4.1 4.9 3.7 4.3 4.5 4.3 4.4 5.5 5.5 3.8	32 52 52 40 40 29 18 28 12 18 23 22 29 22	Percy Harvin (2009) Tom Michel (1964). David Palmer (1994-00). Ron VanderKelen (1963-67). Keith Henderson (1992). Bob Reed (1962-63). Jesse Clark (1989-90). Bobby Walden (1964-67). Sammy White (1976-86). Jim McMahon (1993). Terry LeCourt (1979-83, '87). Kelly Campbell (2002-04). Gary Cuozco (1966-71). Greg Coleman (1978-87). Harold Morrow (1996-02). Mark Kellar (1976-78). Steve Diis (1979-84). Todd Bouman (1997-02). Jarvis Redwine (1981-83). Spergon Wynn (2001). Mike Anthony Jones (1983-85). Bill McWatters (1964). Billy Butler (1962-64). Troy Williamson (2005-07). Albert Young (2009). Doug Paschal (1980-81). Hassan Jones (1986-82). Nate Burkeson (2003-05).	15 39 39 35 35 36 34 27 26 36 36 36 36 36 36 36 36 36 36 36 37 37 38 37 38 37 38 38 38 38 38 38 38 38 38 38 38 38 38	129 123 116 113 110 106 100 97 96 86 86 85 75 74 73 70 61 60 60 60 59 57 53	3.3 3.5 4.5 3.3 4.1 11.1 5.3 15.0 6.1 2.4 8.5 4.4 3.0 7.0 4.1 7.6 8.6 4.3 2.7 11.4 4.3 5.5	11 11 11 11 11 11 11 11 11 11 11 11 11
Robert Smith (1993-00) Chuck Foreman (1973-79) Bill Brown (1962-74) Ted Brown (1979-86) Adrian Peterson (2007-09) Dave Osborn (1965-75) Darrin Nelson (1982-99; 91-92) Tommy Mason (1961-66) Michael Bennett (2001-05) Chester Taylor (2006-09) Terry Allen (1990-94) Fran Tarkenton (1961-66, 72-78) Daunte Culpepper (1999-05) Altired Andreson (1984-41)	ATT. YARDS . 1,411 6,818 . 1,529 5,879 5,757 . 1,117 4,546 . 1,172 4,320 . 981 4,231 . 1,72 4,320 . 761 3,252 . 713 3,174 655 2,797 641 2,795 4484 2,548 454 2,476 656 2,374	4.8 3.8 3.5 4.1 4.9 3.7 4.3 4.5 4.3 4.4 5.5 5.5 3.8	32 52 52 40 40 29 18 28 12 18 23 22 29 22	Percy Harvin (2009) Tom Michel (1964) David Palmer (1994-00) Ron Vanderkelen (1963-67) Keith Henderson (1992) Bob Reed (1962-63) Jesse Clark (1989-90) Bobby Walden (1964-67) Sammy White (1976-86) Jim McMahon (1993) Terry LeCount (1979-83, 37) Kelly Campbell (2002-04) Gary Cuozzo (1966-71) Greg Coleman (1978-87) Harold Morrow (1996-02) Mark Kellar (1976-78) Steve Dils (1978-84) Todd Bouman (1997-02) Jarvis Redwine (1981-83) Spergon Wynn (2001) Mike Anthony Jones (1983-85) Bill McWatters (1964) Billy Butler (1962-64) Troy Williamson (2005-07) Albert Young (2009) Nate Burleson (2003-05) Archie Maning (1980-81) Hassan Jones (1988-92) Nate Burleson (2003-05) Archie Maning (1980-81)	15 39 39 39 35 26 27 27 27 28 38 38 39 34 27 36 6 9 9 8 18 18 36 6 10 10 17 17 25 24 10 10 10 17 25 15 15 15 15 15 16 16 17 17 17 18 18 18 18 18 18 18 18 18 18 18 18 18	129 123 116 113 110 106 100 97 96 90 86 85 75 74 73 70 61 60 60 59 57 53 53 52	3.3 3.5 4.5 3.3 4.1 11.1 5.3 15.0 6.1 2.4 8.5 4.4 3.0 7.0 4.1 7.6 8.6 4.3 2.7 11.4 4.4 4.1 1.4 4.1 1.4 4.1 1.4 1.6 1.6 1.6 1.6 1.6 1.6 1.6 1.6 1.6 1.6	11 1 1 1 1 1 1 1 1 1 1 1 1 1 1 1 1 1 1
Robert Smith (1993-00) Chuck Foreman (1973-79) Bill Brown (1962-74) Ted Brown (1979-86) Adrian Peterson (2007-09) Dave Osborn (1965-75) Darrin Nelson (1982-99; 91-92) Tommy Mason (1961-66) Michael Bennett (2001-05) Chester Taylor (2006-09) Terry Allen (1990-94) Fran Tarkenton (1961-66, 72-78) Daunte Culpepper (1999-05) Altired Andreson (1984-41)	ATT. YARDS . 1,411 6,818 . 1,529 5,879 5,757 . 1,117 4,546 . 1,172 4,320 . 981 4,231 . 1,72 4,320 . 761 3,252 . 713 3,174 655 2,797 641 2,795 4484 2,548 454 2,476 656 2,374	4.8 3.8 3.5 4.1 4.9 3.7 4.3 4.5 4.3 4.4 5.5 5.5 3.8	32 52 52 40 40 29 18 28 12 18 23 22 29 22	Percy Harvin (2009) Tom Michel (1964) David Palmer (1994-00) Ron Vanderkelen (1963-67) Keith Henderson (1992) Bob Reed (1962-63) Jesse Clark (1989-90) Bobby Walden (1964-67) Sammy White (1976-86) Jim McMahon (1993) Terry LeCount (1979-83, 37) Kelly Campbell (2002-04) Gary Cuozzo (1966-71) Greg Coleman (1978-87) Harold Morrow (1996-02) Mark Kellar (1976-78) Steve Dils (1978-84) Todd Bouman (1997-02) Jarvis Redwine (1981-83) Spergon Wynn (2001) Mike Anthony Jones (1983-85) Bill McWatters (1964) Billy Butler (1962-64) Troy Williamson (2005-07) Albert Young (2009) Nate Burleson (2003-05) Archie Maning (1980-81) Hassan Jones (1988-92) Nate Burleson (2003-05) Archie Maning (1980-81)	15 39 39 39 35 26 27 27 27 28 38 38 39 34 27 36 6 9 9 8 18 18 36 6 10 10 17 17 25 24 10 10 10 17 25 15 15 15 15 15 16 16 17 17 17 18 18 18 18 18 18 18 18 18 18 18 18 18	129 123 116 113 110 106 100 97 96 86 85 75 74 73 70 61 60 60 60 59 57 53 53 52 43	3.3 3.5 3.3 4.1 11.1 5.3 15.0 6.1 2.4 8.5 4.4 3.0 7.0 7.6 8.6 8.3 2.7 11.4 4.4 3.5 10.4 5.4	11 11 11 11 11 11 11 11 11 11 11 11 11
Robert Smith (1993-00) Chuck Foreman (1973-79) Bill Brown (1962-74) Ted Brown (1979-86) Adrian Peterson (2007-09) Dave Osborn (1965-75) Darrin Nelson (1982-99; 91-92) Tommy Mason (1961-66) Michael Bennett (2001-05) Chester Taylor (2006-09) Terry Allen (1990-94) Fran Tarkenton (1961-66, 72-78) Daunte Culpepper (1999-05) Altired Andreson (1984-41)	ATT. YARDS . 1,411 6,818 . 1,529 5,879 5,757 . 1,117 4,546 . 1,172 4,320 . 981 4,231 . 1,72 4,320 . 761 3,252 . 713 3,174 655 2,797 641 2,795 4484 2,548 454 2,476 656 2,374	4.8 3.8 3.5 4.1 4.9 3.7 4.3 4.5 4.3 4.4 5.5 5.5 3.8	32 52 52 40 40 29 18 28 12 18 23 22 29 22	Percy Harvin (2009) Tom Michel (1964). David Palmer (1994-00) Ron VanderKelen (1963-67). Keith Henderson (1992) Bob Reed (1962-63). Jesse Clark (1983-90). Bobby Walden (1964-67). Sammy White (1976-86). Jim McMahon (1993) Terry LeCourt (1979-83, '87). Kelly Campbell (2002-04). Gary Cuzzoz (1968-71). Greg Coleman (1978-87). Harold Morrow (1996-02). Mark Kellar (1976-78). Steve Dils (1978-84). Todd Bouman (1997-02). Jarvis Redwine (1981-83). Spergon Whyn (2001). Mike Anthony Jones (1983-85). Bill McMatter (1962-64). Troy Williamson (2005-07). Albert Young (2009). Doug Paschal (1980-81). Hassan Jones (1986-82). Nate Burleson (2003-05). Archie Manning (1983-84).	15 39 39 35 35 36 34 34 27 26 36 36 36 36 37 37 38 38 38 38 38 38 38 38 38 38 38 38 38	129 123 116 113 110 106 100 97 96 90 86 85 75 74 73 70 61 60 60 59 57 53 53 53	3.3 3.5 3.3 4.1 4.1 11.1 5.3 2.9 15.0 6.1 2.4 8.5 4.3 0 3.0 4.1 7.0 4.1 7.0 4.1 7.0 4.1 7.0 4.1 4.4 4.3 5.3 6.1 7.0 4.1 7.0 6.1 7.0 7.0 7.0 7.0 7.0 7.0 7.0 7.0 7.0 7.0	11 1 1 1 1 1 1 1 1 1 1 1 1 1 1 1 1 1 1
Robert Smith (1993-00) Chuck Foreman (1973-79) Bill Brown (1962-74) Ted Brown (1979-86) Adrian Peterson (2007-09) Dave Osborn (1965-75) Darrin Nelson (1982-99; 91-92) Tommy Mason (1961-66) Michael Bennett (2001-05) Chester Taylor (2006-09) Terry Allen (1990-94) Fran Tarkenton (1961-66, 72-78) Daunte Culpepper (1999-05) Altired Andreson (1984-41)	ATT. YARDS . 1,411 6,818 . 1,529 5,879 5,757 . 1,117 4,546 . 1,172 4,320 . 981 4,231 . 1,72 4,320 . 761 3,252 . 713 3,174 655 2,797 641 2,795 4484 2,548 454 2,476 656 2,374	4.8 3.8 3.5 4.1 4.9 3.7 4.3 4.5 4.3 4.4 5.5 5.5 3.8	32 52 52 40 40 29 18 28 12 18 23 22 29 22	Percy Harvin (2009) Percy Harvin (2009) Tom Michel (1964) David Palmer (1994-00) Ron VanderKelen (1963-67) Keith Hendreson (1992) Bob Reed (1962-63) Jesse Clark (1989-90) Bobby Walden (1964-67) Sammy White (1976-86) Jim McMahon (1993) Terry LeCount (1979-88) Jim McMahon (1993) Terry LeCount (1979-88) Gary Cuozzo (1966-71) Gerg Coleman (1978-78) Harold Morrow (1996-02) Mark Kellar (1976-78) Steve Dils (1979-84) Todd Bouman (1997-02) Jarvis Redwine (1981-83) Spergon Wynn (2001) Mike Anthony Jones (1983-85) Bill McWatters (1964) Billy Butler (1962-64) Troy Williamson (2005-07) Albert Young (2009) Doug Paschal (1980-81) Hassan Jones (1986-92) Nate Burleson (2003-05) Archie Manning (1983-84) Jeff George (1999) Jeff George (1999)	15 39 35 35 35 26 27 27 27 28 38 38 39 34 34 27 27 28 38 39 66 61 10 10 17 17 17 24 24 21 22 22 21 35 55 88 81 11 11 11 11 11 11 11 11 11 11 11	129 123 116 113 110 106 100 97 96 86 85 75 74 73 70 61 60 60 59 57 53 52 43 42 41	3.3 3.5 4.1 4.1 11.1 11.1 15.3 2.9 15.0 6.1 2.4 8.5 15.2 4.4 3.0 7.0 4.1 1.7 6.1 6.1 6.1 6.1 6.1 6.1 6.1 6.1	11 11 11 11 11 11 11 11 11 11 11 11 11
Robert Smith (1993-00) Chuck Foreman (1973-79) Bill Brown (1962-74) Ted Brown (1979-86) Adrian Peterson (2007-09) Dave Osborn (1965-75) Darrin Nelson (1982-99; 91-92) Tommy Mason (1961-66) Michael Bennett (2001-05) Chester Taylor (2006-09) Terry Allen (1990-94) Fran Tarkenton (1961-66, 72-78) Daunte Culpepper (1999-05) Altired Andreson (1984-41)	ATT. YARDS . 1,411 6,818 . 1,529 5,879 5,757 . 1,117 4,546 . 1,172 4,320 . 981 4,231 . 1,72 4,320 . 761 3,252 . 713 3,174 655 2,797 641 2,795 4484 2,548 454 2,476 656 2,374	4.8 3.8 3.5 4.1 4.9 3.7 4.3 4.5 4.3 4.4 5.5 5.5 3.8	32 52 52 40 40 29 18 28 12 18 23 22 29 22	Percy Harvin (2009) Tom Michel (1964) David Palmer (1994-00) Ron VanderKeilen (1963-67) Keith Henderson (1992) Bob Reed (1962-63) Jesse Clark (1983-90) Bobby Walden (1964-67) Sammy White (1976-86) Jim McMahon (1983) Terry LeCourt (1979-83, '87) Keily Campbell (2002-04) Gary Cuozzo (1968-71) Greg Coleman (1978-87) Harold Morrow (1996-02) Mark Kellar (1976-78) Steve Disi (1978-84) Todd Bouman (1987-02) Jarvis Redwine (1981-83) Spergon Wynn (2001) Mike Anthony Jones (1983-85) Bill McWatters (1964) Billy Butler (1962-64) Troy Williamson (2005-07) Albert Young (2009) Doug Paschal (1980-81) Hassan Jones (1986-82) Nate Burleson (2003-03) Archie Manning (1983-84) Jeff George (1989) George Shaw (1961) Bob Lee (1989) George Shaw (1961)	15 39 39 39 39 35 26 26 27 27 28 88 36 60 100 17 17 27 24 10 10 17 17 17 17 17 17 18 8 8 8 11 14 16 16 16 16 10 10 10 10 10 10 10 10 10 10 10 10 10	129 123 116 113 110 106 100 97 96 86 85 75 74 73 70 70 61 60 60 59 57 53 53 52 43 42 41 39 37	3.3 3.5 4.5 3.3 4.1 11.1 11.1 15.3 2.9 15.0 6.1 2.4 3.0 7.0 7.0 6.6 6.6 6.7 6.7 6.8 6.8 6.9 6.9 6.9 6.9 6.9 6.9 6.9 6.9	11 1 1 1 1 1 1 1 1 1 1 1 1 1 1 1 1 1 1
Robert Smith (1993-00) Chuck Foreman (1973-79) Bill Brown (1962-74) Ted Brown (1979-86) Adrian Peterson (2007-09) Dave Osborn (1965-75) Darrin Nelson (1982-99; 91-92) Tommy Mason (1961-66) Michael Bennett (2001-05) Chester Taylor (2006-09) Terry Allen (1990-94) Fran Tarkenton (1961-66, 72-78) Daunte Culpepper (1999-05) Altired Andreson (1984-41)	ATT. YARDS . 1,411 6,818 . 1,529 5,879 5,757 . 1,117 4,546 . 1,172 4,320 . 981 4,231 . 1,72 4,320 . 761 3,252 . 713 3,174 655 2,797 641 2,795 4484 2,548 454 2,476 656 2,374	4.8 3.8 3.5 4.1 4.9 3.7 4.3 4.5 4.3 4.4 5.5 5.5 3.8	32 52 52 40 40 29 18 28 12 18 23 22 29 22	Percy Harvin (2009) Percy Harvin (2009) Tom Michel (1964) David Palmer (1994-00) Ron VanderKelen (1963-67) Keith Hendreson (1992) Bob Reed (1962-63) Jesse Clark (1989-90) Bobby Walden (1964-67) Sammy White (1976-86) Jim McMahon (1993) Terry LeCourt (1979-83), 37) Kelly Campbell (2002-04) Gary Cuozzo (1966-71) Gerg Coleman (1978-78) Harold Morrow (1996-02) Mark Kellar (1976-78) Steve Dils (1979-84) Todd Bouman (1997-02) Jarvis Redwine (1981-83) Spergon Wynn (2001) Mike Anthony Jones (1983-85) Bill McWatters (1964) Billy Butler (1962-64) Troy Williamson (2005-07) Albert Young (2009) Doug Paschal (1980-81) Hassan Jones (1986-92) Nate Burleson (2003-05) Archie Manning (1983-84) Jeff George (1999) Bob Lee (1969-72, 75-78) James Brim (1987)	15 39 35 35 35 36 26 27 27 27 28 39 31 34 34 34 38 30 66 10 10 17 25 24 10 10 17 25 24 14 22 22 25 55 55 88 11 16 16 10 10 10 20 20 20 20 20 20 20 20 20 20 20 20 20	129 123 116 113 110 106 100 97 96 86 85 75 74 73 70 61 60 60 60 59 57 53 53 52 43 42 41 39 37 36	3.3 3.5 4.5 3.3 4.1 11.1 11.1 15.3 2.9 15.0 15.0 15.0 15.0 16.1 2.4 4.4 3.0 7.0 10.4 3.0 4.1 4.1 4.1 4.1 4.1 4.1 4.1 4.1	11 11 11 00 00 00 00 00 00 00 00 00 00 0
Robert Smith (1993-00) Chuck Foreman (1973-79) Bill Brown (1962-74) Ted Brown (1979-86) Adrian Peterson (2007-09) Dave Osborn (1965-75) Darrin Nelson (1982-99; 91-92) Tommy Mason (1961-66) Michael Bennett (2001-05) Chester Taylor (2006-09) Terry Allen (1990-94) Fran Tarkenton (1961-66, 72-78) Daunte Culpepper (1999-05) Altired Andreson (1984-41)	ATT. YARDS . 1,411 6,818 . 1,529 5,879 5,757 . 1,117 4,546 . 1,172 4,320 . 981 4,231 . 1,72 4,320 . 761 3,252 . 713 3,174 655 2,797 641 2,795 4484 2,548 454 2,476 656 2,374	4.8 3.8 3.5 4.1 4.9 3.7 4.3 4.5 4.3 4.4 5.5 5.5 3.8	32 52 52 40 40 29 18 28 12 18 23 22 29 22	Percy Harvin (2009) Tom Michel (1964) David Palmer (1994-00) Ron Vanderkelen (1963-67) Keith Henderson (1992) Bob Reed (1962-63) Jesse Clark (1989-90) Bobby Walden (1964-67) Sammy White (1976-86) Jim McMahon (1993) Terry LeCount (1979-83, 87) Kelly Campbell (2002-04) Gary Cuozzo (1966-71) Greg Coleman (1978-87) Harold Morrow (1996-02) Mark Kellar (1976-78) Steve Dils (1978-84) Todd Bouman (1997-02) Janvis Redwine (1981-83) Spergon Wynn (2001) Milke Anthony Jones (1983-85) Bill McWatters (1964) Billy Butler (1962-64) Troy Williamson (2005-07) Albert Young (2009) Doug Paschal (1990-81) Hassan Jones (1996-92) Nate Burleson (2003-04) Jeff George (1999) George Shaw (1961) James Brim (1987) James Brim (1987)	15 39 39 39 35 26 26 27 27 27 28 38 38 39 4 27 27 28 38 38 36 6 10 10 17 17 24 20 21 21 25 55 55 51 11 16 10 39 39 22 21	129 123 116 113 110 106 100 97 96 88 88 85 74 73 70 70 61 60 60 59 57 53 53 53 42 41 39 37 36 31	3.3 3.5 4.5 3.3 4.1 4.1 11.1 11.1 12.4 15.3 2.9 15.0 16.0 16.0 17.0 18.0 1	0 11 11 10 00 00 00 00 00 00 00 00 00 00
Robert Smith (1993-00) Chuck Foreman (1973-79) Bill Brown (1962-74) Ted Brown (1979-86) Adrian Peterson (2007-09) Dave Osborn (1965-75) Darrin Nelson (1982-99; 91-92) Tommy Mason (1961-66) Michael Bennett (2001-05) Chester Taylor (2006-09) Terry Allen (1990-94) Fran Tarkenton (1961-66, 72-78) Daunte Culpepper (1999-05) Altired Andreson (1984-41)	ATT. YARDS . 1,411 6,818 . 1,529 5,879 5,757 . 1,117 4,546 . 1,172 4,320 . 981 4,231 . 1,72 4,320 . 761 3,252 . 713 3,174 655 2,797 641 2,795 4484 2,548 454 2,476 656 2,374	4.8 3.8 3.5 4.1 4.9 3.7 4.3 4.5 4.3 4.4 5.5 5.5 3.8	32 52 52 40 40 29 18 28 12 18 23 22 29 22	Percy Harvin (2009) Percy Harvin (2009) Tom Michel (1964) David Palmer (1994-00). Ron VanderKelen (1963-67). Keith Hendreson (1992). Bob Reed (1962-63). Jesse Clark (1989-90). Bobby Walden (1964-67). Sammy White (1976-86). Jim McMahon (1993). Terry LeCourit (1979-83). \$77 Kelly Campbell (2002-04). Gary Cuozzo (1968-71). Grep Coleman (1978-78). Harold Morrow (1996-02). Mark Kellar (1976-78). Steve Dils (1979-84). Todd Bouman (1997-702). Jarvis Redwine (1981-83). Spergon Wynn (2001). Mike Anthony Jones (1983-85). Bill McWatters (1964). Troy Williamson (2005-07). Albert Young (2009). Doup Paschal (1990-61). Hassan Jones (1986-92). Archie Manning (1983-34). Jeff George (1999). George Shaw (1961). Bob Lee (1999-72, 75-78). James Brim (1964). Tory Adams (1987). Tod Dan (1964).	15 39 35 38 39 37 38 38 38 39 39 39 30 30 30 30 30 30 30 30 30 30 30 30 30	129 123 116 113 110 106 100 97 96 86 85 75 74 73 70 61 60 60 60 59 57 53 52 43 42 41 39 37 36 311	3.3 3.5 4.5 3.3 4.1 4.1 11.1 15.0 6.1 15.0 6.1 15.0 6.1 17.0 4.1 4.3 4.1 4.1 4.1 4.1 4.1 4.1 4.1 4.1	0 11 11 10 00 00 00 00 00 00 00 00 00 00
Robert Smith (1993-00) Chuck Foreman (1973-79) Bill Brown (1962-74) Ted Brown (1979-86) Adrian Peterson (2007-09) Dave Osborn (1965-75) Darrin Nelson (1982-99; 91-92) Tommy Mason (1961-66) Michael Bennett (2001-05) Chester Taylor (2006-09) Terry Allen (1990-94) Fran Tarkenton (1961-66, 72-78) Daunte Culpepper (1999-05) Altired Andreson (1984-41)	ATT. YARDS . 1,411 6,818 . 1,529 5,879 5,757 . 1,117 4,546 . 1,172 4,320 . 981 4,231 . 1,72 4,320 . 761 3,252 . 713 3,174 655 2,797 641 2,795 4484 2,548 454 2,476 656 2,374	4.8 3.8 3.5 4.1 4.9 3.7 4.3 4.5 4.3 4.4 5.5 5.5 3.8	32 52 52 40 40 29 18 28 12 18 23 22 29 22	Percy Harvin (2009) Percy Harvin (2009) Tom Michel (1964) David Palmer (1994-00) Ron Vanderkelen (1963-67) Keith Henderson (1992) Bob Reed (1962-63) Jesse Clark (1989-90) Bobby Walden (1964-67). Sammy White (1976-86) Jim McMahon (1983) Terry LeCount (1979-83, 37) Kelly Campbell (2002-04) Gary Cuozzo (1966-71) Gery Collean (1978-87). Harold Morrow (1996-02). Mark Kellar (1976-78). Steve Dils (1978-84). Todd Bouman (1997-02). Jarvis Redwine (1981-83). Spergon Wynn (2001) Mike Anthony Jones (1983-85). Bill McWatters (1964). Billy Butler (1962-64). Troy Williamson (2005-07). Albert Young (2009) Doup Pascha (1980-81). Hassan Jones (1986-92). Nate Burleson (2003-05). Archie Manning (1983-84). Jeff George (1999) George Shaw (1961). Bob Lee (1989-72, 75-78). James Brim (1987). Tony Adams (1987). Tony Adams (1987). Ton (1964). Koren Robinson (2005).	15 39 39 39 39 38 38 38 38 34 27 27 28 28 28 38 38 38 38 38 38 38 38 38 38 38 38 38	129 123 116 113 110 106 100 97 96 86 85 75 74 73 70 61 60 60 59 57 53 52 43 42 41 39 37 36 31 30 27	3.3 3.5 4.5 3.3 4.1 4.1 11.1 15.3 2.9 16.1 16.0 16.1 17.6 18.5 19.6 1	0 11 11 10 00 00 00 00 00 00 00 00 00 00
Robert Smith (1993-00) Chuck Foreman (1973-79) Bill Brown (1962-74) Ted Brown (1979-86) Adrian Peterson (2007-09) Dave Osborn (1965-75) Darrin Nelson (1982-99; 91-92) Tommy Mason (1961-66) Michael Bennett (2001-05) Chester Taylor (2006-09) Terry Allen (1990-94) Fran Tarkenton (1961-66, 72-78) Daunte Culpepper (1999-05) Altired Andreson (1984-41)	ATT. YARDS . 1,411 6,818 . 1,529 5,879 5,757 . 1,117 4,546 . 1,172 4,320 . 981 4,231 . 1,72 4,320 . 761 3,252 . 713 3,174 655 2,797 641 2,795 4484 2,548 454 2,476 656 2,374	4.8 3.8 3.5 4.1 4.9 3.7 4.3 4.5 4.3 4.4 5.5 5.5 3.8	32 52 52 40 40 29 18 28 12 18 23 22 29 22	Percy Harvin (2009) Tom Michel (1964) David Palmer (1994-00) Ron VanderKeilen (1963-67) Keith Henderson (1992) Bob Reed (1962-63) Jesse Clark (1983-90) Bobby Walden (1964-67) Sammy White (1976-86) Jim McMahon (1983) Terry LeCourt (1979-83, 87) Keily Campbell (2002-04) Gary Cuozzo (1968-71) Greg Coleman (1978-87) Harold Morrow (1996-02) Mark Kellar (1976-78) Steve Disi (1978-84) Todd Bouman (1997-02) Jarvis Redwine (1981-83) Spergon Wynn (2001) Mike Anthony Jones (1983-85) Bill McWatters (1964-8) Billy Butler (1962-64) Troy Williamson (2005-07) Albert Young (2009) Doug Paschal (1980-81) Hassan Jones (1986-82) Nate Burleson (2005-07) Archie Manning (1983-84) Jeff George (1999) George Shaw (1961) Bob Lee (1969-72-75-78) James Brim (1987) Tody Adams (1987) Tody Adams (1987) Tody Adams (1987)	15 39 39 39 35 26 26 27 27 28 88 38 66 10 10 17 17 25 25 26 88 81 14 22 22 22 22 22 22 22 21 15 5 5 5 5 6 16 10 10 10 10 10 17 17 17 17 17 18 24 10 10 10 10 10 10 10 10 10 10 10 10 10	129 123 116 113 110 106 100 97 96 86 85 75 74 73 70 61 60 60 69 57 53 53 52 43 42 41 39 37 36 31 30 27 26	3.3 3.5 3.3 4.1 4.1 11.1 15.0 6.1 15.0 6.1 15.0 6.1 16.0 16	0 0 1 1 1 0 0 0 0 0 0 0 0 0 0 0 0 0 0 0
Robert Smith (1993-00) Chuck Foreman (1973-79) Bill Brown (1962-74) Ted Brown (1979-86) Adrian Peterson (2007-09) Dave Osborn (1965-75) Darrin Nelson (1982-99; 91-92) Tommy Mason (1961-66) Michael Bennett (2001-05) Chester Taylor (2006-09) Terry Allen (1990-94) Fran Tarkenton (1961-66, 72-78) Daunte Culpepper (1999-05) Altired Andreson (1984-41)	ATT. YARDS . 1,411 6,818 . 1,529 5,879 5,757 . 1,117 4,546 . 1,172 4,320 . 981 4,231 . 1,72 4,320 . 761 3,252 . 713 3,174 655 2,797 641 2,795 4484 2,548 454 2,476 656 2,374	4.8 3.8 3.5 4.1 4.9 3.7 4.3 4.5 4.3 4.4 5.5 5.5 3.8	32 52 52 40 40 29 18 28 12 18 23 22 29 22	Percy Harvin (2009) Percy Harvin (2009) Tom Michel (1964) David Palmer (1994-00) Ron VanderKelen (1963-67) Keith Hendreson (1992) Bob Reed (1962-63) Jesse Clark (1989-90) Bobby Walden (1964-67). Sammy White (1976-86) Jim McMahon (1993) Terry LeCourt (1979-88) Jim McMahon (1993) Terry LeCourt (1979-88) Gary Cuozzo (1966-71). Gerg Coleman (1978-87). Harold Morrow (1996-02). Mark Kellar (1976-78). Steve Dils (1979-84) Todd Bouman (1997-02) Jarvis Redwine (1981-83). Spergon Wynn (2001) Mike Anthony Jones (1983-85). Bill McWatters (1964). Billy Butler (1962-64). Harold Watter (1964). Billy Butler (1962-69). Joury Paschal (1980-81) Hassan Jones (1986-92). Nate Burleson (2003-05). Archie Manning (1983-84). Jeff George (1999). George Shaw (1961). Bob Lee (1969-72, 75-78). James Brim (1987). Tony Adams (1987). Tony Adams (1987). Ted Dean (1964). Koren Robinson (2005). Joe Johnson (1992). Bernard Berrian (2008-09)	15 39 39 35 35 26 27 27 27 28 38 38 39 34 34 36 61 10 10 17 25 24 24 21 22 22 21 15 55 88 81 11 11 10 10 20 21 21 21 21 21 21 21 21 21 21 21 21 21	129 123 116 113 110 106 100 97 96 86 85 75 74 73 70 61 60 60 59 57 53 52 43 42 41 39 37 36 31 30 27	3.3 3.5 4.5 3.3 4.1 4.1 11.1 15.3 2.9 16.1 16.0 16.1 17.6 18.5 19.6 1	0 1 1 1 1 1 1 1 1 1 1 1 1 1 1 1 1 1 1 1
Robert Smith (1993-00) Chuck Foreman (1973-79) Bill Brown (1962-74) Ted Brown (1979-86) Adrian Peterson (2007-09) Dave Osborn (1965-75) Darrin Nelson (1982-99; 91-92) Tommy Mason (1961-66) Michael Bennett (2001-05) Chester Taylor (2006-09) Terry Allen (1990-94) Fran Tarkenton (1961-66, 72-78) Daunte Culpepper (1999-05) Altired Andreson (1984-41)	ATT. YARDS . 1,411 6,818 . 1,529 5,879 5,757 . 1,117 4,546 . 1,172 4,320 . 981 4,231 . 1,72 4,320 . 761 3,252 . 713 3,174 655 2,797 641 2,795 4484 2,548 454 2,476 656 2,374	4.8 3.8 3.5 4.1 4.9 3.7 4.3 4.5 4.3 4.4 5.5 5.5 3.8	32 52 52 40 40 29 18 28 12 18 23 22 29 22	Percy Harvin (2009) Percy Harvin (2009) Tom Michel (1964) David Palmer (1994-00) Ron VanderKelen (1963-67) Keith Hendreson (1992) Bob Reed (1962-63) Jesse Clark (1989-90) Bobby Walden (1964-67). Sammy White (1976-86) Jim McMahon (1993) Terry LeCourt (1979-88) Jim McMahon (1993) Terry LeCourt (1979-88) Gary Cuozzo (1966-71). Gerge Coleman (1978-87). Harold Morrow (1996-02). Mark Kellar (1976-78). Steve Dils (1979-84) Todd Bouman (1997-02) Jaris Redwine (1981-83). Spergon Wynn (2001) Mike Anthony Jones (1983-85). Bill McWatters (1964). Billy Butler (1962-64). Harold Watter (1964). Billy Butler (1962-69). Joury Paschal (1980-81) Hassan Jones (1986-92). Nate Burleson (2003-05). Archie Manning (1983-84). Jeff George (1999). George Shaw (1961). Bob Lee (1969-72, 75-78). James Brim (1987). Tony Adams (1987). Tony Adams (1987). Ted Dean (1964). Koren Robinson (2005). Joe Johnson (1992). Bernard Berrian (2008-09)	15 39 39 35 35 26 27 27 27 28 38 38 39 34 34 36 61 10 10 17 25 24 24 21 22 22 21 15 55 88 81 11 11 10 10 20 21 21 21 21 21 21 21 21 21 21 21 21 21	129 123 116 113 110 106 100 97 96 86 85 75 74 73 70 61 60 60 69 57 53 53 52 43 42 41 39 37 36 31 30 27 26	3.3 3.5 3.3 4.1 4.1 11.1 15.0 6.1 15.0 6.1 15.0 6.1 16.0 16	0 0 1 1 1 0 0 0 0 0 0 0 0 0 0 0 0 0 0 0
Robert Smith (1993-00) Chuck Foreman (1973-79) Bill Brown (1962-74) Ted Brown (1979-86) Adrian Peterson (2007-09) Dave Osborn (1965-75) Darrin Nelson (1982-99; 91-92) Tommy Mason (1961-66) Michael Bennett (2001-05) Chester Taylor (2006-09) Terry Allen (1990-94) Fran Tarkenton (1961-66, 72-78) Daunte Culpepper (1999-05) Altired Andreson (1984-41)	ATT. YARDS . 1,411 6,818 . 1,529 5,879 5,757 . 1,117 4,546 . 1,172 4,320 . 981 4,231 . 1,72 4,320 . 761 3,252 . 713 3,174 655 2,797 641 2,795 4484 2,548 454 2,476 656 2,374	4.8 3.8 3.5 4.1 4.9 3.7 4.3 4.5 4.3 4.4 5.5 5.5 3.8	32 52 52 40 40 29 18 28 12 18 23 22 29 22	Percy Harvin (2009) Percy Harvin (2009) Tom Michel (1964) David Palmer (1994-00) Ron Vanderkelen (1963-67) Keith Henderson (1992) Bob Reed (1962-63) Jesse Clark (1989-90) Bobby Walden (1964-67) Sammy White (1976-86) Jim McMahon (1993) Terry LeCount (1979-83, 87) Kelly Campbell (2002-04) Gary Cuozzo (1968-71) Greg Coleman (1978-87) Harold Morrow (1996-02) Mark Kellar (1976-78) Steve Disi (1978-84) Todd Bouman (1997-02) Janvis Redwine (1981-83) Spergon Wynn (2001) Mike Anthony Jones (1983-85) Bill McWalters (1964) Billy Butler (1962-64) Billy Butler (1962-64) Troy Williamson (2005-07) Albert Young (2009) Doup Paschal (1990-81) Hassan Jones (1986-92) Nate Burleson (2003-05) Archie Manning (1983-84) Jeff George (1999) George Shaw (1961) Bob Lee (1969-72, 75-78) James Brim (1987) Tony Adams (1987) Tony Adams (1987) Ted Dean (1964) Koren Robinson (2005-0) Bemard Berrian (2008-09) Bemard Berrian (2008-09) Bemard Berrian (2008-09)	15 39 39 39 39 35 26 26 27 27 27 28 88 81 10 10 17 17 17 17 17 18 8 8 8 11 14 14 15 15 15 16 10 10 10 10 11 11 11 11 11 11 11 11 11	129 123 116 113 110 106 100 97 96 86 85 75 74 73 70 61 60 60 60 59 57 53 53 52 43 42 41 39 37 63 31 30 27 26	3.3 3.5 4.1 4.1 11.1 15.3 2.9 15.0 6.1 15.0 6.1 16.0 17.0 18.6 19.4 1	0 1 1 1 1 1 1 1 1 1 1 1 1 1 1 1 1 1 1 1
Robert Smith (1993-00) Chuck Foreman (1973-79) Bill Brown (1962-74) Ted Brown (1979-86) Adrian Peterson (2007-09) Dave Osborn (1965-75) Darrin Nelson (1982-99; 91-92) Tommy Mason (1961-66) Michael Bennett (2001-05) Chester Taylor (2006-09) Terry Allen (1990-94) Fran Tarkenton (1961-66, 72-78) Daunte Culpepper (1999-05) Altired Andreson (1984-41)	ATT. YARDS . 1,411 6,818 . 1,529 5,879 5,757 . 1,117 4,546 . 1,172 4,320 . 981 4,231 . 1,72 4,320 . 761 3,252 . 713 3,174 655 2,797 641 2,795 4484 2,548 454 2,476 656 2,374	4.8 3.8 3.5 4.1 4.9 3.7 4.3 4.5 4.3 4.4 5.5 5.5 3.8	32 52 52 40 40 29 18 28 12 18 23 22 29 22	Percy Harvin (2009) Percy Harvin (2009) Tom Michel (1964) David Palmer (1994-00) Ron VanderKelen (1963-67) Keith Hendreson (1992) Bob Reed (1962-63) Jesse Clark (1989-90) Bobby Walden (1964-67) Sammy White (1976-86) Jim McMahon (1993) Terry LeCourt (1979-83), 37) Kelly Campbell (2002-04) Gary Cuozzo (1966-71) Gere Coleman (1978-78) Mark Kellar (1976-78) Steve Dis (1979-84) Todd Bouman (1997-02) Jarvis Redwine (1981-83) Spergon Wynn (2001) Mike Anthony Jones (1983-85) Bill McWatters (1964) Billy Butler (1962-64) Troy Williamson (2005-07) Albert Young (2009) Doug Paschá (1980-81) Hassan Jones (1986-92) Nate Burleson (2003-05) Archie Manning (1983-84) Jeff George (1999) Bobby Holips (1987) Ted Dean (1987) Tony Adams (1987) Tony Adams (1987) Tony Adams (1987) Tony Adams (1987) Tony Adams (1987) Tony Adams (1987) Tony Adams (1987) Tony Adams (1987) Tony Adams (1987) Tony Adams (1987) Tony Adams (1987) Tony Adams (1987) Tony Richardson (2006-09) Bobby Philips (1995) Joney Polips (1995) Tony Richardson (2006-07)	15 39 39 35 35 36 26 27 27 27 27 39 48 33 36 66 10 10 17 25 24 10 10 17 25 5 15 16 16 10 10 17 21 22 22 24 41 41 41 41 41 41 41 41	129 123 116 113 110 106 100 97 96 86 85 77 70 70 61 60 60 60 65 57 53 52 43 42 41 39 37 36 31 30 27 26 26 26 25	3.3 3.5 4.1 4.1 11.1 15.3 2.9 15.0 6.1 4.8 5.3 3.0 4.1 7.0 4.1 7.0 4.1 7.0 4.1 7.0 4.1 7.0 4.1 7.0 7.0 7.0 7.0 7.0 7.0 7.0 7.0	0 1 1 1 1 1 1 0 0 0 0 0 0 0 0 0 0 0 0 0
Robert Smith (1993-00) Chuck Foreman (1973-79) Bill Brown (1962-74) Ted Brown (1979-86) Adrian Peterson (2007-09) Dave Osborn (1965-75) Darrin Nelson (1982-99; 91-92) Tommy Mason (1961-66) Michael Bennett (2001-05) Chester Taylor (2006-09) Terry Allen (1990-94) Fran Tarkenton (1961-66, 72-78) Daunte Culpepper (1999-05) Altired Andreson (1984-41)	ATT. YARDS . 1,411 6,818 . 1,529 5,879 5,757 . 1,117 4,546 . 1,172 4,320 . 981 4,231 . 1,72 4,320 . 761 3,252 . 713 3,174 655 2,797 641 2,795 4484 2,548 454 2,476 656 2,374	4.8 3.8 3.5 4.1 4.9 3.7 4.3 4.5 4.3 4.4 5.5 5.5 3.8	32 52 52 40 40 29 18 28 12 18 23 22 29 22	Percy Harvin (2009) Percy Harvin (2009) Tom Michel (1964) David Palmer (1994-00) Ron Vanderkelen (1963-67) Keith Henderson (1992) Bob Reed (1962-63) Jesse Clark (1989-90) Bobby Walden (1964-67) Sammy White (1976-86) Jim McMahon (1993) Terry LeCount (1979-86) Jim McMahon (1983) Terry LeCount (1979-83, 37) Kelly Campbel (2002-04) Gary Cuozzo (1966-71) Greg Coleman (1978-87) Harold Morrow (1996-02) Mark Kellar (1976-78) Steve Dils (1976-84) Todd Bouman (1997-02) Jarvis Redwine (1981-83) Spergon Wynn (2001) Mike Anthony Jones (1983-85) Bill McWatters (1964) Billy Butler (1962-64) Troy Williamson (2005-07) Albert Young (2009) Nate Burleson (2003-05) Archie Maning (1983-84) Jeff George (1999) George Shaw (1961) Bob Lee (1969-72, 75-78) James Brim (1987) Tony Admans (1987) Ted Dean (1964) Koren Robinson (2005) Joe Johnson (1992) Bernard Berrian (2008-09) Bobby Philips (1985) Tony Richardson (2006-07) Billy Waddy (1984)	15 39 39 39 38 38 38 38 38 38 38 39 39 40 27 27 28 28 38 38 38 38 38 38 38 38 38 38 38 38 38	129 123 116 113 110 106 100 97 96 80 88 85 75 74 73 70 70 61 60 60 59 57 53 53 52 43 42 41 39 37 36 31 30 27 26 26 26 26 25 24	3.3 3.5 4.5 3.3 4.1 1.1 1.5 6.1 1.5 6.2 4.2 4.3 1.5 6.3 1.6 1.6 1.6 1.6 1.6 1.6 1.6 1.6	0 1 1 1 1 1 1 1 1 1 1 1 1 1 1 1 1 1 1 1
Robert Smith (1993-00) Chuck Foreman (1973-79) Bill Brown (1962-74) Ted Brown (1979-86) Adrian Peterson (2007-09) Dave Osborn (1965-75) Darrin Nelson (1982-99; 91-92) Tommy Mason (1961-66) Michael Bennett (2001-05) Chester Taylor (2006-09) Terry Allen (1990-94) Fran Tarkenton (1961-66, 72-78) Daunte Culpepper (1999-05) Altired Andreson (1984-41)	ATT. YARDS . 1,411 6,818 . 1,529 5,879 5,757 . 1,117 4,546 . 1,172 4,320 . 981 4,231 . 1,72 4,320 . 761 3,252 . 713 3,174 655 2,797 641 2,795 4484 2,548 454 2,476 656 2,374	4.8 3.8 3.5 4.1 4.9 3.7 4.3 4.5 4.3 4.4 5.5 5.5 3.8	32 52 52 40 40 29 18 28 12 18 23 22 29 22	Percy Harvin (2009) Tom Michel (1964) David Palmer (1994-00) Ron VanderKeilen (1963-67) Keith Henderson (1992) Bob Reed (1962-63) Jesse Clark (1983-90) Bobby Walden (1964-67) Sammy White (1976-86) Jim McMahon (1983) Terry LeCourt (1979-83, '87) Kelly Campbell (2002-04) Gary Cuozzo (1968-71) Greg Coleman (1978-87) Harold Morrow (1996-02) Mark Kellar (1976-78) Steve Disi (1978-84) Todd Bouman (1997-02) Jarvis Redwine (1981-83) Spergon Wynn (2001) Mike Anthony Jones (1983-85) Bill McWatters (1964-8) Billy Butler (1962-64) Troy Williamson (2005-07) Albert Young (2009) Doug Paschal (1980-81) Hassan Jones (1986-82) Nate Burleson (2003-05) Archie Manning (1983-84) Jeff George (1989) George Shaw (1961) Bob Lee (1969-72- 75-78) James Brim (1987) Tony Adams (1987) Ted Dean (1986) Bobb Philips (1987) Bobb Philips (1987) Bobb Philips (1986) Bobb Philips (1986) Bobb Philips (1985) Tony Richardson (2006-07) Billy Waddy (1984) Adam Walder (1987)	15 39 39 39 38 38 38 38 38 38 38 38 38 38 39 39 39 38 38 38 66 38 38 38 38 38 38 38 38 38 38 38 38 38	129 123 116 113 110 106 100 97 96 86 85 75 74 73 70 61 60 60 659 57 53 53 52 43 42 41 39 37 36 31 30 27 26 26 26 25 244 24	3.3 3.5 3.3 4.1 4.1 11.1 15.3 2.9 6.1 4.8 5.3 3.0 4.1 4.1 4.1 4.1 4.1 4.1 4.1 4.1	0 1 1 1 1 1 1 0 0 0 0 0 0 0 0 0 0 0 0 0
Robert Smith (1993-00) Chuck Foreman (1973-79) Bill Brown (1962-74) Ted Brown (1979-86) Adrian Peterson (2007-09) Dave Osborn (1965-75) Darrin Nelson (1982-99; 91-92) Tommy Mason (1961-66) Michael Bennett (2001-05) Chester Taylor (2006-09) Terry Allen (1990-94) Fran Tarkenton (1961-66, 72-78) Daunte Culpepper (1999-05) Altired Andreson (1984-41)	ATT. YARDS . 1,411 6,818 . 1,529 5,879 5,757 . 1,117 4,546 . 1,172 4,320 . 981 4,231 . 1,72 4,320 . 761 3,252 . 713 3,174 655 2,797 641 2,795 4484 2,548 454 2,476 656 2,374	4.8 3.8 3.5 4.1 4.9 3.7 4.3 4.5 4.3 4.4 5.5 5.5 3.8	32 52 52 40 40 29 18 28 12 18 23 22 29 22	Percy Harvin (2009) Percy Harvin (2009) Tom Michel (1964) David Palmer (1994-00) Ron VanderKelen (1963-67) Keith Henderson (1992) Bob Reed (1962-63) Jesse Clark (1969-90) Bobby Walden (1964-67). Sammy White (1976-86) Jim McMahon (1993) Terry LeCount (1979-83, 37) Kelly Campbell (2002-04) Gary Cuozzo (1966-71) Gerg Coleman (1978-87). Harold Morrow (1996-02). Mark Kellar (1976-78) Steve Dils (1978-84) Todd Bouman (1997-02) Jarvis Redwine (1981-83). Spergon Wynn (2001) Mike Anthony Jones (1983-85). Bill McMatters (1964). Billy Butler (1962-64). Troy Williamson (2005-07) Albert Young (2009) Doup Paschad (1980-81). Hassan Jones (1986-92). Nate Burleson (2003-05). Archie Manning (1983-84). Jeff George (1999) Doup Paschad (1980-81). Tony Aldams (1987). Ted Dean (1964). Jones Alman (1987). Ted Dean (1964). Koren Robinson (2005). Joe Johnson (1992). Bebartal Berrian (2008-09) Bobby Philips (1995). Tony Richardson (2006-07). Billy Waddy (1984). Adam Walker (1990-1).	15 39 39 39 38 39 38 38 38 38 39 39 44 27 27 28 28 38 38 39 30 66 10 10 17 17 17 24 24 21 22 22 21 15 55 55 10 10 39 39 44 44 44 44 44 44 44 44 44 44 46 46 47 47 48 48 48 48 48 48 48 48 48 48 48 48 48	129 123 116 113 116 110 106 100 97 96 86 85 75 74 73 70 61 60 60 59 57 53 42 41 39 37 36 31 30 27 26 26 26 26 25 24 24	3.3 3.5 4.1 4.1 11.1 15.3 2.9 6.1 15.0 6.1 15.0 6.1 16.0 17.0 18	0 1 1 1 1 1 1 1 1 1 1 1 1 1 1 1 1 1 1 1
Robert Smith (1993-00) Chuck Foreman (1973-79) Bill Brown (1962-74) Ted Brown (1979-86) Adrian Peterson (2007-09) Dave Osborn (1965-75) Darrin Nelson (1982-99; 91-92) Tommy Mason (1961-66) Michael Bennett (2001-05) Chester Taylor (2006-09) Terry Allen (1990-94) Fran Tarkenton (1961-66, 72-78) Daunte Culpepper (1999-05) Altired Andreson (1984-41)	ATT. YARDS . 1,411 6,818 . 1,529 5,879 5,757 . 1,117 4,546 . 1,172 4,320 . 981 4,231 . 1,72 4,320 . 761 3,252 . 713 3,174 655 2,797 641 2,795 4484 2,548 454 2,476 656 2,374	4.8 3.8 3.5 4.1 4.9 3.7 4.3 4.5 4.3 4.4 5.5 5.5 3.8	32 52 52 40 40 29 18 28 12 18 23 22 29 22	Percy Harvin (2009) Tom Michel (1964) David Palmer (1994-00) Ron Vanderkelan (1963-67) Keith Henderson (1992) Bob Reed (1962-63) Jesse Clark (1983-90) Bobby Walden (1964-67) Sammy White (1976-86) Jim McMahon (1983) Terry LeCount (1979-83, 87) Kelly Campbell (2002-04) Gary Cuozzo (1968-71) Greg Coleman (1978-87) Harold Morrow (1996-02) Mark Kellar (1976-78) Steve Dis (1978-84) Todd Bouman (1997-02) Janvis Redwine (1981-83) Spergon Wynn (2001) Mike Anthony Jones (1983-85) Bill McWatters (1964) Billy Butler (1962-64) Albert Young (2009) Doug Paschal (1980-81) Hassan Jones (1986-92) Nate Burleson (2003-05) Archie Manning (1983-84) Jeff George (1999) George Shaw (1961) Bob Lee (1969-72, '75-78) James Brim (1987) Torny Adams (1987) Torny Adams (1987) Torny Richardson (2006-07) Bernard Berrian (2008-09) Bernard Berrian (2006-07) Billy Waddy (1984) Adam Walker (1987) Cris Carter (1990-01)	15 39 39 39 38 38 38 38 38 38 39 39 39 30 30 30 30 30 30 30 30 30 30 30 30 30	129 123 116 113 110 106 100 97 96 86 85 75 74 73 70 61 60 60 69 57 53 52 43 42 41 39 37 36 31 30 27 26 26 26 25 24 24 24 24 24	3.3 3.5 3.3 4.1 4.1 11.1 15.0 6.1 15.0 6.1 15.0 6.1 15.0 16	0 1 1 1 1 1 0 0 0 0 0 0 0 0 0 0 0 0 0 0
Robert Smith (1983-00) Chuck Foreman (1973-79) Bill Brown (1982-74) Ted Brown (1979-86) Adrian Peterson (2007-09) Dave Osborn (1985-75) Darin Nelson (1982-88) Michael Bennett (2001-05) Chester Taylor (2006-09) Terry Allen (1990-94) Terry Allen (1990-94) Herschel Walker (1989-91) Herschel Walker (1989-91)	ATT. YARDS 1.4:11 6.818 1.529 5.879 1.1627 5.757 1.117 4.946 1.1172 4.320 1.915 4.484 1.1172 4.320 1.981 4.321 1.61 3.252 1.713 3.174 1.655 2.797 1.641 2.795 1.641 2.795 1.642 2.476 1.655 2.374 1.65	4.8 3.8 3.5 4.1 4.9 3.7 4.3 4.3 4.4 5.5 5.5 3.8 4.1	32 52 52 40 40 29 18 18 28 22 29 22 20	Percy Harvin (2009) Percy Harvin (2009) Tom Michel (1964) David Palmer (1994-00) Ron VanderKelen (1963-67) Keith Hendreson (1992) Bob Reed (1962-63) Jesse Clark (1989-90) Bobby Walden (1964-67). Sammy White (1976-86) Jim McMahon (1993) Terry LeCourt (1979-88) Jim McMahon (1993) Terry LeCourt (1979-88) Jim McMahon (1993) Terry LeCourt (1979-87) Rely Campbell (2002-04) Gary Cuozzo (1966-71) Gerge Coleman (1978-87) Harold Morrow (1996-02). Mark Kellar (1976-78) Steve Dils (1978-84) Todd Bouman (1997-02) Jarvis Redwine (1981-83). Spergon Wynn (2001) Mike Anthony Jones (1983-85) Bill McWatters (1964) Billy Butler (1962-64) Troy Williamson (2005-07) Albert Young (2009) Doup Paschal (1980-81) Hassan Jones (1986-92). Nate Burleson (2003-05). Archie Manning (1983-84) Jeff George (1999) Bobby Carry (1987) Tony Adams (1987) Tony Adams (1987) Tony Adams (1987) Tony Adams (1987) Tony Adams (1987) Tony Adams (1987) Tony Adams (1987) Tony Adams (1987) Tony Richardson (2006-07) Billy Waddy (1984) Adam Walker (1987) Cris Carter (1990-01) Grady Alderman (1961-74) Robert Green (1997)	15 39 39 35 35 36 26 27 27 27 28 38 38 39 34 34 36 61 10 10 17 25 24 24 21 22 22 25 15 15 16 16 16 16 10 20 21 21 21 21 21 22 21 21 21 22 21 21 21	129 123 116 113 1106 100 97 96 86 85 77 70 61 60 60 60 60 59 57 53 53 52 43 42 41 39 37 26 26 26 26 26 24 24 24 22 22	3.3 3.5 4.1 4.1 11.1 15.3 2.9 6.1 15.0 6.1 2.4 2.7 11.4 4.4 4.4 4.4 4.4 4.4 4.6 6.0 6.0 6.5 6.5 1.9 1.9 1.9 1.9 1.9 1.9 1.9 1.9	0 1 1 1 1 1 1 1 1 1 1 1 1 1 1 1 1 1 1 1
Robert Smith (1983-00) Chuck Foreman (1973-79) Bill Brown (1978-80) Bill Brown (1978-80) Davin (1982-74) Davin (1982-74) Davin (1985-75) Darin (1985-75) Darin (1985-75) Darin (1985-80) Michael Bennett (2001-05) Chester Taylor (2006-09) Terry Allen (1990-94) Tern Tarlenton (1981-66, 72-78) Daunte Culpepper (1999-05) Alfred Anderson (1984-91) Herschel Walker (1989-91)	ATT. YARDS 1.4:11 6.818 1.529 5.757 1.1529 5.757 1.117 4.546 1.1172 4.320 1.991 4.321 1.665 2.797 1.66	4.8 3.8 3.5 4.1 4.9 3.7 4.3 4.3 4.4 5.5 5.5 3.8 4.1	32 52 52 40 40 29 18 18 23 22 29 22 20	Percy Harvin (2009) Tom Michel (1964) David Palmer (1994-00) Ron Vanderkelen (1963-67) Keith Henderson (1992) Bob Reed (1962-63) Jesse Clark (1989-90) Bobby Walden (1964-67) Sammy White (1976-86) Jim McMahon (1993) Terry LeCount (1979-83, 87) Kelly Campbell (2002-04) Gary Cuozzo (1966-71) Greg Coleman (1978-87) Harold Morrow (1996-02) Mark Kellar (1976-78) Steve Dils (1978-84) Todd Bouman (1997-02) Janvis Redwine (1981-83) Spergon Wynn (2001) Mike Anthony Jones (1983-85) Bill McWatters (1964) Billy Butler (1962-64) Troy Williamson (2005-07) Albert Young (2009) Doug Paschal (1990-81) Hassan Jones (1964-8) Jeff George (1999) George Shaw (1961) George Shaw (1961) Joe Johnson (1967) Tony Adams (1987) Tony Adams (1987) Ted Dean (1964) Koren Robinson (2005) Joe Johnson (1992) Bernard Berrian (2008-09) Bobby Philips (1985) Tony Richardson (2006-07) Billy Waddy (1984) Adam Walker (1987) Cris Carter (1990-01) Grady Alderman (1961-74) Robert Green (1997) Caddy Ismail (1993-96)	15 39 39 39 35 26 26 27 27 27 28 38 38 39 4 27 27 28 38 30 6 6 10 10 17 17 22 24 10 10 10 17 17 25 5 15 5 5 5 11 16 10 10 10 10 10 10 10 10 10 10 10 10 10	129 123 116 113 110 106 100 97 96 86 85 75 74 73 70 70 61 60 60 59 57 53 53 52 43 42 41 39 37 36 31 30 27 26 26 26 26 25 24 24 24 24 22 22 22 22	3.3 3.5 4.5 3.3 4.1 1.1 1.1 1.2 9 1.5 0.0 1.0 1.0 1.0 1.0 1.0 1.0 1.0	0 1 1 1 1 1 1 0 0 0 0 0 0 0 0 0 0 0 0 0
Robert Smith (1983-00) Chuck Foreman (1973-79) Bill Brown (1982-74) Ted Brown (1979-86) Adrian Peterson (2007-09) Dave Osborn (1985-75) Darin Nelson (1982-88) Michael Bennett (2001-05) Chester Taylor (2006-09) Terry Allen (1990-94) Terry Allen (1990-94) Herschel Walker (1989-91) Herschel Walker (1989-91)	ATT. YARDS 1.4:11 6.818 1.529 5.757 1.1529 5.757 1.117 4.546 1.1172 4.320 1.991 4.321 1.665 2.797 1.66	4.8 3.8 3.5 4.1 4.9 3.7 4.3 4.3 4.4 5.5 5.5 3.8 4.1	32 52 52 40 40 29 18 18 23 22 29 22 20	Percy Harvin (2009) Percy Harvin (2009) Tom Michel (1964) David Palmer (1994-00) Ron VanderKelen (1963-67) Keith Hendreson (1992) Bob Reed (1962-63) Jesse Clark (1989-90) Bobby Walden (1964-67). Sammy White (1976-86) Jim McMahon (1993) Terry LeCourt (1979-88) Jim McMahon (1993) Terry LeCourt (1979-88) Jim McMahon (1993) Terry LeCourt (1979-87) Rely Campbell (2002-04) Gary Cuozzo (1966-71) Gerge Coleman (1978-87) Harold Morrow (1996-02). Mark Kellar (1976-78) Steve Dils (1978-84) Todd Bouman (1997-02) Jarvis Redwine (1981-83). Spergon Wynn (2001) Mike Anthony Jones (1983-85) Bill McWatters (1964) Billy Butler (1962-64) Troy Williamson (2005-07) Albert Young (2009) Doup Paschal (1980-81) Hassan Jones (1986-92). Nate Burleson (2003-05). Archie Manning (1983-84) Jeff George (1999) Bobby Carry (1987) Tony Adams (1987) Tony Adams (1987) Tony Adams (1987) Tony Adams (1987) Tony Adams (1987) Tony Adams (1987) Tony Adams (1987) Tony Adams (1987) Tony Richardson (2006-07) Billy Waddy (1984) Adam Walker (1987) Cris Carter (1990-01) Grady Alderman (1961-74) Robert Green (1997)	15 39 39 39 35 26 26 27 27 27 28 38 38 39 4 27 27 28 38 30 6 6 10 10 17 17 22 24 10 10 10 17 17 25 5 15 5 5 5 11 16 10 10 10 10 10 10 10 10 10 10 10 10 10	129 123 116 113 1106 100 97 96 86 85 77 70 61 60 60 60 60 59 57 53 53 52 43 42 41 39 37 26 26 26 26 26 24 24 24 22 22	3.3 3.5 4.1 4.1 11.1 15.3 2.9 6.1 15.0 6.1 2.4 2.7 11.4 4.4 4.4 4.4 4.4 4.4 4.6 6.0 6.0 6.5 6.5 1.9 1.9 1.9 1.9 1.9 1.9 1.9 1.9	0 1 1 1 1 1 0 0 0 0 0 0 0 0 0 0 0 0 0 0

				I			
Bubby Brister (2000) 5	20	4.0	0	Troy Walters (2000-01)1	3	3.0	0
Jeff Womack (1987) 9	20	2.2	0	Stu Voigt (1970-80)	3	1.5	1
Naufahu Tahi (2006-09) 9	20	2.2	0	Steve Harris (1987) 4	3	0.8	0
Cedric Smith (1990)	19	2.1	0	Gordon Smith (1961-65)	2	2.0	0
Leo Lewis (1981-91)	19	1.2	0	Jeff Williams (1966) 1	2	2.0	0
Ron Groce (1976)	18	6.0	Ó	Willie Spencer (1976) 4	2	0.5	Ó
Darrell Lester (1964)	18	4.5	0	Larry Miller (1987)	1	1.0	Ó
Brooks Bollinger (2006-07)	18	3.6	Ō	Joe Senser (1979-84)	i	0.5	Ō
Brett Wilson (1987)5	16	3.2	Ō	Randall McDaniel (1988-99)	i	0.5	Ō
Eddie Payton (1980-82)2	15	7.5	Ō	Bob Ferguson (1963)	i	0.3	Ō
Eddie Johnson (2003)2	15	7.5	Ō	Sean Salisbury (1990-94)15	1	0.1	Ō
Sam Harrell (1980-82, '87)	15	2.5	Õ	Paul Krause (1968-79)1	'n	0.0	ň
Wayne Wilson (1986)8	14	1.8	ñ	Al Denson (1971)1	ñ	0.0	ň
Bob Berry (1965-67, '73-76)	13	2.6	Õ	Jeff Siemon (1972-82)1	ñ	0.0	ň
Bill Harris (1969-70)6	13	2.2	Õ	Mike Saxon (1994-95)1	ñ	0.0	ň
Jimmy Smith (1987)7	13	1.9	Õ	Mitch Berger (1996-01)1	ň	0.0	ň
Travis Prentice (2001)	13	0.9	2	Kyle Richardson (2002)1	ň	0.0	ň
Nick Davis (2002-03)1	11	11.0	Ō	John Avery (2003)1	ň	0.0	ň
Jamie Caleb (1961)	- 11	3.7	ñ	Charles Stackhouse (2003)1	0	0.0	ň
Leonard Moore (1987)	- 11	2.8	0	Lance Rentzel (1965-66)	-1	-1.0	ň
Earl Denny (1967-68)	9	4.5	0	Jim Gustafson (1985-89)1	-2	-2.0	ň
Ahmad Rashad (1976-81)1	8	8.0	0	Harry Newsome (1990-93)	-2	-1.0	Ö
Travis Taylor (2005-06)	8	2.7	0	Shaun Hill (2005)	-2	-1.0	ñ
Bethel Johnson (2006)	8	2.0	n	Tom Hall (1964-66, '68-69)4	-4	-1.0	ñ
Brett Favre (2009)	7	0.8	n	Jay Fiedler (1998)4	-6	-1.5	ñ
Norm Snead (1971)	6	1.0	1	Mike Mularkey (1983-88)	-6	-6.0	0
Gus Frerotte (2003-04, 08)	5	0.2	1	Bucky Scribner (1987-89)	-0 -7	-3.5	n
Steve Jordan (1982-94)	1	4.0	1	Chris Kluwe (2005-09)	-7	-7.0	0
Robert Tate (1997-01)	7	4.0	,	Bobby Wade (2007-08)	-9	-9.0	0
Brian Russell (2002-04)	4	4.0	0	Preston Carpenter (1966)	-10	-9.0 -10.0	0
	4	2.0	0		-10	-10.0	0
John McCormick (1962)	4	1.3	0	Jerry Reichow (1961-64)	-12	-12.0	0
	4	1.0	0				U
Phil Frye (1987) 4	4		•	Dwight Collins (1984)	-14	-4.7	U
Andre Thomas (1987)	4	0.7	0	Mike Mercer (1961) 1	-32	-32.0	0
Aundrae Allison (2007-08)	4	1.3	0				
Dave Nelson (1984)1	3	3.0	U				

VIKINGS TOUCHDOWNS BY SEASON

Var Rush Var Rush Rush Var Rus	VI	KING5	IL	JUUH	IDOMN2	RA	2F	420	N					
1961			Offe	nsive			Defe	ensive				Special	Teams	
1962					Total									
1963														
1964							. I າ							U
1965		14	23	0 N	37		Δ	1						
1966														2
1967					33		1	0						0
1969	1967	10	11	0	21		.2	1		Ö	1	0	0 .	1
1970							.1							1
1971														1
1972														2
1973					23								0.	
1974														U
1975 18 27 1 46 0 2 2 0 0 0 0 0 0 0 0 0 0 0 1 0 1 1 1 0 0 1 0 1 1 1 0 0 0 0 0 1 1 1 0 </td <td></td> <td></td> <td>22</td> <td></td> <td>39</td> <td></td> <td></td> <td></td> <td></td> <td></td> <td></td> <td></td> <td></td> <td>۱</td>			22		39									۱
1976			27		46									
1977		18	17	0	35		.0							1
1979		9	19	0	28		.0	1		Ö	0			1
1980 14 22 0 36 2 0 2 0 1 0 0 1 1 0 0 1 1 0 0 0 0 1 1 0 </td <td>1978</td> <td></td> <td>25</td> <td></td> <td></td> <td></td> <td></td> <td></td> <td></td> <td></td> <td></td> <td>1</td> <td></td> <td>1</td>	1978		25									1		1
1981 8 27 0 35 0 1 1 0 1 0 0 0 0 1 1982 6 15 0 21 1 1 2 0 0 0 0 0 0 0 0 0 0 0 0 0 1 1 1 0 0 1 0 0 1 0 0 1 0 <td< td=""><td></td><td></td><td></td><td></td><td>32</td><td></td><td></td><td></td><td></td><td></td><td></td><td></td><td></td><td>0</td></td<>					32									0
1982 6 15 0 21 1 1 2 0 0 0 0 0 0 1 1983 17 15 0 32 0 1 1 0 <t< td=""><td></td><td></td><td>22</td><td></td><td></td><td></td><td></td><td>0</td><td></td><td></td><td></td><td></td><td></td><td>1</td></t<>			22					0						1
1983 17 15 0 32 0 1 1 0 0 1 0 1 1 0 0 1 0 </td <td></td> <td></td> <td></td> <td></td> <td>35</td> <td></td> <td></td> <td></td> <td></td> <td></td> <td></td> <td></td> <td></td> <td>1</td>					35									1
1984 10 18 0 28 1 2 3 0 </td <td></td> <td></td> <td>15</td> <td></td> <td>21</td> <td></td> <td>.1</td> <td>]</td> <td></td> <td></td> <td></td> <td></td> <td></td> <td>0</td>			15		21		.1]						0
1985 19 22 0 41 1 1 2 0 0 0 0 0 0 1 0 0 1 0 0 1 0 0 1 0 0 1 0 0 0 1 0 0 0 1 0 0 0 1 0 0 0 1 0 0 0 0 1 0 0 0 1 1 0 0 0 1 1 0 </td <td></td> <td>1/</td> <td> 10</td> <td>U</td> <td>32</td> <td></td> <td></td> <td></td> <td></td> <td></td> <td></td> <td></td> <td></td> <td>I</td>		1/	10	U	32									I
1986 14 31 0 45 2 0 2 0 0 1 0 1 1 0 0 0 1 0 0 0 1 1 0 </td <td></td> <td></td> <td> 10</td> <td></td> <td></td> <td></td> <td></td> <td>2</td> <td></td> <td></td> <td></td> <td></td> <td></td> <td></td>			10					2						
1987 20 21 0 41 0 0 0 1 0 </td <td></td> <td></td> <td></td> <td></td> <td></td> <td></td> <td></td> <td>0</td> <td></td> <td></td> <td></td> <td></td> <td></td> <td>1</td>								0						1
1988 22 20 0 42 5 2 7 0 0 0 0 0 1989 12 17 0 29 2 4 6 0 1 0 <				0	41									1
1990 10 25 0 35 2 2 4 0 </td <td>1988</td> <td>22</td> <td></td> <td>Ö</td> <td>42</td> <td></td> <td>.5</td> <td>2</td> <td>7</td> <td>0</td> <td>0</td> <td>0</td> <td>0 .</td> <td>0</td>	1988	22		Ö	42		.5	2	7	0	0	0	0 .	0
1991 18 16 0 34 2 0 2 0 </td <td>1989</td> <td></td> <td>1</td>	1989													1
1992 19 18 0 37 6 2 8 0 0 0 0 0 0 1993 8 18 0 26 2 0 2 0 0 0 0 0 0 0 0 1994 11 18 0 29 4 3 7 0				0	35		.2	2	4	0	0	0	0 .	0
1993 8 18 0 26 2 0 2 0 0 0 0 0 0 10 1994 11 18 0 29 4 3 7 0 <														
1994 11 18 0 29 4 3 7 0 0 0 0 0 1995 10 33 0 43 2 2 2 4 1 0 0 0 0 1 1 0 0 0 0 1 1 0 <									8					
1995 10 33 0 43 2 2 4 1 0 0 0 1 1996 7 24 0 31 1 0 1 1 0 <t< td=""><td></td><td></td><td> الا</td><td></td><td>2b</td><td></td><td></td><td></td><td></td><td></td><td></td><td></td><td></td><td></td></t<>			الا		2b									
1996 7. 24 0. 31 1 0. 1. 1. 0. 0. 0. 0. 1. 1. 0.								3						U
1997 14 26 0 40 0 2 2 0 </td <td></td> <td></td> <td>24</td> <td></td> <td>31</td> <td></td> <td></td> <td></td> <td></td> <td></td> <td></td> <td></td> <td></td> <td>1</td>			24		31									1
1998 17. 41 0. 58 3 2 5 0. 1 0. 0. 1 1999 13. 32 0. 45 1 0. 1. 1. 2 0. <td< td=""><td></td><td></td><td>26</td><td></td><td>40</td><td></td><td></td><td>2</td><td>2</td><td></td><td></td><td></td><td></td><td>0</td></td<>			26		40			2	2					0
2000 14 33 0 47 0 1 0 </td <td></td> <td></td> <td>41</td> <td>Ö</td> <td>58</td> <td></td> <td></td> <td>2</td> <td>5</td> <td>Ö</td> <td>1</td> <td>0</td> <td>0 .</td> <td>1</td>			41	Ö	58			2	5	Ö	1	0	0 .	1
2001 10. 23. 0. 33. 1. 1. 2. 0. <t< td=""><td>1999</td><td>13</td><td>32</td><td>0</td><td>45</td><td></td><td></td><td></td><td></td><td>1</td><td>2</td><td>0</td><td>0 .</td><td></td></t<>	1999	13	32	0	45					1	2	0	0 .	
2002 26 19 0 45 1 0 1 0 </td <td></td> <td></td> <td></td> <td></td> <td></td> <td></td> <td></td> <td></td> <td></td> <td></td> <td></td> <td></td> <td></td> <td></td>														
2003 15 32 0 47 4 0 4 0 0 0 0 0 0 2004 0			23	0	33									0
2004 8. 39. 0. 47. 1. 1. 2. 1. 0. 0. 0. 1. 2005 10. 18. 0. 28. 3. 0. 3. 1. 1. 0. 0. 2. 2006 12. 13. 1. 26. 3. 2. 5. 1. 0. 0. 0. 1. 2007 22. 12. 0. 34. 6. 2. 8. 0. 1. 0. 0. 1. 2. 2008 15. 22. 0. 37. 0. 2. 2. 1. 0. 0. 1. 2.		26	19											0
2005 10 18 0 28 3 0 3 1 1 0 0 2 2006 12 13 1 26 3 2 5 1 0 0 0 1 2007 22 12 0 34 6 2 8 0 1 0 0 1 2008 15 22 0 37 0 2 2 1 0 0 1 2			32											0
2006 12 13 1 26 3 2 5 1 0 0 0 1 2007 22 12 0 34 6 2 8 0 1 0 0 1 2008 15 22 0 37 0 2 2 1 0 0 1 2					4/		. I	I						I
2007 22 12 0 34 6 2 8 0 1 0 0 1 2008 15 22 0 37 0 2 2 1 0 0 1 2														1
2008			12											1
			22		37			2	2		0			2
	2009	19	34	Ö	53		.00	1	1	0	2	0	0.	2

VIKINGS TEAM RECORDS

1961-77 - 14 games; 1978-09 - 16 games *= 16-game record where applicable &= 9 games #= 15 games Note: The 1982 regular season was reduced to nine games and the 1987 season to 15 games due to players' strike

0	ΛB	AF	S	LA.	O A	ı
ы.	ΔП	VI 🗀	•	w	ш	а.

Most Consecutive Games Won (Including Postseason)

12 1969

10 1975 9 1973

9 1998 9 2002-03

Most Consecutive Games Won (Regular Season)

12 1969

10 1975 10 1999-00 9 1973

9 1998-99 9 2002-03

Most Games Won, Season (Including Postseason)

16 1998

14 1969, 1973 13 1976, 2009

Most Games Won, Season (Regular Season) 15 1998

12 1969, 1970, 1973, 1975 11 1976, 1992, 2000

Most Consecutive Games Won.

Start of Season 10 1975

9 1973 7 1998, 2000

Most Consecutive Games Won, End of Season

8 1998

3 1964, 1970, 1974, 1993, 1999, 2002 Most Consecutive Home Games Won

15 1974-76 14 1969-70 13 1988-90 13 1999-00

Most Consecutive Road Games Won

7 1970-71

7 1973-74

Most Consecutive Games Lost

GAMES LOST 8 2001-02 7 1961

7 1961-62 Most Consecutive Games Without Victory

8 2001-02

7 1961

7 1961-62 7 1962

Most Games Lost, Season

Most Consecutive Home Games Lost

5 1966-67

Most Consecutive Home Games Without

Victory 7 1966-67

Most Consecutive Away Games Lost 16 2000-02

Most Consecutive Away Games Without Victory 16 2000-02

SCORING

Most Points, Season

556 1998

470 2009 416 2003

Most Points, Opponent, Season 484 1984

Fewest Points, Season

187 1982& 259 1979*

Fewest Points, Opponent, Season

133 1969 139 1979*

Most Points, Game

54 vs. Dal., 10/18/70 52 vs. Pitt., 11/23/69

52 vs. Balt., 9/28/69

Most Points, Opponent, Game

56 vs. St. L., 10/6/63 Most Points, Both Teams, Game

89 @ Chi., 10/19/08 (Minn. 41, Chi. 48) 87 @ Chi., 12/17/61 (Minn. 35, Chi. 52)

86 @ LA Rams, 11/19/72 (Minn. 45, LA Rams 41)

Fewest Points, Both Teams, Game 3 vs. G.B., 11/14/71 (Minn. 3, G.B. 0)

Most Points Overcome To Win Game

24 vs. S.F., 12/4/77 23 @ Phil., 12/1/85 21 @ S.F., 10/24/65 20 vs. Chi., 10/4/92

Most Points, Opponent, Overcome To Win Game

21 @ Cin., 12/24/95

20 @ N.E., 11/13/94

19 @ Buf., 9/16/82 Most Points, First Half

35 vs. G.B., 9/28/86

35 vs. Det., 12/2/07 34 vs. Dal., 10/18/70 34 vs Chi 11/25/90

Most Points, Opponent, First Half 45 @ Sea., 9/29/02

Most Points, Both Teams, First Half 55 @ Sea., 9/29/02

Most Points, Second Half

38 vs. Jack., 12/20/98 35 @ LA Rams, 11/19/72 35 vs. Pitt., 11/23/69

Most Points, Opponent, Second Half 35 vs. St.L., 10/6/63

Most Points, Both Teams, Second Half

58 vs. Buf., 9/15/02 Most Points, First Quarter

28 vs. G.B., 9/28/86 21 vs. Det., 11/15/92 21 @ Dal., 11/26/98

21 vs. T.B., 10/3/99 21 @ Ari., 12/14/08

Most Points, Opponent, First Quarter 21 @ Oak., 12/11/77 21 @ Oak., 12/17/78 21 @ Den., 11/18/84 21 @ Cin., 11/23/86

21 @ S. F., 12/18/95 Most Points, Both Teams, First Quarter

31 @ Cin., 11/23/86

Most Points, Second Quarter 28 vs. S.F., 9/29/63 28 vs. Atl., 9/14/68

28 vs. S.D., 11/28/99 28 vs. Det., 12/2/07

24 vs. Det., 10/8/89 24 vs. Chi., 11/29/08 24 vs. NYG., 1/3/10

Most Points, Opponent, Second Quarter

31 @ Sea., 9/29/02 Most Points, Both Teams, Second Quarter

35 vs. S.F., 9/29/63 35 @ S.F., 10/24/65

35 vs. Det., 12/2/07 Most Points, Third Quarter

24 @ Pitt., 9/24/95 21 @ S.F., 10/24/65 21 vs. Phil., 12/22/85 21 vs. Det., 9/13/87

Most Points, Opponent, Third Quarter

24 @ Chi., 9/19/85 Most Points, Both Teams, Third Quarter

31 @ Chi., 12/17/61 Most Points, Fourth Quarter

28 @ Phil., 12/1/85 24 @ Pitt., 11/26/67 24 vs. T.B., 11/30/86

24 vs. Jack, 12/20/98

Most Points, Opponent, Fourth Quarter

28 @ Balt., 12/16/62 28 vs. St.L., 10/6/63

28 vs. G.B., 11/21/65 28 @ Chi., 9/17/89

Most Points, Both Teams, Fourth Quarter

35 @ Balt., 12/16/62

35 @ Chi., 12/19/65 35 @ LA Rams, 11/19/72 **Most Consecutive Games Scoring**

260 1991-2007

161 1962-73 Largest Margin of Victory

48 vs. Cle., 11/9/69 (51-3) 42 vs. N.O., 12/4/88 (45-3) 41 vs. Dal., 10/18/70 (54-13)

41 vs. Hou., 10/13/74 (51-10) 40 vs. Atl., 9/14/68 (47-7) 40 @ Dal., 11/13/88 (43-3)

40 w Bair, 11/3/68 (40-3) 40 vs. Jack., 12/20/98 (50-10) 38 vs. Balt., 9/28/69 (52-14) 38 vs. Pitt., 11/23/69 (52-14) 38 vs. Atl., 11/9/75 (38-0)

Largest Margin of Defeat

44 @ S.F., 12/8/84 (7-51) 38 @ Det., 12/12/81 (7-45) 36 @ LA Rams, 9/22/67 (3-39)

35 vs. Phil., 9/14/80 (7-42) 34 @ G.B., 11/11/07 (0-34) 32 @ L.A. Rams, 10/24/77 (3-35)

31 @ Balt., 12/8/63 (10-41) 31 @ Det., 12/9/78 (14-45) 31 vs. SF., 9/8/83 (17-48)

31 vs. Chi., 11/25/84 (3-34) 31 @ St. L., 11/30/03 (17-48) TOUCHDOWNS

Most Touchdowns, Season 64 1998 56 2009

51 2003 50 2004

Most Touchdowns, Opponent, Season 59 1984

Fewest Touchdowns, Season

23 1982& 28 1993*

Fewest Touchdowns, Opponent, Season 14 1970

14 1971 24 1988

Most Touchdowns, Game

7 vs. Balt., 9/28/69 7 vs. Pitt., 11/23/69 7 @ T.B., 10/23/88

Most Touchdowns, Opponent, Game

8 vs. St.L., 10/6/63

7 @ Chi., 12/17/61 Most Touchdowns, Both Teams, Game

12 @ Chi., 12/17/61

Most Consecutive Games Scoring Touchdown

97 1995-2001 55 1962-66 52 2002-2005

POINT AFTER TOUCHDOWNS Most Point After Touchdowns Season

59 1998 54 2009 48 1988

48 2003 Most Point After Touchdowns,

Opponent, Season

58 1984

Most Point After Touchdowns, Game 7 vs. Balt., 9/28/69 7 vs. Pitt., 11/23/69

7 @ T.B., 10/23/88

Most Point After Touchdowns.

Opponent, Game 8 @ St. L., 10/6/63 7 @ Chi., 12/17/61

Most Consecutive Point After Touchdowns

199 1968-74 FIELD GOALS

Most Field Goals Attempted, Season

45 1970 44 1989 39 1994

Most Field Goals Attempted,

Opponent, Season 42 1999

Fewest Field Goals Attempted, Season

14 1982& 18 2001*

Most Field Goals Attempted, Game 7 vs. LA Rams, 11/5/89 19 vs. Chi., 10/17/65 6 vs. N.O., 9/27/70 6 @ Chi., 9/23/73 Game 6 vs. Clev., 11/4/73 20 vs. S.F., 10/15/61 6 vs. Cin., 12/25/89 6 vs. G.B., 9/26/93 6 @ Balt., 12/13/98 6 vs. Ind., 9/14/08 Most Field Goals Attempted, Opponent, Game 0 @ Det., 11/24/88 8 vs. Det., 11/13/66 0 vs. Det., 1/2/00 Most Field Goals Attempted, Both Teams, Game 0 vs. Chi., 11/29/09 10 @ Chi., 9/23/73 Most First Downs Passing, Season Most Field Goals, Season 225 2004 35 1998 34 1994 Season 32 1989 222 2007 Most Field Goals, Opponent, Season 34 2006 85 1967 Fewest Field Goals, Season 136 1987# 8 1977, 1982& 139 2007 12 1978 Most Field Goals, Game Season 7 vs. LA Rams, 11/5/89 80 1977 6 @ Balt., 12/13/98 Most Field Goals, Opponent, Game 24 vs. Balt., 9/28/69 6 vs. Det., 11/13/66 6 @ Det 10/17/99 Most Field Goals, Both Teams, Game 22 vs. Buf., 9/15/02 22 @ G.B., 11/11/07 7 vs. Det., 11/13/66 7 @ Chi., 9/23/73 7 vs. NYG, 11/16/86 Fewest First Downs, Passing, Game 1 @ G.B., 12/21/06 7 vs. LA Rams, 11/5/89 7 vs. G.B., 9/26/93 Game vs. Det., 9/20/98 1 vs. Chi., 10/1/67 7 @ Det., 10/17/99 1 @ S.F., 11/29/76 7 vs. Chi., 9/24/06 @ Chi., 11/20/77 7 vs. Oak., 11/18/07 1 @ Chi., 12/3/06 Most Consecutive Games Scoring Most First Downs, Penalty, Season Field Goal 36 1999 31 1968-70 SAFFTIFS Season 36 2003 Most Safeties, Season 3 1965, 1981, 2008 Most Safeties, Opponent, Season 8 1982& 2 1988, 1995, 1996, 2007 16 1992 1993* Most Safeties, Game Fewest First Downs, Penalty, Opponent, 2 @ Atl., 10/5/03 Season 2 vs. G.B., 11/9/08 8 1962 10 1974 FIRST DOWNS Most First Downs, Penalty, Game 6 vs. S.F., 10/24/99 351 2004 350 2002 Most First Downs, Opponent, Season DASSING 701 2004 6 339 2004 Fewest First Downs, Season 6 294 2003 167 1982& 6.352 1984 Fewest First Downs, Opponent, Season 158 1969 2.879 1982& 243 1988 4.316 2005

Most First Downs, Season

Most First Downs, Both Teams, Season

272 2006

Most First Downs, Game

34 vs. Balt., 9/28/69 33 vs. Det., 11/6/88

32 @ G.B., 11/17/91 32 vs. N.O., 11/19/95

Most First Downs, Opponent, Game 33 @ Phil., 11/11/01

Most First Downs, Both Teams, Game 57 vs. Buf., 9/15/02

Fewest First Downs, Game 3 @ G.B., 12/21/06

Fewest First Downs, Opponent, Game 3 @ Det 11/24/88 Fewest First Downs, Both Teams, Game

14 @ Atl., 12/21/69 Most First Downs, Rushing, Season

142 197 Most First Downs, Rushing, Opponent,

148 1979 Fewest First Downs, Rushing, Season

52 1982& 75 1996*

Fewest First Downs, Rushing, Opponent, Season 53 1982&

53 2006

Most First Downs, Rushing, Game

Most First Downs, Rushing, Opponent,

Fewest First Downs, Rushing, Game 0 vs. Chi., 10/28/96

Fewest First Downs, Rushing, Opponent,

0 vs. S.F., 12/14/69

0 @ Det., 12/10/06

Most First Downs Passing, Opponent,

Fewest First Downs Passing, Season

Fewest First Downs Passing, Opponent,

Most First Downs, Passing, Game

Most First Downs, Passing, Opponent, Game 22 @ N.E., 11/13/94

Fewest First Downs, Passing, Opponent,

Most First Downs, Penalty, Opponent,

Fewest First Downs, Penalty, Season

6 vs. Oak., 9/14/81

Most First Downs, Penalty, Opponent, Game 7 @ Chi., 9/25/78

NET YARDS GAINED RUSHING AND

Most Yards Gained, Season

Most Yards Gained, Opponent, Season

Fewest Yards Gained, Season

Fewest Yards Gained, Opponent, Season 2.720 1969

4,091 1988

Most Yards Gained, Game 622 vs. Balt., 9/28/69

605 @ N.O., 10/17/04 559 vs. S.F., 10/30/66 Most Yards Gained, Opponent, Game

576 @ Balt., 12/16/62

Most Yards Gained, Both Teams, Game 1,013 @ Wash., 11/2/86

Fewest Yards Gained, Game 87 vs. G.B., 11/14/71

Fewest Yards Gained, Opponent, Game

60 vs. Atl., 11/9/75 60 @ N.O., 11/16/75 60 @ Det., 11/24/88

Fewest Yards Gained, Both Teams, Game 272 vs. LA Rams, 10/26/70 Most Consecutive Games, 300 or More

Yards 36 2002-2004

Most Consecutive Games, 400 or More Yards 5 2004

RUSHING

ATTEMPTS

Most Rushing Attempts, Season 556 1975

551 1966

Most Rushing Attempts, Opponent, Season 583 1979

Fewest Rushing Attempts, Season 245 1982&

376 2001 Fewest Rushing Attempts, Opponent, Season

260 1982& 338 1969

352 1995

Most Rushing Attempts, Game 63 vs. Atl., 11/9/75 Most Rushing Attempts, Opponent, Game

65 vs. LA Rams, 9/19/76

Fewest Rushing Attempts, Game 11 vs. G.B., 11/29/81

11 @ N.O., 10/7/01

Fewest Rushing Attempts, Opponent, Game 6 vs. Ari., 11/26/06 YARDS

Most Yards Gained Rushing, Season 2,634 2007 2,507 2002

2 343 2003 2 338 2008

Most Yards Gained Rushing, Opponent, Season

2,637 1961

Fewest Yards Gained Rushing, Season 912 19828 1.467 2005

Fewest Yards Gained Rushing, Opponent, Season 985 2006* 1,020 1982&

1,089 1969 Most Yards Gained Rushing, Game

378 vs. S.D., 11/4/07 311 @ Chi 10/14/07

Most Yards Gained Rushing, Opponent, 343 vs. Chi., 11/20/70

Most Yards Gained Rushing, Both Teams, Game

548 vs. LA Rams, 11/5/61 486 vs. Chi., 10/17/65 Fewest Yards Gained Rushing, Game 11 vs. Chi., 10/28/96

Fewest Yards Gained Rushing, Opponent, Game

-3 @ Det., 12/10/06 4 vs. Sea., 11/22/09 @ Mia., 11/19/06

AVERAGE GAIN Highest Average Gain Rushing, Season 5.3 2002, 2007

Lowest Average Gain Rushing, Season 3 2 1970

Highest Average Gain Game (Min. 10 att.) 8.8 vs. S.D., 11/4/07 TOUCHDOWNS

Most Touchdowns, Rushing, Season 26 2002

22 1988, 2007 Most Touchdowns, Rushing, Opponent,

Season 29 1961

Fewest Touchdowns, Rushing, Season 6 1982& 7 1996*

Fewest Touchdowns, Rushing, Opponent,

Season 2 1971

5 2009 7 2007

Most Touchdowns, Rushing, Game
4 Many times, last time vs. S.D., 11/4/07 Most Touchdowns, Rushing, Opponent,

5 vs. S.F., 10/15/61 5 @ St.L, 12/10/00

Most Touchdowns, Rushing, Both Teams, 7 vs. S.F., 10/15/61

7 @ Sea., 9/29/02

PASSING	Highest Completion Percentage, Opponent,	Fewest Attempts/Sack Ratio, Opponent,
ATTEMPTS	Season 65.1 1984 (319 of 490)	Season 6.9 1989 (488-71)
Most Passes Attempted, Season 709 1981	Lowest Completion Percentage, Season 44.6 1967 (150 of 336)	7.0 1963 (404-58) 7.2 1968 (323-45)
Most Passes Attempted, Opponent, Season 646 2007	Lowest Completion Percentage, Opponent,	INTERCEPTIONS
Fewest Passes Attempted, Season	45.6 1988 (219 of 480)	TOTAL INTERCEPTIONS
282 1968 432 2007	Highest Completion Percentage, Game (10 att.)	Most Interceptions, Season 36 1988
Fewest Passes Attempted, Opponent, Season	87.5 vs. Cin., 11/13/77 (21 of 24) Highest Completion Percentage, Opponent,	Most Interceptions, Opponent, Season
292 1982& 312 1977	Game (10 att.)	34 1978 Fewest Interceptions, Season
366 1979* Most Passes Attempted. Game	85.2 @ LA Raiders, 9/5/93 (23 of 27) 83.3 vs. S.F., 12/26/94 (30 of 36)	8 2000, 2001 Fewest Interceptions, Opponent, Season
63 @ T.B., 9/5/81	Highest Completion Percentage, Both Teams, Game	7 2009 Most Interceptions, Game
63 @ N.E., 10/20/91 Most Passes Attempted, Opponent, Game	77.6 @ Chi., 9/18/94 (52 of 67) Lowest Completion Percentage, Game	6 @ T.B., 10/23/88
70 @ N.E., 11/13/94 Most Passes Attempted, Both Teams, Game	(10 att.) 18.2 @ G.B., 10/15/67 (2 of 11)	6 @ Pitt., 9/24/95 Most Interceptions, Opponent, Game
112 @ N.E., 11/13/94 Fewest Passes Attempted, Game	Lowest Completion Percentage, Opponent,	5 Many Times, last @ Cin., 9/18/05 YARDS
8 @ G.B., 11/27/77	Game 15.3 vs. Chi., 12/3/72 (2 of 13)	Most Yards, Season 693 2003
Fewest Passes Attempted, Opponent, Game 6 @ Chi., 10/23/72	Lowest Completion Percentage, Both Teams, Game	589 1988
Fewest Passes Attempted, Both Teams, Game	29.8 @ Det., 12/17/67 (14 of 47)	Most Yards, Opponent, Season 445 1962
22 vs. G.B., 11/14/71 COMPLETIONS	TOUCHDOWNS Most Touchdowns, Passing, Season	442 1978 Fewest Yards, Season
Most Passes Completed, Season	41 1998 Most Touchdowns, Passing, Opponent,	43 2009 Fewest Yards, Opponent, Season
409 1994 Most Passes Completed, Opponent, Season	Season 35 1984	37 1982&
415 2007 Fewest Passes Completed, Season	Fewest Touchdowns, Passing, Season	88 1973, 1986 Most Yards, Game
150 1967	9 1971 12 2007	169 @ NYG, 11/25/07 Most Yards, Opponent, Game
232 1987# 249 2007*	Fewest Touchdowns, Passing, Opponent, Season	176 @ N.O., 9/3/78 TOUCHDOWNS
Fewest Passes Completed, Opponent, Season	6 1970 11 1993	Most Touchdowns By Interceptions, Season
149 1967 149 1977	Most Touchdowns, Passing, Game	6 1992, 2007 Most Touchdowns By Interceptions,
218 1990*	7 vs. Balt., 9/28/69 6 vs. G.B., 9/28/86	Opponent, Season 4 1967, 2006
Most Passes Completed, Game 38 vs. Clev., 12/14/80	Most Touchdowns, Passing, Opponent, Game	PUNTING
38 vs. G.B., 11/29/81 37 @ T.B., 9/5/81	5 Many Times, last @ T.B., 11/3/02	TOTAL PUNTS
37 @ Phi., 9/20/04 Most Passes Completed, Opponent, Game	SACKS	Most Punts, Season 94 2006
45 @ N.E., 11/13/94	TOTAL SACKS Most Sacks, Season	Most Punts, Opponent, Season
Most Pass Completions, Both Teams, Game 71 @ N.E., 11/13/94	71 1989 51 1992	99 1969 Most Punts, Game
Fewest Passes Completed, Game 2 @ G.B., 10/15/67	Most Sacks, Opponent, Season	12 @ G.B., 11/21/82 Most Punts, Opponent, Game
Fewest Passes Completed, Opponent, Game 2 vs. Chi., 12/3/72	64 1984 61 1961	12 @ N.O., 11/16/75 Fewest Punts, Both Teams, Game
Fewest Pass Completions, Both Teams,	Fewest Sacks, Season 16 1961	1 @ T.B., 10/29/00
Game 11 vs. G.B., 11/14/71	30 1979, 1980, 2001, 2006 Fewest Sacks, Opponent, Season	Consecutive Punts, No Blocks 563 1979-87
YARDS Most Yards Gained, Passing, Season	19 1974	AVERAGE YARDAGE Highest Average Distance, Punting, Season
4,754 2004 4,492 1998	25 1998* Most Sacks, Game	46.9 2008 Highest Average Distance, Punting,
4,333 1981	9 vs. Det., 10/6/68 9 vs. Chi., 11/2/69	Opponent, Season
Most Yards Gained, Passing, Opponent, Season	9 @ Atl., 12/20/70	44.7 2009 Highest Average Distance, Punting, Game
4,500 2007 Fewest Yards Gained, Passing, Season	9 @ Chi., 10/25/93 Most Sacks, Opponent, Game	(4 punts) 57.5 @ Det., 9/16/07
1,655 1971 2,826 1987#	11 @ Chi., 10/28/84 10 vs. Balt., 9/23/62	Highest Average Distance, Punting, Opponent, Game (4 punts)
2,869 1992*	Most Sacks, Both Teams, Game 14 vs. Chi., 11/2/69	54.9 vs. S.D., 11/4/07
Fewest Yards Gained, Passing, Opponent, Season	SACK YARDAGE	PUNT RETURNS
1,442 1970 2,489 1988*	Most Sack Yardage, Season 502 1989	TOTAL RETURNS Most Punt Returns, Season
Most Yards Gained, Passing, Game 530 vs. Balt., 9/28/69	Most Sack Yardage, Opponent, Season 538 1961	59 1988
Most Yards Gained, Passing, Opponent,	Most Sack Yardage, Game 78 vs. Chi., 11/2/69	Most Punt Returns, Opponent, Season 52 1978
Game 486 @ T.B., 12/7/80	77 @ Atl., 12/20/70	Most Punt Returns, Game 9 @ LA Rams, 12/2/79
Most Yards Gained, Passing, Both Teams, Game	Most Sack Yardage, Opponent, Game 114 @ Chi., 12/17/61	Most Punt Returns, Opponent, Game
918 @ S.D., 11/9/03 Fewest Yards Gained, Passing, Game	SACK RATIO Highest Attempts/Sack Ratio, Season	9 @ G.B., 12/21/06 YARDS GAINED
21 vs. G.B., 11/14/71	24.4 1981 (709-29) 21.7 1994 (673-31)	Most Yards, Punt Returns, Season 553 1988
21 vs. Det., 12/11/71 Fewest Yards Gained, Passing, Opponent,	21.1 1974 (400-19)	Most Yards, Punt Returns, Opponent, Season
Game -7 @ N.O., 11/16/75	Highest Attempts/Sack Ratio, Opponent, Season	624 2008
Fewest Yards Gained, Passing, Both Teams, Game	22.8 1961 (365-16) 20.1 2002 (542-27)	Most Yards, Punt Returns, Game 117 vs. Wash., 11/3/68
102 vs. Atl., 11/9/75		
	20.0 2006 (599-30)	Most Yards, Punt Returns, Opponent, Game 176 @ N.O., 10/6/08
COMPLETION PERCENTAGE Highest Completion Percentage, Season	20.0 2006 (599-30) Fewest Attempts/Sack Ratio, Season 6.2 1961 (377-61) 6.8 1964 (326-48)	

Most Touchdowns, Punt Returns, Opponent, 4 2008

KICKOFF RETURNS

TOTAL RETURNS Most Kickoff Returns, Season

86 1984 2002 Most Kickoff Returns, Opponent, Season 91 2009

Most Kickoff Returns, Game

9 @ Phil., 11/11/01 9 @ Sea., 9/29/02

Most Kickoff Returns, Opponent, Game 10 @ Balt., 12/13/98

YARDS GAINED

Most Yards, Kickoff Returns, Season 1,775 1984, 2002 Most Yards, Kickoff Returns,

Opponent, Season 2,060 2009

Most Yards, Kickoff Returns, Game 237 @ Phil., 11/11/01 Most Yards, Kickoff Returns, Opponent, Game

367 @ Balt., 12/13/98 TOUCHDOWNS

Most Touchdowns, Kickoff Returns, Season 2 1999, 2009

Most Touchdowns, Kickoff Returns, Opponent, Season

4 1998

FUMBLES

TOTAL FUMBLES Most Fumbles, Season

45 1963 Most Fumbles, Opponent, Season 50 1963

Fewest Fumbles, Season

10 1998 12 19828

Fewest Fumbles, Opponent, Season 16 2002

Most Fumbles, Game 8 @ S.F., 10/24/65

Most Fumbles, Opponent, Game 10 vs Det., 11/12/67

FUMBLES LOST Most Fumbles Lost Season

25 1965 Most Fumbles Lost, Opponent, Season

31 1963 Fewest Fumbles, Lost, Season

3 1980 Fewest Fumbles, Lost, Opponent, Season

7 2002, 2003 8 1966 Most Fumbles Lost, Game

5 @ Atl., 12/21/69 (Lost game) Most Fumbles Lost, Opponent, Game

6 vs. Det., 11/24/63 (Lost game)

Most Consecutive Games without Losing Fumble

10 1998-99

PENALTIES

TOTAL PENALTIES Most Penalties, Season

Most Penalties, Opponent, Season 137 2005 Fewest Penalties, Season

36 1961 83 1991 Fewest Penalties, Opponent, Season

47 1972 81 1994 Most Penalties, Game 16 @ Det., 12/19/82

Most Penalties, Opponent, Game 17 @ Cin., 9/18/05 Fewest Penalties, Game

0 Many times, last vs. Chi., 12/3/72 Fewest Penalties, Opponent, Game 0 @ G.B., 11/27/77 0 @ Chi., 10/23/72

YARDS PENALIZED Most Yards Penalized, Season 1 139 2002 Most Yards Penalized, Opponent, Season

1 167 1998 Fewest Yards Penalized, Season 375 1961 565 1991*

Fewest Yards Penalized, Opponent, Season 399 1982& 614 1994*

Most Yards Penalized, Game 173 @ L.A. Rams, 9/22/67 Most Yards Penalized, Opponent, Game 169 @ Det., 10/25/98

Fewest Yards Penalized, Game
0 Many times, last vs. Chi., 12/3/72 Fewest Yards Penalized, Opponent, Game
0 Many times, last @ NYJ, 11/23/97

BLOCKED KICKS

Most, Season 13 1976, 1979 Most, Season, Opponent 6 1961, 1974 Most, Game 4 @ T.B., 11/25/79 (2 pat, 1-fg, 1 punt) Most, Game, Opponent

2 vs. Dal., 10/20/68 (2-fgs) 2 vs. Buff., 12/9/79 (1-fg, 1 punt) 2 @ Atl., 12/15/85 (2-fgs) 2 vs. Chi., 10/28/96 (1 punt, 1-fg)

VIKINGS OPENING DAY BESIII TO

DATE	OPPONENT (ATTENDANCE)	RESULT	HEAD COACH	STARTING QB	FINAL RECOR
	vs. Chicago (32,236)				
9/16/1962	at Green Bay (38,669)	L, /-34	Norm Van Brocklin	Fran Tarkenton	2-11-
	at San Francisco (30,781)				
9/13/1964	vs. Baltimore Colts (35,563)	W, 34-24	Norm van Brocklin	Fran Tarkenton	8- <u>5</u> -
9/19/1965	at Baltimore Colts (56,562)	L, 16-35	Norm van Brocklin	Fran Tarkenton	
9/11/1966	at San Francisco (29,312)	1, 20-20	Norm Van Brocklin	Fran Tarkenton	4-9-
9/17/1967	vs. San Francisco (39,638)	L, 21-2/	Bud Grant	Kon vanderkeien	3-8-
9/14/1968	vs. Atlanta (45,563)	W, 4/-/	Bud Grant	дое карр	8-b
9/21/1969	at NY Giants (62,900)	L, 23-24	Bud Grant	Gary Guozzo	12-2
9/20/19/0	vs. Kansas City (47,900)	W, 2/-10	Bud Grant	Gary Guozzo	12-2
9/20/19/1	at Detroit (54,418)	W, 16-13	Bud Grant	Gary Guozzo	11-3
9/18/19/2	vs. Washington (47,900)	L, 21-24	Bud Grant	Fran Tarkenton	/-
9/16/19/3	vs. Oakland (46,619)	W, 24-16	Bud Grant	Fran Tarkenton	12-2
)/15/19/4	at Green Bay (56,312)	W, 32-17	Bud Grant	Fran Tarkenton	10-4
1/21/19/5	vs. San Francisco (48,418)	W, 2/-1/	Bud Grant	Fran Tarkenton	12-2
/12/19/6	at New Orleans (58,156)	W, 40-9	Bud Grant	Fran Tarkenton	11-2-1
/18/19//	vs. Dallas (47,678)	L, 10-16 (01)	Bud Grant	Fran Tarkenton	9-5
/3/19/8	at New Orleans (54,187)	L, 24-31	Bud Grant	Fran Tarkenton	8-/-1
/2/1979	vs. San Francisco (46,539)	W, 28-22	Bud Grant	Tommy Kramer	
/7/1980	vs. Atlanta (44,733)	W, 24-23	Bud Grant	Tommy Kramer	9-7
/5/1981	at Tampa Bay (66,287)	L, 13-21	Bud Grant	Steve Dils	
/12/1982	vs. Tampa Bay (58,440)	W, 17-10	Bud Grant	Tommy Kramer	5-4
	at Cleveland (70,087)				
/2/1984	vs. San Diegò (57,276)	L, 13-42	Les Steckel	Tommy Kramer	3-1
/8/1985	vs. San Francisco (57,375)	W, 28-21	Bud Grant	Tommy Kramer	7-
/7/1986	vs. Detroit (54,851)	L, 10-13	Jerry Burns	Tommy Kramer	9-
	vs. Detroit (57,061)				
/4/1988	at Buffalo (76,783)	L, 10-13	Jerry Burns	Wade Wilson	11-5
/10/1989	vs. Houston (54,015)	W, 38-7	Jerry Burns	Wade Wilson	10-6
/9/1990	at Kansas City (68,363)	L, 21-24	Jerry Burns	Wade Wilson	6-1
/1/1991	at Chicago (64,112)	L, 6-10	Jerry Burns	Wade Wilson	8-
	at Green Bay (58,617)				
/5/1993	at LA Raiders (44,120)	L, 7-24	Dennis Green	Jim McMahon	9-7
/4/1994	at Green Bay (59,487)	L, 10-16	Dennis Green	Warren Moon	10-6
/3/1995	at Chicago (63,036)	L, 14-31	Dennis Green	Warren Moon	8-
)/1/1996	vs. Detroit (52,972)	W, 17-13	Dennis Green	Warren Moon	9-7
/31/1997	at Buffalo (79,139)	W, 34-13	Dennis Green	Brad Johnson	9-7
/6/1998	vs. Tampa Bay (62,538)	W, 31-7	Dennis Green	Brad Johnson	15-1
/12/1999	at Atlanta (69,555)	W, 17-14	Dennis Green	Randall Cunningham	10-6
	vs. Chicago (64,104)				
/9/2001	vs. Carolina (64,108)	L, 13-24	Dennis Green	Daunte Culpepper	5-1
/8/2002	at Chicago (63,226) '*	L. 23-27	Mike Tice	Daunte Culpepper	6-1
/7/2003	at Green Bay (70,505)	W. 30-25	Mike Tice	Daunte Culpepper	9-
/12/2004	vs. Dallas (64,105)	W. 35-17	Mike Tice	Daunte Culpepper	8-8
/11/2005	vs. Tampa Bay (63,939)	L, 13-24	Mike Tice	Daunte Culpepper	9-
/11/2006	at Washington (90.608)		Brad Childress	Brad Johnson	6-1
/9/2007	vs. Atlanta (62.815)	W. 24-3	Brad Childress	Tarvaris Jackson	8-
9/8/2008	at Green Bay (71.004)	L. 19-24	Brad Childress	Tarvaris Jackson	10-6
1/13/2009	at Cleveland (70,560)	W 34-20	Brad Childress	Brett Favre	12-4
at Champaig			5.44 541005	5.01 4 5	

VIKINGS IN FINAL NFL OFFENSIVE, DEFENSIVE RANKINGS

Year	Total	Offense Rush	Pass	Total	Defense Rush	Pas
	12			14		1
	12			12	10	1
					7	1
				10		
				7		
				6		
				6		
				5		
	10			*1		*
				*1		
				2		
				5		*
973	7			12		1
				10		1
	5t			*1*		
976	6	18	4	6	17	
977	14	21	6	11	21	
				14		
979	19	23	12	18	26	1
980	11	27	3	26	25	2
				17t		
982	14	22	55	19	14	1
983	20	20	13	19	25	
984	25	18	22	28	27	2
985				16		1
986	4	16	5	11	13	1
987	15	11	20	10	11	1
988	7	20	4	*1	5	
989	14	7	17	*1	11	
				13		
991	10	4	21	14	20	1
	11		18	8		
993	17	21	14	*1	6	
994	3	20	3	5	*1	
	4	16	5	20	4	
	12			16		
	8			29		2
				13		1
999			5		14	
000			7		15	
				27		
	2	*1	9	26	10	
	*1		4		17	
			2		21	
005	25	27	20	21		
.006				8		Q1
	13	*1	28	20	*1	
	17			6		1
				6		
Led NFL	J	13				



The 1969 Vikings lived up to their name as the Purple People Eaters. The unit was the 1st in Vikings history to rank #1 in the NFL in defense and were instrumental in the team advancing to Super Bowl IV against Kansas City.

PLAYOFF RECORDS

VIKINGS ALL-TIME PLAYOFF LEADERS

PASSING (MINIMUM 100 ATTEMPTS)

Player		Att. C						Int	Rtg
 Cunningham, R. (1997-99) 	5	151	79	52.3	1,036	9	66t	3	85.9
2. Kapp, Joe (1967-69)	4	101	61	60.3	835	3	28	3	84.4
 Culpepper, D. (1999-05) 	4	134	73	54.5	980	8	68t	5	82.3
 Wilson, Wade (1981-91) 	6	185	99	53.5	1,322	7	63	6	75.6
5. Tarkenton, Fran (1961-66, 72-78)		292	149	51.0	1,803	11	57	17	58.6

RUSHING

Player	G	Att.	Yds.	Avg.	Lg	TD
 Foreman, Chuck (1973-79) 	13	229	860	3.8	62	7
Smith, Robert (1993-00)	9	145	590	4.1	27	1
Osborn, Dave (1965-75)	13	109	380	3.5	22	5
4. Peterson, Adrian (2007-09)	3	71	268	3.8	40t	5
Reed, Oscar (1968-74)	9	56	229	4.1	46	0
Nelson, Darrin (1982-89, '91-92)	7	46	170	3.7	14	0
7. Brown, Ted (1979-86)	3	42	160	3.8	18t	3
8. Kapp, Joe (1967-69)	4	27	160	5.9	19	2
Hoard, Leroy (1996-99)	6	41	155	3.8	12	4
10. Brown, Bill (1962-74)	12	42	139	3.3	19	1

RECEIVING

Player	G	No.	Yds.	Avg.	Lg	TD
 Carter, Cris (1990-01) 	12	60	842	14.0	66t	8
Foreman, Chuck (1973-79)	13	45	447	9.9	57	0
Carter, Anthony (1985-93)	8	37	644	17.4	63	1
4. Moss, Randy (1998-04)	8	35	723	20.7	68t	9
Voigt, Stu (1970-80)	14	30	362	12.1	28	3
Jordan, Steve (1982-94)	11	26	343	13.2	36	1
Henderson, John (1968-72)	6	23	309	13.4	46	0
8. Reed, Jake (1991-99, '01)	8	21	353	16.8	53	2
9. Rashad, Ahmad (1976-82)	7	20	278	13.9	35	1
Smith, Robert (1993-00)	9	20	153	7.7	32	1

PUNTING (MINIMUM 20 PUNTS)

Player	G	No.	Avg.	LgE	Blk
 Berger, Mitch (1996-01) 	9	41	40.1	63	0
2. Clabo, Neil (1975-77)	4	41	38.6	52	0
Coleman, Greg (1978-87)	4	20	38.3	46	1
Eischeid, Mike (1972-74)	6	31	38.1	52	1
Scribner, Bucky (1987-90)	6	36	36.2	46	1

INTERCEPTIONS

Player	G	No.	Yds.	Avg.	Lg	TD
1. Bryant, Bobby (1967-80)	14	6	80	13.3	63t	1
2. Browner, Joey (1983-91)	6	3	40	13.3	26	0
Wright, Jeff (1971-77)	12	3	34	11.3	18	0
Wright, Nate (1971-80)	12	3	26	8.7	26	0
Turner, John (1979-83, 85, 87)	4	3	25	8.3	17	0
Krause, Paul (1968-79)	19	3	14	4.7	14	0
Griffith, Robert (1994-01)	8	3	46	15.3	31	0
8. Rutland, Reggie (1987-92)	6	2	45	22.5	45t	1
Hilgenberg, Wally (1968-79)	19	2	0	0.0	0	0
Tate, Robert (1997-01)	5	2	5	2.5	4	0

PUNT RETURNS (MINIMUM 10 RETURNS)

Player	G	No.	Yds.	Avg.	Lg	TD
1. Carter, Anthony (1985-93)	8	17	259	15.2	84t	1
KICKOEE DETLIDNE	/BAINII		10 DE	TUDN	C)	

RETURNS (MINIMUM 10 RETURNS)

Player	G	No.Y	ards	Avg.L	ong	JTD
 Palmer, David (1994-00) 	6	22	517	23.5	51	0
West, Charlie (1968-73)	8	18	387	21.5	51	0
Nelson, Darrin (1982-89, 91-92)	8	11	233	21.2	34	0

SCORING

Player	G	TD	PAT	FG 2	2ptTot
1. Cox, Fred (1963-77)	19		38	11	71
Moss, Randy (1998-04)	8	9			54
Carter, Cris (1990-01)	12	8			1 50
Anderson, Gary (1998-02)	6		17	9	44
Nelson, Chuck (1986-88)	5		13	10	43
Foreman, Chuck (1973-79)	13	6			36
7. White, Sammy (1976-86)	9	5			30
Gilliam, John (1972-75)	7	5			30
Osborn, Dave (1965-75)	14	5			30
Hoard, Leroy (1996-99)	7	5			30
Peterson, Adrian (2007-09)	3	5			30

FIELD GOALS (MINIMUM 10 MADE)

Player	G	Att. N	lade	Pct.	Lg
 Nelson, Chuck (1986-88) 	5	11	10	.909	47
2. Cox, Fred (1963-77)	19	18	11	.611	44

Bold indicates active in 2009

BIG DAYS/PLAYOFFS

100 YARDS RUSHING

- 140 Robert Smith vs. Dal., 1/9/00
- 124 Robert Smith vs. Ari., 1/10/99
- Adrian Peterson @ N.O., 1/24/10 122
- 118 Chuck Foreman vs. LA Rams, 12/26/76
- Chuck Foreman vs. StL., 12/21/74
- Dave Osborn vs. Clev., 1/4/70 108
- 105 Chuck Foreman vs. Wash., 12/18/76
- Brent McClanahan vs. Wash., 12/18/76
- Chuck Foreman @ LA Rams, 12/26/77

250 YARDS PASSING

- 424 Jeff George @ St.L., 1/16/00
- 331 Randall Cunningham @ S.F., 1/3/98
- Daunte Culpepper @ Phi., 1/16/05 316
- 310 Brett Favre @ N.O., 1/24/10
- 302 Daunte Culpepper vs. N.O., 1/6/01
- 298 Wade Wilson @ S.F., 1/9/88
- 292 Warren Moon vs. Chi., 1/1/95
- 287 Joe Kapp @ Balt., 12/22/68
- 284 Daunte Culpepper @ G.B., 1/9/05
- 266 Randall Cunningham vs. Atl., 1/17/99
- 255 Wade Wilson @ S.F., 1/1/89
- Tommy Kramer vs. Atl., 1/9/83 Wade Wilson vs. LA Rams, 12/26/88
- 252 Tommy Kramer @ Wash., 1/15/83

100 YARDS RECEIVING

- 227 Anthony Carter @ S.F., 1/9/88 188 Randy Moss @ St.L., 1/16/00
- 159 Amp Lee vs. Chi., 1/1/95
- 149 Steve Jordan @ S.F., 1/6/90
- 141 Sidney Rice vs. Dal., 1/17/10
- Randy Moss vs. Dal., 1/9/00 127
- 121 Randy Moss vs. N.O., 1/6/01
- 120 Gene Washington vs. Clev., 1/4/70
- 120 Cris Carter, vs. N.O., 1/6/01
- Marcus Robinson @ Phi., 1/19/05 119 114 Jake Reed @ S.F., 1/3/98
- John Henderson vs. K.C., 1/11/70 111
- 111 Cris Carter @ St.L., 1/16/00`
- 102 Anthony Carter vs. LA Rams, 12/26/88
- 102 Bernard Berrian @ N.O., 1/24/10

INDIVIDUAL PLAYOFF RECORDS

COACHES

Playoff Seasons

- 12 Bud Grant, 1968-71, 73-78, 80, 82
- 8 Dennis Green, 1992-94,96-00 3 Jerry Burns, 1987-89

2 Brad Childress, 2008-09 Consecutive Playoff Seasons

- 6 Bud Grant, 1973-78
- 5 Dennis Green, 1996-00
- 4 Bud Grant, 1968-71
- 3 Dennis Green, 1992-94 3 Jerry Burns, 1987-89
- 2 Brad Childress, 2008-09

SERVICE

Most Seasons

- st Seasons
 11 Ron Yary, 1968-71, 1973-78, 80
 10 Carl Eller, 1968-71, 1973-78
 10 Wally Hilgenberg, 1968-71, 1973-78
 10 Paul Krause, 1968-71, 1973-78
 10 Jim Marshall, 1968-71, 1973-78
 10 Mick Tingelhoff, 1968-71, 1973-78

Most Games Played 20 Ron Yary, 1968-81 19 Carl Eller, 1964-78

- 19 Wally Hilgenberg, 1968-79
- 19 Paul Krause, 1968-79 19 Jim Marshall, 1968-79
- 19 Mick Tingelhoff, 1968-78

Most Consecutive Games Played

- 20 Ron Yary, 1968-80
- 19 Wally Hilgenberg, 1968-78
- 19 Jim Marshall, 1968-78
- 19 Mick Tingelhoff, 1968-78
- 18 Carl Eller, 1968-78
- 18 Paul Krause, 1968-78

Most Games Started 19 Jim Marshall, 1968-79

- 19 Mick Tingelhoff, 1968-78
- 19 Carl Eller, 1968-78
- 19 Paul Krause, 1968-79

Most Consecutive Games Started

- 19 Carl Eller, 1968-78
- 19 Jim Marshall, 1968-79 19 Mick Tingelhoff, 1968-78
- 19 Paul Krause, 1968-79

SCORING

Total Points

- 18 Adrian Peterson @ N.O., 1/24/10

 - 18 Sidney Rice vs. Dal., 1/17/10 18 Leroy Hoard vs. Ari., 1/10/99 18 Chuck Nelson @ S.F., 1/9/88

Touchdowns

- 3 Adrian Peterson @ N.O., 1/24/10
- 3 Sidney Rice vs. Dal., 1/17/10 3 Leroy Hoard vs. Ari., 1/10/99

Field Goals Made

- 5 Chuck Nelson @ S.F., 1/9/88
- 3 Rick Danmeier vs. Atl., 1/9/83 3 Chuck Nelson @ N.O., 1/3/88

3 Eddie Murray @ NYG, 12/27/97 Longest Field Goal

52 Fuad Reveiz @ NYG, 1/9/94

Field Goals Attempted
5 Chuck Nelson @ S.F., 1/9/88 (5 FG)
Extra Points Attempted-Made

- 5-5 Fred Cox vs. Wash., 12/18/76 5-5 Chuck Nelson @ N.O., 1/3/88
- 5-5 Gary Anderson vs. Ari., 1/10/99

RUSHING

- 140 Robert Smith vs. Dal., 1/9/00 124 Robert Smith vs. Ari., 1/10/99 122 Adrian Peterson @ N.O., 1/24/10

Rushing Attempts

- 31 Chuck Foreman @ LA Rams, 12/26/77 31 Chuck Foreman @ LA Hams, 1228/// Touchdowns Rushing 3 Adrian Peterson @ N.O., 1/24/10 2 Dave Osbom vs. LA Rams, 1227/89 2 Chuck Foreman vs. UAsh., 12/18/76 2 Alfied Anderson vs. LA Rams, 1226/88 2 Leroy Hoard vs. Ari, 1/10/09 2 Adrian Peterson vs. Phi., 1/4/09

Rushing Average (Min. 10 Attempts)

- 7.9 Chuck Foreman vs. LA Rams,
- 12/26/76 (15-118)
- 6.5 Robert Smith vs. Ari., 1/10/99 (19-124) 6.0 Dave Osborn vs. Clev., 1/4/70 (18-108)

Longest Run

- 62 Chuck Foreman vs. LA Rams, 12/26/76 46 Oscar Reed vs. Wash., 12/22/73 41 Brent McClanahan vs. Wash., 12/18/76 40 Adrian Peterson vs. Phi., 1/4/09 (td)
- 30 Chuck Foreman vs. Wash.,
- 12/18/76 (td) 30 Daunte Culpepper vs. N.O., 1/6/01

PASSING

- Passing Yards
 424 Jeff George @ St.L., 1/16/00
 331 Randall Cunningham @ S.F., 1/3/98
 316 Daunte Culpepper @ Phi., 1/16/05
 310 Brett Favre @ N.O., 1/2/10 302 Daunte Culpepper vs. N.O., 1/6/01
- Pass Attempts

52 Warren Moon vs. Chi., 1/1/95

- 48 Randall Cunningham vs. Atl., 1/17/99 Pass Completions
 - 29 Warren Moon vs. Chi., 1/1/95

29 Randall Cunningham vs. Atl., 1/17/99 29 Jeff George @ St.L., 1/16/00

- Touchdown Passes
 - 4 Jeff George @ St.L., 1/16/00 4 Daunte Culpepper @ G.B., 1/9/05
 - 4 Brett Favre vs. Dal., 1/17/10
 - 3 Fran Tarkenton vs. Wash., 12/18/76
 - 3 Randall Cunningham @ S.F., 1/3/98 3 Randall Cunningham vs. Ari., 1/10/99
 - 3 Jeff George vs. Dall., 1/9/00
 - 3 Daunte Culpepper vs. N.O., 1/6/01

Passes Had Intercepted 5 Tommy Kramer @ Phil., 1/3/81

- Completion Percentage (Min. 15 attempts)
 - 72.2 Rich Gannon @ S.F., 1/6/90 (13-18)
 - 65.5 Daunte Culpepper @ G.B., 1/9/05 (19-29) 64.3 Fran Tarkenton vs. Mia., 1/13/74 (18-28)

- Longest Completion 75 Joe Kapp to Gene Washington
 - vs. Clev., 1/4/70, (td) 68 Daunte Culpepper to Randy Moss
 - vs. N.O., 1/6/01 (td) 68 Daunte Culpepper to Moe Williams,
 - @ G.B., 1/9/05 (td) 66 Randall Cunningham to Cris Carter

@ S.F., 1/3/98 Most Times Sacked

8 Wade Wilson @ Wash., 1/17/88

PASS RECEIVING

Receptions

- 11 Amp Lee vs. Chi., 1/1/95 10 Anthony Carter @ S.F., 1/9/88

Receiving Yards

- 227 Anthony Carter @ S.F., 1/9/88 188 Randy Moss @ St.L., 1/16/00 Touchdowns Receiving

- 3 Sidney Rice vs. Dal., 1/17/10
- 3 sidney Rice vs. Da., 17/10 2 John Gilliam vs. Wash., 12/22/73 2 John Gilliam vs. St.L., 12/21/74 2 Sammy White vs. Wash., 12/18/76 2 Cris Carter @ S.F., 1/3/98

- 2 Randy Moss @ St.L., 1/16/00 2 Randy Moss vs. N.O., 1/6/01
- 2 Randy Moss @ G.B., 1/9/05

RUSHING-RECEIVING

Varde

- 257 Anthony Carter @ S.F.
- 1/9/88, (ru-30, re-227) 199 Chuck Foreman @ LA Rams,
- 12/26/77, (ru-118, re-81) 198 Robert Smith vs. Dal.,

1/9/00, (ru-140, re-58) COMBINED YARDAGE

Yards

278 Anthony Carter @ S.F., 1/9/88 (ru-30, re-227, rt-21)

PUNTING

Punts

10 Bucky Scribner @ Wash., 1/17/88 Punt Average (Min. 4 punts) 50.8 Mitch Berger vs. Atl., 1/17/99 (4-203)

PUNT RETURNS

Punt Returns

6 Anthony Carter @ N.O., 1/3/88

Punt Return Yardage
143 Anthony Carter @ N.O., 1/3/88

Longest Punt Return

84 Anthony Carter @ N.O., 1/3/88 (td) 26 Anthony Carter @ Wash., 1/17/88

Punt Return Average (3 returns) 23.8 Anthony Carter @ N.O., 1/3/88, (6-143)

Fair Catches 5 Bobby Bryant vs. S.F., 12/27/70

Kickoff Returns

KICKOFF RETURNS 7 Robert Tate @ St. L., 1/16/00

Kickoff Return Yardage

151 Robert Tate @ St. L., 1/16/00

Longest Kickoff Return

61 Clinton Jones vs. Dal., 12/25/71 58 Robert Smith vs. Chi., 1/1/95

Kickoff Return Average (3 returns) 26.5 David Palmer @ NYG., 12/27/97, (4-106)

INTERCEPTIONS

Interceptions

- 2 Bobby Bryant @ Dal., 12/30/73
- 2 Bobby Bryant vs. LA Rams, 12/26/76
- 2 John Turner vs. Atl., 1/9/83 2 Joey Browner vs. LA Rams, 12/26/88

2 Robert Griffith vs. Ari., 1/10/99 Interception Return Yardage

63 Bobby Bryant @ Dal., 12/30/73

Longest Interception Return (All TDs) 63 Bobby Bryant @ Dal., 12/30/73 45 Reggie Rutland, @ S.F., 1/9/88

FUMBLES

Longest Fumble Return (All TDs) 22 Paul Krause vs. S.F., 12/27/70

20 Nate Wright vs. StL., 12/21/74

TACKLES

- Career Total (solos and assists)
 - 129 Jeff Siemon

123 Wally Hilgenberg

- 112 Alan Page Season Total (solos and assists)
 - 34 Jeff Siemon, 1974
 - 32 Joey Browner, 1987 28 Roy Winston, 1969

28 Jeff Siemon, 1976

- Game Total (solos and assists)
 - 17 Jeff Siemon vs. Oak., 1/9/77 16 Wally Hilgenberg vs. Dal., 12/28/75 16 Jeff Siemon @ Phil., 1/3/81

SACKS

- Career 10.5 Carl Eller (1964-78)
 - 8.5 Alan Page (1967-78)

7.5 Jim Marshall (1961-79) Season

- 4.0 Ray Edwards, 2009 3.0 Bob Lurtsema, 1974
- 3.0 Carl Eller, 1975 3.0 Chris Doleman, 1987
- Game
 - 3.0 Carl Eller vs. Dal., 12/28/75 3.0 Ray Edwards vs. Dal., 1/17/10
 - 2.0 Carl Eller vs. LA Rams, 12/27/69
 - 2.0 Carl Eller vs. LA Hairis, 12/27/09 2.0 Alan Page vs. Dal., 12/25/71 2.0 Carl Eller vs. LA Rams, 12/26/76 2.0 Jim Marshall @ Dal., 1/1/78
 - 2.0 Chris Doleman @ S.F., 1/9/88
 - 2.0 Jason Fisk vs. Atl., 1/17/99 2.0 Jared Allen vs. Phi., 1/4/09

TEAM PLAYOFF RECORDS

SCORING

Most Points

44 @ N.O., 1/3/88, 44-10 W Fewest Points

0 @ NYG, 1/14/01, 0-41 L Opponent/Most Points 49 @ St.L., 1/16/00, 37-49 L

Opponent/Fewest Points 3 Dal., 1/27/10, 34-3 W Most Decisive Win 34 @ N.O., 1/3/88, 44-10

Most Decisive Loss 41 @ NYG, 1/14/01, 0-41 Most Points Combined

86 @ St.L., 1/16/00, 37-49 L 62 vs. Ari., 1/10/99, 41-21 W Most Points Overcome To Win Game 16 @ NYG, 12/27/97, 23-22 W

10 vs. LA Rams, 12/27/69, 23-20 W 8 vs. Atl., 1/9/83, 30-24 W

FIRST DOWNS

Most First Downs

31 @ N.O., 1/24/10 28 @ N.O., 1/3/88

Fewest First Downs 9 vs. Pitt., 1/12/75 9 @ NYG. 1/14/01

Opponent/Most First Downs 31 @ S.F., 1/3/98

31 @ NYG. 1/14/01 Opponent/Fewest First Downs

9 @ Dal., 12/30/73 9 @ N.O., 1/3/88 9 @ NYG, 1/14/01

MOST FIRST DOWNS BY: Rushing 14 @ Dal., 12/30/73

14 @ N.O., 1/3/88 Passing

20 @ St.L., 1/16/00 19 vs. Atl., 1/17/99

Penalty 4 @ N.O., 1/24/10

4 vs. Atl., 1/9/83
FEWEST FIRST DOWNS BY:

Rushing 2 vs. K.C., 1/11/70 2 vs. Oak., 1/9/77

2 @ LA Rams, 12/31/78 2 @ S.F., 1/3/98 2 @ NYG, 1/14/01

Passing

4 vs. Pitt., 1/12/75 4 @ LA Rams, 12/26/77 4 vs. Wash., 1/2/93

MOST OPP. FIRST DOWNS BY:

Rushing 16 @ Dal., 12/28/96 **Passing**

19 @ NYG, 1/14/01 Penalty

5 @ S.F., 1/3/98 5 vs. Ari., 1/10/99 FEWEST OPP. FIRST DOWNS BY:

Rushing 0 @ N.O., 1/3/88

Passing

4 vs. Mia., 1/13/74 4 @ Wash., 1/17/88

TOTAL YARDS

Most Net Yards Gained 476 @ St. L., 1/16/00

475 @ N.O., 1/24/10 429 vs. N.O., 1/6/01

Fewest Net Yards Gained 114 @ NYG, 1/14/01 123 vs. Pitt., 1/12/75

Opponent/Most Net Yards Gained 518 @ NYG, 1/14/01 Opponent/Fewest Net Yards Gained

149 @ N.O., 1/3/88

RUSHING

Most Yards Rushing

222 vs. Clev., 1/4/70 210 @ N.O., 1/3/88 **Fewest Yards Rushing** 21 vs. Pitt., 1/12/75

Opponent/Most Yards Rushing 255 @ Dal., 12/28/96

Opponent/Fewest Yards Rushing 31 @ St.L., 1/16/00 50 @ Balt., 12/22/68

PASSING

Most Net Yards Passing

389 @ St.L., 1/16/00 340 vs Chi 1/1/95

Fewest Net Yards Passing 45 @ LA Rams, 12/26/77 Opponent/Most Net Yards Passing

380 @ NYG. 1/14/01

Opponent/Fewest Net Yards Passing 63 @ Dal., 12/30/73

63 vs. Mia., 1/13/74 Most Pass Attempts

61 vs. Chi., 1/1/95 50 @ St.L., 1/16/00 Fewest Pass Attempts

10 @ LA Rams, 12/26/77 13 vs. Clev., 1/4/70 Opponent/Most Pass Attempts

48 vs. N.O., 1/6/01 45 vs. LA Rams, 12/26/88

Opponent/Fewest Pass Attempts 7 vs. Mia., 1/13/74

Most Pass Completions 33 vs. Chi., 1/1/95 29 vs. Atl., 1/17/99

29 @ St.L., 1/16/00 **Fewest Pass Completions**

5 @ LA Rams, 12/26/77 6 vs. Wash., 1/2/93 Opponent/Most Completions 30 vs. N.O., 1/6/01

29 @ NYG, 1/14/01 Opponent/Fewest Completions 6 vs. Mia., 1/13/74

Most QB Sacks 6 vs. Dal., 1/17/10 Opponent/Most QB Sacks

8 @ Wash., 1/17/88



Leroy Hoard tied a Vikings record with 18 points in a playoff game against Arizona on Jan. 10, 1999.

INTERCEPTIONS

Most Passes Intercepted

4 @ Dal., 12/30/73

4 @ N.O., 1/3/88 4 @ G.B., 1/9/05

Opponent/Most Passes Intercepted 5 @ Phil., 1/3/81

PENALTIES

Most Penalties

11 vs. Chi., 1/1/95 Fewest Penalties

1 vs. S.F., 12/27/70 Opponent/Most Penalties 13 vs. Ari., 1/10/99 Opponent/Fewest Penalties

0 vs. Wash., 12/22/73 Most Yards Penalized 108 @ Phi., 1/16/05 Fewest Yards Penalized

5 vs. S.F., 12/27/70 Opponents/Most Yards Penalized 107 vs. Pitt., 1/12/75

PUNTING

Most Punts

10 @ Wash., 1/17/88 **Fewest Punts**

1 vs. Ari., 1/10/99 Opponent/Most Punts

8 vs. S.F., 12/27/70 8 @ Dal., 1/1/78 8 @ Wash., 1/17/88

Opponent/Fewest Punts 1 @ Dal., 12/28/96 1 @ NYG, 1/14/01

Highest Average (4 Punts) 50.8 vs. Atl., 1/17/99 Opponent/Highest Average (4 Punts)

51.3 @ N.O., 1/24/10 **PUNT RETURNS**

Most Punt Returns

6 @ N.O., 1/3/88 Most Punt Return Yards 143 @ N.O., 1/3/88 Opponent/Most Punt Returns 7 vs. LA Rams, 12/26/76 Opponent/Most Punt Return Yards 109 vs. Phi. 1/4/09

KICKOFF RETURNS

Most Kickoff Returns

8 @ Dal., 12/28/96 8 @ St.L., 1/16/00 8 @ NYG, 1/14/01

Most Kickoff Return Yards 174 @ St.L., 1/16/00

Opponent/Most Kickoff Returns 8 @ Wash., 1/9/88

Opponent/Most Kickoff Return Yards 183 @ N.O., 1/24/10

FUMBLES

Most Fumbles

6 @ N.O., 1/24/10 Most Fumbles Lost 4 @ Dal., 12/28/96 Opponent/Most Fumbles 5 vs. S.F., 12/27/70

Opponent/Most Fumbles Lost 3 vs. S.F., 12/27/70 3 vs. LA Rams, 12/29/74

ALL-TIME VIKINGS PLAYOFF GAMES

1968 (8-6 regular season, NFL Central Champions)	1989 (10-6 regular season, NFC Central Champions)
Western Conference Championship	NFC Divisional Playoffs
at Baltimore (60,238)12/22/6814-24 L	at San Francisco (64,585)1/6/90
at Balamore (00,200)1222001424 E	ut curritanoisco (04,500)
1969 (12-2 regular season, NFL Central Champions)	1992 (11-5 regular season, NFC Central Champions)
Western Conference Championship	NFC First-Round Playoffs
vs. L.A. Rams (47,900)12/27/6923-20 W	vs. Washington (57,353)1/2/93
NFL Championship	
vs. Cleveland (47,900)1/4/7027-7 W	1993 (9-7 regular season, NFC Central runner-up)
Super Bowl IV (New Orleans, LA)	NFC First-Round Playoffs
vs. Kansas City (80,562)7/11/707-23 L	at N.Y. Giants (75,089)1/9/9410-17 L
1970 (12-2 regular season, NFC Central Champions)	1994 (10-6 regular season, NFC Central Champions)
NFC Divisional Playoffs	NFC First-Round Playoffs
vs. San Francisco (46,050)12/27/70 14-17 L	vs. Chicago (60,347)1/1/9518-35 L
	· · · · · · · · · · · · · · · · · · ·
1971 (11-3 regular season, NFC Central Champions)	1996 (9-7 regular season, NFC Central runner-up)
NFC Divisional Playoffs	NFC First-Round Playoffs
vs. Dallas (49,100)12/25/7112-20 L	at Dallas (64,682)12/28/9615-40 L
vo. Danas (40,100)12 20 2	ut Dunus (04,002)10 40 E
1973 (12-2 regular season, NFC Central Champions)	1997 (9-7 regular season, NFC Central 4th place)
NFC Divisional Playoffs	NFC First-Round Playoffs
vs. Washington (46,409)12/22/7327-20 W	at N.Y. Giants (77,710)12/27/9723-22 W
NFC Championship Game	NFC Divisional Playoffs
at Dallas (60,272)12/30/7327-10 W	at San Francisco (65,018)1/3/9822-38 L
Super Bowl VIII (Houston, TX)	l
vs. Miami (68,142)7-24 L	1998 (15-1 regular season, NFC Central Champions)
	NFC Divisional Playoffs
1974 (10-4 regular season, NFC Central Champions)	vs. Arizona (63, 760)1/10/9941-21 W
NFC Divisional Playoffs	NFC Championship
vs. St. Louis (44,626)12/21/7430-14 W	vs. Atlanta (64,060)1/17/9927-30 L (OT)
NFC Championship Game	
vs. L.A. Rams (47,404)12/29/7414-10 W	1999 (10-6 regular season, NFC Central runner-up)
Super Bowl IX (New Orleans, LA)	NFC First-Round Playoffs
vs. Pittsburgh (80,997)1/12/756-16 L	vs. Dallas (64,056)1/9/0027-10 W
vo. 1 ktoburgii (00,007)	NFC Divisional Playoffs
1975 (12-2 regular season, NFC Central Champions)	at St. Louis (66,194)1/16/0037-49 L
NFC Divisional Playoffs	at St. Louis (00,194)
vs. Dallas (46,425)12/28/7514-17 L	2000 (11-5 regular season, NFC Central Champions)
vs. Dallas (40,425)12/20//514-1/ L	
1070 (11 0.1 NEO O Ob	NFC Divisional Playoffs
1976 (11-2-1 regular season, NFC Central Champions)	vs. New Orleans (63,881)1/6/0134-16 W
NFC Divisional Playoffs	NFC Championship
vs. Washington (47,221)12/18/7635-20 W	at NY Giants (79,310)1/14/010-41 L
NFC Championship Game	
vs. L.A. Rams (47,191)12/26/7624-13 W	2004 (8-8 regular season, NFC North runner-up)
Super Bowl XI(Pasadena, CA)	NFC First-Round Playoffs
vs. Oakland (103,438)1/9/7714-32 L	at Green Bay (71,075)1/9/0531-17 W
	NFC Divisional Playoffs
1977 (9-5 regular season, NFC Central Champions)	at Philadelphia (67,222)1/16/0514-27 L
NFC Divisional Playoffs	
at L.A. Rams (62,538)12/26/7714-7 W	2008 (10-6 regular season, NFC North Champions)
at 2.7t. Hams (02,500)	
NFC Championship Game	NFC First-Round Playoffs
NFC Championship Game	
	NFC First-Round Playoffs vs. Philadelphia (61,746)1/4/0914-26 L
NFC Championship Game at Dallas (61,968)1/1/786-23 L	vs. Philadelphia (61,746)1/4/0914-26 L
NFC Championship Game at Dallas (61,968)	vs. Philadelphia (61,746)1/4/0914-26 L 2009 (12-4 regular season, NFC North Champions)
NFC Championship Game at Dallas (61,968)	vs. Philadelphia (61,746)1/4/0914/26 L 2009 (12-4 regular season, NFC North Champions) NFC Divisional Playoffs
NFC Championship Game at Dallas (61,968)	vs. Philadelphia (61,746)1/4/0914/26 L 2009 (12-4 regular season, NFC North Champions) NFC Divisional Playoffs vs. Dallas (63,547)
NFC Championship Game at Dallas (61,968) 1/1/78	vs. Philadelphia (61,746)
NFC Championship Game at Dallas (61,968)	vs. Philadelphia (61,746)1/4/0914/26 L 2009 (12-4 regular season, NFC North Champions) NFC Divisional Playoffs vs. Dallas (63,547)
NFC Championship Game at Dallas (61,968)	vs. Philadelphia (61,746)
NFC Championship Game at Dallas (61,968)	vs. Philadelphia (61,746)1/4/0914-26 L 2009 (12-4 regular season, NFC North Champions) NFC Divisional Playoffs vs. Dallas (63,547)
NFC Championship Game at Dallas (61,968)	vs. Philadelphia (61,746)1/4/0914-26 L 2009 (12-4 regular season, NFC North Champions) NFC Divisional Playoffs vs. Dallas (63,547)
NFC Championship Game at Dallas (61,968)	vs. Philadelphia (61,746)1/4/0914-26 L 2009 (12-4 regular season, NFC North Champions) NFC Divisional Playoffs vs. Dallas (63,547)
NFC Championship Game at Dallas (61,968)	vs. Philadelphia (61,746)1/4/0914-26 L 2009 (12-4 regular season, NFC North Champions) NFC Divisional Playoffs vs. Dallas (63,547)
NFC Championship Game at Dallas (61,968)	vs. Philadelphia (61,746)1/4/0914-26 L 2009 (12-4 regular season, NFC North Champions) NFC Divisional Playoffs vs. Dallas (63,547)
NFC Championship Game at Dallas (61,968)	vs. Philadelphia (61,746)1/4/0914-26 L 2009 (12-4 regular season, NFC North Champions) NFC Divisional Playoffs vs. Dallas (63,547)
NFC Championship Game at Dallas (61,968)	vs. Philadelphia (61,746)
NFC Championship Game at Dallas (61,968)	vs. Philadelphia (61,746)
NFC Championship Game at Dallas (61,968)	vs. Philadelphia (61,746)1/4/0914-26 L 2009 (12-4 regular season, NFC North Champions) NFC Divisional Playoffs vs. Dallas (63,547)
NFC Championship Game at Dallas (61,968)	vs. Philadelphia (61,746)1/4/0914-26 L 2009 (12-4 regular season, NFC North Champions) NFC Divisional Playoffs vs. Dallas (63,547)
NFC Championship Game at Dallas (61,968)	vs. Philadelphia (61,746)
NFC Championship Game at Dallas (61,968)	vs. Philadelphia (61,746)
NFC Championship Game at Dallas (61,968)	vs. Philadelphia (61,746)
NFC Championship Game at Dallas (61,968)	vs. Philadelphia (61,746)
NFC Championship Game at Dallas (61,968)	vs. Philadelphia (61,746)
NFC Championship Game at Dallas (61,968)	vs. Philadelphia (61,746)
NFC Championship Game at Dallas (61,968)	vs. Philadelphia (61,746)
NFC Championship Game at Dallas (61,968)	vs. Philadelphia (61,746)
NFC Championship Game at Dallas (61,968)	vs. Philadelphia (61,746)
NFC Championship Game at Dallas (61,968)	vs. Philadelphia (61,746)
NFC Championship Game at Dallas (61,968)	vs. Philadelphia (61,746)



HISTORY

VIKINGS I ORF

FRANCHISE FOUNDED — Minnesota was granted an NFL franchise at the league owners' meetings in Miami on Jan. 28, 1960. The team began play in 1961. The founding group consisted of Max Winter, E. William Boyer, H.P Skoglund, Ole Haugsrud and Bernard H. Ridder, Jr. H. Ridder, Jr.

ROSE NAMED GENERAL MANAGER — In late summer, 1960, former Los Angeles Rams Public Relations Director Bert Rose was named the team's first General Manager.

TEAM NICKNAMED — In one of his first moves with the team, Bert Rose recommended the nickname Vikings" to the Board of Directors. The name was selected because it represented both an aggressive person with the will to win and the Nordic tradition in the northern Midwest.



Norm Van Brocklin (center) was named the Vikings first head coach prior to the 1961 inaugural season.

FIRST HEAD COACH — Norm Van Brocklin was selected as the first head coach in franchise history on 1/18/61. He retired as a player in 1960 after 12 seasons in the NFL as a Hall of Fame QB.

FIRST COLLEGE DRAFT — On Dec. 27, 1960, RB Tommy Mason of Tulane was taken with the 1st overall choice and the first-ever draft pick utilized by the Vikings. Also selected that year were QB Fran Tarkenton (3rd round) and DB Ed Sharockman (5th round).

EXPANSION DRAFT — Following the 1960 season, the Vikings were allowed to select 3 players from the roster of each team after each team was allowed to protect 30 of their 38 players. Dallas was exempt from this process. Among the players selected were OL Grady Alderman (Detroit) and RB Hugh McElhenny (San Francisco).

ASSIGNED CONFERENCE — On April 12, 1961, the NFL assigned the Vikings to the Western Conference. Minnesota joined Baltimore, Chicago, Detroit, Green Bay, Los Angeles and San Francisco in the conference.

FIRST GAME — In the first game in franchise history, the Vikings played the Dallas Cowboys in a preseason game in Sioux Falls, SD, on Aug. 5, 1961. The Cowboys defeated the Vikings, 38-13.

FIRST HOME GAME — The Minnesota Vikings played the Los Angeles Rams in preseason action at Metropolitan Stadium in Bloomington, MN, on Sept. 10, 1961, the team's first game in the Twin Cities. The Rams defeated the Vikings, 21-17.

FIRST REGULAR-SEASON GAME — In a stunning upset, the Vikings defeated the Chicago Bears, 37-13, at Metropolitan Stadium in the Vikings' first NFL regular-season game on Sept. 17, 1961. Kicker Mike Mercer scored the first points in team history with a 12-yard field goal. 805 Schnelker scored the team's first bruch-down on a 14-yard pass from Fran Tarkenton. In his NFL debut Tarkenton came off the bench to complete 17-01-23 passes for 250 yards and 4 touchdowns.

FIRST PRO BOWLERS — On Jan. 14, 1962, RB Hugh McElhenny and WR Jerry Reichow became the first Vikings to compete in the Pro Bowl. They were part of the Western Conference All-Stars who beat the Eastern Conference squad, 31-30, at the Los Angeles Coliseum.

FIRST ALL-PRO — In 1963 RB Tommy Mason, who was the team's first ever draft choice, was the first Vikings player to earn All-Pro recognition. He was a consensus pick after rushing for 763 yards and 7 touchdowns on 166 carries (4.6 avg.).

FINKS HIRED — In September, 1964, Jim Finks was named the team's second general manager, succeeding Bert Rose, who resigned in June, 1964. Finks previously had served as general manager for Calgary of the Canadian Football League for 7 years.

FIRST WINNING SEASON — Minnesota won its final 3 regular-season games in 1964 to achieve the first winning season in team history with an 8-5-1 record. The Vikings tied for 2nd in the NFL Western Conference behind Baltimore.

MET EXPANDED — A new grandstand was constructed on the east side of Metropolitan Stadium that increased capacity from 41,200 to 47,200. The new seats were formally dedicated on Aug. 20, 1965, when Minnesota played Philadelphia in a preseason game.

NFL RE-ALIGNED — On Dec. 2, 1966, Minnesota, Chicago, Detroit and Green Bay were chosen to make up the newly-formed Central Division of the Western Conference of the NFL.

VAN BROCKLIN RESIGNS — After compiling a 29-51-4 record while leading the Vikings in their first six years of existence, Head Coach Norm Van Brocklin resigned in February, 1967. His best season was 1964, when he led the team to a tie Or 2nd place in the NFL Western Conference with an 8-5-1 record.

TARKENTON TRADED — On March 7, 1967, QB Fran Tarkenton is traded to the NY Glants for a 1st and 2ndround choice in 1967, a 1st-round choice in '68 and a 2nd-round choice in '69. With the picks Minnesota selected Clinton Jones and Bob Grim in '67, Ron Yary in '88 and Fd White in '80

GRANT NAMED HEAD COACH — Bud Grant was named the second head coach in Vikings history on March 10, 1967. He came to Minnesota after leading the Winnipeg Blue Bombers to 4 Grey Cup Championships in 10 years as head coach.

FIRST DIVISION TITLE — On Dec. 15, 1968 the Vikings defeated the Philadelphia Eagles, 24-17, at Franklin Field then retired to the dressing room to listen to the Chicago-Green Bay game on the radio. Minnesota

needed the Bears to lose to clinch the Vikings' 1st Division title. Chicago tried to rally from a 28-10 4th quarter deficit but eventually fell 28-17.

FIRST PLAYOFF GAME — On Dec. 22, 1968, in the first playoff game in franchise history, the Colts defeated the Vilings, 24-14, in the Western Conference Championship Game at Battimore's Memorial Stadium. Minnesota trailed 21-0 in the 4th quarter but a late raily fell short.

SECOND DIVISION TITLE — On Nov. 27, 1969, the Vikings shut out Detroit, 27-0, at Tiger Stadium to clinch the franchise's 2nd division title. The victory over the Lions was the 10th of a 12-game win streak, the longest in the NFL in 35 years. Minnesota finished the season with the NFL's best record (12-2) of 69.

FIRST PLAYOFF WIN — On Dec. 27, 1969, in the first NPL playoff game in Minnesota, the Vikings came from behind to deteat the LA Rams, 23-20, in the Western Conference Championship Game. Minnesota overcame deficits of 17-7 at halftime and 20-14 in the 4th quarter for the franchise's 1st postseason win.

FIRST MFL CHAMPIONSHIP GAME — The Vikings defeated the Browns, 27-7, in the NFL Championship Game on Jan. 4, 1970, at Metropolitlan Stadium. Minnesota became the 1st modern NFL expansion team to win an NFL Championship Game. The Vikings dominated the game, leading 27-0 at one point.

FIRST SUPER BOWL — On Jan. 11, 1970, the Vikings lost to Kansas City, 23-7, in Super Bowl IV at Tulane Stadium in New Officians. Not only was the game that Super Bowl in franchise history, but it was the 1st Super Bowl played by a modern expansion team.

THIRD DIVISION TITLE — On Dec. 5, 1970, the Vikings defeated the Bears, 16-13, at Metropolitan Stadium to clinch their 3rd straight division title. Minnesota hosted San Francisco in a divisional playoff game but lost, 17-14. For the 2nd consecutive season, the Vikings had the league's best record with a 12-2 mark.

FOURTH DIVISION TITLE — On Dec. 11, 1971, the Vikings defeated the Lions, 29-10, at Metropolitan Stadium to clinch their 4th straight division title. Minnesota finished the year with an 11-3 mark, which tied Dallas for the league's best record in '71. The Vikings lost to the eventual Super Bowl champion Cowboys, 20-12, in a divisional playoff game at Metropolitan Stadium.

PAGE NAMED NFL'S MVP — In 1971 Alan Page became the first defensive player to be named the Most Valuable Player of the National Football League by the Associated Press. Page headed a Vikings defense that held opponents to fewer than 10 points a



The Vikings and Bears have had epic battles over the history of the franchise, including the 1st game in Vikings history when the Vikings upset Chicago in the 1961 season opener, 37-13.



Bud Grant coached the Vikings to 4 Super Bowls and was inducted to the Pro Football Hall of Fame in 1994.

game to lead the league in scoring defense for the 3rd consecutive year.

VIKINGS RE-ACQUIRE TARKENTON — In 1972 the Vikings traded Norm Snead, Bob Grim, Vince Clements and a 1st-round choice in '72 and '73 to the NY Giants for Fran Tarkenton.

BOYER DIES — In 1972 E. William Boyer passed away. He was one of the prime forces in the drive to bring an NFL franchise to Minnesota. Boyer was president of the Viklings from 1960-64 and sat on the Board of Directors for the first 12 years of the team's existence. He was replaced on the team's Board of Directors by his son-in-law Jack Steele.

FIFTH DIVISION TITLE — The Vikings began the '73 season with 9 straight victories and clinched the NFC central championship before they even lost a game. Minnesota clinched the division crown by defeating Detroit, 28-7, at Metropolitan Stadium on Nov. 11, 1973. The Vikings finished with a 12-2 mark, which tied for the best record in the league that year.

SECOND SUPER BOWL — On Jan. 13, 1974, the Vilings played in the 2nd Super Bowl in franchise history against the Marni Dolphins at Rice Stadium in Houston, TX. The Dolphins prevailed, 24-7. Minnesota earned the trip to Super Bowl VIII by detailing Dallas, 27-10, in the NFC Championship game.

FINKS RESIGNS — After the 1973 season, Executive Vice President and General Manager Jim Finks resigned. Under Finks, who was hired in 1964, the Vikings won 5 division titles and appeared in 2 Super Bowls. He also hired Bud Grant as head coach in '67.

SIXTH DIVISION TITLE — On Dec. 1, 1974, the Vikings clinched the NFC Central crown by defeating the Saints, 29-9, at Metropolitan Stadium, while the Packers lost, 36-14, at Philadelphia. Minnesota tied for the best record in the NFC with a 10-4 mark.

THIRD SUPER BOWL. — The Vikings played in their and straight Super Bowl, losing to the Pittsburgh Steelers, 16-6, at Tulane Stadium in New Orleans on Jan. 12, 1975. Minnesota earned a trip to Super Bowl IX by defeating the Los Angeles Rams, 14-10, at Metropolitan Stadium on Dec. 29, 1974.

FRONT OFFICE CHANGES — In the spring of 1975, Max Winter, one of the team's founders and its president since 1965, took over active management of the franchise. In addition, Mike Lynn, who was hired as an assistant to the president on Aug. 15, 1974, was named the team's general manager.

SEVENTH DIVISION TITLE — The Vikings clinched their 3rd straight NFC Central title and their 7th division championship in 8 years on Thanksgiving Day Nov. 27, 1975, when the Lions lost to the Rams,

20-0. Minnesota won 10 consecutive games to start the season and finished the year with the best record (12-2) in the NE. The Vikings were upset, 17-14, in the divisional playoffs at Metropolitan Stadium on Dec. 28, 1975, when the Dallas Cowboys scored on a last minute 50-yard touchdown pass.

TARKENTON NAMED LEAGUE MVP — Quarterback Fran Tarkenton was named the NFL's Most Valuable Player for 1975 after leading the Vikings to the league's best record (12-2). He led the NFC and finished 2nd in the NFL in passing with a 91.7 rating. He completed 273-of-425 passes for 2,994 yards and 25 TDs with 13 INTs.

HAUGSRUD DIES — Ole Haugsrud passed away in March, 1976. He was one of the prime forces in the drive to bring an NFL franchise to Minnesota. Haugsrud sat on the Board of Directors for 16 years of the team's existence. He was replaced on the team's Board of Directors by his widow Margaret Haugsrud.

EIGHTH DIVISION TITLE — The Vikings clinched their 4th consecutive NFC Central championship and their 8th division title in 9 years by defeating the Packers, 17-10, at Milwaukee County Stadium on Nov. 21, 1976. Minnesota finished the season with the best record in the NFC at 11-25.

FOURTH SUPER BOWL — The Vikings played in their 3rd Super Bowl in 4 years against the Oaldand Raiders at the Rose Bowl in Pasadena, CA, on Jan. 9, 1977. Minnesota lost, 32-14. The Vikings earned a trip to Super Bowl XI by defeating the Rams, 24-13, at Metropolitan Stadium on Dec. 26, 1976, in what ended up being the last Vikings playoff game at the Met.

KAPLAN NAMED TO BOARD — In 1977 team attorney Sheldon Kaplan was named to the Vikings Board of Directors. He replaced Bernard H. Ridder, Jr., who was one of the team's 5 founders.

NINTH DIVISION TITLE — The Vikings clinched the NFC Central crown on the season's final weekend by defeating the Lions, 30-21, in Detroit on Dec. 17, 1977. Minnesota wrapped up its 5th straight NFC Central title and its 9th division crown in 10 seasons.

FOURTH NFC CHAMPIONSHIP GAME — On Jan. 1, 1978 the Vikings played Dallas in their 4th NFC Championship Game in 5 years at Texas Stadium. Minnesota lost 23-6 to the Super Bowl champs.

CHANGES ON BOARD — John Skoglund and Vikings General Manager Mike Lynn were named to the team's Board of Directors replacing Margaret Haugsrud and H.P. Skoglund, who was one of the team's founders. Haugsrud joined the board in 1976, replacing her husband Oile, who passed away.

10TH DIVISION TITLE — Despite losing in the regularseason finale to the Raiders, 27-20, on Dec. 17, 1978, at Oakland-Alameda County Coliseum, the Vikings captured the NFC Central title when the Packers, who played at the same time as Minnesota, lost to the Rams, 31-14, at the LA Coliseum. It was the Vikings' 6th straight NFC Central crown and their 10th division championship in 11 years.

METRODOME GROUND BREAKING — In December, 1979, ground was broken for construction of the Hubert H. Humphrey Metrodome in downtown Minneapolis. The stadium, which will house both the Vikings and Twiris, was scheduled to open in April, 1982.

11TH DIVISION TITLE — Minnesota clinched its 7th NNC Central title in 8 years by defeating the Browns, 28-23, at Met Stadium on Dec. 14, 1980. It also was the Vikings' 11th division title in 13 seasons. Minnesota lost to the NPC Champion Eagles, 31-16, at Veterans Stadium on Jan. 3 1981 in the divisional playorfs.

WINTER PARK OPENS — On May 15, 1981, the Vikings moved into a new facility in Eden Prairie that houses the team's offices, locker room and practice

fields. The complex was named "Winter Park" after Max Winter, one of the Vikings founders who served as the team's president from 1965-87.

FAREWELL MET — On Dec. 20, 1981, the Vikings hosted the Chiefs in Minnesota's final game at Metropolitan Stadium. The Vikings lost, 10-6. The final points at the stadium were scored on a 33-yard field goal by Minnesota kicker Rick Danmeier. The last Vikings touchdown at Met Stadium was scored on a 6-yard rub y Ted Brown against Green Bay on Nov. 29, 1981.

METRODOME OPENS — The Vikings played their 1st game at the Metrodome in a preseason matching against Seattle on Aug. 21. 1982. Minnesota prevailed, 7-3. The 1st touchdown in the new facility was scored by Joes Senser on an 11-yard pass from Tommy Kramer. The 1st regular-season game in the Metrodome was the 1982 opener on September 12, when the Vikings defeated Tampa Bay, 17-10. Rickey Young scored the 1st regular-season touchdown in the facility on a 3-yard run in the 2nd quarter.

12TH PLAYOFF APPEARANCE — In a strike-shortened 9-game 1982 season, the Vikings won 3-of-their-last-4 regular-season games to earn a post-season berth.

FIRST DOME PLAYOFF GAME — On Jan. 9, 1983, the Vikings defeated Atlanta, 30-24, in a 1st-round game that was the 1st playoff matchup in the Metrodome. Minnesota lost to the eventual Super Bowl Champion Redskins, 21-7, in the NFC semi-finals at RFK Stadium on Jan. 15, 1983.

GRANT RETIRES — On Jan. 27, 1984, Bud Grant retired as Head Coach of the Vikings. In 17 seasons Grant led Minnesota to 12 playoff appearances, 11 division titles and 4 Super Bowls. His career regular-season record was 151-87-5 (.632).

STECKEL HIREO — Les Steckel, who was an offensive assistant with the Vikings for 5 seasons, was named the 3rd head coach in franchise history on Jan. 29, 1984. Steckel, who came to the Vikings in 1979 after working as an assistant with the 49ers, was the youngest head coach in the NFL in '84 at age 38.

GRANT RETURNS — On Dec. 18, 1984, Bud Grant was re-hired as head coach. He replaced Les Steckel who guided the team in 1984 after Grant retired following the 1983 season.

GRANT RE-RETIRES — On Jan. 6, 1986 following the 1985 season, Bud Grant retired as head coach of the Vikings. He originally retired after the 1983 season but returned in '85. At the time of his retirement he was the 6th winningest coach in NFL history with 168 career wins, including playoffs. In 18 seasons he led the team to a 158-96-5 regular-season record.



Hard-hitting S Joey Browner was a fixture in the defensive backfield and went to 6 Pro Bowls in his career.

BURNS HIRED — Longtime Vikings assistant coach Jerry Burns was named the 4th head coach in team history on Jan. 7, 1986. He served as the Vikings offensive coordinator from 1968-85, when the team won 11 division titles and played in 4 Super Bowls.

TARKENTON EMSHRINED — On Aug. 2, 1986, Fran Tarkenton became the 1st player who spent the majority of his career with the Vikings to be inducted into the Pro Football Hall of Fame. He retired following the 1978 season with MFL career records for passing yards (47,003), completions (3,868) and touchdown passes (342). He led the team to 6 NFC Central titles, 4 NFC Championship Games and 3 Super Bowls.

13TH PLAYOFF APPEARANCE — Despite a strike replacement unit that saddled the Vikinos with 3 losses, the tearn made the playoffs as a wild-card entrant with an 8-7 record in 1987. It was the team's 1st postseason appearance under Jerry Burns, who was in his 2nd season as the Vikings head coach.

FIFTH NFC CHAMPIONSHIP GAME — The Vikings played the Redskins in the NFC Championship Game on Jan. 17, 1988, at FRK Stadium. Trailing 17-10, the Vikings drove to the Redskins' 6-yard line with a little over a minute left in the game but failed to get the ball into the end zone. Mimesota upset New Orleans, 44-10, at the Superdome and San Francisco, 36-24, at Candlestick Park in the first 2 rounds of the playoffs to earn at this to the conference title game.

BOARD ADDS MEMBERS — Four people were added to the Vikings Board of Directors in 1988. Joining Max Winter, John Skoglund, Jack Steele, Sheldon Kaplan and Mike Lynn were Wheelock Whitney, Jaye Dyer, Irwin Jacobs and Carl Pohlad.

PAGE ENSHRINED — On July 30, 1988, Alan Page became the 2nd player who spent the majority of the career with the Vikings to be inducted into the Pro Football Hall of Fame. Drafted by Minnesota in the 1st round in 1967, Page made the Pro Bowl 9 times. In 1971 he became the 1st defensive player to be named the NFL's Most Valuable Player by Associated Press. Page played on teams that won 10 NFC Central titles and played in 4 Super Bowls.

14TH PLAYOFF APPEARANCE — The Vikings won 6-of-their-last-7 games in 1988 to earn a wild-card berth into the playoffs. Minnesota finished with an 11-5 record then defeated the Rams, 28-17, on December 26 in a first-round playoff game at the Metrodome. The Vikings fell the following week to eventual Super Bowl winner San Francisco at Candlesitick Park.

REMAINING FOUNDER LEAVES BOARD — In 1989, Max Winter, the last of the original 5 Vikings' founders on the team's Board of Directors, left the board. He also served as the team's president from 1965-87. He was replaced on the board by Gerald Schwalbach.

WALKER ACQUIRED — On Oct. 12, 1989, the Vikings acquired Herschel Walker from Dallas for Issiac Holt, David Howard, Darrin Nelson, Jesse Solomon, Alex Stewart, a 1st-round choice in 1992, conditional 1stround choices in 1990 and '91, conditional 2nd-round choices in 1990, '91 and '92, and a conditional 3rdround choice in 1992. The final result of the trade gave the Vikings Walker, a 3rd (Mike Jones), 5th (Reggie Thornton) and 10th-round choice (Pat Newman) in 1990 and a 3rd-round choice in 1991 (Jake Reed), while Dallas received all 5 players, a 1st. 2nd and 6th-round choice in 1990, a 1st and 2nd-round choice in 1991 and is 12, 2nd and 3rd-round choice in 1992.

12TH DIVISION TITLE — The Vikings captured their 12th division title since 1968 by defeating the Cincinnati Bengals, 29-21, at the Metrodome in a Monday night game on Christmas Day in 1989. It also was Minnesotia's 15th postseason appearance in the past 22 years. The Vikings finished the season with a 10-6 record but lost to eventual Super Bowl Champion San Francisco, 41-13, at Candlestick Park in the divisional playoffs on Jan. 6, 1990.

HEADRICK NAMED TEAM PRESIDENT — On Jan. 1, 1991, Roger Headrick became president and CEO of the Vikings. He replaced Mike Lynn as the person in charge of day-to-day operations of the club. In addition Headrick and Philip Mass replaced Jack Steele and Sheldon Kabalon on the board of directors.

BURNS RETIRES — On Dec. 3, 1991, Jerry Burns announced his retirement. In 6 seasons as Head Coach of the Vitings, Burns compiled a career record of 52-43 (.547). He also led Minnesota to 3 playoff appearances, including a division title and an NFC Championship Game.

CHANGES ON BOARD — On Dec. 16, 1991, the team's ownership structure was reorganized. Invin Jacobs and Carl Pohlad sold their shares to a group consisting of Vikings President/DEO Roger Headrick, John Skoglund, Jaye Dyer, Philip Maas, Mike Lynn, Meskock Whitney, James Binger, Bud Grossman, Elizabeth MacMillan and Carol Sperry.

GREEN NAMED HEAD COACH — On Jan. 10, 1992, Dennis Green was named the 5th Head Coach in team history. He came to Minnesota after turning around a struggling Stanford University football program as head coach there from 1989-91.

13TH DIVISION TITLE — On Dec. 20, 1992 the Vikings defeated the Steelers, 6-3, at Three Rivers Stadium to earn the franchise's 13th division title. It also was Minnesota's 16th playoff season since 1968. Dennis Green also posted the most victories (11) and the 1st division title by a 1st-year haed coach in team history. The Vikings lost to the defending Super Bowl champion Redskins, 24-7, in a 1st-round playoff game at the Metrodome on Jan 2. 1993.

17TH PLAYOFF APPEARANCE — For the first time since 1974, the Vikings won their final 3 regular-season games to earn a Wild-Card playoff berth. I was the team's 17th postseason appearance since 1968. Minnesota lost to the Glants, 17-10, in Glants Stadium in a first-round layorff game on Jan. 9, 1994.

MOON ACQUIRED — On April 14, 1994 the Vikings traded a 4th-round draft choice in 1994 and a 3rd-round draft choice in 1995 to the Houston Oilers for quarterback Warren Moon, who has thrown for more yardage and touchdowns as a professional than yolder player. He set team season records for passing yards (4,264) in '94 and for completions (377) and touchdown sasses (33) in '95.

GRANT ENSHRINED — On July 30, 1994, Bud Grant was inducted into the Pro Football Hall of Fame. He coached the Vikings from 1967-83 then again in '85. During his tenure Minnesota made the playoffs 12 times, won 11 division titles and played in 4 Super Bowls. Grant was the first person to be elected to the Pro Football Hall of Fame and the Canadian Football Leanue Hall of Fame.

14TH DIVISION TITLE — On the final day of the 1994 regular season, the Vikings defeated the 49ers, 21-14, in a Monday night game to earn their 2nd NFC Central title in 3 seasons and their 3rd straight playoff berth, also was Minnesotis 14th division title and 18th post-season appearance since 1968. Dennis Green became only the 7th NFL coach to lead his team to the playoffs in his first 3 seasons.

FINKS ENSHRINED — Former Vikings General Manager Jim Finks was inducted into the Pro Football Hall of Fame on July 25, 1995. During his decade with Minnesota, the team won 5 division titles and appeared in 2 Super Bowls. Finks passed away on May 8, 1994, and was inducted posthumously, represented huy his family.

WINTER PASSES AWAY — Max Winter, who served as the owner and President of the Vikings from 1965-87, passed away on July 26, 1996. He was one of the prime forces bringing an NFL franchise to Minnesota and was a big factor in the building of the Metrodome and attracting Super Bowl XXVI to the Twin Cities. 19TH PLAYOFF APPEARANCE — On Dec. 15, 1996, the Vikings defeated the Buccaneers, 21-10, in the Metrodome. After a Washington loss to Arizona later that day, Minnesota was guaranteed a playoff berth for 19th time since 1988 and the 4th in 5 seasons under Dennis Green. The Vikings lost, 40-15, to the Dallas Cowboys in a first-round game at Texas Stadium on Dec. 28, 1996.

20TH PLAYOFF APPEARANCE — On Dec. 21, 1997, the Vikings beat the Colts in the regular season finale to reach the playoffs for the 20th time in team history and the 5th time in 6 seasons under Dennis Green. The Vikings went on the road and came back from 16 points down to defeat the NY Glants 23-22 at the Meadowlands on Dec. 27, 1997. It was the biggest comeback win in team playoff history and the 5th biggest postseason comeback in NFL history. The following week the Vikings lost, 38-22, to the San Francisco 49ers at 3Com Park in the Divisional Playoffs on Jan. 3, 1999.

KRAUSE ENSHRINED — On August 1, 1998, Paul Krause was inducted into the Pro Football Hall of Fame. Krause played free safety with the Vikings from 1968-79 and the Redskins from 1964-67. He holds the NFL record for career interceptions with 81. Krause was selected to 8 Pro Bowls in his 15-year career.

BOARD AGREES TO SELL — On July 3, 1998, The Minnesota Vikings 10 owners voted unanimously to accept the bid of Texas businessman B.J. "Red" McCombs to purchase the Vikings.

NFL APPROVES McCOMBS — On July 28, 1998, the NFL owners unanimously approved Red McCombs' purchase of the Vikings, finalizing the change of ownership from the 10 previous owners to sole ownership by McCombs.

GREEN CONTRACT EXTENDED — Head Coach Dennis Green received a 3-year contract extension on September 5, the day before the 1998 opener vs. Tampa Bay.

VIKINGS 15 WINS BEST IN TEAM HISTORY—
The Vikings won their 15th NFC Central Division title in 1998 and became only the 3rd team in NFL history to go 15-1 through the regular season with their 26-16 win at Tennessee in the regular-season finale. The Vikings also established a new NFL scoring record with 556 points, breaking the mark of 641 set by the 1983 Redskins.

SIXTH NFC CHAMPIONSHIP GAME — The Vikings hosted Atlanta in the Bin NFC Championship game in franchise history with a berth in Super Bowl XXXIII on the line. The teams played to a 27-27 deadlock during regulation, forcing the game into overtime where the Falcons claimed a 30-27 win. It was the first NFC Championship game played in the Metrodome.

22ND PLAYOFF APPEARANCE — The Vikings turned their 1999 season around, winning eight of the final 10 games to finish 10-6 and host a 1st-round playoff game vs. Dallas. Robert Smith set a team post-season record with 140 rushing yards in the 27-10 window over the Cowboys. The Vikings fell 49-37 to eventual Super Bowl XXXIV champion St. Louis in the Divisional Round at the TWA Dome.

CARTER NAMED MAN OF THE YEAR — Cris Carter was honored as the first recipient of the Walter Paylon NFL Man of the Year Award for civic involvement, charity work and displaying high character on January 29, 2000, in a ceremony during Super Bowl week in Atlanta. The award was re-named after Payton, a Hall of Famer unning back who died in 1999.

SMITH BREAKS TEAM RUSHING RECORD.— Robert Smith surpassed Chuck Foreman's 20-year-old career rushing record in the team's 28-16 win at Chicago (10/15/00). Smith ended his career with 6,818 yards. He also established a new team record with 1,521 rushing yards on the season and holds the team record with 29 career 100-yard games. 40th ANNIVERSARY TEAM ANNOUNCED — The Vikings celebrated their 40th season of NFL football in 2000, highlighted by a luncheon on November 30 to introduce the Vikings 40th Anniversary Team. That night the Vikings topped Detroit 24-17 and Cris Carter caught his 1,000th pass on a 4-yard TD from Daunte Culpepper. Carter was only the 2nd player in NFL history to record 1,000 career receptions.

15TH DIVISION TITLE — The Vikings overcame every critic's expectations in 2000 to post an 11-5 regular-season record, win the franchise's 15th NFC Central title and made the 23rd playoff appearance in team history, ending in the 7th NFC Championship game at Giants Stadium.

YARY ENSHRINED — On August 4, 2000, Ron Yary was enshrined in the Pro Football Hall of Fame. Yary played 14 seasons with Minnesota and played in 4 Super Bowls and 7 Pro Bowls during his career.

TICE REPLACES GREEN — On January 4, 2002, Mike Tice replaced Dennis Green on the sideline for the Vikings. Tice coached the 2001 regular season finale at Baltimore. Green assembled a 97-62 regular season tinale at Baltimore. Green is described a 97-62 regular season to 4 NFC Central Division titles and twice played in the NFC Championship game. Green's teams made the playoffs in 8 of his 10 seasons.

TICE NAMED HEAD COACH — On January 10, 2002 Mike Tice was named the 6th Head Coach in Vikings history. Tice is the 3rd of the 6 Vikings Head Coaches to be promoted from within the team's coaching ranks but is the 1st Head Coach to have played for the Vikings.

NFL RE-ALIGNS — The 2002 season marked the re-alignment of the NFL as the League expanded to 32 teams when the Houston Texans joined as an expansion franchise. The NFL re-aligned into 8 divisions of 4 teams each. The Vikings moved into the newly-formed NFC North after years in the NFC Central.

VIKINGS LEAD NFL IN RUSHING — The 2002 Vikings led the NFL in rushing for the first time in team history with 2,507 yards for the season, an average of 156.7 yards per game. The team also established an NFL mark by becoming the 1st team to make a successful 2-point conversion to win a game when Daunte Culpepper scored on a 2-point run with .05 remaining in the game to give the Vikings a 32-31 win at New Orleans on December 15, 2002. Culpepper proceed to be a dangerous runner himself in 2002, setting team records for attempts (106), yards (609) and rushing TDs (100) ya 105 (100) ya 100 (100) ya 10

VIKINGS OFFENSE RANKS #1 — The 2003 Vikings became the 1st squad in franchise history to finish the season with the #1 ranked offense in the NFL, averaging 393.4 yards per game and scoring an average of 26.0 points per game.

ELLER ENSHRINED — On August 8, 2004, Carl Eller was enshrined in the Pro Football Hall of Fame. Eller, the Vikings career sacks leader, was a member of the vaunted Purple People Eaters defense.

WILF FAMILY TAKES OWNERSHIP — An investmer group led by brothers Zygmunt and Mark Wilf were unanimously approved as the new owners of the Vikings by their fellow NFL owners on May 25, 2005. The Wilfs, owners of a real estate development company in New Jersey, took ownership in mid-June from former owner Red McCombs, who had owned the club since 1998. Johning the Wilfs ownership group is cousin Leonard Wilf, Reggie Fowler, David Mandelbaum and Alan Landis.

CHILDRESS TAKES THE HELM — The Vikings named Brad Childress the 7th head coach in the history of the franchise on January 6, 2006. Childress comes to the Vikings after seven seasons with the Philadelphia Eagles, spending the 2002-05 seasons as offensive coordinator. The Eagles won NFC East titles in 2001, '02, '03 and '04 and represented the NFC in Super Bowl XXIX against New England. During his tenure with the

Eagles, Childress was instrumental in the development of 5-time Pro Bowl selection QB Donovan McNabb. Childress began his coaching career at the University of Illinois from 1978-84 and tutored the Wisconsin Badgers offense from 1991-98.

VIKINGS UNVEIL NEW UNIFORMS — The franchise made the most dramatic change to its uniforms in the history of the team during the 2006 offseason. The team unveiled the new uniforms before an enthusiastic crowd at Mall of America on April 27, 2006.

VIKINGS SEND 4 LINEMEN TO PRO BOWL — The 2006 Vikings strong play along the defensive and offensive lines was recognized league-wide as C Matt Birk, G Steve Hutchinson, DT Kevin Williams and DT Pat Williams all earned Pro Bowl honors.

ROOKIE RUNS TO RECORDS — In only his 5th NFL game, rookie RB Adrian Peterson broke the team record for rushing yards in a game with 224 at Chicago (10/14/07). Three weeks later he topped that by setting the NFL single-game rushing record with 296 years vs. San Diego (11/4/07). He went on to lead he NFC in rushing with 1,341 yards, was named All-Pro, NFL Offensive Rookie of the Year, started in the Pro Bowl and took home game MVP honors.

SOLID 7 EARN PRO BOWL TRIPS — The Vikings sent 7 players to Hawaii for the Pro Bowl, the most to earn the honor since the 2000 season. The team was represented by C Matt Birk, G Steve Hutchinson, S Darren Sharper, FB Tony Richardson, DT Kevin Williams, DT Patt Williams and RB Adrian Peterson.

BLOCKBUSTER TRADE LANDS ALLEN — The Vikings struck a deal with Kanasa City to trade 2007 NFL sack leader DE Jared Allen to the club for the Vikings 1st-unul (#17) pick in the 2008 Draft, a pair of 3rd-round picks in 2008 and a swap of 6th-round choices. Allen was introduced to a boisterous crowd of fans at the Winter Park facility as part of the Vikings Draft Party days after the trade.

VIKINGS CLAIM FIRST NFC NORTH TITLE — The Vikings rattle off 9 wins in their last 12 games to capture their 1st division title since 2000 and the team's 1st NFC North Championship since the NFC Central was realigned in 2002. Minnesota also played host to a playoff game for the 1st time since 2000 and made its 1st olavolf aborarance since 2004.

PETERSON LEADS NFL IN RUSHING — Second-year RB Adrian Peterson set a team record with 1,760 yards rushing to become the 1st-ever Viking to lead the NFL in rushing. Peterson broke the 100-yard barrier 10 times during the season and became just the 5th player in NFL history to rush for more than 3,000 yards in his 1st 2 seasons (3,101).

RUSHING DEFENSE DYNASTY — The Vikings become the first defense since the 1970 merger to rank No. 1 in the NFL against the run for 3 straight years. Minnesota gave up just 76.9 yards per game to lead the league.

VIKINGS LOSE FOUNDING FATHER — One of the Vikings original stockholders and most-adamant supporters, Don McNeely passed away in March of 2009. In addition to his role in helping build the Vikings tradition, McNeely was a revered as one of Minnesota's great phillanthropists. Mokely was an ardent supporter of the arts and also donated large gifts to the Minnesota State Fair, St. John's University, the Warner Nature Center and the Como Conservatory.

McDANIEL ENSHRINED — G Randall McDaniel joined former linemate Gary Zimmerman in the Pro Football Hall of Fame on August 8, 2009. McDaniel started 12 consecutive Pro Bowls (1989-2000), started 202 consecutive games and missed only 2 games his entire career, which started when he was a 1st-Round Draft pick by the Vikins in 1988.

FAVRE SIGNS WITH VIKINGS — A long-time nemesis at quarterback for NFC North Rival Green Bay, Brett Favre signed with the Vikings on August 18, 2009.



Brett Favre signed with the Vikings as a free agent on August 18, 2009 and keyed the Vikings to a berth in the NFC Championship name in his 19th NFI season

Favre went on to have the best statistical season of his career, throwing for 4,202 yards, 33 TDs and 7 INTs with a 107.2 passer rating, while also setting the NFL record for consecutive games started, a mark formerly held by Vikings legend Jim Marshall. The magic that Favre seemed to possess against Minnesota for so many years worked in the team's favor with a 32-yard TD heave to Greg Lewis with :02 remaining in Week 3 against San Francisco to provide a 27-24 come-from-behind win.

BACK-TO-BACK DIVISION TITLES — The Vikings bolted to a 10-1 start and finished the regular season with a 12-4 mark to capture its 2nd consecutive NFC North title. It marked the first time Minnesota achieved the feat since 1977-78, a span of 32 years and also finished with a top 10 offense (5th) and defense (6th) for the first time since 1994.

HARVIN NAMED ROOKIE OF THE YEAR — Rookie WR/KR Percy Harvin burst on the scene and earned Associated Press Offensive Rookie of the Year and was also named Pro Football Weekly/PFWA Offensive Rookie of the Year and Pepsi NFL Rookie of the Year. Harvin set team records with 2,081 all-purpose yards and 2 TDs on kick returns, while sharing the NFL rookie lead with 60 receptions for 790 yards. He earned a Pro Rowl berth as a return man.

NFL-BEST 10 VIKINGS EARN PRO BOWL BERTHS —
The Vikings led the NFL and tied a team record with 10 players earning Pro Bowl honors. The unit featured 4 players who made their 1st Pro Bowl- Heath Farwell, Bryant McKinnie, Sidney Rice and Percy Harvin. They were joined by Brett Favre, Steve Hutchinson, Adrian Peterson, Jared Allen, Kevin Williams and Antoine Winfield

EIGHTH NFC CHAMPIONSHIP GAME — The Vikings traveled to New Orleans in the 8th NFC Championship game in franchise history for a chance to play in Super Bowl XLIV in South Florida. The teams played to a 28-28 tie in regulation, forcing the game into overtime where the Saints hit a 40-yard FG in the extra period to claim a 31-28 victory.

RANDLE ENSHRINED — DT John Randle was inducted into the Pro Football Hall of Fame on August 7, 2010 following a 14-year career, including 11 years as a Vikings (1990-2000). Randle started 6-straight Pro Bowls for the NFC (1993-98) and went to the Pro Bowl with the Seahawsi in 2001. He was named to NFL Team of the Decade for the 1990s and led or tied for the team lead in sacks 9 times in his 11 Vikings seasons and had 10+ sacks in 8 straight seasons from 1993-2000. Randle started 150 of the 176 games he played for the Vikings and his 114.0 sacks ranks 3rd in Vikings history and most by DT.

VIKINGS COACHING HISTORY

Years	Head Coach	Total Games	Regular Season (%)	Playoffs (%)	Overall (%)
1961-66	Norm Van Brocklin	84	29-51-4 (.369)	0-0-0 (.000)	29-51-4 (.369)
1967-83, '85	Bud Grant	281	158-96-5 (.620)	10-12-0 (.454)	168-108-5 (.607)
1984	Les Steckel	16	3-13-0 (.188)	0-0-0 (.000)	3-13-0 (.188)
1986-91	Jerry Burns	101	52-43-0 (.547)	3-3-0 (.500)	55-46-0 (.544)
1992-2001	Dennis Green	171	97-62-0 (.610)	4-8-0 (.250)	101-70-0 (.591)
2001-05	Mike Tice	67		1-1-0 (.500)	33-34-0 (.493)
2006-09	Brad Childress	67		1-2-0 (.333)	37-30-0 (.552)
Total		787	407-326-9 (.555)	19-26-0 (.422)	426-352-9 (.547)










Norm Van Brocklin

Mines ...





Dennis Green

Mike Tice

Brad Childress

Norm Van Brocklin- Named Vikings Head Coach on January 18, 1961...The former quarterback had retired from the NFL following the 1960 season after 12 professional seasons with the Los Angeles Rams (1949-57) and Philadelphia Eagles (1958-60)..."The Dutchman' led the Eagles to the NFL crown in 1960 and was the League MVP...Set an NFL record with 554 passing yards in the 1951 season opener...Threw for 23,611 yards and 173 TDs in his NFL career and played in 10 Pro Bowls...Inducted into the Pro Football Hall of Fame in 1971...Coached 84 games with the Vikings with a 29-51-4 record...Went on to coach the Atlanta Falcons from 1968-73...Born March 15, 1926, in Eagle Butte, SD...Died May 2, 1983...Attended the University of Oregon where he was an All-American.

Bud Grant- Named Vikings Head Coach on March 10, 1967...Came to Minnesota following a successful coaching career in the Canadian Football League with the Winnipeg Blue Bombers, leading the team to 4 Grey Cup championships and playing in the game 6 times...Coached the Vikings in 281 total games, retiring after the 1983 season only to be coaxed back to coach the team again in 1985 before retiring for good...Led Vikings to Super Bowl IV, VIII, IX and XI...Won 11 Central Division titles and made 12 appearances in the playoffs...Member of both the CFL and Pro Football Halls of Fame...Born May 20, 1927 in Superior, WI...Resides in Bloomington, MN...An avid outdoorsman who travels the world hunting and fishing.

Les Steckel- Named Vikings Head Coach on January 29, 1984...Coached the Vikings for the 1984 season, finishing 3-13...Served as an offensive assistant with the Vikings for 5 seasons prior to taking over head coaching duties...Came to Minnesota in 1979 after working on the San Francisco 49ers staff...Was the youngest Head Coach in the NFL in 1984 at age 38...Born July 1, 1946, in Whitehall, PA...Began his playing career at Kansas as a walk-on, playing 4 seasons for the Jayhawks as a running back...Worked for Senator Robert Kennedy's campaign as a volunteer following his 1968 graduation...Joined the Marine Corps and served as an infanty Lieutenant, seeing combat in Vietnam...Left the service in 1972 and began his coaching career at Colorado, working with the Buffaloes from 1972-76, the US Naval Academy in 1977 and the 49ers in 1978.

Jerry Burns- Named Vikings Head Coach on January 7, 1986...Served as Vikings offensive coordinator from 1968-85, guiding the team to 4 Super Bowl berths and 11 Central Division titles...Served as Vikings Head Coach 6 seasons, 1986-91...Coached the team in 101 total games, going 52-43 in the regular season and 3-3 in the playoffs...Led the Vikings to the NFC Champinoship game in 1987, carning upset wins at New Orleans and San Francisco along the way before falling to the Redskins 17-10 in Washington... Won the NFC Central in 1989...Coached in 6 Super Bowls, 4 as Vikings offensive coordinator and 2 as the Green Bay Packers' defensive backs coach in Super Bowls I and II... Played 08 for Michigan on the 1950 Rose Bowl team...Began his coaching career in 1951 at University of Hawaii...Head Coach at the University of Iowa from 1961-65...Born January 24, 1927...Resides in Eden Prairie, MN.

Dennis Green- Named Vikings Head Coach on January 10, 1992. Came to Minnesota after reviving the Stanford University football program, serving as Head Coach from 1989-91, the only Vikings Head Coach to come directly from the college ranks...Coached 171 total games in 10 seasons with the Vikings, leading the team to 4 Central Division titles and the NFC Championship game twice...Vikings made the playoffs 8 of Green's 10 seasons and the 1998 club set the NFL Single-season scoring record at 556 points, averaging 34.8 points per game. An advocate of community involvement, Green initiated Community Tuesdays, which had players active in the Twin Cities on their day off, a concept that spread to the entire National Football League...Born February 17, 1949 in Harrisburg, PA...Named NFL Coach of the Year in 1992 by the Washington Touchdown Club and in 1998 by Sports Illustrated and the Maxwell Club.

Mike Tice- Named Vikings Head Coach on January 10, 2002 after serving as the team's coach for the final regular season game of the 2001 season...Became the 1st Vikings player to go on and serve as Head Coach...Enjoyed a 14-year NFL playing career as a TE, including 1992-93, '95 with the Vikings...Played in 177 career games with Seattle, Washington and Minnesota...Originally signed by Seattle as a rockie free agent QB in 1981...Born February 2, 1959, in Bayshore, NY...Began coaching career with Minnesota Vikings as TE coach in 1996...Coached offensive line from 1997-2001 and added title of Assistant Head Coach in 2001.

Brad Childress- Named Vikings Head Coach on January 6, 2006...Led Vikings to consecutive NFC North titles in 2008-09...Won first game at helm of Vikings over Washington on Monday Night Football...Joined the Vikings after 7 seasons on the staff of the Philadelphia Eagles, working from 2002-05 as the Eagles' offensive coordinator...Helped guide Eagles to Super Bowl XXXIX...Coached at University of Wisconsin from 1991-98...Got first taste of NFL coaching with Indianapolis Colts in 1985...Started coaching career at University of Illilinois From 1978-84...Born June 27, 1956 and raised in Aurora, IL...Holds bachelor's degree in psychology from Eastern Illinois University.

VIKINGS ALL-TIME COACHING STAFFS

HEAD COACH

YEARS

Norm Van Brocklin

Walt Yowarsky, Darrel Brewster (1961-63), Harry Gilmer (1961-64), Stan West (1961-63), Tom McCormick (1963-66), Marion Campbell (1964-66), Lew Carpenter (1964-66), Jack Faulkner (1965), Jim Carr (1966).

Rud Grant 1067-

Buster Mertes, John Michels, Jim Carr (1967-68, 1978-81), Bob Hollway 1967-70, '78-83), Jerry Burns (1968-83), Neill Armstrong (1969-77), Jack Patera (1969-75), Jock Nelson (1971-78), Buddy Ryan (1976-77), Murray Warmath (1978-79), Floyd Reese (1979-83), Les Steckel (1979-83), Tom Cecchini (1980-83), Jed Hughes (1982-83).

Les Steckel

984

Tom Batta, Raymond Berry, Bud Bjornaraa, Dean Brittenham, Jerry Burns, Ross Fichtner, Bob Hollway, Bob Leahy, Buster Mertes, John Michels, Dan Radakovich, Floyd Reese, Dick Rehbein, Mike Sweatman.

ıd Grant

Tom Batta, Jerry Burns, Pete Carroll, Bob Hollway, John Michels, Floyd Reese, Dick Rehbein, Marc Trestman, Paul Wiggin.

OWN BURNS 1006

Tom Batta, John Michels, Dick Rehbein, Paul Wiggin, Pete Carroll (1986-89), Bob Hollway (1986), Monte Kiffin (1986-89, '91), Floyd Peters (1986-90), Bob Schnelker (1986-90), Marc Trestman (1986, '99-91), John Brunner (1987-91), Rollie Dotsch (1987), Jerry Brown (1988-91), Maxie Baughan (1989-91), Tom Moore (1989-91). Pennis Green, Mike Tice 1992-2001

Definis Green, white rice 1992-201], Steve Wetzel (1992-01), Tom Batta (1992-93), Jack Burns (1992-93), Brian Billick (1992-98), Tony Dungy (1992-95), Monte Kiffin (1992-94), John Michels (1992-93), Tom Moore (1992-93), Willie Shaw (1992-93), 2001), John Teerlinck (1992-94), Tyrone Willingham (1992-94), Mike Wolf (1992-94), Chris Foerster (1993-95), Carl Hargrave (1994-2001), Foge Fazio (1998-99), John Levra (1995-97), Chip Myers (1995-96), Ray Sherman (1995-97, '99), Jeff Friday (1996-89), Tom Dilvadott (1996-99), Mike Tice (1996-2001), Dave Atkins (1997-99), Wade Harman (1997-98), Hubbard Alexander (1998-99), Amorte Patterson (1998-99), Dave Atkins (1997-99), Wade Marman (1997-98), Hubbard Alexander (1998-99), Amfor Patterson (1998-99), David Patterson (1998-99), D

Mike Tice 2002-05

Charlie Baggett (2002-04), Brian Baker, Pete Bercich, Ted Cottrell (2004-05), Dean Dalton, Mark Ellis (2004-05), Jay Hayes (2002), Chuck Knox, Jr., Daryl Lawrence (2002-03), Scott Linehan (2002-04), Steve Loney, George O'Leary (2002-03), Jim Panagos, Willie Shaw (2002-03), John Tice, Steve Wetzel (2002-03), Alex Wood (2002), Randy Hanson (2003-05), Kevin Ross (2003-05), Kurtis Shultz (2004-05), Rusty Tillman (2003-05), Wes Chandler (2005), Foge Fazio (2005), Rich Olson (2005), Brian (2005), Progression (2005), Rusty Tillman (2003-05), Wes Chandler (2005), Foge Fazio (2005), Rusty Tillman (2003-05), Wes Chandler (2005), Foge Fazio (2005), Rusty Tillman (2003-05), Wes Chandler (2005), Foge Fazio (2005), Rusty Tillman (2003-05), Wes Chandler (2005), Foge Fazio (2005), Rusty Tillman (2003-05), Wes Chandler (2005), Foge Fazio (2005), Rusty Tillman (2003-05), Wes Chandler (2005), Rusty Tillman (2003-05), Wes Chandler (2005), Foge Fazio (2005), Rusty Tillman (2003-05), Wes Chandler (2005), Rusty Tillman (2003-05), Wes Chandler (2005), Rusty Tillman (2003-05), Wes Chandler (2005), Rusty Tillman (2003-05), Wes Chandler (2005), Rusty Tillman (2003-05), Wes Chandler (2005), Rusty Tillman (2003-05), Wes Chandler (2005), Rusty Tillman (2003-05), Wes Chandler (2005), Rusty Tillman (2003-05), Wes Chandler (2005), Rusty Tillman (2003-05), Wes Chandler (2005), Rusty Tillman (2003-05), Wes Chandler (2005), Rusty Tillman (2003-05), Wes Chandler (2005), Rusty Tillman (2003-05), Wes Chandler (2005), Rusty Tillman (2005-05), Wes Chandler (2005-05), Wes Chandler (2005-05), Rusty Tillman (2005-05), Wes Chandler (2005-05), Rusty Tillman (2005-05), Wes Chandler (2005-05), Rusty Tillman (2005-05), Rusty Tillman (2005-05), Rusty Tillman (2005-05), Rusty Tillman (2005-05), Rusty Tillman (2005-05), Rusty Tillman (2

Brad Childress 2006-10

Juney Barnett, Darrell Bevell, Eric Bieniemy, Brendan Daly (2006-08), Karl Dunbar, Paul Ferraro (2006-08), Ryan Ficken (2007-), Leslie Frazier (2007-), Jason Glenn (2009), Jim Huseber, Jeff Imamura, Jimmie Johnson, Tom Kanavy, Derek Mason (2007-09), Clay Matchett (2006), Pat Morris, Brian Murphy, Chad O'Shea (2006-08), Fred Pagac, Dennis Polian (2009-), Diron Reynolds (2009), Kevin Rogers, Matt Sheldon (2010), Ryan Silverfield (2008-), Kevin Stefanski, George Stewart (2007), Martin Streight, Mike Tomlin (2006), Chris White (2009-), Joe Woods, Darrell Wyatt (2006)

VIKINGS ALL-TIME ASSISTANT COACHES ROSTER

Alexander, Hubbard, 1998-99 Armstrong, Neill, 1969-77 Atkins, Dave, 1997-99 Asanovich, Mark, 1995 Baggett, Charlie, 2000-04 Baker, Brian, 2001-03 Barnett, Juney, 2006-09 Batta, Tom, 1984-93 Baughan, Maxie, 1989-91 Bercich, Pete, 2002-05 Berry, Raymond, 1984 Bevell, Darrell, 2006-09 Bieniemy, Eric, 2006-09 Billick, Brian, 1992-98 Bjornaraa, Bud, 1984 Brewster, Darrel, 1961-63 Brittenham, Dean, 1984 Brown, Jerry, 1988-91 Brunner, John, 1987-91 Burns, Jerry, 1968-85 Burns, Jack, 1992-93 Campbell, Marion, 1964-66 Carpenter, Lew, 1964-66 Carr, Jim, 1966-68; 1978-81 Carroll, Pete, 1985-89 Cecchini, Tom, 1980-83 Cotttrell, Ted, 2004-05 Dalton, Dean, 1999-2005 Daly, Brendan, 2006-08 Dotsch, Rollie, 1987 Dunbar, Karl, 2006-09 Dungy, Tony, 1992-95 Ellis, Mark, 2004-05 Faulkner, Jack, 1965 Fazio, Foge, 1995-99, 2005 Ferraro, Paul, 2006-08 Fichtner, Ross, 1984 Ficken, Ryan, 2007-09 Foerster, Chris, 1993-95 Fontes, John, 2000 Frazier, Leslie, 2007-09 Friday, Jeff, 1996-98 Gilmer, Harry, 1961-64 Glenn, Jason, 2009 Hanson, Randy, 2003-05 Hargrave, Carl, 1994-2001 Harman, Wade, 1997-98

Hayes, Jay, 2002 Hollway, Bob, 1967-70; '78-86

Hueber, Jim, 2006-09

Hughes, Jed, 1982-83 Imamura, Jeff, 2006-09 Johnson, Jimmie, 2006-09 Kanavy, Tom, 2006-09 Kasper, John, 1999 Kiffin, Monte, 1986-89; '91-94 Knox, Jr., Chuck, 2000-05 Lawrence, Daryl, 2000-03 Leahy, Bob, 1984 Levra, John, 1995-97 Lewis, Sherman, 2000-01 Linehan, Scott, 2002-04 Loney, Steve, 2002-05 Mason, Derek, 2007-09 Matchett, Clay, 2006 McCormick, Tom, 1963-66 Mertes, Buster, 1967-84 Michels, John, 1967-93 Moore, Tom, 1989-93 Morris, Pat, 2006-09 Murphy, Brian, 2006-09 Myers, Chip, 1995-98 Nelson, Jocko, 1971-78 O'Leary, George, 2002-03 O'Shea, Chad, 2006-08 Olivadotti, Tom, 1996-99 Olson, Rich, 2005 Pagac, Fred, 2006-09 Panagos, Jim, 2002-05 Patera, Jack, 1969-75

Patterson, Andre, 1998-99
Peters, Floyd, 1986-90
Radakovich, Dan, 1984
Reese, Floyd, 1979-85
Rehbein, Dick, 1984-91
Reynolds, Diron, 2009
Rhome, Jerry, 1994, 2005
Rogers, Kevin, 2006-09
Ross, Kevin, 2003-05
Rowen, Keith, 1994-96
Ryan, Buddy, 1976-77
Schnelker, Bob, 1986-90
Shutz, Kurtis, 2004-05
Shaw, Willie, 1992-93; 01-02
Sherman, Ray, 1995-97; '99
Silverfield, Ryan, 2008-09
Solomon, Richard, 1992-2001
Steckel, Les, 1979-83
Stefanski, Kevin, 2006-09
Streight, Martin, 2006-09
Streight, Martin, 2006-09
Streight, Martin, 2006-09
Streight, Martin, 2006-09

Teerlinck, John, 1992-94
Thomas, Emmitt, 2000-01
Tice, John, 1999-2005
Tice, Mike, 1996-2001
Tilliman, Rusty, 2003-05
Tomlin, Mike, 2006
Trestman, Marc, 1985-86, 89-91
von Appen, Fred, 2000
Walters, Trent, 1994-2001
Warmath, Murray, 1978-79
White, Chris, 2009
West, Stan, 1961-63
Wetzel, Steve, 1992-2003
Wiggin, Paul, 1985-91
Willingham, Tyrone, 1992-94
Wood, Alex, 1999-2002
Woods, Joe, 2006-09
Wyatt, Darrell, 2006
Yowarsky, Walt, 1961-66
Zauner, Gary, 1994-2001

wealinaii, i	IIKE, 1904	·
LONGES	T TENURED	VIKINGS COACHES
Years	Coach	VIKINGS CUACHES Position
		OL, RBs
24	Jerry Burns	Offensive Coordinator, Head Coach
		RBs
17	Bud Grant	Head Coach
14	Rob Hollway	Defensive Coordinator



The 1976 Minnesota Vikings coaching staff: John Michels, Jerry Burns, Buster Mertes, Bud Grant, Buddy Rvan, Neill Armstrong, Jocko Nelson.

VIKINGS RESULTS YEAR-BY-YEAR

OVERTIME 17-19-2

AL	L-III	٧L	RECURD: REGULAR S	EAS
196	1			
Hea	d Co	ach	: Norm Van Brocklin	
Pres	seaso	n (C	1-5)	
8/5	L	13	Dallas at Sioux Falls (4,954)	38
8/18	L	3	at Baltimore Colts (10,203)	13
8/26	L	10	San Fran. at Portland (27,044)	14
9/2	L	7	Chicago at Cedar Rapids (12,500)	30
9/10	L	17	L.A. Rams (27,982)	21
			son (3-11)	
Finis	sh: 71	h in	NFL Western Conference	
9/17	W	37	Chicago (32,236)	13
9/24	L	7	at Dallas (12,992)	21
10/1	L	33	at Baltimore Colts (54,259)	34
10/8		0	Dallas (33,070)	28
10/15		24		38
10/22	2 L	7		33
10/29	9 L	10	at Green Bay (Milw.) (44,112)	28
11/5	L	17	at L.A. Rams (38,594)	31
11/12	2 W		Baltimore Colts (38,010)	20
11/19		10	Detroit (32,296)	37
11/26	3 L	28	at San Francisco (43,905)	38
12/3	W	42	L.A. Rams (30,068)	21
12/10		7	at Detroit (42,655)	13
12/17		35	at Chicago (34,539)	52
	2	85		407

1962

1902				
Head	Co	ach	: Norm Van Brocklin	
Prese	aso	n (2	?-3)	
8/11	L	24	San Francisco at Seattle (22,500)	30
8/18	L	24	L.A. Rams at Portland (23,544)	33
8/25	L	21	St. L Cards at MplsParade (15,500	24
9/2	W	24		13
9/8	W	45	Dallas at Atlanta (12,500)	26
			son (2-11-1)	
	1: 61	th ir	n NFL Western Conference	
9/16	L	7	at Green Bay (38,669)	34
9/23			Baltimore Colts (30,787)	34
9/30	L	7	at San Francisco (38,407)	21
10/7	L	0	Chicago (33,141)	13
10/14	L	21		48
10/21	W	38	at L.A. Rams (33,071)	14
10/28	W	31	Philadelphia (30,071)	21
11/4	L	31	at Pittsburgh (14,642)	39
11/11	L	30	at Chicago (46,984)	31
11/18		6	Detroit (31,257)	17
11/25		24	L.A. Rams (26,728)	24
12/2		12		35
12/9		23		37
12/16		17	at Baltimore Colts (53,645)	42
	2	254		410

1963

Load	Coach.	Morm	Van	Brocklin
псаи	Guagii.	NUITII	vali	DIUGKIIII
Proco	acon (A.	.1)		

aso	N (4	3-7)	
			28
W	27	at L.A. Rams (42,966)	3
W	17	N.Y. Giants (29,815)	16
L	27	Philadelphia at Hershey, PA (15,861)	34
W	35	at St. Louis (30,842)	0
ar S	Sea	son (5-8-1)	
i: Ti	ied	4th in NFL Western Conf.	
W	24	at San Francisco (30,781)	20
L	7	Chicago (33,923)	28
W	45	San Francisco (28,567)	14
L	14	St. Louis Cards (30,220)	56
L	28	Green Bay (42,567)	37
L	24	at L.A. Rams (30,555)	27
L	10	at Detroit (44,509)	28
W	21	L.A. Rams (33,567)	13
L	7	at Green Bay (42,327)	28
L	34	Baltimore Colts (33,136)	37
W	34	Detroit (28,763)	31
Τ	17	at Chicago (47,249)	17
L	10	at Baltimore Colts (54,122)	41
W	34	at Philadelphia (54,403)	13
3	809		390
	W W L W L W L L L W T L W	W 43 W 27 W 17 L 27 W 35 Par Sea W 24 L 7 W 45 L 14 L 28 L 24 L 10 W 21 L 7 L 34 W 34 T 17 L 34 T 17 T 10	W 27 at L A. Rams (42.966) W 17 N.Y. Giants (29.815) L 27 Philadelphia at Hershey, PA (15.861) W 35 at St. Louis (30.842) ara Season (5-8-1) I: Tied 4th in NFL Western Conf. W 24 at San Francisco (30.781) L 7 Chicago (33.923) W 45 San Francisco (28.567) L 14 St. Louis (20.567) L 14 St. Louis (20.567) L 28 Green Bay (42.567) L 24 at LA. Rams (33.567) V 21 LA. Rams (33.567) T 7 at Green Bay (42.327) L 34 Baltimore Colts (33.136) W 35 Detroit (28.763) T 17 at Chicago (47.249) L 10 at Baltimore Colts (54.122) W 34 Petroit (28.763)

1964

Head Coach: Norm Van Brocklin

Prese	Preseason (5-0)					
8/8	W 21	N.Y. Giants (31,581)	7			
8/15	W 24	St. L Cards at Atlanta (9,500)	10			
8/22	W 24	San Fran. at Salt Lake (20,207)	21			
8/29	W 34	at L.A. Rams (39,938)	23			
9/5	W 21	Philadelphia at Hershey (9,212)	20			
Regular Season (8-5-1)						
Finis	h: Tied .	2nd in NFL Western Conf.				
9/13	W 34	Baltimore Colts (35,563)	24			

)	N 407	-3	26-	9 / POST SEASON 19-	26 / 0
١	9/20	L	28		34
	9/27	L	13	at L.A. Rams (50,009)	22
	10/4		24		23
	10/11		20	Detroit (40,840)	24
	10/18	W	30	Pittsburgh (39,873)	10
	10/25		27	at San Francisco (31,845)	22
	11/1	L		Green Bay (44,278)	42
	11/8	VV	24	San Francisco (40,408)	7 17
	11/15	L	23	at Baltimore Colts (60,213) at Detroit (48,291)	23
	11/15 11/22 11/29	14/	23	L.A. Rams (31,677)	13
	12/6	VV VA/	30	at N.Y. Giants (62,802)	21
	12/13		41	at Chicago (46,486)	14
	12/13		355	at Gilicago (40,400)	296
		٠	,,,,		230
	1965				
				: Norm Van Brocklin	
	Prese 8/14				21
	8/20	VV VA/	31	Philadelphia (43,125)	21
	8/28	1/1	20	Washington at Charlotte, NC	16
	0/20	VV	20	(20,426)	10
	9/3		57		17
	9/11		24		9
				son (7-7)	
				5th in NFL Western Conf.	
	9/19				35
	9/26 10/3	L	29 38	Detroit (46,826)	31 35
	10/3		40		14
	10/17	1		Chicago (47,426)	45
	10/17	W		at San Francisco (42,680)	41
	10/24	w	27	at Cleveland (83,505)	17
	11/7		24	L.A. Rams (47,426)	13
	11/14	1	21	Baltimore Colts (47,426)	41
		Ĺ	13		38
	11/21 11/28		24		45
	12/5	L			24
	12/12				7
	12/19		24	at Chicago (46,604)	17
			202		102

1066

10/30

11/6 W 20

Head	Coach:	Norm	Van	Brocklin
Praca	aenn /2.	1-1)		

383

LICSC	asu	" ()-1-1)				
8/6	Τ	6	Detroit at New Orleans (38,500)				
8/13	W	35	Pittsburgh at Portland (21,228)				
8/20	W	24	L.A. Rams (40,270)				
8/26	W	30	Washington at Clev. (83,414)				
9/2	L	24	at Dallas (58,316)				
Regul	Regular Season (4-9-1)						
Finish	: T	ied	6th in NFL Western Conf.				
9/11	Τ	20	at San Francisco (29,312)				
9/18	L	23	Baltimore Colts (47,426)				
9/25	L	17	at Dallas (64,116)				
10/2	L	10	Chicago (47,426)				
10/16	W	35	L.A. Rams (47,426)				
10/23	L	17	at Baltimore Colts (60,238)				

W 28 San Francisco (45.077)

at Green Bay (50,861) L 31 Detroit (43,939)

11/20	L 6	at L.A. Rams (38,775)				
11/27	L 16	Green Bay (47,426)				
12/4	L 13	Atlanta (37,117)				
12/11	W 28	at Detroit (43,022)				
12/18	L 28	at Chicago (45,191)				
292						

Head Coach: Bud Grant Preseason (2-3) 8/12 W 34 Philadelphia at Tulsa (24,500) 8/18 9 at Denver (31,850) 3 N.Y. Giants at New Haven (43,584) 21

9/2	W	16	Atlanta at Cleveland (84,236)	3					
9/10	L	14	Cleveland (40,012)	42					
Regular Season (3-8-3)									
Finish	: 4	th in	n NFL Central						
9/17	L	21	San Francisco (39,638)	27					
9/22	L	3	at L.A. Rams (52,255)	39					
10/1	L	7	Chicago (44,868)	17					
10/8	L	24	St. Louis Cards (40,017)	34					
10/15	W	10	at Green Bay (Milw.) (49,601)	7					
10/22	Τ	20	Baltimore Colts (47,693)	20					
10/29	L	20	at Atlanta (52,859)	21					
11/5	W	27	N.Y. Giants (44,960)	24					
11/12	Τ	10	Detroit (40,032)	10					
11/19	L	10	at Cleveland (68,431)	14					
11/26	W	41	at Pittsburgh (23,773)	27					
12/3	L	27	Green Bay (47,693)	30					
12/10	Τ	10	at Chicago (40,110)	10					

12/17 1968

403

10 27

28

20

3 17

16

41 304 12/15

1300	1300					
Head Coach: Bud Grant						
Presi	easo	n (3	3-2)			
8/10	L	1Ò	Kánsas City (45,228)	13		
8/17	W	39	at Denver (20,901)	16		
8/24	W	52	Philadelphia (41,229)	10		
9/1	L	28	at St. Louis Cards (25,233)	31		
9/6	W	20	New Orleans	17		
			at Shreveport, LA (23,000)			
Requ	lar S	Sea.	son (8-6)			
			Cantral Champiana			

L 3 at Detroit (44,874)

rinisi	I: N	ГL	Central Champions	
9/14	W	47	' Atlanta (45,563)	7
9/22	W	26	at Green Bay (Milw.) (49,346)	13
9/29	L	17	Chicago (47,644)	27
10/6	W	24	Detroit (44,289)	10
10/13	L	17	at New Orleans (71,105)	20
10/20	L	7	Dallas (47,644)	20
10/27	L	24	at Chicago (46,562)	26
11/3	W	27	Washington (47,644)	14
11/10	W	14	Green Bay (47,644)	10
11/17	W	13	at Detroit (48,654)	6
11/24	L	ç	at Baltimore Colts (60,238)	21
12/1	L	3	L.A. Rams (47,644)	31
12/8	W	30	at San Francisco (29.049)	20

282 Western Conference Championship (Memorial Stadium, Baltimore, MD) 12/22 L 14 Baltimore Colts (60,238)

W 24 at Philadelphia (54,530)

17

242

24

17

(Orange Bowl, Miami, FL)	
1/5/69 L 13 Dallas (22,961)*	
*Statistics from game do not count.	



The Vikings went 87-24-1 and played in 4 Super Bowls in in the 8-season span from 1969-76.



The 1969 Vikings' picked off 30 passes and were, led by Paul Krause, Ed Sharockman, Karl Kassulke, and Earsall Mackbee.

1303				
Head	Co	ach	: Bud Grant	
Presea				
8/2			Miami at Tampa (37,219)	10
8/9		26		6
8/23		41		13
8/30	L	21		24
9/6	W	28	N.Y. Giants (47,900)	27
9/13		23	Cleveland at Akron (28,561)	16
Reaul	ar S	Sea	son (12-2)	
			Central Champions	
9/21		23	at N.Y. Giants (62,900)	24
9/28	W		Baltimore Colts (47,900)	14
		19	Green Bay at U. of MN (60,740)	7
10/12			at Chicago (45,757)	0
10/19		27	at St. Louis Cards (49,430)	10
		24	Detroit (47,900)	10
11/2	W	31	Chicago (47,900)	14
11/9	W	51	Cleveland (47,900)	3
11/16	W	9	at Green Bay (Milw.) (48,321)	7
11/23		52	Pittsburgh (47,202)	14
11/27		27	at Detroit (57,906)	0
12/7		20	at L.A. Rams (80,430)	13
12/14		10	San Francisco (43,028)	7
12/21		3	at Atlanta (52,872)	10
	3	379		133
Weste	rn	Con	ference Championship	
(Metro)	ooli	tan (Stadium, Bloomington, MN)	
12/27	W	23	L.A. Rams (47,900)	20
NFL C	har	npio	onship	
			Stadium, Bloomington, MN)	
1/4/70	W	27	Cleveland (47,900)	7
Super				
			um, New Orleans, LA)	
1/11/70	L	7	Kansas City (80,562)	23
4070				
1970				

	Head Coach: Bud Grant Preseason (4-2)						
Prese							
8/8	L	13	New Orleans at Canton (17,932)	14			
8/15	L	13	Pittsburgh (45,591)	20			
8/22	W	14		7			
8/30	W	52	N.Y. Jets (47,900)	21			
9/5	W	24	at Cleveland (83,043)	21			
9/11	W	31	at Chicago (46,630)	30			
Regul	ar S	Sea.	son (12-2)				
Finish	: N	FC	Central Champions				
9/20	W	27	Kansas City (47,900)	10			
9/27	W	26	New Orleans (47,900)	0			
10/4	L	10	at Green Bay (Milw.) (47,967)	13			
10/11	W	24	at Chicago (45,485)	0			
10/18	W	54	Dallas (47,900)	13			
10/26	W	13	L.A. Rams (47,900)	3			
11/1	W	30	at Detroit (58,210)	17			
11/8	W	19	at Washington (50,415)	10			
11/15	W	24	Detroit (47,900)	20			
11/22	W	10	Green Bay (47,900)	3			
11/29	L	10	at N.Y. Jets (62,333)	20			
12/5	W	16	Chicago (47,900)	13			
12/13	W	35	at Boston (37,819)	14			
12/20	W	37	at Atlanta (57,992)	7			
	3	335		143			
NFC D)ivi:	sion	al Playoffs				
(Metro	poli	tan (Stadium, Bloomington, MN)				
12/27	L	14	San Francisco (46,050)	17			

1971

Head Coach: Bud Grant Preseason (4-2)							
Prese	aso	IN (4	1-2)				
8/8	L	10	New England at U of M (31,813)	1			

8/14	14/ 04	at Can Diago (40 007)	7
8/14	W 34	at San Diego (49,267) Chicago (47,900) at Pittsburgh (46,276)	. 7
8/21	W 34	Chicago (47,900)	14
8/28	W 26	at Pittsburgh (46,276)	21
9/4	L 7	at Denver (43,000)	14
9/11	L 7 W 24	at Denver (43,000) Miami (47,900)	0
Reaula	ar Sea	son (11-3) Central Champions	
Finish	: NFC	Central Champions	
9/20	W 16	at Detroit (54,418) Chicago (47,900) Buffalo (47,900)	13
0/26	W 16 L 17	Chicago (47 000)	20
9/26 10/3	L 17 W 19	Duffelo (47,000)	
10/3	W 19	Bullalo (47,900)	0
10/10	W 13	at Philadelphia (65,258)	0
10/17	W 24	at Green Bay (56,263)	13 3
10/25	W 10 W 17	at Philadelphia (65,258) at Green Bay (56,263) Baltimore Colts (49,784)	
			10
11/7	L 9	San Francisco (49.784)	13
11/14	W 3	Green Ray (49 784)	0
11/14 11/21	W 23	San Francisco (49,784) Green Bay (49,784) at New Orleans (83,130)	10
11/21	W 24	Atlanta (40.704)	7
11/28	VV 24	Atlanta (49,784)	
12/5	L 14 W 29	at San Diego (54,505) Detroit (49,784) at Chicago (55,049)	30
12/11	W 29	Detroit (49,784)	10
12/19	W 27	at Chicago (55,049)	10
	245		139
NFC D	ivision	al Playoffs	
(Metror	olitan (Stadium, Bloomington, MN)	
12/25	L 12	Dallas (49,100)	20
ILILO	- 12	Dallas (40,100)	20
1972			
Head	Coach	: Bud Grant	
Presea	ason (3	3-2)	
8/12	W 24	Sán Diego (47,900)	13
8/18			21
0/00	W OU		17
8/26 9/4	W 20	Houston (47 000)	14
0/4	W 20	at Buffalo (41,006) at Cleveland (70,583) Houston (47,900) at Miami (74,298)	21
9/10	L 19	at Miami (74,298)	21
Kegula	ar Sea.	son (7-7)	
Finish	: 3rd ii	n NFC Central	
9/18	L 21	Washington (47,900)	24
9/24	W 34	at Detroit (54,418)	10
10/1	L 14	Miami (47,900)	16
10/8	L 17	St. Louis Cards (49,784)	19
10/15	W 23	at Denver (51 656)	20
10/23	1 10	at Geverant (7,90s) Houston (47,90f) at Miami (74,298) Son (7-7) In NFC Central Washington (47,900) at Detroit (54,418) Miami (47,900) at Denver (51,656) at Chicago (55,701) at Green Bay (56,626) New Orleans (49,784) Detroit (49,784)	13
10/20	W 27	at Groon Pay (56.262)	13
11/23	W 21	Now Orleans (40 794)	6
11/0	W 31	New Officials (49,704)	
11/12	W Ib	Detroit (49,784)	14
11/19	W 45	at L.A. Rams (77,982)	41
11/26	L 10	at Pittsburgh (50,348)	23 10
12/3	W 23	Chicago (49,784)	10
12/10	L 7	Green Bay (49.784)	23
12/16	I 17	at San Francisco (61,214)	20
	301	at 0aii 11aii0i000 (01,211)	252
	001	al Blaim (47,900) St. Louis Cards (49,784) at Denver (51,656) at Chicago (55,701) at Green Bay (56,263) New Orleans (49,784) Detroit (49,784) at L.A. Rams (77,982) at Pittsburgh (50,348) Chicago (49,784) at San Francisco (61,214)	LUL
1973			
Head	Coach	: Bud Grant	
Presea	ason (S	5-0)	
8/11	W In	: Bud Grant 5-0) Pittsburgh (46,619) at Kansas City (72,676) at Oakland (57,515) Miami (46,619) at San Diego (42,007) son (12-2)	6
8/18	W 13	at Kansas City (72 676)	10
8/25 8/31 9/8	W 34	at Nakland (57 515)	10
0/23	W 00	Missei (40 C10)	17
0/01	W 20	Wildill (40,019)	16
9/8	W 24	at San Diego (42,007)	10
Kegula	ar Sea	SUN (12-2)	
rınish	: NFC I	ventral Unampions	
9/16	W 24	Uakland (46,619)	16
9/23	W 22	at Chicago (55,701)	13 3
9/30	W 11	Green Bay (48,503)	3
10/7	W 23	at Detroit (54,418)	9
10/14	W 17	at San Francisco (59.359)	13
10/21	W 28	at San Diego (42,007) son (12-2) Central Champions Oakland (46,619) at Chicago (55,701) Green Bay (48,503) at Detroit (44,418) at San Francisco (59,359) Philadelphia (48,503) LA. Rams (48,503) Cleveland (48,503) Detroit (48,503)	21
10/28	W 10	L.A. Rams (48 503)	9
11/4	W 26	Cleveland (48 503)	3
11/11	** 70	Detroit (48 502)	3 7
	W Jo		
	W 28	at Atlanta (50.950)	
11/19	W 28 L 14	at Atlanta (50,850)	20
11/25	L 14 W 31	at Atlanta (50,850) Chicago (48,503)	13
11/25	L 14 W 31	at Atlanta (50,850) Chicago (48,503)	13
11/25 12/2 12/8	L 14 W 31	at Atlanta (50,850) Chicago (48,503)	13
11/25	L 14 W 31 L 0 W 31 W 31	at Atlanta (50,850) Chicago (48,503) at Cincinnati (59,580) at Green Bay (56,267) at N.Y. Giants (New Haven) (70	13 27 7 1,041) 7
11/25 12/2 12/8 12/16	L 14 W 31 L 0 W 31 W 31 296	at Atlanta (50,850) Chicago (48,503) at Cincinnati (59,580) at Green Bay (56,267) at N.Y. Giants (New Haven) (70	13
11/25 12/2 12/8 12/16	L 14 W 31 L 0 W 31 W 31 296 ivision	at Atlanta (50,850) Chicago (48,503) at Cincinnati (59,580) at Green Bay (56,267) at N.Y. Giants (New Haven) (70	13 27 7 1,041) 7
11/25 12/2 12/8 12/16	L 14 W 31 L 0 W 31 W 31 296 ivision	at Atlanta (50,850) Chicago (48,503) at Cincinnati (59,580) at Green Bay (56,267) at N.Y. Giants (New Haven) (70	13 27 7 1,041) 7 168
11/25 12/2 12/8 12/16 NFC D (Metrop	L 14 W 31 L 0 W 31 W 31 296 ivision oolitan 5	at Atlanta (50,850) Chicago (48,503) at Cincinnati (59,580) at Green Bay (56,267) at N.Y. Giants (New Haven) (70 tal Playoffs Stadium, Bloomington, MN) Washinnton (46,409)	13 27 7 1,041) 7
11/25 12/2 12/8 12/16 NFC D (Metrop 12/22	L 14 W 31 L 0 W 31 W 31 296 ivision Oolitan 9	at Atlanta (50,850) Chicago (48,503) at Cincinnati (59,580) at Green Bay (56,267) at N.Y. Giants (New Haven) (70 at Playoffs Stadium, Bloomington, MN) Washington (46,409)	13 27 7 1,041) 7 168
11/25 12/2 12/8 12/16 NFC D (Metrop 12/22	L 14 W 31 L 0 W 31 W 31 296 ivision Oolitan 9	at Atlanta (50,850) Chicago (48,503) at Cincinnati (59,580) at Green Bay (56,267) at N.Y. Giants (New Haven) (70 at Playoffs Stadium, Bloomington, MN) Washington (46,409)	13 27 7 1,041) 7 168
11/25 12/2 12/8 12/16 NFC D (Metrop 12/22	L 14 W 31 L 0 W 31 W 31 296 ivision Oolitan 9	at Atlanta (50,850) Chicago (48,503) at Cincinnati (59,580) at Green Bay (56,267) at N.Y. Giants (New Haven) (70 at Playoffs Stadium, Bloomington, MN) Washington (46,409)	13 27 7 1,041) 7 168
11/25 12/2 12/8 12/16 NFC D (Metrop 12/22	L 14 W 31 L 0 W 31 W 31 296 ivision Oolitan 9	at Atlanta (50,850) Chicago (48,503) at Cincinnati (59,580) at Green Bay (56,267) at N.Y. Giants (New Haven) (70 at Playoffs Stadium, Bloomington, MN) Washington (46,409)	13 27 7 1,041) 7 168
11/25 12/2 12/8 12/16 NFC D (Metrop 12/22	L 14 W 31 L 0 W 31 W 31 296 ivision Oolitan 9	at Atlanta (50,850) Chicago (48,503) at Cincinnati (59,580) at Green Bay (56,267) at N.Y. Giants (New Haven) (70 atal Playoffs Stadium, Bloomington, MN) Washington (46,409)	13 27 7 1,041) 7 168
11/25 12/2 12/8 12/16 NFC D (Metrop 12/22	L 14 W 31 L 0 W 31 W 31 296 ivision Oolitan 9	at Atlanta (50,850) Chicago (48,503) at Cincinnati (59,580) at Green Bay (56,267) at N.Y. Giants (New Haven) (70 atal Playoffs Stadium, Bloomington, MN) Washington (46,409)	13 27 7 1,041) 7 168
11/25 12/2 12/8 12/16 NFC D (Metrop 12/22	L 14 W 31 L 0 W 31 W 31 296 ivision Oolitan 9	at Atlanta (50,850) Chicago (48,503) at Cincinnati (59,580) at Green Bay (56,267) at N.Y. Giants (New Haven) (70 tal Playoffs Stadium, Bloomington, MN) Washinnton (46,409)	13 27 7 1,041) 7 168

8/31			
	W 14	at St. Louis Cards (42,544)	10
9/7 Pogul	W 42	San Diego (46,553) son (10-4)	0
Finish	: NFC	Central Champions	
9/15 9/22	W 32 W 7	at Green Bay (56,312)	17
9/29	W 11	at Detroit (49,703) Chicago (46,619)	6 7
10/6 10/13	W 23 W 51	at Dallas (60,817)	21 10
10/13	L 16	Houston (48,490) Detroit (48,501)	20
10/27	L 14	New England (48,497)	17
11/3 11/11	W 17 W 28	at Chicago (55,753) at St. Louis Cards (51,392)	0 24
11/17	L 7	Green Bay (48,480)	19
11/24 12/1	L 17 W 29	at L.A. Rams (90,266) New Orleans (48,456)	20 9
12/7	W 23	Atlanta (48,480)	10
12/14	W 35 310	at Kansas City (72,474)	15 195
	Division	al Playoffs	130
(Metro 12/21		Stadium, Bloomington, MN) St. Louis Cards (44,626)	14
		onship Game	14
		Stadium, Bloomington, MN)	10
12/29 Super	W 14 Bowl I	L.A. Rams (47,404) X	10
(Tulan	e Stadi	um, New Orleans, LA)	10
1/12/75) L O	Pittsburgh (80,997)	16
1975			
		: Bud Grant	
8/9	ason (2 L 15	N.Y. Jets at Phoenix (51,323)	20
8/17 8/23	L 10 W 16	at New England (40,218)	36 13
9/1	W 20	at Dallas (45,395) Miami (47,653)	7
9/6	L 6	St. Louis Cards (46,975)	13 14
9/13 Reaul	⊺ 14 ar Sea:	at San Diego (31,642) son (12-2)	14
Finish	: NFC	Central Champions	47
9/21 9/28	W 27 W 42	San Francisco (48,418) at Cleveland (65,419)	17 10
10/5	W 28	Chicago (48,446)	3
10/12 10/19	W 29 W 25	N.Y. Jets (48,444) Detroit (48,446)	21 19
10/27	W 13	at Chicago (56,302)	9
11/2 11/9	W 28 W 38	at Green Bay (55,279) Atlanta (48,446)	17 0
11/16	W 20	at New Orleans (60,214)	7
11/23	W 28 L 30	San Diego (48,443)	13
11/30 12/7	L 30 W 24	at Washington (54,311) Green Bay (48,446) at Detroit (78,990)	31 3
		at Datasit (70 000)	
12/14	L 10	at Detroit (78,990)	17
12/14 12/20	W 35 377	at Buffalo (73,391)	17 13 180
12/14 12/20 NFC D	W 35 377 Division	at Buffalo (73,391) al Playoffs	13
12/14 12/20 NFC D	W 35 377 Division politan	at Buffalo (73,391)	13
12/14 12/20 NFC E (Metro 12/28	W 35 377 Division politan	at Buffalo (73,391) (al Playoffs Stadium, Bloomington, MN)	13 180
12/14 12/20 NFC E (Metro 12/28	W 35 377 Division politan S L 14	at Buffalo (73,391) Ial Playoffs Stadium, Bloomington, MN) Dallas (46,425)	13 180
12/14 12/20 NFC C (Metro 12/28 1976 Head	W 35 377 Division politan 9 L 14	at Buffalo (73,391) al Playoffs Stadium, Bloomington, MN) Dallas (46,425) : Bud Grant	13 180
12/14 12/20 NFC C (Metro 12/28 1976 Head	W 35 377 Division politan 9 L 14	at Buffalo (73,391) al Playoffs Stadium, Bloomington, MN) Dallas (46,425) : Bud Grant	13 180 17
12/14 12/20 NFC C (Metro 12/28 1976 Head	W 35 377 Division politan 5 L 14 Coach ason (3 L 3 W 13 L 7	at Buffalo (73,391) lal Playoffs Stadium, Bloomington, MN) Dallas (46,425) E Bud Grant 3-3, at Miami (39,939) at Kansas City (32,851)	13 180 17 16 10 31
12/14 12/20 NFC I (Metro 12/28 1976 Head Prese 7/31 8/7 8/16 8/22	W 35 377 Division politan 5 L 14 Coach ason (3 L 3 W 13 L 7 W 23	at Buffalo (73,391) lal Playoffs Stadium, Bloomington, MN) Dallas (46,425) EBud Grant 3-3) at Miami (39,939) at Kansas City (32,851) at Cleveland (44,336) Cincinnati (44,784)	13 180 17 16 10 31 17
12/14 12/20 NFC I (Metro 12/28 1976 Head Prese 7/31 8/7 8/16 8/22	W 35 377 Division politan 5 L 14 Coach ason (3 L 3 W 13 L 7 W 23	at Buffalo (73,391) lal Playoffs Stadium, Bloomington, MN) Dallas (46,425) EBud Grant 3-3) at Miami (39,939) at Kansas City (32,851) at Cleveland (44,336) Cincinnati (44,784)	13 180 17 16 10 31
12/14 12/20 NFC I (Metro 12/28 1976 Head Prese 7/31 8/7 8/16 8/22	W 35 377 Division politan 5 L 14 Coach ason (3 L 3 W 13 L 7 W 23	at Buffalo (73,391) lal Playoffs Stadium, Bloomington, MN) Dallas (46,425) EBud Grant 3-3) at Miami (39,939) at Kansas City (32,851) at Cleveland (44,336) Cincinnati (44,784)	13 180 17 16 10 31 17 16
12/14 12/20 NFC E (Metro 12/28 1976 Head Prese 7/31 8/7 8/16 8/22 8/28 9/5 Regul Finish 9/12	W 35 377 Division politan S L 14 Coach ason (3 L 3 W 13 L 7 W 23 W 20 L 17 ar Sea:	at Buffalo (73,391) tal Playoffs Stadium, Bloomington, MN) Dallas (46,425) E Bud Grant 3-3) at Miami (39,939) at Kansas City (32,851) at Cleveland (44,336) Cincinnati (43,784) Philadelphia (46,512) at Denver (52,129) son (11-2-1) Central Champions	13 180 17 16 10 31 17 16 30
12/14 12/20 NFC II (Metro 12/28 1976 Head Prese 7/31 8/7 8/16 8/22 8/28 9/5 Regul Finish 9/12 9/19	V 35 377 377 377 377 377 377 377 3	at Buffalo (73,391) al Playoffs Stadium, Bloomington, MN) Dallas (46,425) : Bud Grant 7-3) at Miami (39,939) at Kansas City (32,851) at Cleveland (44,336) Cincinnati (43,784) Philadelphia (46,512) at Denver (52,129) son (11-2-1) Central Champions at New Orleans (58,156) LA Rams (47,310) (OT)	13 180 17 16 10 31 17 16 30 9
12/14 12/20 NFC E (Metro 12/28 1976 Head Prese 7/31 8/7 8/16 8/28 9/5 Regul Finish 9/12 9/19 9/12 9/19 9/26 10/4	W 35 377 377 377 377 377 377 377 3	at Buffalo (73,391) lal Playoffs Stadium, Bloomington, MN) Dallas (46,425) EBud Grant 3-3) at Miami (39,939) at Kansas City (32,851) at Cleveland (44,336) Cincinnati (43,784) Philadelphia (46,512) at Denver (52,129) son (11-2-1) Central Champions at New Orleans (58,156) L.A. Rams (47,310) (0T) at Detroit (77,292)	13 180 17 16 10 31 17 16 30 9 10 9 6
12/14 12/20 NFC E (Metro 12/28 1976 Head Prese 7/31 8/7 8/16 8/22 8/28 9/5 Regult Finish 9/12 9/19 9/26 10/4 10/10	W 35 377 Division politan (L 14 Coach ason (3 L 3 W 13 L 7 W 23 W 20 L 17 ar Sea.: NFC (W 40 T 10 W 10 W 10 W 10 W 10 W 10 W 20	at Buffalo (73,391) tal Playoffs Stadium, Bloomington, MN) Dallas (46,425) Ebud Grant 3-3) at Miami (39,939) at Kansas City (32,851) at Cleveland (44,336) Cincinnati (43,784) Philadelphia (46,512) at Denver (52,129) son (11-2-1) Central Champions at New Orleans (58,156) L.A. Rams (47,310) (07) at Detroit (77,292) Pittsburgh (47,809) Chicago (47,948)	13 180 17 16 10 31 17 16 30 9 10 9 6 19
12/14 12/20 NFC E (Metro 12/28 1976 Head Prese 7/31 8/7 8/16 8/28 9/5 Regul Finish 9/12 9/19 9/12 9/19 9/26 10/4	W 35 377 377 377 377 377 377 377 3	at Buffalo (73,391) tal Playoffs Stadium, Bloomington, MN) Dallas (46,425) : Bud Grant 7-3 : Bud Grant 7-3 at Miami (39,939) at Kansas City (32,851) at Cleveland (44,336) Cincinnati (43,784) Philadelphia (46,512) at Denver (52,129) son (11-2-1) central Champions at New Orleans (58,156) LA Rams (47,310) (0T) at Detroit (77,292) Pittsburgh (47,809) Chicago (47,948) N.Y. Giants (47,156) N.Y. Giants (47,156)	13 180 17 16 10 31 17 16 30 9 10 9 6
12/14 12/20 NFC E (Metro 12/28 1976 Head Prese 8/7 8/16 8/28 9/5 Regull 9/19 9/26 10/4 10/10 10/17 10/24 10/31	W 35 377 377 377 377 377 4 14 Coach 4 2 3 4 2 4 4 2 4 4 2 4 4	at Buffalo (73,391) tal Playoffs Stadium, Bloomington, MN) Dallas (46,425) : Bud Grant 7-3 : Bud Grant 7-3 at Miami (39,939) at Kansas City (32,851) at Cleveland (44,336) Cincinnati (43,784) Philadelphia (46,512) at Denver (52,129) son (11-2-1) central Champions at New Orleans (58,156) LA Rams (47,310) (0T) at Detroit (77,292) Pittsburgh (47,809) Chicago (47,948) N.Y. Giants (47,156) N.Y. Giants (47,156)	13 180 17 16 10 31 17 16 30 9 10 9 6 19 7 12 14
12/14 12/20 NFC I (Metro 12/28 1976 Head Prese 7/31 8/16 8/22 8/28 8/28 8/28 8/28 8/28 8/29 9/19 9/19 9/26 10/14 10/10 10/17 10/124	W 35 377 politan 1 L 14 Coach L 3 W 13 L 7 W 23 W 13 L 7 W 23 W 17 W 23 W 10 V 10 V 10 V 10 V 10 V 10 V 10 V 10 V	at Buffalo (73,391) tal Playoffs Stadium, Bloomington, MN) Dallas (46,425) : Bud Grant 3-3. at Miami (39,939) at Kansas City (32,851) at Cleveland (44,336) Cincinnati (43,784) Philadelphia (46,512) at Denver (52,129) son (11-2-1) Central Champions at New Orleans (58,156) LA. Rams (47,310) (0T) at Detroit (77,292) Pittsburgh (47,809) Chicago (47,948) N.Y. Giants (47,156) at Philadelphia (56,233) at Chicago (56,602) Detroit (46,735)	13 180 17 16 10 31 17 16 30 9 10 9 6 19 7 12
12/14 12/20 NFC I (Metro 12/28 1976 Head Prese 7/31 8/7 8/28 8/28 8/28 8/28 8/28 8/29 9/19 9/26 10/4 10/10 10/17 10/31 11/7 11/21	W 35 377 377 377 377 377 377 377 377 377	at Buffalo (73,391) al Playoffs Stadium, Bloomington, MN) Dallas (46,425) E Bud Grant 3-3-3) at Miami (39,939) at Kansas City (32,851) at Cleveland (44,336) Cincinnati (43,784) Philadelphia (46,512) at Denver (52,129) Son (11-2-1) Central Champions at New Orleans (53,156) L.A. Rams (47,310) (07) at Detroit (77,292) Pittsburgh (47,809) Chicago (47,948) N.Y. Giants (47,156) at Philadelphia (56,233) at Chicago (56,002) Detroit (46,735) Seattle (45,087) Detroit (46,735) Seattle (45,087)	13 180 17 16 10 31 17 16 30 9 9 10 9 6 19 7 12 14 23 21 10
12/14 12/20 NFC E (Metro 12/28 1976 Head 8/22 8/28 8/28 8/28 8/28 8/28 8/28 8/2	W 35 377 377 377 377 377 377 377 377 377	at Buffalo (73,391) tal Playoffs Stadium, Bloomington, MN) Dallas (46,425) : Bud Grant -3.9 at Miami (39,939) at Kansas City (32,851) at Cleveland (44,336) Cincinnati (43,784) Philadelphia (46,512) at Denver (52,129) son (11-2-1) Central Champions at New Orleans (58,156) LA Rams (47,310) (01) at Detroit (77,292) Pittsburgh (47,809) Chicago (47,948) N.Y. Giants (47,156) at Philadelphia (56,233) at Chicago (56,602) Detroit (46,735) Seattle (45,087) at Green Bay (Mil.) (53,104) at San Francisco (56,775)	13 180 17 16 10 31 17 16 30 9 10 9 6 19 7 12 14 23 21 10 20
12/14 12/20 NFC I (Metro 12/28 1976 Head Prese 7/31 8/7 8/28 8/28 8/28 8/28 8/28 8/29 9/19 9/26 10/4 10/10 10/17 10/31 11/7 11/21	W 35 377 377 377 377 377 377 377 377 377	at Buffalo (73,391) al Playoffs Stadium, Bloomington, MN) Dallas (46,425) E Bud Grant 3-3-3) at Miami (39,939) at Kansas City (32,851) at Cleveland (44,336) Cincinnati (43,784) Philadelphia (46,512) at Denver (52,129) Son (11-2-1) Central Champions at New Orleans (53,156) L.A. Rams (47,310) (07) at Detroit (77,292) Pittsburgh (47,809) Chicago (47,948) N.Y. Giants (47,156) at Philadelphia (56,233) at Chicago (56,002) Detroit (46,735) Seattle (45,087) Detroit (46,735) Seattle (45,087)	13 180 17 16 10 31 17 16 30 9 9 10 9 6 19 7 12 23 21 10 20 9 7
12/14 12/20 NFC L 1976 Head Presse 8/78 8/76 8/76 8/76 8/78 8/22 8/28 9/19 9/26 10/4 10/10 10/24 10/21 11/21 11/21 11/21 12/5 12/11	W 35 377 ivision politan n 14 Coach	at Buffalo (73,391) tal Playoffs Studin, Bloomington, MN) Dallas (46,425) EBud Grant -3-3) at Mainsi (39,939) at Kansas City (32,851) at Cleveland (44,336) Cincinnati (43,784) Philadelphia (46,512) at Denver (52,129) son (11-2-1) Central Champions at New Orleans (58,156) L.A. Rams (47,310) (01) at Detroit (77,292) Pittsburgh (47,809) Chicago (47,948) N.Y. Giants (47,156) at Chicago (56,602) Detroit (46,735) Seattle (45,035) seattle (45,007) at Green Bay (Mill.) (53,104) at San Francisco (56,775) Green Bay (43,700) at Milami (46,543)	13 180 17 16 16 10 31 17 16 30 9 10 9 6 19 7 7 12 14 23 21 10 9
12/14 12/20 NFC L (Metro 12/28 1976 Head Press 8/28 8/28 8/28 8/28 9/19 9/5 Regul 10/10 10/17 10/24 10/31 11/29 12/5 12/11 NFC L (Metro 12/20 NFC L (METRO 12/20 NFC L (METRO 12/20 NFC L (METRO 12/20 NFC L (METRO 12/20 NFC L (METRO 12/20 NFC L (METRO 12/20 NFC L (METRO 12/20 NFC L (METRO 12/20 NFC L (METRO 12/20 NFC L (METRO 12/20 NFC L (METRO 12/20 NFC L (METRO 12/20 NFC L (METRO 12/20 NFC L (METRO 12/20 NFC L (METRO 12/20 NFC L (METRO 12/20 NFC L (METRO 12/20 NFC L (METRO 12/20 NFC	W 35 377 317 317 317 317 317 317 317 317 317	at Buffalo (73,391) tal Playoffs Stadium, Bloomington, MN) Dallas (46,425) : Bud Grant 3-3) at Miami (39,939) at Kansas City (32,851) at Cleveland (44,336) Cincinnati (43,784) Philadelphia (46,512) at Denver (52,129) son (11-2-1) Central Champions at New Orleans (58,156) L.A. Rams (47,310) (01) at Detroit (77,292) Pittsburgh (47,309) Cinciago (47,948) N.Y. Giants (47,156) at Philadelphia (56,233) at Chicago (56,602) Detroit (46,735) Seattle (45,087) at Green Bay (Mil.) (53,104) at San Francisco (56,775) Green Bay (43,700) at Miami (46,543) tal Playoffs Stadium, Bloomington, MN)	13 180 17 16 10 31 17 16 30 9 10 9 6 19 7 12 14 23 21 10 20 9 7 7
12/14 12/20 NFC I (Metro 12/28 1976 Head Prese 78/28 8/16 8/22 9/19 9/12 9/19 9/10 11/14 11/21 11/29 11/14 NFC I (Metro 12/218 NFC I (Metro 12/218	W 35 377 377 377 377 377 377 377 377 377 377	at Buffalo (73,391) al Playoffs Stadium, Bloomington, MN) Dallas (46,425) E Bud Grant 3-3-1) at Miami (39,939) at Kansas City (32,851) at Cleveland (44,336) Cincinnati (43,784) Philadelphia (46,512) at Denver (52,129) Son (11-2-1) Central Champions at New Orleans (58,156) LA. Rams (47,310) (0T) at Detroit (77,292) Pittsburgh (47,809) Chicago (47,948) N.Y. Giants (47,156) at Philadelphia (56,233) at Chicago (56,602) Detroit (46,735) Seattle (45,087) Detroit (43,700) at Miami (46,543) at Playoffs Stadium, Bloomington, MN) Washington (47,221)	13 180 17 16 10 31 17 16 30 9 9 10 9 6 19 7 12 23 21 10 20 9 7
12/14 12/20 NFC I (Metro 12/28 1976 Head Frese 7/31 8/7 88/28 9/5 86/28 9/12 9/12 10/10 10/17 10/24 10/31 11/71 11/21	W 35 5 777 1 1 1 1 2 1 2 1 2 1 2 1 2 1 2 1 2 1	at Buffalo (73,391) al Playoffs Stadium, Bloomington, MN) Dallas (46,425) : Bud Grant 3-3) at Miami (39,939) at Kansas City (32,851) at Cleveland (44,336) Cincinnati (43,784) Philadelphia (46,512) at Denver (52,129) Son (11-2-1) Central Champions at New Orleans (58,156) L.A. Rams (47,310) (01) at Detroit (77,292) Pittsburgh (47,809) Chicago (47,948) N.Y. Giants (47,166) at Philadelphia (56,233) at Chicago (56,602) Detroit (46,735) Seattle (45,087) Green Bay (43,700) at Miami (46,543) atal Playoffs Stadium, Bloomington, MN) Washington (47,221) onship Game	13 180 17 16 16 10 31 17 16 30 9 10 9 6 19 7 12 14 23 21 10 20 9 7 7
12/14 12/20 NFC I (Metro 12/28 1976 Head Prese 7/31 8/16 8/22 9/5 8/28 9/5 8/28 9/12 9/19 10/4 10/31 11/29 12/5 12/11 NFC I (Metro 12/18 NFC C (Metro 12/18 NFC C (Metro 12/26 C (Metr	W 35 377 377 377 377 377 377 377 377 377	at Buffalo (73,391) lal Playoffs Stadium, Bloomington, MN) Dallas (46,425) E Bud Grant 7-3) at Miami (39,939) at Kansas City (32,851) at Cleveland (44,336) Cincinnati (43,784) Philadelphia (46,512) at Denver (52,129) son (11-2-1) Central Champions at New Orleans (58,156) LA. Rams (47,310) (01) at Detroit (77,292) Pittsburgh (47,809) Chicago (47,948) N.Y. Giants (47,156) at Philadelphia (56,233) at Chicago (56,602) Detroit (46,755) Seattle (45,087) at Green Bay (Mil.) (53,104) at San Francisco (56,775) Green Bay (43,700) at Miami (46,543) lal Playoffs Stadium, Bloomington, MN) Washington (47,221) monship Game	13 180 17 16 10 31 17 16 30 9 10 9 6 19 7 12 14 23 21 10 20 9 7 7

27 21

1974

Head Coach: Bud Grant

Preseason (3-2) 8/10 L 21 at Denver (23,822) 8/19 L 9 at Miami (67,963)

W 32 Buffalo (46,553)



1977		1979	
Head Coach: Bud Grant		Head Coach: Bud Grant	
Preseason (4-2) 8/6 W 22 at L.A. Rams (55,168)	17	Preseason (0-4) 8/2 L 9 at Seattle (60,881)	
8/13 W 34 Cleveland (45,370)	33	8/11 L 0 at San Diego (49,037)	
8/19 L 7 at Baltimore (45,529)	29	8/18 L 10 Miami (45,790)	
8/26 W 33 Miami (44,396)	7	8/23 L 0 Kansas City (39,578)	
9/3 L 7 at Cincinnati (52,942)	26	Regular Season (7-9)	
9/10 W 30 at Buffalo (35,017)	6	Finish: 3rd in NFC Central	
Regular Season (9-5) Finish: NFC Central Champions		9/2 W 28 San Francisco (46,539) 9/9 L 7 at Chicago (53,231)	
9/18 L 10 Dallas (47,678) (OT)	16	9/16 L 12 Miami (46,187)	
9/24 W 9 at Tampa Bay (66,272)	3	9/23 W 27 Green Bay (45,524) (OT)	
10/2 W 19 Green Bay (47,143)	7	9/30 W 13 at Detroit (75,295)	
10/9 W 14 Detroit (45,860) 10/16 W 22 Chicago (47,708) (OT)	7 16	10/7 L 20 Dallas (47,572) 10/15 L 7 at N.Y. Jets (54,479)	
10/16 W 22 Chicago (47,708) (OT) 10/24 L 3 at L.A. Rams (62,414)	35	10/15 L 7 at N.Y. Jets (54,479) 10/21 W 30 Chicago (41,164)	
10/30 W 14 at Atlanta (59.257)	7	10/28 L 10 Tampa Bay (46,906)	
11/6 L 7 St. Louis (47,066)	27	11/4 L 7 at St. Louis (47,213)	:
11/13 W 42 Cincinnati (47,371)	10	11/11 L 7 at Green Bay (Milw.) (52,706)	
11/20 L 7 at Chicago (49,563)	10	11/18 W 14 Detroit (43,650)	
11/27 W 13 at Green Bay (52,267) 12/4 W 28 San Francisco (40,745)	6 27	11/25 W 23 at Tampa Bay (70,039) 12/2 L 21 at L.A. Rams (56,700) (OT)	
12/11 L 13 at Oakland (52,771)	35	12/9 W 10 Buffalo (42,239)	
12/17 W 30 at Detroit (78,572)	21	12/16 L 23 at New England (54,710)	- 1
231	227	259	3
NFC Divisional Playoffs		1980	
(L.A. Coliseum, Los Angeles, CA)		Head Coach: Bud Grant	
12/26 W 14 L.A. Rams (62,538)	7	Preseason (3-1)	
NFC Championship Game (Texas Stadium, Irving, TX)		8/9 W 21 San Diego (45,179)	
1/1/78 L 6 Dallas (61,968)	23	8/18 L 10 at Kansas City (39,879) 8/23 W 17 at Miami (36,116)	
, , ,		8/23 W 17 at Miami (36,116) 8/30 W 38 Cleveland (47,262)	
1978		Regular Season (9-7)	
Head Coach: Bud Grant		Finish: NFC Central Champions	
Preseason (2-2) 8/5 W 20 Washington (46.212)	13	9/7 W 24 Atlanta (44,733) 9/14 L 7 Philadelphia (46,460)	
8/12 L 13 at Kansas City (41,092)	17	9/21 W 34 at Chicago (59,983)	
8/18 L 22 at Miami (46,316)	30	9/28 L 7 at Detroit (80,291)	
8/26 W 30 Buffalo (45,062)	27	10/5 L 17 Pittsburgh (47,583)	- 1
Regular Season (8-7-1)		10/12 W 13 Chicago (46,751)	
Finish: NFC Central Champions	04	10/19 L 0 at Cincinnati (44,487)	
9/3 L 24 at New Orleans (54,187) 9/11 W 12 Denver (46,508) (OT)	31 9	10/26 L 3 at Green Bay (44,361) 11/2 W 39 at Washington (52,060)	
9/17 L 10 Tampa Bay (46,152)	16	11/9 W 34 Detroit (46,264)	
9/25 W 24 at Chicago (53,561)	20	11/16 W 38 Tampa Bay (46,032)	
10/1 W 24 at Tampa Bay (65,972)	7	11/23 L 13 Green Bay (47,234)	
10/8 L 28 at Seattle (62,031)	29	11/30 W 23 at New Orleans (30,936)	
	34 7	12/7 W 21 at Tampa Bay (65,649)	
10/15 L 17 L.A. Rams (46,551)		12/14 W 28 Cleveland (42,202)	
10/15 L 17 L.A. Rams (46,551) 10/22 W 21 Green Bay (47,411)		19/91 16 at Houston (51.06/L)	
10/15 L 17 L.A. Rams (46,551) 10/22 W 21 Green Bay (47,411) 10/26 W 21 at Dallas (61,848)	10	12/21 L 16 at Houston (51,064)	
10/15 L 17 L.A. Rams (46,551) 10/22 W 21 Green Bay (47,411)	10 7 14	12/21 L 16 at Houston (51,064) 317	
10/15 L 17 L.A. Rams (46,551) 10/22 W 21 Green Bay (47,411) 10/26 W 21 at Dallas (61,848) 11/5 W 17 Detroit (46,008) 11/12 W 17 Chicago (43,286) 11/19 L 7 San Diego (38,859)	10 7 14 13	317 NFC Divisional Playoffs	
10/15 L 17 LA Rams (46,551) 10/22 W 21 Green Bay (47,411) 10/26 W 21 at Dallas (61,848) 11/5 W 17 Detroit (46,008) 11/12 W 17 Chicago (43,286) 11/19 L 7 San Diego (38,859) 11/26 T 10 at Green Bay (51,737) (0T)	10 7 14 13 10	317 NFC Divisional Playoffs (Veterans Stadium, Philadelphia, PA)	31
10/15 L 17 LA Rams (46,551) 10/22 W 21 Green Bay (47,411) 10/26 W 21 at Dallas (61,848) 11/5 W 17 Detroit (46,008) 11/12 W 17 Chicago (43,286) 11/19 L 7 San Diego (38,859) 11/26 T 10 at Green Bay (51,737) (OT) 12/3 W 28 Philadelphia (38,722)	10 7 14 13 10 27	317 NFC Divisional Playoffs	
10/15 L 17 LA Rams (46,551) 10/22 W 21 Green Bay (47,411) 10/26 W 21 at Dallas (61,848) 11/5 W 17 Detroit (46,008) 11/19 L 7 San Diego (38,859) 11/26 T 10 at Green Bay (51,737) (0T) 12/3 W 28 Philadelphia (38,722) 12/9 L 14 at Detroit (78,685)	10 7 14 13 10 27 45	317 NFC Divisional Playoffs (Veterans Stadium, Philadelphia, PA)	3
10/15 L 17 LA Rams (46,551) 10/22 W 21 Green Bay (47,411) 10/26 W 21 at Dallas (61,848) 11/5 W 17 Detroit (46,008) 11/19 L 7 San Diego (38,859) 11/19 L 7 San Diego (38,859) 11/26 T 10 at Green Bay (51,737) (0T) 12/3 W 28 Philadelphia (38,722) 12/9 L 14 at Detroit (78,685) 12/17 L 20 at Oakland (44,643) 29/4	10 7 14 13 10 27	317 NFC Divisional Playoffs (Veterans Stadium, Philadelphia, PA) 1/3/81 L 16 Philadelphia (68,434) 1981	3
10/15 L 17 LA Rams (46,551) 10/22 W 21 Green Bay (47,411) 10/26 W 21 at Dallas (61,848) 11/5 W 17 Detroit (46,008) 11/19 L 7 San Diego (38,859) 11/19 L 7 San Diego (38,859) 11/19 L 7 San Diego (38,859) 11/19 L 4 da Green Bay (51,737) (07) 12/3 W 28 Philadelphia (38,722) 12/3 L 4 at Detroit (78,685) 12/17 L 20 at Oakland (44,643) 294 NFC Divisional Playofts	10 7 14 13 10 27 45 27	317 NFC Divisional Playoffs (Veterans Stadium, Philadelphia, PA) 1/3/81 L 16 Philadelphia (68,434) 1981 Head Coach: Bud Grant Preseason (1-3)	3
10/15 L 17 LA Rams (46,551) 10/22 W 21 Green Bay (47,411) 10/26 W 21 at Dallas (61,848) 11/5 W 17 Detroit (46,008) 11/19 L 7 Chicago (43,286) 11/19 L 7 San Diego (38,859) 11/19 L 7 San Diego (38,859) 11/26 T 10 at Green Bay (51,737) (0T) 12/3 W 28 Philadelphia (38,722) 12/9 L 14 at Detroit (76,858) 12/17 L 20 at Oakland (44,643) 294 11/15 L 20 at Oakland (44,643) 12/16 L Oxissional Playoffs (L.A. Colisseum, Los Angeles, CA)	10 7 14 13 10 27 45 27 306	317 NFC Divisional Playoffs (Veterans Stadium, Philadelphia, PA) 1/3/81 L 16 Philadelphia (68,434) 1981 Head Coach: Bud Grant Preseason (1-3) 8/8 L 6 Miami (45,165)	3
10/15 L 17 LA Rams (46,551) 10/22 W 21 Green Bay (47,411) 10/26 W 21 at Dallas (61,848) 11/5 W 17 Detroit (46,008) 11/19 L 7 San Diego (38,859) 11/19 L 7 San Diego (38,859) 11/26 T 10 at Green Bay (51,737) (07) 12/3 W 28 Philadelphia (38,722) 12/9 L 14 at Detroit (78,685) 12/17 L 20 at Oakland (44,643) 294 NFC Divisional Playofts	10 7 14 13 10 27 45 27	317 NFC Divisional Playoffs (Veterans Stadium, Philadelphia, PA) 1/3/81 L 16 Philadelphia (68,434) 1981 Head Coach: Bud Grant Preseason (1-3)	3

Regu	lar Sea	son (7-9)	
9/5	1: 4th 11 L 13	n NFC Céntral at Tampa Bay (66,287)	21
9/14	L 10	Oakland (47,186)	36
9/20 9/27	W 26 W 30	Detroit (45,340)	24 13
10/4	W 24	at Green Bay (Mil.) (55,012) Chicago (43,827)	21
10/11	W 33	at San Diego (50,708)	31
10/18 10/25	W 35 L 17	Philadelphia (45,459) at St. Louis Cards (48,039)	23 30
11/2	L 17	at Denver (74,834)	19
11/8	W 25	Tampa Bay (47,038)	10
11/15 11/23	W 20 L 30	New Orleans (45,215) at Atlanta (54,086)	10 31
11/29		Green Bay (46,025)	35
12/6	L 9	at Chicago (50,766)	10
12/12 12/20	L 7 L 6	at Detroit (79,428) Kansas City (41,110)	45 10
12/20	325	Ransas only (41,110)	369
1982			
	Coach ason (3	: Bud Grant 3-2)	
8/7	W 30	Baltimore (at Canton) (23,379)	14
8/14 8/21	L 17 W 7	at Atlanta (49,831) Seattle (57,880)	20 3
8/28	L 17	at Denver (73.371)	27
9/3	W 24	New Orleans (59.810)	21
Regu l 9/12	ar Seas	son (5-4) Tampa Bay (58,440)	10
9/16	L 22	at Buffalo (77,753)	23
11/21	L 7	at Green Bay (Milw.) (44,681)	26
11/28 12/5		Chicago (54,724) at Miami (45,721)	7 22
12/12	W 13	Baltimore (53,981)	10
12/19 12/26		at Detroit (73,058) N.Y. Jets (58,672)	31 42
1/3/83	W 31	Dallas (60,007)	27
	187		198
MFC I	irst-Ro	und Playoffs Minneapolis, MN)	
1/9/83	W 30	Atlanta (60,560)	24
NFC S	Second-	Round Playoffs n, Washington, DC)	
1/15/8	Stadiun 3 L 7	Nashington, DG) Washington (54,593)	21
1983 Head	Cnach	: Bud Grant	
LIESE	ason (3		
8/6	W 28	St. Louis Cards at London (32,84	
8/6 8/13	W 28 L 7	St. Louis Cards at London (32,84 Baltimore (56,061)	10
8/6 8/13 8/19 8/26	W 28 L 7 W 19 W 34	St. Louis Cards at London (32,84 Baltimore (56,061) at Seattle (54,402) Denver (59,435)	
8/6 8/13 8/19 8/26 Regu l	W 28 L 7 W 19 W 34 Iar Sea :	St. Louis Cards at London (32,84 Baltimore (56,061) at Seattle (54,402) Denver (59,435) son (8-8)	10 17
8/6 8/13 8/19 8/26 Regu l	W 28 L 7 W 19 W 34 lar Sea : h: 4th ir W 27	St. Louis Cards at London (32,84 Baltimore (56,061) at Seattle (54,402) Denver (59,435) son (8-8) at NFC Central at Cleveland (70,087)	10 17 3
8/6 8/13 8/19 8/26 Regu Finisi 9/4 9/8	W 28 L 7 W 19 W 34 Har Sea: h: 4th ii W 27 L 17	St. Louis Cards at London (32,84 Battimore (56,061) at Seattle (54,402) Denver (59,435) son (8-8) n NFC Central at Cleveland (70,087) San Francisco (58,167)	10 17 3
8/6 8/13 8/19 8/26 Regu Finisi 9/4 9/8 9/18	W 28 L 7 W 19 W 34 Har Sea: h: 4th in W 27 L 17 W 19	St. Louis Cards at London (32,84 Battimore (56,061) at Seattle (54,402) Denver (59,435) son (8-8) n NFC Central at Cleveland (70,087) San Francisco (58,167)	10 17 3 21 48 16
8/6 8/13 8/19 8/26 Regu l Finisi 9/4 9/8 9/18 9/25 10/2	W 28 L 7 W 19 W 34 Har Sea h: 4th ii W 27 L 17 W 19 W 20 L 24	St. Louis Cards at London (32,84 Baltimore (56,061) at Seattle (54,402) Denver (59,435) Son (6-8) Son (6-8) ATT (50,402) at Cleveland (70,087) San Francisco (58,167) at Tampa Bay (47,567) (0T) Detroit (58,254) Dellais (62,136)	10 17 3 21 48 16 17 37
8/6 8/13 8/19 8/26 Regu Finisi 9/4 9/8 9/18 9/25 10/2 10/9	W 28 L 7 W 19 W 34 Har Sea h: 4th ii W 27 L 17 W 19 W 20 L 24 W 23	St. Louis Cards at London (32.84 Baltimore (56.961) at Seattle (54.402) Denver (59.435) son (3-8) NFC Central at Cleveland (70.087) San Francisco (58,167) at Tampa Bay (47.567) (OT) Detroit (58.254) Dallas (62.136) at Chicago (59.632)	10 17 3 21 48 16 17 37 14
8/6 8/13 8/19 8/26 Regu . Finisi 9/4 9/8 9/18 9/25 10/2 10/9 10/16	W 28 L 7 W 19 W 34 Har Sea W 27 L 17 W 19 W 20 L 24 W 23 W 34	St. Louis Cards at London (32,8-8 Bathimore (56,061) at Seattle (54,402) Denver (59,435) son (6-8) at Seattle (54,402) Denver (59,435) son (6-8) at Cleveland (70,087) San Francisco (58,167) at Tampa Bay (47,567) (0T) Delroit (58,254) Dellais (62,136) at Chicago (59,632) Houston (58,910)	10 17 3 21 48 16 17 37 14
8/6 8/13 8/19 8/26 Regu Finisi 9/4 9/8 9/18 9/25 10/2 10/9 10/16 10/23 10/30	W 28 L 7 W 19 W 34 Iar Sea: h: 4th ir W 27 L 17 W 19 W 20 L 24 W 23 W 34 W 20 L 31	St Louis Cards at London (32,8- Baltimore (56,061) at Seattle (54,402) Denver (59,435) son (8-8) NFC Central at Cleveland (70,087) San Francisco (58,167) at Tampa Bay (47,567) (OT) Detroit (58,254) Dallas (62,136) at Chicago (59,632) Houston (58,910) at Green Bay (55,236) (OT) at St. Louis Cards (38,796)	10 17 3 21 48 16 17 37 14 14 17 41
8/6 8/13 8/19 8/26 Regu l Finisi 9/4 9/8 9/18 9/25 10/2 10/9 10/16 10/23 10/30 11/6	W 28 L 7 W 19 W 34 lar Sea h: 4th ii W 27 L 17 W 19 W 20 L 24 W 23 W 34 W 20 L 31 L 12	St. Louis Cards at London (32,84 Bathimore (56,061) at Seattle (54,402) Denver (59,435) son (8-8) at Cleveland (70,087) san Francisco (58,167) at Tampa Bay (47,567) (0T) Detroit (58,254) Dellais (62,136) at Chicago (59,632) Houston (58,910) at Green Bay (55,236) (0T) at St. Louis Cards (38,796) Tampa Bay (59,239)	10 17 3 21 48 16 17 37 14 14 17 41
8/6 8/13 8/19 8/26 Regu Finisi 9/4 9/8 9/18 9/25 10/2 10/9 10/16 10/23 10/30	W 28 L 7 W 19 W 34 Iar Sea: h: 4th ir W 27 L 17 W 19 W 20 L 24 W 23 W 34 W 20 L 31	St. Louis Cards at London (32,8-8 Baltimore (56,061) at Seattle (54,402) Denver (59,435) Son (3-8) NFC Central at Cleveland (70,087) San Francisco (58,167) at Tampa Bay (47,567) (0T) Detroit (58,254) at Tampa Bay (47,567) (0T) Detroit (58,254) dat Chicago (59,632) Houston (58,910) at St. Louis Cards (38,796) Tampa Bay (95,239) Green Bay (96,239) Green Bay (96,239)	10 17 3 21 48 16 17 37 14 14 17 41 17 29
8/6 8/13 8/19 8/26 Reguir Finisi 9/4 9/8 9/18 9/25 10/2 10/9 10/16 10/23 10/30 11/6 11/13 11/20 11/27	W 28 L 7 W 19 W 34 Har Sea h: 4th ii W 27 L 17 W 19 W 20 L 24 W 23 W 34 W 20 L 31 L 12 L 21 L 21 L 21 L 16	St. Louis Cards at London (32.8-8 baltimore (56.961) at Seattle (54.402) Denver (59.435) son (3-8) son (3-8) son (3-8) NFC Central at Cleveland (70.087) San Francisco (58.167) at Tampa Bay (47.567) (OT) Detroit (58.254) Dallas (62.136) at Tampa Bay (59.238) Houston (58.910) at St. Louis Cards (38.996) Tampa Bay (59.239) Green Bay (60.113) at Pittsburgh (58.417) at 1 New Orleans (59.502)	10 17 3 21 48 16 17 37 14 14 17 41 17 29 14 17
8/6 8/13 8/19 8/26 Regu i. Finisi 9/4 9/8 9/18 9/18 9/25 10/2 10/9 10/16 10/23 10/30 11/6 11/13 11/20 11/27	W 28 L 7 W 19 W 34 Har Sea: h: 4th ii W 27 L 17 W 19 W 20 L 24 W 23 W 34 W 20 L 31 L 12 L 21 W 17 L 16 L 2	St. Louis Cards at London (32,8-8 Baltimore (56,061) at Seattle (54,402) Denver (59,435) son (8-8) NFC Central at Cleveland (70,087) San Francisco (58,167) at Tampa Bay (47,567) (OT) Detroit (58,254) Dallas (62,136) at Green Bay (55,236) (OT) at Green Bay (55,236) (OT) at St. Louis Cands (38,796) Tampa Bay (41,136) at Green Bay (55,236) (OT) at St. Louis Cands (38,796) Tampa Bay (59,239) Green Bay (50,113) at Pittsburgh (58,417) at New Orleans (59,502) at Detroit (79,169)	10 17 3 21 48 16 17 37 14 14 17 29 14 17
8/6 8/13 8/19 8/26 Reguir Finisi 9/4 9/8 9/18 9/25 10/2 10/9 10/16 10/23 10/30 11/6 11/13 11/20 11/27	W 28 L 7 W 19 W 34 Har Sea h: 4th ii W 27 L 17 W 19 W 20 L 24 W 23 W 34 W 20 L 31 L 12 L 21 L 21 L 21 L 16	St. Louis Cards at London (32.8-8 baltimore (56.961) at Seattle (54.402) Denver (59.435) son (3-8) son (3-8) son (3-8) NFC Central at Cleveland (70.087) San Francisco (58.167) at Tampa Bay (47.567) (OT) Detroit (58.254) Dallas (62.136) at Tampa Bay (59.238) Houston (58.910) at St. Louis Cards (38.996) Tampa Bay (59.239) Green Bay (60.113) at Pittsburgh (58.417) at 1 New Orleans (59.502)	10 17 3 21 48 16 17 37 14 14 17 41 17 29 14 17
8/6 8/13 8/19 8/26 Regu Finisl 9/4 9/8 9/18 9/25 10/2 10/9 10/16 10/23 10/30 11/6 11/13 11/20 11/27 12/5 12/11	W 28 L 7 W 19 W 34 Har Sea h: 4th in W 27 L 17 W 19 W 20 L 24 W 23 W 34 W 20 L 31 L 12 L 21 W 17 L 12 L 21	St. Louis Cards at London (32.8-8) Baltimore (56.061) at Seattle (54.402) Denver (59.435) Soon (3-8) NFC Central at Cleveland (70.087) San Francisco (58.167) San Francisco (58.167) Detroit (58.254) Deltoit (58.254) Deltoit (58.254) Deltoit (58.254) Detroit (58.254) Deltoit (58.256) Houston (58.910) at Chicago (59.632) Houston (58.910) at St. Louis Cards (38.796) Tampa Bay (59.239) Green Bay (60.113) at Pittsburgh (58.417) at New Orleans (59.502) at Detroit (79.169) Chicago (57.880)	10 17 3 21 48 16 17 37 14 14 17 41 17 29 14 17 13 19
8/6 8/13 8/19 8/26 Regui. Finisi 9/4 9/8 9/18 9/25 10/2 10/9 10/13 10/30 11/6 11/13 11/20 11/27 12/1 12/17	W 28 L 7 W 19 W 34 W 34 W 34 W 19 W 20 L 17 W 19 W 20 L 31 W 20 L 31 W 20 M 34 W 20 M 34 W 20 M 34 M 34 M 34 M 35 M 36 M 37 M 37 M 37 M 37 M 37 M 37 M 37	St. Louis Cards at London (32,8-8 Baltimore (56,061) at Seattle (54,402) Denver (59,435) Son (3-8) Son (3-8) NFC Central at Cleveland (70,087) San Francisco (58,167) at Tampa Bay (47,567) (OT) Detroit (58,254) at Tampa Bay (47,567) (OT) Detroit (58,254) at Chicago (59,632) Houston (58,910) at Green Bay (55,236) (OT) at St. Louis Cards (38,796) Tampa Bay (59,239) Green Bay (60,113) at Pittsburgh (58,417) at New Orleans (59,502) at Detroit (79,169) Chicago (57,880) Cincinnati (51,565)	10 17 3 21 48 16 17 37 14 17 41 17 29 14 17 13 19
8/6 8/13 8/26 Regu Finisi 9/4 9/8 9/18 9/18 9/12 10/9 10/16 11/13 11/27 12/5 12/17 1984 Head	W 28 L 7 W 19 W 34 4ar Sea: 4th ii W 27 L 17 W 19 L 24 W 23 W 34 L 31 L 12 L 21 L 21 L 21 L 21 L 31 C 2 Coach	St. Louis Cards at London (32.8-8) Baltimore (56.04) at Seattle (54.402) Denver (59.435) Soon (3-8) NFC Central at Cleveland (70.087) San Francisco (58.167) San Francisco (58.167) Detroit (58.254) Deltoit (58.254) Deltoit (58.254) Deltoit (58.254) Deltoit (58.256) Oral at Chicago (39.632) Houston (58.910) at St. Louis Cards (38.796) Tampa Bay (59.239) Green Bay (60.113) at Pittsburgh (58.417) at New Orleans (59.502) at Detroit (79.169) Cincinnati (51.565)	10 17 3 21 48 16 17 37 14 17 41 17 29 14 17 13 19
8/6 8/13 8/26 Regu Finisi 9/4 9/8 9/18 9/18 9/12 10/9 10/16 11/13 11/27 12/5 12/17 1984 Head	W 28 L 7 W 19 W 34 W 34 W 34 W 19 W 20 L 17 W 19 W 20 L 31 W 20 L 31 W 20 M 34 W 20 M 34 W 20 M 34 M 34 M 34 M 35 M 36 M 37 M 37 M 37 M 37 M 37 M 37 M 37	St. Louis Cards at London (32.8-8) Baltimore (56.04) at Seattle (54.402) Denver (59.435) Soon (3-8) NFC Central at Cleveland (70.087) San Francisco (58.167) San Francisco (58.167) Detroit (58.254) Deltoit (58.254) Deltoit (58.254) Deltoit (58.254) Deltoit (58.256) Oral at Chicago (39.632) Houston (58.910) at St. Louis Cards (38.796) Tampa Bay (59.239) Green Bay (60.113) at Pittsburgh (58.417) at New Orleans (59.502) at Detroit (79.169) Cincinnati (51.565)	10 17 3 21 48 16 17 37 14 17 41 17 29 14 17 13 19
8/6 8/19 8/26 Regui 9/4 9/8 9/18 9/25 10/2 10/9 10/16 10/23 11/20 11/27 12/17 1984 Head Prese 8/4	W 28 L 7 W 19 W 34 4 4 4 4 4 5 8 4 5 8 4 4 4 4 4 4 4 4 4	St. Louis Cards at London (32.8-8 Baltimore (56.061) at Seattle (54.402) Denver (59.435) Son (13-8) NFC Central at Cleveland (70.087) San Francisco (58.167) at Tampa Bay (47.567) (OT) Detroit (58.254) Dallas (62.54) Dallas (62.54) Dallas (62.54) Louston (58.916) at Tampa Bay (47.567) (OT) at St. Louis Cards (38.796) Tampa Bay (95.239) Green Bay (60.113) at Pittsburgh (58.417) at Alew Orleans (59.502) at Detroit (79.169) Chicago (57.880) Cincinnati (51.565)	10 17 3 21 48 16 17 37 41 14 17 29 14 17 13 19 14 348
8/6 8/13 8/19 8/26 Regur Finisi 9/4 9/8 9/18 9/25 10/2 10/9 10/16 10/23 11/6 11/27 11/27 11/27 11/27 12/11 12/17 1984 Head W/18 8/4 8/4 8/4 8/4 8/4 8/4 8/4 8/4 8/4 8/	W 28 L 7 W 19 W 34 4 4 8 5 8 2 2 2 2 2 2 2 2 2 2 2 2 2 2 2 2 2	St Louis Cards at London (32,8-8 Baltimore (56,061) at Seattle (54,402) Denver (59,435) Son (3-8) Son (3-8) NFC Central at Cleveland (70,087) San Francisco (58,167) at Tampa Bay (47,567) (OT) Detroit (58,254) at Tampa Bay (47,567) (OT) Detroit (58,254) at at Chicago (59,632) Houston (58,910) at Green Bay (52,386) (OT) at Green Bay (59,239) Green Bay (69,239) Green Bay (69,239) Tampa Bay (59,239) Green Bay (60,113) at Pittsburgh (58,417) at New Orleans (59,502) at Detroit (79,169) Chicago (57,880) Cincinnati (51,565)	10 17 3 21 48 16 17 37 14 14 17 29 14 17 13 19 14 348
8/6 8/13 8/19 8/26 Regun Finisi 9/4 9/18 9/18 9/18 9/18 10/2 10/9 10/16 11/2 11/2 12/1 11/2 12/1 12/1 12/1 1	W 28 L 7 W 19 W 34 W 19 W 34 W 19 W 34 W 19 W 19 W 27 L 17 L 17 W 27 L 17 L 17 L 16 W 27 L 17 L 16 W 27 M 20 L 31 L 12 L 13 W 17 L 16 W 37 6 W	St. Louis Cards at London (32,8-8 Baltimore (56,061) at Seattle (54,402) Denver (59,435) Son (3-8) Son (3-8) NFC Central at Cleveland (70,087) San Francisco (58,167) at Tampa Bay (47,567) (OT) Detroit (58,254) at Tampa Bay (47,567) (OT) Detroit (58,254) daltas (62,136) at Chicago (59,632) Houston (58,910) at Green Bay (55,236) (OT) at St. Louis Cards (38,796) Tampa Bay (59,239) Green Bay (60,113) at Pittsburgh (58,417) at New Orleans (59,502) at Detroit (79,169) Cincinnati (51,565) **Les Steckel** -39 Atlanta (51,693) Milami (54,003) Philadelphia (51,743) at St. Louis Cards (35,864) Son (3-13)	10 17 3 21 48 16 17 37 41 14 17 29 14 17 13 19 14 348
8/6 8/13 8/19 8/26 6 8/19 8/18 9/18 9/18 9/18 9/18 9/18 9/12 10/20 10/20 10/30 11/6 11/7 12/5 12/11 12/17 12	W 28 L 7 W 19 W 34 W 19 W 34 W 19 W 34 W 19 W 20 L 1 W 20 W 20 W 20 W 20 W 20 W 20 W 20 W	St. Louis Cards at London (32.8-8) Baltimore (56.061) at Seattle (54.402) Denver (59.435) Son (8-8) INFC Central at Cleveland (70.087) San Francisco (58.167) San Francisco (58.167) Detroit (58.254) Deltos (58.254) Deltos (58.254) Deltos (58.254) Deltos (58.254) Deltos (58.256) Orio Seattle (58.256) Houston (58.910) at St. Louis Cards (38.796) Tampa Bay (59.239) Green Bay (60.113) at Pittsburgh (58.417) at Pittsburgh (58.417) at Pittsburgh (58.417) at Pittsburgh (58.417) at Pittsburgh (58.417) at Pittsburgh (58.417) at Pittsburgh (58.417) at Pittsburgh (58.417) at Pittsburgh (58.417) at Pittsburgh (58.417) at Pittsburgh (58.417) at Pittsburgh (58.417) at Pittsburgh (58.417) at Pittsburgh (58.417) at St. Louis Cards (35.864) Sin (57.431) sin (57.431) sin (57.431) sin (57.431)	10 17 3 21 48 16 17 37 14 17 29 14 17 13 19 14 348 6 29 31 31
8/6 8/13 8/19 8/26 Feguu, Finisi 9/4 9/18 9/18 9/18 9/25 10/2 10/9 10/30 11/6 11/13 12/11 12/11 12/11 12/11 12/11 18/18 8/4 Reguu, Finisi 8/4 Reguu, Finisi 8/4 Reguu, Finisi 8/4 Reguu, Finisi 8/4 Reguu, Finisi 8/4 Reguu, Finisi 8/4 Reguu, Finisi 8/4 Reguu, Finisi 8/4 Reguu, Finisi 8/4 Reguu, Finisi 8/4 Reguu, Finisi 8/4 Reguu, Finisi 8/4 Reguu, Finisi 8/4 Reguu, Finisi Finisi Reguu, Finisi Reguu, Finisi F	W 28 L 7 W 19 W 34 W 19 W 34 W 19 W 34 W 19 W 19 W 27 L 24 W 23 W 34 W 34 W 20 L 31 L 12 L 13 W 17 L 16 L 2 L 13 W 17 L 16 L 2 L 10 W 17 L 10 L 10 W 17 L 10 L 10 L 10 L 10 L 10 L 10 L 10 L	St. Louis Cards at London (32,8-8 Baltimore (56,061) at Seattle (54,402) Denver (59,435) Son (3-8) NFC Central at Cleveland (70,087) San Francisco (58,167) at Tampa Bay (47,567) (OT) Detroit (58,254) Dallas (52,436) at Chicago (59,632) Houston (58,916) at Sampa Bay (47,567) (OT) Detroit (58,254) Dallas (52,136) at Chicago (59,632) Houston (58,910) at St. Louis Cards (38,796) Tampa Bay (95,239) Green Bay (95,239) Green Bay (96,239) at Detroit (79,169) Chicago (57,880) Chicago (57,880) Chicago (57,880) Chicago (57,880) Sin (31,63) Milami (54,003) Philadelphia (51,743) at St. Louis Cards (35,864) Son (3-13)	10 17 3 21 48 16 17 37 14 14 17 17 29 14 17 13 19 14 348 6 29 31 31
8/6 8/13 8/19 8/26 Fegur Finisi 9/4 9/18 9/18 9/19 10/2 10/2 10/3 11/6 11/13 11/2 11/2 11/2 11/2 11/2 11/2 11/	W 28 L 7 W 19 W 34 W 19 W 34 W 19 W 34 W 20 L 12 L 11 L 17 L 16 W 27 S 25 L 12 L 13 W 20 S 25 L 12 L 13 W 20 S 25 L 12 L 13 W 20 S 25 L 12 L 13 W 20 S 25 L 12 L 13 W 20 S 25 L 12 L 13 W 20 S 25 L 12 L 13 W 20 S 25 L 12 L 13 W 20 S 25 L 12 L 13 W 20 S 25 L 12 L 13 W 20 S 25 L 12 L 13 W 20 S 25 L 12 L 13 W 20 S 25 L 12 L 13 L 17 L 10 W 27 W 27 W 27 W 27 W 27 W 27	St. Louis Cards at London (32.8-8 Baltimore (56.961) at Seattle (54.402) Denver (59.435) Son (13-8) NFC Central at Cleveland (70.087) San Francisco (58.167) at Tampa Bay (47.567) (OT) Detroit (58.254) Dalias (62.354) at Tampa Bay (47.567) (OT) at Tampa Bay (47.567) (OT) at St. Louis Cards (38.796) Tampa Bay (52.336) (OT) at St. Louis Cards (38.796) Tampa Bay (59.239) Green Bay (60.113) at Pittsburgh (58.417) at A thew Orleans (59.502) at Detroit (79.169) Cincinnati (51.565) **Les Steckel (-3) **Allanta (51.693) Milami (54.003) Philadelphia (51.743) at St. Louis Cards (35.864) Son (3-13) NFC Central **Son (3-13) NFC Central **Son (3-13) NFC Central **Son (3-7.276) at Philadelphia (55.942) Atlanta (55.942) Atlanta (59.592)	10 17 3 21 48 16 16 17 37 14 17 17 29 14 17 13 19 14 348 6 6 6 29 31 31 31
8/6 8/13 8/19 8/26 8/19 8/26 9/18 9/18 9/18 9/10/2 10/2 10/3 11/6 10/3 11/2 12/5 12/1 12/1 12/1 12/1 12/1 12/1	W 28 L W 28 L W 19 W 34 W 19 W 34 W 19 W 37 W 20 L 17 L 17 L 16 L 21 W 20 316 Coach W 37 L 10 L 10 L 10 L 10 L 10 L 10 L 10 L 1	St. Louis Cards at London (32,8-8 Baltimore (56,061) at Seattle (54,402) Denver (59,435) Son (3-8) Son (3-8) NFC Central at Cleveland (70,087) San Francisco (58,167) at Tampa Bay (47,567) (OT) Detroit (58,254) at Tampa Bay (47,567) (OT) Detroit (58,254) at at Chicago (59,632) Houston (58,910) at Green Bay (52,236) (OT) at Green Bay (59,239) Green Bay (60,113) at Pittsburgh (58,417) at St. Louis Cards (38,796) Tampa Bay (59,239) Green Bay (60,113) at Pittsburgh (58,417) at New Orleans (59,502) at Detroit (79,169) Chicago (57,880) Cincinnati (51,565) **Les Steckel 1-3	10 17 3 21 48 16 17 37 14 14 17 17 13 19 14 348 42 19 20 28
8/6 8/13 8/19 8/26 Feegur 9/4 9/18 9/18 9/18 9/25 10/2 10/30 11/6 11/27 12/11 12/17 12/11 12/17	W 28 L 7 Y 19 W 34 W 19 W 34 W 19 W 34 W 27 W 29 W 34 W 34 W 34 W 34 W 34 W 34 W 34 W 3	St. Louis Cards at London (32,8-8 Baltimore (56,061) at Seattle (54,402) Denver (59,435) Son (3-8) Son (3-8) NFC Central at Cleveland (70,087) San Francisco (58,167) at Tampa Bay (47,567) (OT) Detroit (58,254) at Tampa Bay (47,567) (OT) Detroit (58,254) at at Chicago (59,632) Houston (58,910) at Green Bay (52,236) (OT) at Green Bay (59,239) Green Bay (60,113) at Pittsburgh (58,417) at St. Louis Cards (38,796) Tampa Bay (59,239) Green Bay (60,113) at Pittsburgh (58,417) at New Orleans (59,502) at Detroit (79,169) Chicago (57,880) Cincinnati (51,565) **Les Steckel 1-3	100 177 3 211 488 166 177 377 144 147 177 133 199 144 177 348 66 29 31 31 31 42 19 20 20 20 20 20 20 20 20 20 20 20 20 20
8/6 8/13 8/19 8/26 8/29 8/29 10/25 10/25 10/23 10/30 11/26 11/27 12/17 1	W 28 L 7 L 7 L 10 L 10 L 10 L 10 L 10 L 10 L	St. Louis Cards at London (32.8-8) Baltimore (56.04) at Seattle (54.402) Denver (59.435) Soon (3-8) INFC Central at Cleveland (70.087) San Francisco (58.167) Detroit (58.254) Deltoit (58.254) Deltoit (58.254) Deltoit (58.254) Deltoit (58.254) Deltoit (58.256) Olaiss (62.136) at Tampa Bay (47.567) (0T) Detroit (58.256) Deltoit (58.910) At Tampa Bay (55.236) (0T) at St. Louis Cards (38.796) Tampa Bay (59.239) Green Bay (60.113) at Pittsburgh (58.417) at New Orleans (59.502) at Detroit (79.169) Cincinnati (51.565) **Les Steckel** 1-3) Atlanta (51.693) Miami (54.003) Philadelphia (51.743) at St. Louis Cards (35.864) Son (3-13) INFC Central San Diego (57.276) at Detroit (57.511) Seattle (57.511) Seattle (57.511) Seattle (57.571) status (59.425) at La. Raiders (49.276)	10 17 3 21 48 16 17 37 14 17 17 29 14 17 13 19 14 348 6 29 31 31 31 42 19 20 35 28 20 35 23
8/6 8/13 8/19 8/26 Regui, Finisi 9/18 9/25 10/2 10/30 11/6 10/30 11/6 11/27 12/17 12	W 28 L 7 Y W 19 W 19 W 19 W 19 W 19 W 19 W 19 W	St. Louis Cards at London (32.8-8 Baltimore (56.061) at Seattle (54.402) Denver (59.435) Son (3-8) Son (3-8) NFC Central at Cleveland (70.087) San Francisco (58.167) At Tampa Bay (47.567) (OT) Detroit (58.254) Dallas (52.45) Dallas (52.45) Dallas (52.45) Dallas (52.16) at Chicago (59.632) Houston (58.910) at St. Louis Cards (38.796) Tampa Bay (95.238) (OT) at St. Louis Cards (38.796) Tampa Bay (95.238) Green Bay (95.238) (OT) at St. Louis Cards (38.796) Tampa Bay (59.239) Green Bay (69.13) at Pittsburgh (58.417) at New Orleans (59.502) at Detroit (79.169) Chicago (57.880) Chicago (57.880) Chicago (57.880) Milmai (54.003) Philadelphia (51.743) at St. Louis Cards (35.864) Son (3-13) NFC Central San Diego (57.276) at Philadelphia (55.942) Atlanta (53.955) at Detroit (57.511) Seattle (57.171) Seattle (57.171) Seattle (57.171) Seattle (57.171) at Tampa Bay (47.405) at L.A. Raiders (49.276) Detroit (57.956)	100 177 3 21 48 48 166 177 14 147 177 133 19 14 177 13 348 42 19 20 28 20 20 23 25 21 26 26 27 28 28 28 28 28 28 28 28 28 28 28 28 28
8/6 8/13 8/19 8/28 8/29 8/29 10/2 10/3 10/30 10/30 11/6 11/13 11/20 12/17 12/1	W 28 L 7 V 19 W 19 W 19 W 19 W 19 W 19 W 19 W 19	St. Louis Cards at London (32.8-8 Baltimore (56.061) at Seattle (54.402) Denver (59.435) Son (3-8) Son (3-8) NFC Central at Cleveland (70.087) San Francisco (58.167) At Tampa Bay (47.567) (OT) Detroit (58.254) Dallas (52.45) Dallas (52.45) Dallas (52.45) Dallas (52.16) at Chicago (59.632) Houston (58.910) at St. Louis Cards (38.796) Tampa Bay (95.238) (OT) at St. Louis Cards (38.796) Tampa Bay (95.238) Green Bay (95.238) (OT) at St. Louis Cards (38.796) Tampa Bay (59.239) Green Bay (69.13) at Pittsburgh (58.417) at New Orleans (59.502) at Detroit (79.169) Chicago (57.880) Chicago (57.880) Chicago (57.880) Milmai (54.003) Philadelphia (51.743) at St. Louis Cards (35.864) Son (3-13) NFC Central San Diego (57.276) at Philadelphia (55.942) Atlanta (53.955) at Detroit (57.511) Seattle (57.171) Seattle (57.171) Seattle (57.171) Seattle (57.171) at Tampa Bay (47.405) at L.A. Raiders (49.276) Detroit (57.956)	10 17 3 21 48 16 17 37 14 17 17 29 14 17 13 19 14 348 6 29 31 31 31 42 19 20 35 28 20 35 23
8/6 8/13 8/13 8/13 8/26 Regur Finisi 9/25 10/2 10/30 10/30 11/3 11/27 12/17 12	W 28 L 7 V 19 W 19 W 19 W 19 W 19 W 19 W 19 W 19	St. Louis Cards at London (32.84 Baltimore (56.061) at Seattle (54.402) Denver (59.435) Son (3-8) INFC Central at Cleveland (70.087) San Francisco (58.167) San Francisco (58.167) Jertori (58.254) Dallas (62.136) at Chicago (59.363) Houston (58.910) At Green Bay (55.236) (0T) at St. Louis Cards (38.796) Tampa Bay (59.239) Green Bay (60.113) at St. Louis Cards (38.796) Tampa Bay (59.239) Green Bay (60.113) at Pittsburgh (58.417) at New Orleans (59.502) at Detroit (79.169) Cincinnati (51.565) **Les Steckel** -3) NFC Central San Diego (57.276) at St. Louis Cards (38.5864) Son (3-13) INFC Central San Diego (57.276) at Detroit (57.511) Seattle (57.171) Seattle (57.171) Seattle (57.171) Seattle (57.171) Tampa Bay (47.405) at LAR Raiders (49.276) Detroit (57.933) at Chicago (57.517) Tampa Bay (67.947)	100 177 3 2148 166 177 377 144 177 129 144 177 173 191 144 173 191 202 282 203 166 244 245
8/6 8/13 8/19 8/26 Regui, Finisi 9/18 9/18 9/10/20 10/20 10/30 11/6 11/27 12/5 12/17	W 28 L 7 V 19 W 19 W 19 W 19 W 19 W 19 W 19 W 19	St. Louis Cards at London (32.8-8 Baltimore (56.061) at Seattle (54.402) Denver (59.435) Son (13-8) At Seattle (54.402) Denver (59.435) Son (13-8) NFC Central at Cleveland (70.087) San Francisco (58.167) at Tampa Bay (47.567) (OT) Detroit (58.254) Dallas (52.36) at Tampa Bay (47.567) (OT) at St. Louis Cards (38.796) Tampa Bay (59.239) Green Bay (60.113) at Pittsburgh (58.417) at A theory of the Control (79.169) Cincinnati (51.565) **Les Steckel (-3) Atlanta (51.693) Milami (54.003) Philadelphia (51.743) at St. Louis Cards (38.844) Son (3-13) NFC Central San Diego (57.276) at Detroit (79.159) Cincinnati (51.593) Milami (54.003) Philadelphia (57.743) at St. Louis Cards (38.864) Son (3-13) NFC Central San Diego (57.276) at Detroit (57.511) Seattle (57.511) Seattle (57.511) Seattle (57.513) Sat Chicago (57.593) at Chicago (57.593) at Chicago (57.577) Tampa Bay (46.494)	100 177 3 21 48 166 177 14 117 299 14 17 13 14 17 13 19 14 17 13 14 17 13 14 17 13 14 13 14 14 15 16 17 17 18 18 18 18 18 18 18 18 18 18 18 18 18



Keith Millard was named the NFL's 1989 Defensive Player of the Year.

11/25 11/29 12/8 12/16	L L L	17 7	Chicago (56,881) Washington (55,017) at San Francisco (61,384) Green Bay (51,197)	34 31 51 38 484
---------------------------------	-------------	---------	--	------------------------------------

Head Coach: Rud Grant

	Head Coach: Bud Grant					
Prese	aso	n (3	3-1)			
8/10	W	16	at Miami (41,129)	13		
8/17	W	41	Pittsburgh (56,887)	34		
8/24	L	10	Seattle (56,562)	27		
8/30	W	13	at Denver (69,373)	9		
Regul	ar S	Sea.	son (7-9)			
Finish	1: 31	rd i	n NFC Central			
9/8	W	28	San Francisco (57,375)	21		
9/15	W	31	at Tampa Bay (46,188)	16		
9/19	L	24	Chicago (61,242)	33		
9/29	W	27	at Buffalo (45,667)	20		
10/6				13		
10/13	L	17	at Green Bay (Mil.) (54,674)	20		
10/20			San Diego (61,670)	17		
10/27			at Chicago (63,815)	27		
11/3	W	16	Detroit (58,012)	13		
11/10	L	17	Green Bay (59,970)	27		
11/17	L	21	at Detroit (54,647)	41		
11/24			New Orleans (54,117)	30		
12/1	W	28	at Philadelphia (54,688)	23		
12/8	W	26	Tampa Bay (51,593)	7		
12/15		13	at Atlanta (14,167)	14		
12/22			Philadelphia (49,722)	37		
	3	346		359		

Head Coach: Jerry Burns

Prese	aso	n (3	3-1)	
8/9	W	3Ò	Miami (52,865)	16
8/16	W	29	Denver (53,193)	27
8/22	L	17	at Seattle (57,730)	27
8/30	W	23	at Indianapolis (57,969)	20
Regul	ar S	Sea.	son (9-7)	
Finish	1: 2	nd i	n NFC Central	
9/7	L	10	Detroit (54,851)	13
9/14	W	23		10
9/21	W	31	Pittsburgh (56,795)	7
9/28	W	42	Green Bay (60,478)	7
10/5	L	0	at Chicago (63,921)	23
10/12	W	27	at San Francisco (58,637) (OT)	24
10/19	W	23	Chicago (62,851)	7
10/26	L	20	Cleveland (59,133)	23
11/2	L	38	at Washington (51,928) (OT)	44
11/9	W	24	at Detroit (53,725)	10
11/16	L	20	N.Y. Giants (62,003)	22
11/23	L	20	at Cincinnati (53,003)	24
11/30	W	45	Tampa Bay (56,235)	13
12/7	W	32	at Green Bay (47,637)	6
12/14				23
12/21		33	New Orleans (51,209)	17
	- 3	398		273

1987						
Head	Head Coach: Jerry Burns					
Prese						
8/15	L	17	at New Orleans (52,884)	23		
8/22	W	37	Indianapolis (49,304)	13		
8/29	L	27	New England (49,339)	38		
			at Denver (74,081)	17		
			son (8-7)			
Finish	: 21	nd i	n NFC Central			
9/13	W	34	Detroit (57,061)	19		
9/20	W	21	at L.A. Rams (63,367)	16		

10/4	L 16		23
10/11		at Chicago (32,113)	27
10/18			20
10/26	W 34		27
11/1	L 17	Denver (51,011)	27
11/8	W 31	L.A. Raiders (57,150)	20
11/15	W 23	Tampa Bay (48,605)	17
11/22	W 24	Atlanta (53.866)	13
11/26	W 44	at Dallas (54,229) (OT)	38
12/6	L 24	Chicago (62,331)	30
12/13	L 10	at Green Bay (Milw.) (47,059)	16
12/20	W 17	at Detroit (27,693)	14
12/26	L 24	Washington (59,160) (OT)	27
	336	, , ,	335
		und Playoffs	
(Supe	rdomo	New Orleans, LA)	
	iuoille,	NEW Ulicalis, LA)	
1/3/88		New Orleans (68,127)	10
NFC [W 44 Division	New Orleans (68,127) al Playoffs	10
NFC I (Cand	W 44 Division lestick	New Orleans (68,127) al Playoffs Park, San Francisco, CA)	10
NFC I (Cand	W 44 Division lestick	New Orleans (68,127) al Playoffs	10 24
NFC I (Cand 1/9/88 NFC (W 44 Division lestick W 36 Champi	New Orleans (68,127) I Playoffs Park, San Francisco, CA) San Francisco (62,547) onship Game	
NFC I (Cand 1/9/88 NFC ((RFK	W 44 Division lestick l W 36 Champi Stadiun	New Orleans (68,127) al Playoffs Park, San Francisco, CA) San Francisco (62,547) onship Game n, Washington, DC)	
NFC I (Cand 1/9/88 NFC ((RFK	W 44 Division lestick l W 36 Champi Stadiun	New Orleans (68,127) I Playoffs Park, San Francisco, CA) San Francisco (62,547) onship Game	
NFC I (Cand 1/9/88 NFC ((RFK	W 44 Division lestick l W 36 Champi Stadiun	New Orleans (68,127) al Playoffs Park, San Francisco, CA) San Francisco (62,547) onship Game n, Washington, DC)	24
NFC I (Cand 1/9/88 NFC I (RFK 1/17/8)	W 44 Division lestick W 36 Champi Stadiun B L 10	New Orleans (68,127) al Playoffs Park, San Francisco, CA) San Francisco (62,547) onship Game n, Washington, DC)	24

1988				
			: Jerry Burns	
Prese	aso	n (3	3-1)	
8/7		20		23
8/14		28		
8/21	W	19	at Phoenix Cards (45,429) (OT)	16
8/26		24	Miami (51,463)	17
			son (11-5)	
Finish	1: 2	nd i	n NFC Central	
9/4		10	at Buffalo (76,783)	13
9/11		36		6
	W			7
9/25				21
10/2		7	at Miami (59,867)	24
	W		Tampa Bay (55,374)	13
10/16		14	Green Bay (59,053)	34
10/23			at Tampa Bay (48,020)	20
10/30		21	at San Francisco (60,738)	24
	W		Detroit (55,573)	17
11/13			at Dallas (57,830)	3
11/20				3
11/24				0
12/4	W	45	New Orleans (61,215)	3
12/11	L	6	at Green Bay (48,892)	18
12/19		28		27
		106		233
			und Playoffs	
			Minneapolis, MN)	
12/26			L.A. Rams (57,666)	17
			al Playoffs	
			Park, San Francisco, CA)	
1/1/89	L	9	San Francisco (61,848)	34

Head Coach: Jerry Burns						
Prese						
8/12	W	23	Kansas City at Memphis (63,528)	13		
8/21	W	24	Washington (50,213)	13		
8/26	L	14	at L.A. Rams (45,087)	24		
9/1	W	17	Cincinnati (49,867)	10		
Reaul	ar S	Sea	son (10-6)			
Finish	: N	FC	Central Champions			
9/10		38		7		
9/17	Ĺ		at Chicago (66,475)	38		
9/24		14		27		
10/1		17	Tampa Bay (54,817)	3		
		24		17		
10/15				14		
10/22	W	20		7		
10/30	L	14	at N.Y. Giants (76,041)	24		
11/5	W	23		21		
11/12	W	24	at Tampa Bay (56,271)	10		
11/19		9	at Philadelphia (65,944)	10		
11/26	L	19	at Green Bay (Milw.) (55,592)	20		
12/3	W	27	Chicago (60,664)	16		
12/10	W	43	Atlanta (58.116)	17		
12/17	L	17	at Cleveland (70,777) (OT)	23		
12/25	W	29	Cincinnati (58,829)	21		
	3	351	, , ,	275		
NFC D	ivi	sior	nal Playoffs			
			Park, San Francisco, CA)			

		San Francisco	

Head Prese	aso	n (3	
8/11	L	10	New Orleans (48,154)
8/19	W	23	at Cleveland (60,989)
8/26	W	22	Houston (46,191)

0.04	14/ 00	-1 Minus (44 000)	47
8/31 Roam		at Miami (44,689) son (6-10)	17
		SUII (0-10) NFC Central	
9/9	L 21		24
	W 32		3
9/23		at Chicago (65,420)	19
		Tampa Bay (54,462) (OT)	23
		Detroit (57,586)	34
10/15	L 24	at Philadelphia (66,296)	32
	L 10		24
11/4	W 27		22
11/11	W 17		7
11/18	W 24	at Seattle (59,735)	21
11/25	W 41	Chicago (58,866)	13
12/2	W 23	Green Bay (62,058)	7
12/9	L 15	at N.Y. Giants (76,121)	23
12/16	L 13	at Tampa Bay (47,272)	26
12/22	L 24	L.A. Raiders (53,899)	28
12/30	L 17	San Francisco (51,590)	20
	351	, ,	326
1001			

	1991					
17	Head Coach: Jerry Burns					
	Preseason (2-2)					
	8/3 L 21 at New Orleans (58,953)	24				
	8/10 W 34 Pittsburgh (44,959)	24				
	8/17 L 24 at Cincinnati (56,358) (OT)	27				
23	8/23 W 31 Cleveland (45,925)	7				
5) 21	Regular Season (8-8)					
16	Finish: 3rd in NFC Central					
17	9/1 L 6 at Chicago (64,112)	10				
	9/8 W 20 at Atlanta (50,936)	19				
	9/15 W 17 San Francisco (59,148)	14				
13	9/22 L 0 at New Orleans (68,591)	26				
6	9/29 L 6 Denver (55,031)	13				
7	10/6 L 20 at Detroit (63,423)	24				
21	10/13 W 34 Phoenix Cards (51,209)	7				
24	10/20 L 23 at New England (45,367) (OT)	26				
13	10/27 W 28 at Phoenix Cards (45,447)	(
34	11/3 W 28 Tampa Bay (35,737)	13				
20	11/11 L 17 Chicago (59,001)	34				
24	11/17 W 35 at Green Bay (57,614)	21				
17	11/24 L 14 Detroit (51,644)	34				
3 0 3	12/8 W 26 at Tampa Bay (41,091)	24				
3	12/15 W 20 L.A. Rams (61,518)	14				
0	12/21 L 7 Green Bay (52,860)	27				
.3	301	306				
18						
27	1992					
233	Head Coach: Dennis Green					
	Preseason (4-0)					
47	8/8 W 24 Buffalo (36,603)	3				
17	0/0 W 24 Dullato (30,003)	,				

12/21	201	Green Bay (52,860)	27 306
1992			
		ı: Dennis Green	
Prese	ason (4		
8/8	W 24		3
8/15		Kansas City (38,132)	0
8/24		at Cleveland (55,775)	3
	W 30		0
		son (11-5)	
		Central Champions	
	W 23		20
9/13			31
		Tampa Bay (48,113)	20
9/27	W 42	at Cincinnati (53,847)	.7
10/4	W 21	Chicago (60,992)	20
10/15	W 31	Detroit (52,816)	14
10/25	L 13	Washington (59,098)	15
	W 38		10
	W 35		.7
	L 13		17
	W 17		13
	W 31		17
12/6	L 17	at Philadelphia (65,280)	28 20
12/13	W 6	San Francisco (60,685)	
			3 7
12/21	W 27 374	Green Bay (61,461)	249
NEC E		and Disnette	249
		ound Playoffs Minneapolis, MN)	
		Washington (57.353)	24
1/2/93	L /	wasiiiiyiuii (37,333)	24
1993			

Head Coach: Dennis Green					
Prese	ason (4-1)			
8/1	W 13	at Dallas (60,110)	7		
8/7	W 20	Buffalo at Berlin, Germany	(67,132) 6		
		Seattle (42,240)	10		
8/21	L 20	at Kansas City (73,080)	27		
8/26	W 30	Pittsburgh (41,512)	13		
		son (9-7)			
Finis	h: 2nd	in NFC Central			
9/5	L 7	at L.A. Raiders (44,120)	24		
9/12	W 10	Chicago (57,921)	7		
9/26	W 15	Green Bay (61,746)	13		
10/3	L 19	at San Francisco (63,071)	38		

10/10 W 15 Tampa Bay (54,215)	0	11/3 L 6 Kansas City (59,552)	21	10/10 L 22 Chicago (64,107)	24
10/25 W 19 at Chicago (64,677)	12	11/10 L 23 at Seattle (50,794) 11/17 W 16 at Oakland (41,183) (OT)	42	10/17 L 23 at Detroit (76,516) 10/24 W 40 San Francisco (64,109)	25
10/31 L 27 Detroit (53,428) 11/7 L 17 San Diego (55,527)	30 30	11/17 W 16 at Oakland (41,183) (OT) 11/24 L 17 Denver (59,142)	13 21	10/24 W 40 San Francisco (64,109) 10/31 W 23 at Denver (75,021)	16 20
11/14 W 26 at Denver (67,329)	23	12/1 W 41 Arizona (45,767)	17	11/8 W 27 Dallas (64,111)	17
11/21 L 10 at Tampa Bay (40,848) 11/28 L 14 New Orleans (53,030)	23 17	12/8 W 24 at Detroit (46,043) 12/15 W 21 Tampa Bay (49,302)	22 10	11/14 W 27 at Chicago (66,944) (OT) 11/28 W 35 San Diego (64,232)	24 27
12/5 W 13 at Detroit (63,216)	0	12/22 L 10 at Green Bay (59,306)	38	12/6 L 17 at Tampa Bay (65,741)	24
12/12 L 20 Dallas (63,321) 12/19 W 21 at Green Bay (Milw.) (54,773)	37 17	298 NFC First-Round Playoffs	315	12/12 L 28 at Kansas City (78,932) 12/20 W 24 Green Bay (64,203)	31
12/19 W 21 at Green Bay (Milw.) (54,773) 12/26 W 30 Kansas City (59,236)	10	(Texas Stadium, Irving, TX)		12/26 W 34 at N.Y. Giants (78,095)	20 17
12/31 W 14 at Washington (42,836)	9	12/28 L 15 Dallas (64,682)	40	1/2/00 W 24 Detroit (64,103)	17
277 NFC First-Round Playoffs	290	1997		399 NFC First-Round Playoffs	335
(Giants Stadium, East Rutherford, NJ)		Head Coach: Dennis Green		(Metrodome, Minneapolis, MN)	
1/9/94 L 10 N.Y. Giants (75,089)	17	Preseason (3-2)		1/9/00 W 27 Dallas (64,056) NFC Divisional Playoffs	10
1994		7/26 W 28 Seattle at Canton (23,846) 8/2 W 26 St. Louis Rams (36,971)	26 6	(TWA Dome, St. Louis, MO) 1/16/00 L 37 St. Louis Rams (66,194)	
Head Coach: Dennis Green		8/8 L 3 at Buffalo (32,559)	19	1/16/00 L 37 St. Louis Rams (66,194)	49
Preseason (3-2) 7/31 L 9 at Dallas (59,062)	17	8/16 L 13 at Cincinnati (44,316) 8/22 W 28 San Diego (44,300)	37 22	2000	
8/7 W 17 Kansas City at Tokyo, Japan (49,5	555) 9	Regular Season (9-7)		Head Coach: Dennis Green	
8/13 W 21 New Orleans (46,067) 8/20 L 19 at Seattle (45,497)	17 30	Finish: 4th in NFC Central 8/31 W 34 at Buffalo (79,139)	13	Preseason (1-3) 8/5 L 24 New Orleans (63,445)	25
8/26 W 31 Miami (46,933)	16	9/7 W 27 at Chicago (59,263)	24	8/12 L 7 at San Diego (43,805)	31
Regular Season (10-6) Finish: NFC Central Champions		9/14 L 14 Tampa Bay (63,697) 9/21 L 32 at Green Bay (60,115)	28 38	8/18 W 35 Arizona Cards (63,563) 8/24 L 30 at Indianapolis (51,337)	17 32
9/4 L 10 at Green Bay (59,487)	16	9/21 L 32 at Green Bay (60,115) 9/28 W 28 Philadelphia (55,149)	30 19	Regular Season (11-5)	32
9/11 W 10 Detroit (57,349)	3	10/5 W 20 at Arizona (45,550)	19	Finish: NFC Central Champions	
9/18 W 42 at Chicago (61,073) 9/25 W 38 Miami (64,035)	14 35	10/12 W 21 Carolina (62,625) 10/26 W 10 at Tampa Bay (66,815)	14 6	9/3 W 30 Chicago (64,104) 9/10 W 13 Miami (64,112)	27 7
10/2 L 7 at Arizona Cards (67,950)	17	11/2 W 23 New England (62,917)	18	9/17 W 21 at New England (60,292)	13
10/10 W 27 at N.Y. Giants (77,294) 10/20 W 13 Green Bay (63,041) (OT)	10	11/9 W 29 Chicago (63,443) 11/16 L 15 at Detroit (68,910)	22	10/1 W 31 at Detroit (76,438)	24 23
10/20 W 13 Green Bay (63,041) (OT) 10/30 W 36 at Tampa Bay (42,110)	10 13	11/16 L 15 at Detroit (68,910) 11/23 L 21 at N.Y. Jets (77,716)	38 23	10/9 W 30 Tampa Bay (64,162) 10/15 W 28 at Chicago (66,944)	16
11/6 W 21 New Orleans (57,564)	20	12/1 L 11 Green Bay (64,001)	27	10/22 W 31 Buffalo (64,116)	27
11/13 L 20 at New England (58,382) (OT) 11/20 L 21 N.Y. Jets (60,687)	26 31	12/7 L 17 at San Francisco (55,761) 12/14 L 13 Detroit (60,982)	28 14	10/29 L 13 at Tampa Bay (65,589) 11/6 L 20 at Green Bay (59,854) (OT)	41 26
11/27 L 17 Tampa Bay (47,259) (OT)	20	12/21 W 39 Indianapolis (54,107)	28	11/12 W 31 Arizona (64.223)	14
12/1 W 33 Chicago (61,483) (OT) 12/11 W 21 at Buffalo (66,501)	27 17	354 NFC First-Round Playoffs	359	11/19 W 31 Carolina (64,208) 11/23 W 27 at Dallas (63,878)	17 15
12/17 L 19 at Detroit (73,881)	41	(Giants Stadium, East Rutherford, NJ)		11/30 W 24 Detroit (64,214)	17
12/26 W 21 San Francisco (63,326) 356	14 314	12/27 W 23 N.Y. Giants (77,710) NFC Divisional Playoffs	22	12/10 L 29 at St. Louis Rams (66,273) 12/17 L 28 Green Bay (64,183)	40 33
	014	(3COM Park, San Francisco, CA)		12/24 L 10 at Indianapolis Colts (56,672)	31
NFC First-Round Playoffs		1/3/98 L 22 San Francisco (65,018)	38	397	371
(Metrodome, Minneapolis, MN) 1/1/95 L 18 Chicago (60,347)	35	1998		NFC Divisional Playoffs (Metrodome, Minneapolis, MN)	
(Metrodome, Minneapolis, MN) 1/1/95 L 18 Chicago (60,347)	35	1998 Head Coach: Dennis Green		NFC Divisional Playoffs (Metrodome, Minneapolis, MN) 1/6/01 W 34 New Orleans (63,881)	16
(Metrodome, Minneapolis, MN) 1/1/95 L 18 Chicago (60,347) 1995	35	1998 Head Coach: Dennis Green Preseason (4-0)		NFC Divisional Playoffs (Metrodome, Minneapolis, MN) 1/6/01 W 34 New Orleans (63,881) NFC Championship (Giants Stadium, East Rutherford, NJ)	
(Metrodome, Minneapolis, MN) 1/1/95 L 18 Chicago (60,347) 1995 Head Coach: Dennis Green Preseason (2-2)		1998 Head Coach: Dennis Green Preseason (4-0) 8/9 W 28 at 1 New England (54,111) 8/15 W 34 Kansas City (60,995)	0 0	NFC Divisional Playoffs (Metrodome, Minneapolis, MN) 1/6/01 W 34 New Orleans (63,881) NFC Championship	16 41
(Metrodome, Minneapolis, MN) 1/1/95 L 18 Chicago (60,347) 1995 Head Coach: Dennis Green Preseason (2-2) 87 W 23 at San Diego (47,934)	19	1998 Head Coach: Dennis Green Preseason (4-0) 8/9 W 28 at New England (54.111) 8/15 W 34 Kansas City (60.995) 8/22 W 25 at Carolina (64.569) (0T)	0 22	NFC Divisional Playoffs (Metrodome, Minneapolis, MN) 1/6/01 W 34 New Orleans (63,881) NFC Championship (Giants Stadium, East Rutherford, NJ)	
(Metrodome, Minneapolis, MN) 1/1/95 L 18 Chicago (60,347) 1995 Head Coach: Dennis Green Preseason (2-2) 87 W 23 at San Diego (47,934) 8/12 L 14 at Hew England (56,241) 8/18 W 20 Oakland (45,306)	19 21 17	1998 Head Coach: Dennis Green Preseason (4-0) 8/9 W 28 at New England (54,111) 8/15 W 34 Kansas City (60,995) 8/22 W 25 at Carolina (64,569) (OT) 8/22 W 42 San Diego (62,127) Regular Season (15-1)	0	NFC Divisional Playoffs (Metrodome, Minneapolis, MN) 1/6/01 W 34 New Orleans (63,881) NFC Championship (Glants Stadium, East Rutherford, NJ) 1/14/01 L 0 N.Y. Glants (79,310) 2001 Head Coach: Dennis Green (1st 15	
(Metrodome, Minneapolis, MN) 1/1/95 L 18 Chicago (60,347) 1995 Head Coach: Dennis Green Preseason (2-2) 8/7 W 23 at San Diego (47,934) 8/12 L 14 at New England (56,241) 8/18 W 20 Oakland (45,306) 8/26 L 13 Kansas (b) (39,349)	19 21	1998 Head Coach: Dennis Green Preseason (4-0) 8/9 W 28 at New England (54.111) 8/15 W 34 Kansas City (60.995) 8/28 W 42 San Diego (62.127) Regular Season (15-1) Finish: NFC Central Champions	0 22 28	NFC Divisional Playoffs (Metrodorme, Minneapolis, MN) 1/6/01 W 34 New Orleans (63,881) NFC Championship (Glants Stadium, East Rutherford, NJ) 1/14/01 L 0 N.Y. Glants (79,310) 2001 Head Coach: Dennis Green (1st 15 games), Mike Tice (final game)	
(Metrodome, Minneapolis, MN) 1/1/95 L 18 Chicago (60,347) 1995 Head Coach: Dennis Green Preseason (2-2) 8/7 W 23 at San Diego (47,934) 8/12 L 14 at New England (56,241) 8/18 W 20 Oakland (45,306) 8/26 L 13 Kansas City (39,349) Regular Season (8-8) Finish: 4th in NFC Central	19 21 17 17	1998 Head Coach: Dennis Green Preseason (4-0) 8/9 W 28 at New England (54,111) 8/15 W 34 Kansas City (60,995) 8/22 W 25 at Carolina (64,569) (OT) 8/28 W 42 San Diego (62,127) Regular Season (15-1) Finish: NFC Central Champions 9/13 W 38 at St. Louis Rams (56,234) 9/13 W 38 at St. Louis Rams (56,234)	0 22 28 7 31	NFC Divisional Playoffs (Metrodome, Minneapolis, MN) 1/6/01 W 34 New Orleans (63,881) NFC Championship (Giants Stadium, East Rutherford, NJ) 1/14/01 L 0 N.Y. Giants (79,310) 2001 Head Coach: Dennis Green (1st 15 games), Mike Tice (final game) Preseason (4-0) 8/11 W 28 New Orleans (46,752)	
(Metrodome, Minneapolis, MM) 1/1/95 L 18 Chicago (60,347) 1995 Head Coach: Dennis Green Preseason (2-2) 8/7 W 23 at San Diego (47,934) 8/12 L 14 at New England (56,241) 8/18 W 20 Oakland (45,306) 8/26 L 13 Kansas City (39,349) Regular Season (8-8) Finish: 4th in NFC Central 9/3 L 14 at Chicago (63,036)	19 21 17 17	1998 Head Coach: Dennis Green Preseason (4-0) W 28 at New England (54,111) 8/15 W 34 kansas City (60,995) 8/22 W 25 at Carolina (64,569) (0T) 8/28 W 42 San Diego (62,127) Regular Season (15-1) Finish: NFC Central Champions 9/6 W 31 Tampa Bay (62,538) 9/13 W 38 at St. Louis Rams (56,234) 9/20 W 29 Detroit (63,010) 10/20	0 22 28 7 31 6	NFC Divisional Playoffs (Metrodome, Minneapolis, MN) 1/6/01 W 34 New Orleans (63,881) NFC Championship (Glants Stadium, East Rutherford, NJ) 1/14/01 L 0 N.Y. Glants (79,310) 2001 Head Coach: Dennis Green (1st 15 games), Mike Tice (final game) Preseason (4-d) 8/11 W 28 New Orleans (46,752) at San Antonio, TX	41
(Metrodome, Minneapolis, MN) 1/1/95 L 18 Chicago (60,347) 1995 Head Coach: Dennis Green Preseason (2-2) 8/7 W 23 at San Diego (47,934) 8/12 L 14 at New England (56,241) 8/18 W 20 Oaktand (45,306) 8/26 L 13 Kansas City (39,349) Regular Season (8-8) Finish: 4th in NFC Central 9/3 L 14 at Chicago (63,036) 9/10 W 20 Detroit (52,234) 9/17 L 17 Dallas (60,088) (0T)	19 21 17 17 17 31 10 23	1998 Head Coach: Dennis Green Preseason (4-0) 8/9 W 28 at New England (54.111) 8/15 W 34 Kansas City (60.995) 8/22 W 25 at Carolina (64.599) (0T) 8/28 W 42 San Diego (52.127) Regular Season (15-1) Finish: NFC Central Champions 9/6 W 31 Tampa Bay (62.538) 9/13 W 38 at St. Louis Rams (56.234) 9/20 W 29 Detroit (63.107) 9/27 W 31 at Chicago (57.783) 10/15 W 37 at Green Bay (69.849)	0 22 28 7 31 6 28 24	NFC Divisional Playoffs (Metrodorme, Minneapolis, MN) 1/6/01 W 34 New Orleans (63,881) NFC Championship (Giants Stadium, East Rutherford, NJ) 1/14/01 L 0 N.Y. Giants (79,310) 2001 Head Coach: Dennis Green (1st 15 games), Mike Tice (final game) Preseason (4-0) 8/11 W 28 New Orleans (46,752) at San Antonio, TX 8/16 W 24 Pittsburgh (63,790) 8/24 W 28 Indianapolis (63,804)	21 10 21
(Metrodome, Minneapolis, MM) 1/1/95 L 18 Chicago (60,347) 1995 Head Coach: Dennis Green Preseason (2-2) 8/7 W 23 at San Diego (47,934) 8/12 L 14 at New England (56,241) 8/18 W 20 Oakland (45,306) 8/26 L 13 Kansas City (39,349) Regular Season (8-3) Finish: 4th in NFC Central 9/3 L 14 at Chicago (63,036) 9/10 W 20 Detroit (52,234) 9/17 L 17 Dallas (60,088) (OT) 9/24 W 44 at Pittsburgh (57,853)	19 21 17 17 17 31 10 23 24	1998	0 22 28 7 31 6 28 24 7	NFC Divisional Playoffs (Metrodome, Minneapolis, MN) 1/6/01 W 34 New Orleans (63,881) NFC Championship (Giants Stadium, East Rutherford, NJ) 1/14/01 L 0 N.Y. Giants (79,310) 2001 Head Coach: Dennis Green (1st 15 games), Mike Tice (final game) Preseason (4-0) 8/11 W 28 New Orleans (46,752) at San Antonio, TX 8/16 W 24 Pittsburgh (63,790) 8/24 W 28 Indianapolis (63,804) 8/31 W 20 at Miami (90,136)	41 21 10
(Metrodome, Minneapolis, MN) 1/1/95 L 18 Chicago (60,347) 1995 Head Coach: Dennis Green Preseason (2-2) 8/7 W 23 at San Diego (47,934) 8/12 L 14 at New England (56,241) 8/18 W 20 Oakland (45,306) 8/26 L 13 Kansas City (39,349) Regular Season (8-3) Finish: 4th in NFC Central 9/3 L 14 at Chicago (63,035) 9/10 W 20 Detroit (52,224) 9/17 L 17 Daltas (60,088) (OT) 9/24 W 44 at Pittsburgh (57,853) 10/8 W 23 Houston (56,430) (OT)	19 21 17 17 17 31 10 23	1998 Head Coach: Dennis Green Preseason (4-0) 8/9 W 28 at New England (54.111) 8/15 W 34 Kansas City (60.995) 8/22 W 25 at Carolina (64.599) (0T) 8/28 W 42 San Diego (52.127) Regular Season (15-1) Finish: NFC Central Champions 9/6 W 31 Tampa Bay (62.538) 9/13 W 38 at St. Louis Rams (56.234) 9/20 W 29 Detroit (63.107) 9/27 W 31 at Chicago (57.783) 10/15 W 37 at Green Bay (69.849)	0 22 28 7 31 6 28 24	NFC Divisional Playoffs (Metrodorme, Minneapolis, MN) 1/6/01 W 34 New Orleans (63,881) NFC Championship (Giants Stadium, East Rutherford, NJ) 1/14/01 L 0 N.Y. Giants (79,310) 2001 Head Coach: Dennis Green (1st 15 games), Mike Tice (final game) Preseason (4-0) 8/11 W 28 New Orleans (46,752) at San Antonio, TX 8/16 W 24 Pittsburgh (63,790) 8/24 W 28 Indianapolis (63,804)	21 10 21
(Metrodome, Minneapolis, MM) 1/1/95 L 18 Chicago (60,347) 1995 Head Coach: Dennis Green Preseason (2-2) 8/7 W 23 at San Diego (47,934) 8/12 L 14 at New England (56,241) 8/18 W 20 Oakland (45,306) 8/26 L 13 Kansas City (39,349) Regular Season (8-3) Finish: 4th in NFC Central 9/3 L 14 at Chicago (63,036) 9/10 W 20 Detroit (52,234) 9/17 L 17 Dallas (60,088) (07) 9/24 W 44 at Pittsburgh (57,853) 10/8 W 23 Houston (56,430) (07) 10/15 L 17 at Tampa Bay (55,703) (07) 10/15 L 17 at Tampa Bay (63,5703)	19 21 17 17 17 31 10 23 24 17 20 38	1998 Head Coach: Dennis Green Preseason (4-0) 8/9 W 28 at New England (54,111) 8/15 W 34 Kansas City (60,995) 8/22 W 25 at Carolina (64,569) (OT) 8/28 W 42 San Diego (62,127) Regular Season (15-1) Flinish: NFC Central Champions 9/6 W 31 Tampa Bay (62,538) 9/13 W 38 at St. Louis Rams (56,234) 9/27 W 31 at Chicago (57,783) 10/5 W 37 at Creen Bay (59,849) 10/18 W 41 Washington (64,004) 10/25 W 34 at Detroit (77,885) 11/1 L 24 at Tampa Bay (64,979) 11/8 W 31 New Ofleans (63,779)	0 22 28 7 31 6 28 24 7 13 27 24	NFC Divisional Playoffs (Metrodome, Minneapolis, MN) 1/6/01 W 34 New Orleans (63,881) NFC Championship (Glants Stadium, East Rutherford, NJ) 1/14/01 L 0 N.Y. Glants (79,310) 2001	21 10 21 7
(Metrodome, Minneapolis, MM) 1/1/95 L 18 Chicago (60,347) 1995 Head Coach: Dennis Green Preseason (2-2) 8/7 W 23 at San Diego (47,934) 8/12 L 14 at New England (56,241) 8/18 W 20 Oakland (45,306) 8/26 L 13 Kansas City (39,349) Regular Season (8-8) Finish: 4th in NFC Central 9/3 L 14 at Chicago (63,036) 9/10 W 20 Detroit (52,234) 9/17 L 17 Dallas (60,088) (0T) 9/24 W 44 at Pittsburgh (57,853) 10/8 W 23 Houston (56,430) (0T)	19 21 17 17 17 31 10 23 24 17 20	1998 Head Coach: Dennis Green Preseason (4-0) W 28 at New England (54,111) 8/15 W 34 kansas City (60,995) 8/22 W 25 at Carolina (64,569) (0T) 8/28 W 42 San Diego (62,127) Regular Season (15-1) Finish: NFC Central Champions 9/15 W 31 Tampa Bay (62,538) 9/13 W 38 at St. Louis Rams (56,234) 9/20 W 29 Detroit (63,107) 9/27 W 31 at Chicago (57,783) 10/15 W 37 at Green Bay (169,849) 10/18 W 41 Washington (64,004) 10/25 W 34 at Detroit (77,885) 11/16 L 24 at Tampa Bay (64,979)	0 22 28 7 31 6 28 24 7 13 27	NFC Divisional Playoffs (Metrodome, Minneapolis, MN) 1/6/01 W 34 New Orleans (63,881) NFC Championship (Glants Stadium, East Rutherford, NJ) 1/14/01 L 0 N.Y. Glants (79,310) 2001 Head Coach: Dennis Green (1st 15 games), Mike Tice (final game) Preseason (4-d) 8/11 W 28 New Orleans (46,752) at San Antonio, TX 8/16 W 24 Pittsburgh (63,790) 8/24 W 28 Indianapolis (63,804) 8/31 W 20 at Miami (60,136) Regular Season (5-11) Finish: 4th in NFC Central	21 10 21 7
(Metrodome, Minneapolis, MN) 1/1/95 L 18 Chicago (60,347) 1995 Head Coach: Dennis Green Preseason (2-2) 87 W 23 at San Diego (47,934) 8/12 L 14 at New England (56,241) 8/18 W 20 Oaktand (45,306) 8/26 L 13 Kansas City (39,349) Regular Season (8-8) Finish: 4th in NFC Central 9/3 L 14 at Chicago (63,036) 9/10 W 20 Detroit (52,234) 9/17 L 17 Dallas (60,088) (07) 9/24 W 44 at Pittsburgh (57,853) 10/8 W 23 Houston (56,430) (07) 10/15 L 17 at Tampa Bay (55,703) (07) 10/30 L 6 Chicago (61,238) 11/5 W 27 Green Bay (62,839) 11/5 W 27 Green Bay (62,839) 11/1/2 W 30 at Arizona Cards (51,342) (07)	19 21 17 17 17 31 10 23 24 17 20 38 14 24 24	Head Coach: Dennis Green	0 22 28 7 31 6 28 24 7 13 27 24 3 14 36	NFC Divisional Playoffs	21 10 21 7 24 17 16 28
(Metrodome, Minneapolis, MN) 1/1/95 L 18 Chicago (60,347) 1995 Head Coach: Dennis Green Preseason (2-2) 8/7 W 23 at San Diego (47,934) 8/12 L 14 at New England (56,241) 8/18 W 20 Oakland (45,306) 8/26 L 13 Kansas City (39,349) Regular Season (8-8) Finish: 4th in NFC Central 9/3 L 14 at Chicago (63,036) 9/10 W 20 Detroit (52,234) 9/17 L 17 Dallas (60,088) (0T) 9/24 W 44 at Pittsburgh (57,853) 10/8 W 23 Houston (56,430) (0T) 10/25 L 21 at Green Bay (60,332) 10/30 L 6 Chicago (61,238) 11/15 W 27 Green Bay (62,339) 11/12 W 30 at Arizona Cards (51,342) (0T)	19 21 17 17 17 31 10 23 24 17 20 38 14 24	1998	0 22 28 7 31 6 28 24 7 13 27 24 3 14	NFC Divisional Playoffs	21 10 21 7 24 17 16 28 28 26
(Metrodome, Minneapolis, MM) 1/1/95 L 18 Chicago (60,347) 1995 Head Coach: Dennis Green Preseason (2-2) 87 W 23 at San Diego (47,934) 8/12 L 14 at New England (56,241) 8/18 W 20 Oakland (45,306) 8/26 L 13 Kansas City (39,349) Regular Season (8-8) Finish: 4th in NFC Central 9/3 L 14 at Chicago (63,036) 9/10 W 20 Detroit (52,234) 9/17 L 17 Dallas (60,088) (0T) 9/24 W 44 at Pittsburgh (57,853) 10/8 W 23 Houston (56,430) (0T) 10/22 L 21 at Green Bay (60,332) 10/5 W 27 Green Bay (62,839) 11/5 W 27 Green Bay (62,839) 11/12 W 30 at Arizona Cards (51,042) (0T) 11/19 W 43 New Orleans (58,108) 11/23 L 38 at Detroit (74,559) 12/3 W 31 Tampa Ray (52,879)	19 21 17 17 17 31 10 23 24 17 20 38 14 24 24 24 24	Head Coach: Dennis Green Preseason (4-0) W 28 at New England (54,111) 8/15 W 34 kansas City (60,995) 8/22 W 25 at Carolina (64,569) (0T) 8/28 W 42 San Diego (62,127) Regular Season (15-1) Finish: NFC central Champions 9/6 W 31 Tampa Bay (62,538) 9/13 W 38 at St. Louis Rams (56,234) 9/20 W 29 Detroit (63,107) 9/27 W 31 at Chicago (57,783) 10/15 W 37 at Green Bay (64,979) 11/18 W 41 Washington (64,004) 10/25 W 34 at Detroit (77,885) 11/1 L 24 at Tampa Bay (64,979) 11/18 W 31 New Orleans (63,779) 11/18 W 31 New Orleans (63,779) 11/15 W 46 Chicago (64,471) 11/26 W 46 Chicago (64,471) 11/26 W 48 Chicago (64,471) 11/26 W 48 Chicago (64,471) 11/26 W 48 Chicago (64,471) 11/27 W 38 at Baltimore Ravens (69,074) 12/20 W 30 Jacksonville (64,638)	0 22 28 7 31 6 28 24 7 13 27 24 3 14 36 22 28	NFC Divisional Playoffs	21 10 21 7 24 17 168 286 13 41
(Metrodome, Minneapolis, MM) 1/1/95 L 18 Chicago (60,347) 1995 Head Coach: Dennis Green Preseason (2-2) 8/7 W 23 at San Diego (47,934) 8/12 L 14 at New England (56,241) 8/18 W 20 Oakland (45,306) 8/26 L 13 Kansas Chy (93,9349) Regular Season (8-8) Finish: 4th in NFC Central 9/3 L 14 at Chicago (63,036) 9/10 W 20 Detroit (52,234) 9/17 L 17 Dallas (60,088) (0T) 9/24 W 44 at Pittsburgh (57,853) 10/8 W 23 Houston (56,430) (0T) 10/15 L 17 at Tampa Bay (55,703) (0T) 10/22 L 21 at Green Bay (60,332) 10/30 L 6 Chicago (61,238) 11/12 W 30 at Arizona Cards (51,342) (0T) 11/19 W 43 New Orleans (58,108) 11/23 L 38 at Detroit (74,559) 12/3 W 21 Tampa Bay (52,879) 12/9 W 27 Cleveland (47,984)	19 21 17 17 17 23 24 17 20 38 14 24 24 24 44 17 11	Head Coach: Dennis Green	0 22 28 7 31 6 28 24 7 13 27 24 3 14 36 22 28 10 16	NFC Divisional Playoffs	21 10 21 7 24 17 16 28 26 13 41 48
(Metrodome, Minneapolis, MM) 1/1/95 L 18 Chicago (60,347) 1995 Head Coach: Dennis Green Preseason (2-2) 87 W 23 at San Diego (47,934) 8/12 L 14 at New England (56,241) 8/18 W 20 Oakland (45,306) 8/26 L 13 Kansas City (39,349) Regular Season (8-8) Finish: 4th in NFC Central 9/3 L 14 at Chicago (63,036) 9/10 W 20 Detroit (52,234) 9/17 L 17 Dallas (60,088) (0T) 9/24 W 44 at Pittsburgh (57,853) 10/8 W 23 Houston (56,430) (0T) 10/25 L 21 at Green Bay (65,033) 11/12 W 30 at Arizona Cards (51,342) (0T) 11/19 W 43 New Orleans (58,108) 11/19 W 31 Tampa Bay (52,879) 12/19 W 27 Cleveland (47,984) 12/18 L 30 at San Francisco (64,975) 12/18 L 30 at San Francisco (64,975)	19 21 17 17 17 31 10 23 24 17 17 20 38 14 24 24 24 17 11 37 27 27	Head Coach: Dennis Green Preseason (4-0)	0 22 28 7 31 6 28 24 7 13 27 24 3 14 36 22 28	NFC Divisional Playoffs	21 10 21 7 24 17 16 28 26 13 41 48 16 16 13
(Metrodome, Minneapolis, MN) 1/1/95 L 18 Chicago (60,347) 1995 Head Coach: Dennis Green Preseason (2-2) 87 W 23 at San Diego (47,934) 8/12 L 14 at New England (56,241) 8/18 W 20 Oaktand (45,306) 8/26 L 13 Kansas City (39,349) Regular Season (8-8) Finish: 4th in NFC Central 9/3 L 14 at Chicago (63,036) 9/10 W 20 Detroit (52,234) 9/17 L 17 Dallas (60,088) (07) 9/24 W 44 at Pittsburgh (57,853) 10/8 W 23 Houston (56,430) (07) 10/15 L 17 at Tampa Bay (55,703) (07) 10/30 L 6 Chicago (61,238) 11/5 W 27 Green Bay (62,839) 11/5 W 27 Green Bay (62,839) 11/19 W 43 New Orleans (58,108) 11/19 W 43 New Orleans (58,108) 11/23 L 38 at Detroit (74,559) 12/3 W 31 Tampa Bay (52,879) 12/9 W 27 Cleveland (47,984) 12/18 L 30 at San Francisco (64,975)	19 21 17 17 17 31 10 23 24 17 20 38 14 24 24 44 17 11 37 37	Head Coach: Dennis Green	0 22 28 7 31 6 28 24 7 13 27 24 3 14 36 22 28 10 16 296	NFC Divisional Playoffs	21 10 21 7 24 17 16 28 26 61 31 41 48 48 16 13 21 21
(Metrodome, Minneapolis, MM) 1/1/95 L 18 Chicago (60,347) 1995 Head Coach: Dennis Green Preseason (2-2) 87 W 23 at San Diego (47,934) 8/12 L 14 at New England (56,241) 8/18 W 20 Oakland (45,306) 8/26 L 13 Kansas City (39,349) Regular Season (8-8) Finish: 4th in NFC Central 9/3 L 14 at Chicago (63,036) 9/10 W 20 Detroit (52,234) 9/17 L 17 Dallas (60,088) (0T) 9/24 W 44 at Pittsburgh (57,853) 10/8 W 23 Houston (56,430) (0T) 10/25 L 21 at Green Bay (65,033) 11/12 W 30 at Arizona Cards (51,342) (0T) 11/19 W 43 New Orleans (58,108) 11/19 W 31 Tampa Bay (52,879) 12/19 W 27 Cleveland (47,984) 12/18 L 30 at San Francisco (64,975) 12/18 L 30 at San Francisco (64,975)	19 21 17 17 17 31 10 23 24 17 17 20 38 14 24 24 24 17 11 37 27 27	Head Coach: Dennis Green	0 22 28 7 31 6 28 24 7 13 27 24 3 14 36 22 28 10 16	NFC Divisional Playoffs	21 10 21 7 24 17 16 28 26 13 41 41 48 81 16 13 21 22 24 22 24 27 27 27 27 28 28 29 29 29 29 29 29 29 29 29 29 29 29 29
(Metrodome, Minneapolis, MN) 1/1/95 L 18 Chicago (60,347) 1995 Head Coach: Dennis Green Preseason (2-2) 8/7 W 23 at San Diego (47,934) 8/12 L 14 at New England (56,241) 8/18 W 20 Oakland (45,306) 8/26 L 13 Kansas City (39,349) Regular Season (8-8) Finish: 4th in NFC Central 9/3 L 14 at Chicago (63,036) 9/10 W 20 Detroit (52,234) 9/17 L 17 Dallas (60,088) (0T) 9/24 W 44 at Pittsburgh (57,853) 10/8 W 23 Houston (56,430) (0T) 10/15 L 17 at Tampa Bay (55,703) (0T) 10/22 L 21 at Green Bay (62,839) 11/5 W 27 Green Bay (62,839) 11/19 W 43 New Orleans (58,108) 11/19 W 43 New Orleans (58,108) 11/23 L 38 at Detroit (74,559) 12/3 W 31 Tampa Bay (52,879) 12/9 W 27 Cleveland (47,984) 12/18 L 30 at San Francisco (64,975) 12/24 L 24 at Cincinnati (34,568) Head Cnach: Dennis Green	19 21 17 17 17 31 10 23 24 17 17 20 38 14 24 24 24 17 11 37 27 27	Head Coach: Dennis Green Preseason (4-0)	0 22 28 7 7 31 6 6 28 8 24 7 7 13 3 14 36 22 28 8 10 16 296 21	NFC Divisional Playoffs	21 10 21 7 16 28 26 13 41 48 16 13 21 24 27 33
(Metrodome, Minneapolis, MN) 1/1/95 L 18 Chicago (60,347) 1995 Head Coach: Dennis Green Preseason (2-2) 8/7 W 23 at San Diego (47,934) 8/12 L 14 at New England (56,241) 8/18 W 20 Oakland (45,306) 8/26 L 13 Kansas City (39,349) Regular Season (8-8) Finish: 4th in NFC Central 9/3 L 14 at Chicago (63,036) 9/10 W 20 Detroit (52,234) 9/17 L 17 Dallas (60,088) (0T) 9/24 W 44 at Pittsburgh (57,853) 10/8 W 23 Houston (56,430) (0T) 10/15 L 17 at Tampa Bay (55,703) (0T) 10/22 L 21 at Green Bay (62,839) 11/5 W 27 Green Bay (62,839) 11/19 W 43 New Orleans (58,108) 11/19 W 43 New Orleans (58,108) 11/23 L 38 at Detroit (74,559) 12/3 W 31 Tampa Bay (52,879) 12/9 W 27 Cleveland (47,984) 12/18 L 30 at San Francisco (64,975) 12/24 L 24 at Cincinnati (34,568) Head Cnach: Dennis Green	19 21 17 17 17 31 10 23 24 17 20 38 14 24 24 24 24 17 37 27 37 37 27 38 38	Head Coach: Dennis Green Preseason (4-0)	0 22 28 7 31 6 28 24 7 13 27 24 3 14 36 22 28 10 16 296	NFC Divisional Playoffs	21 10 21 7 24 17 16 28 26 13 41 41 48 41 21 22 27 33 24 21 21 21 21 21 21 21 21 21 21 21 21 21
(Metrodome, Minneapolis, MM) 1/1/95 L 18 Chicago (60,347) 1995 Head Coach: Dennis Green Preseason (2-2) 8/7 W 23 at San Diego (47,934) 8/12 L 14 at New England (56,241) 8/18 W 20 Oakland (45,306) 8/26 L 13 Kansas City (39,349) Regular Season (8-8) Finish: 4th in NFC Central 9/3 L 14 at Chicago (60,036) 9/10 W 20 Detroit (52,234) 9/17 L 17 Dallas (60,038) (0T) 9/24 W 44 at Pittsburgh (57,853) 10/8 W 23 Houston (56,430) (0T) 10/15 L 17 at Tampa Bay (55,703) (0T) 10/22 L 21 at Green Bay (63,339) 11/5 W 27 Green Bay (62,839) 11/5 W 27 Green Bay (62,839) 11/12 W 30 at Arizona Cards (51,342) (0T) 11/19 W 43 New Orleans (58,108) 11/23 L 38 at Detroit (74,559) 12/3 W 31 Tampa Bay (52,679) 12/18 L 30 at San Francisco (64,975) 12/18 L 30 at San Francisco (64,975) 12/19 L 24 at Cincinnati (34,568) Head Coach: Dennis Green Preseason (1-3) 8/3 W 23 San Diego (34,367) (0T) 8/8 L 12 Butfalo (36,297)	19 21 17 17 17 17 31 10 23 24 17 20 38 14 24 24 44 17 11 37 27 385	Head Coach: Dennis Green Preseason (4-0)	0 22 28 7 7 31 6 6 28 8 24 7 7 13 3 14 36 22 28 8 10 16 296 21	NFC Divisional Playoffs	21 10 21 7 24 17 16 28 26 13 3 41 48 48 16 13 21 24 27 33 24 27 33 24 27 33 24 24 24 24 25 26 36 36 36 36 36 36 36 36 36 36 36 36 36
(Metrodome, Minneapolis, MM) 1/1/95 L 18 Chicago (60,347) 1995 Head Coach: Dennis Green Preseason (2-2) 8/7 W 23 at San Diego (47,934) 8/12 L 14 at New England (56,241) 8/18 W 20 Oakland (45,306) 8/26 L 13 Kansas City (39,349) Regular Season (8-3) Finish: 4th in NFC Central 9/3 L 14 at Chicago (63,036) 9/10 W 20 Detroit (52,234) 9/17 L 17 Dallas (60,088) (07) 9/24 W 44 at Pittsburgh (57,853) 10/8 W 23 Houston (56,430) (07) 10/15 L 17 at Tampa Bay (55,703) (07) 10/15 L 17 at Tampa Bay (63,332) 10/30 L 6 Chicago (61,238) 11/15 W 27 Green Bay (62,839) 11/17 W 30 at Arizona Cards (51,342) (07) 11/19 W 43 New Orleans (58,108) 11/23 L 38 at Detroit (74,559) 12/3 W 31 Tampa Bay (52,879) 12/9 W 77 Cleveland (47,984) 12/18 L 30 at San Francisco (64,975) 12/24 L 24 at Cincinnati (34,568) 412 1996 Head Coach: Dennis Green Preseason (1-3) 8/8 L 12 Buffalo (36,297) 8/8 L 12 Buffalo (36,297) 8/8 L 12 Buffalo (36,297) 8/8 L 12 Buffalo (36,297)	19 21 17 17 17 31 10 23 24 17 20 38 14 24 24 24 24 24 37 37 37 37 37 385	Head Coach: Dennis Green	0 22 28 7 7 31 6 6 28 8 24 7 7 13 3 14 36 22 28 8 10 16 296 21	NFC Divisional Playoffs	21 10 21 7 24 17 16 28 26 13 41 41 48 41 21 22 27 33 24 21 21 21 21 21 21 21 21 21 21 21 21 21
(Metrodome, Minneapolis, MM) 1/1/95 L 18 Chicago (60,347) 1995 Head Coach: Dennis Green Preseason (2-2) 8/7 W 23 at San Diego (47,934) 8/12 L 14 at New England (56,241) 8/18 W 20 Oakland (45,306) 8/26 L 13 Kansas (10; 193,349) Regular Season (8-3) Finish: 4th in NFC Central 9/3 L 14 at Chicago (63,035) 9/10 W 20 Detroit (52,224) 9/17 L 17 Daltas (90,088) (0T) 9/24 W 44 at Pittsburgh (57,853) 10/8 W 23 Houston (56,430) (0T) 10/15 L 17 at Tampa Bay (55,703) (0T) 10/15 L 17 at Tampa Bay (65,379) 11/12 W 30 at Arizona Cards (51,342) (0T) 11/19 W 43 New Orleans (56,108) 11/23 L 38 at Detroit (74,559) 12/3 W 31 Tampa Bay (52,679) 12/9 W 7 Cleveland (47,984) 12/18 L 30 at San Francisco (64,975) 12/24 L 24 at Cincinnati (34,568) Head Coach: Dennis Green Preseason (1-3) 8/8 W 23 San Diego (34,367) (0T) 8/8 L 12 Buffalo (36,297) 8/9 L 17 at Milami (55,98) 8/23 L 13 at New Orleans (35,728) Regular Season (9-7) Regular Season (9	19 21 17 17 17 17 31 10 23 24 17 20 38 14 24 24 44 17 11 37 27 385	Head Coach: Dennis Green	0 22 28 7 7 311 6 6 28 24 4 3 14 336 22 28 10 16 296 21 30	NFC Divisional Playoffs	21 10 21 7 24 17 16 28 26 13 41 41 48 41 21 22 27 33 24 21 21 21 21 21 21 21 21 21 21 21 21 21
(Metrodome, Minneapolis, MM) 1/1/95 L 18 Chicago (60,347) 1995 Head Coach: Dennis Green Preseason (2-2) 87 W 23 at San Diego (47,934) 8/12 L 14 at New England (56,241) 8/18 W 20 Oakland (45,306) 8/26 L 13 Kansas City (39,349) Regular Season (8-8) Finish: 4th in NFC Central 9/3 L 14 at Chicago (63,036) 9/10 W 20 Detroit (52,234) 9/17 L 17 Dallas (60,088) (07) 9/24 W 44 at Pittsburgh (57,853) 10/8 W 23 Houston (56,430) (07) 10/15 L 17 at Tampa Bay (55,703) (07) 10/15 L 17 at Tampa Bay (55,703) (07) 11/19 W 31 New Orleans (58,108) 11/5 W 27 Green Bay (62,839) 11/12 W 31 Tampa Bay (52,879) 12/3 W 31 Tampa Bay (52,879) 12/3 W 31 Tampa Bay (52,879) 12/3 L 38 at Detroit (74,559) 12/3 L 30 at San Francisco (64,975) 12/4 L 24 at Cincinnati (34,568) 412 1996 Head Coach: Dennis Green Preseason (1-3) 8/3 W 23 San Diego (34,367) (07) 8/8 L 12 Buffalo (36,297) 8/19 L 17 at Miami (55,598) 8/23 L 13 at New Orleans (35,728) Regular Season (9-7) Finish: Second in NFC Central	19 21 17 17 17 17 19 23 24 17 20 38 14 24 24 44 17 11 37 37 375 27 385 24 16	Head Coach: Dennis Green	0 22 28 7 7 311 6 6 28 4 7 7 133 24 3 3 14 4 36 22 28 28 29 6 21 30 6 6 7 7 7 1 30 3 6 17	NFC Divisional Playoffs	21 10 21 7 24 17 16 28 26 13 41 41 48 16 13 21 24 27 33 24 29 39 39 39 39 30 30 30 30 30 30 30 30 30 30 30 30 30
(Metrodome, Minneapolis, MN) 1/1/95 L 18 Chicago (60,347) 1995 Head Coach: Dennis Green Preseason (2-2) 8/7 W 23 at San Diego (47,934) 8/12 L 14 at New England (56,241) 8/18 W 20 Oakland (45,306) 8/26 L 13 Kansas City (39,349) Regular Season (8-8) Finish: 4th in NFC Central 9/3 L 14 at Chicago (63,036) 9/10 W 20 Detroit (52,234) 9/17 L 17 Dallas (60,088) (07) 10/15 L 17 at Tampa Bay (55,703) (07) 10/15 L 17 at Tampa Bay (55,703) (07) 10/15 L 17 at Tampa Bay (63,332) 10/30 L 6 Chicago (61,238) 11/5 W 27 Green Bay (62,839) 11/12 W 30 at Arizona Cards (51,342) (07) 11/19 W 43 New Orleans (58,108) 11/23 L 38 at Detroit (74,559) 12/3 W 31 Tampa Bay (52,879) 12/9 W 27 Cleveland (47,984) 12/18 L 30 at San Francisco (64,975) 12/24 L 24 at Clincinnati (34,568) 412 1996 Head Coach: Dennis Green Preseason (1-3) 8/8 L 12 Buffalo (36,297) 8/8 L 12 Buffalo (36,297) 18/9 L 17 at Milami (55,598) 8/23 L 13 at New Orleans (35,728) Regular Season (9-7) Finish: Second in NFC Central 9/1 W 17 Detroit (52,972) 9/8 W 23 at Atlantal (26,88)	19 21 17 17 17 17 19 20 23 24 17 20 35 27 27 27 27 27 27 27 27 27 27 27 27 27	Head Coach: Dennis Green	0 22 28 7 7 311 6 6 28 24 4 3 14 336 22 28 10 16 296 21 30	NFC Divisional Playoffs	21 10 21 7 24 177 166 28 266 133 21 24 41 48 48 163 21 24 27 33 24 49 39 39 39 39 39 30 30 30 30 30 30 30 30 30 30 30 30 30
(Metrodome, Minneapolis, MN) 1/1/95 L 18 Chicago (60,347) 1995 Head Coach: Dennis Green Preseason (2-2) 8/7 W 23 at San Diego (47,934) 8/12 L 14 at New England (56,241) 8/18 W 20 Oakland (45,306) 8/26 L 13 Kansas City (39,349) Regular Season (8-8) Finish: 4th in NFC Central 9/3 L 14 at Chicago (63,036) 9/10 W 20 Detroit (52,234) 9/17 L 17 Dallas (60,088) (0T) 9/24 W 44 at Pittsburgh (57,853) 10/8 W 23 Houston (56,430) (0T) 10/15 L 17 at Tampa Bay (55,703) (0T) 10/22 L 21 at Green Bay (63,339) 11/5 W 27 Green Bay (62,839) 11/5 W 27 Green Bay (62,839) 11/19 W 43 New Orleans (58,108) 11/19 W 43 New Orleans (58,108) 11/19 W 27 Cleveland (47,954) 12/19 L 24 at Cincinnati (34,568) 412 1996 Head Coach: Dennis Green Preseason (1-3) 8/3 W 23 San Diego (34,367) (0T) 8/8 L 12 Butfalo (36,297) 8/9 L 7 at Milami (55,598) 8/23 L 13 at New Orleans (35,728) Regular Season (9-7) Finish: Second in NFC Central 9/1 W 17 Detroit (52,972) 9/8 W 23 at Atlanta (42,688) 9/15 W 20 at Chicago (61,301)	19 21 17 17 17 17 31 10 23 24 17 17 27 385 24 16 13 17 14	Head Coach: Dennis Green Preseason (4-0)	0 22 28 7 7 31 6 6 28 8 24 4 3 14 36 6 22 28 10 16 296 21 30 36 6 17 13	NFC Divisional Playoffs	21 100 21 7 24 17 7 24 17 16 28 26 26 13 3 41 41 48 41 27 3 3 24 19 29 3 29 4 19 4 19 4 19 4 19 4 19 4 19 4 19 4
(Metrodome, Minneapolis, MM) 1/1/95 L 18 Chicago (60,347) 1995 Head Coach: Dennis Green Preseason (2-2) 8/7 W 23 at San Diego (47,934) 8/12 L 14 at New England (56,241) 8/18 W 20 Oakland (45,306) 8/26 L 13 Kansas City (39,349) Regular Season (8-8) Finish: 4th in NFC Central 9/3 L 14 at Chicago (63,036) 9/10 W 20 Detroit (52,234) 9/17 L 17 Dallas (60,088) (0T) 9/24 W 44 at Pittsburgh (57,853) 10/8 W 23 Houston (56,430) (0T) 10/15 L 17 at Tampa Bay (55,703) (0T) 10/22 L 21 at Green Bay (63,329) 11/19 W 32 Houston (56,430) (0T) 11/19 W 43 New Orleans (58,108) 11/19 W 43 New Orleans (58,108) 11/23 L 38 at Detroit (74,559) 12/3 W 31 Tampa Bay (52,879) 12/9 W 27 Cleveland (47,934) 12/18 L 30 at San Francisco (64,975) 12/14 L 24 at Cincinnati (34,568) 412 1996 Head Coach: Dennis Green Preseason (1-3) 8/3 W 23 San Diego (34,367) (0T) 8/8 L 12 Buffalo (36,297) 8/9 L 17 at Miami (55,598) Regular Season (9-7) Finish: Second in NFC Central 9/1 W 17 Detroit (52,972) 9/8 W 23 at Albanta (70,970)	19 21 17 17 17 17 17 17 23 24 17 20 23 24 44 17 17 13 17 27 27 385 24 16 13 17 14 21 15	Head Coach: Dennis Green	0 22 28 7 7 31 6 6 28 8 24 7 7 31 32 7 24 3 3 14 4 29 6 22 28 22 28 21 30 36 6 17 13 38 14 14	NFC Divisional Playoffs	21 10 21 7 24 177 166 28 266 133 21 24 41 48 48 163 21 24 27 33 24 49 39 39 39 39 39 30 30 30 30 30 30 30 30 30 30 30 30 30
(Metrodome, Minneapolis, MN) 1/1/95 L 18 Chicago (60,347) 1995 Head Coach: Dennis Green Preseason (2-2) 8/7 W 23 at San Diego (47,934) 8/12 L 14 at New England (56,241) 8/18 W 20 Oakland (45,306) 8/26 L 13 Kansas City (39,349) Regular Season (8-3) Finish: 4th in NFC Central 9/3 L 14 at Chicago (63,036) 9/10 W 20 Detroit (52,234) 9/17 L 17 Dallas (60,088) (0T) 9/24 W 44 at Pittsburgh (57,853) 10/8 W 23 Houston (56,430) (0T) 10/15 L 17 at Tampa Bay (55,703) (0T) 10/15 L 17 at Tampa Bay (63,332) 10/30 L 6 Chicago (61,238) 11/12 W 30 at Arizona Cards (51,342) (0T) 11/19 W 43 New Orleans (58,108) 11/23 L 38 at Detroit (74,559) 12/3 W 31 Tampa Bay (52,879) 12/9 W 77 Cleveland (47,984) 12/18 L 30 at San Francisco (64,975) 12/24 L 24 at Cincinnati (34,568) 412 1996 Head Coach: Dennis Green Preseason (1-3) 8/8 W 32 San Diego (34,367) (0T) 8/8 L 12 Buffalo (36,297) 8/9 L 17 at Milami (55,598) 8/23 L 13 at New Orleans (35,728) Regular Season (9-7) Finish: Second in NFC Central 9/1 W 17 Detroit (52,972) Finish: Second in NFC Central 9/1 W 17 Detroit (52,972) Finish: Second in NFC Central 9/1 W 17 Detroit (52,972) Finish: Second in NFC Central 9/1 W 17 Detroit (52,972) Fig. W 23 Green Bay (64,168)	19 21 17 17 17 17 19 20 23 24 14 24 44 44 17 11 37 27 27 385 24 16 13 17 14 21	Head Coach: Dennis Green	0 22 28 7 31 6 6 28 8 24 7 7 13 32 7 24 4 36 22 28 8 10 16 296 21 30 36 17 13 38	NFC Divisional Playoffs	21 10 21 7 16 28 26 13 41 41 48 16 13 21 24 27 33 22 41 19 39 39 0 17



9/22 9/29 10/13 10/20 10/27 11/3 11/10 11/17 11/24 12/1 12/8 12/15 12/21 12/29	L 14 L 23 W 31 L 7 W 25 L 24 L 20 W 31 L 17 L 24 L 22 W 32 W 20 W 38 390	Carolina (63,945) at Seattle (65,212) Detroit (64,013) at N.Y. Jets (78,516) Chicago (64,122) at Tampa By (65,667) N.Y. Giants (64,005) Green Bay (64,153) at Tempa By (64,153) at New England (68,436) Atlanta (63,947) (OT) at New Orleans (67,851) Milami (64,285) at Detroit (60,233)	21 48 24 20 7 38 27 21 24 30 26 31 17 36

Head Prese			: Mike Tice	
8/9	L	14	Jacksonville (63,370)	16
8/16			at Kansas City (75,634)	26
			at Oakland (37,411)	-6
			Arizona (63,473)	31
			son (9-7)	
			n NFC North	
9/7	W	30	at Green Bay (70,505)	25
9/14			Chicago (64,144)	13
9/21	W	23	at Detroit (60,865)	13
9/28	W	35	San Francisco (64,111)	7
10/5	W	39	at Atlanta (70,427)	26
10/19	W	28	Denver (64,381)	20
10/26	L	17	N.Y. Giants (64,114)	29
11/2	L	27	Green Bay (64,482)	30
11/9	L	28	at San Diego (64,738)	42
11/16	L	18	at Oakland (56,653)	28
11/23	W	24	Detroit (63,946)	14
11/30	L	17	at St. Louis (66,134)	48
12/7			Seattle (63,968)	7
12/14			at Chicago (61,804)	13
12/20				20
12/28		17	at Arizona (52,734)	18
		116		252

2004							
	Head Coach: Mike Tice Preseason (2-2)						
8/14			Arizona (63,658)	6			
8/16			at Atlanta (70,623)	27			
8/22	w	23	San Francisco (63,960)	10			
8/28		21		23			
			son (8-8)				
			n NFC North				
9/12	W	35	Dallas (64,105)	17			
9/20	L	16	at Philadelphia (67,676)	27			
9/26	W	27	Chicago (64,163)	22			
10/10	W	34	at Houston (70,718) (OT)	28			
10/17	W	38		31			
			Tennessee (64,108)	3			
10/31				34			
11/8		28		31			
11/14			at Green Bay (70,671)	34			
11/21				19			
11/28			Jacksonville (64,004)	16			
12/5				24			
12/12	L	23		27			
12/19				27			
12/24			Green Bay (64,311)	34			
1/2/05		18	at Washington (76,876)	21			
		105		395			
			und Playoffs				
			eld, Green Bay, WI)	4-			
			Green Bay (71,705)	17			
			al Playoffs				
			icial Field, Philadelphia, PA)	27			
1/ 10/03	L	14	Philadelphia (67,722)	21			

2005									
Head	Head Coach: Mike Tice								
Prese	aso	n (S	3-1)						
8/14	W	27	Kánsas City (63,621)	16					
8/16	L	21	at N.Y. Jets (76,441)	28					
8/22	W	19		16					
8/28		23		21					
			son (9-7)						
			n NFC North						
9/11		13	Tampa Bay (63,939)	24					
9/18	L		at Cincinnati (65,763)	37					
9/25				16					
10/2		10		30					
10/16		3	at Chicago (62,143)	28					
10/23		23	Green Bay (64,278)	20					
10/30	L		at Carolina (73,502)	38					
11/6	W		Detroit (63,813)	14					
11/13			at N.Y. Giants (78,637)	21					
11/21		20	at Green Bay (70,610)	17					
11/27			Cleveland (63,814)	12					
12/4		21	at Detroit (61,375)	16					
12/11		27	St. Louis (64,005)	13					
12/18		3	Pittsburgh (64,136)	18					
12/25			at Baltimore (70,246)	30					
1/1/06		34	Chicago (64,023)	10					
	ŝ	306		344					
2006									
			: Brad Childress						
Prese	a\$0	II (2	2-1-1)						

Head Coach: Brad Childress							
Prese	aso	n (2	?-1-1)				
8/14	L	13	Oakland (63,278)	16			
8/19	W	17	at Pittsburgh (57,813)	10			
			Baltimore (63,257)	7			
			at Dallas (60,299)	10			
Regula	ar S	eas	on (6-10)				
Finish:	3r	d in	NFC North				
9/11	W	19	at Washington (90,608)	16			
9/17	W	16	Carolina (63,623) (OT)	13			
9/24	L	16	Chicago (63,754)	19			
10/1	L	12	at Buffalo (71,972)	17			
10/8	W	26	Detroit (63,906)	13			
10/22	W	31	at Seattle (63,118)	13			
10/30	L	7	New England (63,819)	31			
11/5		3	at San Francisco (68,088)	9			
11/12	L	17	Green Bay (63,924)	23			
11/19	L	20	at Miami (73,070)	24			
11/26	W	31	Arizona (63,483)	26			
12/3	L	13	at Chicago (62,221)	23			
12/10	W	30	at Detroit (60,861)	20			
12/17	L	13	N.Y. Jets (63,677)	26			
12/21	L	7	at Green Bay (70,864)	9			
12/31	L	21	St. Louis (63,557)	41			
	2	82		327			

2007				
Head	Co	ach	: Brad Childress	
Prese	aso	n (2	2-2)	
8/10	L	1Ò	St. Louis (62,666)	13
8/17	W	37	at N.Y. Jets (75,851)	20
8/25	L	13	at Seattle (66,723)	30
			Dallas (62,938)	14
Regu	lar S	Sea	son (8-8)	
Finisl	h: 21	nd i	n NFC North	
9/9	W	24	Atlanta (62,815)	3
9/16	L	17		20
9/23	L	10		13
9/30		16		23
10/14		34	at Chicago (62,174)	31
10/21	L	14	at Dallas (63,432)	24
10/28	L	16	Philadelphia (63,019)	23
11/4	W	35		17
11/11		0	at Green Bay (70,945)	34
11/18	W	29	Oakland (62,960)	22

1/25 2/2 2/9 2/17 2/23 2/30		at N.Y. Giants (78,591) Detroit (62,996) at San Francisco (68,050) Chicago (63,800) Washington (63,634) at Denver (76,084) (OT)	17 10 7 13 32 22 311
--	--	--	---

2008			
Head Co	ach	: Brad Childress	
Presease			
8/9 L	17	Seattle (62,545)	3
8/16 W	23	at Baltimore (70,585)	1
8/23 L	10	Pittsburgh (62,625)	1
8/28 L			1
		son (10-6)	
		North Champions	
9/8 L			2
9/14 L	15	Indianapolis (63,585)	1
9/21 W	20	Carolina (62,628)	1
9/28 L	17	at Tennessee (69,143) at New Orleans (70,015)	3
10/6 W	30	at New Orleans (70,015)	2
10/12 W	12	Detroit (62,867)	1
10/19 L			4
11/2 W	28	Houston (62,839)	2
11/9 W	28	Green Bay (63,845)	2
11/16 L	13	at Tampa Bay (65,278)	1
11/23 W 11/30 W	30	at Jacksonville (65,064)	1
11/30 W	34	Chicago (63,722)	1
12/7 W	20	at Detroit (50,444)	1
12/14 W	35	at Arizona (64,457)	1
		Atlanta (62,889)	2
	20		1
	379	,	33
NFC Firs	t-Ro	und Playoffs	
(Metrodo	me.	Minneapolis, MN)	
		Philadelphia (61,746)	2
		. (- / -/	
2009			
		: Brad Childress	
Presease 8/14 W		3-1) at Indianapolis (65,484)	

12/14 12/21			14 24
12/21	W 20		19
12/20	379	N.T. GIAILS (00,701)	333
NFC F		und Playoffs	000
		Minneapolis, MN)	
		Philadelphia (61,746)	26
		1 madospma (01,1 10)	
2009			
		: Brad Childress	
	ason (3		
8/14	W 13	at Indianapolis (65,484)	3
8/21	W 17	Kansas City (62,782)	13
	W 17		10
	L 31		35
		son (12-4)	
		North Champions	
	W 34		20
9/20		at Detroit (56,269)	13
9/27	W 27		24
10/5	W 30	Green Bay (63,846)	23
10/11	W 38		10
	W 33		31
10/25	L 17	at Pittsburgh (65,597)	27
11/1	W 38 W 27 W 35	at Green Bay (71,213)	26
11/15	W 27	Detroit (63,854)	10
11/22	W 35	Seattle (63,854)	9
	W 36		10
12/6	L 17	at Arizona (64,121)	30
12/13	W 30 L 7	Cincinnati (63,854)	10
			26
12/28			36
1/3/10		N.Y. Giants (63,854)	7
	470		312
		al Playoffs	
		Minneapolis, MN)	
		Dallas (63,547)	3
	hampi		
		New Orleans, LA)	04
1/24/10	IL 28	New Orleans (71,276) (OT)	31

VIKINGS ALL-TIME RECORD

	Won	Lost	Tied	Pct.	Games	Won Lost Tied Pct. Games
Pre-Season (1961-2009)	133	87	3	.603	223	NFC Regular and Post-Season3512769 .559636
Regular Season (1961-2009)	407	326	9	.555	742	AFC Regular and Post-Season757676
Post-Season (1961-2009)	19	26	0	.422	45	All Regular and Post-Season426
All Games (1961-2009)	559	439	12	.559	1,010*	
NFC Regular Season	332	254	9	.566	595	*Vikings faced Dallas in Playoff Bowl on 1/5/69, a post-season exhibition game after
AFC Regular Season	75	72	0	.510	147	being eliminated from playoffs. The game does not count in all-time post-season

VIKINGS VS. NFC CENTRAL SERIES VS. NFC NORTH

***1970-2001 Tampa Bay was not in NFC Central in 1976 and moved to NFC South for the 2002 season

Playoff Appearances (Since 1961)	Division Titles	Team	Total Games	All-Time Series	Titles
23- Minnesota Vikings	17- Minnesota Vikings	Chicago Bears	98	52-44-2	2
11- Chicago Bears	7-Chicago Bears	Detroit Lions	97	65-30-2	0
11- Green Bay Packers	5- Green Bay Packers	Green Bay Packers	98	48-49-1	4
7-Detroit Lions	5- Detroit Lions	Minnesota Vikings			2
6- Tampa Bay Buccaneers	3- Tampa Bay Buccaneers				

record and statistics from the game do not count. Total is 1,011 with Playoff Bowl.

VIKINGS ALL-TIME RECORDS BY MONTH (REGULAR & POST SEASON)

	Total Games	August W-L-T	September W-L-T	October W-L-T	November W-L-T	December W-L-T	January W-L-T	Totals
						3-2-0		
						3-5-0		
						1-1-0		2-2-0
Buffalo	11	1-0-0	1-3-0	2-1-0	0-0-0	3-0-0	0-0-0	7-4-0
Carolina	9	0-0-0	2-2-0	2-1-0	1-0-0	0-1-0	0-0-0	5-4-0
Chicago	98	0-0-0	14-13-0	16-16-0	11-5-0	10-9-2	1-1-0	52-44-2
						3-2-0		
						2-1-0		
						1-4-0		
Denver	12					0-1-0		
Detroit						14-10-0		
Green Bay	98	0-0-0	10-6-0	14-11-0	15-18-1	8-14-0	1-0-0	48-49-1
						0-0-0		
						2-4-0		
						1-1-0		
						3-2-0		
						2-1-0		
						1-1-0		
			4-2-0				2-1-0	
						5-1-0		
						0-2-0		
						0-3-0		
						4-2-0		
						1-2-0		
			0-1-0				0-0-0	
			7-3-1				1-3-0	
St. Louis	41	0-0-0	2-2-1	6-4-0	6-4-1	9-5-0	0-1-0	23-16-2
						1-1-0		
						5-2-0		
						2-2-0		7-4-0
			1-1-0					8-11-0
Totals	787	1-0-0	90-68-2	108-87-1	118-85-4	96-90-2	12-22-0	426-352-9

VIKINGS OVERTIME GAMES

26
45
30
28
13
20
22
36
ans 31
,

0

38

0

44

36

15

VIKINGS PRIME TIME/THANKSGIVING RECORD

MONDAY	/ NI	GHT	T RECORD	
Won 26.	Lo	st 2	25	
(H: 15-7, I				
10/26/70		13		3
9/20/71	W	16	at Detroit	13
10/25/71	W	10	Baltimore	3
9/24/72	L	21	Washington	24
10/23/72	L	10	at Chicago	13
11/19/73	L	14	at Atlanta	20
11/11/74	W	28	at St. Louis	24
10/27/75	W	13	at Chicago	9
10/4/76	W	17	Pittsburgh	6
11/29/76	L	16	at San Francisco	20
10/24/77	L	3		35
9/11/78	W			9
9/25/78	W	24	at Chicago	20
10/15/79	L	7		14
9/14/81	L	10	Oakland	36
11/2/81	L		at Denver	19
11/23/81	L			31
1/3/83	W	31		27
12/5/83	L	2		13
10/26/87	W			27
12/19/88	W			27
10/30/89	L			24
12/25/89	W			21
10/15/90	L	24		32
11/11/91	L	17		34
11/2/92		38		10
10/25/93		19		12
10/10/94	W			10
12/26/94	W			14
10/30/95	L	6	Chicago	14

I			0	AI VIII CO	ILUC
ı	11/19/01	w	28	N.Y. Giants	16
l	1/7/02	Ĺ	3		19
l	9/20/04	Ĺ	16		27
l	11/8/04	L	28	at Indianapolis	31
l	11/21/05	W	20	at Green Bay	17
l	9/11/06	W	16	at Washington	13
l	10/30/06	L	7	New England	31
l	12/17/07	W	20	Chicago	13
l	9/8/08	L			24
l	10/6/08	W			27
l	10/5/09	W			23
l	12/28/09	L	30	at Chicago (OT)	36
l	THURSD	AY I	NIG	HT RECORD	
l	Won 5,	Los	t 5		
l	(H: 4-3, A:	1-2)		
l	10/26/78	W	21	at Dallas	10
l	9/16/82	L	22	at Buffalo	23
l	9/8/83	L			48
l	11/29/84	L	17		31
l	9/19/85	L			24
l	10/15/92		31		14
l	10/20/94		13		
l	12/1/94	W			27
l	11/30/00	W			17
l	12/21/06	L	7	at Green Bay	9
	FRIDAY	DAY	/NI	GHT RECORD	
l	Won 1,	Los	t 2		
I	(H: 0-1, A:	1-1)		
I	9/22/67	L	3	at L.A. Rams	39
I	12/31/93	W	14	at Washington	9

L 31 Green Bay

W 40 at N.Y. Giants

W 47 Atlanta

W 30 at Detroit

SATURDAY NIGHT RECORD

	CONDA		u	I IILOOIID	
19 27	Won 15, Lost 14				
31	(H: 9-7, A:				
17	12/6/87	L	24	Chicago	30
13	11/13/88	W	43	at Dallas	3
31	12/3/89	W	27	Chicago	16
13	11/4/90	W	27	Denver	22
24	12/2/90	W	23	Green Bay	7
27	9/29/91	L	6	Denver	13
23	12/8/91	W	26	at Tampa Bay	24
36	10/31/93	L	27		30
	11/21/93	L	10	at Tampa Bay	23
	12/26/93	W	30	Kansas City	10
	9/17/95	L	17	Dallas (OT)	23
	11/17/96	W	16	at Oakland (OT)	13
10	12/8/96	W	24	at Detroit	22
23	9/28/97	W		Philadelphia	19
48	12/6/98	W	48	Chicago	22
31	12/20/98	W	50	Jacksonville	10
24	12/12/99				31
14	10/15/00	W	28		16
10	11/25/01	L		Chicago	13
27	9/29/02		23		48
17	12/8/02	L			26
9	9/14/03	W	24		14
	11/2/03	L			30
	10/17/04		38		31
	12/25/05	L	23	at Baltimore	30
	12/23/07	L	21	Washington	32
39	11/30/08			Chicago	14
9	12/6/09	L			30
34	12/20/09	L	7	at Carolina	26
	THANKS	GIVI	NG	DAY RECORD	
_	Won 5, L	ost	1		
	(H: 0-0. A:		•		
	, o o, n	,			_

27 at Detroit

23 at Detroit

38 at Detroit

46 at Dallas

W 27 at Dallas

44 at Dallas (OT)

SUNDAY NIGHT RECORD

SERIES STANDINGS

L 30 at San Francisco

at Green Bay

Tampa Bay

20 at Green Bay (OT)

13 Chicago

11 Green Bay

27

30 Tampa Bay

W 37

L

L

W 27 Dallas

W

ΔΒΙΖΩΝΔ

12/18/95

10/28/96

12/1/97

10/5/98

11/8/99

12/6/99

10/9/00

11/6/00

12/20/99 W 24 Green Bay

ANIZUN	A
Won 12.	Lost 10, Tied 0
	I, Away 6-6
	St. Louis 56-14
1967 (H)	St. Louis 34-24
	Minnesota 27-10
	St. Louis 19-17
1974 (A)	
1974* (H)	
1977 (H)	St. Louis 27-7
1979 (A)	St. Louis 37-7
	St. Louis 30-17
	St. Louis 41-31
1991 (H)	Minnesota 34-7
(A)	Minnesota 28-0
1994 (A)	Arizona 17-7
1995 (A)	Minnesota 30-24 (OT)
1996 (H)	Minnesota 41-17
1997 (A)	Minnesota 20-19
1998* (H)	Minnesota 41-21
2000 (H)	Minnesota 31-14
	Arizona 18-17
2006 (H)	
2008 (A)	
	Arizona 30-17
*NFC Div	visional Playoff Game

ATL	AN	TA
Won	16	10

MIL	AILANIA				
		Lost 10, Tied 0			
Hom	e 10-	4, Away 6-6			
1966		Atlanta 20-13			
1967		Atlanta 21-20			
1968	(H)	Minnesota 47-7			
1969	(A)	Atlanta 10-3			
1970		Minnesota 37-7			
1971	(H)	Minnesota 24-7			
1973		Atlanta 20-14			
1974	(H)	Minnesota 23-10			
1975		Minnesota 38-0			
1977	(A)	Minnesota 14-7			
1980	(H)	Minnesota 24-23			

NUO
1981 (A) Atlanta 31-30 1982 (H) Minnesota 30-24 1984 (H) Minnesota 30-24 1985 (A) Atlanta 14-13 1987 (H) Minnesota 24-13 1989 (H) Minnesota 24-13 1989 (A) Minnesota 20-19 1991 (A) Minnesota 20-19 1998 (A) Minnesota 17-14 2002 (H) Atlanta 30-27 (OT) 1999 (A) Minnesota 17-14 2002 (H) Atlanta 30-24 (OT) 2003 (A) Minnesota 39-26 2005 (A) Atlanta 30-10 2007 (H) Minnesota 24-3 2008 (H) Atlanta 24-17 *Super Bowl Tournament **NFC Championship Game
RAITIMORE

12/24/04

10/9/65

9/14/68

12/17/77

Won 3, Lost 0 (H: 1-0, A: 2-0)

37

15

27

24

17

24

20

23

26

BALIIMUKE			
Won 2, Lost 2, Tied 0 Home 1-0, Away 1-2 1998 (A) Minnesota 38-28 2001 (A) Baltimore 19-3			
2005 (A) Baltimore 30-23 2009 (H) Minnesota 33-31 BUFFALO			
Won 7, Lost 4, Tied 0 Home 3-1, Away 4-3			

1971	(H)	Minnesota 19-0
1975		Minnesota 35-13
1979		Minnesota 10-3
1982	(A)	Buffalo 23-22
1985	(A)	Minnesota 27-20
1988	(A)	Buffalo 13-10
1994	(A)	Minnesota 21-17
1997	(A)	Minnesota 34-13
2000	(H)	Minnesota 31-27
2002	(H)	Buffalo 45-39 (OT)
2006	(A)	Buffalo 17-12

CAROLINA				
	Won 5, Lost 4, Tied 0			
		2, Away 0-2		
1996	(H)	Minnesota 14-12		
1997	(H)	Minnesota 21-14		
2000	(H)	Minnesota 31-17		
2001	(H)	Carolina 24-13		
2002	(H)	Carolina 21-14		
2005	(A)	Carolina 38-13		
2006	(H)	Minnesota 16-13 (OT)		
2008	(H)	Minnesota 20-10		
2009	(A)	Carolina 26-7		
2000	(,,)	ouronna 20 7		
CHICAGO				
Won 52 Lost AA Tied 2				

14

7

21

11/27/69 Ŵ

11/26/87

11/24/88

11/23/95

11/26/98

11/23/00

W

W

w

UIIIU	nu	U
Won	52.	Lost 44, Tied 2
Home	31	-19. Away 21-25-2
(0-1)	n Cl	hampaign, IL)
1961	(H)	Minnesota 37-13
		Chicago 52-35
1962	(H)	Chicago 13-0
	(A)	Chicago 31-30
1963	(H)	
	(A)	Tie, 17-17
1964	(H)	
	(A)	
1965	(H)	Chicago 45-37
	(A)	Minnesota 24-17
1966	(H)	Chicago 13-10
	(A)	Chicago 41-28
1967	(H)	Chicago 17-7
	(A)	Tie, 10-10
1968	(H)	Chicago 27-17
	(A)	Chicago 26-17
1969	(A)	Minnesota 31-0
	(H)	Minnesota 31-14
1970	(A)	Minnesota 24-0
	(H)	Minnesota 16-13
1971	(H)	Chicago 20-17
	(A)	Minnesota 27-10

Chicago 13-10 Minnesota 23-10

1973	(A)	Minnesota 22-13
	(H)	
1974		Minnesota 11-7
	(A)	Minnesota 17-0
1975	ίΗί	Minnesota 28-3
		Minnesota 13-9
1976		Minnesota 20-19
		Chicago 14-13
1977		Minnesota 22-16 (OT)
	(A)	Chicago 10-7
1978	ίΑί	Minnesota 24-20
	ίΗί	Minnesota 17-14
1979		Chicago 26-7
	(H)	
1980	ίΑί	Minnesota 34-14
.000	ίΗί	Minnesota 34-14 Minnesota 13-7 Minnesota 24-21
1981	ίΗί	Minnesota 24-21
	(A)	Chicago 10-9
1982	(H)	
1983		Minnesota 23-14
	(H)	Chicago 19-13
1984	(A)	Chicago 16-7
		Chicago 34-3
1985		Chicago 33-24
		Chicago 27-9
1986	(A)	Chicago 23-0
	(H)	Minnesota 23-7
1987	(A)	Minnesota 23-7 Chicago 27-7 Chicago 30-24
	(H)	Chicago 30-24
1988	(A)	Minnesota 31-7
	(H)	Minnesota 28-27
1989	(A)	Chicago 38-7
	(H)	Minnesota 27-16
1990		Chicago 19-16
		Minnesota 41-13
1991		Chicago 10-6
		Chicago 34-17
1992		Minnesota 21-20
	(A)	Minnesota 38-10

1993 (H) Minnesota 10-7

(A) Minnesota 19-12 1994 (A) Minnesota 42-14

1972

(H) Minnesota 33-27(OT)	2007 (A) Dallac 24-14	(A) Minnesota 34-13	1997 (A) Green Bay 38-32
(H) Chicago 35-18	2007 (A) Dallas 24-14 2009 (H) Minnesota 34-3	(A) Minnesota 34-13 1999 (A) Detroit 25-23	(H) Green Bay 27-11
1995 (A) Chicago 31-14	#NFC Wild Card Game	(H) Minnesota 24-17	1998 (A) Minnesota 37-24
(H) Chicago 14-6	*NFC Divisional Playoff Game	2000 (A) Minnesota 31-24	(H) Minnesota 28-14
1996 (A) Minnesota 20-14 (H) Chicago 15-13	**NFC Championship Game	(H) Minnesota 24-17 2001 (H) Minnesota 31-26	1999 (A) Green Bay 23-20 (H) Minnesota 24-20
1997 (A) Minnesota 27-24	DENVER	(A) Detroit 27-24	2000 (A) Green Bay 26-20 OT
(H) Minnesota 29-22	Won 7, Lost 5, Tied 0	2002 (H) Minnesota 31-24	(H) Green Bay 33-28
1998 (A) Minnesota 31-28	Home 4-2, Away 3-3	(A) Minnesota 38-36 2003 (A) Minnesota 23-13	2001 (H) Minnesota 35-13
(H) Minnesota 48-22 1999 (H) Chicago 24-22	1972 (A) Minnesota 23-20 1978 (H) Minnesota 12-9 (OT)	2003 (A) Minnesota 23-13 (H) Minnesota 24-14	(A) Green Bay 13-24 2002 (H) Minnesota 31-21
(A) Minnesota 27-24 (OT)	1978 (H) Minnesota 12-9 (OT) 1981 (A) Denver 19-17	2004 (H) Minnesota 22-19	(A) Green Bay 26-22
2000 (H) Minnesota 30-27	1984 (A) Denver 42-21	(A) Minnesota 28-27	2003 (A) Minnesota 30-25
(A) Minnesota 28-16 2001 (A) Chicago 17-10	1987 (H) Minnesota 34-27	2005 (H) Minnesota 27-14 (A) Minnesota 21-16	(H) Green Bay 30-27 2004 (A) Green Bay 34-31
(H) Chicago 13-6	1990 (H) Minnesota 27-22 1991 (H) Denver 13-6	2006 (H) Minnesota 26-17	(H) Green Bay 34-31
2002 (A) Chicago 27-23 @	1993 (A) Minnesota 26-23	(A) Minnesota 30-20	#(Á) Minnesotá 31-17
(H) Minnesota 25-7 2003 (H) Minnesota 24-13	1996 (H) Denver 21-17	2007 (A) Detroit 20-17 (OT) (H) Minnesota 42-10	2005 (H) Minnesota 23-20
2003 (H) Minnesota 24-13 (A) Chicago 13-10	1999 (A) Minnesota 23-20	(H) Minnesota 42-10 2008 (H) Minnesota 12-10	(A) Minnesota 20-17 2006 (H) Green Bay 23-17
2004 (H) Minnesota 27-23	2003 (H) Minnesota 28-20 2007 (A) Denver 22-19 (OT)	(A) Minnesota 20-16	(A) Green Bay 9-7
(A) Chicago 24-14	.,	2009 (A) Minnesota 27-13	2007 (H) Green Bay 23-16
2005 (A) Chicago 28-3 (H) Minnesota 34-10	DETROIT	(H) Minnesota 27-10	(A) Green Bay 34-0 2008 (A) Green Bay 24-19
2006 (H) Chicago 19-16	Won 65, Lost 30, Tied 2	GREEN BAY	(H) Minnesota 28-27
(A) Chicago 23-13	Home 35-12-1, Away 30-18-1	Won 48, Lost 49, Tied 1	2009 (H) Minnesota 30-23
2007 (A) Minnesota 34-31 (H) Minnesota 20-13	1961 (H) Detroit 37-10 (A) Detroit 13-7	Home 25-23, Away 23-26-1 (6-9	(A) Minnesota 38-26 #NFC Wild Card Game
2008 (A) Chicago 48-41	1962 (H) Detroit 17-6	in Milwaukee)	#INI G WIIG GAIG GAILE
(H) Minnesota 34-14	(A) Detroit 37-23	1961 (H) Green Bay 33-7 (A) Green Bay 28-10	HOUSTON
2009 (H) Minnesota 36-10	1963 (A) Detroit 28-10 (H) Minnesota 34-31	1962 (A) Green Bay 34-7 (H) Green Bay 48-21	Won 2, Lost 0, Tied 0 Home 1-0, Away 1-0
(A) Chicago 36-30 (OT) *NFC Wild Card Game	1964 (H) Detroit 24-20	(H) Green Bay 48-21	Home 1-0, Away 1-0
@ in Champaign, IL-Memorial	(A) Tie, 23-23	1963 (H) Green Bay 37-28 (A) Green Bay 28-7	2004 (A) Minnesota 34-28 (OT) 2008 (H) Minnesota 28-21
Stadium	1965 (H) Detroit 31-29	1964 (A) Minnesota 24-23	
CINCINNATI	(A) Minnesota 29-7 1966 (H) Detroit 32-31	(H) Green Bay 42-13	INDIANAPOLIS
	(A) Minnesota 28-16	1965 (H) Green Bay 38-13	Won 7, Lost 15, Tied 1
Won 6, Lost 5, Tied 0 Home 5-0, Away 1-5	1967 (H) Tie, 10-10 (A) Detroit 14-3	(A) Green Bay 24-19 1966 (A) Minnesota 20-17	Home 7-5-1, Away 0-10 1961 (A) Baltimore 34-13
1973 (A) Cincinnati 27-0	(A) Detroit 14-3 1968 (H) Minnesota 24-10	(H) Green Bay 28-16	(H) Minnesota 28-20
1977 (H) Minnesota 42-10	(A) Minnesota 13-6	1967 (A) Minnesota 10-7	1962 (H) Baltimore 34-7
1980 (A) Cincinnati 14-0 1983 (H) Minnesota 20-14	1969 (H) Minnesota 24-10	(H) Green Bay 30-27 1968 (A) Minnesota 26-13	(A) Baltimore 42-14
1986 (A) Cincinnati 24-20	(A) Minnesota 27-0 1970 (A) Minnesota 30-17	(H) Minnesota 14-10	1963 (H) Baltimore 37-34 (A) Baltimore 41-10
1989 (H) Minnesota 29-21	(H) Minnesota 24-20	1969 (H) Minnesota 19-7	1964 (H) Minnesota 34-24
1992 (A) Minnesota 42-7 1995 (A) Cincinnati 27-24	1971 (A) Minnesota 16-13	(A) Minnesota 9-7 1970 (A) Green Bay 13-10	(A) Baltimore 17-14
1995 (A) Cincinnati 27-24 1998 (H) Minnesota 24-3	(H) Minnesota 29-10	1970 (A) Green Bay 13-10 (H) Minnesota 10-3	1965 (A) Baltimore 35-16
2005 (A) Cincinnati 37-8	1972 (A) Minnesota 34-10 (H) Minnesota 16-14	1971 (A) Minnesota 24-13	(H) Baltimore 41-21 1966 (H) Baltimore 38-23
2009 (H) Minnesota 30-10	1973 (A) Minnesota 23-9	(H) Minnesota 3-0	
CLEVELAND	(H) Minnesota 28-7	1972 (A) Minnesota 27-13 (H) Green Bay 23-7	1967 (H) Tie, 20-20
Won 11, Lost 3, Tied 0	1974 (A) Minnesota 7-6 (H) Detroit 20-16	1973 (H) Minnesota 11-3	1968 (A) Baltimore 24-9 1968* (A) Baltimore 24-14
Home 7-1, Away 4-2	1975 (H) Minnesota 25-19	(A) Minnesota 31-7	1969 (H) Minnesota 52-14
1965 (A) Minnesota 27-17	(A) Detroit 17-10	1974 (A) Minnesota 32-17	1971 (H) Minnesota 10-3
1967 (A) Cleveland 14-10	1976 (A) Minnesota 10-9	(H) Green Bay 19-7 1975 (A) Minnesota 28-17	1982 (H) Minnesota 13-10
1969 (H) Minnesota 51-3 1969*(H) Minnesota 27-7	(H) Minnesota 31-23 1977 (H) Minnesota 14-7	(H) Minnesota 24-3	1988 (H) Minnesota 12-3 1997 (H) Minnesota 39-28
1973 (H) Minnesota 26-3	(A) Minnesota 30-21	1976 (A) Minnesota 17-10	2000 (A) Indianapolis 31-10
1975 (A) Minnesota 42-10	1978 (H) Minnesota 17-7	(H) Minnesota 20-9 1977 (H) Minnesota 19-7	2004 (A) Indianapolis 31-28
1980 (H) Minnesota 28-23 1983 (A) Minnesota 27-21	(A) Detroit 45-14 1979 (A) Minnesota 13-10	(A) Minnesota 13-6	2008 (H) Indianapolis 18-15 * NFL Western Conference
1986 (H) Cleveland 23-20	(H) Minnesota 14-7	1978 (H) Minnesota 21-7	Championship Game
1989 (A) Cleveland 23-17 (OT)	1980 (A) Detroit 27-7	(A) Tie, 10-10 (OT) 1979 (H) Minnesota 27-21 (OT)	
1992 (H) Minnesota 17-13	(H) Minnesota 34-0	1979 (H) Minnesota 27-21 (OT) (A) Green Bay 19-7	JACKSONVILLE
1995 (H) Minnesota 27-11 2005 (H) Minnesota 24-12	1981 (H) Minnesota 26-24 (A) Detroit 45-7	1980 (A) Green Bay 16-3	Won 3, Lost 1, Tied 0
2009 (A) Minnesota 34-20	1982 (A) Minnesota 34-31	(H) Green Bay 25-13	Home 2-1, Away 1-0 1998 (H) Minnesota 50-10
*NFL Championship Game	1983 (H) Minnesota 20-17	1981 (A) Minnesota 30-13 (H) Green Bay 35-23	2001 (H) Jacksonville 33-3
DALLAS	(A) Detroit 13-2 1984 (A) Minnesota 29-28	1982 (A) Green Bay 26-7	2004 (H) Minnesota 27-16
Won 13, Lost 14, Tied 0	(H) Detroit 16-14	1983 (A) Minnesota 20-17 (OT)	2008 (A) Minnesota 30-12
Home 6-9, Away 7-5	1985 (H) Minnesota 16-13	(H) Green Bay 29-21 1984 (A) Green Bay 45-17	KANSAS CITY
1961 (A) Dallas 21-7	(A) Detroit 41-21 1986 (H) Detroit 13-10	(H) Green Bay 38-14	Won 4, Lost 6, Tied 0
(H) Dallas 28-0 1966 (A) Dallas 28-17	(A) Minnesota 24-10	1985 (A) Green Bay 20-17	Home 3-2, Away 1-3, Neutral 0-1
1968 (H) Dallas 20-17	1987 (H) Minnesota 34-19	(H) Green Bay 27-17 1986 (H) Minnesota 42-7	1969* (N) Kansas City 23-7 1970 (H) Minnesota 27-10
1970 (H) Minnesota 54-13	(A) Minnesota 17-14 1988 (H) Minnesota 44-17	(A) Minnesota 32-6	1970 (H) Minnesota 27-10 1974 (A) Minnesota 35-15
1971* (H) Dallas 20-12 1973**(A) Minnesota 27-10	(A) Minnesota 23-0	1987 (H) Green Bay 23-16	1981 (H) Kansas City 10-6
1974 (A) Minnesota 23-21	1989 (H) Minnesota 24-17	(A) Green Bay 16-10 1988 (H) Green Bay 34-14	1990 (A) Kansas City 24-21
1975* (H) Dallas 17-14	(A) Minnesota 20-7 1990 (H) Detroit 34-27	(A) Green Bay 18-6	1993 (H) Minnesota 30-10 1996 (H) Kansas City 21-6
1977 (H) Dallas 16-10 (OT)	(A) Minnesota 17-7	1989 (H) Minnesota 26-14	1999 (A) Kansas City 31-28
1977**(Å) Dallas 23-6 1978 (Å) Minnesota 21-10	1991 (A) Detroit 24-20	(A) Green Bay 20-19 1990 (A) Green Bay 24-10	2003 (H) Minnesota 45-20
1979 (H) Dallas 36-20	(H) Detroit 34-14	1990 (A) Green Bay 24-10 (H) Minnesota 23-7	2007 (A) Kansas City 13-10 *Super Bowl IV, Jan. 11, 1970
1982 (H) Minnesota 31-27	1992 (A) Detroit 31-17 (H) Minnesota 31-14	1991 (A) Minnesota 35-21	•
1983 (H) Dallas 37-24 1987 (A) Minnesota 44-38 (OT)	1993 (H) Detroit 30-27	(H) Green Bay 27-7	MIAMI
1988 (A) Minnesota 43-3	(A) Minnesota 13-0	1992 (A) Minnesota 23-20 (OT) (H) Minnesota 27-7	Won 4, Lost 6, Tied 0
1993 (H) Dallas 37-20	1994 (H) Minnesota 10-3 (A) Detroit 41-19	1993 (H) Minnesota 15-13	Home 3-2, Away 1-3, Neutral 0-1 1972 (H) Miami 16-14
1995 (H) Dallas 23-17 (OT) 1996#(A) Dallas 40-15	1995 (H) Minnesota 20-10	l (A) Minnesota 21-17	1972 (1) Miami 10-14 1973* (N) Miami 24-7
1998 (A) Minnesota 46-36	(A) Detroit 44-38	1994 (A) Green Bay 16-10 (H) Minnesota 13-10 (OT)	1976 (A) Minnesota 29-7
1999 (H) Minnesota 27-17	1996 (H) Minnesota 17-13 (A) Minnesota 24-22	1995 (A) Green Bay 38-21	1979 (H) Miami 27-12 1982 (A) Miami 22-14
# (H) Minnesota 27-10 2000 (A) Minnesota 27-15	1997 (A) Detroit 38-15	(H) Minnesota 27-24	1982 (A) Miami 24-7
2004 (H) Minnesota 35-17	(H) Detroit 14-13	1996 (H) Minnesota 30-21 (A) Green Bay 38-10	1994 (H) Minnesota 38-35
• •	1998 (H) Minnesota 29-6	1 (19) 3.33.1 buy 00 10	2000 (H) Minnesota 13-7

2002 (H) Minnesota 20-17 2006 (A) Miami 24-20 Super Bowl VIII, Jan. 13, 1974

NEW ENGLAND

Won 4, Lost 6, Tied 0 Home 2-2, Away 2-4 Minnesota 35-14 1974 New England 17-14 1979 New England 27-23 1988 ÌΗΊ Minnesota 36-6 1991 New England 26-23 (OT) New England 26-20 (OT) 1994 1997 (H) Minnesota 23-18 2000 (A) Minnesota 21-13 2002 (A) (H) New England 24-17 New England 31-7

NEW ORLEANS

Won 20. Lost 8 Tied 0 Home 12-2, Away 8-6 1968 (A) New Orleans 20-17 1970 (H) Minnesota 26-0 Minnesota 23-10 Minnesota 37-6 1971 1972 (H) 1974 Minnesota 29-9 1975 Minnesota 20-7 1976 ÌΑ) Minnesota 40-9 1978 ÌΑί New Orleans 31-24 Minnesota 23-20 1980 ÌΑί Minnesota 20-10 1981 1983 New Orleans 17-16 1985 ÌΗĺ New Orleans 30-23 ÌΗί 1986 Minnesota 33-17 Minnesota 44-10 1987# (A) Minnesota 45-3 1988 1990 ÌΗί Minnesota 32-3 New Orleans 26-0 1991 (A) 1993 (H) New Orleans 17-14 Minnesota 21-20 1994 1995 (H) Minnesota 43-24 1998 ÌΗί Minnesota 31-24 20003 ÌΗί Minnesota 34-16 2001 (A) New Orleans 28-15 2002 Minnesota 32-31 2004 (A) Minnesota 38-31 2005 Minnesota 33-16 2008 (A) Minnesota 30-27 2009&(A) New Orleans 31-28 (OT) #NFC Wild Card Game *NFC Divisional Playoff Game &NFC Championship Game

NEW YORK GIANTS

Won 14. Lost 10. Tied 0 Home 6-4, Away 8-6 1964 (A) Minnesota 30-21 Minnesota 40-14 1965 Minnesota 27-24 1967 1969 (A) New York 24-23 1971 Minnesota 17-10 Minnesota 31-7 1973 ÌΑί 1976 (H) Minnesota 24-7 New York 22-20 1986 ÌΑ) New York 24-14 1989 1990 ÌΑί New York 23-15 New York 17-10 1993#(A) (A) Minnesota 27-10 1994 New York 15-10 1996 1997# (A) Minnesota 23-2 1999 (A) Minnesota 34-1 2000**(A) New York 41-0 Minnesota 23-22 Minnesota 34-17 2000 2001 Minnesota 28-16 2002 New York 27-20 2003 ÌΗί New York 29-17 2004 ÌΗί New York 34-13 2005 (A) Minnesota 24-21

(H) Minnesota 20-19 2009 (H) Minnesota 44-7 #NFC Wild Card Game *NFC Championship Game

Minnesota 41-17

NEW YORK JETS

2007

2008

Won 1, Lost 7, Tied 0 Home 1-3, Away 0-4 1970 New York 20-10 1975 Minnesota 29-21 1979 New York 14-7 New York 42-14 1982 ÌΗΊ 1994 New York 31-21 1997 New York 23-21 2002 (A) New York 20-7 2006 (H) New York 26-13

OAKLAND

Won 4, Lost 9, Tied 0 Home 3-3, Away 1-5, Neutral 0-1 1973 (H) Minnesota 24-16 Oakland 32-14 Oakland 35-13 1977 1978 Oakland 27-20 1981 ÌΗί Oakland 36-10 1984 Los Angeles 23-20 1987 (H) Minnesota 31-20 1990 Los Angeles 28-24 1003 Los Angeles 24-7 1996 Minnesota 16-13 (OT) 1999 (A) Willingsola 10-13 1999 (H) Oakland 22-17 2003 (A) Oakland 28-18 2007 (H) Minnesota 29-22 Super Bowl XI, Jan. 9, 1977

PHILADELPHIA

Won 11, Lost 12, Tied 0 Home 6-4, Away 5-8 1962 (H) Minnesota 31-21 Minnesota 34-13 1963 Minnesota 24-17 1968 1971 Minnesota 13-0 1973 Minnesota 28-21 Minnesota 31-12 1976 (H) 1978 Minnesota 28-27 1980 Philadelphia 42-7 1980 Philadelphia 31-16 (H) 1981 Minnesota 35-23 Philadelphia 19-17 1984 (A) 1985 Minnesota 28-23 Philadelphia 37-35 1988 Minnesota 23-21 Philadelphia 10-9 1989 1990 Philadelphia 32-24 Philadelphia 28-17 1992 1997 Minnesota 28-19 2001 (A) (A) Philadelphia 48-17 Philadelphia 27-16 2004 Philadelphia 27-14 (H) Philadelphia 23-16 2008 #(H) Philadelphia 26-14 *NFC Divisional Playoff Game #NFC Wild Card Playoff Game PITTSBURGH

Won 8, Lost 8, Tied 0 Home 5-1, Away 4-5, Neutral 0-1 1962 (A) Pittsburgh 39-31 Minnesota 30-10 1967 Minnesota 41-27 1060 Minnesota 52-14 1972 Pittsburgh 23-10 1974 Pittsburgh 16-6 Minnesota 17-6 1976 1980 Pittsburgh 23-17 (A) (H) 1983 Minnesota 17-14 Minnesota 31-7 1986 1989 Pittsburgh 27-14 1992 Minnesota 6-3 Minnesota 44-24 1005 (A) Pittsburgh 21-10 (H) Pittsburgh 18-3 Pittsburgh 21-16 2001 2005 (A) Pittsburgh 27-17 *Super Bowl IX, Jan. 12, 1975

ST. LOUIS

Won 23. Lost 16. Tied 2

Home 14-3-2, Away 9-13

(A) Los Angeles 31-17 Minnesota 42-21 1962 Minnesota 38-14 Tie, 24-24 1963 Los Angeles 27-24 Minnesota 21-13 Los Angeles 22-13 1964 (A) ίΗ) Minnesota 34-13 1965 Minnesota 38-35 (H) Minnesota 24-13 1966 (H) Minnesota 35-7 Los Angeles 21-6 1967 Los Angeles 39-3 1968 Los Angeles 31-3 Minnesota 20-13 1969 1969* (H) Minnesota 23-20 ÌΗί Minnesota 13-3 1970 Minnesota 45-41 1973 Minnesota 10-9 1974 Los Angeles 20-17 1974 *(H) Minnesota 14-10 1976 (H) Tie, 10-10 (OT) 1976**(H) Minnesota 24-1 (H) Minnesota 24-13 1976 (A) Los Angeles 35-3 1977 (A) Los Angeles 35-3 1977* (A) Minnesota 14-7 1978 (H) Los Angeles 34-17

1978 (A) (A) Los Angeles 34-10 Los Angeles 27-21 (OT) 1979 1985 (A) Los Angeles 13-10 1987 Minnesota 21-16 1988\$(H) Minnesota 28-17 Minnesota 23-21 (OT) 1989 ÌΗί 1991 Minnesota 20-14 Minnesota 31-17 1998 (A) Minnesota 38-31 (A) (A) (A) 1999 St. Louis 49-37 2000 2003 St. Louis 40-29 St. Louis 48-17 2005 (H) Minnesota 27-13 (H) St. Louis 41-21 (A) Minnesota 38-10 2006 2009 \$NFC Wild Card Game NFC Divisional Playoffs *NFC Championship Game

SAN DIEGO Won 5, Lost 5, Tied 0 Home 4-3, Away 1-2 (A) San Diego 30-14 (H) Minnesota 28-13 1971 1975 San Diego 13-7 1978 Minnesota 33-31 1981 1984 San Diego 42-13 1985 (H) Minnesota 21-17 San Diego 30-17 1993 (H) ίΗί 1999 Minnesota 35-27 2003 2007 San Diego 42-28 Minnesota 35-17 SAN FRANCISCO Won 21. Lost 22. Tied 1 Home 13-9, Away 8-13-1 1961 (H) San Francisco 38-24

San Francisco 38-28 1962 San Francisco 21-7 San Francisco 35-12 1963 Minnesota 24-20 Minnesota 45-14 1964 (A) Minnesota 27-22 ΉÌ Minnesota 24-7 1965 Minnesota 42-41 San Francisco 45-24 1966 ÌΑ) Tie, 20-20 Minnesota 28-3 ÌΗĺ 1967 San Francisco 27-21 ÌΗĺ 1968 (A) (H) Minnesota 30-20 1969 Minnesota 10-7 1970 San Francisco 17-14 (H) ίΗ) San Francisco 13-9 1971 1972 San Francisco 20-17 1973 (A) Minnesota 17-13 (H) (A) 1975 Minnesota 27-17 San Francisco 20-16 1976 (H) Minnesota 28-27 1977 Minnesota 28-22 1983 ÌΗ) San Francisco 48-17 (A) (H) 1984 San Francisco 51-7 Minnesota 28-21 1985 (A) Minnesota 27-24 (OT) 1986 1987 Minnesota 36-24 1988

(A) San Francisco 24-21 San Francisco 34-9 1988 (A) San Francisco 41-13 1989* 1990 (H) San Francisco 20-17 1991 Minnesota 17-14 1992 (H) San Francisco 20-17 1993 (A) (H) San Francisco 38-19 1994 Minnesota 21-14 San Francisco 37-30 1995

1997 (A) San Francisco 28-17 1997 (A) (H) San Francisco 38-22 Minnesota 40-16 1999 2003 (H) Minnesota 35-7 2006 San Francisco 9-3

2007 Minnesota 27-7 Minnesota 27-24 NFC Divisional Playoff Game

SFATTLE

Won 5, Lost 6, Tied 0 Home 3-2, Away 2-4 1976 (H) Minnesota 27-21 (H) (A) Seattle 29-28 1984 Seattle 20-12 (A) (A) 1987 Seattle 28-17 Minnesota 24-21 1990 1996 (A) Seattle 42-23 2002 Seattle 48-23 2003 ÌΗ) Minnesota 34-7 ìΗί Seattle 27-23 2004 2006 (A) (H) Minnesota 31-13 Minnesota 35-9 2009

TAMPA BAY Won 31, Lost 20, Tied 0 Home 18-7, Away 13-13 1977 (A) Minnesota 9-3 Tampa Bay 16-10 1978 Minnesota 24-7 1979 Tampa Bay 12-10 Minnesota 23-22 1980 Minnesota 38-30 Minnesota 21-10 1981 Tampa Bay 21-13 Minnesota 25-10 1982 Minnesota 17-10 1983 Minnesota 19-16 (OT) Tampa Bay 17-12 1984 (A) Tampa Bay 35-21 Minnesotá 27-24 1985 Minnesota 31-16 (A) Minnesota 26-7 1986 Minnesota 23-10 Minnesota 45-13 Tampa Bay 20-10 Minnesota 23-17 1987 (A) 1988 Minnesota 14-13 Minnesota 49-20 1989 Minnesota 17-3 Minnesota 24-10 1990 Tampa Bay 23-20 Tampa Bay 26-13 1991 Minnesota 28-13 Minnesota 26-24 1992 ìΗί Minnesota 26-20 Minnesota 35-7 1993 Minnesota 15-0 Tampa Bay 23-10 1994 (A) Minnesotá 36-13 1995

Tampa Bay 20-17 (OT) Tampa Bay 20-17 (OT) Minnesota 31-17 1996 (A) Tampa Bay 24-13 Minnesota 21-10

1997 Tampa Bay 28-14 Minnesota 10-6 1998 Minnesota 31-7 Tampa Bay 27-24 1999 (H) Minnesota 21-14 Tampa Bay 24-17 2000 Minnesota 30-23 (A) Tampa Bay 41-13 2001 Minnesotá 20-16 (H)Tampa Bay 41-14 2002 Tampa Bay 38-24

2005 Tampa Bay 24-13 2008 (A) Tampa Bay 19-13

TENNESSEE

Won 7, Lost 4, Tied 0 Home 6-1, Away 1-3 1974 (H) Minnesota 51-10 1980 Houston 20-16 (A) 1983 Minnesota 34-14 Houston 23-10 1986 1989 Minnesota 38-7 Houston 17-13 Minnesota 23-17 (OT) 1992 1995 1998 Minnesota 26-16 2001 (H) Minnesota 42-24 2004 (H) (A) Minnesota 20-3

WASHINGTON Won 8, Lost 11, Tied 0

2008

Home 4-6, Away 4-5 1968 (H) Minnesota 27-14 1970 Minnesota 19-10 1972 Washington 24-21 1973 ÌΗί Minnesota 27-20 1975 ÌΑί Washington 31-30 1976* (H) Minnesota 35-20 1980 (A) Minnesota 39-14 1982\$(A) Washington 21-7 1984 (H) Washington 31-17 Washington 44-38 (OT 1986 (A) Washington 27-24 (OT) 1987 (H) Washington 27-24 1987**(A) Washington 17-10 1992 (H) Washington 15-13 1992&(H) Washington 24-7 1993 (A) Minnesota 14-9 Minnesota 41-7 1998 2004 Washington 21-18 2006 (A) Minnesota 19-16

Tennessee 30-17

2007 (H) Washington 32-21 \$Super Bowl Tournament &NFC Wild Card Game *NFC Divisional Playoff Game *NFC Championship Game

VIKINGS ALUMNI Players must be on active roster for one game to qualify

	1			
AAA	8 Bouman, Todd, QB, St. Cloud State	1997-02	65 Collins, Calvin, G, Texas A&M	2001
39 Abdullah, Husain, S, Washington St. 2008-09	61 Bowie, Larry, G, Purdue	1962-68	84 Collins, Dwight, WR, Pittsburgh	1984
50 Abrams, Bobby, LB, Michigan 1993-94	62 Boyd, Brent, G, UCLA	1980-86	59 Collins, Fabray, LB, So. Illinois	1987
53 Ache, Steve, LB, SW Missouri 1987	36 Boyd, Malik, CB, Southern	1994	43 Colter, Jeff, CB, Kansas	1984
72 Adams, Scott, G, Georgia 1991-93	80 Boylan, Jim, WR, Washington St.	1963	63 Conaty, Billy, C, Virginia Tech	2004
85 Adams, Tom, WR, MinnDuluth 1962	26 Bradford, Ronnie, S, Colorado	2002	62 Cook, Ryan, T, New Mexico	2006-09
		1995-97		1998
	50 Brady, Jeff, LB, Kentucky		20 Cooks, Kerry, S, Iowa	
68 Addickes, John, C, Baylor 1989	61 Bramlett, Don, DT, Carson-Newman	1987	87 Cooper, Adrian, TE, Oklahoma	1994-95
67 Alderman, Grady, T, Detroit 1961-74	53 Braxton, David, LB, Wake Forest	1989-90	68 Cooper, Jon, C, Oklahoma	2009
63 Alex, Keith, G, Texas A&M 1995	75 Breitenstein, Bob, T, Tulsa	1967	50 Cooper, Marquis, LB, Washington	2006
90 Alexander, Derrick, DE, Florida St. 1995-98	42 Brewer, Jack, S, Minnesota	2002-03	63 Cornish, Frank, C, UCLA	1994
82 Alexander, Derrick, WR, Michigan 2002	4 Brien, Doug, K, California	2002	1 Cortez, Jose, K, Oregon State	2003-04
57 Alexander, Rufus, LB, Oklahoma 2008	43/54 Briggs, Greg, S, Texas Southern	1997-98	95 Council, Keith, DE, Hampton	1999
53 Alipate, Tuineau, LB, Washington St. 1995	84 Brim, James, WR, Wake Forest	1987	55 Cowart, Sam, LB, Florida State	2005
21 Allen, Asher, CB, Georgia 2009	44 Brim, Michael, CB, Virginia Union	1989-90	14 Cox, Fred, K, Pittsburgh	1963-77
69 Allen, Jared, DE, Idaho State 2008-09	54 Brinkley, Jasper, LB, South Carolina	2009	33 Craig, Roger, RB, Nebraska	1992-93
25 Allen, Nate, DB, Texas Southern 1976-79	6 Brister, Bubby, QB, NE Louisiana	2000	84 Craig, Steve, TE, Northwestern	1974-78
21 Allen, Terry, RB, Clemson 1991-94	28 Britt, Charlie, S, Georgia	1964	73 Crawford, Brian, T, Western Oregon	2001
84 Allison, Aundrae, WR, East Carolina 2007-08	91 Bromell, Lorenzo, DE, Clemson	2002	52 Crockett, Henri, LB, Florida State	2002-03
7 Andersen, Morten, K, Michigan St. 2004	30 Brown, Bill, RB, Illinois	1962-74	87 Crumpler, Carlester, TE, E. Carolina	1999
46 Anderson, Alfred, RB, Baylor 1984-91	22 Brown, Ivory Lee, RB, Ark Pine Bluff	1993	77 Culpepper, Brad, DT, Florida	1992-93
1 Anderson, Gary, K, Syracuse 1998-02	80 Brown, Larry, WR, Mankato State	1987	12/11 Culpepper, Daunte, QB, Central Florid	
56 Anderson, Scott, C, Missouri 1974,1976	86 Brown, Norris, TE, Georgia	1983	71 Culpepper, Ed, DT, Alabama	1961
86 Angulo, Richard, TE, West. New Mex. 2003-05	33 Brown, Ralph, CB, Nebraska	2004-05	89 Cunningham, Doug, WR, Rice	1979
53 Anno, Sam, LB, USC 1987-88	52 Brown, Richard, LB, San Diego St.	1994-96	7 Cunningham, Randall, QB, UNLV	1997-99
2 Araguz, Leo, P, Stephen F. Austin 2003	89 Brown, Robert, TE, Alcorn A&M	1971	67 Cunningham, Rick, T, Texas A&M	1995
69 Arbubakrr, Hasson, DE, Texas Tech 1984	23 Brown, Ted, RB, North Carolina St.	1979-86	15 Cuozzo, Gary, QB, Virginia	1968-71
79 Arrobio, Chuck, T, USC 1966	24 Brown, Terry, S, Oklahoma St.	1972-75	49 Curtis, Travis, S, West Virginia	1989
58 Ashley, Walker Lee, LB, Penn St. 1983-88; '90	47 Browner, Joey, S, USC	1983-91	D D D	
45 Athas, Pete, CB, Tennessee 1975	82 Bruer, Bob, TE, Mankato State	1980-84	71/75 Dafney, Bernard, G, Tennessee	1992-94
33 Avery, John, RB, Mississippi 2003	24 Brune, Larry, S, Rice	1980	84 Dale, Carroll, WR, Virginia Tech	1973
49 Ayanbadejo, Obafemi, FB, San Diego St. 1998-99	13 Bruno, Dave, P, Moraine Valley	1987	50 Dalton, Antico, LB, Hampton	1999
<u>B B B</u>	20 Bryant, Bobby, CB, South Carolina	1967-80	63 Daniels, Brian, G, Colorado	2007
74 Badger, Brad, G, Stanford 2000-01	94 Bryant, Tim, LB, So. Mississippi	1987	69 Daniels, LeShun, G, Ohio State	1997
77/60 Baker, Al, DE, Colorado State 1988	74 Buetow, Bart, T, Minnesota	1976-77	7 Danmeier, Rick, K, Sioux Falls	1977-83
28 Baker, Rashad, S, Tennesseee 2006	75 Bundra, Mike, DT, USC	1964	32/25 Darden, Tony, CB, Texas Tech	1998
86 Baker, Robert, WR, Auburn 2003	91 Burrough, John, DE, Wyoming	1999-00	82 Daugherty, Ron, WR, Northeastern	1987
37 Baldwin, Randy, RB, Mississippi 1991	71 Burton, Derek, T, Oklahoma St.	1987	34 Davis, Brian, CB, Nebraska	1994
96 Ball, Jerry, DT, SMU 1997-99	81 Burleson, Nate, WR, Nevada	2003-05	71 Davis, Doug, T, Kentucky	1966-72
85 Ballman, Gary, TE, Michigan St. 1973	22 Butler, Billy, S/RB, TennChattanooga	1962-64	5 Davis, Greg, K, The Citadel	1997
30 Banks, Antonio, S, Virginia Tech 1998-00	31 Butler, Duane, S, Illinois State	1997-98	63 Davis, Isaac, G, Arkansas	1998
92 Barker, Roy, DT, No. Carolina 1992-95, 00	66 Byers, Ken, G, Cincinnati	1964-66	86 Davis, John, TE, Emporia St.	2000
33 Barnes, Bill, RB, Wake Forest 1965-66	CCC		17/86 Davis, Nick, WR, Wisconsin	2002-03
23 Barnes, Tomur, CB, North Texas 1996	53 Caesar, Ivan, LB, Boston College	1991	58/50 Davis, Rod, LB, Southern Miss.	2004-06
42 Barnett, Harlon, S, Michigan St. 1995-96	23 Caleb, Jamie, RB, Grambling	1961	4 Dawson, Dale, K. E. Kentucky	1987
32/38 Bass, Anthony, DB, Bethune-Cookman 1998-99	23 Calland, Lee, CB, Louisville	1963-65	86 Dawson, Rhett, WR, Florida St.	1973
85 Bates, D'Wayne, WR, Northwestern 2002-03	55 Campbell, John, LB, Minnesota	1963-64	24 Dean, Ted, S, Wichita	1964
63 Battle, Jim, G, Southern Illinois 1963	16 Campbell, Kelly, WR, Georgia Tech	2002-04	55 Del Rio, Jack, LB, USC	1992-95
52 Bavaro, David, LB, Syracuse 1992	17 Cappleman, Bill, QB, Florida St.	1970	89 Delaney, Jarrod, WR, TCU	1989
32 Bayless, Rick, RB, Iowa 1989	65 Carman, Jon, T, Georgia Tech	2002	85 DeLong, Greg, TE, North Carolina	1995-98
47 Baylor, Tim, S, Morgan State 1979-80	40 Carpenter, Preston, TE, Arkansas	1966	27 Demery, Calvin, WR, Arizona St.	1972
27 Beamon, Autry, S, East Texas St. 1975-76	36 Carpenter, Ron, S, Miami (Ohio)	1993	28 Denny, Earl, RB, Missouri	1967-68
87 Beasley, John, TE, California 1967-73	84 Carroll, Jay, TE, Minnesota	1985	86 Denson, Al, WR, Florida A&M	1971
63 Bebout, Nick, T, Wyoming 1980	81 Carter, Anthony, WR, Michigan	1985-93	62 Denton, Bob, DE, Pacific	1011
	80 Carter, Cris, WR, Ohio State	1990-01	UZ DEIILUII, DUU, DL, FACIIIC	1061-64
86 Bedsole, Hal, TE, USC 1964-66			25 Darby Doon DR Washington	1961-64
00 Dall Dial, DD Ot Jahala (Mina) 1000			25 Derby, Dean, DB, Washington	1961-62
33 Bell, Rick, RB, St. John's, (Minn.) 1983	21 Carter, Dale, CB, Tennessee	2001	27 Devine, Kevin, CB, California	1961-62 1999
78 Bennett, Barry, DE, Concordia 1988	21 Carter, Dale, CB, Tennessee 11 Carter, Jason, WR, Texas A&M	2001 2006	27 Devine, Kevin, CB, California 52 Dick, Jim, LB, North Dakota St.	1961-62 1999 1987
78 Bennett, Barry, DE, Concordia 1988 12 Bennett, Barry S., P, Quachita Baptist 1974	21 Carter, Dale, CB, Tennessee	2001 2006 2000-01	27 Devine, Kevin, CB, California	1961-62 1999
78 Bennett, Barry, DE, Concordia 1988	21 Carter, Dale, CB, Tennessee 11 Carter, Jason, WR, Texas A&M	2001 2006	27 Devine, Kevin, CB, California 52 Dick, Jim, LB, North Dakota St.	1961-62 1999 1987
78 Bennett, Barry, DE, Concordia 1988 12 Bennett, Barry S., P, Quachita Baptist 1974	21 Carter, Dale, CB, Tennessee 11 Carter, Jason, WR, Texas A&M 22/37 Carter, Tyrone, S, Minnesota	2001 2006 2000-01	27 Devine, Kevin, CB, California 52 Dick, Jim, LB, North Dakota St. 76 Dickson, Paul, DT, Baylor	1961-62 1999 1987 1961-70
78 Bennett, Barry, DE, Concordia 1988 12 Bennett, Barry S., P, Quachita Baptist 1974 2 Bennett, Darren, P, no college 2004-05 23 Bennett, Michael, RB, Wisconsin 2001-05	21 Carter, Dale, CB, Tennessee 11 Carter, Jason, WR, Texas A&M 22/37 Carter, Tyrone, S, Minnesota 56 Carson, Malcolm, G, TennChatt.	2001 2006 2000-01 1984 1983	27 Devine, Kevin, CB, California 52 Dick, Jim, LB, North Dakota St. 76 Dickson, Paul, DT, Baylor 76 Dill, Scott, T, Memphis 25 Dillon, Terry, CB, Montana	1961-62 1999 1987 1961-70 1996-97
78 Bennett, Barry, DE, Concordia 1988 12 Bennett, Barry S., P, Quachita Baptist 1974 2 Bennett, Darren, P, no college 2004-05 28 Bennett, Michael, RB, Wisconsin 2001-05 56/50 Bercich, Pete, LB, Notre Dame 1995-00	21 Carter, Dale, CB, Tennessee 11 Carter, Jason, WR, Texas A&M 22/37 Carter, Tyrone, S, Minnesota 56 Carson, Malcolm, G, Tenn-Chatt. 44 Casper, Dave, TE, Notre Dame 48/89 Cercone, Matt, TE, Arizona St.	2001 2006 2000-01 1984 1983 2000-02	27 Devine, Kevin, CB, California 52 Dick, Jim, LB, North Dakota St. 76 Dickson, Paul, DT, Baylor 76 Dill, Scott, T, Memphis 25 Dillon, Terry, CB, Montana 12 Dils, Steve, QB, Stanford	1961-62 1999 1987 1961-70 1996-97 1963 1979-84
78 Bennett, Barry, DE, Concordia 1988 12 Bennett, Barry S., P, Quachita Baptist 1974 2 Bennett, Darren, P, no college 2004-05 23 Bennett, Michael, RB, Wisconsin 2001-05 56/50 Bercich, Pete, LB, Notre Dame 1995-00 17 Berger, Mitch, P, Colorado 1996-01	21 Carter, Dale, CB, Tennessee 11 Carter, Jason, WR, Texas A&M 22/37 Carter, Tyrone, S, Minnesota 56 Carson, Malcolm, G, Tenn-Chatt. 44 Casper, Dave, TE, Notre Dame 48/89 Cercone, Matt, TE, Arizona St. 87 Chamberlain, Byron, TE, Wayne St.	2001 2006 2000-01 1984 1983 2000-02 2001-02	27 Devine, Kevin, CB, California 52 Dick, Jim, LB, North Dakota St. 76 Dickson, Paul, DT, Baylor 76 Dill, Scott, T, Memphis 25 Dillon, Terry, CB, Montana 12 Dils, Steve, QB, Stanford 25 Dishman, Cris, CB, Purdue	1961-62 1999 1987 1961-70 1996-97 1963 1979-84 2000
78 Bennett, Barry, DE, Concordia 1988 12 Bennett, Barry S., P, Quachita Baptist 127 2 Bennett, Darren, P., no collège 2004-05 23 Bennett, Michael, RB, Wisconsin 2001-05 56/50 Bercich, Pete, LB, Notre Dame 1995-00 17 Berger, Mitch, P, Colorado 1996-01 87 Berrian, Bernard, WR, Fresno State 2008-09	21 Carter, Dale, CB, Tennessee 11 Carter, Jason, WR, Texas A&M 22/37 Carter, Tyrone, S, Minnesota 56 Carson, Malcolm, G, Tenn-Chatt. 44 Casper, Dave, TE, Notre Dame 48/89 Cercone, Matt, TE, Arizona St. 87 Chamberlain, Byron, TE, Wayne St. 23/34 Chapman, Doug, RB, Marshall	2001 2006 2000-01 1984 1983 2000-02 2001-02 2000-03	27 Devine, Kevin, CB, California 52 Dick, Jim, LB, North Dakota St. 76 Dickson, Paul, DT, Baylor 76 Dill, Scott, T, Memphis 5 Dillon, Terry, CB, Montana 12 Dils, Steve, QB, Stanford 25 Dishman, Cris. QB, Purdue 71 Dixon, David, G, Arizona St.	1961-62 1999 1987 1961-70 1996-97 1963 1979-84 2000 1994-04
78 Bennett, Barry, DE, Concordia 1988 12 Bennett, Barry S., P, Quachita Baptist 1974 2 Bennett, Darren, P, no college 2004-05 23 Bennett, Michael, RB, Wisconsin 2001-05 56/50 Bercich, Pete, LB, Notre Dame 1995-00 17 Berger, Mitch, P, Colorado 1996-01 87 Berrian, Bernard, WR, Fresno State 2008-09 17 Berry, Bob, QB, Oregon 1965-67; 73-76	21 Carter, Dale, CB, Tennessee 11 Carter, Jason, WR, Texas A&M 22/37 Carter, Tyrone, S, Minnesota 56 Carson, Malcolm, G, Tenn-Chatt. 44 Casper, Dave, TE, Notre Dame 48/89 Cercone, Matt, TE, Arizona St. 87 Chamberlain, Byron, TE, Wayne St. 23/34 Chapman, Doug, RB, Marshall 25 Charlies, John, S, Purdue	2001 2006 2000-01 1984 1983 2000-02 2001-02 2000-03 1970	27 Devine, Kevin, CB, California 52 Dick, Jim, LB, North Dakota St. 76 Dickson, Paul, DT, Baylor 76 Dill, Scott, T, Memphis 25 Dillon, Terry, CB, Montana 12 Dils, Steve, OB, Stanford 25 Dishman, Cris, CB, Purdue 71 Dixon, David, G, Arizona St. 56 Doleman, Chris, DE/LB, Pittsburgh	1961-62 1999 1987 1961-70 1996-97 1963 1979-84 2000 1994-04 985-93; 99
78 Bennett, Barry, DE, Concordia 1988 12 Bennett, Barry S., P, Quachita Baptist 1974 2 Bennett, Darren, P, no college 2004-05 23 Bennett, Michael, RB, Wisconsin 2001-05 56/50 Bercich, Pete, LB, Notre Dame 1995-00 17 Berger, Mitch, P, Colorado 1996-01 87 Berrian, Bernard, WR, Fresno State 2008-09 91 Berry, Bob, QB, Oregon 1965-67; 73-76 50 Berry, Ray, LB, Baylor 1987-92	21 Carter, Dale, CB, Tennessee 11 Carter, Jason, WR, Texas A&M 22/37 Carter, Tyrone, S, Minnesota 56 Carson, Malcolm, G, Tenn-Chatt. 44 Casper, Dave, TE, Notre Dame 48/89 Cercone, Matt, TE, Airzona St. 87 Chamberlain, Byron, TE, Wayne St. 23/34 Chapman, Doug, RB, Marshall 25 Charles, John, S, Purdue 21 Chavous, Corey, S/CB, Vanderbilt	2001 2006 2000-01 1984 1983 2000-02 2001-02 2000-03 1970 2002-05	27 Devine, Kevin, CB, California 52 Dick, Jim, LB, North Dakota St. 76 Dickson, Paul, DT, Baylor 76 Dill, Scott, T, Memphis 25 Dillon, Terry, CB, Montana 12 Dils, Steve, QB, Stanford 25 Dishman, Cris, CB, Purdue 71 Dixon, David, G, Arizona St. 56 Doleman, Chris, DE/LB, Pittsburgh 1: 84 Donahue, Oscar, WR, San Jose	1961-62 1999 1987 1961-70 1996-97 1963 1979-84 2000 1994-04 985-93; 99 1962
78 Bennett, Barry, DE, Concordia 1988 12 Bennett, Barry S., P., Quachita Baptist 1974 2 Bennett, Darren, P., no collège 2004-05 23 Bennett, Michael, RB, Wisconsin 2001-05 56/50 Bercich, Pete, LB, Notre Dame 1995-00 17 Berger, Mitch, P. Colorado 1996-01 18 Berrian, Bernard, WR, Fresno State 2008-09 17 Bergr, Bob, QB, Oregon 1965-67, 73-76 50 Berry, Ray, LB, Baylor 1987-92 45/87/44 Berton, Sean, TE, North Carolina St 2003-04	21 Carter, Dale, CB, Tennessee 11 Carter, Jason, WR, Texas A&M 22/37 Carter, Tyrone, S, Minnesota 56 Carson, Malcolm, G, Tenn-Chatt. 44 Casper, Dave, TE, Notre Dame 48/89 Cercone, Matt, TE, Arizona St. 87 Chamberlain, Byron, TE, Wayne St. 23/34 Chapman, Doug, AB, Marshall 25 Charles, John, S, Purdue 21 Chavous, Corey, S/CB, Vanderbilt 6 Chealander, Hal, QB, Mississippi St.	2001 2006 2000-01 1984 1983 2000-02 2001-02 2000-03 1970 2002-05 1974	27 Devine, Kevin, CB, California 52 Dick, Jim, LB, North Dakota St. 76 Dickson, Paul, DT, Baylor 76 Dill, Scott, T, Memphis 5 Dillon, Terry, CB, Montana 12 Dils, Steve, QB, Stanford 25 Dishman, Cris, CB, Purdue 71 Dixon, David, G, Arizona St. 56 Doleman, Chris, DE/LB, Pittsburgh 4 Donahue, Oscar, WR, San Jose 65 Dorsey, Nat, T, Georgia Tech	1961-62 1999 1987 1961-70 1996-97 1963 1979-84 2000 1994-04 985-93; 99 1962 2004
78 Bennett, Barry, DE, Concordia 1988 12 Bennett, Barry S., P, Quachita Baptist 1974 2 Bennett, Darren, P, no college 2004-05 28 Bennett, Michael, RB, Wisconsin 2001-05 56/50 Bercich, Pete, LB, Notre Dame 1995-00 17 Berger, Mitch, P, Colorado 1996-01 87 Berrian, Bernard, WR, Fresno State 2008-09 17 Berry, Bob, QB, Oregon 1965-67; 73-76 50 Berry, Ray, LB, Baylor 1987-92 45/87/44 Berton, Sean, TE, North Carolina St 2003-04 21 Bess, Rufus, CB, So. Carolina St 1982-87	21 Carter, Dale, CB, Tennessee 11 Carter, Jason, WR, Texas A&M 22/37 Carter, Tyrone, S, Minnesota 56 Carson, Malcolm, G, Tenn-Chatt. 44 Casper, Dave, TE, Notre Dame 48/89 Cercone, Matt, TE, Arizona St. 87 Chamberlain, Byron, TE, Wayne St. 23/34 Chapman, Doug, RB, Marshall 25 Charlies, John, S, Purdue 21 Chavous, Corey, S/CB, Vanderbilt 16 Chealander, Hal, QB, Mississippi St. 36 Christopherson, Jim, K/LB, Concordia	2001 2006 2000-01 1984 1983 2000-02 2001-02 2000-03 1970 2002-05 1974 1962	27 Devine, Kevin, CB, California 52 Dick, Jim, LB, North Dakota St. 76 Dickson, Paul, DT, Baylor 76 Dill, Scott, T, Memphis 25 Dillon, Terry, CB, Montana 12 Dils, Steve, OB, Stanford 25 Dishman, Cris, CB, Purdue 71 Dixon, David, G, Arizona St. 56 Doleman, Chris, DE/LB, Pfitsburgh 48 Donahue, Oscar, WR, San Jose 65 Dorsey, Nat, T, Georgia Tech 17 Doss, Mike, S. Ohio State	1961-62 1999 1987 1961-70 1996-97 1963 1979-84 2000 1994-04 985-93; 99 1962 2004 2007
78 Bennett, Barry, DE, Concordia 1988 12 Bennett, Barry S., P., Quachita Baptist 1974 2 Bennett, Darren, P., no collège 2004-05 23 Bennett, Michael, RB, Wisconsin 2001-05 56/50 Bercich, Pete, LB, Notre Dame 1995-00 17 Berger, Mitch, P. Colorado 1996-01 18 Berrian, Bernard, WR, Fresno State 2008-09 17 Bergr, Bob, QB, Oregon 1965-67, 73-76 50 Berry, Ray, LB, Baylor 1987-92 45/87/44 Berton, Sean, TE, North Carolina St 2003-04	21 Carter, Dale, CB, Tennessee 11 Carter, Jason, WR, Texas A&M 22/37 Carter, Tyrone, S, Minnesota 56 Carson, Malcolm, G, Tenn-Chatt. 44 Casper, Dave, TE, Notre Dame 48/89 Cercone, Matt, TE, Arizona St. 87 Chamberlain, Byron, TE, Wayne St. 23/34 Chapman, Doug, AB, Marshall 25 Charles, John, S, Purdue 21 Chavous, Corey, S/CB, Vanderbilt 6 Chealander, Hal, QB, Mississippi St.	2001 2006 2000-01 1984 1983 2000-02 2001-02 2000-03 1970 2002-05 1974	27 Devine, Kevin, CB, California 52 Dick, Jim, LB, North Dakota St. 76 Dickson, Paul, DT, Baylor 76 Dill, Scott, T, Memphis 5 Dillon, Terry, CB, Montana 12 Dils, Steve, QB, Stanford 25 Dishman, Cris, CB, Purdue 71 Dixon, David, G, Arizona St. 56 Doleman, Chris, DE/LB, Pittsburgh 4 Donahue, Oscar, WR, San Jose 65 Dorsey, Nat, T, Georgia Tech	1961-62 1999 1987 1961-70 1996-97 1963 1979-84 2000 1994-04 985-93; 99 1962 2004
78 Bennett, Barry, DE, Concordia 1988 12 Bennett, Barry S., P, Quachita Baptist 1974 2 Bennett, Darren, P, no college 2004-05 28 Bennett, Michael, RB, Wisconsin 2001-05 56/50 Bercich, Pete, LB, Notre Dame 1995-00 17 Berger, Mitch, P, Colorado 1996-01 87 Berrian, Bernard, WR, Fresno State 2008-09 17 Berry, Bob, QB, Oregon 1965-67; 73-76 50 Berry, Ray, LB, Baylor 1987-92 45/87/44 Berton, Sean, TE, North Carolina St 2003-04 21 Bess, Rufus, CB, So. Carolina St 1982-87	21 Carter, Dale, CB, Tennessee 11 Carter, Jason, WR, Texas A&M 22/37 Carter, Tyrone, S, Minnesota 56 Carson, Malcolm, G, Tenn-Chatt. 44 Casper, Dave, TE, Notre Dame 48/89 Cercone, Matt, TE, Arizona St. 87 Chamberlain, Byron, TE, Wayne St. 23/34 Chapman, Doug, RB, Marshall 25 Charlies, John, S, Purdue 21 Chavous, Corey, S/CB, Vanderbilt 16 Chealander, Hal, QB, Mississippi St. 36 Christopherson, Jim, K/LB, Concordia	2001 2006 2000-01 1984 1983 2000-02 2001-02 2000-03 1970 2002-05 1974 1962	27 Devine, Kevin, CB, California 52 Dick, Jim, LB, North Dakota St. 76 Dickson, Paul, DT, Baylor 76 Dill, Scott, T, Memphis 55 Dillon, Terry, CB, Montana 12 Dils, Steve, QB, Stantford 55 Dishman, Cris, CB, Purdue 71 Dixon, David, G, Arizona St. 56 Doleman, Chris, DE/LB, Pittsburgh 84 Donahue, Oscar, WR, San Jose 50 Dorsey, Nat T, Georgia Tech 21 Doss, Mike, S. Ohio State 42 Dozier, D.J., RB, Penn State 48 Dozier, Ukee, CB, Minnesota	1961-62 1999 1987 1961-70 1996-97 1963 1979-84 2000 1994-04 985-93; 99 1962 2004 2007
78 Bennett, Barry, DE, Concordia 1988 12 Bennett, Barry S. P, Quachita Baptist 1974 24 Bennett, Darren, P., no collège 2004-05 23 Bennett, Michael, RB, Wisconsin 2001-05 56/50 Bercich, Pete, LB, Notre Dame 1995-00 17 Berger, Mitch, P, Colorado 1996-01 18 Berran, Bernard, WR, Fresno State 2008-09 17 Berry, Bob, QB, Oregon 1965-67; 73-76 50 Berry, Ray, LB, Baylor 1987-92 45/87/44 Berton, Sean, IE, North Carolina St. 2003-04 21 Bess, Rufus, CB, So. Carolina St. 1982-87 85 Bethea, Ryan, WR, South Carolina 1982-87 85-64 Biekert, Greg, LB, Colorado 2002-03	21 Carter, Dale, CB, Tennessee 11 Carter, Jason, WR, Texas A&M 22/37 Carter, Tyrone, S, Minnesota 56 Carson, Malcolm, G, Tenn-Chatt. 44 Casper, Dave, TE, Notre Dame 48/89 Cercone, Matt, IE, Arizona St. 87 Chamberlain, Byron, TE, Wayne St. 23/34 Chapman, Doug, AB, Marshall 25 Charles, John, S, Purdue 21 Chavous, Corey, SrCB, Vanderbilt 16 Cheladander, Hal, QB, Mississippi St. 36 Christopherson, Jim, K/LB, Concordia 62 Christy, Jeff, C, Pittsburgh 50 Chukwurah, Patrick, LB/DE, Wyoming	2001 2006 2000-01 1984 1983 2000-02 2001-02 2000-03 1970 2002-05 1974 1962 1993-99 2001-02	27 Devine, Kevin, CB, California 52 Dick, Jim, LB, North Dakota St. 76 Dickson, Paul, DT, Baylor 76 Dill, Scott, T, Memphis 55 Dillon, Terry, CB, Montana 12 Dils, Steve, QB, Stantford 55 Dishman, Cris, CB, Purdue 71 Dixon, David, G, Arizona St. 56 Doleman, Chris, DE/LB, Pittsburgh 84 Donahue, Oscar, WR, San Jose 50 Dorsey, Nat T, Georgia Tech 21 Doss, Mike, S. Ohio State 42 Dozier, D.J., RB, Penn State 48 Dozier, Ukee, CB, Minnesota	1961-62 1999 1987 1961-70 1996-91 1979-84 2000 1994-04 985-93; 99 1962 2004 2007 1987-91
78 Bennett, Barry, DE, Concordia 1988 12 Bennett, Darren, P, no college 2004-05 23 Bennett, Michael, RB, Wisconsin 2001-05 56/50 Bercich, Pete, LB, Notre Dame 1995-00 17 Berger, Mitch, P, Colorado 1996-01 87 Berrian, Bernard, WR, Fresno State 2008-09 1986-07 1986-77-73-76 50 Berry, Ray, LB, Baylor 1987-92 45/87/44 Berton, Sean, TE, North Carolina 1982-87 28 Bethea, Ryan, WR, South Carolina 1982-87 85 Bethea, Ryan, WR, South Carolina 1988-88 55/54 Biekert, Greg, LB, Colorado 2002-03 75/78 Birk, Matt, C, Harvard 1998-08	21 Carter, Dale, CB, Tennessee 11 Carter, Jason, WR, Texas A&M 22/37 Carter, Tyrone, S, Minnesota 56 Carson, Malcolm, G, Tenn-Chatt. 44 Casper, Dave, TE, Notre Dame 48/89 Cercone, Matt, TE, Arizona St. 87 Chamberlain, Byron, TE, Wayne St. 23/34 Chapman, Doug, RB, Marshall 25 Charles, John, S, Purdue 21 Chavous, Corey, S/CB, Vanderbilt 16 Chealander, Hal, QB, Mississippi St. 16 Christy, Jeff, C, Pittsburgh 50 Chukwurah, Patrick, LB/DE, Wyoming 50/64 Clurciu, Vinny, LB, Boston College	2001 2006 2000-01 1984 1983 2000-02 2001-02 2000-03 1970 2002-05 1974 1962 1993-99 2001-02 2007-08	27 Devine, Kevin, CB, California 52 Dick, Jim, LB, North Dakota St. 76 Dickson, Paul, DT, Baylor 76 Dill, Scott, T, Memphis 25 Dillon, Terry, CB, Montana 12 Dils, Steve, OB, Stanford 25 Dishman, Cris, CB, Purdue 71 Dixon, David, G, Arizona St. 56 Doleman, Chris, DE/LB, Pittsburgh 184 Donahue, Oscar, WR, San Jose 65 Dorsey, Nat, T, Georgia Tech 21 Doss, Mike, S. Ohio State 42 Dozier, D.J., RB, Penn State 43 Dozier, Ukee, CB, Minnesota 56 Dugan, Bill, G, Penn State	1961-62 1999 1987 1961-70 1996-97 1998-94 2000 1994-04 385-93; 99 1962 2004 2007 1987-91 2005 1984
78 Bennett, Barry, DE, Concordia 1988 12 Bennett, Barry S., P, Quachita Baptist 1974 2 Bennett, Darren, P, no college 2004-05 23 Bennett, Michael, RB, Wisconsin 2001-05 56/50 Bercich, Pete, LB, Notre Dame 1995-00 17 Berger, Mitch, P, Colorado 1996-01 87 Berrian, Bernard, WR, Fresno State 2008-09 97 Berry, Bob, QB, Oregon 1965-67; 73-76 50 Berry, Ray, LB, Baylor 1987-92 45/87/44 Berton, Sean, TE, North Carolina St. 1982-87 85 Bethea, Ryan, WR, South Carolina St. 1988 55/54 Biekert, Greg, LB, Colorado 2002-03 75/78 Birk, Matt, C, Harvard 1998-08 73 Bishop, Bill, DT, North Texas St. 1961	21 Carter, Dale, CB, Tennessee 11 Carter, Jason, WR, Texas A&M 22/37 Carter, Tyrone, S, Minnesota 56 Carson, Malcolm, G, Tenn-Chatt. 44 Casper, Dave, TE, Notre Dame 48/89 Cercone, Matt, TE, Arizona St. 87 Chamberlain, Byron, TE, Wayne St. 23/34 Chapman, Doug, RB, Marshall 25 Charles, John, S, Purdue 21 Chavous, Corey, S/CB, Vanderbilt 16 Chealander, Hal, QB, Mississippi St. 36 Christopherson, Jim, K/LB, Concordia 62 Christy, Jeff, C, PittSburgh 50 Chukwurah, Patrick, LB/DE, Wyoming 50/54 Ciurciu, Vinny, LB, Boston College 12 Clabo, Neil, P, Tennessee	2001 2006 2000-01 1984 1983 2000-02 2001-02 2000-03 1970 2002-05 1974 1962 1993-99 2001-02 2007-08 1975-77	27 Devine, Kevin, CB, California 52 Dick, Jim, LB, North Dakota St. 76 Dickson, Paul, DT, Baylor 76 Dill, Scott, T, Memphis 5 Dillon, Terry, CB, Montana 12 Dils, Steve, QB, Stanford 25 Dishman, Cris, CB, Purdue 71 Dixon, David, G, Arizona St. 56 Doleman, Chris, DE/LB, Pittsburgh 41 Donahue, Oscar, WR, San Jose 65 Dorsey, Nat, T, Georgia Tech 621 Doss, Mike, S. Ohio State 64 Dozier, DJ, RB, Penn State 65 Dozier, Ukee, CB, Minnesota 65 Dugan, Bill, G, Penn State 68 Dugan, Bill, G, Penn State 68 Dugan, Bill, G, Penn State 68 Dugan, Bill, G, Penn State 68 Dugan, Bill, G, Penn State	1961-62 1999 1987 1961-70 1996-97 1963 1979-84 2000 1994-04 385-93; 99 1962 2004 2007 1987-91 2005 1984 2004-09
78 Bennett, Barry, DE, Concordia 1988 28 Bennett, Darry S., P, Quachita Baptist 1974 28 Bennett, Darren, P, no college 2004-05 28 Bennett, Michael, RB, Wisconsin 506/50 Bercich, Pete, LB, Notre Dame 1995-00 78 Berger, Mitch, P, Colorado 1996-01 78 Berryan, Bernard, WR, Fresno State 2008-09 79 Berry, Bob, 0B, Oregon 1965-67; 73-76 75 Berry, Ray, LB, Baylor 1987-92 75/874 Berton, Sean, TE, North Carolina 1982-87 78 Bethea, Ryan, WR, South Carolina 1988-67 78 Bishop, Bill, TN, Orth Texas St. 1998-08 79 Bishop, Keith, OB, Wheaton 1987 1987-92 79 Bennett, Greg, LB, Colorado 1998-08 79 Bishop, Bill, TN, Orth Texas St. 1998-08 79 Bennett, Darrow, Carolina 1987 1987 79 Bennett, Darrow, Carolina 1987 1987 79 Bennett, Darrow, Carolina 1987 1987 70 Bennett, Darrow, Carolina 1987 1987 70 Bennett, Darrow, Carolina 1987 1987 70 Bennett, Darrow, Carolina 1987 1987 71 Bennett, Darrow, Carolina 1987 1987 72 Bennett, Darrow, Carolina 1987 1987 73 Bishop, Bill, TN, Orth Texas St. 1987 74 Bennett, Darrow, Carolina 1987 75 Bennett, Darrow, Carolina 1987 76 Bennett, Darrow, Carolina 1987 77 Bennett, Darrow, Carolina 1987 78 Bennett, Darrow, Carolina 1987 78 Bennett, Darrow, Carolina 1987 79 Bennett, Darrow, Carolina 1987 70 Bennett, Darrow, Carolina 1987 71 Bennett, Darrow, Carolina 1987 72 Bennett, Darrow, Carolina 1987 73 Bennett, Darrow, Carolina 1987 74 Bennett, Darrow, Carolina 1987 75 Bennett, Darrow, Carolina 1987 76 Bennett, Darrow, Carolina 1987 77 Bennett, Darrow, Carolina 1987 78 Bennett, Darrow, Carolina 1987 78 Bennett, Darrow, Carolina 1987 78 Bennett, Darrow, Carolina 1987 78 Bennett, Darrow, Carolina 1987 78 Bennett, Darrow, Carolina 1987 78 Bennett, Darrow, Carolina 1987 78 Bennett, Darrow, Carolina 1987 78 Bennett, Darrow, Carol	21 Carter, Dale, CB, Tennessee 11 Carter, Jason, WR, Texas A&M 22/37 Carter, Tyrone, S, Minnesota 56 Carson, Malcolm, G, Tenn-Chatt. 44 Casper, Dave, TE, Notre Dame 48/89 Cercone, Matt, IE, Arizona St. 87 Chamberlain, Byron, TE, Wayne St. 23/34 Chapman, Doug, AB, Marshall 25 Charles, John, S, Purdue 21 Chavous, Corey, S/CB, Vanderbilt 16 Cheladnder, Hal, QB, Mississipip St. 36 Christopherson, Jim, K/LB, Concordia 62 Christy, Jeff, C, Pittsburgh 50 Chukwuran, Patrick, LB/DE, Wyoming 50/54 Ciurciu, Virnny, LB, Boston College 12 Clabo, Neil, P, Tennessee 55 Claiborne, Chris, LB, USC	2001 20006 2000-01 1984 1983 2000-02 2001-02 2000-03 1970 2002-05 1974 1962 1993-99 2001-02 2007-08 1975-77 2003-04	27 Devine, Kevin, CB, California 52 Dick, Jim, LB, North Dakota St. 76 Dickson, Paul, DT, Baylor 76 Dill, Scott, T, Memphis 55 Dillon, Terry, CB, Montana 12 Dils, Steve, QB, Stantford 55 Dishman, Cris, CB, Purdue 71 Dixon, David, G, Arizona St. 56 Doleman, Chris, DE/LB, Pittsburgh 84 Donahue, Oscar, WR, San Jose 85 Dorsey, Nat, T, Georgia Tech 21 Doss, Mike, S. Ohio State 42 Dozier, DJ., RB, Penn State 48 Dozier, Usee, CB, Minnesota 56 Dugan, Jeff, TE, Maryland 57 Dumler, Doug, C, Nebraska	1961-62 1999 1987 1961-70 1996-97 1963 1979-84 2000 1994-04 985-93; 99 1962 2007 1987-91 2005 1984 2004-09 1976-77
78 Bennett, Barry, DE, Concordia 1988 2 Bennett, Darry S., P, Quachita Baptist 2 Bennett, Darren, P, no college 2004-05 23 Bennett, Michael, RB, Wisconsin 2001-05 56/50 Bercich, Pete, LB, Notre Dame 1995-00 78 Bergre, Mitch, P, Colorado 1996-01 78 Berryan, Bernard, WR, Fresno State 2008-09 79 Berry, Ray, LB, Baylor 1965-67; 73-76 50 Berry, Ray, LB, Baylor 1987-92 45/87/44 Berton, Sean, TE, North Carolina 1982-87 21 Bess, Ruffus, CB, So. Carolina St. 1982-87 85 Bethea, Ryan, WR, South Carolina 1982-87 85/748 Birk, Matt, C, Havrard 1998-08 73 Bishop, Bill, DT, North Texas St. 1961 21 Bishak, Joe, CB, Nebraska 1974-75; 1977 1977-75 1	21 Carter, Dale, CB, Tennessee 11 Carter, Jason, WR, Texas A&M 22/37 Carter, Tyrone, S, Minnesota 56 Carson, Malcolm, G, Tenn-Chatt. 44 Casper, Dave, TE, Notre Dame 48/89 Cercone, Matt, TE, Arizona St. 87 Chamberlain, Byron, TE, Wayne St. 23/34 Chapman, Doug, RB, Marshall 25 Charles, John, S, Purdue 21 Chavous, Corey, S/CB, Vanderbilt 16 Chealander, Hal, QB, Mississippi St. 36 Christopherson, Jim, K/LB, Concordia 62 Christy, Jeff, C, Pittsburgh 50 Chukwurah, Patrick, LB/DE, Wyoming 50/64 Clurciu, Vinny, LB, Boston College 12 Clabo, Neil, P, Tennessee 55 Claiborne, Chris, LB, USC 33 Clark, Jesse, RB, Arkansas	2001 2000-01 1984 1983 2000-02 2001-02 2001-02 2002-05 1974 1962 1993-99 2001-02 2007-08 1975-77 2003-04	27 Devine, Kevin, CB, California 52 Dick, Jim, LB, North Dakota St. 76 Dickson, Paul, DT, Baylor 76 Dill, Scott, T, Memphis 52 Dillon, Terry, CB, Montana 12 Dils, Steve, OB, Stanford 52 Dishman, Cris, CB, Purdue 71 Dixon, David, G, Arizona St. 56 Doleman, Chris, DE/LB, Pfitsburgh 71 Dixon, David, G, Arizona St. 56 Dorsey, Nat, T, Georgia Tech 71 Doss, Mike, S. Ohio State 72 Dozier, U.J., RB, Penn State 73 Dozier, U.J., RB, Penn State 74 Dozier, U.J., RB, Penn State 75 Dugan, Jeff, TE, Maryland 75 Dumler, Doug, C, Nebraska 75 Dumler, Doug, C, Nebraska 75 Dusbabek, Mark, LB, Minnesota	1961-62 1999 1987 1961-70 1996-97 1963 1979-84 2000 1994-04 385-93; 99 1962 2004 2007 1987-91 2005 1984 2004-09
78 Bennett, Barry, DE, Concordia 1988 12 Bennett, Barry S. P, Quachita Baptist 1974 2 Bennett, Darren, P, no college 2004-05 23 Bennett, Michael, RB, Wisconsin 2001-05 56/50 Bercich, Pete, LB, Notre Dame 1995-00 17 Berger, Mitch, P, Colorado 1996-01 87 Berrian, Bernard, WR, Fresno State 2008-09 17 Berry, Bob, QB, Oregon 1965-67; 73-76 50 Berry, Ray, LB, Baylor 1987-92 45/87/44 Berton, Sean, TE, North Carolina St. 1982-87 28 Bethea, Ryan, WR, South Carolina St. 1988-85 55/54 Biekert, Greg, LB, Colorado 2002-03 75/78 Birk, Matt, C, Harvard 1998-08 73 Bishop, Bill, DT, North Texas St. 1961 12 Bishak, Joe, CB, Nebraska 1974-75; 1977 59 Blair, Matt, LB, Iowa State 1974-75; 1977	21 Carter, Dale, CB, Tennessee 11 Carter, Jason, WR, Texas A&M 22/37 Carter, Tyrone, S, Minnesota 56 Carson, Malcolm, G, Tenn-Chatt. 44 Casper, Dave, TE, Notre Dame 48/89 Cercone, Matt, TE, Arizona St. 87 Chamberlain, Byron, TE, Wayne St. 23/34 Chapman, Doug, RB, Marshall 25 Charles, John, S, Purdue 21 Chavous, Corey, S/CB, Vanderbilt 16 Chealander, Hal, QB, Mississippi St. 36 Christopherson, Jim, K/LB, Concordia 62 Christy, Jeff, C, PittSburgh 50 Chukwurah, Patrick, LB/DE, Wyoming 50/54 Clurclui, Vinny, LB, Boston College 12 Cidoo, Neil, P, Tennessee 55 Cialborne, Chris, LB, USC 33 Clark, Jesse, RB, Arkansas 89 Clark, Kenny, WR, Central Florida	2001 2000-01 1984 1984 1900-02 2001-02 2000-03 1970 2002-05 1974 1962 1993-99 2001-02 2007-08 1975-77 2003-04 1989-90 2001-02	27 Devine, Kevin, CB, California 52 Dick, Jim, LB, North Dakota St. 76 Dickson, Paul, DT, Baylor 76 Dill, Scott, T, Memphis 50 Dillon, Terry, CB, Montana 12 Dils, Steve, QB, Stanford 25 Dishman, Cris, CB, Purdue 71 Dixon, David, G, Arizona St. 56 Doleman, Chris, DE/LB, Pittsburgh 184 Donahue, Oscar, WR, San Jose 65 Dorsey, Nat, T, Georgia Tech 21 Doss, Mike, S. Ohio State 22 Dozier, D.J., RB, Penn State 48 Dozier, Ukee, CB, Minnesota 56 Dugan, Bill, G, Penn State 38 Dugan, etf, TE, Maryland 57 Dumler, Doug, C, Nebraska 99 Dusbabek, Mark, LB, Minnesota	1961-62 1999 1987 1961-70 1996-97 1963 1979-84 2000 1994-04 985-93; 99 1962 2004 2007 1987-91 2005 1984 2004-09 1976-77 1989-92
78 Bennett, Barry, DE, Concordia 1988 28 Bennett, Barry S., P, Quachita Baptist 1974 28 Bennett, Darren, P, no college 2004-05 28 Bennett, Michael, RB, Wisconsin 2001-05 56/50 Bercich, Pete, LB, Notre Dame 1995-00 78 Berger, Mitch, P, Colorado 1996-07 79 Berry, Bob, OB, Oregon 1965-67; 73-76 75 Berry, Ray, LB, Baylor 1965-67; 73-76 75 Berry, Ray, LB, Baylor 1967-24 75 Berry, Ray, LB, Baylor 1978-72 75 Bethea, Ryan, WR, South Carolina 1982-87 78 Bethea, Ryan, WR, South Carolina 1988-08 75/78 Birk, Matt, C, Harvard 1998-08 78 Bishop, Bill, T, North Texas St. 1961 78 Bishop, Keith, OB, Wheaton 1987 79 Blair, Matt, LB, Iowa State 1974-75; 1977 80 Blair, Paul, T, Oldahoma State 1974-85 80 B	21 Carter, Dale, CB, Tennessee 11 Carter, Jason, WR, Texas A&M 22/37 Carter, Tyrone, S, Minnesota 56 Carson, Malcolm, G, Tenn-Chatt. 44 Casper, Dave, TE, Notre Dame 48/89 Cercone, Matt, IE, Arizona St. 87 Chamberlain, Byron, TE, Wayne St. 23/34 Chapman, Doug, RB, Marshall 25 Charles, John, S, Purdue 21 Chavous, Corey, S/CB, Vanderbilt 16 Chealander, Hal, QB, Mississippi St. 36 Christoy, Jeff, C, Pittsburgh 50 Chukwura, Patrick, LBDC. Wyoming 50/54 Ciurciu, Virnny, LB, Boston College 12 Clabo, Neil, P, Tennessee 55 Claiborne, Chris, LB, USC 33 Clark, Jesse, RB, Arkansas 89 Clark, Kenny, WR, Central Florida 71 Clarke, Ken, DT, Syracuse	2001 2000-01 1984 1983 2000-02 2001-02 2001-02 2002-05 1974 1983-99 2001-02 2007-05 1975-77 2003-04 1989-91	27 Devine, Kevin, CB, California 52 Dick, Jim, LB, North Dakota St. 76 Dickson, Paul, DT, Baylor 76 Dill, Scott, T, Memphis 52 Dills, Scott, T, Memphis 53 Dills, Steve, QB, Stanford 54 Dishman, Cris, CB, Purdue 71 Dixon, David, G, Arizona St. 56 Doleman, Chris, DE/LB, Pittsburgh 71 Dixon, David, G, Arizona St. 75 Donahue, Oscar, WR, San Jose 75 Dorsey, Nat T, Georgia Tech 75 Doss, Mike, S. Ohio State 75 Doss, Mike, S. Ohio State 75 Doss, Mike, S. Ohio State 75 Douge, D.J., RB, Penn State 75 Dugan, Bill, G, Penn State 75 Dugan, Bill, G, Penn State 75 Dumler, Doug, C, Nebraska 75 Dusbabek, Mark, LB, Minnesota 75 LEE	1961-62 1999 1987 1961-70 1996-97 1996-3 1979-84 2000 1994-04 385-93; 99 1962 2004 2007 1987-91 2005 1984 2004-09 1976-77 1989-92
78 Bennett, Barry, DE, Concordia 1988 12 Bennett, Barry S. P, Quachita Baptist 1974 2 Bennett, Darren, P, no college 2004-05 23 Bennett, Michael, RB, Wisconsin 2001-05 56/50 Bercich, Pete, LB, Notre Dame 1995-00 17 Berger, Mitch, P, Colorado 1996-01 87 Berrian, Bernard, WR, Fresno State 2008-09 17 Berry, Bob, QB, Oregon 1965-67; 73-76 50 Berry, Ray, LB, Baylor 1987-92 45/87/44 Berton, Sean, TE, North Carolina St. 1982-87 28 Bethea, Ryan, WR, South Carolina St. 1988-85 55/54 Biekert, Greg, LB, Colorado 2002-03 75/78 Birk, Matt, C, Harvard 1998-08 73 Bishop, Bill, DT, North Texas St. 1961 12 Bishak, Joe, CB, Nebraska 1974-75; 1977 59 Blair, Matt, LB, Iowa State 1974-75; 1977	21 Carter, Dale, CB, Tennessee 11 Carter, Jason, WR, Texas A&M 22/37 Carter, Tyrone, S, Minnesota 56 Carson, Malcolm, G, Tenn-Chatt. 44 Casper, Dave, TE, Notre Dame 48/89 Cercone, Matt, TE, Arizona St. 87 Chamberlain, Byron, TE, Wayne St. 23/34 Chapman, Doug, AB, Marshall 25 Charles, John, S, Purdue 21 Chavous, Corey, S/CB, Vanderbilt 16 Chealander, Hal, QB, Mississippi St. 36 Christopherson, Jim, K/LB, Concordia 62 Christy, Jeff, C, Pittsburgh 50 Chukwurah, Patrick, LB/DE, Wyoming 50/54 Ciurciu, Vinny, LB, Boston College 12 Clabo, Neil, P, Tennessee 55 Claiborne, Chris, LB, USC 31 Clark, Jesses, RB, Arkansas 89 Clark, Kenny, WR, Central Florida 71 Clarke, Ken, DT, Syracuse 81 Clarke, Leon, WR, USC	2001 2000-01 1984 1984 1997 2000-02 2001-02 2000-05 1970 2002-05 1976 1962 1993-99 2001-02 2007-08 1975-77 2003-04 1989-91 1989-91 1989-91 1989-91 1989-91	27 Devine, Kevin, CB, California 52 Dick, Jim, LB, North Dakota St. 76 Dickson, Paul, DT, Baylor 76 Dill, Scott, T, Memphis 50 Dillon, Terry, CB, Montana 12 Dils, Steve, QB, Stanford 25 Dishman, Cris, CB, Purdue 71 Dixon, David, G, Arizona St. 56 Doleman, Chris, DE/LB, Pittsburgh 184 Donahue, Oscar, WR, San Jose 65 Dorsey, Nat, T, Georgia Tech 21 Doss, Mike, S. Ohio State 22 Dozier, D.J., RB, Penn State 48 Dozier, Ukee, CB, Minnesota 56 Dugan, Bill, G, Penn State 38 Dugan, etf, TE, Maryland 57 Dumler, Doug, C, Nebraska 99 Dusbabek, Mark, LB, Minnesota	1961-62 1999 1987 1961-70 1996-97 1996-3 1979-84 2000 1994-04 385-93; 99 1962 2004 2007 1987-91 2005 1984 2004-09 1976-77 1989-92
78 Bennett, Barry, DE, Concordia 1988 28 Bennett, Darry S., P, Quachita Baptist 1974 28 Bennett, Darren, P, no college 2004-05 28 Bennett, Michael, RB, Wisconsin 2001-05 56/50 Bercich, Pete, LB, Notre Dame 1995-00 78 Berger, Mitch, P, Colorado 1996-07 79 Berry, Bob, 0B, Oregon 1965-67; 73-76 75 Berry, Ray, LB, Baylor 1965-67; 73-76 75 Berry, Ray, LB, Baylor 1978-24 75 Berry, Ray, LB, Baylor 1978-72 75 Bethea, Ryan, WR, South Carolina 1982-87 78 Bethea, Ryan, WR, South Carolina 1988-08 75/78 Birk, Matt, C, Harvard 1998-08 78 Bishop, Bill, T, North Texas St. 1961 78 Bishop, Keith, QB, Wheaton 1987 79 Blair, Matt, LB, Iowa State 1974-75; 1977 80 Blair, Paul, T, Oldahoma State 1974-85 80 B	21 Carter, Dale, CB, Tennessee 11 Carter, Jason, WR, Texas A&M 22/37 Carter, Tyrone, S, Minnesota 56 Carson, Malcolm, G, Tenn-Chatt. 44 Casper, Dave, TE, Notre Dame 48/89 Cercone, Matt, IE, Arizona St. 87 Chamberlain, Byron, TE, Wayne St. 23/34 Chapman, Doug, RB, Marshall 25 Charles, John, S, Purdue 21 Chavous, Corey, S/CB, Vanderbilt 16 Chealander, Hal, QB, Mississippi St. 36 Christoy, Jeff, C, Pittsburgh 50 Chukwura, Patrick, LBDC. Wyoming 50/54 Ciurciu, Virnny, LB, Boston College 12 Clabo, Neil, P, Tennessee 55 Claiborne, Chris, LB, USC 33 Clark, Jesse, RB, Arkansas 89 Clark, Kenny, WR, Central Florida 71 Clarke, Ken, DT, Syracuse	2001 2000-01 1984 1983 2000-02 2001-02 2001-02 2002-05 1974 1983-99 2001-02 2007-05 1975-77 2003-04 1989-91	27 Devine, Kevin, CB, California 52 Dick, Jim, LB, North Dakota St. 76 Dickson, Paul, DT, Baylor 76 Dill, Scott, T, Memphis 52 Dills, Scott, T, Memphis 53 Dills, Steve, QB, Stanford 54 Dishman, Cris, CB, Purdue 71 Dixon, David, G, Arizona St. 56 Doleman, Chris, DE/LB, Pittsburgh 71 Dixon, David, G, Arizona St. 75 Donahue, Oscar, WR, San Jose 75 Dorsey, Nat T, Georgia Tech 75 Doss, Mike, S. Ohio State 75 Doss, Mike, S. Ohio State 75 Doss, Mike, S. Ohio State 75 Douge, D.J., RB, Penn State 75 Dugan, Bill, G, Penn State 75 Dugan, Bill, G, Penn State 75 Dumler, Doug, C, Nebraska 75 Dusbabek, Mark, LB, Minnesota 75 LEE	1961-62 1999 1987 1961-70 1996-97 1996-3 1979-84 2000 1994-04 385-93; 99 1962 2004 2007 1987-91 2005 1984 2004-09 1976-77 1989-92
78 Bennett, Barry, DE, Concordia 1988 28 Bennett, Darry S., P, Quachita Baptist 1974 28 Bennett, Darren, P, no college 2004-05 28 Bennett, Michael, RB, Wisconsin 2001-05 26/56/9 Bercich, Pete, LB, Notre Dame 1995-00 37 Berger, Mitch, P, Colorado 1996-01 38 Berrian, Bernard, WR, Fresno State 1996-01 47 Berry, Bob, 0B, Oregon 1965-67; 73-76 50 Berry, Ray, LB, Baylor 1987-92 48/67/44 Berton, Sean, TE, North Carolina 1987-92 48/67/44 Berton, Sean, TE, Notrh Carolina 1988-87 58 Bethea, Ryan, WR, South Carolina 1988-87 58 Bethea, Ryan, WR, South Carolina 1988-87 59/54 Bikert, Greg, LB, Colorado 2002-03 57/58 Birk, Matt, C, Harvard 1998-08 18 Bishop, Bill, DT, North Texas St. 1961 18 Bishop, Keith, QB, Wheaton 1974-85 1981 Bishak, Joe, CB, Nebraska 1974-75; 1977 59 Blair, Matt, LB, Iowa State 1974-85 68 Blair, Paul, T, Oklahoma State 1996-98 18 Using, Greg, S, Georgia 2006 2006 2006 2006 2007 2007 2008 2008 2008 2008 2008 2008 2008 2008 2008 2008 2008 2008 2008 2008 2008 2008 2008 2008 2008 2008 2008 2008 2008 2008 2008 2008 2008 2008 2008 2008 2008 2008 200	21 Carter, Dale, CB, Tennessee 11 Carter, Jason, WR, Texas A&M 22/37 Carter, Tyrone, S, Minnesota 56 Carson, Malcolm, G, Tenn-Chatt. 44 Casper, Dave, TE, Notre Dame 48/89 Cercone, Matt, TE, Arizona St. 87 Chamberlain, Byron, TE, Wayne St. 23/34 Chapman, Doug, AB, Marshall 25 Charles, John, S, Purdue 21 Chavous, Corey, SCB, Vanderbilt 16 Chealander, Hal, QB, Mississippi St. 36 Christopherson, Jim, K/LB, Concordia 62 Christy, Jeff, C, Pittsburgh 50/54 Clurclu, Vinny, LB, Boston College 10 Clabo, Neil, P, Tennessee 55 Claiborne, Chris, LB, USC 33 Clark, Jesse, RB, Arkansas 90 Clark, Kenn, UR, Central Florida 71 Clarke, Leon, WR, USC 81 Clarke, Leon, WR, USC 92 Clemons, Duane, DE, California	2001 2006 2000-01 1984 1983 2000-02 2001-02 2001-03 1970 2002-03 1974 1962 1933-99 2001-02 2007-03 1975-77 2003-04 1983-99 1988-99	27 Devine, Kevin, CB, California 52 Dick, Jim, LB, North Dakota St. 76 Dickson, Paul, DT, Baylor 76 Dill, Scott, T, Memphis 50 Dillon, Terry, CB, Montana 12 Dils, Steve, OB, Stanford 25 Dishman, Cris, CB, Purdue 71 Dixon, David, G, Arizona St. 56 Doleman, Chris, DE/LB, Pittsburgh 71 Dixon, David, G, Arizona St. 56 Dorsey, Nat T, Georgia Tech 21 Doss, Mike, S. Ohio State 42 Dozier, D.J., RB, Penn State 48 Dozier, Ukee, CB, Minnesota 56 Dugan, Bill, G, Penn State 48 Dozier, Ukee, CB, Minnesota 57 Dumler, Doug, C, Nebraska 59 Dusbabek, Mark, LB, Minnesota 58 EEE 64 Early, Michael, G, Norfolk State 49 Echemandu, Adimchinobe, RB, Californ 1 Edinger, Paul, K, Michigan St.	1961-62 1999 1987 1961-70 1996-97 1963 1979-84 2000 1994-04 985-93; 99 1962 2004 2007 1987-91 2005 1984 2004-09 1976-77 1989-90 2002 a 2005
78 Bennett, Barry, DE, Concordia 1988 28 Bennett, Darry S., P, Quachita Baptist 2 Bennett, Darren, P, no college 2004-05 28 Bennett, Michael, RB, Wisconsin 2001-05 26/50 Bercich, Pete, LB, Notre Dame 1995-01 78 Berger, Mitch, P, Colorado 1996-01 78 Berrian, Bernard, WR, Fresno State 2008-09 79 Berry, Ray, LB, Baylor 1965-67; 73-76 50 Berry, Ray, LB, Baylor 1987-92 45/87/44 Berton, Sean, TE, North Carolina 1982-87 85 Bethea, Ryan, WR, South Carolina 1982-87 85 Bethea, Ryan, WR, South Carolina 1982-87 85 Bethea, Ryan, WR, South Carolina 1988-08 75/78 Birk, Matt, C, Harvard 1998-08 78 Bishop, Bill, DT, North Texas St. 1961 28 Bishap, Keith, DB, Wheaton 1974-75; 1977 59 Blair, Matt, LB, Iowa State 1974-85 88 Blair, Paul, T, Oklahoma State 1994-08 88 Blair, Paul, T, Oklahoma State 1994-08 80 Blair, Paul, T, Oklahoma State 1996-08 80 Blair, Paul, T, Oklahoma State 1996-08 80 Blair, Paul, T, Oklahoma State 1996-08 80 Blair, Paul, T, Oklahoma State 1997-08 80 Blair, Paul, T, Oklahoma State 1990-08 80 Blair, Paul, T, Oklahoma State	21 Carter, Dale, CB, Tennessee 11 Carter, Jason, WR, Texas A&M 22/37 Carter, Tyrone, S, Minnesota 56 Carson, Malcolm, G, Tenn-Chatt. 44 Casper, Dave, TE, Notre Dame 48/89 Cercone, Matt, ITE, Arizona St. 87 Chamberlain, Byron, TE, Wayne St. 23/34 Chapman, Doug, RB, Marshall 25 Charles, John, S, Purdue 21 Chavous, Corey, S/CB, Vanderbilt 16 Chealander, Hal, QB, Misssispip St. 36 Christoy, Jeff, C, Pittsburgh 50 Chukwurah, Patrick, LBDC, Wyoming 50/54 Ciurciu, Virny, LB, Boston College 12 Clabo, Neil, P, Tennessee 55 Claiborne, Chris, LB, USC 33 Clark, Jesse, RB, Arkansas 89 Clark, Kenny, WR, Central Florida 71 Clarke, Ken, DT, Syracuse 81 Clarke, Leon, WR, USC 92 Clemons, Duane, DE, California 26 Cobb, Marvin, S, USC	2001 2000-0 2000-01 1984 1983 2000-02 2001-02 2001-03 1970 2002-03 1970 2002-03 1970 2001-02 2001-02 2001-02 2001-04 1989-90 2003-04 1989-91 1989-91 1989-91 1989-91	27 Devine, Kevin, CB, California 52 Dick, Jim, LB, North Dakota St. 76 Dickson, Paul, DT, Baylor 76 Dill, Scott, T, Memphis 52 Dills, Scott, T, Memphis 53 Dills, Steve, QB, Stanford 54 Dishman, Cris, CB, Purdue 71 Dixon, David, G, Arizona St. 56 Doleman, Chris, DP:LB, Pittsburgh 71 Dixon, David, G, Arizona St. 75 Doleman, Chris, DP:LB, Pittsburgh 71 Dixon, David, G, Arizona St. 75 Donahue, Oscar, WR, San Jose 75 Dorsey, Nat T, Georgia Tech 75 Dozier, D.J., RB, Penn State 75 Dozier, D.J., RB, Penn State 75 Dumler, Doug, C, Nebraska 75 Dugan, Jeff, TE, Maryland 75 Dumler, Doug, C, Nebraska 75 Dusbabek, Mark, LB, Minnesota 76 EEE 76 Early, Michael, G, Norfolk State 77 Edwards, Brad, S, South Carolina	1961-62 19997 1987 1961-70 1996-97 1963 1979-84 2000 1994-04 385-93; 99 1962 2004 2007 1987-91 2005 1984 2004-09 1976-77 1989-92 2002 2004 2007 1988-88
78 Bennett, Barry, DE, Concordia 1988 28 Bennett, Darren, P, no college 2004-05 28 Bennett, Michael, RB, Wisconsin 2001-05 56/50 Bercich, Pete, LB, Notre Dame 1995-01 78 Berger, Mitch, P, Colorado 1996-01 87 Berrian, Bernard, WR, Fresno State 2008-09 78 Berry, Bob, QB, Oregon 1965-67; 73-76 79 Berry, Ray, LB, Baylor 1965-67; 73-76 79 Berry, Ray, LB, Baylor 1987-92 45/87/44 Berton, Sean, TE, North Carolina St. 1982-87 85 Bethea, Ryan, WR, South Carolina St. 1988-87 85 Bethea, Ryan, WR, South Carolina St. 1988-87 85 Bethea, Ryan, WR, South Carolina St. 1988-87 87-7/8 Birk, Matt, C, Havrard 1998-08 73 Bishop, Bill, DT, North Texas St. 1961 72 Blahaf, Mode, CB, Nebraska 1974-75; 1977 73 Blair, Matt, LB, Iowa State 1974-85 81 Blair, Paul, T, Oldahoma State 1996-98 80 Blue, Greg, S, Georgia 2006 2006 2006 2006 2006 2006 2006 2006 2006 2006 2006 2006 2006 2007 2008 2006 2008 2006 2006 2008 2006 2006 2008 2006 2006 2007 2007 2007 2007 2007 2007 2008 2006 2006 2007 2007 2007 2007 2007 2007 2008 2006 2006 2007 2007 2007 2007 2007	21 Carter, Dale, CB, Tennessee 11 Carter, Jason, WR, Texas A&M 22/37 Carter, Tyrone, S, Minnesota 56 Carson, Malcolm, G, Tenn-Chatt. 44 Casper, Dave, TE, Notre Dame 48/89 Cercone, Matt, TE, Arizona St. 87 Chamberlain, Byron, TE, Wayne St. 23/34 Chapman, Doug, AB, Marshall 25 Charles, John, S, Purdue 21 Chavous, Corey, S/CB, Vanderbilt 16 Chealander, Hal, QB, Mississippi St. 36 Christopherson, Jim, K/LB, Concordia 62 Christy, Jeff, C, Pittsburgh 50 Chukwurah, Patrick, LB/DE, Wyoming 50/54 Ciurciu, Vimy, LB, Boston College 12 Clabo, Weil, P, Tennessee 55 Claiborne, Chris, LB, USC 33 Clark, Jesse, RB, Arkansas 89 Clark, Kenny, WR, Central Florida 71 Clarke, Ken, DT, Syracuse 81 Clarke, Leon, WR, LSC 92 Clemons, Duane, DE, California 26 Cobb, Mavins, S, USC 63 Cobb, Robert, DE, Texas	2001 2006 2000-01 1984 1983 2000-02 2001-02 2001-02 2000-05 1974 1962 1993-99 2001-02 2007-05 1975-77 2003-04 1989-90 1980-99 1980 1996-99	27 Devine, Kevin, CB, California 52 Dick, Jim, LB, North Dakota St. 76 Dickson, Paul, DT, Baylor 76 Dill, Scott, T, Memphis 5 Dillon, Terry, CB, Montana 12 Dils, Steve, QB, Stanford 25 Dishman, Cris, CB, Purdue 71 Dixon, David, G, Arizona St. 56 Doleman, Chris, DE/LB, Pittsburgh 14 Donahue, Oscar, WR, San Jose 15 Dorsey, Nat, T, Georgia Tech 12 Doss, Mike, S. Ohio State 12 Dozier, DJ, RB, Penn State 14 Dozier, Ukee, CB, Minnesota 15 Dugan, Bill, G, Penn State 18 Dugan, Bill, G, Penn State 18 Dugan, Jeff, TE, Maryland 17 Dumler, Doug, C, Nebraska 19 Dusbabek, Mark, LB, Minnesota 15 Dusbabek, Mark, LB, Minnesota 16 EE E 16 Early, Michael, G, Norfolk State 19 Echemandu, Adimchinobe, RB, Californ 1 Edinger, Paul, K, Michigan St. 17 Edwards, Brad, S, South Carolina 19 Edwards, Dixon, LB, Minchigan St. 17 Edwards, Brad, S, South Carolina 19 Edwards, Dixon, LB, Minchigan St.	1961-62 1999 1987 1961-70 1996-97 1963 1979-84 2000 1994-04 985-93; 99 1962 2004 2007 1987-91 2005 1984 2004-09 1976-77 1989-92 2002 2002 2005 2008 1988-92
78 Bennett, Barry, DE, Concordia 1988 12 Bennett, Darry S., P, Quachita Baptist 1974 2 Bennett, Darren, P, no college 2004-05 23 Bennett, Michael, RB, Wisconsin 2001-05 2656/9 Bercich, Pete, LB, Notre Dame 1996-01 27 Berger, Mitch, P, Colorado 1996-01 27 Berry, Bob, 0B, Oregon 1965-67; 73-76 27 Berry, Ray, LB, Baylor 1987-92 27 Berry, Ray, LB, Baylor 1987-92 27 Best, Rufus, CB, So. Carolina St. 1982-87 28 Bethea, Ryan, WR, South Carolina 1988-87 28 Bethea, Ryan, WR, South Carolina 1988-87 28 Bishop, Bill, TN, Orth Texas St. 1998-03 29 Blue, Greg, S, Georgia 1974-85 20 Blue, Greg, S, Georgia 1997-88 2006 48 Bland, Tony, WR, Florida A&M 2098-88 2016 49 Both, Care, S, Georgia 2006-88 2016 48 Bobo, Orlando, G, NE Louisiana 1997-88 2016 68 Bolin, Bookie, G, Mississispip 1968-89 2016 1968-69 1968-69 1968-89 2016 1968-69 1968-69 1968-89 2016 1968-69 1968-69 1968-69 2016 1968-69 1968-69 1968-89 2016 1968-69 1968-69 1968-89 2016 1968-69 1968-69 1968-89 2016 1968-69 1968-69 1968-89 2016 1968-69 1968-69 1968-89 2016 1968-69 1968-69 1968-89 2016 1968-69 1968-69 1968-89 2016 1968-69 1968-69 1968-89 2016 1968-69 1968-69 1968-89 2016 1968-69 1968-69 1968-89 2016 1968-69 1968-69 2016 1968-69 1968-69 1968-69 2016 1968-69 1968-69 2016 1968-69 1968-69 2016 1968-69 1968-69 2016 1968-69 1968-69 2016 1968-69 1968-69 2016 1968-69 1968-69 2016 1968-69 1968-69 2016 1968-69 1968-69 2017 1968-69 2018	21 Carter, Dale, CB, Tennessee 11 Carter, Jason, WR, Texas A&M 22/37 Carter, Tyrone, S, Minnesota 56 Carson, Malcolm, G, Tenn-Chatt. 44 Casper, Dave, TE, Notre Dame 48/89 Cercone, Matt, IE, Arizona St. 87 Chamberlain, Byron, TE, Wayne St. 23/34 Chapman, Doug, AB, Marshall 25 Charles, John, S, Purdue 21 Chavous, Corey, S/CB, Vanderbilt 16 Cheladnder, Hal, QB, Mississippi St. 36 Christopherson, Jim, K/LB, Concordia 62 Christy, Jeff, C, Pittsburgh 50 Chukwurah, Patrick, LB/DE, Wyoming 50/54 Clurciu, Vinny, LB, Boston College 12 Clabo, Neil, P, Tennessee 15 Claiborne, Chris, LB, USC 33 Clark, Jesse, RB, Arkansas 90 Clark, Kenny, WR, Cartrat Florida 71 Clarke, Ken, DT, Syracuse 81 Clark, Ken, DT, Syracuse 81 Clark, Leon, WR, USC 92 Clemons, Duane, DE, California 26 Cobb, Marvin, S, USC 93 Cobb, Robert, DE, Texas 90 Coffman, Paul, TE, Kansas St.	2001 2000-01 1984 1983 2000-02 2001-02 2001-02 2000-03 1970 2002-05 1974 1962 1993-99 2001-02 2007-08 1975-77 2003-04 1989-91 1989-91 1996-99 1990-99 1980 1988	27 Devine, Kevin, CB, California 52 Dick, Jim, LB, North Dakota St. 76 Dickson, Paul, DT, Baylor 76 Dill, Scott, T, Memphis 55 Dillon, Terry, CB, Montana 12 Dils, Steve, QB, Stanford 25 Dishman, Cris, CB, Purdue 71 Dixon, David, G, Arizona St. 56 Doleman, Chris, DE/LB, Pittsburgh 71 Dixon, David, G, Arizona St. 56 Donsey, Nat, T, Georgia Tech 72 Doss, Mike, S, Ohio State 74 Dozier, D.J., RB, Penn State 75 Dumler, Ukee, CB, Minnesota 75 Dumler, Dug, C, Nebraska 75 Dumler, Doug, C, Nebraska 75 Dumler, Doug, C, Nebraska 75 Dumler, Doug, C, Nebraska 75 Dumler, David, K, Michigan 76 EEEE 77 Edwards, Brad, S, South Carolina 78 Edwards, Brad, S, South Carolina 79 Edwards, Dixon, LB, Michigan St. 78 Edwards, Dixon, LB, Michigan St. 78 Edwards, Dixon, LB, Michigan St. 78 Edwards, Dixon, LB, Michigan St.	1961-62 1999 1987 1961-70 1996-71 1996-91 1994-04 385-93; 99 1962 2004 2007 1987-91 2005 1984 2004-09 1976-77 1989-92 2005 1988-89 1996-98 2005-98
78 Bennett, Barry, DE, Concordia 1988 28 Bennett, Darry S., P, Quachita Baptist 2 Bennett, Darren, P, no college 2004-05 28 Bennett, Michael, RB, Wisconsin 2001-05 26/50 Bercich, Pete, LB, Notre Dame 1995-01 78 Berger, Mitch, P, Colorado 1996-01 78 Berry, Ray, LB, Baylor 1965-67; 73-76 79 Berry, Ray, LB, Baylor 1987-92 45/87/44 Berton, Sean, TE, North Carolina 1982-87 85 Bethea, Ryan, WR, South Carolina 1982-87 85 Bethea, Ryan, WR, South Carolina 1982-87 85 Bethea, Ryan, WR, South Carolina 1982-87 87 Bishop, Bill, DT, North Texas St. 1961 98 Bishop, Bill, DT, North Texas St. 1961 98 Billar, Matt, LB, Iowa State 1974-75; 1977 95 Bilair, Matt, LB, Iowa State 1974-85 88 Blair, Paul, T, Oklahoma State 1994-88 88 Blair, Paul, T, Oklahoma State 1994-88 89 Bill, Greg, S, Georgia 2006 48 Bobo, Ordando, G, NE Louisiana 1997-98 89-98 Bollinger, Brooks, QB, Wisconsin 2006-07 9 Bollinger, Brooks, QB, Wisconsin 2006-07 2006-07 2006-07 2007-08 2007-08 2007-08 2007-08 2008-08 2008-08 2008-0	21 Carter, Dale, CB, Tennessee 11 Carter, Jason, WR, Texas A&M 22/37 Carter, Tyrone, S, Minnesota 56 Carson, Malcolm, G, Tenn-Chatt. 44 Casper, Dave, TE, Notre Dame 48/89 Cercone, Matt, TE, Arizona St. 87 Chamberlain, Byron, TE, Wayne St. 23/34 Chapman, Doug, RB, Marshall 25 Charles, John, S, Purdue 21 Chavous, Corey, S/CB, Vanderbritt 16 Chealander, Hal, QB, Mississippi St. 36 Christopherson, Jim, K/LB, Concordia 62 Christy, Jeff, C, Pittsburgh 50 Chukwurah, Patrick, LB/DE, Wyoming 50/54 Ciurciu, Vinny, LB, Boston College 12 Clabo, Neil, P, Tennessee 55 Claiborne, Chris, LB, USC 33 Clark, Kenny, WR, Central Florida 71 Clarke, Kenny, WR, Central Florida 71 Clarke, Kenny, WR, Central Florida 71 Clarke, Leon, WR, USC 92 Clemons, Duane, DE, California 26 Cobb, Mavrin, S, USC 63 Cobb, Robert, DE, Texas 89 Colfman, Paul, TE, Kansas St. 92 Cole, Colin, DT, Iowa	2001 2006 2000-01 1984 1983 2000-02 2001-02 2000-03 1970 2002-05 1974 1983-99 2001-02 2007-08 1975-77 2003-04 1989-91 2003-04 1989-91 1989-91 1989-91 1989-91 1989-91 1989-91 1984 1984	27 Devine, Kevin, CB, California 52 Dick, Jim, LB, North Dakota St. 76 Dickson, Paul, DT, Baylor 76 Dill, Scott, T, Memphis 50 Dillo, Terry, CB, Montana 12 Dils, Steve, QB, Stanford 25 Dishman, Cris, CB, Purdue 71 Dixon, David, G, Arizona St. 56 Doleman, Chris, DE/LB, Pittsburgh 17 Dixon, David, G, Arizona St. 56 Doleman, Chris, DE/LB, Pittsburgh 18 Donahue, Osara, WR, San Jose 65 Dorsey, Nat, T, Georgia Tech 21 Doss, Mike, S. Ohio State 42 Dozier, DJ, RB, Penn State 48 Dozier, Ukee, CB, Minnesota 56 Dugan, Bill, G, Penn State 48 Dozier, Ukee, CB, Minnesota 56 Dugan, Jetf, TE, Maryland 57 Dumler, Doug, C, Nebraska 59 Dusbabek, Mark, LB, Minnesota EEE 64 Early, Michael, G, Norfolk State 95 Echemandu, Adimchinobe, RB, Californ 1 Edinger, Paul, K, Michigan St. 27 Edwards, Brad, S, South Carolina 59 Edwards, Dixon, LB, Michigan St. 26 Edwards, Dixon, LB, Michigan St. 36 Edwards, Dixon, LB, Michigan St. 36 Edwards, Dixon, LB, Michigan St. 36 Edwards, Jimmy, RB, NE, Cusisiana	1961-62 1999 1987 1961-70 1996-97 1963 1979-84 2000 1994-04 2007 1987-92 2005 1984 2004-09 1976-77 1989-92 2002 a 2005 1988-89 1996-98 2005-93 1988-89 1996-98 2005-93 1988-89
78 Bennett, Barry, DE, Concordia 1988 12 Bennett, Darren, P, no college 2004-05 23 Bennett, Michael, RB, Wisconsin 506/50 Bercich, Pete, LB, Morte Dame 1995-00 17 Berger, Mitch, P, Colorado 1996-01 18 Berrian, Bernard, WR, Fresno State 2008-09 17 Berry, Bob, 0B, Orgon 1956-67, 73-76 15 Berry, Ray, LB, Baylor 1987-92 14 Bers, Rufus, CB, So. Carolina St 2003-04 15 Bess, Rufus, CB, So. Carolina St 1987-92 15 Bess, Rufus, CB, So. Carolina St 2003-04 15 Bess, Rufus, CB, So. Carolina St 1982-87 15 Besthea, Ryan, WR, South Carolina 1988-87 15 Bishop, Keith, CB, Wheaton 1987-81 16 Bishop, Keith, QB, Wheaton 1987-85 17 Belair, Matt, LB, Iowa State 1974-85 18 Bilank, Joe, CB, Nebraska 1974-75, 1977 18 Blair, Matt, LB, Iowa State 1994-85 18 Blair, Paul, T, Oklahoma State 1994-85 18 Blair, Paul, T, Oklahoma State 1996-98 18 Blair, Paul, T, Oklahoma State 1906-98 18 Blair, Paul, T, Oklahoma State 1906-98 19 Blair, Paul, T, Oklahoma State 1906-98 19 Blair, Paul, T, Oklahoma State 1906-98 19 Blair, Paul, T, Oklahoma State 1906-98 19 Blair, Paul, T, Oklahoma State 1906-98 19 Blair, Paul, T, Oklahoma State 1906-98 19 Blair, Paul, T, Oklahoma State 1906-98 19 Blair, Paul, T, Oklahoma State 1906-98 19 Blair, Paul, T, Oklahoma State 1906-98 19 Blair, Paul, T, Oklahoma State 1906-98 19 Blair, Paul, T, Oklahoma State 1906-98 19 Blair, Paul, T, Oklahoma State 1906-98 19 Blair, Paul, T, Oklahoma State 1906-98 19 Blair, Paul, T, Oklahoma State 1906-98 19 Blair, Paul, T, Oklahoma State 1906-98 19 Blair, Paul, T, Oklahoma State 1906-98 19 Blair, Paul, T, Oklahoma State 1906-98 19 Blair, Paul, T, Oklahoma State 1906-	21 Carter, Dale, CB, Tennessee 11 Carter, Jason, WR, Texas A&M 22/37 Carter, Tyrone, S, Minnesota 56 Carson, Malcolm, G, Tenn-Chatt. 44 Casper, Dave, TE, Notre Dame 48/89 Cercone, Matt, TE, Arizona St. 87 Chamberlain, Byron, TE, Wayne St. 23/34 Chapman, Doug, RB, Marshall 25 Charles, John, S, Purdue 21 Chavous, Corey, S/CB, Vanderbilt 16 Chealander, Hal, QB, Mississippi St. 36 Christopherson, Jim, K/LB, Concordia 62 Christy, Jeff, C, PittSburgh 50 Chukwurah, Patrick, LB/DE, Wyoming 50/54 Clurclui, Vinny, LB, Boston College 12 Ciabo, Neil, P, Tennessee 55 Claiborne, Chris, LB, USC 33 Clark, Jesse, RB, Arkansas 90 Clark, Kenn, DT, Syracuse 81 Clarke, Leon, WR, USC 92 Clemons, Duane, DE, California 26 Cobb, Marvin, S, USC 63 Cobb, Marvin, S, USC 63 Cobb, Robert, DE, Texas 89 Coffman, Paul, TE, Kansas St. 92 Cole, Colin, DT, Iowa 37 Coleman, Al, CB, Tennessee St.	2001 2006 2000-01 1984 1983 2000-02 2001-102 2000-03 1970 2002-05 1974 1962 1993-99 1993-99 1995-99 1980 1996-99 1988 2001 1988 1996-99 1988 2003 1988 1988	27 Devine, Kevin, CB, California 52 Dick, Jim, LB, North Dakota St. 76 Dickson, Paul, DT, Baylor 76 Dill, Scott, T, Memphis 50 Dillon, Terry, CB, Montana 12 Dils, Steve, QB, Stanford 25 Dishman, Cris, CB, Purdue 71 Dixon, David, G, Arizona St. 56 Doleman, Chris, DE/LB, Pittsburgh 184 Donahue, Oscar, WR, San Jose 185 Dorsey, Nat, T, Georgia Tech 21 Doss, Mike, S. Ohio State 22 Dozier, DJ, AB, Penn State 48 Dozier, Ukee, CB, Minnesota 56 Dugan, Bill, G, Penn State 48 Dozier, Ukee, CB, Minnesota 56 Dugan, Bill, G, Penn State 38 Dugan, Jeff, TE, Maryland 57 Dumler, Doug, G, Nebraska 59 Dusbabek, Mark, LB, Minnesota EEE 64 Early, Michael, G, Norfolk State 39 Echemandu, Adimchinobe, RB, Californ 1 Edinger, Paul, K, Michigan St. 27 Edwards, Brad, S, South Carolina 59 Edwards, Dixon, LB, Michigan St. 36 Edwards, Dixon, LB, Michigan St. 36 Edwards, Dixon, LB, Michigan St. 36 Edwards, Dixmn, LB, Michigan St. 36 Edwards, Dixmn, LB, Michigan St. 37 Edwards, Souther, CB, N.C. State 38 Edwards, Jimmy, RB, NE Louisiana 39 Edwards, Ray, DE, Purdue	1961-62 1999 1987 1961-70 1996-97 1963 1979-84 2000 1994-04 985-93; 99 1962 2004 2004 2007 1987-91 1989-92 2005 1988-89 1996-98 2005-06 1998-99 2005-06 1999-99
78 Bennett, Barry, DE, Concordia 1988 28 Bennett, Barry S., P, Quachita Baptist 2 Bennett, Darren, P, no college 2004-05 28 Bennett, Michael, RB, Wisconsin 2001-05 26/50 Bercich, Pete, LB, Notre Dame 1995-00 37 Berger, Mitch, P, Colorado 1996-01 38 Berrian, Bernard, WR, Fresno State 2008-09 47 Berry, Ray, LB, Baylor 1995-67; 73-76 50 Berry, Ray, LB, Baylor 1995-67; 73-76 50 Berry, Ray, LB, Baylor 1995-67; 73-76 50 Berry, Ray, LB, Baylor 1996-67; 73-76 50 Berry, Ray, LB, Baylor 1996-77; 73-76 50 Bertha, Ryan, WR, South Carolina 1982-87 50 Bethea, Ryan, WR, South Carolina 1982-87 50 Bethea, Ryan, WR, South Carolina 1998-08 50/46 Biekerf, Gerg, LB, Colorado 1998-08 50/46 Biekerf, Gerg, LB, Colorado 1998-08 51 Bishop, Bill, DT, North Texas St. 1961 51 Bishop, Keth, DB, Wheaton 1987 52 Bilair, Matt, LB, Iowa State 1974-75; 1977 58 Bilair, Paul, T, Oklahoma State 1974-75; 1977 58 Bilair, Paul, T, Oklahoma State 1996-88 58 Bilair, Paul, T, Oklahoma State 1996-98 58 Bilair, Paul, T, Oklahoma State 1996-99 58 Bolinger, Brooks, QB, Wisconsin 1996-99 59 Bolitanu, Michael, DE, Miami (FL) 68 Bolin, Bookie, G, Mississippi 1968-89 59 Bolitang, Correct 1974-1974-1974 50 Bolitan, Correct 1974-1974-1974 50 Bolitan, Correct 1974-1974-1974 50 Bolitan, Correct 1974-1974 50 Bolitan, Correct	21 Carter, Dale, CB, Tennessee 11 Carter, Jason, WR, Texas A&M 22/37 Carter, Tyrone, S, Minnesota 56 Carson, Malcolm, G, Tenn-Chatt. 44 Casper, Dave, TE, Notre Dame 48/89 Cercone, Matt, IE, Arizona St. 87 Chamberlain, Byron, TE, Wayne St. 23/34 Chapman, Doug, AB, Marshall 25 Charles, John, S, Purdue 21 Chavous, Corey, S/CB, Vanderbilt 16 Chealander, Hal, QB, Mississippi St. 36 Christopherson, Jim, K/LB, Concordia 62 Christy, Jeff, C, Pittsburgh 50 Chukwurah, Patrick, LB/DE, Wyoming 50/54 Ciurciu, Virny, LB, Boston College 12 Clabo, Neil, P, Tennessee 15 Claiborne, Chris, LB, USC 33 Clark, Jesse, RB, Arkansas 89 Clark, Kenny, WR, Certrat Florida 71 Clarke, Ken, DT, Syracuse 81 Clark, Kenny, WR, Certrat Florida 71 Clarke, Ken, DT, Syracuse 81 Clark, Kenny, WR, Certrat Florida 71 Clarke, Ken, DT, Syracuse 81 Clarke, Leon, WR, USC 92 Clemons, Duane, DE, California 26 Cobb, Marvin, S, USC 93 Cobf, Robert, DE, Texas 93 Coffman, Paul, TE, Kansas St. 92 Cole, Colin, DT, Iowa 37 Coleman, Paul, TE, Kansas St. 91 Coleman, Dan, DE, Murray St.	2001 2000-01 1984 1983 2000-02 2001-02 2001-02 2000-03 1970 2002-03 1974 1962 1993-90 2007-08 1975-77 2003-04 1989-91 1963 1996-99 1980 1988 1996-99 1980 1988 1996-91 1988 1996-91 1988 1988 1996-91 1988 1988 1988 1988 1988 1988 1988 1	27 Devine, Kevin, CB, California 52 Dick, Jim, LB, North Dakota St. 76 Dickson, Paul, DT, Baylor 76 Dill, Scott, T, Memphis 55 Dillon, Terry, CB, Montana 12 Dils, Steve, QB, Stantford 55 Dilshman, Cris, GB, Purdue 71 Dixon, David, G, Arizona St. 56 Doleman, Chris, DE/LB, Pittsburgh 71 Dixon, David, G, Arizona St. 56 Doleman, Chris, DE/LB, Pittsburgh 71 Dixon, David, G, Arizona St. 72 Donahue, Oscar, WR, San Jose 73 Dorsey, Nat. T, Georgia Tech 74 Doss, Mike, S. Ohio State 74 Dozier, D.J., RB, Penn State 75 Dozier, D.J., RB, Penn State 75 Dumler, Ubee, CB, Minnesota 75 Dumler, Dough, C, Nebraska 75 Dussabek, Mark, LB, Minnesota 75 Dumler, Dough, C, Nebraska 75 Dussabek, Mark, LB, Minnesota 76 Eete 77 Eetwards, Paul, K, Michigan St. 78 Edwards, Brad, S, South Carolina 79 Edwards, Dixon, LB, Michigan St. 78 Edwards, Dovonte, CB, N. C. State 78 Edwards, Dovonte, CB, N. C. State 78 Edwards, Jimmy, RB, NE Louisiana 79 Edwards, Jimmy, RB, NE Louisiana 79 Edwards, Pay, DE, Purdue 79 Edwards, Pay, DE, Purdue	1961-62 1999 1987 1961-70 1996-97 1963 1979-84 2000 1994-04 985-93; 99 1962 2004 2007 1987-91 2005 1984 2004-09 1976-77 1989-92 2002 a 2005 1988-89 1996-98 2005-06 1979 2006-09
78 Bennett, Barry, DE, Concordia 1988 28 Bennett, Darry S., P, Quachita Baptist 2 Bennett, Darren, P, no college 2004-05 28 Bennett, Michael, RB, Wisconsin 2001-05 56/50 Bercich, Pete, LB, Notre Dame 1995-00 78 Berger, Mitch, P, Colorado 1996-01 78 Bergre, Mitch, P, Colorado 1996-01 78 Berry, Bob, OB, Oregon 1965-67; 73-76 79 Berry, Ray, LB, Baylor 1967-67; 73-76 79 Berry, Ray, LB, Baylor 1987-92 45/87/44 Berton, Sean, TE, North Carolina St 2003-04 21 Bess, Ruffus, CB, So. Carolina St 1982-87 28 Bethea, Ryan, WR, South Carolina St 1982-87 28 Bethea, Ryan, WR, South Carolina St 1988-87 28 Bethea, Ryan, WR, South Carolina St 1988-87 28 Bishop, Bill, DT, North Texas St 1961 29 Bishop, Bill, DT, North Texas St 1974-75; 1977 29 Blair, Matt, LB, Iowa State 1974-75; 1977 29 Blair, Matt, LB, Iowa State 1994-88 28 Blue, Greg, S, Georgia 2006-07 2006-07 2006-07 2006	21 Carter, Dale, CB, Tennessee 11 Carter, Jason, WR, Texas A&M 22/37 Carter, Tyrone, S, Minnesota 56 Carson, Malcolm, G, Tenn-Chatt. 44 Casper, Dave, TE, Notre Dame 48/89 Cercone, Matt, TE, Arizona St. 87 Chamberlain, Byron, TE, Wayne St. 23/34 Chapman, Doug, AB, Marshall 25 Charles, John, S, Purdue 21 Chavous, Corey, S/CB, Vanderbilt 16 Chealander, Hal, QB, Mississippi St. 36 Christopherson, Jim, K/LB, Concordia 62 Christy, Jeff, C, Pittsburgh 50 Chukwurah, Patriok, LB/DE, Wyoming 50/54 Ciurciu, Viriny, LB, Boston College 12 Clabo, Neil, P, Tennessee 55 Claiborne, Chris, LB, USC 33 Clark, Kenny, WR, Central Florida 71 Clarke, Ken, DT, Syracuse 81 Clarke, Leon, WR, USC 92 Clemons, Duane, DE, California 26 Cobb, Marvin, S, USC 93 Cobb, Robert, DE, Texas 99 Coffman, Paul, TE, Kansas St. 91 Coleman, Paul, TE, Kansas St. 92 Cole, Colin, DT, Iowa 37 Coleman, AJ, CB, Tennessee St. 91 Coleman, De, Murray St. 8 Coleman, Greg, P, Florida A&M	2001 2006 2000-01 1984 1983 2000-02 2001-02 2001-03 1974 1962 1974 1962 1993-99 2001-02 2007-05 1975-77 2003-04 1989-90 2003-04 1989-91 1989-99 1980 1996-99 1980 1984 1988 2003 1967 1988 1976 1978-77	27 Devine, Kevin, CB, California 52 Dick, Jim, LB, North Dakota St. 76 Dickson, Paul, DT, Baylor 76 Dill, Scott, T, Memphis 5 Dillon, Terry, CB, Montana 12 Dils, Steve, QB, Stanford 25 Dishman, Cris, CB, Purdue 71 Dixon, David, G, Arizona St. 56 Doleman, Chris, DE/LB, Pittsburgh 17 Dixon, David, G, Arizona St. 56 Doleman, Chris, DE/LB, Pittsburgh 18 Donahue, Oscar, WR, San Jose 65 Dorsey, Nat, T, Georgia Tech 21 Doss, Mike, S. Ohio State 24 Dozier, DJ., RB, Penn State 48 Dozier, Ukee, CB, Minnesota 48 Dozier, Ukee, CB, Minnesota 58 Dugan, Bill, G, Penn State 39 Dusbabek, Mark, LB, Minnesota 59 Dusbabek, Mark, LB, Minnesota 50 Dusbabek, Mark, LB, Minnesota 51 Eer Gearly, Michael, G, Norfolk State 39 Echwards, Dixon, LB, Michigan St. 51 Edwards, Dixon, LB, Michigan St. 52 Edwards, Dovonte, CB, N. C. State 52 Edwards, Dixon, LB, Michigan St. 53 Edwards, Dixon, LB, Michigan St. 54 Edwards, Dixon, LB, Michigan St. 55 Edwards, Dixon, LB, Michigan St. 56 Edwards, Dixon, LB, Michigan St. 57 Edwards, Ray, DE, Purdue 58 Edwards, Ray, DE, Purdue 59 Edwards, Ray, DE, Purdue 51 Elschiede, Mike, P, Upper Iowa	1961-62 1999 1987 1961-70 1996-97 1963 1979-84 2000 1994-04 985-93; 99 1962 2004 2004 2007 1987-91 1989-92 2005 1988-89 1996-98 2005-06 1998-99 2005-06 1999-99
78 Bennett, Barry, DE, Concordia 1988 28 Bennett, Barry S., P, Quachita Baptist 2 Bennett, Darren, P, no college 2004-05 28 Bennett, Michael, RB, Wisconsin 2001-05 26/50 Bercich, Pete, LB, Notre Dame 1995-00 37 Berger, Mitch, P, Colorado 1996-01 38 Berrian, Bernard, WR, Fresno State 2008-09 47 Berry, Ray, LB, Baylor 1995-67; 73-76 50 Berry, Ray, LB, Baylor 1995-67; 73-76 50 Berry, Ray, LB, Baylor 1995-67; 73-76 50 Berry, Ray, LB, Baylor 1996-67; 73-76 50 Berry, Ray, LB, Baylor 1996-77; 73-76 50 Bertha, Ryan, WR, South Carolina 1982-87 50 Bethea, Ryan, WR, South Carolina 1982-87 50 Bethea, Ryan, WR, South Carolina 1998-08 50/46 Biekerf, Gerg, LB, Colorado 1998-08 50/46 Biekerf, Gerg, LB, Colorado 1998-08 51 Bishop, Bill, DT, North Texas St. 1961 51 Bishop, Keth, DB, Wheaton 1987 52 Bilair, Matt, LB, Iowa State 1974-75; 1977 58 Bilair, Paul, T, Oklahoma State 1974-75; 1977 58 Bilair, Paul, T, Oklahoma State 1996-88 58 Bilair, Paul, T, Oklahoma State 1996-98 58 Bilair, Paul, T, Oklahoma State 1996-99 58 Bolinger, Brooks, QB, Wisconsin 1996-99 59 Bolitanu, Michael, DE, Miami (FL) 68 Bolin, Bookie, G, Mississippi 1968-89 59 Bolitang, Correct 1974-1974-1974 50 Bolitan, Correct 1974-1974-1974 50 Bolitan, Correct 1974-1974-1974 50 Bolitan, Correct 1974-1974 50 Bolitan, Correct	21 Carter, Dale, CB, Tennessee 11 Carter, Jason, WR, Texas A&M 22/37 Carter, Tyrone, S, Minnesota 56 Carson, Malcolm, G, Tenn-Chatt. 44 Casper, Dave, TE, Notre Dame 48/89 Cercone, Matt, IE, Arizona St. 87 Chamberlain, Byron, TE, Wayne St. 23/34 Chapman, Doug, AB, Marshall 25 Charles, John, S, Purdue 21 Chavous, Corey, S/CB, Vanderbilt 16 Chealander, Hal, QB, Mississippi St. 36 Christopherson, Jim, K/LB, Concordia 62 Christy, Jeff, C, Pittsburgh 50 Chukwurah, Patrick, LB/DE, Wyoming 50/54 Ciurciu, Virny, LB, Boston College 12 Clabo, Neil, P, Tennessee 15 Claiborne, Chris, LB, USC 33 Clark, Jesse, RB, Arkansas 89 Clark, Kenny, WR, Certrat Florida 71 Clarke, Ken, DT, Syracuse 81 Clark, Kenny, WR, Certrat Florida 71 Clarke, Ken, DT, Syracuse 81 Clark, Kenny, WR, Certrat Florida 71 Clarke, Ken, DT, Syracuse 81 Clarke, Leon, WR, USC 92 Clemons, Duane, DE, California 26 Cobb, Marvin, S, USC 93 Cobf, Robert, DE, Texas 93 Coffman, Paul, TE, Kansas St. 92 Cole, Colin, DT, Iowa 37 Coleman, Paul, TE, Kansas St. 91 Coleman, Dan, DE, Murray St.	2001 2006 2000-01 1984 1983 2000-02 2001-02 2001-03 1974 1962 1974 1962 1993-99 2001-02 2007-05 1975-77 2003-04 1989-90 2003-04 1989-91 1989-99 1980 1996-99 1980 1984 1988 2003 1967 1988 1976 1978-77	27 Devine, Kevin, CB, California 52 Dick, Jim, LB, North Dakota St. 76 Dickson, Paul, DT, Baylor 76 Dill, Scott, T, Memphis 55 Dillon, Terry, CB, Montana 12 Dils, Steve, QB, Stantford 55 Dilshman, Cris, GB, Purdue 71 Dixon, David, G, Arizona St. 56 Doleman, Chris, DE/LB, Pittsburgh 71 Dixon, David, G, Arizona St. 56 Doleman, Chris, DE/LB, Pittsburgh 71 Dixon, David, G, Arizona St. 72 Donahue, Oscar, WR, San Jose 73 Dorsey, Nat. T, Georgia Tech 74 Doss, Mike, S. Ohio State 74 Dozier, D.J., RB, Penn State 75 Dozier, D.J., RB, Penn State 75 Dumler, Ubee, CB, Minnesota 75 Dumler, Dough, C, Nebraska 75 Dussabek, Mark, LB, Minnesota 75 Dumler, Dough, C, Nebraska 75 Dussabek, Mark, LB, Minnesota 76 Eete 77 Eetwards, Paul, K, Michigan St. 78 Edwards, Brad, S, South Carolina 79 Edwards, Dixon, LB, Michigan St. 78 Edwards, Dovonte, CB, N. C. State 78 Edwards, Dovonte, CB, N. C. State 78 Edwards, Jimmy, RB, NE Louisiana 79 Edwards, Jimmy, RB, NE Louisiana 79 Edwards, Pay, DE, Purdue 79 Edwards, Pay, DE, Purdue	1961-62 1999 1987 1961-70 1996-97 1963 1979-84 2000 1994-04 985-93; 99 1962 2004 2007 1987-91 2005 1984 2004-09 1976-77 1989-92 2002 a 2005 1988-89 1996-98 2005-06 1979 2006-09

	Eller, Carl, DE, Minnesota	1964-78
8 65/	Elling, Aaron, K, Wyoming 73 Elshire, Neil, DE, Oregon	2003-04
47	Emmanuel, Charles, S, W. Virginia	1981-86 1997
6	Epstein, Hayden, K, Michigan	2002
29	Evans, Charles, RB, Clark	1993-98
26	Evans, David, CB, Cent. Arkansas	1986-87
90	Evans, Fred, DT, Texas StSan Marcos Everett, Eric, CB Texas Tech	2007-09
31 F F	EVERETT, ERIC, GB TEXAS TECH	1992
51	Farber, Hap, LB, Mississippi	1970
59	Farwell, Heath, LB, San Diego St.	2005-09
35	Fason, Ciatrick, RB, Florida	2005-06
54	Faust, Paul, LB, Minnesota	1967
4	Favre, Brett, QB, Southern Mississippi	2009
91 64	Fears, Willie, DT, Northwestern St.	1990 1984-86
31	Feasel, Grant, T, Abilene Christian Fenney, Rick, RB, Washington	1987-91
35	Ferguson, Bob, RB, Ohio State	1963
84	Ferguson, Bob, RB, Ohio State Ferguson, Charley, WR, Tennessee St. Ferguson, Robert, WR, Texas A&M	1962
89	Ferguson, Robert, WR, Texas A&M	2007-08
11	Fiedler, Jay, QB, Dartmouth	1998
85 72	Finch, Steve, WR, Elmhurst Fisk, Jason, DT, Stanford	1987 1995-98
29	Fitzgerald, Jamie, CB, Idaho St.	1987
37	Fitzgerald, Mike, CB, Iowa St.	1966-67
85	Flatley, Paul, WR, Northwestern	1963-67
79	Flatley, Paul, WR, Northwestern Fonoti, Toniu, G, Nebraska	2005
62	Foote, Chris, C, USC	1987-91
44	Foreman, Chuck, RB, Miami (Fla.)	1973-79
67 50	Fowler, Melvin, C, Maryland Fowlkes, Dennis, LB, West Virginia	2005 1983-85
37	Frampton, Eric, S, Washington State	2007-09
40	Frankhauser, Tom, S, Purdue	1962-63
37	Frankhauser, Tom, S, Purdue Frank, Donald, CB, Winston-Salem	1995
22	Freeman, Steve, S, Mississippi	1987
12	Frerotte, Gus, QB, Tulsa 200 Frisch, David, TE, Colorado State	3-04, '08
83 37	Frye, Phil, RB, California Lutheran	1996 1987
27	Fuller, Corey, CB, Florida State	1995-98
29	Fullington, Darrell, S, Miami (Fla.)	1988-90
G C	<u>i G</u>	
32	Galbreath, Tony, RB, Missouri	1981-83
66	Gallagher, Frank, G, North Carolina	1973 1990
28	Gallery, Jim, K, Minnesota Gallishaw, Laroni, CB, Murray St.	2005
90	Galvin, John, LB, Boston College	1989
16	Gannon, Rich, QB, Delaware	1987-92
2	Garcia, Teddy, K, NE Louisiana	1989
54	Garnett, David, LB, Stanford 199	
92 44		3-94; '96
44	Garnett, Winfield, DT, Ohio State	2001
78	Gault, Billy, CB, Texas Christian	2001 1961
78 3	Gault, Billy, CB, Texas Christian Gay, William, DE, USC George, Jeff, QB, Illinois	2001
3 55	Gault, Billy, CB, Texas Christian Gay, William, DE, USC George, Jeff, QB, Illinois George, Ron, LB, Stanford	2001 1961 1988 1999 1997
3 55	Gault, Billy, CB, Texas Christian Gay, William, DE, USC George, Jeff, QB, Illinois George, Ron, LB, Stanford	2001 1961 1988 1999 1997 1993-96
3 55 46/ 56	Gault, Billy, CB, Texas Christian Gay, William, DE, USC George, Jeff, QB, Illinois George, Ron, LB, Stanford 36 Gerak, John, TE/G, Penn St. Gersbach, Carl, LB, West Chester	2001 1961 1988 1999 1997 1993-96 1971-72
3 55 46/ 56 86	Gautt, Billy, CB, Texas Christian Gay, William, DE, USC George, Jeff, QB, Illinois George, Ron, LB, Stanford 36 Gerak, John, TE/G, Penn St. Gersbach, Carl, LB, West Chester Gillespie, Willie, WR, TennChattanooga	2001 1961 1988 1999 1997 1993-96 1971-72 1987
3 55 46/ 56 86 42	Gault, Billy, CB, Texas Christian Gay, William, DE, USC George, Jeff, QB, Illinois George, Ron, LB, Stanford 56 Gerak, John, Tz/G, Penn St. Gersbach, Carl, LB, West Chester Gillespie, Willie, WR, TennChattanooga Gilliam, John, WR, South Carolina St.	2001 1961 1988 1999 1997 1993-96 1971-72 1987 1972-75
3 55 46/ 56 86 42 55 25	Gautt, Billy, CB, Texas Christian Gay, William, DE, USC George, Jeff, QB, Illinois George, Ron, LB, Stanford 36 Gerak, John, TEC, Penn St. Gersbach, Carl, LB, West Chester Gillespie, Willie, WR, TennChattanooga Gilliam, John, WR, South Carolina St. Glenn, Jason, LB, Texas A&M Glenn, Vencie, S, Indiana St.	2001 1961 1988 1999 1997 1993-96 1971-72 1987 1972-75 2006 1992-94
3 55 46/ 56 86 42 55 25 82	Gautt, Billy, CB, Texas Christian Gay, William, DE, USC George, Jeff, QB, Illinois George, Ron, LB, Stanford 36 Gerak, John, TE/G, Penn St. Gersbach, Carl, LB, West Chester Gillespie, Willie, WR, Tenn-Chattanooga Gilliam, John, WR, South Carlina St. Glenn, Jason, LB, Texas A&M Glenn, Vencie, S, Indiana St. Glover Andrew TF Gramblinn	2001 1961 1988 1999 1997 1993-96 1971-72 1987 1972-75 2006 1992-94 1997-99
3 55 46/ 56 86 42 55 25 82 94	Gautt, Billy, CB, Texas Christian Gay, William, DE, USC George, Jeff, OB, Illinois George, Ron, LB, Stanford 36 Gerak, John, TE/G, Penn St. Gersbach, Carl, LB, West Chester Gillespie, Willie, WR, TennChattanooga Gilliam, John, WR, South Carolina St. Glenn, Jason, LB, Texas A&M Glenn, Vencie, S, Indiana St. Glover, Andrew, TE, Grambling Goff, Robert, DT, Auburn	2001 1961 1988 1999 1997 1993-96 1971-72 1987 1972-75 2006 1992-94 1997-99 1996
3 55 46/ 56 86 42 55 25 82 94 73	Gautt, Billy, CB, Texas Christian Gay, William, DE, USC George, Jeff, OB, Illinois George, Ron, LB, Stanford 36 Gerak, John, TE/G, Penn St. Gersbach, Carl, LB, West Chester Gillespie, Willie, WR, TennChattanooga Gilliam, John, WR, South Carolina St. Glenn, Jason, LB, Texas A&M Glenn, Vencie, S, Indiana St. Glover, Andrew, TE, Grambling Goff, Robert, DT, Auburn	2001 1961 1988 1999 1997 1993-96 1971-72 1987 1972-75 2006 1992-94 1997-99 1996 2004-05
3 55 46/ 56 86 42 55 25 82 94 73 82	Gautt, Billy, CB, Texas Christian Gay, William, DE, USC George, Jeff, DB, Illinois George, Ron, LB, Stanford SG Gerak, John, TE/G, Penn St. Gersbach, Carl, LB, West Chester Gillespie, Willie, WR, Tenn-Chattanooga Gilliam, John, WR, South Carolina St. Glenn, Jason, LB, Texas A&M Glenn, Vencie, S, Indiana St. Glover, Andrew, TE, Grambling Goff, Robert, DT, Auburn Goldberg, Adam, G, Wyoming Goodridge, Bob, WR, Vanderbilt	2001 1961 1988 1999 1997 1993-96 1971-72 2006 1972-75 2006 1992-94 1997-99 1996 2004-05 1968
3 46/ 56 86 42 55 82 94 73 82 68	Gautt, Billy, CB, Texas Christian Gay, William, DE, USC George, Jeff, OB, Illinois George, Ron, LB, Stanford 36 Gerak, John, TE/G, Penn St. Gersbach, Carl, LB, West Chester Gillespie, Willie, WR, TennChattanooga Gillam, John, WR, South Carolina St. Glenn, Jason, LB, Texas A&M Glenn, Vencie, S, Indiana St. Glover, Andrew, TE, Grambling Gotf, Robert, DT, Auburn Goldberg, Adam, G, Wyoming Goodridge, Bob, WR, Vanderbilt Goodrum, Charles, G, Florida A&M	2001 1961 1988 1999 1997 1993-96 1971-72 1987 1972-75 2006 1992-94 1997-99 1996 2004-05 1968 1972-78
3 55 46/ 56 86 42 55 25 82 94 73 82 68 87/8	Gautt, Billy, CB, Texas Christian Gay, William, DE, USC George, Jeff, QB, Illinois George, Ron, LB, Stanford 36 Gerak, John, TE/G, Penn St. Gersbach, Carl, LB, West Chester Gillespie, Willie, WR, Tenn-Chattanooga Gilliam, John, WR, South Carolina St. Glenn, Jason, LB, Texas A&M Glenn, Vencie, S, Indiana St. Glover, Andrew, TE, Grambling Goff, Robert, DT, Auburn Goldberg, Adam, G, Wyoming Goodridge, Bob, WR, Vanderbilt Goodrum, Charles, G, Florida A&M 3 Goodwin, Hunter, TE, Texas A&M 1996- Gordon, Charles, CB, Kansas	2001 1961 1988 1999 1997 1993-96 1971-72 1987 1972-75 2006 1992-94 1997-99 1996 2004-05 1968 1972-78 98,'02-03 2006-08
3 55 46/ 56 86 42 55 25 82 94 73 82 68 87/8 41 31	Gautt, Billy, CB, Texas Christian Gay, William, DE, USC George, Jeff, OB, Illinois George, Ron, LB, Stanford George, Ron, LB, Stanford George, Ron, LB, Stanford George, Ron, LB, West Chester Gillespie, Willie, WR, Tenn-Chattanooga Gilliam, John, WR, South Carolina St. Glenn, Jeson, LB, Texas A&M Glenn, Vencie, S. Indiana St. Glover, Andrew, TE, Grambling Godf, Robert, DT, Auburn Goodfrung, Gam, G, Wyoming Goodringe, Bob, WR, Vanderbilt Goodrum, Charles, G, Florida A&M 33 Goodwin, Hunter, TE, Texas A&M 1996- Gordon, Charles, CB, Kansas Graham Scoftle BR, Ohio St.	2001 1961 1988 1999 1997 1993-96 1971-72 1987 1972-75 2094 1997-99 1996 2004-05 1968 1972-70 38,'02-03 2006-08 1993-96
3 55 46/ 56 86 42 55 25 82 94 73 82 68 87/8 41 31	Gautt, Billy, CB, Texas Christian Gay, William, DE, USC George, Jeff, OB, Illinois George, Ron, LB, Stanford George, Ron, LB, Stanford George, Ron, LB, Stanford George, Ron, LB, West Chester Gillespie, Willie, WR, Tenn-Chattanooga Gilliam, John, WR, South Carolina St. Glenn, Jeson, LB, Texas A&M Glenn, Vencie, S. Indiana St. Glover, Andrew, TE, Grambling Godf, Robert, DT, Auburn Goodfrung, Gam, G, Wyoming Goodringe, Bob, WR, Vanderbilt Goodrum, Charles, G, Florida A&M 33 Goodwin, Hunter, TE, Texas A&M 1996- Gordon, Charles, CB, Kansas Graham Scoftle BR, Ohio St.	2001 1961 1988 1999 1997 1993-96 1971-72 2006 1992-94 1997-99 1996 2004-05 1968 1972-78 98,'02-03 2006-08 1993-96 1993-96
3 55 46/ 56 86 42 55 25 82 94 73 82 68 87/8 41 31	Gautt, Billy, CB, Texas Christian Gay, William, DE, USC George, Jeff, OB, Illinois George, Ron, LB, Stanford George, Ron, LB, Stanford George, Ron, LB, Stanford George, Ron, LB, West Chester Gillespie, Willie, WR, Tenn-Chattanooga Gilliam, John, WR, South Carolina St. Glenn, Jeson, LB, Texas A&M Glenn, Vencie, S. Indiana St. Glover, Andrew, TE, Grambling Godf, Robert, DT, Auburn Goodfrung, Gam, G, Wyoming Goodringe, Bob, WR, Vanderbilt Goodrum, Charles, G, Florida A&M 33 Goodwin, Hunter, TE, Texas A&M 1996- Gordon, Charles, CB, Kansas Graham Scoftle BR, Ohio St.	2001 1961 1988 1999 1997 1993-96 1971-72 1987 1972-75 2006 1992-94 1997-99 1996 2004-05 1968 1972-78 98,'02-03 2006-08 1993-96 1993-96
3 55 46/ 56 86 42 55 25 82 94 73 82 68 87/8 41 73 23	Gault, Billy, CB, Texas Christian Gay, William, DE, USC George, Jeff, QB, Illinois George, Ron, LB, Stanford George, Ron, LB, Stanford George, Ron, LB, Stanford George, Ron, LT, EK, West Chester Gillespie, Willie, WR, Tenn-Chattanooga Gilliam, John, WR, South Carolina St. Glenn, Ason, LB, Texas A&M Glenn, Vencie, S. Indiana St. Glover, Andrew, TE, Grambling Goff, Robert, DT, Abburn Goodfruge, Bob, WR, Wanderbilt Goodfrum, Charles, G, Florida A&M 33 Goodwin, Hunter, TE, Texas A&M 1996- Gordon, Charles, CB, Kansas Graham, Scottle, RB, Ohio St. Grawes, Rory, T, Ohio State Gray, Torrian, S, Virginia Tech Greeni, Dick, LB, Ohio	2001 1961 1988 1999 1997 1993-96 1971-75 2006 1992-94 1997-99 1996 2004-05 1968 1972-98 98,'02-03 2006-08 1993-96 1993-99 1997-98
3 55 46/ 56 86 42 55 25 82 94 73 82 68 87/8 41 31 73 23 50 32	Gautt, Billy, CB, Texas Christian Gay, William, DE, USC George, Jeff, OB, Illinois George, Ron, LB, Stanford 36 Gerak, John, TE/G, Penn St. Gersbach, Carl, LB, West Chester Gillespie, Willie, WR, Tenn-Chattanoopa Gilliam, John, WR, South Carolina St. Glenn, Jason, LB, Texas A&M Glenn, Vencie, S, Indiana St. Glover, Andrew, TE, Grambling Gooff, Robert, DT, Auburn Goldberg, Adam, G, Wyoming Goodridge, Bob, WR, Vanderbilt Goodrum, Charles, G, Florida A&M 36 Goodwin, Hunter, TE, Texas A&M 1996- Gordon, Charles, CB, Kansas Graham, Scottle, RB, Chio St. Graves, Rory, T, Ohio State Gray, Torrian, S, Virginia Tech Grecni, Dick, LB, Ohio Green, Robert, RB, William & Mary	2001 1961 1988 1999 1997 1993-96 1971-72 1987 1972-75 2006 1992-94 1997-99 1996 2004-05 1968 1972-78 98,'02-03 2006-08 1993-96 1993-96
3 55 46/ 56 86 42 55 82 94 73 82 68 87/8 41 31 73 23 50 32 25	Gautt, Billy, CB, Texas Christian Gay, William, DE, USC George, Jeff, OB, Illinois George, Ron, LB, Stanford Seorge, Ron, LB, Stanford Se Gerak, John, TF/G, Penn St. Gersbach, Carl, LB, West Chester Gillespie, Willie, WR, Tenn-Chattanoopa Gilliam, John, WR, South Carolina St. Glenn, Jason, LB, Texas A&M Glenn, Vencie, S, Indiana St. Glover, Andrew, TE, Grambling Godf, Robert, DT, Auburn Godfberg, Adam G, Wyoming Goodridge, Bob, WR, Vanderbilt Goodrum, Charles, G, Florida A&M St Goodwin, Hunter, TE, Texas A&M 1996- Gordon, Charles, CB, Kansas Graham, Scottle, RB, Ohio St. Graves, Rory, T, Ohio State Gray, Torrian, S, Virginia Tech Greeni, Dick, LB, Ohio Green, Robert, RB, William & Mary Greene, Marcellus, CB, Arizona Greeneway, Chad, LB, Iowa Greeneway, Chad, LB, Iowa	2001 1961 1988 1999 1997 1993-96 1971-75 2006 1992-94 1997-99 1996 2004-05 1968 1972-78 2006-08 1993-96 1993-96 1993-96 1997-99 1997-99
3 55 46/ 56 86 42 55 25 82 94 73 82 68 87/8 41 31 73 23 50 32 25 52 25	Gautt, Billy, CB, Texas Christian Gay, William, DE, USC George, Jeff, QB, Illinois George, Ron, LB, Stanford Se Gerak, John, TE/G, Penn St. Gersbach, Carl, LB, West Chester Gillespie, Willie, WR, TennChattanooga Gilliam, John, WR, South Carolina St. Glenn, Jason, LB, Texas A&M Glenn, Vencie, S, Indiana St. Glover, Andrew, TE, Grambling Goff, Robert, DT, Auburn Goldberg, Adam, G, Wyoming Goodridge, Bob, WR, Vanderbilt Goodrum, Charles, G, Florida A&M 3 Goodwin, Hunter, TE, Texas A&M 1996- Gordon, Charles, CB, Kansas Graham, Scottle, RB, Ohio St. Graves, Rory, T, Ohio State Graves, Rory, T, Ohio State Graves, Rory, T, Ohio State Graves, Rory, T, Ohio State Graves, Rory, T, Ohio State Green, Robert, RB, William & Mary Greene, Marcellus, CB, Arizona Greenrey, Chad, LB, Iowa Griffin, Cedric, CB, Texas	2001 1988 1999 1997 1993-96 1977-72 1987-75 2006 1992-94 1997-99 1996 89,02-03 2006-08 1993-96 1993-96 1993-96 1993-96 1993-96 1993-96 1993-96 1993-96 2006-09
3 55 46/ 56 86 42 55 25 82 94 73 82 68 87/8 41 31 73 23 50 32 25 25 22 23	Gautt, Billy, CB, Texas Christian Gay, William, DE, USC George, Jeff, QB, Illinois George, Ron, LB, Stanford George, Ron, LB, Stanford George, Ron, LB, Stanford George, Ron, LB, Stanford George, Ron, LB, Stanford George, Ron, LT, ER, West Chester Gillespie, Willie, WR, TennChattanooga Gilliam, John, WR, South Carolina St. Glenn, Ason, LB, Texas A&M Glenn, Vencie, S., Indiana St. Glover, Andrew, TE, Grambling Gorf, Robert, DT, Abburn Goodfridge, Bob, WR, Wanderbilt Goodfrum, Charles, G, Florida A&M 30 Goodwin, Hunter, TE, Texas A&M 1996- Gordon, Charles, GB, Kansas Graham, Scottle, RB, Ohlo St. Graves, Rory, T, Ohlo State Gray, Torrian, S, Virginia Tech Green, Marclus, LB, Ohlo Green, Robert, RB, William & Mary Greene, Marclus, CB, Arizona Greenway, Chad, LB, Iowa Griffin, Cedric, CB, Texas Griffith, Rodert, S, San Diego St.	2001 1961 1972 1993 1971-72 1993 1971-72 1997 2006 1992-94 1997-99 1996 2004-05 1968 98,02-03 1997-98 1997-99
3 55 46/ 56 86 42 55 25 82 94 73 82 68 87/8 41 31 73 23 50 32 25 25 22 23	Gautt, Billy, CB, Texas Christian Gay, William, DE, USC George, Jeff, QB, Illinois George, Ron, LB, Stanford George, Ron, LB, Stanford George, Ron, LB, Stanford George, Ron, LB, Stanford George, Ron, LB, Stanford George, Ron, LT, ER, West Chester Gillespie, Willie, WR, TennChattanooga Gilliam, John, WR, South Carolina St. Glenn, Ason, LB, Texas A&M Glenn, Vencie, S., Indiana St. Glover, Andrew, TE, Grambling Gorf, Robert, DT, Abburn Goodfridge, Bob, WR, Wanderbilt Goodfrum, Charles, G, Florida A&M 30 Goodwin, Hunter, TE, Texas A&M 1996- Gordon, Charles, GB, Kansas Graham, Scottle, RB, Ohlo St. Graves, Rory, T, Ohlo State Gray, Torrian, S, Virginia Tech Green, Marclus, LB, Ohlo Green, Robert, RB, William & Mary Greene, Marclus, CB, Arizona Greenway, Chad, LB, Iowa Griffin, Cedric, CB, Texas Griffith, Rodert, S, San Diego St.	2001 1988 1999 1997 1982-96 1971-72 2006 1992-94 1996 1998 1996 1997-99 1996 1998 1998 1999-99 1993 1993-96 1993 1997-98 1993-96 1993 1997-98 1993 1997-98 1993-96 199
3 55 46/ 56 86 42 55 82 94 73 82 68 87/8 41 31 73 22 50 32 24 73 27/	Gautt, Billy, CB, Texas Christian Gay, William, DE, USC George, Jeff, DB, Illinois George, Ron, LB, Stanford Se Gerak, John, TE/G, Penn St. Gersbach, Carl, LB, West Chester Gillespie, Willie, WR, Tenn-Chattanooga Gilliam, John, WR, South Carolina St. Glenn, Jason, LB, Texas A&M Glenn, Vencie, S, Indiana St. Glover, Andrew, TE, Grambling Goff, Robert, DT, Auburn Goldberg, Adam, G, Wyoming Godridge, Bob, WR, Vanderbilt Goodrum, Charles, G, Florida A&M 3 Goodwin, Hunter, TE, Texas A&M 1996- Gordon, Charles, CB, Kansas Graham, Scottle, RB, Ohio St. Graves, Royr, T, Ohio State Graves, Royr, T, Ohio State Graves, Royr, T, Ohio State Graves, Royr, T, Ohio Green, Robert, BB, William & Mary Greene, Marcellus, CB, Arizona Greenway, Chad, LB, Iowa Griffin, Cedric, CB, Texas Griffifth, Robert, CB, Texas Griffith, Codert, CB, Texas Griffith, Codert, CB, Texas Griffith, Robert, CB, Texas Griffith, Robert, CB, Texas Griffith, Codert, CB, Texas Griffith, C	2001 1961 1972 1993 1971 1993 1971 1993 1972 1997 1996 1997 1996 1997 1996 1993 1997 1998 1997 1997 1997 1997 1997 1997
3 55 46/ 56 86 42 55 82 94 73 82 68 87/8 41 31 73 23 50 32 24 73 27/ 47	Gautt, Billy, CB, Texas Christian Gay, William, DE, USC George, Jeff, QB, Illinois George, Ron, LB, Stanford George, Ron, LB, Stanford George, Ron, LB, Stanford George, Ron, LB, Stanford George, Ron, LB, Stanford George, Ron, LT, ER, West Chester Gillespie, Willie, WR, TennChattanooga Gilliam, John, WR, South Carolina St. Glenn, Ason, LB, Texas A&M Glenn, Vencie, S., Indiana St. Glover, Andrew, TE, Grambling Gorf, Robert, DT, Abburn Goodfridge, Bob, WR, Wanderbilt Goodfrum, Charles, G, Florida A&M 30 Goodwin, Hunter, TE, Texas A&M 1996- Gordon, Charles, GB, Kansas Graham, Scottle, RB, Ohlo St. Graves, Rory, T, Ohlo State Gray, Torrian, S, Virginia Tech Green, Marclus, LB, Ohlo Green, Robert, RB, William & Mary Greene, Marclus, CB, Arizona Greenway, Chad, LB, Iowa Griffin, Cedric, CB, Texas Griffith, Rodert, S, San Diego St.	2001 1988 1999 1997 1982-96 1971-72 2006 1992-94 1996 1998 1996 1997-99 1996 1998 1998 1999-99 1993 1993-96 1993 1997-98 1993-96 1993 1997-98 1993 1997-98 1993-96 199
3 55 46/ 56 86 42 55 25 82 87 82 68 87/8 41 73 23 50 32 24 73 27/ 47 41 98	Gautt, Billy, CB, Texas Christian Gay, William, DE, USC George, Jeff, QB, Illinois George, Ron, LB, Stanford George, Ron, LB, Stanford George, Ron, LB, Stanford George, Ron, LB, West Chester Gillespie, Willie, WR, Tenn-Chattanooga Gilliam, John, WR, South Carolina St. Glenn, Ason, LB, Texas A&M Glenn, Vencie, S, Indiana St. Glover, Andrew, TE, Grambling Goff, Robert, DT, Auburn Goodfung, Charles, G, Florida A&M 33 Goodwin, Hunter, TE, Texas A&M 1996- Gordon, Charles, CB, Kanasas Graham, Scottle, RB, Ohio St. Graves, Rory, T, Ohio State Gray, Torrian, S, Virginia Tech Green, Marcellus, CB, Arizona Greene, Marcellus, CB, Arizona Guillon, Letroy, DE, Fortida State	2001 1961 1988 1999 1997-1933-96 1971-72 2006 1972-75 2006 1972-75 2006 1972-73 1992-94 1997-99 1996 1972-73 1984 2006-09 1997-98 1961 1997-98 1961 1997-98 1961 1997-98 1961 1997-98 1961 1977-98 1966 1993-96 1997-98 1966 1997-98 1966 1997-98 1966 1997-98 1966 1997-98 1966 1997-98 1966 1997-98
3 55 46/ 56 86 42 55 52 82 87 82 68 87/8 41 73 23 50 32 24 73 27/ 47 41 98 84	Gautt, Billy, CB, Texas Christian Gay, William, DE, USC George, Jeff, OB, Illinois George, Ron, LB, Stanford George, Ron, LB, Stanford George, Ron, LB, Stanford George, Ron, LB, West Chester Gillespie, Willie, WR, Tenn-Chattanoopa Gilliam, John, WR, South Carolina St. Glenn, Jason, LB, Texas A&M Glenn, Vencie, S, Indiana St. Glenn, Jeson, LB, Texas A&M Glenn, Vencie, S, Indiana St. Glover, Andrew, TE, Grambling Godf, Robert, DT, Auburn Godfberg, Adam G, Wyoming Goodridge, Bob, WR, Vanderbilt Goodrum, Charles, G, Florida A&M 38 Goodwin, Hunter, TE, Texas A&M 1996- Gordon, Charles, CB, Kansas Graham, Scottle, RB, Ohio St. Graves, Rory, T, Ohio State Gray, Torrian, S, Virginia Tech Grecni, Dick, LB, Ohio Green, Robert, RB, William & Mary Greene, Marcellus, CB, Arizona Greenway, Chad, LB, Iowa Griffin, Cedric, CB, Texas Griffith, Robert, S, San Diego St. Grigsby, Otis, DE, Kentucky 26 Grim, Bob, WR, Oregon St. Groce, Ron, RB, Macalester Guggemos, Neal, DB, St. Thomas Guilon, Letroy, DE, Florida State	2001 1988 1999 1997-193-96 1971-72 1972-75 2006-09 2004-05 1988 8,02-03 1997-98 1972-78 98,02-03 1993-96 1993-
3 55 46/ 56 86 42 55 25 82 94 73 82 87/ 83 23 24 73 27/ 47 41 98 84 80	Gautt, Billy, CB, Texas Christian Gay, William, DE, USC George, Jeff, DB, Illinois George, Ron, LB, Stanford 36 Gerak, John, TErG, Penn St. Gersbach, Carl, LB, West Chester Gillespie, Willie, WR, Tenn-Chattanoopa Gilliam, John, WR, South Carolina St. Glenn, Jason, LB, Texas A&M Glenn, Vencie, S, Indiana St. Glover, Andrew, TE, Grambling Gorf, Robert, DT, Auburn Goldberg, Adam, G, Wyoming Goodridge, Bob, WR, Vanderbilt Goodrum, Charles, G, Florida A&M 38 Goodwin, Hunter, TE, Texas A&M 1996- Gordon, Charles, CB, Kansas Graham, Scottle, RB, Ohio St. Graves, Rory, T, Ohio State Gray, Torrian, S, Virginia Tech Green, Dick, LB, Ohio Green, Marcellus, CB, Arizona Greenen, Marcellus, CB, Arizona Greenen, Marcellus, CB, Arizona Greenen, Marcellus, CB, Exentucky 26 Grim, Bob, WR, Oregon St. Grigsby, Otis, DE, Kentucky 26 Grim, Bob, WR, Oregon St. Grigsby, Otis, DE, Kentucky 26 Grim, Bob, WR, Oregon St. Groce, Ron, RB, Macalester Guggemos, Neal, DB, St. Thomas Guion, Letroy, DE, Florida State Guliford, Eric, WR, Arizona State Guliford, Eric, WR, Arizona State	2001 1961 1988 1999 1997-1933-96 1971-72 2006 1972-75 2006 1972-75 2006 1972-73 1992-94 1997-99 1996 1972-73 1984 2006-09 1997-98 1961 1997-98 1961 1997-98 1961 1997-98 1961 1997-98 1961 1977-98 1966 1993-96 1997-98 1966 1997-98 1966 1997-98 1966 1997-98 1966 1997-98 1966 1997-98 1966 1997-98
3 55 46/ 56 86 42 55 25 82 94 73 82 87/8 41 73 23 50 32 24 74 47 41 98 84 88 84 80 H I	Gautt, Billy, CB, Texas Christian Gay, William, DE, USC George, Jeff, QB, Illinois George, Ron, LB, Stanford George, Ron, LB, Stanford George, Ron, LB, Stanford George, Ron, LB, Stanford George, Ron, LB, Stanford George, Ron, LB, Stanford George, Ron, LB, Texas Gersbach, Carl, LB, West Chester Gillespie, Willie, WR, TennChattanooga Gilliam, John, WR, South Carolina St. Glenn, Ascon, LB, Texas A&M Glenn, Vencie, S., Indiana St. Glover, Andrew, TE, Grambling Gorf, Robert, DT, Auburn Goodfruge, Aburn Goodfruge, Rob, WR, Vanderbilt Goodfrum, Charles, G, Florida A&M 30 Goodfrum, Charles, G, Florida A&M 30 Goodfrum, Charles, G, Florida A&M 31 Goodfrum, Charles, G, Florida A&M 32 Grodfrum, Strippina Texh Gordfrum, Charles, CB, Kansas Graham, Scottle, RB, Ohlio St. Grawes, Rory, T, Ohio State Gray, Torrian, S, Virginia Texh Green, Marcellus, CB, Arizona Greenway, Chad, LB, Iowa Greenie, Marcellus, CB, Arizona Greenway, Chad, LB, Iowa Griffith, Robert, S, San Diego St. Grigsby, Otis, DE, Kentucky 26 Grim, Bob, WR, Oregon St. Groce, Ron, RB, Macalester Guiggemos, Neal, DB, St. Thomas Guinn, Letroy, DE, Florida State Guilford, Eric, WR, Arizona State Guistatson, Jim, WR, St. Thomas	2001 1988 1999 1997-193-96 1971-72 1972-75 2006-09 2004-05 1988 8,02-03 1997-98 1972-78 98,02-03 1993-96 1993-

49	Hackbart, Dale, S, Wisconsin Haines, John, DT, Texas	1966-70
90	Haines, John, DT, Texas	1984
28	Haley, Dick, WR, Pittsburgh	1961
55	Hall, Lemanski, LB, Alabama	2000-02
23	Hall, Steven, S, Kentucky	1996
40	28 Hall, Tom, WR, Minnesota 19 Hall, Windlan, S, Arizona St.	64-66; 68-69 1976-77
61	Hamilton, Wes, G, Tulsa	1976-85
23	Hammonds, Shelly, CB, Penn St.	1995
25	Hampton, Alonzo, CB, Pittsburgh	1990
51	Hanks, Ben, LB, Florida	1996
45	Hannon, Tom. S. Michigan St.	1977-84
55	Hansen, Don, LB, Illinois	1966-67
63	Hanson, Mark, G, Mankato St.	1987
50	Hargrove, Jim, LB, Howard Payne	1967-70
36	Harrell, Sam, RB, E. Carolina	1980-82; 87
35	Harris, Bill, RB, Colorado	1969-70
32	Harris, Darryl, RB, Arizona St.	1988 1993-95
99 52	Harris, James, DE, Temple	1993-95
44	Harris, Joe, LB, Georgia Tech Harris, John, S, Arizona St.	1985-86
	99Harris, Napoleon, LB, Northwestern	
57	Harris, Paul, LB, USC	1978
90	Harris, Robert, DE, Southern	1992-94
32	Harris, Steve, RB, Northern Iowa	1987
95/	91 Harrison, Martin, DE, Washington	1994-96, 99
48	Harrison, Todd, TE, North Carolina St	. 1993
78	Hartenstine, Mike, DT, Penn State	1987
86	Hartwig, Keith, WR, Arizona	1977
12	Harvin, Percy, WR, Florida	2009
87	Haslerig, Clint, WR, Michigan	1975
88	Hasselbeck, Don, TE, Colorado	1984
37	19 Hatchette, Matthew, WR, Langsto	
58	Hawkins, Mike, CB, Oklahoma	2006 1961-65
44	Hawkins, Rip, LB, North Carolina Hayden, Leo, RB, Ohio State	1971
32	Hayes, Ray, RB, Cent. Oklahoma	1961
90	Hazuga, Jeff, DE, Wisconsin-Stout	2001
56	Henderson, E.J., LB, Maryland	2003-09
50	Henderson, Erin, LB, Maryland	2008-09
80	Henderson, John, WR, Michigan	1968-72
30	Henderson, Keith, RB, Georgia	1992
24	Henderson, Wymon, CB, UNLV	1987-88
60	Hernandez, Matt, T, Purdue	1984
	64 Herrera, Anthony, G, Tennessee	2004-09
	Herron, David, LB, Michigan State	2007-08
79 43	Hicks, Artis, G, Memphis	2006-09
43 58	Hicks, Maurice, RB, North Carolina Ad	&T 2008 1968-79
43	Hill Ganz S HSC	1965
10	Hilgenberg, Wally, LB, Iowa Hill, Gary, S, USC Hill, King, P-QB, Rice	1968
12/	13 Hill, Shaun, QB, Maryland	2002-05
89	Hillary, Ira, WR, South Carolina	1990
82	Hilton, Carl, TE, Houston	1986-89
85	Hilton, John, TE, Richmond	1970
98	Hinkle, George, DT, Arizona	1992
75/	78 Hinton, Chris, T, Northwestern	1994-95
37	Hitchcock, Jimmy, CB, North Carolina Hoag, Ryan, WR, Gustavus Adolphus	1998-99
18 44	Hoag, Ryan, WR, Gustavus Adolphus	2004
13	Hoard, Leroy, RB, Michigan	1996-99 2007
93	Holcomb, Kelly, QB, Middle Tenn. St.	2007
85	Holland, Darius, DT, Colorado Holland, John, WR, Tennessee St.	1974
75	Holloway, Randy, DE, Pittsburgh	1978-84
51	Holmberg, Rob, LB, Penn State	1999
54	Holmes, Bruce, LB, Minnesota	1993
30	Holt, Issiac, CB, Alcorn State	1985-89
2	Horan, Mike, P, Long Beach St.	1986
51	Hough, Jim, G, Utah State	1978-86
	Houston, Bobby, LB, North Carolina St.	1998
99	Hovan, Chris, DT, Boston College	2000-04
24	Howard, Bryan, S, Tennessee St.	1982
51/	99 Howard, David, LB, Long Beach St.	1985-89
91	Howard, Willie, DL, Stanford Howell, Leroy, DT, Appalachian St.	2001-02
92	Hower Koopen WD Oregon	1986
	Howry, Keenan, WR, Oregon 72 Huffman, David, G/T, Notre Dame19	2003-05
	Hultz, Don, DE, Southern Miss.	1963
25/	31 Hunter, Will, S, Syracuse	2005-06
67	Humphrey, Jay, T, Texas	1999
76	Humphrey, Jay, T, Texas Hutchinson, Steve, G, Michigan	2006-09
65	Huth, Gary, G, Wake Forest	1961-63
Ш		
4	Igwebuike, Donald, K, Clemson	1990
86		
nn	Ingram, Darryl, TE, California	1989
22 76	Ingram, Darryl, TE, California Irvin, Ken, CB/S, Memphis Irwin, Tim, T, Tennessee	2003-05 1981-93



David Huffman

I	
82 Ismail, Qadry, WR, Syracuse	1993-96
37 Israel, Ron, DB, Notre Dame	2003
111	
25 Jackson, Alfred, CB, San Diego St.	
89 Jackson, Harold, WR, Colorado	1982
76 Jackson, Joe, DT, New Mexico St.	1977 2006-09
7 Jackson, Tarvaris, QB, Alabama St. 83 Jacquet, Nate, WR, San Diego St.	2006-09
89/13 James, Cedric, WR, TCU	2000-01
47 James, Dick, RB, Oregon	1965
	0005.03
99 James, Erasmus, Dt., Wisconsin 52 Jenke, Noel, LB, Minnesota 51 Jenkins, Carlos, LB, Michigan St. 28 Jenkins, Izel, CB, North Carolina St. 57 Jobko, Bill, LB, Ohio State 81 Johnson, Bethel, WB. Texas A&M	1971
51 Jenkins, Carlos, LB, Michigan St.	1991-94
28 Jenkins, Izel, CB, North Carolina St.	1993
57 Jobko, Bill, LB, Ohio State	1963-65
14 Johnson, Brad, QB, Florida St. 1992-9	
65 Johnson, Charlie, NT, Colorado	1982-84
65 Johnson, Charlie, NT, Colorado 75 Johnson, Chase, T, Wyoming 35 Johnson, Chris, S, San Diego St. 52 Johnson, Dennis, LB, USC	2007 1996
52 Johnson, Dennis, LB, USC	1980-85
4 Johnson, Eddie, P, Idaho State	2003
41 Johnson, Gene, S. Cincinnati	1961
53 Johnson Henry LR Georgia Tech	1980-83
11 Johnson, Jaymar, WR, Jackson St.	2009
89 Johnson, Joe, WK, Notre Dame	1992
22 Johnson, Ken, S, Florida A&M	1989-90
12 Johnson, Lee, P, BYU	2001
72 Johnson, Marcus, T, Mississippi	2005-08
55 Johnson, Olrick, LB, Florida A&M 48 Johnson, Sammy, RB, North Carolina	1999
48 Johnson, Sammy, RB, North Garolina	1976-78 2004-07
97 Johnson, Spencer, DT, Auburn 25 Johnson, Tyrell, S, Arkansas State 51 Johnstone, Lance, DE, Temple	2004-07
51 Inhactore Lance DE Temple	2001-05
1E Japan Chris MD Jackson Ct	2005
26 Jones, Clinton, RB, Michigan St. 84 Jones, Hassan, WR, Florida St.	1967-72
	1986-92
21 Jones, Henry, S, Illinois	2001
82 Jones, Mike A., WR, Tennessee St. 1983	-85
89 Jones, Mike L., TE, Texas A&M 31 Jones, Rushen, CB, Vanderbilt	1990-91
31 Jones, Rushen, CB, Vanderbilt	2003-04
32 Jones, Shawn, S, Georgia Tech	1993
69 Jones, Wayne, T, Utah 85/43/83/89 Jordan, Andrew, TE, Western	1987
	97; '99-01
22 Jordan, Jeff, S, Tulsa	1965-67
83 Jordan, Steve, TE, Brown	1982-94
83 Joyce, Don, DE, Tulane	1961
KKK	
69 Kalis, Todd, G, Arizona State	1988-93
11 Kapp, Joe, QB, California	1967-69
3 Karlis, Rich, K, Cincinnati	1989
29 Kassulke, Karl, DB, Drake	1963-72
39 Kellar, Mark, RB, No. Illinois	1976-78
25 Kelly, Eric, CB, Kentucky	2001-03
61 Kelly, Lewis, T/G, South Carolina St. 73 Kennedy, Jimmy, DT, Penn State	2001-03 2008-09
83 Kent, Joey, WR, Tennessee	2000-09
43 Keys, Brady, CB, Colorado St.	1967
80 Kidd Keith WR Arkaneae	1087
95 Killings, Cedric, DT, Carson-Newman	2002-03

24 King, Phil, RB, Vanderbilt	1965-66	I 64 McDaniel, Randall, G. Arizona St.	1988-99	7 O'Sullivan, J.T., QB, Cal-Davis	2005
89 Kingsriter, Doug, TE, Minnesota	1973-75	88 McDole, Mardye, WR, Mississippi St.	1981-83	24 Offord, Willie, S, South Carolina	2002-05
36 Kirby, John, LB, Nebraska	1964-68	34 McDonald, Ramos, CB, New Mexico	1998-99	55 Onatolu, Kenny, LB, Nebraska-Omaha	
52 Kirksey, William, LB, Southern Miss.	1990	39 McElhenny, Hugh, RB, Washington	1961-62	69 Ori, Frank, G, Northern Iowa	1987
40/85 Kleinsasser, Jim, TE/FB, No. Dakota	1999-09	60 McElroy, Reggie, T, West Texas St.		31 Osborne, Clancy, LB, Arizona St.	1961-62
	2005-09		1968-70		1965-75
		55 McGill, Mike, LB, Notre Dame		41 Osborn, Dave, RB, North Dakota	
25 Knoff, Kurt, S, Kansas	1979-82	37 McGriggs, Lamar, S, West. Illinois	1993-94	89/49/45 Owens, Richard, TE, Louisville	2004-06
68 Koch, Greg, G, Arkansas	1987	86 McKeever, Marlin, TE, USC	1967	PPP	
96 Kolodziej, Ross, Wisconsin	2006	74 McKinnie, Bryant, T, Miami (Fla.)	2002-09	88 Page, Alan, DT, Notre Dame	1967-78
		9 McMahon, Jim, QB, BYU		22 Palmer, David, WR/RB, Alabama	
26 Kosens, Terry, S, Hofstra	1963		1993		1994-00
89 Kramer, Kent, TE, Minnesota	1969-70	26 McMillian, Audray, CB, Houston	1989-93	51 Palmer, Mitch, LS, Colorado St.	2000
9 Kramer, Tommy, QB, Rice	1977-89	12 McMullen, Billy, WR, Virginia	2006	27 Parker, Anthony, CB, Arizona St.	1992-94
22 Krause, Paul, S, Iowa	1968-79	12 McNeil, Tom, P, Stephen F. Austin	1970	81 Parks, Rickey, WR, ArkPine Bluff	1987
5 Krueger, Todd, QB, Northern Michigan	1987	54 McNeill, Fred, LB, UCLA	1974-85	40 Paschal, Doug, RB, North Carolina	1980-81
<u>L L L</u>		60 McQuaid, Dan, T, UNLV	1988	79 Patton, Jerry, DT, Nebraska	1971
59 Lacey, Bob, C, North Carolina	1964	32 McWatters, Bill, RB, North Texas	1964	95 Paup, Bryce, DE, Northern Iowa	2000
63 Lacina, Corbin, G, Augustana	1999-02	87 McWilliams, Johnny, TE, USC	2000	41 Paymah, Karl, CB, Washington St.	2009
21 Lamson, Chuck, S, Wyoming	1962-63	53 Meamber, Tim, LB, Washington	1985	31 Payton, Eddie, RB, Jackson St.	1980-82
58 Langer, Jim, C, South Dakota St.	1980-81	18 Mercer, Mike, K, Arizona St.	1961-62	24 Pearson, Jayice, S, Washington	1993
52 Lapham, Bill, C, Iowa	1961	57 Merriweather, Mike, LB, Pacific	1989-92	66 Pentecost, John, G, UCLA	1967
77 Larsen, Gary, DT, Concordia	1965-74	56 Meylan, Wayne, LB, Nebraska	1970	68 Perreault, Pete, G, Long Beach St.	1971
82 Lash, Jim, WR, Northwestern	1973-76	98 Micech, Phil, DE, WisPlatteville	1987	31 Perry, Jason, S, North Carolina St.	2002
65 Lawson, Steve, G, Kansas	1973-75	21 Michel, Tom, RB, East Carolina	1964	22 Pesonen, Dick, CB, MinnDuluth	1961
51 Leber, Ben, LB, Kansas State	2006-09	84 Middleton, Dave, WR, Auburn	1961	28 Peterson, Adrian, RB, Oklahoma	2007-09
80 LeCount, Terry, WR, Florida 1	979-83; '87	75 Millard, Keith, DT, Washington St.	1985-91	66 Peterson, Ken, C, Utah	1961
32 Lee, Amp, RB, Florida State	1994-96	55/59 Miller, Corey, LB, South Carolina	1999	28 Phillips, Anthony, CB, Texas A&M-Kin	asville 1998
	9-72; '75-78	87 Miller, Kevin, WR, Louisville	1978-80	30 Phillips, Bobby, RB, Virginia Union	1995
	1983-93	5 Miller, Larry, QB, Northern Iowa	1987	82 Phillips, Jim, WR, Auburn	1965-67
57 Leman, J, LB, Illinois	2009	35 Miller, Robert, RB, Kansas	1975-80	75/79/91 Phillips, Joe, DT, SMU	1986; '99
59 Leo, Jim, DE, Cincinnati	1961-62	14 Miller, Romaro, QB, Mississippi	2001	22 Pinner, Artose, RB, Kentucky	2006
31 Lester, Darrell, RB, McNeese St.					
	1964	64 Million, Ted, G, Duke	1987	63 Ploeger, Kurt, DT, Gustavus Adolphus	
49 Lewis, Dave, RB, Northern Iowa	1987	45 Mills, Garrett, TE, Tulsa	2007-09	86 Poage, Ray, TE, Texas	1963
17 Lewis, Greg, WR, Illinois	2009	45 Mills, John Henry, FB, Wake Forest	1999	29 Polti, Randy, S, Stanford	1974
87 Lewis, Leo, WR, Missouri	1981-91	21 Mincy, Charles, S, Washington	1995	52 Porter, Ron, LB, Idaho	1973
43 Liddiard, Brody, TE/LS, Colorado	2001-03	92 Mitchell, Jayme, DE, Mississippi	2006-09	24 Powell, Art, WR, San Jose St.	1968
73 Linden, Errol, T, Houston	1962-65	68 Mitchell, Mel, G, Tennessee St.	1980	83 Powers, John, TE, Notre Dame	1966
61/62 Lindsay, Everett, OL, Mississippi	1993-98;	71 Mitrione, Matt, DT, Purdue	2005	30 Prentice, Travis, RB, Miami (Ohio)	2001
01/02 Ellidody, Evolutt, OE, Milosiosippi					
	2001-03	79 Mixon, Kenny, DE, LSU	2002-04	79 Prestel, Jim, DT, Idaho	1961-65
21 Lindsey, Jim, RB, Arkansas	1966-72	90 Molden, Fred, DT, Jackson State	1987	40 Prior, Anthony, CB, Washington St.	1996-97
76 Lingenfelter, Bob, T, Nebraska	1978	94 Monty, Pete, LB, Wisconsin	2001	28 Provost, Ted, CB, Ohio State	1970
55 Livingston, Cliff, LB, UCLA	1962	1 Moon, Warren, QB, Washington	1994-96	66 Pyle, Palmer, G, Michigan St.	1964
					1304
13 Livingston, Mike, QB, SMU	1980	45 Moore, Leonard, RB, Jackson St.	1987	<u> </u>	
76 Liwienski, Chris, T/G, Indiana	1998-05	36 Moore, Manfred, RB, USC	1977	92 Quinn, Kelly, LB, Michigan St.	1987
71 Loadholt, Phil, T, Oklahoma	2009	30 Moore, Mewelde, RB, Tulane	2004-07	RRR	
					1961-62
46 Loeffler, Cullen, LS, Texas	2004-09	31 Morgan, Don, S, Nevada-Reno	1999-01	64 Rabold, Mike, G, Indiana	
38 Louallen, Fletcher, S, Livingston	1987	35 Morrell, Kyle, S, BYU	1985-86	60 Radovich, Drew, T, USC	2008
8 Longwell, Ryan, K, California	2006-09	40 Morris, Jack, CB, Oregon	1961	93 Randle, John, DT, Texas A&I	1990-00
23 Love, Terry, S, Murray State	1987	68 Morris, Mike, C, NE Missouri St.	1991-99	34 Randolph, Al, CB, Iowa	1973
63 Lowdermilk, Kirk, C, Ohio State	1985-92	33 Morrow, Harold, RB, Auburn	1996-02	28 Rashad, Ahmad, WR, Oregon	1976-82
25 Lowe, Omare, S, Washington	2004	96 Mosley, C.J., Missouri	2005	52 Rasmussen, Randy, G, Minnesota	1987-89
57 Luce, Derrel, LB, Baylor	1979-80	79 Moss, Eric, OL, Ohio State	1997	11 Reaves, John, QB, Florida	1979
75 Lurtsema, Bob, DE, West. Michigan	1971-76	84 Moss, Randy, WR, Marshall	1998-04	22 Redwine, Jarvis, RB, Nebraska	1981-83
27 Lush, Mike, S, East Stroudsburg	1986	24 Mostardi, Rich, S, Kent State	1961	27 Reed, Bob, RB, Pacific	1962-63
35 Lynch, James, FB, Maryland	2003	86 Mularkey, Mike, TE, Florida	1983-88	86 Reed, Jake, WR, Grambling	1991-99,'01
96 Lyon, Billy, DL, Marshall	2003	77 Mullaney, Mark, DE, Colorado St.	1975-87	32 Reed, Oscar, RB, Colorado St.	1968-74
	2000				
<u>M M M</u>		31 Munsey, Nelson, CB, Wyoming	1978	73 Rehder, Tom, G, Notre Dame	1992
71 MacDonald, Mark, G, Boston Coll.	1985-88	88 Murphy, Fred, TE, Georgia Tech	1961	89 Reichow, Jerry, WR, Iowa	1961-64
46 Mackbee, Earsell, CB, Utah St.	1965-69	19 Murphy, Yo, WR, Idaho	1999	56 Reilly, Mike, LB, Iowa	1969
	2002			14 Renfroe, Gilbert, QB, Tennessee St.	1990
69 Malano, Mike, G, San Diego St.		3 Murray, Eddie, K, Tulane	1997		
75 Manley, James, DT, Vanderbilt	1996-97	74 Myers, Frank, T, Texas A&M	1978-80	19 Rentzel, Lance, WR, Oklahoma	1965-66
17 Mann, Maurice, WR, Washington	2006	NNN		7 Reveiz, Fuad, K, Tennessee	1990-95
4 Manning, Archie, QB, Mississippi	1983-84	51/59 Najarian, Pete, LB, Minnesota	1987	82 Reynaud, Darius, WR, West Virginia	2008-09
				88 Rhymes, Buster, WR, Oklahoma	
91 Manusky, Greg, LB, Colgate	1991-93	15 Nance, Martin, WR, Miami (OH)	2006		1985-87
49 Marinaro, Ed, RB, Cornell	1972-75	59 Nattiel, Mike, LB, Florida	2003-04	 Ricardo, Benny, K, San Diego St. 	1983
70 Marshall, Jim, DE, Ohio State	1961-79	28 Ned, Larry, RB, San Diego St.	2003-04	36 Rice, Allen, RB, Baylor	1984-90
48 Marshall, Larry, S, Maryland	1974	17 Nelson, Ben, WR, Saint Cloud St.	2004	18 Rice, Sidney, WR, South Carolina	2007-09
55 Martin, Amos, LB, Louisville	1972-76	1 Nelson, Chuck, K, Washington	1986-88	89 Richardson, Greg, WR, Alabama	1987-88
89 Martin, Billy, TE, Georgia Tech	1968	20 Nelson, Darrin, RB, Stanford	1982-89;91-92	Richardson, Kyle, P, Arkansas St.	2002
56/94/98/57 Martin, Chris, LB, Auburn	1984-88	32 Nelson, David, RB, Heidelberg	1984	49 Richardson, Tony, FB, Auburn	2006-07
79 Martin, Doug, DE, Washington	1980-89	56 Nelson, Jim, LB, Penn St.	2000-02	78 Riley, Steve, T, USC	1974-84
90 Martin, Steve, DT, Missouri	2004	38 Nelson, Rhett, CB, Colorado St.	2003-04	98 Robbins, Fred, DT, Wake Forest	2000-03
20 Mason, Tommy, RB, Tulane	1961-66	53 Newbill, Richard, LB, Miami (Fla.)	1990	95 Robinson, Gerald, DE, Auburn	1986-87
66 Maurer, Andy, G, Oregon	1974-75	52 Newman, Keith, LB, North Carolina		18 Robinson, Koren, WR, N.C. State	2005
		OC Naviman, Rolli, ED, NOTH Od Ollid			
5 May, Chad, QB, Kansas State	1995	86 Newman, Pat, WR, Utah State	1990	87 Robinson, Marcus, WR, So. Carolina	2004-06
88 May, Marc, TE, Purdue	1987	18 Newsome, Harry, P, Wake Forest	1990-93	96 Robison, Brian, DE, Texas	2007-09
		96 Newton, Tim, DT, Florida	1985-89	60 Rodenhauser, Mark, C, Illinois St.	1989
35 Mayberry, Doug, RB, Utah St.	1961-62			29 Rogers, Chris, CB, Howard	1999
35 Mayberry, Doug, RB, Utah St. 23 Mayes, Mike, CB, LSU	1961-62 1991	71 Niehaus, Steve, DT, Notre Dame	1979		
Mayberry, Doug, RB, Utah St.Mayes, Mike, CB, LSUMays, Kivuusama, LB, North Carolina	1961-62	71 Niehaus, Steve, DT, Notre Dame 79 Nix, Roosevelt, DT, Cental St.	1979	58 Rogers, Nick, LB, Georgia Tech	2002-03
Mayberry, Doug, RB, Utah St.Mayes, Mike, CB, LSUMays, Kivuusama, LB, North Carolina	1961-62 1991 1998-99	71 Niehaus, Steve, DT, Notre Dame 79 Nix, Roosevelt, DT, Cental St.	1994	58 Rogers, Nick, LB, Georgia Tech	
 35 Mayberry, Doug, RB, Utah St. 23 Mayes, Mike, CB, LSU 53 Mays, Kivuusama, LB, North Carolina 73 Mays, Stafford, DT, Washington 	1961-62 1991 1998-99 1987-88	71 Niehaus, Steve, DT, Notre Dame 79 Nix, Roosevelt, DT, Cental St. 99 Noga, Al, DE, Hawaii	1994 1988-92	58 Rogers, Nick, LB, Georgia Tech 76 Roller, Dave, DT, Kentucky	1979-80
 Mayberry, Doug, RB, Utah St. Mayes, Mike, CB, LSU Mays, Kiussama, LB, North Carolina Mays, Stafford, DT, Washington 1/21McCauley, Marcus, CB, Fresno St. 	1961-62 1991 1998-99 1987-88 2007-08	71 Niehaus, Steve, DT, Notre Dame 79 Nix, Roosevelt, DT, Cental St. 99 Noga, Al, DE, Hawaii 49 Nord, Keith, S, St. Cloud St.	1994 1988-92 1979-85	58 Rogers, Nick, LB, Georgia Tech 76 Roller, Dave, DT, Kentucky 47 Rose, George, CB, Auburn	1979-80 1964-66
35 Mayberry, Doug, RB, Utah St. 23 Mayes, Mike, CB, LSU 53 Mays, Kivuusama, LB, North Carolina 73 Mays, Stafford, DT, Washington 31/21McGauley, Marcus, CB, Fresno St. 33 McClanahan, Brent, RB, Arizona St.	1961-62 1991 1998-99 1987-88 2007-08 1973-80	71 Niehaus, Steve, DT, Notre Dame 79 Nix, Roosevelt, DT, Cental St. 99 Noga, Al, DE, Hawaii 49 Nord, Keith, S, St. Cloud St. 97 Norman, Tony, DE, Iowa State	1994 1988-92 1979-85 1987	58 Rogers, Nick, LB, Georgia Tech 76 Roller, Dave, DT, Kentucky 47 Rose, George, CB, Auburn 2 Rosenfels, Sage, QB, Iowa St.	1979-80 1964-66 2009
35 Mayberry, Doug, RB, Utah St. 23 Mayes, Mike, CB, LSU 53 Mays, Kivuusama, LB, North Carolina 73 Mays, Stafford, DT, Washington 31/21McGauley, Marcus, CB, Fresno St. 33 McClanahan, Brent, RB, Arizona St.	1961-62 1991 1998-99 1987-88 2007-08 1973-80	71 Niehaus, Steve, DT, Notre Dame 79 Nix, Roosevelt, DT, Cental St. 99 Noga, Al, DE, Hawaii 49 Nord, Keith, S, St. Cloud St. 97 Norman, Tony, DE, Iowa State	1994 1988-92 1979-85 1987	58 Rogers, Nick, LB, Georgia Tech 76 Roller, Dave, DT, Kentucky 47 Rose, George, CB, Auburn 2 Rosenfels, Sage, QB, Iowa St.	1979-80 1964-66 2009
35 Mayberry, Doug, RB, Utah St. 23 Mayes, Mike, CB, LSU 53 Mays, Kivuusama, LB, North Carolina 73 Mays, Stafford, DT, Washington 31/21McCauley, Marcus, CB, Fresno St. 30 McClanahan, Brent, RB, Arizona St. 96 McClendon, Skip, DE, Arizona St.	1961-62 1991 1998-99 1987-88 2007-08 1973-80 1992	71 Niehaus, Steve, DT, Notre Dame 79 Nix, Roosevelt, DT, Cental St. 99 Noga, Al, DE, Hawaii 49 Nord, Keith, S, St. Cloud St. 97 Norman, Tony, DE, Iowa State 90 Northern, Gabe, DE/LB, LSU	1994 1988-92 1979-85 1987 2000	58 Rogers, Nick, LB, Georgia Tech 76 Roller, Dave, DT, Kentucky 47 Rose, George, CB, Auburn 2 Rosenfels, Sage, QB, Iowa St. 75 Rosenthal, Mike, T, Notre Dame	1979-80 1964-66 2009 2003-06
35 Mayberry, Doug, RB, Utah St. 23 Mayes, Mike, CB, LSU 53 Mays, Kivuusama, LB, North Carolina 73 Mays, Stafford, DT, Washington 31/21McGauley, Marous, CB, Fresno St. 33 McClanahan, Brent, RB, Arizona St. 96 McClendon, Skip, DE, Arizona St. 15 McCormick, John, QBP, Massachuset	1961-62 1991 1998-99 1987-88 2007-08 1973-80 1992	71 Niehaus, Steve, DT, Notre Dame 79 Nix, Roossevelt, DT, Cental St. 99 Noga, Al, DE, Hawaii 49 Nord, Keith, S, St. Cloud St. 97 Norman, Tony, DE, Iowa State 90 Northern, Gabe, DE/LB, LSU 85 Novoselsky, Brent, TE, Pennsylvani	1994 1988-92 1979-85 1987 2000	58 Rogers, Nick, LB, Georgia Tech 76 Roller, Dave, DT, Kentucky 47 Rose, George, CB, Auburn 2 Rosenfels, Sage, QB, Iowa St. 75 Rosenthal, Mike, T, Notre Dame 28 Rosnagle, Ted, S, Portland St.	1979-80 1964-66 2009 2003-06 1985, 87
35 Mayberry, Doug, RB, Utah St. 23 Mayes, Mike, CB, LSU 53 Mays, Kivuusama, LB, North Carolina 73 Mays, Stafford, DT, Washington 31/21 McCauley, Marcus, CB, Fresno St. 33 McClanahan, Brent, RB, Arizona St. 96 McClendon, Skip, DE, Arizona St. 15 McCormick, John, QBP/, Massachuset 84/80 McClulum, Sam, WR, Montana St.	1961-62 1991 1998-99 1987-88 2007-08 1973-80 1992 ts 1962	71 Niehaus, Steve, DT, Notre Dame 79 Nix, Roosevelt, DT, Cental St. 99 Noga, Al, DE, Hawaii 49 Nord, Keith, S, St. Cloud St. 97 Norman, Tony, DE, Iowa State 90 Northern, Gabe, DE/LB, LSU 85 Novoselsky, Brent, TE, Pennsylvani 0.0.0	1994 1988-92 1979-85 1987 2000 a 1989-94	58 Rogers, Nick, LB, Georgia Tech 76 Roller, Dawe, DT, Kentucky 47 Rose, George, CB, Alburm 2 Rosenfels, Sage, QB, Iowa St. 75 Rosenthal, Mike, T, Notre Dame 28 Rosnagle, Ted, S, Portland St. 37 Ross, Derek, CB, Ohio St.	1979-80 1964-66 2009 2003-06 1985, 87 2004
35 Mayberry, Doug, RB, Utah St. 23 Mayes, Mike, CB, LSU 23 Mayes, Kivusama, LB, North Carolina 73 Mays, Stafford, DT, Washington 31/21McCauley, Marcus, CB, Fresno St. 33 McClandana, Brent, RB, Arizona St. 96 McClendon, Skip, DE, Arizona St. 15 McCormick, John, QB/P, Massachuset 84/80 McCullum, Sam, WR, Montana St.	1961-62 1991 1998-99 1987-88 2007-08 1973-80 1992	71 Niehaus, Steve, DT, Notre Dame 79 Nix, Roossevell, DT, Cental St. 99 Noga, Al, DE, Hawaii 49 Nord, Keith, S, St. Cloud St. 97 Norman, Tony, DE, Iowa State 90 Northern, Gabe, DE/LB, LSU 85 Novoselsky, Brent, TE, Pennsylvani 0 0 0 89 Obee, Terry, WR, Oregon	1994 1988-92 1979-85 1987 2000	58 Rogers, Nick, LB, Georgia Tech 76 Roller, Dave, DT, Kentucky 47 Rose, George, CB, Aluburn 2 Rosenfels, Sage, QB, Iowa St. 75 Rosenthal, Mike, T, Notre Dame 28 Rosnagle, Ted, S, Portland St. 37 Ross, Derek, CB, Ohio St. 68 Rouse, Curtis, G, Tenn-Chattanooga	1979-80 1964-66 2009 2003-06 1985, 87
35 Mayberry, Doug, RB, Utah St. 23 Mayes, Mike, CB, LSU 53 Mays, Kivuusama, LB, North Carolina 73 Mays, Stafford, DT, Washington 31/21 McCauley, Marcus, CB, Fresno St. 33 McClanahan, Brent, RB, Arizona St. 96 McClendon, Skip, DE, Arizona St. 15 McCormick, John, QBP/, Massachuset 84/80 McClulum, Sam, WR, Montana St.	1961-62 1991 1998-99 1987-88 2007-08 1973-80 1992 ts 1962 4-75; 82-83	71 Niehaus, Steve, DT, Notre Dame 79 Nix, Roossevell, DT, Cental St. 99 Noga, Al, DE, Hawaii 49 Nord, Keith, S, St. Cloud St. 97 Norman, Tony, DE, Iowa State 90 Northern, Gabe, DE/LB, LSU 85 Novoselsky, Brent, TE, Pennsylvani 0 0 0 89 Obee, Terry, WR, Oregon	1994 1988-92 1979-85 1987 2000 a 1989-94	58 Rogers, Nick, LB, Georgia Tech 76 Roller, Dawe, DT, Kentucky 47 Rose, George, CB, Alburm 2 Rosenfels, Sage, QB, Iowa St. 75 Rosenthal, Mike, T, Notre Dame 28 Rosnagle, Ted, S, Portland St. 37 Ross, Derek, CB, Ohio St.	1979-80 1964-66 2009 2003-06 1985, 87 2004 1982-86
35 Mayberry, Doug, RB, Utah St. 23 Mayes, Mike, CB, LSU 53 Mayes, Kivuusama, LB, North Carolina 73 Mays, Stafford, DT, Washington 31/21McCauley, Marcus, CB, Fresno St. 33 McClanahan, Brent, RB, Arizona St. 96 McClendon, Skip, DE, Arizona St. 15 McCormick, John, QBP, Massachuset 84/80 McCullum, Sam, WR, Montana St. 197 74 McCurry, Mike, G, Indiana	1961-62 1991 1998-99 1987-88 2007-08 1973-80 1992 ts 1962 4-75; 82-83 1987	71 Niehaus, Steve, DT, Notre Dame 79 Nix, Roossevelt, DT, Cental St. 99 Noga, Al, DE, Hawaii 49 Nord, Keith, S, St. Cloud St. 97 Norman, Tony, DE, Iowa State 90 Northern, Gabe, DE/LB, LSU 85 Novoselsky, Brent, TE, Pennsylvani 0 0 0 89 Obee, Terry, WR, Oregon 74 O Brien, Dave, G, Boston Coll.	1994 1988-92 1979-85 1987 2000 a 1989-94 1991 1963-64	58 Rogers, Nick, LB, Georgia Tech 76 Roller, Dave, DT, Kentucky 47 Rose, George, CB, Auburn 2 Rosenfels, Sage, DB, Iowa St. 75 Rosenthal, Mike, T, Notre Dame 28 Rosnagle, Ted, S, Portland St. 37 Ross, Derek, CB, Ohio St. 68 Rouse, Curtis, G, TennChattanooga 89 Rowe, Ray, TE, San Diego State	1979-80 1964-66 2009 2003-06 1985, 87 2004 1982-86 1994
35 Mayberry, Doug, RB, Utah St. 23 Mayes, Mike, CB, LSU 23 Mayes, Kivusama, LB, North Carolina 73 Mays, Stafford, DT, Washington 31/21McCauley, Marcus, CB, Fresno St. 33 McClandana, Brent, RB, Arizona St. 96 McClendon, Skip, DE, Arizona St. 15 McCormick, John, QB/P, Massachuset 84/80 McCullum, Sam, WR, Montana St.	1961-62 1991 1998-99 1987-88 2007-08 1973-80 1992 ts 1962 4-75; 82-83	71 Niehaus, Steve, DT, Notre Dame 79 Nix, Roossevell, DT, Cental St. 99 Noga, Al, DE, Hawaii 49 Nord, Keith, S, St. Cloud St. 97 Norman, Tony, DE, Iowa State 90 Northern, Gabe, DE/LB, LSU 85 Novoselsky, Brent, TE, Pennsylvani 0 0 0 89 Obee, Terry, WR, Oregon	1994 1988-92 1979-85 1987 2000 a 1989-94	58 Rogers, Nick, LB, Georgia Tech 76 Roller, Dave, DT, Kentucky 47 Rose, George, CB, Aluburn 2 Rosenfels, Sage, QB, Iowa St. 75 Rosenthal, Mike, T, Notre Dame 28 Rosnagle, Ted, S, Portland St. 37 Ross, Derek, CB, Ohio St. 68 Rouse, Curtis, G, Tenn-Chattanooga	1979-80 1964-66 2009 2003-06 1985, 87 2004 1982-86

	_	כ	
	_	u	
	=		
		=	
		_	
	J	A	
	೭	c	
		_	
		7	
	_	_	
ı			
	_	_	
	2	2	
	2	ì	
	<u> </u>	Ì	
	<u> </u>	7	
	5	5	
	Ξ	텀	
	5	5	
	5	T D A	
	5	T D A	
	5	5	
	5	TD / D	
	5	T D A	
	5	TD / D	
	5	TD / D	
	5	TD / D	
	5	TD / D	
	5	TD / D	
	5	TDA DOINT	
		TDA DOINT	
		TDA DOINT	
	5	TDA DOINT	
		TDA DOINT	

54 Rubke, Karl, LB, USC	1961
57 Rudd, Dwayne, LB, Alabama 65 Ruether, Mike, C, Texas	1997-00 1994
75 Russ, Pat, DT, Purdue	1963
27 Russell, Brian, S, San Diego St.	2002-04
48 Rutland, Reggie, CB, Georgia Tech S S S	1987-92
12 Salisbury, Sean, QB, USC	1990-94
72 Sams, Ron, C, Pittsburgh	1984
89 Sanders, Ken, DE, Howard Payne 33 Sanford, Jamarca, S, Mississippi	1980-81 2009
22 Sapp, Benny, CB, Northern Iowa	2008-09
78 Sapp, Bob, G, Washington	1997-98
59 Sauer, Craig, LB, Minnesota 97 Sawyer, Talance, DE, UNLV	2000 1999-03
4 Saxon, Mike, P. San Diego St.	1994-95
78 Scardina, John, T, Lincoln 89 Schenk, Ed, TE, Central Florida	1987
89 Schenk, Ed, TE, Central Florida68 Schmidt, Roy, G, Long Beach St.	1987 1971
54 Schmitz, Bob, LB, Montana	1966
85 Schnelker, Bob, TE, Bowling Green 60 Schreiber, Adam, C, Texas	1961 1990-93
53 Schuh, Jeff, LB, Minnesota	1986
41 Scott, Carey, CB, Kentucky St.	2002
98 Scott, Darrion, DE, Ohio St. 50 Scott, Randy, LB, Alabama	2004-07 1987
50 Scott, Randy, LB, Alabama 38 Scott, Todd, S, SW Louisiana	1991-94
13 Scribner, Bucky, P, Kansas	1987-89
60 Selesky, Ron, C, North Central 57 Sendlein, Robin, LB, Texas	1987 1981-84
57 Sendlein, Robin, LB, Texas 81 Senser, Joe, TE, West Chester St.	1979-84
29 Serwanga, Wasswa, CB, UCLA	2000-01
45 Sharockman, Ed, CB, Pittsburgh42 Sharper, Darren, S, William & Mary	1962-72
14 Shaw, George, QB, Oregon	2005-08 1961
25 Shaw, Terrance, CB, S.F. Austin	2004
73 Shay, Jerry, DT, Purdue 59 Sheppard, Ashley, LB, Clemson	1966-67 1993-95
43 Sherman, Will, WR, St. Mary's	1961
43 Sherman, Will, WR, St. Mary's 81 Shiancoe, Visanthe, TE, Morgan St. 77 Shields Lehron, DE Tennassee	2007-09
77 Shields, Lebron, DE, Tennessee 50 Siemon, Jeff, LB, Stanford	1961 1972-82
69 Simkus, Arnold, DT, Michigan	1967
75 Simpson, Howard, T, Auburn	1964
57 Sims, William, LB, SW Louisiana 9 Sisson, Scott, K, Georgia Tech	1994 1996
3 Sissoli, Scott, N, Georgia Tech	
35 Slaton, Mark, S, South Dakota	1987
	1987 1973
74 Smiley, Larry, DE, Texas So. 30 Smith, Cedric, RB, Florida	1987 1973 1990
35 Slaton, Mark, S, South Dakota 74 Smiley, Larry, DE, Texas So. 30 Smith, Cedric, RB, Florida 25 Smith, Davyl, CB, North Alabama 24 Smith, Dwight, S, Akron	1987 1973
74 Smiley, Larry, DE, 1exas So. 30 Smith, Cedric, RB, Florida 25 Smith, Daryl, CB, North Alabama 24 Smith, Dwight, S, Akron 95/92 Smith, Fernando, DE, Jackson St.	1987 1973 1990 1989 2006-07 1994-97, 00
74 Smilley, Larry, DE, Texas So. 30 Smith, Cedric, RB, Florida 25 Smith, Daryl, CB, North Alabama 24 Smith, Dwight, S, Akron 95/92 Smith, Fernando, DE, Jackson St. 87 Smith, Gordon, TE, Missouri	1987 1973 1990 1989 2006-07 1994-97, 00 1961-65
74 Smiley, Larry, DE, Jexas So. 30 Smith, Cedric, RB, Florida 25 Smith, Daryl, CB, North Alabama 24 Smith, Dwight, S, Akron 95/92 Smith, Fernando, DE, Jackson St. 87 Smith, Gordon, TE, Missouri 91 Smith, Greg, DT, Kansas	1987 1973 1990 1989 2006-07 1994-97, 00
74 Smiley, Larry, DE, Jexas So. 30 Smith, Gedric, RB, Florida 25 Smith, Daryl, CB, North Alabama 24 Smith, Dwight, S, Akron 95/92 Smith, Fernando, DE, Jackson St. 87 Smith, Gordon, TE, Missouri 91 Smith, Gordon, TE, Missouri 91 Smith, Jim, RB, Elon 90 Smith, Khreem, DE, Oklahoma St.	1987 1973 1990 1989 2006-07 1994-97, 00 1961-65 1984 1987 2006
74 Smiley, Larry, DE, Jexas So. 30 Smith, Cedric, RB, Florida 25 Smith, Daryl, CB, North Alabama 24 Smith, Dwight, S, Akron 95/92 Smith, Fernando, DE, Jackson St. 87 Smith, Gordon, TE, Missouri 91 Smith, Gordon, TE, Missouri 91 Smith, Jim, RB, Elon 90 Smith, Mreem, DE, Oklahoma St. 79 Smith, Lyman, DT, Duke	1987 1973 1990 1989 2006-07 1994-97, 00 1961-65 1984 1987 2006 1978
74 Smiley, Larry, DE, Jexas So. 30 Smith, Gedric, RB, Florida 25 Smith, Daryl, CB, North Alabama 24 Smith, Dwight, S, Akron 95/92 Smith, Fernando, DE, Jackson St. 87 Smith, Gordon, TE, Missouri 91 Smith, Gordon, TE, Missouri 91 Smith, Jim, RB, Elon 90 Smith, Khreem, DE, Oklahoma St.	1987 1973 1990 1989 2006-07 1994-97, 00 1961-65 1984 1987 2006
74 Smiley, Larry, Dt., Jexas So. 30 Smith, Gedric, RB, Florida 25 Smith, Daryl, CB, North Alabama 24 Smith, Dwight, S, Akron 95/92 Smith, Fernando, Dt., Jackson St. 87 Smith, Gergo, DT, Kansas 43 Smith, Jim, RB, Elon 90 Smith, Khreem, Dt., Oklahoma St. 79 Smith, Lyman, DT, Duke 32 Smith, Onterrio, RB, Oregon 57 Smith, Smith, Raonali, LB, Washington St. 26/20 Smith, Robert, RB, Ohio St.	1987 1973 1990 1989 2006-07 1994-97, 00 1961-65 1984 1987 2006 1978 2003-04 2002-05 1993-00
74 Smitley, Larry, DE, Jexas So. 3 Smith, Cedric, RB, Florida 25 Smith, Daryl, CB, North Alabama 24 Smith, Dwight, S, Akron 95/92 Smith, Fernando, DE, Jackson St. 87 Smith, Gordon, TE, Missouri 91 Smith, Greg, DT, Kansas 3 Smith, Jim, RB, Elon 90 Smith, Khreem, DE, Oklahoma St. 79 Smith, Lyman, DT, Duke 22 Smith, Onterio, RB, Oregon 57 Smith, Raonall, LB, Washington St. 26/20 Smith, Robert, RB, Ohio St. 4 Smith, Robert, DF, Granblin	1987 1973 1990 1989 2006-07 1994-97, 00 1961-65 1984 1987 2006 1978 2003-04 2002-05 1993-00 1985
74 Smiley, Larry, Dt., Jexas So. 30 Smith, Gedric, RB, Florida 25 Smith, Daryl, CB, North Alabama 24 Smith, Dwight, S, Akron 95/92 Smith, Fernando, Dt., Jackson St. 87 Smith, Gergo, DT, Kansas 43 Smith, Jim, RB, Elon 90 Smith, Khreem, Dt., Oklahoma St. 79 Smith, Lyman, DT, Duke 32 Smith, Onterrio, RB, Oregon 57 Smith, Smith, Raonali, LB, Washington St. 26/20 Smith, Robert, RB, Ohio St.	1987 1973 1990 1989 2006-07 1994-97, 00 1961-65 1984 1987 2006 1978 2003-04 2002-05 1993-00 1985 1996
74 Smith, Parry, DE, Jexas So. 30 Smith, Gedric, RB, Florida 25 Smith, Daryl, CB, North Alabama 24 Smith, Dwight, S, Akron 95/92 Smith, Fernando, DE, Jackson St. 87 Smith, Gordon, TE, Missouri 91 Smith, Greg, DT, Kansas 33 Smith, Jim, RB, Elon 90 Smith, Khreem, DE, Oklahoma St. 79 Smith, Lyman, DT, Duke 25 Smith, Onterrio, RB, Oregon 57 Smith, Raonall, LB, Washington St. 26/20 Smith, Robert, RB, Ohio St. 45 Smith, Robert, DE, Grambling 47 Smith, Robert, DE, Grambling 47 Smith, Robert, DE, Grambling 48 Smith, Robert, DE, Grambling 49 Smith, Robert, DE, Grambling 40 Smith, Wayne, CB, Purdue	1987 1973 1990 1989 2006-07 1994-97, 00 1961-65 1984 1987 2006 1978 2003-04 2002-05 1993-00 1985 1996 1968-70 1987
74 Smitley, Larry, Dt., Jexas So. 30 Smith, Gedric, RB, Florida 25 Smith, Daryl, CB, North Alabama 24 Smith, Dwight, S, Akron 95/92 Smith, Fernando, Dt., Jackson St. 87 Smith, Gergo, DT, Kansas 43 Smith, Jim, RB, Elon 90 Smith, Hyman, DT, Duke 32 Smith, Jim, RB, Elon 91 Smith, Tyman, DT, Duke 32 Smith, Otherric, RB, Oregon 75 Smith, Agnal, LB, Washington St. 26/20 Smith, Robert, DE, Grambling 74 Smith, Robert, DE, Grambling 74 Smith, Robert, DE, Grambling 74 Smith, Robert, DE, Michigan 74 Smith, Steve, DE, Michigan 74 Smith, Steve, DE, Michigan 721 Smoot, Fred, CB, Mississispip St.	1987 1973 1990 1989 2006-07 1994-97, 00 1961-65 1984 1987 2006 1978 2003-04 2002-05 1993-00 1985 1996 1968-70 1987 2005-06
74 Smith, Parry, DE, Jexas So. 30 Smith, Gedric, RB, Florida 25 Smith, Daryl, CB, North Alabama 24 Smith, Dwight, S, Akron 95/92 Smith, Fernando, DE, Jackson St. 87 Smith, Gordon, TE, Missouri 91 Smith, Greg, DT, Kansas 33 Smith, Jim, RB, Elon 90 Smith, Khreem, DE, Oklahoma St. 79 Smith, Lyman, DT, Duke 25 Smith, Onterrio, RB, Oregon 57 Smith, Raonall, LB, Washington St. 26/20 Smith, Robert, RB, Ohio St. 45 Smith, Robert, DE, Grambling 47 Smith, Robert, DE, Grambling 47 Smith, Robert, DE, Grambling 48 Smith, Robert, DE, Grambling 49 Smith, Robert, DE, Grambling 40 Smith, Wayne, CB, Purdue	1987 1973 1990 1989 2006-07 1994-97, 00 1961-65 1984 1987 2006 1978 2003-04 2002-05 1993-00 1985 1996 1968-70 1987
74 Smilley, Larry, De, Jexas So. 30 Smith, Gedric, RB, Florida 25 Smith, Daryl, CB, Morth Alabama 24 Smith, Dwight, S, Akron 95/92 Smith, Fernando, DE, Jackson St. 87 Smith, Grego, DT, Kansas 43 Smith, Jim, RB, Elon 90 Smith, Khreem, DE, Oklahoma St. 79 Smith, Lyman, DT, Duke 32 Smith, Onterrio, RB, Oregon 57 Smith, Bryman, DT, Duke 32 Smith, Onterrio, RB, Oregon 57 Smith, Robert, RB, Oregon 57 Smith, Robert, BC, Grambling 47 Smith, Robert, DE, Grambling 47 Smith, Robert, DE, Grambling 40 Smith, Wayne, CB, Purdue 5721 Smot, Ted, CB, Mississispi St. 16 Snead, Norm, DB, Wake Forest 44 Snider, Matt, EB, Richmond	1987 1973 1990 1990 1990 1994-97, 00 1991-85 1998-7 2003-04 2002-05 1993-00 1985 1998- 1998- 1998- 1998- 1998- 1998- 1998- 1998- 1998- 1998- 1998- 1998-
74 Smilley, Larry, DE, Jexas So. 30 Smith, Gedric, RB, Florida 25 Smith, Daryl, CB, North Alabama 24 Smith, Dwight, S, Akron 95/92 Smith, Fernando, DE, Jackson St. 87 Smith, Gordon, TE, Missouri 91 Smith, Grego, DT, Kansas 33 Smith, Jim, RB, Elon 90 Smith, Khreem, DE, Oklahoma St. 79 Smith, Lyman, DT, Duke 32 Smith, Onterrior, RB, Oregon 57 Smith, Raonall, LB, Washington St. 26/20 Smith, Robert, RB, Ohio St. 74 Smith, Robert, BD, Grambling 47 Smith, Reve, DE, Michigan 40 Smith, Wayne, CB, Purdue 27/21 Smoot, Fred, CB, Mississippi St. 45 Snidh, Steve, DE, Michigan 40 Smith, Wayne, CB, Purdue 27/21 Smoot, Fred, CB, Mississippi St. 46 Snead, Norm, QB, Wake Forest 44 Snider, Matt, FB, Richmond 45 Solomon, Ariel, G, Colorado 54 Solomon, Jesse, LB, Florida St.	1987 1973 1990 1999 2006-07 1994-97, 00 1961-65 1984 2003-04 2002-05 1993-00 1985 1998-70 1987 2005-06 1971 2001 1987 2001 1999 1999 1999 1999 1999 1999 1999
74 Smiley, Larry, Dt., Jexas So. 30 Smith, Gedric, RB, Florida 25 Smith, Daryl, CB, North Alabama 24 Smith, Durght, S, Akron 95/92 Smith, Fernando, DE, Jackson St. 87 Smith, Greg, DT, Kansas 43 Smith, Jim, RB, Elon 90 Smith, Khreem, DE, Oklahoma St. 93 Smith, Jim, RB, Elon 90 Smith, Kyman, DT, Duke 32 Smith, Onterrio, RB, Oregon 57 Smith, Ryman, DT, Duke 32 Smith, Onterrio, RB, Oregon 57 Smith, Robert, RB, Orio St. 42 Smith, Robert, BC, Grambling 47 Smith, Robert, BC, Grambling 47 Smith, Robert, DE, Grambling 47 Smith, Robert, DE, Grambling 48 Smith, Steve, DE, Michigan 40 Smith, Wayne, CB, Purdue 49 Smith, Steve, DE, Michigan 40 Smith, Wayne, CB, Purdue 59 Solomon, Ariel, G, Colorado 54 Solomon, Jesse, LB, Florida St. 31 Spenere, Willie, RB, no college 444 Statchouse, Charles, FB, Mississippi	1987 1973 1990 1990 1990 1994-97, 00 1991-85 1998-7 2003-04 2002-05 1993-00 1985 1998- 1998- 1998- 1998- 1998- 1998- 1998- 1998- 1998- 1998- 1998- 1998-
74 Smilley, Larry, DE, Jexas So. 30 Smith, Gedric, RB, Florida 25 Smith, Daryl, CB, North Alabama 24 Smith, Dwight, S, Akron 95/92 Smith, Fernando, DE, Jackson St. 87 Smith, Gerdon, TE, Missouri 91 Smith, Gregon, TK, Kansas 33 Smith, Jim, RB, Elon 90 Smith, Khreem, DE, Oklahoma St. 79 Smith, Lyman, DT, Duke 32 Smith, Onterrior, RB, Oregon 57 Smith, Robert, RB, Ohio St. 62(20 Smith, Robert, RB, Ohio St. 74 Smith, Robert, DE, Grambling 47 Smith, Robert, DE, Grambling 47 Smith, Robert, DE, Grambling 47 Smith, Robert, DE, Grambling 47 Smith, Robert, DE, Grambling 48 Smith, Steve, DE, Michigan 49 Smith, Wayne, CB, Purdue 27/21 Smoot, Fred, CB, Mississippi St. 40 Snada, Norm, QB, Wake Forest 41 Snider, Matt, FB, Richmond 63 Solomon, Ariel, G, Colorado 64 Solomon, Jesse, LB, Florida St. 51 Spencer, Willie, RB, no college 44/45 Stackhouse, Chanles, FB, Mississispi 51 Starks, Tin, CB, Kent State	1987 1973 1979 2006-07 1994-97, 00 1961-89 1984 1987 2003-05 1978 2003-05 1983-00 1988-70 1987 2005-06 1971 2001 1986-89 1976 2003 1987
74 Smilley, Larry, DE, Jexas So. 30 Smith, Gedric, RB, Florida 25 Smith, Daryl, CB, North Alabama 24 Smith, Dwight, S, Akron 95/92 Smith, Fernando, DE, Jackson St. 87 Smith, Gerg, DT, Kansas 43 Smith, Jim, RB, Elon 90 Smith, Hyman, DT, Duke 23 Smith, Jim, RB, Elon 91 Smith, Hyman, DT, Duke 24 Smith, Juman, DT, Duke 25 Smith, Otherrio, RB, Oregon 75 Smith, Robert, BB, Oregon 75 Smith, Robert, BB, Oregon 74 Smith, Robert, DE, Grambling 74 Smith, Rob, CB, Norte Dame 74 Smith, Robert, DE, Grambling 74 Smith, Robert, DE, By Hurdue 74 Smith, Robert, DE, By Hurdue 74 Smith, Robert, DE, By Hurdue 74 Smith, Robert, DE, By Hurdue 75 Smith, Robert, DE, By Hurdue 76 Smith, Mayne, CB, Purdue 772T1 Smoot, Fred, CB, Mississippi St. 16 Snead, Norm, QB, Wake Forest 44 Snider, Matt, EB, Richmond 69 Solomon, Ariel, G, Colorado 54 Solomon, Ariel, G, Colorado 54 Solomon, Jesse, LB, Florida St. 13 Spencer, Willie, RB, no college 44/45 Stackhouse, Charles, FB, Mississippi 34 Starks, Tim, CB, Kentl State Steele, Robert, WR, No. Alabama	1987 1973 1979 1990 1990 1991-95 1994-97, 00 1991-85 1998 2003-04 2002-05 1993-00 1993-00 1998-70 1998-70 1997-1 2005-66 1971 2005-66 1971 2005-66 1996-89 1996-89 1996-89 1996-89 1996-89 1996-1996-89 1997-1999-1999-1999-1999-1999-1999-199
74 Smitley, Larry, Dt., lexas So. 30 Smith, Gedric, RB, Florida 25 Smith, Davjh, CB, North Alabama 24 Smith, Davjh, CB, North Alabama 24 Smith, Dwight, S, Akron 95/92 Smith, Fernando, DE, Jackson St. 87 Smith, Gerg, DT, Kansas 43 Smith, Jim, RB, Elon 90 Smith, Hyman, DT, Duke 32 Smith, Jim, RB, Elon 92 Smith, Tyman, DT, Duke 32 Smith, Otherric, RB, Oregon 57 Smith, Raonall, LB, Washington St. 26/20 Smith, Robert, BB, Oregon 57 Smith, Roanall, LB, Washington St. 26/20 Smith, Robert, BB, Oregon 47 Smith, Rod, CB, Notre Dame 47 Smith, Rod, CB, Notre Dame 48 Smith, Wayne, CB, Purdue 27/21 Smoot, Fred, CB, Mississippi St. 16 Snead, Norm, QB, Wake Forest 48 Snider, Matt, FB, Richmond 59 Solomon, Jesse, LB, Florida St. 31 Spencer, Willie, RB, no college 4/4/45 Stackhouse, Charles, FB, Mississippi 32 Stele, Robert, WR, No. Alabama 52 Stelen, Bob, LB, Minnesota 3 Stenerud, Jan, K, Montana St.	1987 1973 1979 2006-07 1994-97, 00 1991-68 1984 1987 2005-06 1978 2003-04 2003-04 2003-05 1993-00 1985-7 1996-05 1997 2005-06 1976 2005-06 1976 2003 1986-89 1976 2003 1975 1975 1975 1975
74 Smilley, Larry, DE, Jexas So. 30 Smith, Gedric, RB, Florida 25 Smith, Daryl, CB, North Alabama 24 Smith, Dwight, S, Akron 95/92 Smith, Fernando, DE, Jackson St. 87 Smith, Greg, DT, Kansas 43 Smith, Jim, RB, Elon 90 Smith, Khreem, DE, Oklahoma St. 79 Smith, Lyman, DT, Duke 32 Smith, Onterrio, RB, Oregon 57 Smith, Ryman, DT, Duke 32 Smith, Onterrio, RB, Oregon 57 Smith, Robert, RB, Oregon 57 Smith, Robert, BC, Grambling 47 Smith, Robert, DE, Grambling 47 Smith, Robert, DE, Grambling 47 Smith, Steve, DE, Michigan 40 Smith, Steve, DE, Michigan 40 Smith, Steve, DE, Michigan 40 Smith, Steve, DE, Michigan 40 Smith, Steve, DE, Michigan 40 Smith, Wayne, CB, Purdue 57271 Smoot, Fred, CB, Mississispi St. 61 Snead, Norm, OB, Wake Forest 44 Snider, Matt, FB, Richmond 54 Solomon, Ariel, G, Colorado 54 Solomon, Ariel, G, Colorado 54 Solomon, Ariel, G, Colorado 54 Solomon, Ariel, G, Colorado 54 Solomon, Ariel, G, Colorado 54 Solomon, Ariel, G, Colorado 55 Stele, Robert, WR, No. Alabama 52 Stein, Bob, LB, Minnesota 53 Stein, Bob, LB, Minnesota 54 Stenerud, Jan, K, Montana St. 54 Stenerud, Jan, K, Montana St. 54 Stenerud, Jan, K, Montana St.	1987 1973 1990 1990 1990 1991-97, 00 1991-97, 00 1991-97 2003-04 1987 2003-04 1985 1998-00 1985 1998-00 1986-70 1997-1 2005-06 1997-1 2001 1998-1 2003 1998-1 1996 1996-1 1997-1 2003 1997-1 1997-1 1997-1 1997-1 1997-1 1997-1
74 Smilley, Larry, De, Jexas So. 3 Smith, Gedric, RB, Florida 25 Smith, Davight, S, Akron 95/92 Smith, Davight, S, Akron 95/92 Smith, Fernando, DE, Jackson St. 87 Smith, Gerg, DT, Kanssa 43 Smith, Jim, RB, Elon 90 Smith, Streen, DE, Oklahoma St. 79 Smith, Lyman, DT, Duke 32 Smith, Jim, RB, Elon 90 Smith, Khreem, DE, Oklahoma St. 79 Smith, Lyman, DT, Duke 32 Smith, Otherric, RB, Oregon 75 Smith, Raonall, LB, Washington St. 26/20 Smith, Robert, RB, Ohio St. 74 Smith, Robert, BB, Oregon 74 Smith, Rod, CB, Notre Dame 74 Smith, Rod, CB, Notre Dame 74 Smith, Royer, CB, Purdue 27/21 Smoot, Fred, CB, Mississippi St. 16 Snead, Norm, QB, Wake Forest 44 Snider, Matt, FB, Richmond 69 Solomon, Jesse, LB, Florida St. 31 Spencer, Willie, RB, no college 4/4/5 Stackhouse, Charles, FB, Mississippi 32 Stele, Robert, WR, No. Alabama 52 Stelin, Bob, LB, Minnesota 3 Stenerud, Jan, K, Montana St. 4 Stensrud, Mike, DT, Iowa State 3 Stenerud, Jan, K, Montana St.	1987 1973 1979 2006-07 1994-97, 00 1991-68 1984 1987 2005-06 1978 2003-04 2003-04 2003-05 1993-00 1985-7 1996-05 1997 2005-06 1976 2005-06 1976 2003 1986-89 1976 2003 1975 1975 1975 1975
74 Smiley, Larry, DE, Jexas So. 30 Smith, Gedric, RB, Florida 25 Smith, Daryl, CB, North Alabama 24 Smith, Dwight, S, Akron 95/92 Smith, Fernando, DE, Jackson St. 87 Smith, Greg, DT, Kansas 43 Smith, Jim, RB, Elon 90 Smith, Khreem, DE, Oklahoma St. 93 Smith, Jim, RB, Elon 90 Smith, Kyman, DT, Duke 32 Smith, Onterrio, RB, Oregon 57 Smith, Ryman, DT, Duke 32 Smith, Onterrio, RB, Oregon 57 Smith, Robert, RB, Oregon 57 Smith, Robert, RB, Oregon 57 Smith, Robert, BR, Oregon 57 Smith, Robert, BR, Oregon 57 Smith, Robert, BR, Oregon 58 Smith, Robert, BR, Oregon 58 Smith, Robert, BR, Drio St. 4 Smith, Robert, DE, Grambling 47 Smith, Steve, DE, Michigan 40 Smith, Steve, DE, Michigan 40 Smith, Wayne, CB, Purdue 57 Smith, Wayne, CB, Purdue 58 Smith, Wayne, CB, Purdue 59 Solomon, Ariel, G, Colorado 59 Solomon, Ariel, G, Colorado 50 Solomon, Ariel, G, Colorado 51 Spencer, Willie, RB, no college 44/45 Stackhouse, Charles, FB, Mississippi 52 Steele, Robert, WR, No. Alabama 52 Stein, Bob, LB, Minnesota 53 Steensud, Jan, K, Montana St. 54 Stensrud, Jan, K, Montana St. 55 Stephens, Mac, LB, Minnesota 55 Stephens, Mac, LB, Minnesota 56 Stephens, Mac, LB, Minnesota 57 Steussie, Todd, T, California	1987 1973 1990 1990 1990 1994-97, 00 1961-65 1998-7 2003-04 1987 2003-04 1985 1998-1 1
74 Smithy, Lerry, DE, Jexas So. 30 Smith, Gedric, RB, Florida 25 Smith, Daryl, CB, North Alabama 24 Smith, Dwight, S, Akron 95/92 Smith, Fernando, DE, Jackson St. 87 Smith, Grodon, TE, Missouri 91 Smith, Greg, DT, Kansas 33 Smith, Jim, RB, Elon 90 Smith, Greg, DT, Kansas 33 Smith, Jim, RB, Elon 90 Smith, Lyman, DT, Duke 22 Smith, Onterrior, BB, Oregon 57 Smith, Lyman, DT, Duke 22 Smith, Onterrior, RB, Oregon 57 Smith, Raonall, LB, Washington St. 26/20 Smith, Robert, RB, Olin St. 74 Smith, Stock, B, Marshington St. 74 Smith, Stock, B, Mississippi St. 75 Smith, Royne, CB, Purdue 77/21 Smoot, Fred, CB, Mississippi St. 76 Snead, Norm, QB, Wake Forest 77 Smith, Rad, ER, Piorida St. 77 Signer, Willie, RB, no college 77 Smith, Stock, Colorado 78 Solomon, Arsle, G, Colorado 79 Solomon, Arsle, G, Colorado 79 Solomon, Arsle, G, Colorado 79 Solomon, Arsle, G, Colorado 79 Solomon, Arsle, G, Colorado 79 Solomon, Arsle, G, Colorado 79 Solomon, Arsle, G, Colorado 70 Solomon, Arsle, G, Colorado 71 Stepanes, Mac, LB, Mississippi 71 Stepanes, Mac, LB, Minnesota 71 Stepanes, Mac, LB, Minnesota 71 Stepanes, Mac, LB, Minnesota 71 Stepanes, Mac, LB, Minnesota 71 Stepanes, Mac, LB, Minnesota 71 Stepanes, Mac, LB, Minnesota 71 Stepanes, Mac, LB, Minnesota 71 Stepanes, RB, Miami (Fla.)	1987 1973 1979 2006-07 1994-97, 00 1991-68 1984 1987 2005-06 1978 2003-04 2005-05 1998-70 1988-70 1988-70 1987 2001-1998 1976 2003-1987 1997 1997 1997 1997 1997 1997 1997
74 Smilley, Larry, DE, Jexas So. 30 Smith, Gedric, RB, Florida 25 Smith, Daryl, CB, North Alabama 24 Smith, Dwight, S, Akron 95/92 Smith, Fernando, DE, Jackson St. 87 Smith, Greg, DT, Kansas 31 Smith, Jim, RB, Elon 90 Smith, Kreem, DE, Oklahoma St. 93 Smith, Jim, RB, Elon 90 Smith, Kreem, DE, Oklahoma St. 93 Smith, Jyman, DT, Duke 32 Smith, Onterrio, RB, Oregon 57 Smith, Ryman, DT, Duke 32 Smith, Onterrio, RB, Oregon 57 Smith, Robert, RB, Ohio St. 44 Smith, Robert, RB, Ohio St. 44 Smith, Robert, BR, Ohio St. 44 Smith, Steve, DE, Michigan 40 Smith, Kayne, CB, Purdue 47 Smith, Steve, DE, Michigan 40 Smith, Wayne, CB, Purdue 57/21 Smoot, Fred, CB, Mississippi St. 16 Snead, Norm, CB, Wake Forest 44 Snider, Matt, FB, Richmond 95 Solomon, Jesse, LB, Florida St. 31 Spencer, Willile, RB, no college 44/45 Stackhouse, Charles, FB, Mississippi 34 Starks, Tim, CB, Kent State 82 Stele, Robert, WR, No. Alabama 55 Stelpanes, Mac, LB, Minnesota 51 Stepanesk, Joe, DT, Minnesota 51 Stepanesk, Joe, DT, Minnesota 51 Stepanesk, Joe, DT, Minnesota 51 Stepanesk, Joe, DT, Minnesota 51 Stepanesk, Joe, DT, Minnesota 51 Stepanesk, Joe, DT, Minnesota 51 Stepanesk, Joe, DT, Minnesota 51 Stepanesk, Joe, DT, Minnesota 51 Stepanesk, Joe, DT, Minnesota 51 Stepanesk, Joe, DT, Minnesota 51 Stepanesk, Joe, DT, Minnesota 51 Stepanesk, Joe, DT, Minnesota 51 Stevanesk, Joe, DT, Minnesota 52 Stevanesk, Joe, DT, Minnesota 53 Stevanesk, Joe, DT, Minnesota 54 Stevanesk, Joe, DT, Minnesota 55 Stevanesk, Joe, DT, Minnesota 57 Stevanesk, Joe, DT, Minnesota 58 Stevanesk, Joe, DT, Minnesota 58 Stevanesk, Joe, DT, Minnesota 58 Stevanesk, Joe, DT, Minnesota 59 Stevanesk, Joe, DT, Minnesota 51 Stevanesk, Joe, DT, Minnesota 51 Stevanesk, Joe, DT, Minnesota 51 Stevanesk, Joe, DT, Minnesota 51 Stevanesk, Joe, DT, Minnesota 51 Stevanesk, Joe, DT, Minnesota 51 Stevanesk, Joe, DT, Minnesota 51 Stevanesk, Joe, DT, Minnesota	1987 1973 1990 1990 1990 1994-97, 00 1961-65 1998-7 2003-04 1987 2003-04 1985 1998-1 1
74 Smilley, Larry, DE, Jexas So. 30 Smith, Gedric, RB, Florida 25 Smith, Davjh, CB, North Alabama 24 Smith, Dwight, S, Akron 95/92 Smith, Dernando, DE, Jackson St. 87 Smith, Gerg, DT, Kansas 43 Smith, Jim, RB, Elon 90 Smith, Hyman, DT, Duke 23 Smith, Jim, RB, Elon 90 Smith, Hyman, DT, Duke 24 Smith, Juman, DT, Duke 25 Smith, Otherric, RB, Oregon 75 Smith, Robert, BB, Oregon 76 Smith, Robert, BB, Oregon 76 Smith, Robert, BB, Oregon 77 Smith, Robert, BB, Oregon 78 Smith, Bobert, DE, Grambling 78 Smith, Bod, CB, Notre Dame 74 Smith, Robert, BB, Child 78 Smith, Robert, BB, Bright 78 Smith, Robert, BB, Bright 78 Smith, Robert, BB, Bright 78 Smith, Robert, BB, Bright 78 Smith, Robert, BB, Bright 78 Smith, Robert, BB, Bright 78 Smith, Robert, BB, Bright 78 Smith, Rome, BB, Bright 78 Smith, Robert, BB, Bright 78 Smith, Robert, BB, Florida 78 Solomon, Ariel, G, Colorado 78 Solomon, Ariel, G, Colorado 78 Solomon, Ariel, G, Colorado 78 Solomon, Ariel, G, Colorado 78 Solomon, Ariel, G, Colorado 78 Stelenen, SW, Rent State 78 Stelenen, Alan, K, Montana St. 78 Stelenen, Jan, K, Montana St. 78 Stenent, Mark, LB, Washington 78 Stelevart, Mark, LB, Washington 78 Stellis, Ken, S, Wisconsin 78 Stonebraeker, Steve, LBFE, Detroit	1987 1973 1979 1990 1990 1990 1994-97, 00 1991-8 1998 2003-04 2003-04 2003-04 2003-04 1993-00 1995-1998 1998-0 1998-0 1998-0 1998-0 1998-0 1998-0 1998-0 1988-8 1998-1
74 Smilley, Larry, DE, Jexas So. 30 Smith, Gedric, RB, Florida 25 Smith, Davjh, CB, North Alabama 24 Smith, Dwight, S, Akron 95/92 Smith, Dernando, DE, Jackson St. 87 Smith, Gerg, DT, Kansas 43 Smith, Jim, RB, Elon 90 Smith, Hyman, DT, Duke 23 Smith, Jim, RB, Elon 90 Smith, Hyman, DT, Duke 24 Smith, Juman, DT, Duke 25 Smith, Otherric, RB, Oregon 75 Smith, Robert, BB, Oregon 76 Smith, Robert, BB, Oregon 76 Smith, Robert, BB, Oregon 77 Smith, Robert, BB, Oregon 78 Smith, Bobert, DE, Grambling 78 Smith, Bod, CB, Notre Dame 74 Smith, Robert, BB, Child 78 Smith, Robert, BB, Bright 78 Smith, Robert, BB, Bright 78 Smith, Robert, BB, Bright 78 Smith, Robert, BB, Bright 78 Smith, Robert, BB, Bright 78 Smith, Robert, BB, Bright 78 Smith, Robert, BB, Bright 78 Smith, Rome, BB, Bright 78 Smith, Robert, BB, Bright 78 Smith, Robert, BB, Florida 78 Solomon, Ariel, G, Colorado 78 Solomon, Ariel, G, Colorado 78 Solomon, Ariel, G, Colorado 78 Solomon, Ariel, G, Colorado 78 Solomon, Ariel, G, Colorado 78 Stelenen, SW, Rent State 78 Stelenen, Alan, K, Montana St. 78 Stelenen, Jan, K, Montana St. 78 Stenent, Mark, LB, Washington 78 Stelevart, Mark, LB, Washington 78 Stellis, Ken, S, Wisconsin 78 Stonebraeker, Steve, LBFE, Detroit	1987 1972 1973 1990 1990 1990 1991-95 1994-97, 00 1991-65 1998 2003-04 2002-05 1993-00 1985 1998-00 1985 1996 1968-70 1997 2005-06 1997 1997 1996 1996-89 1996 1996-89 1997 1997 1997 1997 1998 1998 1998 19
74 Smilley, Larry, DE, Jexas So. 30 Smith, Gedric, RB, Florida 25 Smith, Daryl, CB, North Alabama 24 Smith, Dwight, S, Akron 95/92 Smith, Fernando, DE, Jackson St. 87 Smith, Gerg, DT, Kansas 43 Smith, Jim, RB, Elon 90 Smith, Hyman, DT, Duke 23 Smith, Jim, RB, Elon 90 Smith, Hyman, DT, Duke 24 Smith, Juryan, DT, Duke 25 Smith, Otherric, RB, Oregon 75 Smith, Robert, BB, Oregon 76 Smith, Robert, BB, Oregon 76 Smith, Robert, BB, Oregon 77 Smith, Robert, BB, Oregon 78 Smith, Bobert, DE, Grambling 78 Smith, Bod, CB, Notre Dame 74 Smith, Robert, BB, Gregon 74 Smith, Robert, BB, Washington St. 16 Snead, Norm, QB, Wake Forest 14 Snider, Matt, EB, Richmond 15 Solomon, Ariel, G, Colorado 16 Solomon, Ariel, G, Colorado 17 Solomon, Ariel, G, Colorado 18 Solomon, Ariel, G, Kent State 18 Steener, Willie, RB, no college 14/45 Stackhouse, Charles, FB, Mississippi 25 Steele, Robert, WR, No. Alabama 25 Stein, Bob, LB, Minnesota 26 Stephens, Mac, LB, Minnesota 27 Stells, Ken, S, Wisconsin 27 Stellis, Ken, S, Wisconsin 28 Stewart, Mark, LB, Washington 27 Stillis, Ken, S, Wisconsin 28 Stronbraker, Steve, LBTE, Detroit 28 Stringer, Korey, T, Ohio State 27 Stringer, Kroey, T, Ohio State	1987 1973 1979 1990 1990 1990 1994-97, 00 1991-8 1998 2003-04 2003-04 2003-04 2003-04 1993-00 1995-1998 1998-0 1998-0 1998-0 1998-0 1998-0 1998-0 1998-0 1988-8 1998-1
74 Smilley, Larry, DE, Jexas So. 30 Smith, Gedric, RB, Florida 25 Smith, Daryl, CB, North Alabama 24 Smith, Dwight, S, Akron 95/92 Smith, Fernando, DE, Jackson St. 87 Smith, Greg, DT, Kansas 31 Smith, Jim, RB, Elon 90 Smith, Kreem, DE, Oklahoma St. 93 Smith, Jim, RB, Elon 90 Smith, Kreem, DE, Oklahoma St. 93 Smith, Jyman, DT, Duke 32 Smith, Onterrio, RB, Oregon 57 Smith, Ryman, DT, Duke 32 Smith, Onterrio, RB, Oregon 57 Smith, Robert, RB, Ohio St. 44 Smith, Robert, RB, Ohio St. 44 Smith, Robert, BR, Ohio St. 44 Smith, Steve, DE, Michigan 40 Smith, Kayne, CB, Purdue 47 Smith, Steve, DE, Michigan 40 Smith, Wayne, CB, Purdue 57/21 Smoot, Fred, CB, Mississippi St. 16 Snead, Norm, CB, Wake Forest 44 Snider, Matt, FB, Richmond 95 Solomon, Jesse, LB, Florida St. 31 Spencer, Willile, RB, no college 44/45 Stackhouse, Charles, FB, Mississippi 34 Starks, Tim, CB, Kent State 82 Stele, Robert, WR, No. Alabama 55 Stelpanes, Mac, LB, Minnesota 51 Stepanesk, Joe, DT, Minnesota 51 Stepanesk, Joe, DT, Minnesota 51 Stepanesk, Joe, DT, Minnesota 51 Stepanesk, Joe, DT, Minnesota 51 Stepanesk, Joe, DT, Minnesota 51 Stepanesk, Joe, DT, Minnesota 51 Stepanesk, Joe, DT, Minnesota 51 Stepanesk, Joe, DT, Minnesota 51 Stepanesk, Joe, DT, Minnesota 51 Stepanesk, Joe, DT, Minnesota 51 Stepanesk, Joe, DT, Minnesota 51 Stepanesk, Joe, DT, Minnesota 51 Stevanesk, Joe, DT, Minnesota 52 Stevanesk, Joe, DT, Minnesota 53 Stevanesk, Joe, DT, Minnesota 54 Stevanesk, Joe, DT, Minnesota 55 Stevanesk, Joe, DT, Minnesota 57 Stevanesk, Joe, DT, Minnesota 58 Stevanesk, Joe, DT, Minnesota 58 Stevanesk, Joe, DT, Minnesota 58 Stevanesk, Joe, DT, Minnesota 59 Stevanesk, Joe, DT, Minnesota 51 Stevanesk, Joe, DT, Minnesota 51 Stevanesk, Joe, DT, Minnesota 51 Stevanesk, Joe, DT, Minnesota 51 Stevanesk, Joe, DT, Minnesota 51 Stevanesk, Joe, DT, Minnesota 51 Stevanesk, Joe, DT, Minnesota 51 Stevanesk, Joe, DT, Minnesota	1987 1973 1979 2006-07 1994-97, 00 1961-68 1978 2002-05 1993-00 1985-70 1996 1987 2005-06 1976 2001 1986 1987 2001 1987 1987 1987 1987 1987 1987 1987 198

65 Sullivan, John, C, Notre Dame	2008-09
26 Sumner, Charlie, CB, Wm, & Mary	1961-62
64 Sunde, Milt, G, Minnesota	1964-74
69 Sutherland, Doug, DT, Superior St.	1971-81
72 Sutton, Archie, T, Illinois	1965-67
94 Sverchek, Paul, DT, Cal-Poly SLO	1984
52 Swain, Bill, LB, Oregon	1964
29 Swain, John, CB, Miami	1981-84
67 Swilley, Dennis, C, Texas A&M 1977-	83; 85-87
TTT	
38 Tahi, Naufahu, FB, BYU	2006-09
55 Talley, Darryl, LB, West Virginia	1996
44 Tapeh, Thomas, FB, Minnesota	2008
	-66; 72-78
28/83 Tate, Robert, CB/WR, Cincinnati	1997-01
33 Tatman, Pete, RB, Nebraska	1967
66 Tausch, Terry, G, Texas	1982-88
29 Taylor, Chester, RB, Toledo	2006-09
90 Taylor, Eric, DE, Memphis	2005
89 Taylor, Travis, WR, Florida	2005-06
37 Teal, Willie, CB, LSU	1980-86
67 Teeter, Mike, DT, Michigan	1991
46 Tennell, Derek, TE, UCLA	1992-93
27 Thibodeaux, Keith, CB, Northwestern St.	
35 Thomas, Andre, RB, Mississippi	1987
51 Thomas, Broderick, LB, Nebraska	1995
54/55Thomas, Dontarrious, LB, Auburn	2004-08
97 Thomas, Henry, DT, LSU	1987-94
	_



Orlando Thomas

42/43 Thomas, Orlando, S, SW Louisiana	1995-01
94 Thornton, John, DT, Cincinnati	1993
	92-93; 95
74 Tilleman, Mike, DT, Montana	1966
53 Tingelhoff, Mick, C, Nebraska	1962-78
51 Tobey, Dave, LB, Oregon	1966-67
13 Torretta, Gino, QB, Miami	1993
33 Triplett, Mel, RB, Toledo	1961-62
32 Truelove, Tony, RB, Livingston	1987
89 Truitt, Olanda, WR, Mississippi St.	1993
98/95 Tuaolo, Esera, DT, Oregon St.	1992-96
38 Tucker, Bob, TE, Bloomsburg St.	1977-80
27 Turner, John, S, Miami 1978	-83;85;87
24 Turner, Maurice, RB, Utah St.	1984-85
61 Turner, Mike, T, Louisiana St.	1987
<u>U U U</u>	
95 Udeze, Kenechi, DE, USC	2004-08
53 Ulmer, Artie, LB, Valdosta St.	1997
<u>V V V</u>	
15 VanderKelen, Ron, QB, Wisconsin	1963-67
37 Vanhorse, Sean, CB, Howard	1996
25 Vargo, Larry, S, Detroit	1964-65
69 Vaughn, Ruben, DT, Colorado	1984
71 Vella, John, T, USC	1980
63 Vellone, Jim, G, USC	1966-70
83 Voigt, Stu, TE, Wisconsin	1970-80
<u>w w w</u>	
88 Waddy, Bill, WR, Colorado	1984
19 Wade, Bobby, WR, Arizona	2007-08
31 Wagoner, Dan, S, Kansas	1984
54 Waiters, Van, LB, Indiana	1992
39 Walden, Bobby, P, Georgia	1964-67
49 Walker, Adam, RB, Carthage	1987
26 Walker, Denard, CB, LSU	2003
34 Walker, Herschel, RB, Georgia	1989-91
6 Walker, Jay, QB, Howard	1996-97
93 Walker, Jimmy, DT, Arkansas	1987
25 Wallace, Jackie, CB, Arizona	1973-74

81 Walsh, Chris, WR, Stanford	1994-02
82 Walters, Troy, WR, Stanford 72 Ward, John, G/DT, Oklahoma St.	2000-01
72 Ward, John, G/DT, Oklahoma St.	1970-75
59 Warwick, Lonnie, LB, Tenn. Tech20 Washington, Dewayne, CB, North Carol	1965-72
20 Washington, Dewayne, GB, North Galor	1994-97
84 Washington, Gene, WR, Michigan St.	1067-72
80 Washington, Harry, WR, Colorado St. 96 Washington, Keith, DE, UNLV 68 Webster, Kevin, C, Northern Iowa	1978
96 Washington, Keith, DE, UNLV	1995
68 Webster, Kevin, C, Northern Iowa	1987
32 Welborne, Tripp, S, Michigan	1992
15 Wells, Mike, QB, Illinois 40 West, Charlie, S, UTEP	1973-74 1968-73
35 West, Ronnie, WR, Pittsburgh St.	1900-73
92 Westbrooks, David, DE, Howard	1990
37 Wheeler Leonard CB Troy St	1997
82 Whitaker, Danta, TE, Miss. Valley St. 27 Whitaker, Ronyell, CB, Virginia Tech	1992
27 Whitaker, Ronyell, CB, Virginia Tech	2006-07
62 White, Brad, DT, Tennessee62 White, Ed, G, California	1987 1969-77
72 White, James, DT, Oklahoma St.	1976-83
07 White loce DT Howard	1995
85 White, Sammy, WR, Grambling	1976-86
85 White, Sasmy, WR, Grambling 65 Whittle, Jason, C, SW Missouri St.	2006
85 Wiggins, Jermaine, TE, Georgia	2004-06
85 Wilcots, Solomon, TE, Georgia 41 Wilcots, Solomon, Colorado 94 Wiley, Chuck, DE, LSU 98 Wiley, Chuck, DE, LSU 99 Wiley, Chuck, DE, LSU	1991 2002-04
82 Williams, A.D., WR Pacific	1961
82 Williams, A.D., WR, Pacific 98 Williams, Ben, DE, Minnesota	1998
29 Williams, Brian, CB, North Carolina St.	2002-05
23 Williams, Jett, RB, Uklanoma St.	1966
58 Williams, Jimmy, LB, Nebraska	1990-91
93 Williams, Jimmy, LB, Nebraska 93 Williams, Kevin, DT, Oklahoma St. 20 Williams, Madieu, S, Maryland	2003-09 2008-09
94 Williams, Pat, DT, Texas A&M	2005-09
25 Williams, Tank, S, Stanford	2006-07
94 Williams, Tony, DT, Memphis	1997-00
44 Williams, Walt, CB, New Mexico St.	1981-82
21/20 Williams, Moe, RB, Kentucky 199 4 Williams, Pat, DT, Texas A&M 25 Williams, Tank, S, Stanford 94 Williams, Tony, DT, Memphis 44 Williams, Walt, CB, New Mexico St. 19/82 Williamson, Troy, WR, So. Carolina 80 Willis, Leonard, WR, Ohio State	1976
59/54 Wilson, Antonio, LB, TX A&M-Comm.	
27 Wilcon Brott BR Illinois	1987
24 Wilson, David, S., California 24 Wilson, Tom, RB, no college 11 Wilson, Wade, QB, East Texas St.	1992
24 Wilson, Tom, RB, no college	1963
11 Wilson, Wade, UB, East Texas St. 45 Wilson, Wayne, RB, Shepherd	1981-91 1986
26 Winfield Antoine CR Ohio St	2004-09
26 Winfield, Antoine, CB, Ohio St. 36 Winfrey, Carl, LB, Wisconsin 60 Winston, Roy, LB, LSU	1971
60 Winston, Roy, LB, LSU	1962-76
29 Wise, Phil, S, Nebraska-Omaha 79 Wisne, Jerry, T, Notre Dame 60 Withrow, Cory, C, Washington St.	1977-79
79 Wisne, Jerry, T, Notre Dame	2001
60 Withrow, Cory, C, Washington St. 44 Wofford, James, RB, UNLV	1999-05 2002
73 Wolfley Crain G Syracuse	1990-91
73 Wolfley, Craig, G, Syracuse 33 Womack, Jeff, RB, Memphis St. 52 Wong, Kailee, LB, Stanford	1987
52 Wong, Kailee, LB, Stanford	1998-01
5 Wood, Mike, P, Missouri State	1978
23 Word, Barry, RB, Virginia	1993
5 Wood, Mike, P, Missouri State 23 Word, Barry, RB, Virginia 95 Worthen, Shawn, DT, TCU 59 Wright, Fearon, LB, Rhode Island	2001
59 Wright, Fearon, LB, Rhode Island 22 Wright, Felix, S, Drake	2001 1991-92
23 Wright, Jeff, S. Minnesota	1971-78
29 Wright, Featon, LB, Milode Island 22 Wright, Felix, S, Drake 23 Wright, Jeff, S, Minnesota 20 Wright, Kenny, CB, Northwestern St. 43 Wright, Nate, CB, San Diego St. 97 Wyrns, Ellis, DT, Mississippi St. 3 Wynn, Spergon, QB, SW Texas St.	1999-01
43 Wright, Nate, CB, San Diego St.	1971-80
97 Wyms, Ellis, DT, Mississippi St.	2008
3 Wynn, Spergon, QB, SW Texas St. YYY	2001
	1980-83
70 V B 7 1100	1968-81
73 Yary, Ron, I, USC 50 Yates, Max, LB, Marshall 34 Young Albert RB, Jova	2003-04
34 Young, Albert, RB, Iowa	2009
34 Young, Jim, RB, Queens Ontario	1965-66
34 Young, Rickey, RB, Jackson St. 72 Youso, Frank, T, Minnesota	1978-83 1961-62
ZZZ	1501-02
51 Zaunbrecher, Godfrey, C, LSU	1971-73
65 Zimmerman, Gary, T, Oregon	1986-92

VIKINGS ALL-TIME GAMES PLAYED/STARTED

		Popule	ar Season Games
Player	Pos.	Voore	Dlayod/Started
Jim Marshall	DF	1961-79	270/270
Mick Tingelhoff	DL	1962-78	240/240
Fred Cox		1063-77	210/0
Carl Filer			
Scott Studwell			
Ron Yary			
Grady Alderman	 T	1061-7/	104/178
Randall McDaniel		1088-00	100/188
Roy Winston			
Tim Irwin			
Cris Carter			
Bill Brown			
Steve Jordan			
Fran Tarkenton	 DD	1061-66 '79-79	177/171
John Randle			
Paul Krause			
Carl Lee			
Alan Page			
Matt Blair			
Bobby Bryant			
Fred McNeill			
Wally Hilgenberg			
Jeff Siemon			
Chris Doleman			
David Dixon			
Mark Mullanev			
Jim Kleinsasser			
Matt Birk			
Milt Sunde			
Mike Morris			
Ed Sharockman			
Leo Lewis			
Dennis Swilley			
Steve Riley	[1974-84	138/128
Joey Browner		1983-91	138/115
Gary Larsen			
Doug Sutherland			
Dave Osborn			
Jake Reed			
Chris Walsh			
Anthony Carter			
Karl Kassulke		1963-72	131/117

•				
Stu Voigt	.TE	1970-80		.131/80
Greg Coleman	.P	1878-87		130/0
Darrin Nelson	.RB	1982-89	, '91-92	.129/67
Paul Dickson	.DT	1961-70		.128/83
Sammy White	.WR	1976-86		127/117
Tommy Kramer	.QB	1977-89		127/110
David Huffman	.0L	1979-83	. '85-90	.127/22
Doug Martin	.DE	1980-89	,	.126/94
Nate Wright				
Ed McDaniel	.LB	1992-01		125/110
Ed White				
Wes Hamilton				
Robert Griffith				
Henry Thomas				
Tommy Hannon	.S	1977-84		117/103
Moe Williams	.RB	1996-00	'02-05	.117/10
Bryant McKinnie				
James White	.DT	1976-83		.116/77
Kirk Lowdermilk				
Todd Steussie				
Jim Hough	.G	1978-86		.111/78
Kevin Williams				
Randy Moss				
Gary Zimmerman				
Alfred Anderson	.RB	1984-91		.108/71
Everett Lindsay				
Ted Brown	.RB	1979-86	,	.103/73
John Turner	.DB	1978-83	'85. '87	.103/70
Randy Holloway				
Jeff Christy	.C	1993-99		.101/92
Hassan Jones				
Harold Morrow	.RB	1996-02		99/2
Ahmad Rashad	.WR	1976-82		98/95
Orlando Thomas				
Robert Smith	.RB	1993-00		98/72
Charles Goodrum				
Cullen Loefller				
Brent McClanahan	.RB	1973-80		95/20
Chuck Foreman	.RB	1973-79		94/84
E.J. Henderson				
Korey Stringer				
Chris Liwienski	.G	1998-05		93/74
Larry Bowie	.G	1962-68		92/8
Lonnie Warwick				

VIKINGS ALL-TIME GAMES STARTED BY ROOKIES

11111100 /1			.,	0
Player	Pos.	Year	Acquired	Starts
Player Gary Zimmerman	T	1986	FA (USFL)	16
Todd Steussie	T	1994	Dìa (19) .	16
Dewayne Washington	CB	1994	D1a (18)	16
Kevin Williams	DE	2003	D1 (9) .	16
Anthony Carter	WR	1985	FA (USFL)	15
Randall McDaniel				
Korey Stringer				
Kenechi Udeze	DE	2004	D1 (20)	15
Phil Loadholt	T	2009	D2 (54) .	15
Mick Tingelhoff	C	1962	FÁ	14
Paul Flatley	WR	1963	D4 (44)	14
Carl Eller	DE	1964	D1 (6)	14
Sammy White	WR	1976	D2 (Š4)	14
Alfred Anderson	RB	1984	D3 (67)	14
Tim Newton	DT	1985	D6 (164)	14
Jackie Wallace	CB	1973	D2 (34)	13
Chris Doleman	LB	1985	D1b (4)	13
Chris Hovan				
Michael Bennett	RB	2001		13
Henry Thomas				
Everett Lindsay	0L	1993	D5 (133)	12
Andrew Jordan	ŤE	1994	D6 (179)	12
Derrick Alexander	DE	1995	D1a (11)	12
Kenny Wright				
Rip Hawkins				
Joe Kapp				
Alan Page	DT	1967	D1c (15)	11
Frank Myers	T	1978	FÁ	11
Orlando Thomas				
Randy Moss	WR	1998	D1 (21)	11
Eric Kelly				
Nick Rogers				
Chuck Foreman	RB	1973	D1 (12)	10
Corey Fuller	CB	1995	D2b (55)	10
Doug Davis				
Ted Brown	RB	1979		9
Brent Boyd				
Nate Burleson				
Erasmus James				
Adrian Peterson	RB	2007		9
Marcus McCauley				

Fran Tarkenton				
Chuck Lamson				
Lee Calland	CB	1963	FÁ	8
Hal Bedsole	TE	1964	D2 (19)	8
Jeff Siemon	LB	1972	D1 (10)	8
Wymon Henderson	CB	1987	FÁ	8
Marcus Johnson	Ť	2005	D2 (49)	8
Ray Poage				
Bryant McKinnie	T	2002	D1 (7)	7
Brian Williams	CB	2002	D4a (105)	7
Nat Dorsey	Ť	2004	D4a (115)	7
Spencer Johnson	DT	2004	FÁ	7
Cedric Griffin	CB	2006	D2a (48)	7
Tyrell Johnson	S	2008	DŹ	7
Percy Harvin	WR	2009	D1 (22)	7
Gordon Smith	TE	1961	FÁ	6
Jim Vellone				
Ed Marinaro				
Matt Blair				
Hassan Jones				
Brad Edwards				
Hunter Goodwin	TE	1996	D4 (97)	6
Jim Kleinsasser				
Tyrone Carter	S	2000	D4b (118)	6
Willie Offord				
Karl Kassulke	S	1963	FÁ	5
Keith Millard	DT	1984		5
Dontarrious Thomas	LB	2004	D2 (48)	5
Brian Robison				

BOLD denotes players currently on the roster

VIKINGS ALL-TIME DRAFTS

- TOMMY MASON (1st overall), RB, Tulane
- RIP HAWKINS (15), LB, North Carolina FRAN TARKENTON (29), QB, Georgia
- CHUCK LAMSON (43), DB, Wyoming
- ED SHAROCKMAN (57), DB, Pittsburgh GERALD BURCH (71), WR, Georgia
- GENALD BUNCH (1), WH, GEOTIJIA ALLEN FERRIE (65), WR, Wagner PAUL LINDQUIST (99), T, New Hampshire DAN SHEEHAN (113), T, Tenn-Chattanooga **DOUG MAYBERRY** (127), RB, Utah JERRY MAYS (141), T, SMU
- 10.
- STEVE STONEBREAKER (155), LB, Detroit 12.
- RAYMOND HAYES (169), RB, Cent. Oklahoma 13.
- KEN PETERSON (183), T, Utah MIKE MERCER (197), K, Arizona State TED KARPOWICZ (211), RB, Detroit
- 15.
- WILLIE JONES (225), RB, Purdue BOB VOIGHT (239), T, Los Angeles State BILL HILL (253), RB, Presbyterian
- 19.
- MIKE McFARLAND (267), QB, Western Illinois

1962 (Drafted 2nd)

- 1. NO CHOICE, traded to New York for George Shaw.
- 2. NO CHOICE, traded, along with 11th rounder, to Cleveland for Jim Prestel, Jim Marshall, Dick Grecni, Jamie Caleb, Billy Gault and Paul Dickson,
- BILL MILLER (30), WR, Miami 4. ROY WINSTON (45), LB, LSU
- NO CHOICE, traded to New York for Mel Triplett, Bob Schnelker, and B. Schmidt. LARRY BOWIE (73), G, Purdue
- NO CHOICE, traded to Philadelphia in Jerry Reichow
- trade PAUL WHITE (101), RB, Buffalo

- MARSHALL SHIRK (114), T, UCLA
 NO CHOICE, traded to Cleveland for Bob Denton.
 NO CHOICE, traded to Cleveland along with 2nd
 - rounder in 1962
- rounder in 1902.

 2. GARY FALLON (157), RB, Syracuse

 13. ROGER VAN CLEEF (170), T, SW Oklahoma

 14. PAT RUSS (185), T, Purdue

 15. LARRY GUILFORD (198), RB, Pacific

 16. CARRY GUILFORD (198), RB, Pacific

 17. Caractelost

- JOHN CONTOULIS (213), T, Connecticut RON STALEY (226), WR, Wisconsin
- JUNIOR HAWTHORNE (241), T, Kentucky TOMMY MINTER (254), RB, Baylor 18
- 20. TERRY CAGAANEN (269), RB, Utah State

1963 (Drafted 3rd)

- JIM DUNAWAY (3), DT, Mississippi State BOBBY BELL (16), LB, Minnesota
- RAY POAGE (31), WR, Texas
- 4. PAUL FLATLEY (44), WR, Northwestern
- GARY KALTENBACH (59), G, Pittsburgh
- NO CHOICE, traded to Cleveland for T. Franckhauser,
- F. Cox, C. Ferguson and E. Linden.
- NO CHOICE, traded to New York for Jim Leo.
- JIM O'MAHONEY (100), LB, Miami
- BOB HOOVER (115), RB, Florida
- 10. TERRY KOSENS (128), RB, Hofstra
- 11. JOHN CAMPBELL (143), LB, Minnesota
- JOHN SKLOPAN (156), RB, Southern Miss.
- DAVE O'BRIEN (171), G, Boston College
- RALPH FERRISI (184), RB, So. Conn. St.
- JOHN MURIO (199), WR, Whitworth REX MIRICH (212), T, Arizona. St.-Flagstaff
- 16
- TOM MUNSEY (227), RB, Concordia
- 18 TOM McINTYRÈ (240), T, St. John's
- 19. FRANK HORVATH (255), RB, Youngstown
- 20. MAILON KENT (268), QB, Auburn

1964 (Drafted 6th)

- CARL ELLER (6), DE, Minnesota HAL BEDSOLE (19), TE, USC GEORGE ROSE (34), DB, Auburn
- (A) NO CHOICE, traded to Chicago for Bill Brown.
 - (B) TOM KEATING (53), T, Michigan, from N.Y. Giants
 - as part of Hugh McElhenny trade.
- JOHN KIRBY (62), LB, Nebraska BOB LACEY (75), WR, North Carolina
- WES BRYANT (90), T, Arkansas
- BILL McWATTERS (103), RB, North Texas St. DARRELL LESTER (118), RB, McNeese
- NO CHOICE, traded to L.A. Rams for Tom Wilson.
- H.O. ESTES (146), G, East Central Okla. WALTER SANDS (159), WR, Texas
- RUSS VOLLMER (174), DB, Memphis St
- TOM MICHEL (187), RB, East Carolina
- MONTE KIFFIN (202), T, Nebraska

- CARLTON OATES (215), DE, Florida A&M
- JERRY McCLURG (230), DE, Colorado CARL ROBINSON (243), DT, Prairie View
- 19. DICK SCHOTT (258), DE, Louisville
- 20. MILT SUNDE (271), G, Minnesota

1965 (Drafted 8th)

- 1. JACK SNOW (8), WR, Notre Dame
- 2. (A) ARCHIE SUTTON (15), T. Illinois, from N.Y. Giants as part of the Hugh McElhenny trade.
- (B) LANCE RENTZEL (23), RB, Oklahoma
- NO CHOICE, traded to Pittsburgh for Bob Ferguson.
- (A) JIM WHALEN (51), WR, Boston Coll. (B) JIM HARRIS (55), DT, Utah State, from Cleveland for Mike Bundra.
- NO CHOICE, traded to Detroit for Tom Hall and Bruce Zellmer.
- JIM GRISHAM (79), RB, Oklahoma NO CHOICE, traded to Detroit for Mike Bundra and
- (A) JOHN HANKINSON (100), QB, Minnesota, from
- San Francisco for Roy Williams.
- (B) JEFF JORDAN (107), DB, Tulsa FRANK McCLENDON (120), DT, Alabama
- JERRY SCHWEIGER (135), T, Superior St.
- JOHN THOMAS (148), WR. USC MIKE TILLEMAN (163), DT, Montana
- 13 DAVE OSBORN (176), RB, North Dakota
- MAX LEETZOW (191), DE, Idaho
- PHIL MORGAN (204), RB, East Tenn. PAUL LABINSKI (219), DT, St. John's
- VERAN SMITH (232), LB, Utah State
- RICHARD KOTITE (247), WR, Wagner
- ELLIS JOHNSON (260), RB, SE Louisiana 20. COSMO IACAVAZZI (275), RB, Princeton

1966 (Drafted 7th)

- 1. JERRY SHAY (7), DT, Purdue 2. JIM LINDSEY (27), RB, Arkansas

- DON HANSEN (42), LB, Illinois RON ACKS (57), DB, Illinois (A) DOUG DAVIS (72), T, Kentucky (B) BOB HALL (76), DB, Brown, from Chicago for
 - Palmer Pyle. (A) WIBER AYLOR (83), T, S.W. Texas St., from N.Y. Giants for Bill Swain.
 - (B) NO CHOICE, traded to Detroit for Mike Bundra and
 - Larry Vargo BOB MEERS (106), WR, Massachusetts NO CHOICE, traded to Baltimore for the rights to
- Larry Kramer RON GREEN (134), WR, North Dakota
- NO CHOICE, traded to Detroit for Gary Lowe.
- STAN QUINTANA (162), DB, New Mexico BOB PETRELLA (181), DB. Tennessee
- LARRY MARTIN (195), T. San Diego St. HOWARD TWILLEY (209), WR. Tulsa
- HUGH WRIGHT (223), RB, Adams State JIM WILLIAMS (237), DB, Arkansas
- MONROE BEARD (256), WR. Virginia Union
- DALE GRECO (270), T. Illinois JESSE STOKES (284), DB, Corpus Christi
- NO CHOICE, traded to Philadelphia for Billy Ray

1967 (Drafted Alternately 8th and 7th)

- 1. (A) CLINTON JONES (2), RB, Michigan State, from NY Giants as part of the Tarkenton trade.
- (B) GENE WASHINGTON (8), WR, Michigan State (C) ALAN PAGE (15), DT, Notre Dame.Choice from
- L.A. Rams for Hal Bedsole, Tommy Mason and 2nd round draft choice in 1967 BOB GRIM (28), WR, Oregon State. Choice from N.Y.
- - NO CHOICE, traded to LA Rams.
- EARL DENNY (61), RB, Missouri ALVIN COLEMAN (87), DB, Tenn. A&I KEN LAST (115), WR, Minnesota
- NO CHOICE, traded to Pittsburgh for Phil King.
- BOBBY BRYANT (167), DB, South Carolina NO CHOICE, traded to Pittsburgh for Dave Tobey. JOHN BEASLEY (197), TE, California, Choice from
- Washington.
- Washington.
 BILL MORRIS (219), G, Holy Cross
 PETE TATMAN (244), RB, Nebraska
 BOB TRYGSTAD (271), DT, Washington St.
 FRED CREMER (296), DT, St. John's
 CHARLES HARDT (223), DB, Tulsa
 JIM HARGROVE (348), LB, Howard Payne
- 13.
- JAMES SHEA (375), DB, E. New Mexico

16. GENE BEARD (400), DB, Virginia Union 17. DICK WAGONER (427), DB, Bowling Green

1968 (Drafted 6th)

- 1. (A) RON YARY (1), T. USC, Choice from N.Y. Giants as part of Tarkenton trade.
- (B) NO CHOICE, traded to New Orleans for Garv
- 2. CHARLIE WEST (33), DB, Texas-El Paso
- (A) NO CHOICE, traded to Pittsburgh for Brady Keys. (B) MIKE McGILL (76), LB. Notre Dame. Choice from
- Dallas for Lance Rentzel.
- MIKE FREEMAN (89), DB, Fresno State NO CHOICE, traded to Washington for Bob
- Breitenstein
- BOB GOODRIDGE (144), WR, Vanderbilt (A) OSCAR REED (167), RB, Colorado State, Choice from Atlanta for Ron VanderKelen.
- (B) LENNY SNOW (171), RB, Georgia Tech
- HÁNK URBANOWICZ (198), DT, Miami
- MIKE DONOHUE (225), TE, San Francisco
- 10. TOM SAKAL (250), DB, Minnesota
- BILL HAAS (279), WR, Omaha 12. HOWIE SMALL (308), C, Rhode Island
- DICK WHERRY (333), WR, Northern St.
 DON EVANS (360), T, Arkansas AM&N JIM HAYNIE (387), QB, West Chester St LARRY KUHARICH (414), DB, Boston Coll.
- (A) BOB LEE (441), QB, Pacific (B) BILL HULL (445), G, Tennessee Tech, Choice from Detroit.

1969 (Drafted 17th)

- NO CHOICE, traded to New Orleans for Gary Cuozzo.
 (A) ED WHITE (39), G, California. Choice from N.Y.

- Giants as a part of Tarkenton trade. (B) VOLLY MURPHY (43), WR, UTEP NO CHOICE, traded to Philadelphia for Phil King. 4. MIKE McCAFFREY (95), LB, California
- (A) JIM BARNES (106), G, Arkansas. Choice from Atlanta for Ron VanderKelen.
- (B) MIKE O'SHEA (112), WR. Utah State, Choice from
- Pittsburgh for Bobby Walden. (C) CORNY DAVIS (121), RB, Kansas St. MARION BATES (148), DB, Tex. Southern
 - NO CHOICE, traded to Washington along with Marlin
- McKeever for Paul Krause. MICREVER TO IT AUI NAUSE.

 8. HARRISON WOOD (199), WR, Washington

 9. TOM FINK (225), G, Minnesota

 10. TOM McCAULEY (253), WR, Wisconsin

 11. BRIAN DOWLING (277), QB, Yale

 20. MCEL EMER (202), B, Minnesota

- 12. NOEL JENKE (303), LB, Minnesota
- JIM MOYLAN (329), DT. Texas Tech 13 TOMMY HEAD (355), C. S.W. Texas St. 14.
 - EUGENE MOSLEY (381), TE, Jackson St. 16 NO CHOICE, traded to Detroit for 17th choice in 1968. 17. WENDELL HOUSLEY (433), DB. Texas A&M

1970 (Drafted 25th)

15

- JOHN WARD (25), T, Oklahoma State BILL CAPPLEMAN (51), QB, Florida St
- CHUCK BURGOON (77), LB, North Park NO CHOICE, traded to New Orleans for Kent Kramer.
- GREG JONES (129), RB, UCLA
- NO CHOICE, traded to Pittsburgh for Tony Jeter.
- HAP FARBER (181), LB, Mississippi MIKE CARROLL (206), G, Missouri
- GEORGE MORROW (233), DE, Mississippi STU VOIGT (260), TE, Wisconsin Godfrey Zaunbrecher (286), C, LSU 10.
- JAMES HOLLAND (311), DB, Jackson St. 12.

BRUCE CERONE (417), WR, Emporia St.

- ROBERT PEARCE (337), DB, S.F. Austin 13. TOM SPINKS (363), WR, Louisiana Tech BENNIE FRANCIS (388), DE, Chadron 15
- 17. BRIAN HEALY (441), DB, Michigan
- 1971 (Drafted 24th) LEO HAYDEN (24), RB, Ohio State
- NO CHOICE, traded to Philadelphia as part of Norm Snead trade.
- EDDIE HACKETT (76), WR, Alcorn A&M VINCE CLEMENTS (102), RB, Connecticut NO CHOICE, Choice traded to Pittsburgh for Kent Nix.

NO CHOICE, traded to Philadelphia for Norm Snead.

- GENE MACK (180), LB, Texas-El Paso JOHN FARLEY (208), DE, J.C. Smith TIM SULLIVAN (232), RB, Iowa
- CHRIS MORRIS (258), G, Indiana 11. MIKE WALKER (284), LB, Tulane
- 2010 VIKINGS 281 TEAM GUIDE

- 12. REGGIE HOLMES (310), DB, Stout State
- 13. BENNY FRY (336), C, Houston 14. JIM GALLAGHER (362), LB, Yale
- 15. JEFF WRIGHT (388), DB, Minnesota 16. GREG EDMONDS (413), WR, Penn State
- 17. KEN DUNCAN (439). P. Tulsa

1972 (Drafted 24th)

- (A) JEFF SIEMON (10), LB, Stanford. Choice from New England for Joe Kapp
- (B) NO CHOICE, traded to NY Giants as a part of Tarkenton trade
- ED MARINARO (50), RB, Cornell
- (A) BART BUETOW (59), T, Minnesota, Choice from Green Bay for the rights to Z. Bratkowski.
- (B) NO CHOICE, traded to Philadelphia as part of the Norm Snead trade.
- NO C HOICE, traded to Denver for Al Denson.
- NO CHOICE, traded to LA Rams for Ted Provost.
- 6. AMOS MARTIN (154), LB, Louisville
- BILL SLATER (181), DE, Western Michigan 8. CALVIN DEMERY (206), WR, Arizona St
- CHARLES GOODRUM (232), G, Florida A&M
- 10. WILLIE ALDRIDGE (258), RB, South Carolina St. WILLIE McKELTON (284), DB, Southern
- 12. BOB BANAUGH (310), DB, Montana St.
- FRANKLIN ROBERTS (336), RB, Alcorn A&M 13
- MARV OWENS (361), RB, San Diego St 15 MIKE SIVERT (388), G, East Tennessee St.
- 16. NEIL GRAFF (414), QB, Wisconsin
- 17. DICK SCHMALZ (440), WR, Auburn

1973 (Drafted Alternately 12th, 13th, 14th)

- 1. CHUCK FOREMAN (12), RB, Miami (A) JACKIE WALLACE (34), DB, Arizona, Choice from
- St. Louis in John Gilliam for Gary Cuozzo trade. (B) NO CHOICE, Traded to NY Giants as a part of
- Tarkenton trade. JIM LASH (65), WR, Northwestern
- (A) MIKE WELLS (80), QB, Illinois, Choice from
- Philadelphia in Bill Cappleman trade. (B) NO CHOICE, traded to Kansas City for Mike
- Fischeid.
- BRENT McCLANAHAN (118), RB, Arizona St.
- (A) DOUG KINGSRITER (139), TE, Minnesota, Choice from New Orleans along with 1974 4th choice for Bob Brown.
- (B) FRED ABBOTT (143), LB, Florida
- JOSH BROWN (168), RB, S.W. Texas St.
- CRAIG DARLING (196), T, Iowa LARRY DIBBLES (221), DE, New Mexico
- (A) RANDY LEE (236), P. Tulane, Choice from Philadelphia for Bill Cody.
- (B) DAVE MASON (246), DB, Nebraska
- GEARY MURDOCK (274), T, Iowa State
- ALAN SPENCER (299), WR, Pittsburg St.
- RON JUST (324), G, Minot State
- EDDIE BISHOP (352), DB, Southern TONY CHANDLER (377), RB, Missouri Valley
- LARRY SMILEY (402), DE, Texas Southern
- 17. DAVE WINFIELD (429), TE, Minnesota

1974 (Drafted 25th)

- 1. (A) FRED McNEILL (17), LB, UCLA, Choice from Atlanta along with Bob Berry for Bob Lee and Lonnie Warwick
- (B) STEVE RILEY (25), T, USC (A) JOHN HOLLAND (29), WR, Tennessee State. Choice from San Diego along with 3rd choice for C. Jones and C. Gersbach.
- (B) MATT BLAIR (51), LB, Iowa State (A) STEVE CRAIG (64), TE, Northwestern. Choice
- from San Diego.
- (B) SCOTT ANDERSON (77), C, Missouri
 (A) MIKE TOWNSEND (86), DB, Notre Dame. Choice from New Orleans as part of Bob Brown trade. (B) NO CHOICE, traded to Cincinnati for Steve Lawson.
- (A) JAMES FERGUSON (120), DB, Stanford, Choice from Denver along with Rod Sherman for Gene
- Washington. (B) NO CHOICE. Choice from Los Angeles for Charles
- Stukes. Choice traded to Philadelphia for Ron Porter. 5. (C) Choice traded to Baltimore for Charles Stukes in
- MARK KELLAR (155), RB, No. Illinois FRED TABRON (181), RB, S.W. Missouri
- BERL SIMMONS (207), K, TCU 8.
- SAM McCULLUM (232), WR, Montana St.
- BARRY REED (259), RB, Peru State
- 11. DAVID BOONE (285), DE, E. Michigan
- 12. RANDY POLTL (311), DB, Stanford
- GARY KELLER (337), DT, Utah

- ALAN DIXON (363), RB, Harding
 KURT WACHTLER (389), DT, St. John's
 JOHN GOEBEL (415), RB, St. Thomas
- 17. EARL GARRETT (441), DB. Boston State

1975 (Drafted 25th)

- MARK MULLANEY (25), DE, Colorado St.
- ART RILEY (52), DT, USC
- NO CHOICE, traded to New Orleans for Andy Maurer (A) HAROLD HENSON (89), RB, Ohio St. Choice from Detroit for Charlie West.
- (B) BRUCE ADAMS (103), WR, Kansas
- ROBERT MILLER (129), RB, Kansas
- BUBBA BROUSSARD (155), LB, Houston HENRY GREENE (181), RB, Southern
- JOE HOLLIMON (207), DB, Arkansas St
- JOHN PASSANANTI (233), G, W. Illinois
- 10. NEIL CLABO (258), P, Tennessee
- IKE SPENCER (285), RB, Utah
- AUTRY BEAMON (311), DB, East Texas St.
- MIKE HURD (336), WR, Michigan State MIKE STRICKLAND (363), RB, E. Michigan
- OLLIE BAKKEN (388), LB, Minnesota
- TOM GOEDJEN (414), K, Iowa State
- ADOLPH BELLIZEARE (441), RB, Penn St.

1976 (Drafted Alternately 25th and 26th)

- 1. JAMES WHITE (25), DT, Oklahoma State SAMMY WHITE (54), WR, Grambling
- WES HAMILTON (85), G, Tulsa LEONARD WILLIS (118), WR, Ohio State
- (A) STEVE WAGNER (133), DB, Wisconsin. Choice from Atlanta for Oscar Reed.
- (B) KEITH BARNETTE (150), RB, Boston Coll. TERRY EGERDAHL (180), WR/DB, Minnesota-Duluth
- LARRY BRUNE (206), DB, Rice
 - NO CHOICE, traded to New England along with 6th
- choice in 1977 for Doug Dumler.
- ISAAC HAGINS (262), WR/RS, Southern BILL SALMON (289), QB, Northern Iowa 10.
- STEVE KRACHER (318), RB, Montana St. 12.
- ROBERT SPARKS (345), DB, San Francisco St. GARY PAULSON (372), DE, Colorado St. 13.
- JEFF STAPLETON (401), T, Purdue
- RON GROCE (428), RB, Macalester 15. RANDY HICKEL (457), DB, Montana St 16.
- DICK LUKOWSKI (484), DT, West Virginia

1977 (Drafted 27th)

- TOMMY KRAMER (27), QB, Rice
- DENNIS SWILLEY (55), G, Texas A&M TOM HANNON (83), S, Michigan State
- NO CHOICE, traded to Seattle along with Bob
- Lurtsema for Ahmad Rashad.
- KEN MOORE (138), TE, Northern Illinois
- NO CHOICE, traded to New England for Doug Dumler.
- NO CHOICE, traded to Cincinnati for Orlando Nelson.
- CLINT STROZIER (222), S, USC 9. SCOTT STUDWELL (250), LB, Illinois
- 10. DAN BEAVER (278), K, Illinois
- KEITH HERTWIG (306), WR, Arizona
- 12 JIM KELLEHER (335), RB, Colorado

1978 (Drafted Alternately 21st, 20th, 24th, 23rd, 22nd)

- 1. RANDY HOLLOWAY (21), DE, Pittsburgh JOHN TURNER (48), CB, Miami
- WHIP WALTON (75), LB, San Diego St. JIM HOUGH (100), C, Utah State
- NO CHOICE, traded to the NY Giants for Bob Tucker.
- NO CHOICE, traded to San Francisco for Nate Allen. NO CHOICE, traded to Philadelphia for Bill Bradley.
- MIKE WOOD (204), K, S.E. Missouri. Choice from
- Seattle for Amos Martin and Autry Beamon. NO CHOICE, traded to NY Jets for Phil Wise in 1977.
- MIKE DEUTSCH (240), P, Colorado St. HUGHIE SHAW (272), RB, Texas A&I
- RON HARRIS (299), RB, Colorado St.
- JEFF MORROW (326), T. Minnesota

1979 (Drafted Alternately 16th and 17th)

- 1. TED BROWN (16), RB, North Carolina St. 2. DAVE HUFFMAN (43), C, Notre Dame
- Forfeited
- STEVE DILS (97), QB, Stanford
 JERRY METER (129), LB, Michigan
 JOE SENSER (152), TE, West Chester St.
 BOB WINKEL (181), DT, Kentucky
- NO CHOICE, traded to Baltimore for Frank Myers.
- BILLY DIGGS (236), WR, Winston-Salem
- 10. NO CHOICE, traded to NY Jets for Phil Wise.
- 11. BRIAN NELSON (291), WR, Texas Tech
- 12. DAVID STEPHENS (317), LB, Kentucky

1980 (Drafted Alternately 9th, 10th, 11th)

- 1. DOUG MARTIN (9), DT. Washington
 - (A) WILLIE TEAL (30), CB, LSU, Choice from San
- Francisco for 2nd and 3rd choice in 1980. (B) NO CHOICE, traded to San Francisco for 2nd
- rounder in 1980.
- (A) NO CHOICE, traded to San Francisco for 2nd
- rounder in 1980
- (B) BRENT BOYD (68), G/C, UCLA, Choice from New Orleans in Steve Riley trade
- DENNIS JOHNSON (92), LB, USC
- 5. (A) DOUG PASCHAL (121), RB, North Carolina
- (B) PAUL JONES (122), RB, California, from New Orleans in Steve Riley trade
- RAY YAKAVONIS (148), DE, East Stroudsburg St. HENRY JOHNSON (174), LB, Georgia Tech NO CHOICE, traded along with Carl Eller to Seattle for
 - Steve Niehaus.
- DENNIS MOSLEY (232), RB/WR, Iowa 10. KEN BROWN (258), WR/RS, Nebraska
- 11. SAM HARRELL (288), RB, East Carolina 12. THOMAS LANE (315), S. Florida A&M

1981 (Drafted Alternately 18th, 17th, 16th)

- NO CHOICE, traded to Baltimore for two 2nd and a 5th round choice in 1981
- (A) MARDYE McDOLE (39), WR, Mississippi, Choice from Baltimore for 1st choice in 1981.
- (B) ROBIN SENDLEIN (45), LB, Texas (C) JARVIS REDWINE (52), RB, Nebraska. Choice
- from Baltimore. NO CHOICE, to New Orleans in Steve Riley trade.
- TIM IRWIN (74), T, Tennessee, Choice from New England for Chuck Foreman.
- JOHN SWAIN (101), DB, Miami (Fla.) WENDELL RAY (123), DE, Missouri. Choice from Baltimore
- NO CHOICE, traded to New Orleans in Steve Riley trade
- NO CHOICE, traded to Miami for Jim Langer.
- DON SHAVER (184), RB, Kutztown St. WADE WILSON (210), QB/P, East Texas St.
- NO CHOICE, traded to Seattle for Nick Bebout.
- JAMES MURPHY (266), WR, Utah State 11. WILLIAM STEPHANOS (293), T, Boston Coll. 12. BRIAN WILLIAMS (320), TE, Southern

1982 (Drafted Alternately 7th, 11th, 10th, 9th, 8th, 7th)

- DARRIN NELSON (7), RB, Stanford TERRY TAUSCH (39), T, Texas
- NO CHOICE, traded to New Orleans for Tony
- Galbreath. JIM FAHNHORST (92), LB, Minnesota
- NO CHOICE, traded to Miami for Langer.
- GREG STORR (147), LB, Boston College
- STEVE JORDAN (179), TE, Brown KIRK HARMON (206), LB, Pacific
- BRYAN HOWARD (233), S, Tennessee St,
- 10. GERALD LUCEAR (260), WR, Temple 11. CURTIS ROUSE (286), G, Chattanooga

12. HOBSON MILNER (318), RB, Cincinnati

- 1983 (Drafted Alternately 19th, 18th, 17th, 16th, 15th) JOEY BROWNER (19), DB, USC
- NO CHOICE, traded to Philadelphia for Charlie
- WALKER LEE ASHLEY (73), LB, Penn St
- MARK RUSH (100), RB, Miami (Fla.)
- MARK STEWART (127), LB, Washington
- MIKE JONES (159), WR, Tennessee St. CARL LEE (186), DB, Marshall
- NORRIS BROWN (213), TE, Georgia
- ROD ACHTER (239), WR, Toledo (A) MELVIN BROWN (255), DB, Mississippi, Choice
- from L.A. Rams for Ron Yary. (B) WALTER TATE (266), C, Tennessee St. BRIAN BUTCHER (298), G. Clemson
- 12. MAURICE TURNER (325), RB, Utah St
- 1984 (Drafted Alternately 13th, 12th, 11th, 15th, 14th)
- 1. KEITH MILLARD (13), DE, Washington St. NO CHOICE, traded to Houston for Archie Manning.
- 3. ALFRED ANDERSON (67), RB, Baylor NO CHOICE, traded to Houston for Dave Casper. NO CHOICE, traded to LA Raiders for 5th, 7th, and
- ALLEN RICE (140), RB, Baylor, Choice from L.A. Rams
- DWIGHT COLLINS (154), WR, Pittsburgh

11th choices in 1984

- (A) JOHN HAINES (180), DT, Texas (B) LOYD LEWIS (196), G, Texas A & I, Choice from
 - A Raiders

- 8. PAUL SVERCHECK (208), DT, Cal Poly-SLO
- KEITH KIDD (235), WR, Arkansas
 JAMES SPENCER (268), LB, Oklahoma St.
- (A) EDGAR PICKETT (295), LB. Clemson (B) LAWRENCE THOMPSON (308), WR, Miami (Fla.), Choice from I A Raiders
- 12. MIKE A. JONES (321), RB, No. Carolina A&T

1985 (Drafted Alternately 2nd, 3rd)

- (A) NO CHOICE, traded to Atlanta for 1st and 3rd choice in 1985
- (B) CHRIS DOLEMAN (4), LB, Pittsburgh. Choice
- ISSIAC HOLT (30), CB, Alcorn St.
- (A) KIRK LOWDERMILK (59), C, Ohio St.
- (B) TIM MEAMBER (60), LB, Washington. Choice from Atlanta
- (C) TIM LONG (66), T, Memphis State,
- Choice from San Diego for John Turner.
- (A) GEORGE "Buster" RHYMES (85), WR, Oklahoma (B) KYLE MORRELL (106), S, BYU, Choice from LA Rams for Steve Dils.
- 5. MARK MacDONALD (115), G, Boston Coll.
- (A) STEVE BONO (142), QB, UCLA
 (B) TIM NEWTON (164), NT, Florida. Choice from L.A. Raiders for Brad Van Pelt.
- NO CHOICE, traded to Green Bay for Jan Stenerud.
- NIKITA BLAIR (198), LB, Texas El Paso
- JAIME COVINGTON (227), RB, Syracuse 10 JUAN JOHNSON (254), WR, Langston
- TIM WILLIAMS (283), DB, North Carolina A&T
- 12. BYRON JONES (310), DT, Tulsa

1986 (Drafted Alternately 9th, 8th, 7th, 11th, 10th)

- (A) GERALD ROBINSON (14), DE, Auburn. Choice from San Diego. (B) NO CHOICE, traded to San Diego for San Diego's
- 1st and 3rd choice in 1986. (A) NO CHOICE, traded to N.Y. Giants for Gary
- 7immerman (B) NO CHOICE, traded to Miami for Anthony Carter.
- (C) Choice from L.A. Raiders for Brad Van Pelt trade to NY Giants for Gary Zimmerman.
- NO CHOICE, traded to San Diego.
- JOE PHILLIPS (93), DT, SMU
- HASSAN JONES (120), WR, Florida St.
- THOMAS ROOKS (147), RB, Illinois CARL HILTON (179), TE, Houston
- GARY SCHIPPANG (206), T, West Chester St.
- MIKE SLATON (232), DB, South Dakota
- JOE CORMIER (259), TE/WR, USC JOHN ARMSTRONG (286), WR, Richmond
- JESSE SOLOMON (318), LB, Florida St.

1987 (Drafted 16th)

- (A) D.J. DOZIER (14), RB, Penn State. Choice from Miami for 1st and 5th choices in 1987. (B) NO CHOICE, traded to Miami.
- RAY BERRY (44), LB, Baylor
- 3. HENRY THOMAS (72), NT, LSU
- REGGIE RUTLAND (100), S, Georgia Tech 5 NO CHOICE, traded to Miami.
- 6. GREG RICHARDSON (156), WR/KR, Alabama
- NO CHOICE, traded to Seattle for John Harris.
- RICK FENNEY (211), RB, Washington LEONARD JONES (239), S, Texas Tech q
- ROBERT RILEY (267), T Indiana 10
- 11 BRENT PEASE (295), QB, Montana
- 12. KEITH WILLIAMS (323), DT, Florida

1988 (Drafted Alternately 19th, 15th, 16th, 17th, 18th) RANDALL McDANIEL (19), G, Arizona St.

- (A) NO CHOICE, to Denver for Denver's 2nd, 4th, and
- 6th choices in 1988. 2. (B) BRAD EDWARDS (54), S. South Carolina, Choice
- from Denver. AL NOGA (71), DT, Hawaii
- (A) NO CHOICE, to New England along with 11th choice in Rich Gannon trade.
- (B) TODD KALIS (108), G. Arizona State, Choice from Denver.
- 5. DARRELL FULLINGTON (124), S, Miami
- (A) NO CHOICE, traded to Miami for Greg Koch.
- (B) DERRICK WHITE (164), CB, Oklahoma. Choice 6 from Denver
- BRAD BECKMAN (183), TE, Neb.-Omaha
- JOE CAIN (210), LB, Oregon Tech
- PAUL McGOWAN (237), LB, Florida State 10. BRIAN HABIB (264), DT, Washington
- NORMAN FLOYD (296), S, South Carolina. Choice
- from New England for 9th rounder in 1989.
- 11. NO CHOICE, traded to New England in

- Rich Gannon trade
- 12. NO CHOICE, traded to NY Giants.

1989 (Drafted 24th)

- NO CHOICE, traded to Pittsburgh for Mike Merriweather.
- DAVID BRAXTON (52), LB, Wake Forest
- JOHN HUNTER (80), T, BYU
- DARRYL INGRAM (108), TE, California Exercised in 1988 Supplemental Draft for Ryan
- Bethea, WR, South Carolina.
- JEFF MICKEL (163), T, E. Washington BENJI ROLAND (191), NT, Auburn
- ALEX STEWART (219), DE, Cal. State-Fullerton
- NO CHOICE, traded to New England for 11th choice in
- 10 NO CHOICE, traded to Miami for Greg Koch. BRAD BAXTER (303), RB, Alabama State
- (A) SHAWN WOODSON (331), LB, James Madison (B) EVERETT ROSS (335), WR/KR, Ohio State, Choice
 - from LA Raiders for 11th choice in 1990.

1990 (Drafted Alternately 23rd, 22nd, 21st)

- NO CHOICE, traded to Dallas in Herschel Walker trade.

 NO CHOICE, traded to Dallas in Herschel Walker trade.
 - (A) MIKE JONES (54), TE, Texas A&M, Choice from Dallas in Herschel Walker trade
 - (B) MARION HOBBY (74), DE, Tennessee
 - ALONZO HAMPTON (104), CB, Pittsburgh
 (A) REGGIE THORNTON (116), WR, Bowling Green,
- Choice from San Diego through Dallas in Herschel Walker trade (B) CEDRIC SMITH (131), RB Florida
- NO CHOICE, traded to Dallas in Herschel Walker trade.
 - JOHN LEVELIS (188), LB, C.W. Post
- CRAIG SCHLICHTING (214), DE, Wyoming TERRY ALLEN (241), RB, Clemson
- (A) PAT NEWMAN (249), WR, Utah St., Choice from
- Dallas in Herschel Walker trade.
- (B) DONALD SMITH (271), CB, Liberty NO CHOICE, traded to LA Raiders for 12th choice in 1989.
- 12. RON GOETZ (324), LB, Minnesota

1991 (Drafted Alternately 12th, 11th, 10th, 9th, 8th, 7th)

- NO CHOICE, traded to Dallas in Herschel Walker trade NO CHOICE, traded to Dallas in Herschel Walker trade.
- (A) CARLOS JENKINS (65), LB, Michigan St.
- (B) JAKE REED (68), WR, Grambling, Choice from
- Dallas in Herschel Walker trade.
- RANDY BALDWIN (92), RB, Mississippi CHRIS THOME (119), C/G, Minnesota NO CHOICE, traded to L.A. Raiders.
- TODD SCOTT (163), S, SW Louisiana, Choice from LA Raiders
- (A) SCOTT REAGAN (179), DT, Humboldt (B) TRIPP WELBORNE (180), S, Michigan. Choice
- from LA Raiders
- REGGIE JOHNSON (206), DE, Arizona
- GERALD HUDSON (232), RB, Oklahoma St.
- BRADY PIERCE (259), T, Wisconsin
- 11. IVAN CAESAR (286), LB, Boston College 12. DARREN HUGHES (313), WR, Carson-Newman

1992 (Drafted Alternately 13th, 12th, 15th, 14th,) NO CHOICE, to Dallas in Herschel Walker trade.

- ROBERT HARRIS (39), DE, Southern. Choice from
- Seattle in Keith Millard trade. NO CHOICE, to Dallas in Herschel Walker trade.
- NO CHOICE, to Dallas in Herschel Walker trade.
- ROY BARKER (98), DT, North Carolina
- ED McDANIEL (125), LB, Clemson MIKE GADDIS (152), RB, Oklahoma
- DAVID WILSON (183), S, California
- LUKE FISHER (210), TE, East Carolina (A) BRAD JOHNSON (227), QB, Florida St., Choice
- from Tampa Bay in Jimmy Williams trade (B) RONNIE WEST (237), WR, Pittsburg St
- BRAD CULPEPPER (264), DT, Florida
- CHARLES EVANS (295), RB, Clark
- 12. JOE RANDOLPH (322), WR, Elon

1993 (Drafted Alternately 21st, 24th, 23rd, 22nd, 21st,

1. ROBERT SMITH (21), RB, Ohio St.

20th)

- QADRY ISMAIL (52), WR, Syracuse
 (A) JOHN GERAK (57), G, Penn St., Choice from Seattle in Keith Millard trade.
- (B) GILBERT BROWN (79), DT, Kansas
- ASHLEY SHEPPARD (106), LB, Clemson EVERETT LINDSAY (133), T, Mississippi NO CHOICE, traded to Washington for George Hinkle

- and .loe .lohnson 7. GINO TORRETTA (192), QB. Miami
- 8. NO CHOICE, traded to San Francisco for Keith Henderson

1994 (Drafted Alternately 19th, 18th, 17th, 16th, 20th)

- (A) DEWAYNE WASHINGTON (18), CB, North Carolina St. Choice from Denver in Gary Zimmerman trade.
- (B) TODD STEUSSIE (19), T, California
- 2. (A) DAVID PALMER (40), WR/RB, Alabama. Choice
- from Atlanta in Chris Doleman trade. (B) NO CHOICE. Compensation choice to Atlanta in
- Chris Doleman trade. (C) NO CHOICE. To LA Raiders for 2nd and 4th
- choices in 1994 (D) FERNANDO SMITH (55), DE, Jackson St, Choice from L.A. Raiders in exchange of draft picks. NO CHOICE. To Pittsburgh in Adrian Cooper trade.
- (A) NO CHOICE. To Houston in Warren Moon (B) MIKE WELLS (125), DT. Iowa, Choice from LA
- Raiders in exchange of draft picks. (A) SHELLY HAMMONDS (134), CB, Penn State.
- Choice from Washington in Rich Gannon trade. (B) NO CHOICE. To Kansas City in Barry Word trade. (A) ANDREW JORDAN (179), TE, Western Carolina.
- Choice from Denver in Gary Zimmerman trade. (B) NO CHOICE. To Pittsburgh in Adrian Cooper trade.
- 7. PETE BERCICH (211), LB, Notre Dame

1995 (Drafted Alternately 24th, 23rd, 25th)

- 1. (A) DERRICK ALEXANDER (11), DE, Florida State. Choice from Denver through Atlanta in Chris Doleman trade
- (A) ORLANDO THOMAS (42), S, SW Louisiana.
- (B) COREY FULLER (55), CB, Florida State NO CHOICE. To Houston in Warren Moon trade.
 - Denver for 4th and 6th choices in 1995. (B) NO CHOICE, traded to Denver.
- (A) NO CHOICE, traded to Denver. (B) JOHN SOLOMON (196), LB, Sam Houston State.
- (A) JOSE WHITE (232), DT, Howard

(B) JASON FISK (243), DT, Stanford. Compensatory

- JAMES MANLEY (45), DT, Vanderbilt
- Choice from Arizona in exchange of draft picks. (B) NO CHOICE. Traded to Arizona in exchange of
- (A) SEAN BOYD (137), S, North Carolina. Choice from
- (B) NO CHOICE. Traded to Arizona in exchange of
- draft nicks. NO CHOICE. Traded to NY Giants in Vencie Glenn
- JON MERRILL (223), OL, Duke.

1997 (Drafted Alternately 20th, 19th, 18th, 17th, 21st)

- DWAYNE RUDD (20), LB, Alabama
- TORRIAN GRAY (49), S, Virginia Tech
- ANTONIO BANKS (113), CB, Virginia Tech
- TONY WILLIAMS (151), DT, Memphis ROBERT TATE (183), WR, Cincinnati
- (B) MATTHEW HATCHETTE (235), WR, Langston. Compensatory Selection.

1998 (Drafted Alternately 21st, 20th, 19th, 18th, 21st)

- 1. RANDY MOSS (21), WR, Marshall
- 3. RAMOS McDONALD (80), DB, New Mexico KIVUUSAMA MAYS (110), LB, North Carolina
- (A) CHESTER BURNETT (208), LB, Arizona

- (B) KOREY STRINGER (24), T, Ohio State
- Choice from Denver in Gary Zimmerman trade.
 - (A) CHAD MAY (121), QB, Kansas St. Choice from
- JAMES STEWART (157), RB, Miami
- Choice from NY Giants in Vencie Glenn trade.

1996 (Drafted Alternately 16th, 15th, 14th, 17th)

- 1. DUANE CLEMONS (16), LB, California
- MOE WILLIAMS (75), RB, Kentucky (A) HUNTER GOODWIN (97), TE, Texas A&M.
 - draft nicks.
 - NY Giants in Vencie Glenn trade.
- 3. STALIN COLINET (78), DE, Boston College
 - (A) ARTIE ULMER (220), LB, Valdosta St.

- 2. KAILEE WONG (51), LB, Stanford
- KERRY COOKS (144), SS, Iowa MATT BIRK (173), OT, Harvard
- (B) TONY DARDEN (225), CB, Texas Tech. Compensatory Selection.

1999 (Drafted 29th)

- (A) DAUNTE CULPEPPER (11), QB, Central Florida. Choice from Washington in Brad Johnson trade.
- (B) DIMITRIUS UNDERWOOD (29), DE, Michigan St (A) JIM KLEINSASSER (44), TE. North Dakota, Choice
- from Pittsburgh in exchange of draft picks. (B) NO CHOICE. Traded to Pittsburgh in exchange of draft picks
- (A) NO CHOICE. Traded to Pittsburgh in exchange of
- draft picks. (B) NO CHOICE. Traded to New England for Jimmy
- Hitchcock in 1998.
- (A) KENNY WRIGHT (120), DB. Northwestern St. Choice from Miami for Hunter Goodwin.
- (B) JAY HUMPHREY (125), T, Texas
- (A) NO CHOICE, Traded to Pittsburgh.
- (B) CHRIS JONES (169), LB, Clemson. Compensatory Selection.
- (A) TALANCE SAWYER (185), DL, UNLV. Choice from Tampa Bay through Baltimore for Everett
- 6. (B) ANTICO DALTON (199), LB, Hampton 7. NOEL SCARLETT (236), DL, Langston

2000 (Drafted 26th)

- 1. CHRIS HOVAN (26), DT, Boston College (A) FRED ROBBINS (55), DT, Wake Forest. Choice
- from Washington in Brad Johnson trade.
- (B) MICHAEL BOIREAU (56), DE, Miami (Fla.)
 DOUG CHAPMAN (88). RB. Marshall
- (A) ANTONIO WILSON (106), LB, Texas A&M-Commerce. Choice from Baltimore for Everett Lindsay
- (B) TYRONE CARTER (118), DB, Minnesota (A) NO CHOICE. Traded to Washington in Brad
- Johnson trade
- (B) TROY WALTERS (165), WR, Stanford NO CHOICE. Traded to Baltimore for Everett Lindsay.
- (A) NO CHOICE. Traded to Cleveland with Stalin Colinet for Jerry Ball in 1999. Compensatory Selection.
- (B) MIKE MALANO (240), C, San Diego St. Compensatory Selection.
- (C) GILES COLE (244), TE, Texas A&M-Kingsville. Compensatory Selection.
- 7. (D) LEWIS KELLY (248), OL, South Carolina St. Compensatory Selection.

2001 (Drafted 27th)

- 1. MICHAEL BENNETT (27), RB, Wisconsin
- WILLIE HOWARD (57), DT, Stanford
- 3. (A) ERIC KELLY (69), CB, Kentucky. Choice from New England in exchange of draft picks.
- (B) NO CHOICE. Traded to New England in exchange of draft picks
- (A) NO CHOICE. Traded to New England in exchange of draft picks.
- (B) SHAWN WORTHEN (130), DT, TCU.
- (C) CEDRIC JAMES (131), WR, TCU. 5. PATRICK CHUKWURAH (157), LB, Wyoming
- CAREY SCOTT (189), CB, Kentucky State
- 7. BRIAN CRAWFORD (225), T, Western Oregon

2002 (Drafted 7th)

- BRYANT McKINNIE (7), T, Miami (Fla.)
 RAONALL SMITH (38), LB, Washington St.
- 3. WILLIE OFFORD (70), DB, South Carolina
- (A) BRIAN WILLIAMS (105), DB, North Carolina State
- (B) ED TA'AMU (132), G, Utah NO CHOICE Traded to Cleveland for Travis Prentice
- and Spergon Wynn.
- 6. NICK ROĞERS (177), LB, Georgia Tech
- 7. CHAD BEASLEY (218), DT, Virginia Tech

2003 (Drafted 7th)

- 1. KEVIN WILLIAMS (9), DT. Oklahoma State
- 2. E.J. HENDERSON (40), LB, Maryland
- 3. NATE BURLESON (71), WR, Nevada-Reno
- 4. ONTERRIO SMITH (105), RB, Oregon
- NO CHOICE, Traded to Cleveland for Everett Lindsay and Stalin Colinet
- (A) EDDIE JOHNSON (180), P. Idaho State
- (B) MICHAEL NATTIEL (190), LB, Florida. Choice 6 from New Orleans for Todd Bouman.
- 7. KEENAN HOWRY (221), WR, Oregon

2004 (Drafted 19th)

- (A) NO CHOICE. Traded to Miami in exchange of draft nicks.
- 1. (B) KENECHI UDEZE (20), DE, USC. Choice from Miami in exchange of draft picks.
- (A) DONTARRIOUS THOMAS (48), LB, Auburn. Choice from New Orleans
- 2. (B) NO CHOICE. Traded to New Orleans for 2a

- 3 (A) NO CHOICE To Baltimore for 2a
- 3. DARRION SCOTT (88), DE, Ohio State. Choice
- obtained from Baltimore. 4. (A) NAT DORSEY(115), T. Georgia Tech
- 4. (B) MEWELDE MOORE (119), RB, Tulane. Choice
- obtained from Miami in exchange of draft picks. 5. ROD DAVIS (155), LB, Southern Mississippi. Choice obtained from Baltimore
- 6. DEANDRE' EILAND (184), DB, South Carolina
- 7. JEFF DUGAN (220), TE, Maryland

2005 (Drafted 18th)

- (A) TROY WILLIAMSON (7), WR, South Carolina. Choice from Oakland in Randy Moss trade.
- (B) ERASMUS JAMES (18), DE, Wisconsin MARCUS JOHNSON (49), G, Mississippi
- DUSTIN FOX (80), S, Ohio State
- (A) CIATRICK FASON (112), RB, Florida. Choice from Washingon in exchange of picks.
- (B) NO CHOICE. To Washington for 4a. NO CHOICE. Traded to Washington in exchange of
 - draft picks.
- C.J. MOSLEY (191), DT, Missouri
- (A) ADRIAN WARD (219), CB, Texas-El Paso. Choice from Oakland in Randy Moss trade
- 7. (B) NO CHOICE. Traded to NY Jets in Sam Cowart

2006 (Drafted 17th)

- 1. CHAD GREENWAY (17), LB, lowa
- (A) CEDRIC GRIFFIN (48), CB, Texas
- (B) RYAN COOK (51), C, New Mexico. Choice from Miami in Daunte Culpepper trade.
- 2. (C) TARVARIS JACKSON (64), QB, Alabama State. Choice from Pittsburgh in exchange of picks.
- (A) NO CHOICE. Compensatory selection traded to Pittsburgh in exchange of picks.
- (B) NO CHOICE. Traded to Pittsburgh in exchange of nicks.
- (A) Traded to Philadelphia for 4b and G Artis Hicks.
- (B) RAY EDWARDS (127), DE, Purdue. Choice from
- Philadelphia in exchange of draft picks. GREG BLUE (149), S, Georgia
- NO CHOICE. Traded to Philadelphia for Artis Hicks. NO CHOICE. Traded to San Diego for G Toniu Fonoti.

2007 (Drafted 7th)

- 1. ADRIAN PETERSON (7), RB, Oklahoma
- (A) NO CHOICE. Pick to Atlanta for 2b and Denver Broncos 4d
- (B) SIDNEY RICE (44), WR, South Carolina. Choice from Atlanta in exchange of draft picks.
- MARCUS McCAULEY (72), CB, Fresno State (A) BRIAN ROBISON (102), DE, Texas. Choice from
- Tampa Bay in exchange of draft picks. (B) NO CHOICE. Traded to Tampa Bay for 4a.
- (C) NO CHOICE. Pick from Denver traded back to
- Denver for 3 choices in 2008. AUNDRAE ALLISON (146), WR, East Carolina.
- (A) RUFUS ALEXANDER (176), LB, Oklahoma. Choice
- from Denver in exchange of draft picks (B) NO CHOICE. Traded to Tampa Bay for 4a.
- (A) TYLER THIGPEN (217), QB, Coastal Carolina. (B) CHANDLER WILLIAMS (233), WR, Florida
- International. Choice from Denver in exchange of picks.

2008 (Drafted 17th)

- NO CHOICE. Traded to Kansas City for DE Jared Allen.
- (A) TYRELL JOHNSON (43), S, Arkansas State. Choice from Carolina in exchange of draft picks.
- (B) NO CHOICE. Traded to Philadelphia for 2a, 5c. 3. (A) NO CHOICE. Traded to Kansas City for DE Jared
- (B) NO CHOICE. Traded to Kansas City for DE Jared
- 4. NO CHOICE, Traded to Philadelphia in exchange of
- (A) JOHN DAVID BOOTY (137), QB, USC, Choice from Green Bay in exchange of draft picks.
- (B) NO CHOICE. Traded to Green Bay for 5a (C) LETROY GUION (152), DT, Florida State. Choice
- from Philadelphia in exchange of draft picks.
- (A) NO CHOICE. Traded to Kansas City for Jared Allen and 6h (B) JOHN SULLIVAN (187), C, Notre Dame. Choice
- from Kansas City in exchange of draft picks (C) JAYMAR JOHNSON (193), WR, Jackson State.
- hoice from Jacksonville in Troy Williamson trade. (A) Pick from St. Louis traded to Green Bay in
- exchange of draft picks. (B) NO CHOICE. Traded to N.Y. Jets in Brooks Bollinger trade.

2009 (Drafted 22nd)

- PERCY HARVIN (22), WR. Florida
- PHIL LOADHOLT (54), T. Oklahoma
 - ASHER ALLEN (86), CB. Georgia
- NO CHOICE, Traded to Houston for QB Sage Rosenfels.
- (A) JASPER BRINKLEY (150), LB, South Carolina. Choice from Washington.
- (B) NO CHOICE. Traded to Washington for 5a.
- NO CHOICE. Pick from Washington traded to Philadelphia for Kelly Holcomb.
- (A) Choice from Washington for Erasmus James traded back for 5a.
- 7. (B) JAMARCA SANFORD (231), S, Mississippi

2010 (Drafted 30th)

- 1. NO CHOICE. Traded to Detroit in exchange of draft nicks
- (A) CHRIS COOK (34), CB, Virginia. Choice from Detroit in exchange of picks
- (B) TOBY GERHART (51), RB, Stanford. Choice from Houston in exchange of picks.
- NO CHOICE. Traded to Houston for 2B
- (A) EVERSON GRIFFEN (100), DE, USC. Choice from Detroit in exchange of picks
- (B) NO CHOICE. Traded to Detroit in exchange of draft nicks.
- (A) CHRIS DeGEARE (161), T, Wake Forest
- (B) NATE TRIPLETT (167), LB, Minnesota. Compensatory Selection
- JOE WEBB (199), QB, UAB.
- (A) MICKEY SHULER (214), TE, Penn State. Choice from Cleveland through Detroit trade for draft picks.
- (B) RYAN D'IMPERIO (237). LB. Rutgers

BOLD denotes players who made the Vikings active roster at some point in their career.



33

JOHN RANDLE

PRO FOOTBALL HALL OF FAME ENSHRINEES

Defensive Tackle...6' 1" 283 lbs...Texas A&I...14 seasons: Minnesota Vikings (1990-2000), Seattle Seahawks (2001-03)...Started 6-straight Pro Bowls for the NFC (1993-98) and went to the Pro Bowl with
the Seahawks in 2001...Named to NFL Team of the Decade for the 1990s...Led or tied for the team lead 9
times in his 11 Vikings seasons and had 10+ sacks in 8 straight seasons from 1993-2000...Started 150 of
the 176 games he played for the Vikings...Leads all DTs in NFL history with 137.5 career sacks...His 114.0
sacks ranks 3rd in Vikings history and most by DT...Signed with Vikings as an undrafted rookie free agent
in 1990...Inducted into College Football Hall of Fame for his Texas A&I career...Born December 12, 1967, in
Hearne, TX...Inducted into the Vikings Ring of Honor on November 30, 2008...Will be inducted into the Pro
Football Hall of Fame on August 7, 2010...Presented by John Teerlinck...Other induction class members:
Russ Grimm, Rickey Jackson, Dick LeBeau, Floyd Little, Jerry Rice and Emmitt Smitt.

RANDALL McDANIEL

Guard..6' 3" 287 lbs...Arizona State...14 seasons: Minnesota Vikings (1988-99), Tampa Bay Buccaneers (2000-01)...Started 12 consecutive Pro Bowls (1989-2000), setting an NFL record...Started 202 consecutive games in his career...Blocked for five 1,000-yard rushers in his career and four 3,000-yard passers... Earned spot on Pro Football Hall of Fame's Team of the Decade for the 1990s...His 190 games played as a Viking is tied for 7th in team history with offensive tackle Grady Alderman...Selected with the 19th overall pick in the 1988 NFL Draft...Born December 19, 1964, in Phoenix, AZ...Inducted into the Vikings Ring of Honor on December 17, 2006...Inducted in August 8, 2009...Presented by O.K. Fulton..Other induction class members: Bob Hayes, Bruce Smith, Derrick Thomas, Ralph Wilson Jr. and Rod Woodson.





GARY ZIMMERMAN

Tackle. .6° C" 294 lbs...Oregon...14 seasons: LA Express (1984-85), Minnesota Vikings (1986-92), Denver Broncos (1993-97)...Played and started 108 games for the Vikings...Played in 184 career NF2 ames... Named All-Pro 8 times, including 3 with Minnesota in 1988, '89 and '92...Selected to 7 Pro Bowls, including 1987-89, '92 with the Vikings...Originally selected in the 1st round of the 1984 Supplemental Draft by NY Giants and in 1984 USFL Draft by LA Express where he spent 1984 and '85 seasons...Vikings acquired his rights via trade with NY Giants in 1986...Helped Vikings to 1987 NFC Championship game...Traded to Denver in 1993 preseason...Won Super Bowl XXXII with Denver...Named to NFL All-Decade teams for 1980s and 1990s...Born December 13, 1961, in Fullerton, CA...Inducted August 2, 2008...Presented by Pat Bowlen...Other induction class members: Fred Dean, Darrell Green, Art Monk, Emmitt Thomas, Andre Tippett.

CARL ELLER

Defensive End...6' 5" 250 lbs...Minnesota...16 seasons: Minnesota Vikings (1964-1978), Seattle Seahawks (1979)...Played in 209 and started 201 games as a Viking, joining Jim Marshall and Mick Tingel
hoff as the only players in team history to start 200+ games...Played in 225 career NFL games...Named
All-Pro 5 times, including 4 straight from 1968-71 ...Played in 6 Pro Bowls, 1968-71, 73-74... Started at
left defensive end in four Super Bowls (IV, VIII, IX, XI)...Vikings won the NFC Central in 10 of his final 11
seasons with the team... Vikings career record holder with 130.0 sacks...Holds team record with a sack
in 8 straight games and is the only Viking to post 15+ sacks in a season multiple times...Selected with
the 6th overall pick in the NFL Draft in 1964...Born February 25, 1942, in Winston-Salem, NC...Inducted
August 8, 2004...Presented by Regis Eller ...Other induction class members: Bob Brown, John Elway,
Barry Sanders.





RON YARY

Tackle...6' 5" 255 lbs...Southern California...15 seasons: Minnesota Vikings (1968-1981), Los Angeles Rams (1982)...Drafted by Minnesota with the 1st overall pick in 1968...Took over the Vikings right tack pot midway through the 1969 season and was a fixture there for the rest of his career...Was named All-Pro 6 consecutive times...Was All-NFC 8 straight seasons...Played in 7 Pro Bowls...Started at right tackle in Super Bowls IV, VII, IX, XI...Missed only 2 games in his career with injuries due to a broken ankle in 1980 but came back to play with the injury for the rest of the season...His blend of size, speed and strength was unique at the time and ushered in a new era of offensive line play...Born July 16, 1946, in Chicago, IL...Inducted into the Hall of Fame August 4, 2001....Presented by John Michels...Other induction class members: Nick Buoniconti, Marv Levy, Mike Munchak, Jackie Slater, Lynn Swann, Jack Youngblood.



PAUL KRAUSE

Safety...6' 3" 200 lbs...lova...16 seasons: Washington Redskins (1964-1967) and Minnesota Vikings (1968-1979)...Second-round pick by Washington Redskins, 1964...Led NFL in interceptions with 12 as a rookie and was named 1st-team All Pro...In his 1st season as a Viking he interceptions passes in 6 consecutive games...Still the all-time NFL leader in interceptions with 81...Also ranks 3rd all-time with 1,185 career yards on interception returns...His 10 interceptions in 1975 remains a club record...Played in 8 Pro Bowls...Started at safety in 4 Super Bowls (IV, VIII, IX, XI)...Voted All-NFL 4 times and IN-NFC 5 times...Born February 19, 1942, in Flint, MI...Inducted into the Pro Football Hall of Fame August 1, 1998.... Presented by Jerry Burns...Other induction class members: Tommy McDonald, Anthony Munoz, Mike Sinoletary. Dwight Stephenson.

BUD GRANT

Head Coach...Minnesota...18 seasons: Minnesota Vikings (1967-1983, 1985)...NFL regular season coaching record 158-96-5...Had 10-12 mark in postseason play...Led Vikings to 11 NFC/NFL divisional championships, claiming titles in 1968-71, 1973-78, 1980...Led team to 1969 NFL title...National Football Conference Champions 1973, 1974, 1976...His Vikings teams played in Super Bowls IV, VIII, IX, XI...First person to be elected to both the Pro Football Hall of Fame and the Canadian Football League Hall of Fame (May 13, 1983)...In 28 seasons as a head coach, won a total of 290 football games...1969 NFL Coach of the Year...Came to the Vikings after a 10-year tenure (102-56-2) with the Winnipeg Blue Bombers in the Canadian Football League...Led Blue Bombers to 6 Western Conference championships...Grant brought the Bombers to 6 Grey Cups, winning the CFL Championship 4 times 1958, 1959, 1961 and 1962...Played 6 years of professional football, 2 with Philadelphia Eagles (1951-52) and 4 with the Winnipeg Blue Bombers (1953-1956)...Holds pro football record for most interceptions in a game with 5 vs. Saskatchewan



(10/28/53)...Played 2 seasons with the NBA's Minneapolis Lakers (1950-1951)...Born May 20, 1927, in Superior, W1...Inducted into the Protobtall Hall of Fame July 30, 1994...Presented by Sid Hartman...Other induction class members: Tony Dorsett, Jimmy Johnson, Leroy Kelly, Jackle Smith, Randy White.



JIM FINKS

Administrator...Tulsa...22 seasons: Minnesota Vikings (1964-1973), Chicago Bears (1974-1982), New Orleans Saints (1986-1993)...Served as Vikings general manager and vice president...Hired Bud Grant in 1967 from the CFL...Finks helped the Vikings win 5 NFC Central Division crowns...Vikings appeared in Super Bowls IV and VIII under Finks' guidance...Developed Vikings, Bears and Saints, all teams with losing records, into winners...Vikings posted a 42-14 record during his 4 seasons as team general manager/vice president...1973 NFL executive of the Year...Long-time member of the NFL competition committee... Played DB/OB for the Pittsburgh Steelers (1949-1955)...Born August 31, 1927, in St. Louis, MO...Died May 8, 1994...Inducted posthumously into the Hall of Fame July 29, 1995...Represented by his son, Jim Finks, Jr...Presented by Edward W. McCaskey...Other induction class members: Henry Jordan, Steve Largent, Lee Roy Selmon, Kellen Winslow.

ALAN PAGE

Defensive Tackle...6' 4" 225 lbs...Notre Dame... 15 seasons: Minnesota Vikings (1967-1978), Chicago Bears (1978-1981)...Consensus All-America, 1966...First-round pick, 1967...Played in 236 straight games, including 4 Super Bowls (IV, VIII, IX, XI)...Named NFL Most Valuable Player 1971...Four-time NFC Defensive Player of the Year...All NFL/NFC 9 years...Played in 9 Pro Bowls...Career marks: 23 opponent fumble recoveries...Blocked 28 kicks...Recorded 148.5 sacks...Currently serves on the Minnesota Supreme Court...Remains active in the Twin Cities community through the Page Education Foundation...Born August 7, 1945, in Canton, OH...Inducted into the Hall of Fame July 30, 1988...Presented by Minneapolis public schools principal Willarene Beasley...Other HOF induction class members: Fred Biletnikoff, Mike Ditka, Jack Ham.





FRAN TARKENTON

Quarterback...6' 0" 185 lbs...Georgia...18 seasons: Minnesota Vikings (1961-66, 1972-78) New York Giants (1967-1971)...Third-round pick, 1961...An instant star with 4 TD passes coming off the bench to beat the Bears 37-13 in the 1st game in franchise history vs. Chicago (9/17/61)...Dealt to New York Giants in 1967 and back to the Vikings in 1972 in stunning trades...At retirement, led lifetime NFL passers in attempts (6,467), completions (3,686), passing yards (47,003), TD passes (342)...1975 NFL Most Valuable Player...Rushed for 3,674 yards, 32 touchdowns...Led Vikings to 3 Super Bowls (VIII, IX, XI)...A 4-time All-NFL selection...Played in 9 Pro Bowls...Born February 3, 1940, in Richmond, VA...Inducted into Hall of Fame August 2, 1986...Presented by Max Winter...Other induction class members: Paul Hornung, Ken Houston, Willie Lanier, Doak Walker.

OTHERS WHO PLAYED OR COACHED FOR THE VIKINGS IN THE HALL OF FAME

Player, Position, w/Vikings	Inducted
Hugh McElhenny, Halfback, 1961-62	1970
Norm Van Brocklin, Head Coach, 1961-66	1971
Jim Langer, Center, 1980-81	1987
Jan Stenerud, Kicker, 1984-85	1991
Dave Casper, Tight End, 1983	2002
Warren Moon, Quarterback, 1994-96	2006



MINNESOTA VIKINGS RING OF HONOR

The Ring of Honor recognizes Vikings legends for their contributions to the success of the team on and off the field. Members of the Ring of Honor are recognized with a banner on the facade of the Metrodome's upper deck, forever living in Vikings lore.





Fran Tarkenton

Quarterback...6' 0" 185 lbs...Georgia...18 seasons: Minnesota Vikings (1961-66, 1972-78) New York Giants (1967-1971)...Third-round pick, 1961...An instant star with 4 TD passes coming off the bench to beat the Bears 37-13 in the 1st game in franchise history vs. Chicago (947/61)...Dealt to New York Giants in 1967 and back to the Vikings in 1972 in stunning trades...At retirement, led lifetime NFL passers in attempts (6,467), completions (3,686), passing yards (47,003), TD passes (342)...1975 NFL Most Valuable Player...Rushed for 3,674 yards, 32 touchdowns...Led Vikings to 3 Super Bowls (VIII, IX, XI)...A 4-time All-NFL selection...Played in 9 Pro Bowls... Born February 3, 1940, in Richmond, VA...Inducted into the Vikings Ring of Honor on September 9, 1998.



Alan Page

Defensive Tackle...6' 4" 225 lbs...Notre Dame...15 seasons: Minnesota Vikings (1967-1978), Chicago Bears (1978-1981)...First-round pick, 1967, 15th overall player selected...Played in 236 straight games, including 4 Super Bowls (IV, VIII, IX, XI)...Named NFL Most Valuable Player by Associated Press in 1971, the 1st defensive player to ever win the award and joins only Fran Tarkenton and Randall Cunningham as the only Vikings to earn the honor...A 4-time NFC Defensive Player of the Year...All NFL/NFC 9 years...Played in nine Pro Bowls...Career marks: 23 opponent fumble recoveries...Blocked 28 kicks...Recorded 148.5 sacks...Ranks 4th in Vikings history and leads all defensive linemen with 1,120 career tackles...Currently serves on the Minnesota Supreme Court... Active in the Twin Cities community through the Page Education Foundation...Born August 7, 1945, in Canton, OH...Inducted into the Vikings Ring of Honor on September 20, 1998.



Jim Finks

Administrator...Tulsa...22 seasons: Minnesota Vikings (1964-1973), Chicago Bears (1974-1982), New Orleans Saints (1986-1993)...Served as Vikings general manager and vice-president...Hired Bud Grant in 1967 from the CFL...Finks helped the Vikings win 5 NFC Central Division crowns...Vikings appeared in Super Bowls IV and VIII under Finks guidance...Developed Vikings, Bears and Saints, all teams with losing records, into winners...Vikings posted a 42-14 record during his 4 seasons as team general manager/vice president...1973 NFL Executive of the Year...Long time member of the NFL competition committee...Played DB/QB for the Pittsburgh Steelers (1949-1955)...Born August 31, 1927, in St. Louis, MO...Died May 8, 1994...Inducted into Vikings Ring of Honor on October 18, 1998.



Bud Gran

Head Coach...Minnesota...18 seasons: Minnesota Vikings (1967-1983, 1985)...NFL regular season coaching record 158-96-5...Had 10-12 mark in post-season play...Led Vikings to 11 divisional championships in 1968-71, 1973-78, 1980...Led team to 1969 NFL Title...National Football Conference Champions 1973, 1974, 1976...His Vikings teams played in Super Bowls IV, VIII, IX, XI...First person to be elected to both the Pro Football Hall of Fame and the Canadian Football League Hall of Fame (May 13, 1983)...In 28 seasons as a head coach, won a total of 290 football games...1969 NFL Coach of the Year...Came to the Vikings after 10-year tenure (102-56-2) with the Winnipeg Blue Bombers of the CFL...Played 2 seasons for NBA's Minneapolis Lakers...Born May 20, 1927, in Superior, WI...Inducted into the Vikings Ring of Honor on November 8, 1998.



Paul Krause

Safety...6' 3" 200 lbs...lova...16 seasons: Washington Redskins (1964-1967) and Minnesota Vikings (1968-1979)...Second-round pick Redskins, 1964...Led NFL in interceptions with 12 as a rookie and was named 1st-team All Pro...In his first season as a Viking he intercepted passes in 6 consecutive games...Still the all-time NFL leader in interceptions with 81...Also ranks 3rd all-time with 1,185 career yards on interception returns...His 10 interceptions in 1975 remains a club record...Played in 8 Pro Bowls...Started at safety in 4 Super Bowls (IV, VIII, IX, XI)...Voted All-NFL 4 times and All-NFC 5 times...Born February 19, 1942, in Flint, MI...Inducted into the Vikings Ring of Honor on November 15, 1998.



Fred Zamberletti

Athletic Trainer...lowa...43 seasons: Minnesota Vikings (1961-2003)...The first athletic trainer the Vikings had and continues working with the team as a consultant and team historian...Has never missed a Vikings presason, regular season, post-season or all-star game, a streak of 1,011 consecutive contests...Attended his 1,000th Vikings game at Pittsburgh (10/25/09)...Did not miss a day of work in 43 seasons with the team...Has won numerous awards in his field, including being named the Professional Athletic Trainer of the Year in 1986 and in 1996 the Vikings staff was honored as the NFL Athletic Training Staff of the Year..Born May 28, 1932 in Melcher, I.A...Inducted into the Vikings Ring of Honor on December 20, 1998.



.lim Marshall

Defensive End...6' 4" 248 lbs...Ohio State...20 seasons: Cleveland Browns (1960) and Minnesota Vikings (1961-1979)...Ranks 1st in NFL history with 282 consecutive games played and started, 270 of those coming with the Vikings...Ranks 2nd in Vikings history with 127 sacks...Played in 2 Pro Bowls, following the 1968 and '69 seasons...Led or tied for team lead in sacks in each of the Vikings first 6 seasons (1961-66)...Holds NFL and Vikings record with 29 career fumble recoveries..Ranks 9th in Vikings history with 988 career tackles, ranking behind only Alan Page among defensive linemen...Joined fellow linemen Carl Eller, Gary Larsen and Alan Page to form the vaunted Purple People Eaters, one of the top defensive units of their era in the NFL...Started at DE in 4 Super Bowls (IV, VIII, IX, XI)....Originally a 4th-round draft pick by Cleveland in 1960...Born December 30, 1937 in Danville, KY...Inducted into the Vikings Ring of Honor on November 28, 1999.



Ron Yary

Tackle...6' 5" 255 lbs...Southern California...15 seasons: Minnesota Vikings (1968-1981), Los Angeles Rams (1982)...Drafted by Minnesota with the 1st overall pick in 1968...The first OL to be drafted #1 overall in League history...Took over the Vikings RT spot midway through the 1969 season and was a fixture there for the rest of his career...Was named All-Pro 6 consecutive times...Was All-NFC 8 straight seasons...Played in 7 Pro Bowls...Started in Super Bowls IV, VII, IX, XI...Missed only 2 games in his career with injuries due to a broken ankle in 1980...His blend of size, speed and strength was unique when he entered the League and ushered in a new era of offensive line play...Born July 16, 1946, in Chicago, IL...Inducted into the Vikings Ring of Honor September 9. 2001.



Korey Stringer

Tackle...6' 5" 335 lbs...Ohio State...6 seasons: Minnesota Vikings (1995-2000)...Drafted by Minnesota with the 24th pick of the 1995 Draft....Took over the Vikings right tackle spot in the 2nd game of his rookie year and never relinquished the spot...Started 91 of the 93 games he played in the NFL and all 9 playoff games...Selected to the Pro Bowl following the 2000 season...Named a 2nd-Team All-Pro by College and Pro Football Newsweekly following the 1998 season...Named to the All-Rookie team team by College and Pro Football Newsweekly and Football News after starting 15 of 16 games as a rookie..Born May 8, 1974, in Warren, OH...Died August 1, 2001...Inducted into the Vikings Ring of Honor November 19, 2001.



Mick Tingelhoff

Center...6' 2" 237 lbs...Nebraska...17 seasons: Minnesota Vikings (1962-1978)...Played in and started 240 consecutive games, never missing a start in his 17 seasons...Named All-Pro 7 consecutive years...Played in 6 straight Pro Bowls...Named to the 1,000-Yard Club in 1969, honoring the NFL's top blocker...Started at center in four Super Bowls (IV, VIII, IX, XI)...Signed with the Vikings as a free agent in 1962, taking over starting duties at C in the 2nd preseason game and never relinquishing them until his retirement following the 1978 season...Born May 22, 1940 in Lexington, NE...Inducted into the Vikings Ring of Honor November 25, 2001.



Carl Elle

Defensive End...6' 5" 250 lbs...Minnesota...16 seasons: Minnesota Vikings (1964-1978), Seattle Seahawks (1979)...Played in 209 and started 201 games as a Viking, joining Jim Marshall and Mick Tingelhoff as the only players in team history to start 200+ games...Played in 225 career NFL games...Named All-Pro 5 times, including 4 straight from 1968-71...Played in 6 Pro Bowls, 1968-71, 73-74... Started at left defensive end in four Super Bowls (IV, VIII, IX, XI)...Vikings won the NFC Central in 10 of his final 11 seasons with the team...Vikings career record holder with 130.0 sacks...Holds team record with a sack in 8 straight games and is the only Viking to post 15+ sacks in a season multiple times...Selected with the 6th overall pick in the NFL Draft in 1964... Born February 25, 1942 in Winston-Salem, NC...Inducted into the Vikings Ring of Honor November 10, 2002.



Cris Carter

Wide Receiver...6' 3" 210 lbs...Ohio State...16 seasons: Philadelphia Eagles (1987-1989), Minnesota Vikings (1990-01), Miami Dolphins (2002)...Played in 188 and started 177 games as a Viking, a record among Vikings WRs...Played in 234 career NFL games...Named All-Pro 4 times...Played in 8 straight Pro Bowls, 1993-00... Caught a pass in Vikings-record 111 straight games...Holds Vikings records for catches (1,004), receiving TDs (110) and receiving yards (12,383)...Holds Vikings record with 40 career 100-yard receiving games...Named to NFL's Team of the Decade for the 1990s...Recipient of the Byron "Whitzer" White Award by the NFL Players Association and the NFL Walter Payton Man of the Year Award in 1999...Claimed by Vikings off waivers from Philadelphia in 1990...Selected by Philadelphia in 4th round of 1987 supplemental draft...Born November 25, 1965 in Troy, OH...Inducted into the Vikings Ring of Honor September 14, 2003.





Bill Brown

Running Back...5' 11" 230 lbs...Illinois...14 seasons: Chicago Bears (1961), Minnesota Vikings (1962-74)... Vikings career leader in rushing attempts with 1,627...Tied with Chuck Foreman for team record with 52 career rushing TDs...Ranks 3rd in Vikings history with 5,757 career rushing yards...Ranks 3rd in team history for career combined net yards with 9,237...Selected to 4 Pro Bowls, 1964, '65, '67, '68...Played in Super Bowl IV, VIII and IX...Final game of career was Super Bowl IV vs. Pittsburgh...Led Vikings in rushing 4 times, 1964-66, '68...Led team in receiving in 1964...Tied for 3rd in team history with 8 career 100-yard games...Ranks 12th in Vikings history with 180 career games played and 111 games started...Played in most games by a Vikings RB...Drafted in 2nd-round by Chicago in 1961...Obtained by Vikings via trade in 1962...Son-in-law is former NFL MVP Rich Gannon...During playing career, spent a 6-week tour visiting troops in Vietnam...Born June 29, 1938 in Mendota, IL...Inducted into the Vikings Ring of Honor September 26, 2004.



Jerry Burns

Head Coach/Offensive Coordinator...Michigan...24 seasons: Minnesota Vikings (1968-85 Offensive Coordinator, 1986-91 Head Coach)...NFL regular season coaching record 52-43...Had 3-3 mark in postseason play...Served as Vikings' Offensive Coordinator for 18 seasons (1968-85)...Led Vikings to NFC Championship in 1987, earning upset wins over New Orleans and San Francisco along the way...First coach in Vikings history to have a winning record in his first season (9-7 in '86)...As offensive coordinator, helped Vikings to 4 Super Bowl appearances and 11 Central Division titles..Was part of 15 playoff teams during his 24 seasons with Minnesota...Coached in Super Bowl 1 and II with the Green Bay Packers as their defensive backs coach (1966-67)...Head coach at University of lowa from 1961-65...Played 0B for Michigan on the 1950 Rose Bowl team...Born January 27, 1927, in Detroit, MI...Inducted into the Vikings Ring of Honor on November 6, 2005.



Randall McDaniel

Guard..6' 3" 287 lbs...Arizona State...14 seasons: Minnesota Vikings (1988-99), Tampa Bay Buccaneers (2000-01)...Started 12 consecutive Pro Bowls (1989-2000), setting an NFL record...Started 202 consecutive games in his career...Blocked for five 1,000-yard rushers in his career and four 3,000-yard passers...Earned spot on Pro Football Hall of Fame's Team of the Decade for the 1990s...His 190 games played as a Viking is tied for 7th in team history with offensive tackle Grady Alderman...Selected with the 19th overall pick in the 1988 NFL Draft... Born December 19, 1964, in Phoenix, AZ...Inducted into the Vikings Ring of Honor on December 17, 2006.



Chuck Foreman

Running Back...6' 2" 210 lbs...Miami (Fla.)...8 seasons: Minnesota Vikings (1973-79), New England Patriots (1980)...Named to 5 straight Pro Bowls (1973-77)...Team's 2nd-leading all-time rusher with 5,879 yards and tied for team record with 52 rushing TDs...Named NFC Rookie of the Year in 1973...Integral part in the Vikings' appearance in 3 Super Bowls...Posted 17 career 100-yard games...Selected with the 12th overall pick in the 1973 NFL Draft...Born October 26, 1950, in Frederick, MD...Inducted into the Vikings Ring of Honor on September 30, 2007.



John Randle

Defensive Tackle...6' 1" 283 lbs...Texas A&I...14 seasons: Minnesota Vikings (1990-2000), Seattle Seahawks (2001-03)... Will be inducted into the Pro Football Hall of Farme on August 7, 2010...Started 6-straight Pro Bowls for the NFC (1993-98) and went to the Pro Bowl with the Seahawks in 2001...Named to NFL Team of the Decade for the 1990s...Led or tied for the team lead 9 times in his 11 Vikings seasons and had 10+ sacks in 8 straight seasons from 1993-2000...Started 150 of the 176 games he played for the Vikings...His 114.0 sacks ranks 3rd in Vikings history and most by DT...Signed as an undrafted free agent in 1990...Inducted into College Football Hall of Farme for his Texas A&I career...Born December 12, 1967, in Hearne, TX...Inducted into the Vikings Ring of Honor on November 30, 2008.



Scott Studwell

Linebacker...6' 2" 230 lbs...lllinois...33 seasons: Minnesota Vikings player (1977-1990), staff/personnel (1991-2009)...Has spent the last 19 seasons as a member of the Vikings scouting department, serving as the Director of College Scouting since 2002...Member of the Vikings' 25th and 40th Anniversary All-Time Teams...Holds team records for career tackles (1,981), season tackles (230 in 1981) and tackles in a game (24 vs. Detroit in 1985)...Has more tackles with one organization than any other player in NFL history...Participated in 202 games and 12 playoff games...Elected to the Pro Bowl in 1987 and '88...Ed Block Memorial Courage Award winner in 1987...Drafted in the 9th round from Illinois in 1977...Named to Illinois' All-Century Team in 1990, joining Pro Football Hall of Famers Dick Butkus and Ray NItschke as the linebackers on that squad...Born August 27, 1954, in Evansville, IN...Inducted into the Vikings Ring of Honor on November 29, 2009.

MINNESOTA VIKINGS RING OF HONOR





















VIKINGS RETIRED JERSEY NUMBERS

- #10 QB Fran Tarkenton- Retired October 7, 1979 #88 - DT Alan Page- Retired September 25, 1988
- #70 DE Jim Marshall- Retired November 28, 1999
- #77 T Korey Stringer- Retired November 19, 2001 #53 - C Mick Tingelhoff- Retired November 25, 2001 #80 - WR Cris Carter- Retired September 14, 2003







Alan Page



Jim Marshall







Mick Tingelhoff



Cris Carter

KOREY STRINGER GOOD GUY AWARD

In 2001 the Twin Cities chapter of the Pro Football Writers of America awarded the first Korey Stringer Good Guy Award in honor of the late Vikings lineman. The award is voted on annually by members of the Twin Cities media and presented to the Vikings player who is the most cooperative and has the best attitude with the media.

2001	Byron Chamberlain
2002	Matt Birk
2003	Daunte Culpepper
2004	Daunte Culpepper

2005	Koren Robinson
2006	Antoine Winfield
2007	Ben Leber
2008	Bobby Wade





2009

VIKINGS ALL-TIME NFC PLAYERS OF THE WEEK

	Mad ALL IIII	0	. 2/11/2/10/01	THE WELK
YEAR	PLAYER	HONOR	OPPONENT	PERFORMANCE
1984	Jan Stenerud, K	Off.	@ Detroit, 9/23	5/5 FGs, 2/2 PAT, 17 pts
1985	Rufus Bess, CB	Def.	vs. San Francisco, 9/8	10 tackles, 3 FF, FR, INT
1986	Tommy Kramer, QB	Off.	vs. Green Bay, 9/28	16-of-25, 241 yds, 6 TD
1986	Gerald Robinson, DE	Def.	vs. Chicago, 10/19	6 tackles, 2.5 sacks
1986	Wade Wilson, QB	Off.	vs. New Orleans, 10/20	24-of-39, 361 yds, 3 TD
1987	Wade Wilson, QB	Off.	@ LA Rams. 9/20	17-of-38, 285 yds, 3 TD
1987	Chris Doleman, DE	Def.	vs. LA Raiders, 11/8	3 tackles, 2 sacks, 2 FF, PD
1988	Wade Wilson, QB	Off.	@ Tampa Bay, 10/23	22-of-30, 335 yds, 3 TD
1988	Carl Lee, CB/	Def.	vs. New Orleans, 12/4	3 tackles, INT (TD), 5 PD
1300	Jesse Solomon, LB	Def.	vs. New Orleans, 12/4	5 tackles, sack, INT (TD), PD
1989	Keith Millard, DT	Def.	vs. Detroit, 10/8	7 tackles, 3 sacks, INT, PD
1989		Def.		
	Mike Merriweather, LB Rich Karlis, K		@ Detroit, 10/22	6 tackles, 2 sacks, INT, FF, FR
1989		Off.	vs. LA Rams, 11/5	7/7 FGs, 21 pts
1989	Chris Doleman, DE	Def.	vs. Atlanta, 12/10	5 tackles, 4 sacks, 2 FF, PD
1989	Chris Doleman, DE	Def.	vs. Cincinnati, 12/25	5 tackles, 3.5 sacks, FR
1990	Al Noga, DE	Def.	vs. Green Bay, 12/2	3 tackles, sack, FF, FR (TD)
1991	Anthony Carter, WR	Off.	vs. San Francisco, 9/15	3 rec, 71 yds, TD, 46t lg
1991	Chris Doleman, DE	Def.	vs. Phoenix, 10/13	8 tackles, 2 sacks, 2 FF, FR
1991	Terry Allen, RB	Off.	vs. Tampa Bay, 11/3	14 att, 127 yds, 2 TD, 55t lg
1992	Chris Doleman, DE	Def.	@ Green Bay, 9/6	7 tackles, 2 sacks, 3 FF, FR
1992	Rich Gannon, QB	Off.	@ Cincinnati, 9/27	25-of-32, 318 yds, 4 TD
1992	Jack Del Rio, LB	Def.	@ Chicago, 11/2	7 tackles, 2 INT (83t), 2 PD, FF
1992	Mike Merriweather, LB	Def.	@ Tampa Bay, 11/8	12 tackles
1992	Audray McMillian, CB	Def.	vs. Cleveland, 11/22	5 tackles, 3 INT (25t), 3 PD
1992	Vencie Glenn, S	Def.	vs. Green Bay, 12/27	2 tackles, 3 INT, 3 PD
1993	John Randle, DT	Def.	@ Chicago, 10/25	7 tackles, 3.5 sacks
1994	Warren Moon, QB	Off.	vs. Miami, 9/25	26-of-37, 326 yds, 3 TD, 44 lg
1994	Fuad Reveiz, K	S.T.	@ Tampa Bay, 10/30	5/5 FG, 3/3 PAT, 48 lg, 18 pts
1994	Warren Moon, QB	Off.	vs. New Orleans, 11/6	33-of-57, 420 yds, 3 TD, 59 lg
1994	Cris Carter, WR	Off.	vs. Chicago, 12/1	9 rec, 124 yds, 2TD (65t in OT)
1994	Jack Del Rio, LB	Def.	@ Buffalo, 12/10	5 tackles, sack, INT
1994	John Randle, DT	Def.	vs. San Francisco, 12/26	2 tackles, 2 sacks, FF, FR
1995	Fuad Reveiz, K	S.T.	vs. Detroit, 9/10	2/2 FG, 2/2 PAT, 8 pts
1995	Orlando Thomas, S	Def.	@ Pittsburgh, 9/24	8 tackles, 2 INT (45t), 2 PD
1995	Jeff Brady, LB	Def.	vs. Green Bay, 11/5	6 tackles, sack, INT, 2 PD
1996	Jeff Brady, LB	Def.	vs. Detroit, 9/1	4 tackles, 2 INT, 3 PD
1996	Brad Johnson, QB	Off.	@ Atlanta, 9/8	15-of-26, 275 yds, 2 TD, 71 lg
1996	John Randle, DT	Def.	vs. Green Bay, 9/22	3 tackles, 2 sacks, 2 FF
1996	Brad Johnson, QB	Off.	vs. Arizona, 12/1	19-of-26, 238 yds, 4 TD
1996	Fernando Smith, DE	Def.	@ Detroit, 12/8	3 tackles, 2 sacks
1997	Eddie Murray, K	S.T.	@ Arizona, 10/5	2/2 FG, 2/2 PAT, 49 lg, 10 pts
1998	Gary Anderson, K	S.T.	vs. Detroit, 9/20	5/5 FG, 2/2 PAT, 42 Ig, 17 pts
1998	Randall Cunningham, QB	Off.	@ Chicago, 9/27	16-of-25, 275 yds, 4 TD, 67t lg
1998	Randall Cunningham, QB	Off.	@ Green Bay, 10/5	20-of-32, 442 yds, 4 TD, 56t lg
1998	Robert Smith, RB	Off.	Detroit, 10/25	19 att, 134 yds, TD, 57t lg
1998	Mitch Berger, P	S.T.	vs. Cincinnati, 11/15	4 punts, 55.8 avg, 2 in20, 66 lg, 4 KO TB
1998	Mitch Berger, P	S.T.	vs. Green Bay, 11/22	3 punts, 54.3 avg, 1 in20, 56 lg, 5 KO TB
1998	Randy Moss, WR	Off.	vs. Green Bay, 11/22	8 rec, 153 yds, TD, 49t lg
1998	Randy Moss, WR	Off.	@ Dallas, 11/26	3 rec, 163 yds, 3 TD, 56t lg
1998	Randall Cunningham, QB	Off.	vs. Chicago, 12/6	21-of-31, 349 yds, 4 TD, 64 lg
1998	Gary Anderson, K	S.T.	@ Baltimore, 12/13	6/6 FG, 2/2 PAT, 46 lg, 20 pts
1999	John Randle, DT	Def.	Tampa Bay, 10/3	4 tackles, 2 sacks, FF, FR, PD
1999	Jeff George, QB	Off.	San Fran., 10/24	15-of-28, 250 yds, 3 TD, 80t lg
1999	Cris Carter, WR	Off.	@ Denver, 10/31	8 rec, 144 yds, 2 TD, 37t lg
1999	Randy Moss, WR	Off.	@ Chicago, 11/14	
				12 rec, 204 yds, 44lg
1999	Cris Carter, WR	Off.	vs. San Diego, 11/28	11 rec, 136 yds, 2 TD, 34t lg
1999	Mitch Berger, P	S.T.	vs. Green Bay, 12/20	6 punts, 46.8 avg, 2 in20, 57 lg, 2 TB
1999	Moe Williams, RB	S.T.	@ NY Giants, 12/26	1 KR, 85 yds, 85t lg
1999	John Randle, DT	Def.	vs. Detroit, 1/2/00	3 tackles, 2 sacks, FF
2000	Daunte Culpepper, QB	Off.	vs. Tampa Bay, 10/9	15-of-19, 231 yds, 2TD, 7 att, 35 yds, TD
2000	Gary Anderson, K	S.I.	vs. Buffalo, 10/22	3/3 FG, 2/2 PAT, 38 Ig, 11 pts
2000	Daunte Culpepper, QB	Off.	vs. Carolina, 11/19	22-of-29, 357 yds, 3TD, 53t lg
2000	Mitch Berger, P	S.T.	vs. Detroit, 11/30	5 punts, 49.2 avg, 60 lg, 1 in20, 1 KO TB
2001	Randy Moss, WR	Off.	vs. NY Giants, 11/19	10 rec, 171 yds, 3 TD, 57t lg
2001	Todd Bouman, QB	Off.	vs. Tennessee, 12/9	21-of-31, 348 yds, 4 TD, 73t lg, 131.5 PR
2002	Michael Bennett, RB	Off.	vs. Green Bay, 11/17	20 att, 130 yds, 62 lg,
2002	Daunte Culpepper, QB	Off.	@ New Orleans, 12/15	26-of-36, 312 yds, 2 TD, 7att, 73 yds, 2 TD, 2pt. run
2002	Gary Anderson, K	S.T.	vs. Miami, 12/21	2/2 FG, 2/2 PAT, 53 lg, 8 pts
2003	Corey Chavous, S	Def.	@ Green Bay, 9/7	7 tackles, 2 INT, 2 PD
2003	Lance Johnstone, DE	Def.	vs. Denver, 10/19	3 tackles, 1.5 sacks, INT (TD), 2 PD
2003	Brian Williams, CB	Def.	vs. Detroit, 11/23	4 tackles, 3 INT (1 TD), 3 PD
2004	Daunte Culpepper, QB	Off.	vs. Dallas, 9/12	17-of-23, 242 yds, 5 TD, 63t lg, 147.1 PR
2004	Daunte Culpepper, QB	Off.	vs. Chicago, 9/26	19-of-30, 360 yds, 2 TD, 63 lg, 127.1 PR
				5 att, 13 yds, 1 TD

2004 2004 2004 2005 2005 2006 2006 2007 2007 2007 2007	Daunte Culpepper, QB Kevin Williams, DT Daunte Culpepper, QB Daunte Culpepper, QB Darren Sharper, S Ryan Longwell, K Cedric Griffin, CB Adrian Peterson, RB Adrian Peterson, RB Dwight Smith, S Aundrae Allison. WR	Off. Def. Off. Off. Def. S.T. Def. Off. Off. Off. S.T. S.T. Off. Off. Def. S.T.	@ New Orleans, 10/17 vs. Jacksonville, 11/28 @ Detroit, 12/19 vs. Green Bay, 10/23 @ N.Y. Giants, 11/13 vs. Carolina, 9/17 @ Detroit, 12/10 @ Chicago, 10/14 vs. San Diego, 11/4 @ N.Y. Giants, 11/25 vs. Detroit, 12/2	26-of-37, 425 yds, 5 TD, 46 lg, 125.6 PR 6 tackles, 1 sack, FR (TD) 25-of-35, 404 yds, 3 TD, 82t lg, 126.4 PR 23-of-31, 280 yds, 2 TD, 29 lg, 123.1 PR 4 tackles, 3 INT, 5 PD, 1 TD 16-yard TD pass, 3/4 FG, 10 pts 3 tackles, FF, FR, INT, PD 20 att., 224 yds, 3 TD, 73t long 30 att., 296 yds, 3 TD, 64t long 6 tackles, 2 INT (1 TD), 2 PD 3 KR, 144 Vds, 104t long, 1 TD
2008	Antoine Winfield, CB	Def.	at New Orleans, 10/6	8 tackles, 4 TFL, 1 sack, 1FF, 1 FR,
				returned blocked FG for TD
2008	Adrian Peterson, RB	Off.	vs. Green Bay, 11/9	30 att., 192 yds, 1 TD, 29t long
2008	Jared Allen, DE	Def.	vs. Chicago, 11/30	9 tackles, 2.5 sacks, 2 QB hurries
2008	Tarvaris Jackson, QB	Off.	at Arizona, 12/14	11-of-17, 163 yds, 4 TD, 0 INT, 135.5 rating
2008	Ryan Longwell, K	S.T.	vs. N.Y. Giants, 12/28	2-for-2 FG, 50-yd game-winner, 2-2 PAT
2009	Chad Greenway, LB	Def.	at Detroit, 9/20	4 tackles, 2 INT, 1 FR
2009	Percy Harvin, WR	S.T.	vs. San Francisco, 9/27	4 KOR, 180 yards, 101-yard TD
2009	Brett Favre, QB	Off.	vs. Green Bay, 10/5	24-of-31, 271 yards, 3 TD, 0 INT, 135.3 rating
2009	Brett Favre, QB	Off.	at Green Bay, 11/1	17-of-28, 244 yards, 4 TD, 0 INT, 128.6 rating
2009	Sidney Rice, WR	Off.	vs. Detroit, 11/15	7 rec., 201 yards, 28.7 avg., 56 lng
2009	Brett Favre, QB	Off.	vs. N.Y. Giants, 1/3/10	25-of-31, 316 yards, 4 TD, 0 INT, 148.7 rating

VIKINGS ALL-TIME NFC PLAYERS OF THE MONTH

YEAR	PLAYER	HONOR	MONTH
1986	Doug Martin, DE	Defense	September
1989	Keith Millard, DT	Defense	October
1992	Chris Doleman, DE	Defense	December
1993	Chris Doleman, DE	Defense	Dec./Jan.
1994	Jack Del Rio, LB	Defense	September
1994	Anthony Parker, CB	Defense	October
1994	John Randle, DT	Defense	December
1994	Fuad Reveiz, K	Special Teams	December
1995	Warren Moon, QB	Offense	November
1996	John Randle, DT	Defense	September
1997	Jake Reed, WR	Offense	September
1997	John Randle, DT	Defense	October
1998	Randall Cunningham, QB	Offense	October
1998	Mitch Berger, P	Special Teams	November
1998	John Randle, DT	Defense	December
1999	Mitch Berger, P	Special Teams	September
1999	Cris Carter, WR	Offense	November
1999	John Randle, DT	Defense	December
2000	Robert Smith, RB	Offense	November
2000	Mitch Berger, P	Special Teams	December
2003	Daunte Culpepper, QB	Offense	September
2004	Daunte Culpepper, QB	Offense	October
2005	Chris Kluwe, P	Special Teams	September
2005	Darren Sharper, S	Defense	November
2009	Brett Favre, QB	Offense	November

VIKINGS ALL-TIME NFL ROOKIES OF THE MONTH

YEAR	PLAYER	HONOR	MONTH
1997	Dwayne Rudd, LB	Defense	December
1998	Randy Moss, WR	Offense	November
2003	Kevin Williams, DT	Defense	December
2007	Adrian Peterson, RB	Offense	September
2007	Adrian Peterson, RB	Offense	October
2009	Percy Harvin WR	Offense	November

VIKINGS ALL-TIME NFL PLAYOFF PLAYERS OF THE WEEK

YEAR	PLAYER	HONOR	ROUND	OPPONENT/PERFORMANCE
1997	Eddie Murray, K	Special Teams	Wild Card	@ NY Giants; 3-3 FG, 2-2 XP, 11 points
1998	Robert Griffith, S	Defense	Divisional	vs. Arizona; 6 tackles, 2 interceptions
1999	Robert Smith, RB	Offense	Wild Card	vs. Dallas; 28 att., 140 yds., 3 rec., 58 yds, 1 TD
2000	Daunte Culpepper, QB	Offense	Divisional	vs. New Orleans; 17-31-302 yds., 3 TDs
2004	Antoine Winfield, CB	Defense	Wild Card	@ Green Bay; 13 tackles, 1 INT, 1 PD

VIKINGS ALL-TIME HONORS

1971-Alan Page, DT (AP)

- 1975-Fran Tarkenton, QB (AP, NEA. PFW. TSN. Maxwell Club)
- 1998-Randall Cunningham, QB (Miller Lite, Maxwell Club)
- 2008-Adrian Peterson, RB (Maxwell Club)

ALL-PRO

- 1963-Tommy Mason, HB (AP, UPI, NEA)
- 1964–Mick Tingelhoff, C (AP, UPI) 1965–Mick Tingelhoff, C (AP, UPI, NEA) 1966–Mick Tingelhoff, C (AP, UPI, NEA)
- 1967-Mick Tingelhoff, C (UPI) 1968-Mick Tingelhoff, C (AP, UPI, NEA); Carl Eller, DE (AP, UPI, NEA)
- 1969-Mick Tingelhoff, C (AP, UPI, NEA); Carl Eller, DE (AP, UPI, NEA); Alan Page, DT (UPI) 1970–Alan Page, DT (AP, NEA, PFWA); Carl Eller, DE (AP, NEA, PFWA); Mick Tingelhoff, C (PFWA)
- 1971–Alan Page, DT (AP, NEA, PFW); Carl Eller DE, (AP, NEA, PFW); Ron Yary, T (AP, NEA, PFW); Paul Krause, DB (NEA)
- 1972-Ron Yary, T (AP)
- 1973-Carl Eller, DE (PFWA, AP, NEA); John Gilliam, WR (NEA); Alan Page, DT (AP, PFWA); Fran Tarkentes (AP, MEA); Box (AP, PFWA); Fran Tarkentes (AP, MEA); Box (AP, PFWA); Fran Tarkentes (AP, MEA); Box (AP, PFWA); Fran Tarkentes (AP, MEA); Box (AP, PFWA); Fran Tarkentes (AP, MEA); Box (AP, PFWA); Fran Tarkentes (AP, MEA); Box (AP, PFWA); Fran Tarkentes (AP, MEA); Box (AP, PFWA); Fran Tarkentes (AP, MEA); F Tarkenton, QB (NEA); Ron Yary, T (AP, PFWA, NFA)
- 1974-Alan Page, DT (PFWA, NEA, AP, PFW); Ed White, G (NEA); Ron Yary, T (PFWA, NEA, AP, PFW) 1975-Chuck Foreman, RB (AP, NEA, PFWA); Paul
- Krause, S (AP, PFWA); Alan Page, DT (AP, PFWA); Fran Tarkenton, QB (AP, NEA, PFWA); Ed White, G (NEA); Ron Yary, T (AP, NEA, PFWA); the Mitter of the Mary, T (AP, NEA, PFWA); Chuck Foreman, DD (NEA); Chuck Fo
- RB (NEA) 1980-Matt Blair, LB (AP)
- 1982-Doug Martin, DE (PFW)
- 1987-Joey Browner, S (AP, NEA, PFW, PFWA); Gary Zimmerman, T (AP, NEA, PFW, PFWA); Chris Doleman, DE (NEA)
- 1988–Joey Browner, S (AP, PFWA, PFW, CPFN, TSN, SI); Carl Lee, CB (AP, PFWA, PFW, CPFN, TSN); Keith Millard, DT (AP, PFWA, CPFN, TSN); Gary Zimmerman, T (AP, PFW, CPFN)
- 1989-Chris Doleman, DE (AP, CPFN, TSN, PFW); Keith Millard, DT (AP, TSN, SI, PFW); Joey Browner, S (CPFN); Randall McDaniel, G (CPFN)
- 1990-Joey Browner, S (AP, CPFN, TSN, PFW, PFW, FD, NEA); Randall McDaniel, G (AP, CPFN); Chris Doleman, DE (SI)
- 1991-Randall McDaniel, G (AP, NEA, TSN, PFW) 1992-Chris Doleman, DE (AP, FD, FN, PFW, TSN, UPI); Randall McDaniel, G (AP, CPFN, FD, FN, PFW, NEA, TSN); Audray McMillian, CB (AP, CPFN, FD, PFW, UPI); Gary Zimmerman, T (FN, NEA, UPI); Todd Scott, S (FD, FN, UPI); Harry Newsome, P (FN)
- 1993-Randall McDaniel, G (AP, CPFN, PFW, TSN, SI); John Randle, DT (AP, PFW, FD) 1994–Cris Carter, WR (AP, PFW, PFWA, CPFN, FD
- TSN, SI, USA); Randall McDaniel, G (AP, PFW, PFWA, CPFN, FD, TSN, USA); John Randle, DT (AP, PFW, PFWA, CPFN, FD, TSN, USA); Fuad Reveiz, K (PFW, PFWA, FD, SI)
- 1995-Randall McDaniel, G (AP, CPFN, PFW, PFWA); John Randle, DT (AP, CPFN, PFW, PFWA, TSN) 1996-Cris Carter, WR (SI); Randall McDaniel, G (AP,
- CPFN, FD, PFWA, PFW, TSN, USA); John Randle, DT (AP, FD, PFW, PFWA, TSN, USA)
- 1997-Cris Carter, WR (USA); Randall McDaniel, G (TSN, USA); John Randle, DT (AP, PFW, CPFW,
- TSN), Todd Steussie, T (FD)

 1998–Gary Anderson, K (AP, SI, PFW, CPFN, TSN, FD, USA); Jeff Christy, C (SI); Randall Cunningham, OB (AP, SI, PFW, FD, CPFN); Robert Griffith, S (TSN, CPFN); Jimmy Hitchcock, CB (CPFN); Randall McDaniel, G (AP, SI, PFW, CPFN, TSN, FD, USA); Randy Moss, WR (AP, SI, PFW, CPFN, TSN, FD, USA); John Randle, DT (AP, PFW, CPFN, TSN, FD, USA); Todd Steussie, T (SI)
- 1999-Mitch Berger, P (PFW, CPFN, TSN); Cris Carter, WR (AP, FD, PFW, SI); Jeff Christy, C (PFW); Randall McDaniel, G (USA); Randy Moss, WR (USA); John Randle, DT (USA)
- 2000-Daunte Culpepper, OB (USA); Randy Moss, WR (AP, SI, PFW, CPFN, TSN, FD, USA) 2003-Matt Birk, C (TSN); Randy Moss, WR (AP,
- FD. PFW)



- 2004-Kevin Williams, DT (AP, PFW, TSN) 2005-Darren Sharper, S (PFW, SI, TSN) -Steve Hutchinson, G (PFW, TSN), Kevin Williams, DT (AP, PFW, TSN)
- 2007-Steve Hutchinson, G (AP, PFW, TSN), Adrian Peterson, RB (TSN), Kevin Williams, DT (AP,
- 2008-Jared Allen, DE (AP), Steve Hutchinson, G (AP, TSN, PFW), Adrian Peterson RB (AP, TSN, PFW), Kevin Williams DT (AP)
- 2009-Jared Allen DE (AP, PFW), Steve Hutchinson G (AP, PFW), Adrian Peterson RB (AP, PFW), Kevin Williams DT (AP, PFW)

ALL-NFC

- 1970-Mick Tingelhoff, C (AP); Carl Eller, DE (AP, UPI); Alan Page, DT (AP, UPI); Paul Krause, S (UPI)
- -Carl Eller, DE (AP, UPI, TSN); Alan Page, DT (AP, UPI, TSN); Ron Yary, T (AP, UPI, TSN); Bob Grim, WR (UPI, TSN); Paul Krause, DB (UPI, TSN)
- 1972-Carl Eller, DE (TSN, AP); Paul Krause, DB (UPI, AP, TSN); Alan Page, DT (UPI, AP, TSN); Fran Tarkenton, QB (UPI, TSN); Ron Yary, T (UPI, AP, TSN)
- 1973-Carl Eller, DE (PFWA, AP, UPI, TSN); John Gilliam, WR (UPI, TSN); Paul Krause, S (UPI TSN, AP, PFWA); Alan Page, DT (PFWA, AP, UPI, TSN); Ron Yary, T (AP, PFWA, TSN, UPI); Bobby Bryant, DB (PFWA) 1974-Chuck Foreman, RB (AP, UPI, TSN, PFW); Alan
- Page, DT (AP, UPI, TSN, PFW); Nate Wright, DB (PFW); Ron Yary, T (AP, UPI, TSN, PFW)
- (PrW); KON Yaly, I (Ar, UPI, LON, FrW) 1975–Carl Eller, DE (AP, UPI); Chuck Foreman, RB (AP, UPI); Paul Krause, S (AP, UPI); Alan Page, DT (AP, UPI); Fran Tarkenton, QB (AP, UPI); Ed White, G (AP, UPI); Ron Yany, T (AP, UPI) 1976-Sammy White, WR (UPI); Ron Yary, T (AP
- UPI); Ed White, G (UPI); Fran Tarkenton, QB (UPI); Chuck Foreman, RB (AP, UPI); Alan Page, DT (AP, UPI)
- 1977-Matt Blair, LB (TSN); Chuck Foreman, RB (PFW, TSN); Alan Page, DT (UPI); Sammy White, WR (PFW); Ron Yary, T (UPI, PFW, TSN) 1978-Matt Blair, LB (UPI, PFW); Sammy White,
- WR (IIPI) 1979-Ahmad Rashad, WR (UPI, PFW, SN); Matt Blair. LB (PFW)
- 1980-Matt Blair, LB (UPI); Ahmad Rashad, WR (UPI)
- 1981-Joe Senser, TE (UPI) 1982-Doug Martin, DE (UPI, PFW)
- 1986–Tommy Kramer, QB (UPI) 1987–Joev Browner, S (UPI, PFW, FN); Chris Doleman,
- DE (UPI, PFW, FN); Gary Zimmerman, T (UPI, PFW, FN); Steve Jordan, TE (UPI); Anthony Carter, WR (FN)
- 1988-Joev Browner, S (UPI); Carl Lee, CB (UPI); Garv
- Zimmerman, T (UPI) 1989-Chris Doleman, DE (UPI, PFW); Keith Millard, DT (UPI, PFW); Randall McDaniel, G (PFW); Joey Browner, S (PFW)
- 1990-Joey Browner, S (UPI, FN); Randall McDaniel, G

- (UPI); Carl Lee, CB (FN); Henry Thomas, DT (FN) 1993-Randall McDaniel, G (UPI, FN); John Randle, DT
- (UPI, FN); Chris Doleman, DE (UPI) -Cris Carter, WR (FN, UPI); Randall McDaniel G (FN, UPI); John Randle, DT (FN, UPI); Fuad
- Reveiz, K (FN, UPI); Jack Del Rio, LB (FN) 1995-Randall McDaniel, G (FN, UPI), David Palmer, PR (FN), John Randle, DT (FN, UPI)
- 1996-Randall McDaniel, G (UPI, FN); John Randle, DT (UPI)
- 1997-Cris Carter, WR (FN); Randall McDaniel, G (PFW, FN); David Palmer, PR (PFW); John Randle, DT (PFW, FN, USA); Todd Steussie, T (PFW, FN)
- 1998-Gary Anderson, K (FN, PFW); Jeff Christy, C (FN, PFW); Randall Cunningham, QB (FN, PFW); Randall McDaniel, G (FN, PFW); Randy Moss, WR (FN, PFW); John Randle, DT (FN, PFW); Dwayne Rudd, LB (FN); Todd Steussie, T (PFW)
 - 1999-Mitch Berger, P (PFW); Cris Carter, WR (PFW); Jeff Christy, C (PFW)
 - 2000-Matt Birk, C (PFW, FN); Daunte Culpepper, QB (PFN); Randy Moss, WR (CPFW,FN); Robert Smith, RB (PFW, FN)
 - 2002-Randy Moss, WR (PFW)
- 2003-Matt Birk, C (PFW); Randy Moss, WR (PFW) 2004-Daunte Culpepper, QB (PFW); Kevin Williams, DT (PFW)
- 2005-Koren Robinson, KR (PFW); Darren Sharper, S (PFW)
- 2006-Stève Hutchinson, G (PFW), Pat Williams, DT (PFW)
- 2007-Matt Birk, C (PFW), Steve Hutchinson, G (PFW), Adrian Peterson, RB (PFW), Darren Sharper, S (PFW), Kevin Williams, DT (PFW), Pat Williams, DT (PFW)
- 2008-Steve Hutchinson, G (PFW), Adrian Peterson, RB (PFW), Kevin Williams, DT (PFW), Antoine Winfield, CB (PFW)

NFL COACH OF THE YEAR

1969-Bud Grant (PFW, TSN) 1992-Dennis Green (Washington Touchdown Club) 1998-Dennis Green (SI, Maxwell Club)

NFC COACH OF THE YEAR

1992-Dennis Green, (UPI, CPFN)

NFL OFFENSIVE PLAYER OF THE YEAR

1975-Fran Tarkenton, QB (PFW) 1998-Randall Cunningham, QB (CPFW)

NFL DEFENSIVE PLAYER OF THE YEAR 1971-Alan Page, DT (PFW)

1973-Alan Page, DT (PFW) 1989-Keith Millard, DT (AP, PFW)

NFC PLAYER OF THE YEAR 1974-Chuck Foreman (TSN) 1975-Fran Tarkenton (TSN) 1998-Randall Cunningham, QB (FN)

NFC DEFENSIVE PLAYER OF THE YEAR

1992-Chris Doleman, DE (UPI)

NFL LINEMAN OF THE YEAR 1973-Alan Page, DT (PFWA)

NFL COMEBACK PLAYER OF THE YEAR 1986-Tommy Kramer, QB (PFW)

NFL ROOKIE OF THE YEAR

1963-Paul Flatley, WR (AP, UPI, NEA, TSN) 1973-Chuck Foreman, RB (AP, PFWA) 1976–Sammy White, WR (AP, PFWA) 1998–Randy Moss, WR (TSN, FN, PFW, SI) 2007-Adrian Peterson, RB (TSN, PFW, SI) 2009-Percy Harvin, WR/KR (Pepsi)

NFL OFFENSIVE ROOKIE OF THE YEAR

1973-Chuck Foreman, RB, (PFW) 1976-Sammy White, WR, (PFW, PD) 1998–Randy Moss, WR (AP, FD, CPFW) 2007–Adrian Peterson, RB (AP, PFW) 2009-Percy Harvin, WR/KR (AP, PFW)

NFL DEFENSIVE ROOKIE OF THE YEAR

1994-Dewayne Washington, CB (PFN)

WALTER PAYTON AWARD-NFL MAN OF THE YEAR

1999-Cris Carter

NEL ALLIMNI PLAYERS OF THE YEAR

1988-Anthony Carter (WR), Joey Browner (DB) 1992-Randall McDaniel (OL)

1994-Cris Carter (WR)

1998-Gary Anderson (ST), Randall Cunningham (QB),

Randy Moss (WR), John Randle (DL) 2000–Cris Carter (WR), Daunte Culpepper (QB) 2006-Steve Hutchinson (OL)

2008-Adrian Peterson (RB)

2009–Steve Hutchinson (OL), Jared Allen (DL)

NFL ALUMNI CAREER ACHIEVEMENT AWARD

1995-Alan Page

NFC ROOKIE OF THE YEAR

1973-Chuck Foreman, RB (Wheaties, TSN) 1976-Sammy White, WR (UPI, TSN, NEA) 1998-Randy Moss, WR (PFWA)

NFC OFFENSIVE ROOKIE OF THE YEAR

1998-Randy Moss, WR (PFWA)

1 DOD YARD CLUB

(For the outstanding blocker in the NFL) 1969-Mick Tingelhoff C 1975-Ron Yary, OL

PRO BOWL PLAYERS 1961-Hugh McElhenny, HB; Jerry Reichow, E

1962-Tommy Mason, HB 1963-Tommy Mason, HB; Grady Alderman, T; Rip

Hawkins, LB 1964–Tommy Mason, HB; Grady Alderman, T; Mick

Tingelhoff, C; Fran Tarkenton, QB, Bill Brown, RB 1965-Grady Alderman, T; Bill Brown.FB: Fran Tarkenton, QB: Mick Tingelhoff, C

1966-Paul Flatley, E; Grady Alderman, T; Milt Sunde, G; Mick Tingelhoff, C

1967-Mick Tingelhoff, C; Grady Alderman, T; Bill

Brown, FB 1968-Mick Tingelhoff, C; Bill Brown, FB; Carl Eller, DE; Jim Marshall, DE; Alan Page, DT

1969-Carl Eller, DE; Joe Kapp, QB; Paul Krause, S; Gary Larsen, DT; Jim Marshall, DE; Alan Page, DT; Gene Washington, WR; Mick Tingelhoff, C

1970-Fred Cox, K; Carl Eller, DE; Karl Kassulke, S; Gary Larsen, DT; Dave Osborn, HB; Alan Page, DT; Gene Washington, WR

1971-Carl Eller, DE; Alan Page, DT; Paul Krause, DB; Ron Yary, T; Bob Grim, WR

1972-John Gilliam, WR; Paul Krause, DB; Alan Page, DT; Ron Yary, T 1973-Chuck Foreman, RB; John Gilliam, WR; Paul

Krause, S; Alan Page, DT; Jeff Siemon, LB; Ron Yary, T; *Carl Eller, DE 1974-Carl Eller, DE; Chuck Foreman, RB; John

Gilliam, WR; Paul Krause, S; Alan Page, DT; *Fran Tarkenton, QB; Ron Yary, T 1975-Bobby Bryant, DB; Chuck Foreman, RB; John

Gilliam, WR; Paul Krause, S; Alan Page, DT; Jeff Siemon, LB; *Fran Tarkenton, QB; Ed White,

Anthony Carter

G: Ron Yarv. T

1976-Jeff Siemon, LB: Ed White, G: Ron Yarv, T: Sammy White, WR; *Chuck Foreman, RB; *Fran Tarkenton, QB; *Alan Page, DT

1977-Matt Blair, LB; Chuck Foreman, RB; Jeff Siemon, LB; Ed White, G; Sammy White, WR; Ron Yary, T

1978-Matt Blair, LB; Ahmad Rashad, WR

1979-Matt Blair, LB; Ahmad Rashad, WR 1980-Matt Blair, LB; Ahmad Rashad, WR

1981-Matt Blair, LB: Ahmad Rashad, WR: *Joe Senser, TE

1982-Matt Blair, LB

1984-Jan Stenerud, K

1985-Joey Browner, special teams

1986-Tommy Kramer, QB; Joey Browner, S; Steve Jordan, TE

1987-Joey Browner, S; Chris Doleman, DE; Scott Studwell, LB; Anthony Carter, WR; Steve Jordan, TE; Gary Zimmerman, T

1988-Joey Browner, S; Chris Doleman, DE; Carl Lee, CB; Keith Millard, DT; Scott Studwell, LB; Anthony Carter, WR; Steve Jordan, TE; Wade Wilson, QB; Gary Zimmerman, T 1989-Joey Browner, S; Chris Doleman, DE; Carl Lee,

CB; Keith Millard, DT; Steve Jordan, TE; Randall McDaniel, G; Gary Zimmerman, T

1990-Joey Browner, S; Chris Doleman, DE; Carl Lee, CB; Steve Jordan, TE; Randall McDaniel, G

1991-Steve Jordan, TE; Randall McDaniel, G; Henry Thomas NT 1992-Chris Doleman, DE: Randall McDaniel, G:

Audray McMillian, CB: Todd Scott, S: Henry Thomas, DT; Gary Zimmerman, T 1993-Cris Carter, WR; Chris Doleman, DE; Randall

McDaniel, G: John Randle, DT 1994-Cris Carter, WR; Jack Del Rio, LB:

Randall McDaniel, G; Warren Moon, QB: John Randle, DT: Fuad Reveiz, K 1995-Cris Carter, WR; Randall McDaniel, G; Warren

Moon OR John Randle DT 1996–Cris Carter, WR; Randall McDaniel, G; John

Randle, DT 1997-Cris Carter WR: Randall McDaniel G: John

Randle, DT; Todd Steussie, T

1998-Gary Anderson, K; Cris Carter, WR; Jeff Christy, C; Randall Cunningham, QB; *Ed McDaniel, LB; Randall McDaniel, G; Randy Moss, WR; John Randle, DT; Robert Smith, RB; Todd Steussie, 7 1999-Mitch Berger, P; Cris Carter, WR; Jeff Christy, C;

Randall McDaniel, G; Randy Moss, WR 2000-Matt Birk, C; Cris Carter, WR; Daunte Culpepper, QB; Robert Griffith, S; *Randy Moss,

*Robert Smith, RB; Korey Stringer, T 2001-*Matt Birk, C; Byron Chamberlain, TE

2002-Michael Bennett, RB; *Randy Moss, WR 2003-Matt Birk, C; Corey Chavous, S;

Daunte Culpepper, QB; *Randy Moss, WR 2004-Matt Birk, C; Daunte Culpepper, QB; Kevin Williams, DT

2005-Koren Robinson, KR; Darren Sharper, S 2006-Matt Birk, C; Steve Hutchinson, G; Kevin Williams, DT; Pat Williams, DT

2007-Matt Birk, C; Steve Hutchinson, G; Adrian Peterson, RB; Tony Richardson, FB; Darren Sharper, S; Kevin Williams, DT; Pat Williams, DT 2008-Jared Allen, DE; Steve Hutchinson, G; Adrian

Peterson, RB; Kevin Williams, DT; Pat Williams, DT; Antoine Winfield, CB 2009-Jared Allen, DE; Heath Farwell, LB; *Brett Favre,

QB: *Percy Harvin, WR/KR: Steve Hutchinson, G: *Bryant McKinnie, T: Adrian Peterson, RB: *Sidney Rice. WR: *Kevin Williams, DT; *Antoine Winfield, RB.

Rold - Starter *Nid not play

AP-Associated Press; CPFN-College & Pro Football Newsweekly; FD-Football Digest; FN-Football News; NEA-Newspaper Enterprise Assoc.; PFW-Pro Football Weekly: PFWA-Pro Football Writers of America: SI-Sports Illustrated; TSN-The Sporting News; UPI-United Press International: USA-USA Today

VIKINGS PRO BOWL HONOREES

MOST PRO BOWL SEASONS

11	Randall McDaniel, G	1989-99
9	Alan Page, DT	1968-76
8	Cris Carter, WR	1993-00
7	Ron Yary, T	1971-77
6	Joey Browner, S	1985-90
6	Matt Blair, LB	1977-82
6	Chris Doleman, DE	1987-90, '92-93
6	Carl Eller, DE	1968-71, '73-74
6	Paul Krause, S	1969, '71-75
6	Steve Jordan, TE	1986-91
6	John Randle, DT	1993-98
6	Mick Tingelhoff, C	1964-69
6	Matt Birk, C	2000-01, '03-04, '06-07

MOST PRO BOWL STARTS

11	Randall McDaniel, G	1989-99
7	Alan Page, DT	1968-71, '73-75
7	Ron Yary, T	1971-77
6	John Randle, DT	1993-98
5	Chris Doleman, DE	1987-90, '92
	,	•

2006			(COACH: BRAD	CHILDRESS		RI	ECORI	D: 6-10	
9/11 9/17 9/24 10/1 10/8 10/22 10/30 11/5 11/12 11/12 11/12 11/12 11/12 11/12 12/3 12/10 12/17 12/21 12/31	W	19-16 16-13 OT 16-19 12-17 26-17 31-13 7-31 3-9 17-23 20-24 31-26 13-23 30-20 13-26 7-9 21-41	@ Washington Carolina Chicago @ Buffalo Detroit @ Seattle New England @ San Francisco Green Bay @ Miami Arizona @ Chicago @ Detroit NY Jets @ Green Bay St. Louis	90,608 63,623 63,754 71,972 63,906 68,118 63,819 65,088 63,924 73,070 63,483 62,221 60,861 63,677 70,864 63,557	USUAL STARTERS () GAI OFFENSE WR Travis Taylor (16) LT Bryant McKinnie (16) LG Steve Hutchinson (16) C Matt Birk (16) RG Artis Hicks (14) RT Marcus Johnson (10) TE Jim Kleinsasser (12) WR Troy Williamson (11) DB Brad Johnson (14) RB Chester Taylor (15) FB Tony Richardson (7) bold/purple= Pro Bowler)	DEF DE I DT I DE I LB I LB I CB I SS I	Cevin W Pat Will Cenechi Ben Lebe Iapoleor J. Hen Antoine Fred Sm Darren S	Scott (13) illiams (16) illiams (16) Udeze (18) in Harris (16) derson (16) Winfield (10) Sharper (18) Smith (14)	16) (5) 14) 6) 16)
			Minn	Onn	Ruching	ΔH	Vrle	Δvn	I ona	T

			Minn			Opp.
Total First Downs						
Rushing			8	<u>/</u>		53
Passing			16]		192
Penalty			2	j		27
3rd Down: Made/Att						
3rd Down: Pct						
4th Down: Made/Att			15/2	1		7/13
4th Down: Pct						
Possession Avg			31:3	7		28:23
Total Net Yards			494	3		.4803
Avg. Per Game			308.			300.2
Total Plays			102	5		977
Avg. Per Play			4.	3		4.9
Net Yards Rushing						
Avg. Per Game			113.	3		61.6
Total Rushes			44)		348
Net Yards Passing			312	3		.3818
Avg. Per Game			195)		238.6
Sacked/Yards Lost			43/27		3	0/197
Gross Yards Passing						
Att./Completions			540/33	······	59	9/355
Completion Percentage			61	5		59.3
Had Intercepted			2))		21
Punts/Average			94/42	1	79	1/45 4
Net Punting Avg.			94/35	 5	70	7/37.8
Penalties/Yards			123/90	3	11	2/899
Fumbles/Ball Lost			31/1)	1 1	25/15
Touchdowns						
Rushing						
Passing			1	2		15
Returns			!	7 7		13
110101113						0
Score by Periods	1	2	3	4		Ţ

VIKINGŚ OPPONENTS			6 7	49 129	54 73	110 68	3	282 327
Scoring	Ru	Re	Rt	1 pt.	2 pt.	FG	S	Т
Longwell				27/28		21/25		90
C. Taylor	6	0	0					36
Robinson	0	4	0					24
McMullen	0	2	1					18
Pinner	3	0	0					18
T. Taylor	0	3	0					18
Moore	0	- 1	1					12
Dugan	0	- 1	0					6
Fason	1	0	0					6
Henderson	0	0	1					6
Jackson	1	0	0					6
Br. Johnson	1	0	0					6
Leber	0	0	1					6
Owens	0	- 1	0					6
Smoot	0	0	1					6
Wiggins	0	- 1	0					6
K. Williams	0	0	1					6
Winfield	0	0	1					6
VIKINGS	12	13	7	27/28	0/4	21/25		282
OPPONENTS	9	15	8	31/31	0/1	34/40	1	327
Field Goals			1-19	20-29	30-39	40-49		50+
Longwell			2/2	7/7	8/8	4/6		0/2
VIKINGS			2/2	7/7	8/8	4/6		0/2
OPPONENTS			0/0	16/16	3/5	9/13		6/6
Longwoll: /AGC 54	N 210	2) (2)				266 416)	/27C	

Longwell: (46G, 54N, 31G) (26G, 22G, 51B, 19G) (31G, 26G, 41G) (37G, 49G) (26G, 20G) (33G, 46N) () (21G) (34G) (35G, 19G) (40G) (23G, 30G) (30G)

46) (426, 536)												
Passing B. Johnson	Att. 439	Cmp. 270	Yards 2750	Pct 61.5	Yd./Att. 6.3	TD 9	TD% 2.1	Int. 15	Int% 3.4	Lg 46	Sack/Lost 29/200	Rating 72.0
Jackson Bollinger	81 18	47 13	475 146	58.0 72.2	5.9 8.1	2	2.5 0.0	4	4.9 5.6	50 50	8/37 6/42	62.5 72.9
Longwell	1	1	16	100.0	16.0	Ĭ	100.0	Ó	0.0	16t	0/0	158.3
Moore VIKINGS OPPONENTS	540 599	332 355	15 3402 4015	100.0 61.5 59.3	15.0 6.3 6.7	1 13 15	100.0 2.4 2.5	20 21	0.0 3.7 3.5	15t 50 82t	0/0 43/279 30/197	158.3 72.2 73.1

bold/purple= Pro	Powle			,	,	
Rushing C. Taylor Pinner Moore Fason Jackson Richardson Be. Johnson T. Taylor VIKINGS OPPONENTS	DOWIE	Att. 303 43 24 18 29 15 5 4 1 442 348	Yds. 1216 190 131 99 82 77 12 8 5 1820 985	Avg. 4.0 4.6 5.5 5.5 2.8 5.1 2.4 2.0 5.0 4.1 2.8	Long 95t 21 15 10 13 3 5 5 95t 59t	TD 6 3 0 1 1 1 0 0 0 0 12 9
Receiving T. Taylor Moore Wiggins C. Taylor Wilgins C. Taylor Williamson Robinson McMullen Richardson Be. Johnson Dugan Kleinsasser Owens Nance Fason Pinner VIKINGS OPPONENTS		No. 57 46 46 422 37 29 23 13 9 8 7 6 4 4 3 3 2 3355	Yds. 651 468 386 288 455 381 307 111 156 40 47 45 33 19 15 3402 4015	Avg. 11.4 10.2 8.4 6.9 12.3 13.1 13.3 8.5 17.3 5.0 6.7 7.5 8.3 6.3 7.5 10.2	Long 36 50 24 46 40t 40t 25 40 10 14 16t 12 12 8 50 82t	TD 3 1 1 0 0 0 4 2 0 0 1 1 0 0 0 1 3 1 5
Punt Returns Moore Gordon Smith VIKINGS OPPONENTS	No. 36 1 1 38 50	FC 9 0 0 9 21	Yds 365 1 8 374 485	Avg 10.1 1.0 8.0 9.7 9.7	Long 71t 1 8 71t 45t	TD 1 0 1 1 1 1
Kickoff Returns Be. Johnson Williamson Pinner Moore Owens Rosenthal VIKINGS OPPONENTS		No. 45 14 4 1 1 1 66 59	Yds 1054 324 76 25 0 13 1492 1369	Avg 23.4 23.1 19.0 25.0 0.0 13.0 22.6 23.2	65 44 24 25 0 13 65 99t	TD 0 0 0 0 0 0 0 0 1
Punting Kluwe Longwell VIKINGS OPPONENTS	No. 93 1 94 79	Yds 3934 27 3961 3583	Avg 42.3 27.0 42.1 45.4	Net 35.6 27.0 35.5 37.8	TB 120 LI 7 28 6 0 1 2 7 29 6 11 17 6	8 0 7 0 8 0

Defensive Leaders:

Determine Leaders:

Tackles - Henderson (142), Smith (98), Harris (96), Sharper (93), Winfield (88)

Sacks - Scott (5.5), K. Williams (5.0), Edwards (3.0), Henderson (3.0), Leber (3.0), Mitchell (3.0), Harris (2.5), Sharper (1.0), Smith (1.0), Thomas (1.0), P.

Williams (1.0), Team (1.0).
Interceptions, TDs - Smith (4), Winfield (4,1), Sharper (4), Harris (3), Henderson (2,1), Griffin (2), Smoot (1,1), Leber (1).

al Eiret No	wne		Minn.	Opp
12/30	L	19-22 OT	@ Denver	76,084
12/23	L	21-32	Washington	63,634
12/17	W	20-13	Chicago	63,800
12/9	W	27-7	@ San Francisco	68,050
12/2	W	42-10	Detroit	62,996
11/25	W	41-17	@ N.Y. Giants	78,591
11/18	W	29-22	Oakland	62,960
11/11	L	0-34	@ Green Bay	70,945
11/4	W	35-17	San Diego	63,043
10/28	L	16-23	Philadelphia	63,019
10/21	L	14-24	@ Dallas	63,432
10/14	W	34-31	@ Chicago	62,174
9/30	L	16-23	Green Bay	63,779
9/23	L	10-13	@ Kansas City	78,038
9/16	L	17-20 OT	@ Detroit	61,771
9/9	W	24-3	Atlanta	62,815

12/23	L	21-32	Washington	63,634
12/30	L	19-22 OT	@ Denver	76,084
			Minn.	Opp.
			294	
Rushing			131	67
Passing			139	222
			24	
3rd Down: I	Made/A	tt	69/200	94/234
3rd Down: I	Pct		34.5	40.2
4th Down: I	Made/At	t	7/13	7/18
			53.8	
			29:22	
Total Net Yard	S		5379	5410
Avg. Per Ga	me		336.2	338.1
Total Plays			964	1063
Avg. Per Pla	av		5.6	5.1
			2634	
Avg. Per Ga	me		164.6	74.1
			494	
			2745	
			171.6	
Sacked/Yar	ds I nst		38/193	38/275
Gross Yard	s Passir	na	2938	4500
Att /Comple	tions	·9 ····	432/249	646/415
Completion	Percen	tage	57.6	64.2
Had Interce	nted		14	15
Punts/Average			81/44.7	82/46 1
Net Punting Av	vn		81/37.0	82/40.5
Penalties/Yard	is		86/662	110/763
Fumbles/Ball I	l nst		27/16	37/16
Touchdowns			43	32
Rushing			22	7
			12	

Score by Periods Vikings Opponents		8		2 107 110	3 66 60	4 110 72	OT 0 6	T 365 311
Scoring	Ru	Re	Rt	1 pt.	2 pt.	FG	S	T
Longwell				39/40		20/24		99
Peterson	12	1	0					78
Taylor	7	0	0					42
Rice	0	4	0					24
Jackson	3	0	0		2			22
Wade	0	3	0					18
K. Williams	0	0	2					12
Allison	0	0	1					6
Edwards	0	0	1					6
Ferguson	0	1	0					6
Greenway	0	0	1					6
Griffin	0	0	1					6
Kleinsasser	0	1	0					6
Sharper	0	0	1					6
Shiancoe	0	1	0					6
Smith	Õ	Ó	Ť					6
Williamson	0	1	0					6
Winfield	0	0	1					6
Bollinger	0	0	0		1			2
VIKINĞS	22	12	9	39/40	3/3	20/24	1	365
OPPONENTS	7	22	3	31/31	0/1	28/32	2	311
Field Goals Longwell VIKINGS		1	0/0 0/0 0/0	20-29 3/3 3/3	30-39 6/6 6/6	40-49 10/11 10/11		50+ 1/4 1/4

VIKINGS	0/0	3/3	6/6	10/11	1/4
OPPONENTS	0/0	7/7	10/10	10/12	1/3
Longwell: (49G), (320	G, 52N), (22), (44G,	35G,	48G), (480	G, 55G), (4	I8N), (39G,
32G, 48G), (57N), (),					
(53N) (22G)		,-		,	. ,.

(53M), (226) Opponents: (44N, 45G), (30G, 48N, 37G), (39G, 49G), (28G, 44G, 33G), (32G), (50N, 45G), (20G, 59N, 27G, 25G), (36G), (39G, 24G), (42G, 30G, 42G, 49G, 52G), (48G), (37G), (29G, 47G), (26G), (43G, 30G)

Passing	Att.	Cmp.	Yards	Pct	Yd./Att.	TD	TD%	Int.	Int%	Lg	Sack/Lost	Rating
Jackson	294	171	1911	58.2	6.5	9	3.1	12	4.1	71	19/70	70.8
Holcomb	83	42	515	50.6	6.2	2	2.4	1	1.2	40	12/87	73.1
Bollinger	50	33	391	66.0	7.8	1	2.0	1	2.0	50	7/36	88.0
Rice	2	2	94	100.0	47.0	0	0.0	0	0.0	79	0/0	118.8
Kluwe	1	1	27	100.0	27.0	0	0.0	0	0.0	27	0/0	118.8
Moore	1	0	0	0.0	0.0	0	0.0	0	0.0	0	0/0	39.6
Taylor	1	0	0	0.0	0.0	0	0.0	0	0.0	0	0/0	39.6
VIKINGS	432	249	2938	57.6	6.8	12	2.8	14	3.2	79	38/193	74.2
OPPONENTS	646	415	4500	64.2	7.0	22	3.4	15	2.3	81t	38/275	86.3

USUAL STARTERS () GAMES S OFFENSE	DEFENSE
WR Bobby Wade (12)	DE Kenechi Udeze (15)
LT Bryant McKinnie (16)	DT Kevin Williams (16)
LG Steve Hutchinson (16)	DT Pat Williams (16)
C Matt Birk (16)	DE Ray Edwards (11)
RG Anthony Herrera (12)	LB Ben Leber (10)
RT Ryan Cook (16) ` ´	LB E.J. Henderson (16)
TE Visanthe Shiancoe (15)	LB Chad Greenway (16)
TE Jim Kleinsasser (10)	CB Antoine Winfield (10)
WR Robert Ferguson (8)	CB Cedric Griffin (16)
QB Tarvaris Jackson (12)	SS Darren Sharper (16)
RB Adrian Peterson (9)	FS Dwight Smith (13)
FB Tony Richardson (3)	• , ,
bold/purple= Pro Bowler	

noin/hathie= Lio	DUWIE	1				
Rushing Peterson Taylor Jackson Moore Williamson Bollinger Tahi Richardson Dugan Allison Wade VIKINGS OPPONENTS		Att. 238 157 54 20 2 5 6 7 2 2 2 1 494 379	Yds. 1341 844 260 113 29 18 15 13 7 3 -9 2634 1185	Avg. 5.6 5.4 4.8 5.7 14.5 3.6 2.5 1.9 3.5 1.5 -9.0 5.3	Long 73t 84t 32 17 26 10 6 4 4 3 3 -9 84t 30t	TD 12 7 3 0 0 0 0 0 0 0 0 0 0 0 22 7
Receiving Wade Ferguson Rice Taylor Shiancoe Peterson Williamson Richardson Allison Dugan Moore Kleinsasser Mills Tahi VIKINGS OPPONENTS		No. 54 32 31 29 27 19 18 11 8 7 6 4 2 1 249 415	Yds. 647 391 396 281 323 268 240 89 122 57 48 43 26 7 2938 4500	Avg. 12.0 12.2 12.8 9.7 12.0 14.1 13.3 8.1 15.3 8.1 10.8 13.0 7.0 11.8 10.8	40 71 60t 50 79 60t 60t 12 35 27 20 26 18 7 79 81t	TD 3 1 4 0 0 1 1 1 1 0 0 0 0 0 1 2 2 2 2 2
Punt Returns Wade Moore VIKINGS OPPONENTS	No. 16 13 29 43	FC 11 8 19 6	Yds 112 130 242 440	Avg 7.0 10.0 8.3 10.2	17 42 42 89t	TD 0 0 0 1
Kickoff Returns Allison Williamson Peterson Gordon Dugan Grigsby Moore Shiancoe VIKINGS OPPONENTS		No. 20 17 16 2 1 1 1 1 59 65	Yds 574 387 412 48 18 2 20 0 1461 1441	28.7 22.8 25.8 24.0 18.0 2.0 20.0 0.0 24.8 22.2	Long 104t 56 53 27 18 2 20 0 104t 55	TD 1 0 0 0 0 0 0 0 0 1 0 0
Punting Kluwe Vikings Opponents	No. 81 81 82	Yds 3621 3621 3780	Avg 44.7 44.7 46.1	Net 37.0 37.0 40.5	TB 120 9 34 9 34 11 33	LG BK 70 0 70 0 69 0

Defensive Leaders:

Tackles - Henderson (155), Greenway (130), Leber (88), Griffin (81), Sharper

Tackles - Henderson (155), Greenway (130), Leber (88), Griffin (81), Sharper (90).

Sacks - Edwards (5,0), Leber (5,0), Udeze (5,0), Henderson (4,5), Robison (4,5), S. Johnson (3,0), K. Williams (3,0), P. Williams (2,0), TEAM (2,0), Evans (1,0), Grigsby (1,0), James (1,0), Mitchell (1,0), Interceptions, TDs - Smith (4,1), Sharper (4,1), K. Williams (2,2), Greenway (2,1), Wirnfeld (1,1), Gordon (1), Leber (1).

2008			CUA	CH: BKA	D CHILDRES	58			RECUI	KD: 10-6	1
9/14 L 15 9/21 W 20 9/28 L 17 10/16 W 12 10/19 L 11 11/12 W 20 11/19 L 20 11/19 L 31 11/23 W 33 11/30 W 33 11/30 W 32 12/21 L 17	5-18 India 0-10 Carolo 7-30 at Te 0-2-10 Detrc 1-48 at Ch 3-21 House 3-27 Greet 3-19 at Ta 0-12 at Ja 4-14 Chica 0-16 at De 5-14 at Atlan	innessee ww Orleans bit ilcago ston n Bay impa Bay cksonville ago stroit	71,004 63,585 62,628 69,143 70,015 62,867 62,235 62,839 63,845 65,278 65,064 63,722 50,444 64,457 62,889 63,761	(\$0) (\$0) (\$0) (\$0) (\$0) (\$0) (\$0) (\$0)	OFFENSE WR Bobb TE Visant LT Bryant LG Steve C Math RG Antho RT Ryan TE Jim K WR Bern QB Gus F RB Adria	y Wade (14) he Shiancoe t McKinnie (1 Hutchinson	(15) 2) (16) 16) 1) 14)	DE DI DI DE LB LB CE CE SS FS	FENSE Jared Kevin Pat W Ray Ed Chad G Napole Antoin Cedric Darrer	Allen (16) Williams (14) Illiams (14) Illiams (15) ber (15) breenways (15) on Harris Griffin (15) I Sharper (14) U Williams	(16) 1) (15) (5) (16) 5)
PLAYOFFS				,							
1/4/09 L 14 Total First Downs		delphia Minn. 292	61,746	(SO) Opp. 255	Receiving Wade		No. 53	Yds. 645	Avg. 12.2	Long 59t	TD 2
Rushing. Passing. Penalty. 3rd Down: Made// 3rd Down Pct. 4th Down Pct. 4th Down Pct. Possession Avg. Total Net Yards. Avg. Per Game. Total Plays. Avg. Per Play. Net Yards Rushing.	Att	119 150 23 86/218 39.4 99/18 50.0 31:19 5294 330.9 1014 5.2 2338			Berrian Taylor Shiancoe Peterson Tahi Rice Allison Kleinsasser Mills Ferguson Dugan Tykings OPPONENTS		48 45 42 21 16 15 10 6 5 3 2 1 267 324	964 399 596 125 37 141 109 92 65 25 12 7 3217 3753	20.1 8.9 14.2 6.0 2.3 9.4 10.9 15.3 13.0 8.3 6.0 7.0 12.0 11.6	99t 47t 40 16 7 23t 21 34 23 9 9 7 99t 75	2 7 2 7 0 0 4 0 0 0 0 0 22 15
Avg. Fer Galme Total Rushes Net Yards Passing. Avg. Per Game Sacked/Yards Los Gross Yards Attempts:Complet Completion Pct. Had Intercepted. Punts:Average Net Punting Avg. Penallies:Yards. Fumbles:Ball Lost Touchdowns			10	12 80/43.5 39.1 19/1002 34/13	Interceptions Leber Sapp Winfield M. Williams Sharper Gordon Johnson Griffin VIKINGS OPPONENTS		No. 2 2 2 2 2 1 1 1 1 1 1 1 1 1 1 7	Yds. 29 13 5 -1 12 0 0 -2 56 329	Avg. 14.5 6.5 2.5 -0.5 12.0 0.0 -2.0 4.7 19.4	28 14 4 0 12 0 0 -2 28 59t	TD 0 0 0 0 0 0 0 0 0 0 0 0 0 2
Rushing Passing Returns		15 22 4		10 15	Opp. Fumble Re Leber Winfield Sharper	c.	No. 4 2 2 1	Yds 10 28 20 27	Avg 2.5 14.0 10.0 27.0	Long 10 19t 20 27t	TD 0 1 0
Score by Periods VIKINGS OPPONENTS Scoring R		114 61 74 115 1 pt. 2 pt.	110 0 66 0	379 333 TO	Harris Johnson E.J. Henderson Thomas P. Williams		1 1 1	7 0 0	7.0 0.0 0.0 0.0	7 0 0	0 0 0
Longwell Peterson 1 Berrian	0 0 0 0 0 0 0 7 1 0 7 0	40/40	29/34	127 60 48 42	VIKINGS OPPONENTS Punting	No.	13 10 Yds	92 10 Avg 47.6	7.1 1.0	27t 4 TBIn20 La	2 1 B
Rice Wade Winfield	0 4 0 0 2 0 0 0 2		: :	24 12 12	Kluwe VIKINGS OPPONENTS	73 73 80	3473 3473 3481	47.6 46.9 43.5	35.0 39.1	TB In20 Lg 13 23 62 13 23 62 4 29 66	1 1 0
Frerotte Harris Allen VIKINGS 1	1 0 0 0 0 1 0 0 0 15 22 4 10 15 11	40/40 0/1 35/35 1/1	29/34 3 26/36 1	6 4	Punt Returns Berrian Gordon Allison Wade VIKINGS	No. 7 15 9 3 34	FC 5 11 4 3 23	Yds 114 66 58 35 273	Avg 16.3 4.4 6.4 11.7 8.0	82t 20 27 20 82t	1 0 0 0 1
Field Goals Longwell VIKINGS OPPONENTS Longwell: (37, 27) (45, 2 (42, 23) (54, 47WR) (43 Opponents: (42, 33B) (3 48), (47, 40, 52WR) (39 (51, 30, 42, 20, 48WR)	1-19 0/0 0/0 0/0 27, 53, 46, 28, 3, 37) (54, 32, 2 90N, 47) (43) (2 0, 26, 29, 26, 46	20-29 30-39 10/10 7/9 10/10 7/9 10/10 5/8 48N) (28, 32) (42, 48 22) (23, 27) (35, 50) (20, 32, 49) (46B, 35, 5) 5WR) (21, 46WL, 38 V	40-49 6/9 6/9 9/15 RU) (53, 33, 3 34B) (29) (48 53, 46WL) (40 NL) (25, 23, 3	50+ 6/6 6/6 2/3 (0) (38B, 26) , 50)) (26, 42B, 9) (-) (22)	OPPONENTS Kickoff Returns M. Hicks Taylor Reynaud Allison Gordon Kleinsasser	42	8 No. 29 10 8 6 2	7ds 690 234 201 100 61 36	Avg 23.8 23.4 25.1 16.7 30.5 12.0	76t Long 38 37 49 22 42 14	4 TD 0 0 0 0
Rushing Peterson Taylor Jackson Berrian	Ai 36 10 2	tt. Yds. Avg 63 1760 4. 01 399 4. 26 145 5. 4 26 6.	Lg 8 67t 0 21t 6 29 5 14	TD 10 4 0	Tahi Peterson VIKINGS OPPONENTS Defensive Leade		2 1 61 78	31 16 1369 1830	15.5 16.0 22.4 23.5	20 16 49 58	0 0 0
Frerotte Dugan Allison Kluwe VIKINGS OPPONENTS		19 7 0. 4 7 1. 1 1 1 1. 1 -7 -7. 19 2338 4. 71 1230 3.	8 2 0 1 0 -7 5 67t	1 0 0 0 15 10	Tackles - Greenw Sacks - Allen (14 Interceptions, TD	.5), K. Williams	(8.5), Greer	nway (5.5),	Edwards	(5.0)	s (84)
Passing Frerotte Jackson Taylor Rice VIKINGS OPPONENTS	301 149 1	mp. Yards 178 2157 88 1056 1 4 0 0 267 3217 324 3753	Pct 59.1 59.1 100.0 0.0 59.1 61.1	7d./Att. 7.17 7.09 4.00 0.0 7.12 7.08	TD TD% 12 4.0 9 6.0 1 100.0 0 0.0 22 4.9 15 2.8	1nt. Int ^o 15 5. 2 1. 0 0. 0 0. 17 3. 12 2.	0 99 3 59 0 4 0 0	t 2 t t t	k/Lost 29/164 14/97 0/0 0/0 43/261 45/304	73.7 95.4 122.9 39.6 81.5 82.5	

9/13 9/20 9/27 10/5 10/11 10/18 10/25 11/1 11/16 11/22 11/29 12/6 12/13 12/20 12/28 1/3/10 PLAYOFFS 1/17/10	W W W W W L W U L W	27 27 30 38 33 17 38 27 3 36 17 30 7 30-36 4	4-7 4-3	@ Sa Gr @ Ba @ De Se Ch Ch @ Q Ne	Cleveland Detroit n Francis een Bay St. Louis Itimore Pittsburg Green Ba troit attle iicago Arizona ncinnati Carolina Chicago w York G	co h y	63,398 63,846 65,597 71,21: 63,85 63,85 63,85 64,12 63,85 73,51: 62,47: 63,85	6,269 6 (SO) 0,166 1 (SO) 1 (SO) 1 (SO) 2 (SO) 4 (SO) 4 (SO) 4 (SO) 4 (SO) 4 (SO) 4 (SO) 4 (SO) 4 (SO) 4 (SO) 4 (SO) 4 (SO) 5 (SO) 6 (SO) 6 (SO) 6 (SO) 6 (SO) 6 (SO) 6 (SO) 6 (SO) 7 (SO) 8 (SO)
1/24/10	L	28-31	OT	@	New Orle		71,276	
Total First Do						i3		
Rushing					9	99		63
Passing					22	20		183
3rd Down	Made/Λtt				100/22	পে প্র	6	20 0/200
3rd Down	· Pct				100/22	8		34.5
4th Down:	Made/Att				8/1	2		5/12
4th Down:	Pct				66	.7		41.7
Possession Av	rg				32:4	10		27:20
Total Net Yard Avg. Per G	S				607	4		4888
Avg. Per o	ame				3/9	.b		305.5
IUIdi Fidy: Δvn Per F	o Nav				۰۰۰۰۰۰۰۱ ا	8 		940 5.2
Net Yards Rus	hina				191	8		1394
Ava. Per G	ame				119	9		87.1
Total Rush Net Yards Pas	nes				46	37		357
Net Yards Pas	sing				415	i <u>6</u>		3494
Avg. Per G	iame				259	.8		218.4
Att /Comp	US FASSIIIĮ Igtione	J			553/37	ان 77	53	5/3/11
Completio	n Pct				68	2		63.7
Had Interd	epted					7		11
Had Interd Punts/Average					73/43	.9	89	/44.7
Net Punting A Penalties/Yard	vg				37	.8		.38.2
Penalties/Yard	is				101/75	i7	10	9/902
Fumbles/Ball Touchdowns	LOST		•••••		19/1	11		35/13
Passing						34		26
Returns						3		5
Score by Perio	ods			2	3	4	OT	T
VIKINGS OPPONENTS		69 29		156 101	111 56	134 120	0 6	470 312
OTTONENTO		۷.	,	101	30	120	U	012
Scoring	Ru	Re	Rt	1 pt.	2 pt.	FG	S	T
Longwell	0		0	54/55	-	26/28	-	132
Peterson	18		0	-	-	-	-	108
Shiancoe	0		0 2	-	-	-	-	66 48
Harvin Rice	0		0	-	-	-	-	48 48
Berrian	0		0	-		-		24
Dugan	Ö		Õ	-	-	-	-	12
Taylor	ī	1	Ō	-	-	-	-	12
J. Állen	0		1	-	-	-	1	8
Lewis	0		0	-	-	-	-	6
Tahi	0		0	-	-	-	- :	6
VIKINGS	19		3	54/55	-	26/28	1	470
OPPONENTS	5	26	5	30/31	-	22/26	-	312
Field Goals		1	-19	20-29	30-39	40-49		50+
Longwell			1/1	10/10	5/6	8/9		2/2
VIKINGS			1/1	10/10	5/6	8/9		2/2
Opponents			0/0	8/8	10/10	4/7		0/1

 $\begin{array}{l} \text{Longwell: } (21,37) \ (26,46) \ (40,52,448) \ () \ (47) \ (40,22,29,31) \ (18) \ (41) \\ (22,35) \ () \ (52,37,20) \ (25) \ (41,23,44) \ (39) \ (41) \ (36,24,27) \\ (30,64) \ (39,37) \ (31) \ (29) \ (23,440) \ (39,27) \ (37,26,51N) \\ (48N,38) \ (40) \ (38) \ (31,30,29) \ (22) \ (122,42,41,45N) \ () \end{array}$

USUAL STARTERS () GAMES START	
OFFENSE	DEFENSE
WR Bernard Berrian (15)	DE Jared Allen (16)
LT Bryant McKinnie (16)	DT Kevin Williams (16)
LG Steve Hutchinson (16)	DT Pat Williams (15)
C John Sullivan(16)	DE Ray Edwards (16)
RG Anthony Herrera (16)	LB Ben Leber (13)
RT Phil Loadholt (15)	LB E.J. Henderson (12)
TE Visanthe Shiancoe (14)	LB Chad Greenway (16)
TE Jim Kleinsasser (8)	CB Antoine Winfield (9)
WR Sidney Rice (15)	CB Cedric Griffin (16)
WR Percy Harvin (7)	SS Tyrell Johnson (15)
QB Brett Favre (16)	FS Madieu Williams (16)
RB Adrian Peterson (15)	, ,
bold/purple= Pro Bowler	

noin/harbie= Lio	DUWIE	1				
Rushing Peterson Taylor Harvin Young Dugan Favre Tahi Jackson VIKINGS OPPONENTS		Att. 314 94 15 12 3 9 3 17 467 357	Yds. 1383 338 135 53 7 7 7 5 -10 1918 1394	Avg. 4.4 3.6 9.0 4.4 2.3 0.8 1.7 -0.6 4.1 3.9	Long 64t 25 35 10 5 4 2 6 6 44 42	TD 18 1 0 0 0 0 0 0 19 5
Receiving Rice Harvin Shiancoe Berrian Taylor Peterson Kleinsasser Tahi Lewis Dugan J. Johnson Favre VIKINGS OPPONENTS		No. 83 60 55 55 44 43 10 10 8 6 1 1 377 341	Yds. 1312 790 566 618 389 436 70 67 96 52 9 -2 4403 3812	Avg. 15.8 13.2 10.1 11.2 8.8 10.1 7.0 6.7 12.0 8.7 9.0 -2.0 11.7 11.2	Long 63 51t 27 40 33 63 21 32 32t 25 9 -2 63 63	8 6 6 11 4 1 0 0 0 1 1 1 2 0 0 0 34 26
Punt Returns Reynaud J. Johnson Berrian VIKINGS OPPONENTS	No. 30 16 2 48 33	FC 13 3 0 18 13	Yds 308 134 13 455 260	Avg 10.3 8.4 6.5 9.5 7.9	24 8 36 27 8	TD 0 0 0 0 1
Kickoff Returns Harvin Dugan Reynaud Robison Kennedy Rice Tahi VIKINGS OPPONENTS		No. 42 5 4 2 1 1 56 91	Yds 1156 38 90 7 6 0 0 1297 2060	Avg 27.5 7.6 22.5 3.5 6.0 0.0 23.2 22.6	Long 101t 13 30 7 6 0 0 101t 77	TD 2 0 0 0 0 0 0 0 2 0 0
Punting Kluwe VIKINGS OPPONENTS	No. 73 73 89	Yds 3202 3202 3979	Avg 43.9 43.9 44.7	Net 37.8 37.8 38.2	TB 120 9 24 9 24 6 21	LG BK 60 0 60 0 67 0

Defensive Leaders:

Tackles - Greenway (127), Henderson (100), Allen (79), M. Williams (76), Edwards (75).

Edwards (73).

Sacks - J. Allen (14.5), Edwards (8.5), K. Williams (6.0), Robison (4.5),
Kennedy (3.0), Leber (2.5), E.J. Henderson (2.0), P. Williams (2.0), TEAM (2.0),
Abdullah (1.0), A. Allen (1.0), Winfield (1.0).

Interceptions, TDs - Griffin (4,0), Greenway (3,0), A. Allen (1,0), T. Johnson (1,0), Winfield (1,0), J. Allen (1,0).

Passing	Att.	Cmp.	Yards	Pct	Yd./Att.	TD	TD%	Int.	Int%	Lg	Sack/Lost	Rating
Favre	531	363	4202	68.4	7.91	33	6.2	7	1.3	63	34/247	107.2
Jackson	21	14	201	66.7	9.57	1	4.8	0	0.0	34t	0/0	113.4
Rice	1	0	0	0.0	0.00	0	0.0	0	0.0	0	0/0	39.6
VIKINGS	553	377	4403	68.2	7.96	34	6.1	7	1.3	63	34/247	107.3
OPPONENTS	535	341	3812	63.7	7.13	26	4.9	11	2.1	63	48/318	92.5

HOMES OF THE VIKINGS





The Vikings played their home games for 21 seasons (1961-81) at Metropolitan Stadium. The team has played its games for the last 28 seasons (1982-2009) at Mall of America Field at the Hubert H. Humphrey Metrodome. Funded initially through the sale of 30-year bonds, the Metrodome's debt was retired 14 years ahead of schedule.

The Vikings have called two stadiums "home" in their 50-year history: Metropolitan Stadium in Bloomington, and Mall of America Field at the Hubert H. Humphrey Metrodome in Minneapolis. On September 10, 1961, the Vikings played their first-ever home game, a 21-17 preseason loss to the LA Rams at Metropolitan Stadium. Over 21 seasons the Vikings compiled a 97-59-4 record, including playoffs, at Met Stadium and possessed one of the most dominant home field advantages in professional football. On December 20, 1981, the Vikings played the last game at the Met, a 10-6 loss to the Kansas City Chiefs. Capacity of the Met was 48,446 in the stadium's final year.

The Vikings moved indoors in 1982 to the Metrodome in downtown Minneapolis. Seating capacity for the Metrodome is 63,725. It also features two Sony Jumbotron replay screens and 115 private suites owned and operated by the Vikings. In 27 seasons at the Metrodome the Viking her by the Vikings 29th campaign playing their home games in the Metrodome, 8 seasons longer than the Vikings played at Metropolitan Stadium. Construction of the Metrodome was financed through a successful partnership of public and private interests. Funded initially through the sale of 30-year bonds, the facility's debt was retired 14 years ahead of schedule. The Minnesota Vikings were largely responsible for the tenant-generated portion of the funding that retired that debt. The Metrodome has been host to many marquee sporting events, including Super Bowl XXVI, the 1987 and 1991 World Series, the 1985 Major League Baseball All-Star Game, the 1992 and 2001 NCAA Final Four basketball tournaments and the 1998 NFC Championship Game. The Metrodome also hosted an NCAA Men's Basketball Regional in 2000. 2003, and 2005.

The Vikings and Mall of America® announced a partnership on Oct. 1, 2009, for the naming rights to the team's home field. The agreement provided that the field will be called Mall of America Field at Hubert H. Humphrey Metrodome for a 3-year period beginning October 5, 2009, and ending February 28, 2012.

"Branding the field as Mall of America Field represents an opportunity to share our name and image with an even larger nationwide audience," said Maureen Bausch, Executive Vice President of Business Development at Mall of America. "It also connects two treasured Minnesota brands- Mall of America and the Minnesota Vikings- which adds value to both companies." As part of the agreement, Mall of America Field was branded with new exterior and interior signage, as well as various promotional materials.

"This was a great opportunity for the Vikings to uniquely partner with a very prominent business that has a deep commitment to the Minnesota community," said Steve LaCroix, Vikings Vice President of Sales and Marketing & Chief Marketing Officer. "As another step in re-branding the stadium for the short-term, we hope Mall of America Field continues to give the team an important home field advantage while providing many exciting memories for our fans."



AT THE HUBERT H. HUMPHREY

Metropolitan Stadium

First Vikings Regular Season Game: vs. Chicago (9/17/61), 37-13 Vikings win Total Vikings Home Record at Met Stadium: 97-59-4 (.606), 160 games (regular season/playoffs)

Mall of America Field at the Hubert H. Humphrey Metrodome

First Vikings Regular Season Game: vs. Tampa Bay (9/12/82), 17-10 Vikings win Total Vikings Home Record at Metrodome: 152-79-0 (.658), 231 games (regular season/playoffs)

SUPER BOWL RESULTS

SUPER BOWL . DATE	RESULT	SITE	MVP
I1/15/67	Green Bay 35, Kansas City 10	Los Angeles	QB Bart Starr, Green Bay
II1/14/68	Green Bay 33, Oakland 14	Miami	QB Bart Starr, Green Bay
III1/12/69	NY Jets 16, Baltimore 7	Miami	QB Joe Namath, NY Jets
IV1/11/70	Kansas City 23, Minnesota 7	New Orleans	QB Len Dawson, Kansas City
V1/17/71	Baltimore 16, Dallas 13	Miami	LB Chuck Howley, Dallas
VI1/16/72	Dallas 24, Miami 3	New Orleans	QB Roger Staubach, Dallas
VII1/14/73	Miami 14, Washington 7	Los Angeles	S Jake Scott, Miami
VIII1/13/74	Miami 24, Minnesota 7	Houston	RB Larry Csonka, Miami
IX1/12/75	Pittsburgh 16, Minnesota 6	New Orleans	RB Franco Harris, Pittsburgh
X1/18/76	Pittsburgh 21, Dallas 17	Miami	WR Lynn Swann, Pittsburgh
XI1/9/77	Oakland 32, Minnesota 14	Pasadena	WR Fred Biletnikoff, Oakland
XII1/15/78	Dallas 27, Denver 10	New Orleans	DT Randy White/DE Harvey Martin, Dallas
XIII1/21/79	Pittsburgh 35, Dallas 31	Miami	QB Terry Bradshaw, Pittsburgh
XIV1/20/80	Pittsburgh 31, Los Angeles 19	Pasadena	QB Terry Bradshaw, Pittsburgh
XV1/25/81	Oakland 27, Philadelphia 10	New Orleans	QB Jim Plunkett, Oakland
XVI1/24/82	San Francisco 26, Cincinnati 21	Pontiac	QB Joe Montana, San Francisco
XVII1/30/83		Pasadena	RB John Riggins, Washington
XVIII1/22/84	LA Raiders 38, Washington 9	Tampa	RB Marcus Allen, LA Raiders
	San Francisco 38, Miami 16		
XX1/26/86	Chicago 46, New England 10	New Orleans	DE Richard Dent, Chicago
XXI1/25/87	NY Giants 39, Denver 20	Pasadena	QB Phil Simms, NY Giants
XXII1/31/88	Washington 42, Denver 10	San Diego	QB Doug Williams, Washington
XXIII1/22/89	San Francisco 20, Cincinnati 16	Miami	WR Jerry Rice, San Francisco
XXIV1/28/90	San Francisco 55, Denver 10	New Orleans	QB Joe Montana, San Francisco
XXV 1/27/91	NY Giants 20, Buffalo 19	Tampa	RB Ottis Anderson, NY Giants
XXVI1/26/92	Washington 37, Buffalo 24	Minneapolis	QB Mark Rypien, Washington
XXVII 1/31/93		Pasadena	QB Troy Aikman, Dallas
XXVIII1/30/94	Dallas 30, Buffalo 13	Atlanta	RB Emmitt Smith, Dallas
XXIX1/29/95	San Francisco 49, San Diego 26	Miami	QB Steve Young, San Francisco
XXX1/28/96	Dallas 27, Pittsburgh 17	Tempe	CB Larry Brown, Dallas
XXXI1/26/97	Green Bay 35, New England 21	New Orleans	KR/PR Desmond Howard, Green Bay
XXXII 1/25/98	Denver 31, Green Bay 24	San Diego	RB Terrell Davis, Denver
XXXIII1/31/99	Denver 34, Atlanta 19	Miami	QB John Elway, Denver
	St. Louis 23, Tennessee 16		
XXXV 1/28/01	Baltimore 34, NY Giants 7	Tampa	LB Ray Lewis, Baltimore
	New England 20, St. Louis 17	· ·	
	Tampa Bay 48, Oakland 21		
	New England 32, Carolina 29		
	New England 24, Philadelphia 21		
	Pittsburgh 21, Seattle 10		· · · · · · · · · · · · · · · · · · ·
	Indianapolis 29, Chicago 17		,
	NY Giants 17, New England 14		
	Pittsburgh 27, Arizona 23		o,
	New Orleans 31, Indianapolis 17		
/\LIV\\\\\/\IV	14044 Oriodilo OT, mulanapollo 17	ouuii i ioiiua	

FUTURE SUPER BOWLS

	2/6/11	XLV
Lucas Oil Stadium, Indianapolis	I2/5/12*	XLVI
Louisiana Superdome, New Orleans	ıl2/3/13*	XLVII .
New Meadowlands Stadium, New York-New Jersey	II 2/2/14*	XI VIII



^{*}tentative dates



EXTRA POINTS

2010 VERIZON VIKINGS TRAINING CAMP

In 2010, the Minnesota Vikings will call Mankato their summer home for the Verizon Vikings Training Camp for the 45th-straight season. More than 50,000 fans attended the 2009 Verizon Wireless Vikings Training Camp to observe daily practices and take part in all the fun and fanfare in the Vikings Villace.

Players report for camp in late July on the campus of Minnesota State University, Mankato.

The team typically practices twice daily and the Northland Ford Autograph Zone will return in 2010 where fans can get their favorite players' autographs following selected practices. On the evening of July 31, the Vikings will hold

a team introduction in Blakeslee Stadium. Verizon Wireless Vikings Training Camp will conclude on Thursday, August 12 with Fan Appreciation Day including a full-team autograph session following the morning practice.

For a full schedule of practice dates and times, event listings and more information, visit www.vikings.com.



Location: Mankato is located 90 miles south of the Twin Cities off of Highway 169.

Headquarters: Verizone Wireless Vikings Training Camp headquarters is on the campus of Minnesota State University, Mankato. **Media:** All media should report to the Verizon Wireless Vikings Training Camp media headquarters in Pennington Hall on the campus of MSU, Mankato. Credentials and parking information will be distributed at Pennington Hall.



Minnesota State University, Mankato's Blakeslee Stadium has played host to Vikings training camps since 1966. From 1961-65 the Vikings held training camp on the campus of Bemidji State University.

VIKINGS TV PROGRAMMING KEEPS FANS IN THE GAME

Vikings Weekly is a feature-oriented show that takes you inside the lives of your favorite Vikings players. Two-time Emmy Award winning host Ann Carroll gives you exclusive access to the Purple all year long. Vikings Weekly airs on KARE-11 NBC and FS North. All re-airs are on FS North.

Vikings GamePlan is a football X's and O's show hosted by the radio play-by-play voice of the Vikings - Paul Allen. PA takes you thru the upcoming matchup with exclusive film sessions with head coach Brad Childress, player interviews and much more. Vikings Game-Plan airs on KARE-11 NBC and FS North.





2010 VIKINGS PRESEASON TELEVISION







e Mike Mayock

The 2010 Vikings Preseason TV broadcasts return veteran voices Ari Wolfe and Mike Mayock to the booth for the 4th season. The crew will bring Vikings fans 3 games in the preseason- August 14 at St. Louis, August 28 vs. Seattle and September 2 vs. Denver. The excitement and competition of preseason football will come to life as players fight for a roster spot with the Vikings and chase their dreams of playing in the NFL.

Wolfe joined the Vikings in 2007 after establishing himself as a fast-rising and versatile broadcasting voice in professional and college sports. Wolfe worked as the football and basketball voice of the University of Louisville Cardinals. In 2005 Wolfe's work was recognized with an Emmy Award for Outstanding Achievement in Play-by-Play for his work with Louisville.

Wolfe has more than a decade of experience in pro sports as a play-by-play man in the Arena Football League. Wolfe has served as a sideline reporter for NFL football, called NFL Europa games on Fox and NFL Network and in 2005 handled preseason TV for the Philadelphia Eagles. Wolfe is a native of Madison, WI and earned his bachelor's degree at Emory University. He went on to finish a master's degree at Southern California where he handled play-by-play and color for USC football, basketball and baseball as a student at KSCR radio in Los Angeles.

Mayock brings the unique perspective of a former NFL player and seasoned broadcaster to the Vikings booth again in 2010. Mayock is a fixture on NFL Network and has established himself as an expert voice on the NFL Draft. Mayock has climbed the ranks in the broadcasting business starting in the early 1990s at ESPN covering college and Canadian Football League action. He moved to CBS to work on college football and basketball coverage for the network from 1996-99. Mayock called college football games on Fox Sports Net in 2000 and moved to ABC Sports as a college football analyst in 2001.

Mayock brings the knowledge of the game and perspective from the field he gained as an NFL DB with the NY Giants from 1982-83 and a standout at Boston College where he was inducted to the Eagles Hall of Fame. As a Giant, Mayock played under the legendary Bill Parcells in his 1st season with the club in '83. Mayock entered the NFL as a 10th-round draft pick by the Pittsburgh Steelers and head coach Chuck Noll in 1981. Mayock's father, Mike, was a 1955 draft pick of the Steelers as an end out of Villanova



MINNESOTA VIKINGS RADIO NETWORK

VOICES OF THE VIKINGS

Entering his 9th season in 2010 as the Vikings radio play-byplay voice is KFAN-AM radio mid-day personality Paul Allen. Joining Allen as the color commentator is former



Vikings LB and coach Pete Bercich.

Allen served as the Vikings Internet web cast play-by-play voice during the 2000 season and called one Vikings game during the 2001 season.

Bercich returns for his 4th season with the broadcasts in 2010 and brings a decade of NFL experience from the field and sideline. A 7th-round draft pick by the Vikings in 1994, Bercich overcame the odds and played for the team from 1995-2000. A standout special teamer, Bercich parlayed his knowledge of the game into a job coaching with the team from 2002-05.

Joining Allen and Bercich from the sidelines and co-hosting the pre-game show will be former Vikings punter Greg Coleman. Coleman punted for the Vikings from 1978-87 and is the team's all-time leader in punts (721), punting yards (29,391), punts inside the 20 (154) and ranks 4th in career average (40.8 yards per punt).



Pete Bercich, Paul Allen and Greg Coleman

KFAN-AM (1130) and KTLK (100.3 FM) serve as the flagship stations for the Minnesota Vikings Radio Network, which includes outlets in six states.

MINNESOTA

MARKET STATION FREQUENCY Twin Cities KFAN-AM 1130 Twin Cities KTLK-FM 100.3 Aitkin KKIN-FM 94.3 Alexandria KIKV-FM 100.7 Bemidji KBUN-AM 1450 Bemidji KBHP-FM 101.1 Benson KSCR-FM 93.5 Blue Earth KBEW-FM 98.1 Brainerd KBLB-FM 93.3 Crookston KROX-AM 1260 Dassel-Hutch KARP-F 106.9 Detroit Lakes KBOT-FM 104.1 Detroit Lakes KDLM-AM 1340 Duluth KODS-FM 94.9 Duluth KODS-FM 94.9 Uwluth KODS-AM 1490 Ely WELY-FM 94.5 Fergus Falls KBRF-AM 1250 Grand Rapids KMFY-FM 96.9 Grand Marais WXXZ-FM 95.3 Hibbing WMNT-AM 650 <
Twin Cities KTLK-FM 100.3 Aitkin KKIN-FM 94.3 Alexandria KIKV-FM 100.7 Bemidji KBUN-AM 1450 Bemidji KBHP-FM 101.1 Benson KSCR-FM 93.5 Blue Earth KBEW-FM 98.1 Brainerd KBLB-FM 93.3 Crookston KROX-AM 1260 Dassel-Hutch KARP-FM 106.9 Detroit Lakes KBDT-FM 104.1 Detroit Lakes KDLM-AM 1340 Duluth KQDS-FM 94.9 Duluth KQDS-AM 1490 Ely WELY-AM 1450 Ely WELY-FM 94.5 Fergus Falls KBRF-AM 1250 Grand Marais WXXZ-FM 95.3 Hibbing WMNT-AM 650 Int'I Falls KSDM-FM 104.1 Jackson KRAG-FM 105.7
Aitkin KKIN-FM 94.3 Alexandria KIKV-FM 100.7 Bemidji KBUN-AM 1450 Bemidji KBHP-FM 101.1 Benson KSCR-FM 93.5 Blue Earth KBEW-FM 98.1 Brainerd KBLB-FM 93.3 Crookston KROX-AM 1260 Dassel-Hutch KARP-FM 106.9 Detroit Lakes KBOT-FM 104.1 Detroit Lakes KDLM-AM 1340 Duluth KQDS-FM 94.9 Duluth KQDS-FM 1490 Ely WELY-AM 1450 Ely WELY-FM 94.5 Fergus Falls KBRF-AM 1250 Grand Rapids KMFY-FM 96.9 Grand Marais WXXZ-FM 95.3 Hibbing WMNT-AM 650 Int'l Falls KSDM-FM 104.1 Jackson KRAQ-FM 105.7
Alexandria KIKV-FM. 100.7 Bernidji. KBUN-AM. 1450 Bernidji. KBHP-FM. 101.1 Benson. KSCR-FM. 93.5 Blue Earth KBEW-FM. 98.1 Brainerd KBLB-FM. 93.3 Crookston KROX-AM. 1260 Dassel-Hutch KARP-FM. 106.9 Detroit Lakes. KBDT-FM. 104.1 Detroit Lakes. KBU-AM. 1340 Duluth KQDS-FM. 94.9 Duluth KQDS-AM. 1490 Ely WELY-AM. 1450 Ely WELY-FM. 94.5 Fergus Falls. KBRF-AM. 1250 Grand Mapids KMFY-FW. 96.9 Grand Marais WXXZ-FM. 95.3 Hibbing WMNT-AM. 650 Int'I Falls KSDM-FM. 104.1 Jackson. KRAQ-FM. 105.7
Bemidji KBUN-AM 1450 Bemidji KBHP-FM 101.1 Benson KSCR-FM 93.5 Blue Earth KBEW-FM 98.1 Brainerd KBLB-FM 93.3 Crookston KROX-AM 1260 Dassel-Hutch KARP-FM 106.9 Detroit Lakes KBUF-FM 104.1 Detroit Lakes KDLM-AM 1340 Duluth KQDS-FM 94.9 Duluth KQDS-AM 1490 Ely WELY-AM 1450 Ely WELY-FM 94.5 Fergus Falls KBRF-AM 1250 Grand Mapids KMFY-FM 96.9 Grand Marais WXXZ-FM 95.3 Hibbing WMNT-AM .650 Int'I Falls KSDM-FM 104.1 Jackson KRAG-FM 105.7
Bemidji KBHP-FM 101.1 Benson KSCR-FM 93.5 Blue Earth KBEW-FM 98.1 Brainerd KBLB-FM 93.3 Crookston KROX-AM 1260 Dassel-Hutch KARP-FM 106.9 Detroit Lakes KBOT-FM 104.1 Detroit Lakes KDLM-AM 1340 Duluth KQDS-FM 94.9 Duluth KQDS-AM 1490 Ely WELY-AM 1450 Ely WELY-FM 94.5 Fergus Falls KBRF-AM 1250 Grand Rapids KMFY-FM 96.9 Grand Marais WXXZ-FM 95.3 Hibbing WMNT-AM .650 Int'l Falls KSDM-FM 104.1 Jackson KRAQ-FM 105.7
Benson. KSCR-FM. 93.5 Blue Earth KBEW-FM. 98.1 Brainerd KBLB-FM. 93.3 Crookston KROX-AM. 1260 Dassel-Hutch KARP-FM. 106.9 Detroit Lakes. KBDT-FM. 104.1 Detroit Lakes. KDLM-AM. 1340 Duluth KQDS-FM. 94.9 Duluth KQDS-AM. 1490 Ely WELY-AM. 1450 Ely WELY-FM. 94.5 Fergus Falls. KBRF-AM. 1250 Grand Appids. KMFY-FW. 96.9 Grand Marais WXXZ-FM. 95.3 Hibbing. WMNT-AM. 650 Int'I Falls. KSDM-FM. 104.1 Jackson. KRAQ-FM. 105.7
Blue Earth KBEW-FM 98.1 Brainerd KBLB-FM 93.3 Crookston KROX-AM 1260 Dassel-Hutch KARP-FM 106.9 Detroit Lakes KBDT-FM 104.1 Detroit Lakes KDLM-AM 1340 Duluth KQDS-FM 94.9 Duluth KQDS-AM 1490 Ely WELY-AM 1450 Ely WELY-FM 94.5 Fergus Falls KBRF-AM 1250 Grand Rapids KMFY-FM 96.9 Grand Marais WXXZ-FM 95.3 Hibbing WMNT-AM .650 Int'I Falls KSDM-FM 104.1 Jackson KRAP-FM 105.7
Brainerd KBL B-FM 93.3 Crookston KROX-AM 1260 Dassel-Hutch KARP-FM 106.9 Detroit Lakes KBOT-FM 104.1 Detroit Lakes KDLM-AM 1340 Duluth KQDS-FM 94.9 Duluth KQDS-AM 1490 Ely WELY-AM 1450 Ely WELY-FM 94.5 Fergus Falls KBRF-AM 1250 Grand Rapids KMFY-FM 96.9 Grand Marais WXXZ-FM 95.3 Hibbing WMNT-AM .650 Int'l Falls KSDM-FM 104.1 Jackson KRAQ-FM 105.7
Crookston KROX-AM 1260 Dassel-Hutch KARP-FM 106.9 Detroit Lakes KBDT-FM 104.1 Detroit Lakes KDLM-AM 1340 Duluth KQDS-FM 94.9 Duluth KQDS-AM 1490 Ely WELY-AM 1450 Ely WELY-FM 94.5 Fergus Falls KBRF-AM 1250 Grand Appids KMFY-FM 96.9 Grand Marais WXXZ-FM 95.3 Hibbing WMNT-AM .650 Int'I Falls KSDM-FM 104.1 Jackson KRAQ-FM 105.7
Dassel-Hutch KARP-FM 106.9 Detroit Lakes KBDT-FM 104.1 Detroit Lakes KDLM-AM 1340 Duluth KQDS-FM 94.9 Duluth KQDS-AM 1490 Ely WELY-FM 94.5 Fergus Falls KBRF-AM 1250 Grand Rapids KMFY-FM 96.3 Grand Marais WXXZ-FM 95.3 Hibbing WMNT-AM .650 Int'l Falls KSDM-FM 104.1 Jackson KRAQ-FM 105.7
Detroit Lakes. KBOT-FM. 104.1 Detroit Lakes. KDLM-AM 1340 Duluth KQDS-FM 94.9 Duluth KQDS-AM. 1490 Ely WELY-AM. 1450 Ely WELY-FM. 94.5 Fergus Falls. KBRF-AM. 1250 Grand Rapids. KMFY-FM. 96.9 Grand Marais. WXXZ-FM. 95.3 Hibbing. WMNT-AM. 650 Int'l Falls. KSDM-FM. 104.1 Jackson. KRAQ-FM. 105.7
Detroit Lakes KDLM-AM 1340 Duluth KQDS-FM 94.9 Duluth KQDS-AM 1490 Ely WELY-AM 1450 Ely WELY-FM 94.5 Fergus Falls KBRF-AM 1250 Grand Rapids KMFY-FM 96.9 Grand Marais WXXZ-FM 95.3 Hibbing WMNT-AM .650 Int'l Falls KSDM-FM 104.1 Jackson KRAQ-FM 105.7
Duluth KQDS-FM 94.9 Duluth KQDS-AM 1490 Ely WELY-AM 1450 Ely WELY-FM 94.5 Fergus Falls KBRF-AM 1250 Grand Rapids KMFY-FM 96.9 Grand Marais WXXZ-FM 95.3 Hibbing WMNT-AM .650 Int'l Falls KSDM-FM 104.1 Jackson KRAQ-FM 105.7
Duluth KQDS-AM. 1490 Ely WELY-AM. 1450 Ely WELY-FM. 94.5 Fergus Falls. KBRF-AM. 1250 Grand Rapids. KMFY-FM. 96.9 Grand Marais. WXXZ-FM. 95.3 Hibbing. WMNT-AM. 650 Int'l Falls. KSDM-FM. 104.1 Jackson. KRAQ-FM. 105.7
Ely WELY-AM 1450 Ely WELY-FM 94.5 Fergus Falls KBRF-AM 1250 Grand Rapids KMFY-FM 96.9 Grand Marais WXXZ-FM 95.3 Hibbing WMNT-AM .650 Int'l Falls KSDM-FM 104.1 Jackson KRAQ-FM 105.7
Elý WELY-FM 94.5 Fergus Falls. KBRF-AM 1250 Grand Rapids KMFY-FM 96.9 Grand Marais WXXZ-FM 95.3 Hibbing WMNT-AM .650 Int'l Falls KSDM-FM .104.1 Jackson KRAQ-FM .105.7
Fergus Falls KBRF-AM 1250 Grand Rapids KMFY-FM 96.3 Grand Marais WXXZ-FM 95.3 Hibbing WMNT-AM .650 Int'l Falls KSDM-FM 104.1 Jackson KRAQ-FM 105.7
Grand Rapids KMFY-FM 96.9 Grand Marais WXXZ-FM 95.3 Hibbing WMNT-AM .650 Int'l Falls KSDM-FM .104.1 Jackson KRAQ-FM 105.7
Grand Marais WXXZ-FM 95.3 Hibbing WMNT-AM 650 Int'l Falls KSDM-FM 104.1 Jackson KRA0-FM 105.7
Hibbing WMNT-AM 650 Int'l Falls KSDM-FM 104.1 Jackson KRAQ-FM 105.7
Hibbing WMNT-AM 650 Int'l Falls KSDM-FM 104.1 Jackson KRAQ-FM 105.7
JacksonKRAQ-FM105.7
MarshallKARL-FM105.1
Morris KKOK-FM95.7
New Ulm KNUJ-FM107.3
Mankato KHRS-FM105.9
Mankato KYSM-AM1230
Mankato KXLP-FM94.1
Park Rapids
Park RapidsKPRM-AM870
Pine CityWCMP-FM100.9
RochesterKRCH-FM101.7
RochesterKWEB-AM1270
RoseauKCAJ-FM102.1
Saint Cloud WJON-AM1240
Spring GroveKQYB-FM98.3
Staples KSKK-FM94.7
Thief River KTRF-AM1230
WadenaKVKK-AM1070
WadenaKSKK-FM94.7
WalkerKAKK-AM1570

Walker Waseca Willmar Winona	KOWZ-AM KWLM-AM	1170 1340
IOWA		
Des Moines	KGLO-AM KMNS-AM	1300
NORTH DAKOTA		
Bismark Carrington Devils Lake. Dickinson Fargo. Fargo. Jamestown. Minot Oakes. Valley City Williston.	KDAK-AM KDLR-AM KLTC-AM KRWK-FM KFGO-AM KKXL-AM KQDJ-AM KRRZ-AM KDDR-AM KDRC-AM	1600 1240 1460 101.9 790 1440 1400 1390 1220
SOUTH DAKOTA		
Aberdeen	KMLO-FM	100.7 1510 94.5 102.9 1230
WISCONSIN		
Balsam Lake/Amery Eau Claire/Menomonie Hayward Rice Lake	WMEQ-AM WHSM-FA	880 101.0

VIKINGS MEDIA POLICY

INTERVIEW REQUESTS: All interview requests for Minnesota Vikings players, coaches, executives or staff members should be directed to the Public Relations Department. Phone interviews must be arranged at least two days in advance and will be subject to availability. Head Coach Brad Childress will hold a press conference the day following games and Wednesday of a regular game week at Winter Park and will make a weekly conference call to speak with the opposing team's assembled media.

OPEN LOCKER ROOM PERIOD: The Vikings' locker room is open to accredited media during the week at scheduled times. Head Coach Brad Childress will address assembled media on Wednesday of a regular game week at Winter Park during this period. Television standups and live shots are prohibited during press conference. Vikings players will also be available to the media with the assistance of Public Relations staffers of the Vikings. Players and coaches are not available for interviews on Tuesdays, the day before a game or on game day until after the game.

PRACTICE REGULATIONS: The Vikings practices at Winter Park on Wednesday, Thursday and Friday are open through individual drills to accredited media. Practices are open for filming through individual drills.

GAME CREDENTIALS: Credential requests are honored for accredited media on specific assignments and must be made through the Vikings' Public Relations Department. Credentials will not be issued to writers or photographers working on a free-lance basis unless the request is made by a recognized publication or news organization. Season-long credentials are issued in July; game-by-game credentials must be requested at least one week prior to each home game. Game day credentials may be picked up at Media Will Call at Gate D at the Metrodome starting three hours before kickoff. All credential requests must be sent to Jeff Anderson (anderson)@vikings.nfl.net) or by fax, (952) 828-6540.

PRESS RELEASES: The Vikings' weekly press release may be obtained from the team or on the Internet at www.vikings.





com and nflmedia.com. The team's weekly injury report, which is first released on Wednesday, can also be acquired the same way.

STILL PHOTOGRAPHY: Still photography is not allowed in the locker room at Winter Park or Metrodome at any time.

MEDIA CONTACTS: Media requests can be submitted to the Vikings Public Relations staff: Bob Hagan, Director of Public Relations (haganb@vikings.nfl.net); Tom West, Assistant Director of Public Relations (westf@vikings.nfl.net), Jeff Anderson, Assistant Director of Public Affairs (andersonj@vikings.nfl.net) or Jon Ekstrom, Public Relations Assistant (ekstromj@vikings.nfl.net). The general office phone is 952-828-6500.



2010 NATIONAL FOOTBALL LEAGUE SCHEDULE

ALL TIMES CENTRAL	PRESEASON WEEK 4	Indianapolis at Denver3:15
	THURSDAY, SEPTEMBER 2	San Diego at Seattle3:15
PRESEASON	Buffalo at Detroit6:00	NY Jets at Miami7:20
SUNDAY, AUGUST 8	Cincinnati at Indianapolis6:00	MONDAY, SEPTEMBER 27
HALL OF FAME GAME (CANTON, OH)	New England at NY Giants6:00	Green Bay at Chicago7:30
Cincinnati vs. Dallas7:00	Atlanta at Jacksonville6:30	, ,
	Carolina at Pittsburgh6:30	SUNDAY, OCTOBER 3
PRESEASON WEEK 1	NY Jets at Philadelphia6:30	(4TH WEEKEND)
THURSDAY, AUGUST 12	Baltimore at St. Louis7:00	(BYE: Dallas, Kansas City, Minnesota,
New Orleans at New England6:30	Chicago at Cleveland7:00	Tampa Bay)
Carolina at Baltimore7:00	Denver at Minnesota7:00	San Francisco at Atlanta Noon
Oakland at Dallas8:00	Green Bay at Kansas City7:00	NY Jets at Buffalo Noon
FRIDAY, AUGUST 13	Miami at Dallas7:00	Cincinnati at ClevelandNoon
Buffalo at Washington6:30	New Orleans at Tennessee7:00	Detroit at Green Bay Noon
Jacksonville at Philadelphia6:30	Tampa Bay at Houston7:00	Carolina at New Orleans Noon
Kansas City at Atlanta7:00	San Diego at San Francisco9:00	Baltimore at PittsburghNoon
SATURDAY, AUGUST 14	Seattle at Oakland9:00	Seattle at St. Louis Noon
Tampa Bay at Miami6:00	Washington at Arizona9:00	Denver at Tennessee Noon
Detroit at Pittsburgh6:30		Indianapolis at Jacksonville3:05
Cleveland at Green Bay7:00	REGULAR SEASON	Houston at Oakland3:05
Houston at Arizona7:00	(KICKOFF WEEKEND)	Washington at Philadelphia3:15
Minnesota at St. Louis7:00	THURSDAY, SEPTEMBER 9	Arizona at San Diego3:15
Chicago at San Diego8:00	Minnesota at New Orleans7:30	Chicago at NY Giants7:20
Tennessee at Seattle9:00	SUNDAY, SEPTEMBER 12	MONDAY, OCTOBER 4
SUNDAY, AUGUST 15	Miami at BuffaloNoon	New England at Miami7:30
San Francisco at Indianapolis Noon	Detroit at Chicago Noon	
Denver at Cincinnati6:00	Indianapolis at HoustonNoon	SUNDAY, OCTOBER 10
MONDAY, AUGUST 16	Denver at JacksonvilleNoon	(5TH WEEKEND)
NY Giants at NY Jets7:00	Cincinnati at New England Noon	(BYE: Miami, New England, Pittsburgh,
	Carolina at NY GiantsNoon	Seattle)
PRESEASON WEEK 2	Atlanta at Pittsburgh Noon	Denver at Baltimore Noon
THURSDAY, AUGUST 19	Cleveland at Tampa BayNoon	Jacksonville at BuffaloNoon
Indianapolis at Buffalo (Toronto)6:30	Oakland at Tennessee Noon	Chicago at CarolinaNoon
New England at Atlanta7:00	Green Bay at Philadelphia3:15	Tampa Bay at Cincinnati Noon
FRIDAY, AUGUST 20	Arizona at St. Louis3:15	Atlanta at ClevelandNoon
Philadelphia at Cincinnati7:00	San Francisco at Seattle3:15	St. Louis at DetroitNoon
SATURDAY, AUGUST 21	Dallas at Washington7:20	Kansas City at Indianapolis Noon
Baltimore at Washington6:00	MONDAY, SEPTEMBER 13	NY Giants at HoustonNoon
Pittsburgh at NY Giants6:00	Baltimore at NY Jets6:00	Green Bay at Washington Noon
Kansas City at Tampa Bay6:30	San Diego at Kansas City9:15	New Orleans at Arizona3:05
St. Louis at Cleveland6:30		Tennessee at Dallas3:15
Miami at Jacksonville6:30	SUNDAY, SEPTEMBER 19	San Diego at Oakland3:15
Houston at New Orleans7:00	(2ND WEEKEND)	Philadelphia at San Francisco7:20
NY Jets at Carolina7:00	Arizona at AtlantaNoon	MONDAY, OCTOBER 11
Oakland at Chicago7:30	Tampa Bay at CarolinaNoon	Minnesota at NY Jets7:30
Dallas at San Diego8:00	Baltimore at CincinnatiNoon	OUNDAY COTORED 47
Detroit at Denver8:00	Kansas City at ClevelandNoon	SUNDAY, OCTOBER 17
Green Bay at Seattle9:00	Chicago at Dallas	(6TH WEEKEND)
SUNDAY, AUGUST 22 Minnesota at San Francisco7:00	Philadelphia at DetroitNoon	(BYE: Arizona, Buffalo, Carolina,
MONDAY, AUGUST 23	Buffalo at Green Bay Noon Miami at Minnesota Noon	Cincinnati) Seattle at ChicagoNoon
Arizona at Tennessee7:00		
Alizona at Tennessee	Pittsburgh at Tennessee	Miami at Green BayNoon Kansas City at HoustonNoon
PRESEASON WEEK 3	St. Louis at Oakland3:05	Baltimore at New EnglandNoon
THURSDAY, AUGUST 26	New England at NY Jets3:15	Detroit at NY GiantsNoon
St. Louis at New England6:30	Jacksonville at San Diego3:15	Atlanta at PhiladelphiaNoon
Indianapolis at Green Bay7:00	Houston at Washington3:15	Cleveland at PittsburghNoon
FRIDAY. AUGUST 27	NY Giants at Indianapolis7:20	San Diego at St. LouisNoon
Atlanta at Miami6:00	MONDAY, SEPTEMBER 20	New Orleans at Tampa BayNoon
Washington at NY Jets6:00	New Orleans at San Francisco7:30	NY Jets at Denver3:05
Philadelphia at Kansas City7:00	Now Orloans at oan Francisco	Oakland at San Francisco3:05
San Diego at New Orleans7:00	SUNDAY, SEPTEMBER 26	Dallas at Minnesota3:15
SATURDAY, AUGUST 28	(3RD WEEKEND)	Indianapolis at Washington7:20
Cleveland at Detroit4:30	Cleveland at Baltimore	MONDAY, OCTOBER 18
Cincinnati at Buffalo5:30	Cincinnati at CarolinaNoon	Tennessee at Jacksonville7:30
Jacksonville at Tampa Bay6:30	Dallas at HoustonNoon	
NY Giants at Baltimore6:30	San Francisco at Kansas City Noon	SUNDAY, OCTOBER 24
Dallas at Houston7:00	Detroit at MinnesotaNoon	(7TH WEEKEND)
Seattle at Minnesota7:00	Buffalo at New EnglandNoon	(BYE: Detroit, Houston, Indianapolis,
Tennessee at Carolina7:00	Atlanta at New OrleansNoon	NY Jets)
Arizona at Chicago7:30	Tennessee at NY GiantsNoon	Cincinnati at AtlantaNoon
San Francisco at Oakland8:00	Pittsburgh at Tampa Bay Noon	Buffalo at BaltimoreNoon
SUNDAY, AUGUST 29	Philadelphia at Jacksonville3:05	San Francisco at Carolina Noon
Pittsburgh at Denver7:00	Washington at St. Louis3:05	Washington at ChicagoNoon
-	Oakland at Arizona3:15	Jacksonville at Kansas CityNoon

Pittsburgh at Miami		Arizona at Kansas City		THURSDAY, DECEMBER 16	
Cleveland at New Orleans		Green Bay at Minnesota		(15TH WEEKEND)	
St. Louis at Tampa Bay		Houston at NY Jets		San Francisco at San Diego	7:20p
Philadelphia at Tennessee		Oakland at Pittsburgh		SUNDAY, DECEMBER 19	
Arizona at Seattle		Washington at Tennessee		New Orleans at Baltimore	
New England at San Diego	3:15	Seattle at New Orleans		Arizona at Carolina	
Oakland at Denver		Atlanta at St. Louis		Cleveland at Cincinnati	
Minnesota at Green Bay	7:20	Tampa Bay at San Francisco	3:05	Washington at Dallas	Noon
MONDAY, OCTOBER 25		Indianapolis at New England	3:15	Jacksonville at Indianapolis	Noon
NY Giants at Dallas	7:30	NY Giants at Philadelphia *	7:20	Buffalo at Miami	Noon
		MONDAY, NOVEMBER 22		Philadelphia at NY Giants	Noon
SUNDAY, OCTOBER 31		Denver at San Diego	7:30	Kansas City at St. Louis	Noon
(8TH WEEKEND)		ŭ		Detroit at Tampa Bay	
BYE: Atlanta, Baltimore, Chicag	0.	THURSDAY, NOVEMBER 25		Houston at Tennessee	
Cleveland, NY Giants, Philadelpl		(12TH WEEKEND)		Atlanta at Seattle	
Miami at Cincinnati		New England at Detroit	11:30 a.m.	Denver at Oakland	
Jacksonville at Dallas	Noon	New Orleans at Dallas		NY Jets at Pittsburgh	3:15
Washington at Detroit		Cincinnati at NY Jets		Green Bay at New England *	
Buffalo at Kansas City		SUNDAY, NOVEMBER 28		MONDAY, DECEMBER 20	
Green Bay at NY Jets		Green Bay at Atlanta	Noon	Chicago at Minnesota	6:30
Carolina at St. Louis		Tampa Bay at Baltimore			
Denver at San Francisco (LONDO!		Pittsburgh at Buffalo		THURSDAY, DECEMBER 23	
Tennessee at San Diego		Philadelphia at Chicago		(16TH WEEKEND)	
Minnesota at New England		Carolina at Cleveland		Carolina at Pittsburgh	7.20
Seattle at Oakland		Tennessee at Houston		SATURDAY, DECEMBER 25	
Tampa Bay at Arizona		Jacksonville at NY Giants		Dallas at Arizona	7:30
Pittsburgh at New Orleans		Minnesota at Washington		SUNDAY, DECEMBER 26	
MONDAY, NOVEMBER 1	1.20	Kansas City at Seattle		New England at Buffalo	Moon
	7,20				
Houston at Indianapolis	7.30	Miami at Oakland		NY Jets at Chicago	
CUNDAY NOVEMBER 7		St. Louis at Denver		Baltimore at Cleveland	
SUNDAY, NOVEMBER 7		San Diego at Indianapolis *	7.20	Washington at Jacksonville	
(9TH WEEKEND)		MONDAY, NOVEMBER 29	7.00	Tennessee at Kansas City	
(BYE: Denver, Jacksonville, St. L		San Francisco at Arizona	7:30	Detroit at Miami	
San Francisco, Tennessee, Wash		THURSDAY DESCRIPTION		Minnesota at Philadelphia	
Tampa Bay at Atlanta		THURSDAY, DECEMBER 2		San Francisco at St. Louis	
Miami at Baltimore		(13TH WEEKEND)		Seattle at Tampa Bay	
Chicago at Buffalo (TORONTO)		Houston at Philadelphia	7:20	Houston at Denver	
New Orleans at Carolina		SUNDAY, DECEMBER 5		Indianapolis at Oakland	
New England at Cleveland		New Orleans at Cincinnati		NY Giants at Green Bay	
NY Jets at Detroit		Chicago at Detroit		San Diego at Cincinnati *	7:20
San Diego at Houston		San Francisco at Green Bay		MONDAY, DECEMBER 27	
Arizona at Minnesota		Denver at Kansas City		New Orleans at Atlanta	7:30
NY Giants at Seattle	3:05	Cleveland at Miami	Noon		
Indianapolis at Philadelphia	3:15	Buffalo at Minnesota	Noon	SUNDAY, JANUARY 2	
Kansas City at Oakland	3:15	Washington at NY Giants	Noon	(17TH WEEKEND)	
Dallas at Green Bay	7:20	Atlanta at Tampa Bay	Noon	Carolina at Atlanta	Noon
MONDAY, NOVEMBER 8		Jacksonville at Tennessee	Noon	Cincinnati at Baltimore	Noon
Pittsburgh at Cincinnati	7:30	Oakland at San Diego	3:05	Pittsburgh at Cleveland	Noon
		St. Louis at Arizona	3:15	Minnesota at Detroit	Noon
THURSDAY, NOVEMBER 11		Dallas at Indianapolis	3:15	Chicago at Green Bay	Noon
(10TH WEEKEND)		Carolina at Seattle	3:15	Jacksonville at Houston	
(BYE: Green Bay, New Orleans, (Dakland,	Pittsburgh at Baltimore *	7:20p	Tennessee at Indianapolis	Noon
San Diego)		MONDAY, DECEMBER 6		Oakland at Kansas City	Noon
Baltimore at Atlanta	7:20	NY Jets at New England	7:30	Miami at New England	Noon
SUNDAY, NOVEMBER 14				Tampa Bay at New Orleans	
Detroit at Buffalo	Noon	THURSDAY, DECEMBER 9		Buffalo at NY Jets	Noon
Minnesota at Chicago		(14TH WEEKEND)		Dallas at Philadelphia	
NY Jets at Cleveland	Noon	Indianapolis at Tennessee	7:20	NY Giants at Washington	
Cincinnati at Indianapolis		SUNDAY, DECEMBER 12		San Diego at Denver	
Houston at Jacksonville		New England at Chicago	Noon	Arizona at San Francisco	
Tennessee at Miami		Cleveland at Buffalo		St. Louis at Seattle	
Carolina at Tampa Bay		Cincinnati at Pittsburgh			
Kansas City at Denver		Oakland at Jacksonville		* Subject to flex scheduling	
Dallas at NY Giants	3.15	Tampa Bay at Washington		_ abject to now bondaming	
Seattle at Arizona	3:15	Green Bay at Detroit			
St. Louis at San Francisco		NY Giants at Minnesota			
New England at Pittsburgh		Atlanta at Carolina			
New England at Pittsburgh Monday, November 15	1.20	St. Louis at New Orleans			
	7.20				
Philadelphia at Washington	1.30	Seattle at San Francisco			
THIRDONAY MOVEMBED 40		Denver at Arizona Miami at NY Jets			
THURSDAY, NOVEMBER 18					
(11TH WEEKEND)	7.00	Kansas City at San Diego			
Chicago at Miami	1:20	Philadelphia at Dallas *	1:20		
SUNDAY, NOVEMBER 21	Moon	MONDAY, DECEMBER 13	7:30		



Minnesota Vikings 2010 Schedule

- P.	re	ĸч	0	6	r a	0	ra l
		ID 1	l eri	r a	ы	u	

				TIME (CT)		
Sat.	Aug.	14	at St. Louis Rams	7:00 p.m.	KARE	KFAN/KTLK
Sun.	Aug.	22	at San Francisco 49ers	7:00 p.m.	NBC/KARE	KFAN/KTLK
Sat.	Aug.	28	SEATTLE SEAHAWKS	7:00 p.m.	KARE	KFAN/KTLK
Thur.	Sept.	2	DENVER BRONCOS	7:00 p.m.	KARE	KFAN/KTLK
			Regula	ar Season		
Thur.	Sept.	9	at New Orleans Saints	7:30 p.m.	NBC/KARE	KFAN/KTLK
Sun.	Sept.	19	MIAMI DOLPHINS	Noon	CBS	KFAN/KTLK
Sun.	Sept.	26	DETROIT LIONS	Noon	FOX	KFAN/KTLK
Sun.	Oct.	3	BYE			
Mon.	Oct.	11	at New York Jets	7:30 p.m.	ESPN	KFAN/KTLK
Sun.	Oct.	17	DALLAS COWBOYS	3:15 p.m.	FOX	KFAN/KTLK
Sun.	Oct.	24	at Green Bay Packers	7:20 p.m.	NBC/KARE	KFAN/KTLK
Sun.	Oct.	31	at New England Patriots	3:15 p.m.	FOX	KFAN/KTLK
Sun.	Nov.	7	ARIZONA CARDINALS	Noon	FOX	KFAN/KTLK
Sun.	Nov.	14	at Chicago Bears	Noon	FOX	KFAN/KTLK
Sun.	Nov.	21	GREEN BAY PACKERS*	Noon	FOX	KFAN/KTLK
Sun.	Nov.	28	at Washington Redskins*	Noon	FOX	KFAN/KTLK
Sun.	Dec.	5	BUFFALO BILLS*	Noon	CBS	KFAN/KTLK
Sun.	Dec.	12	NEW YORK GIANTS*	Noon	FOX	KFAN/KTLK
Mon.	Dec.	20	CHICAGO BEARS*	7:30 p.m.	ESPN	KFAN/KTLK
Sun.	Dec.	26	at Philadelphia Eagles*	Noon	FOX	KFAN/KTLK
Sun.	Jan.	2	at Detroit Lions*	Noon	FOX	KFAN/KTLK

Wild Card Playoffs, January 8-9, 2011
Divisional Playoffs, January 15-16, 2011
Conference Championship Games, January 23, 2011
AFC-NFC Pro Bowl, Aloha Stadium, Honolulu, Hawai'i, January 30, 2011
Super Bowl XLV, Cowboys Stadium, North Texas, February 6, 2011

*Time Subject to Change



THE POWER TRIP 6-9AM
PAUL ALLEN 9AM-NOON
THE COMMON MAN NOON-3PM
DAN BARREIRO 3PM-6:30PM



CATCH THE PRESEASON ON





Saturday, August 14 7pm vs. St. Louis Rams



Sunday, August 22 7pm vs. San Francisco



Saturday, August 28 7pm vs. Seattle



Thursday, September 2 7pm vs. Denver



COVERAGE

with Randy Shaver & Eric Perkins

Game Previews Player Profiles Sideline Stories

KARE 11 is a proud community partner of the Minnesota Vikings

