Firenze

PTFRZ5930

59" L x 30" W x 235%" H

2 other sizes available

PTFRZ6331 63" L x 30¾" W x 23¾" H PTFRZ6732 67" L x 32¼" W x 23¾" H



Tub Finish

White Gloss

Drain and Overflow Finish

White

Polished ChromeBrushed Nickel

Matte Black

Material Acrylic

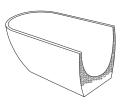
Slope of Backrest 108°

Water Depth 161/8"

Capacity 46G

Weight 83lbs

Shipping Weight 116lbs

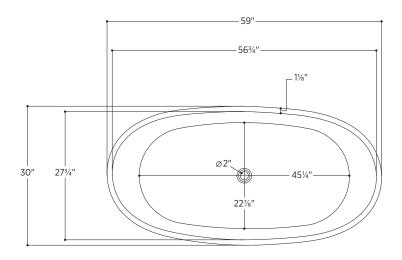


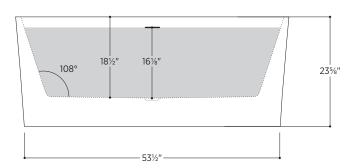
Foam Insulation optional

- Foam gives an added layer of solidity to the tub
- It reduces the noise level when filling
- It keeps the water warm longer

Firenze

PTFRZ5930





All measurements are approximate and for comparison only. Please note that these dimensions and specifications are subject to change without notice.

Install this product according to the installation guide. Floor support under bath must provide for a minimum of 995lbs (451kg). Installation may vary. Our products must be installed by certified professionals only and according to our installation guide, as well as federal, provincial/state and local building codes and regulations.

Codes/Standards Applicable:
Meets or exceeds ANSI/ASME standard Z124.1.2
and CAN/CSA B 45 requirements
IAPMO/UPC/cUPC

C B

5 Year Warranty for Residential Use