# **Palencia**

#### PTXPLN5930

59" L x 29½" W x 23" H

1 other size available

PTXPLN6732 66%" L x 31½" W x 23" H



Tub Finish White Gloss

Drain Finish Glossy White

Material Acrylic

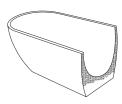
Slope of Backrest 120°

Water Depth 14<sup>3</sup>/<sub>4</sub>"

Capacity 57G

Weight 94.8lbs

Shipping Weight 110.2lbs

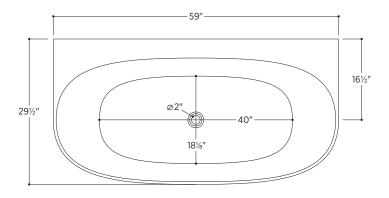


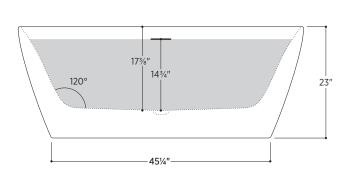
### Foam Insulation optional

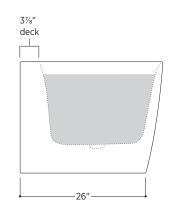
- Foam gives an added layer of solidity to the tub
- It reduces the noise level when filling
- It keeps the water warm longer

## Palencia

#### PTXPLN5930







All measurements are approximate and for comparison only. Please note that these dimensions and specifications are subject to change without notice.

Install this product according to the installation guide. Floor support under bath must provide for a minimum of 995lbs. Installation may vary. Our products must be installed by certified professionals only and according to our installation guide, as well as federal, provincial/state and local building codes and regulations.

Codes/Standards Applicable:
Meets or exceeds ANSI/ASME standard Z124.1.2
and CAN/CSA B 45 requirements
IAPMO/UPC/cUPC



5 Year Warranty for Residential Use