


## Largo

The Largo is the ultimate in luxurious bathing and accommodates up to four bathers. If you're looking for size and beauty, you've found it here, an elongated bathing well, set in a curved edge rectangular deck.

#### Available Sizes:

82"L x 64"W x 193/4"D 110 Gallons



#### Acrylic Tub - construction features

**Acrylic** models finished in 1/8" thick layer of deep lustrous acrylic.

Extra thick reinforced fiberglass.

**Pre-wired** pump on pump platform (standard pump location only)

**Integral E-Z** Level platform facilitates installation.

Non-skid bottom.

#### **PVC Systems – include:**

8 Fully directional adjustable PVC jets

Anti-vortex safety suction.

Color matched system trim

HydrOzone ozone sanitation system

Rigid PVC piping

Self draining pump and system

**Soft Touch** electronic on/off control with 30-min. integral timer

2.25 HP Single Speed Pump

Cable waste & overflow

#### **Hydro Systems – Options:**

**Available** as Tub only, Thermal Air, Whirlpool or Combo

Microban Antibacterial Protection

Extra High Density Fiberglass

**Custom** jet and pump locations

Plated Metallic finish

Additional directional Jets

Swirling, Rotating, or Jumbo Jets

Micro Therapy Jet

Integral Waste & Overflow

**1.5 HP** Variable Speed Pump (digital temperature display optional)

Electronic low water protection

In-line Heater

Chromatherapy-LED Lighting System

Chromatherapy-LED Mini Spotlights

**Mood Light** 

**Grab Bars** 

**Back Masseuse** 

**Neck Masseuse Pillow** 

**Hydro Fragrance** 

**Hydro Fusion** 

**Hydro Coat** 

Hydro Express quick ship

### Approvals & Listings

Commonwealth of Massachusetts UPC & USPC - US & Canada













# Largo



Must be set in Mortar Base

Side View



loto

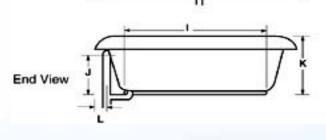
Anti-vortex suction

Overflow location

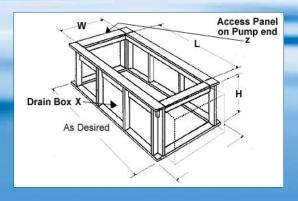
AS SHOWN:

Whirlpool option w/ standard jets

ALSO AVAILABLE: Soaking Tub Only, Whirlpool, Thermal Air, Combo



Mod	lel	GC	AC	A	В	С	D	E	F	G	Н	ı	J	K	L	Jet	Pump	Wat.Cap.
826	4	N/A		82"	63¼"	41"	11"	4"	4"	65"	4"	48"	15"	19¾"	4"	8	2.25	110 gal.
Am	р	Volt	Brea	ker	Dedicated Service													
13.	5	120	20 a	mp	GFCI Protected													



Island Drop-In									
Model	(L)ength	(W)idth 1	(H)eighth Finish						
8264	78"	60"	16¾"						

Disclaimer: Certain options or altering the pump/blower location may cause the pump/blower to extend beyond the tub decking. For cutout dimensions wait for unit to arrive.

All specifications subject to change without notice.