VOLA product: SC11



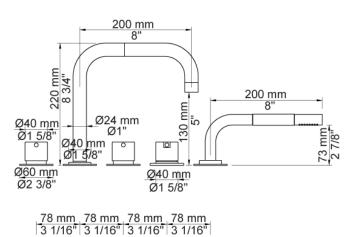
SC11

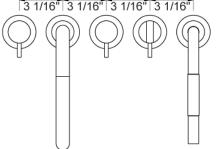
Project:

Two-handle mixer S50 with double swivel spout 090D, one-handle mixer with hand shower 500T1.

Flow

	Bar:	1,0	2,0	3,0	4,0	5,0
T1	(l/min)	5,8	8,2	10,0	11,6	12,9
090D	(l/min)	15,0	21,2	26,0	30,0	30,0





Available in colours

Color 02, Grey

Color 04, Light blue

Color 05, Orange

Color 06, Light green

Color 08, Yellow

Color 09, Dark grey

Color 12, Mocca

Color 14, Bright red

Color 15, Dark blue Color 16, Polished chrome

Color 17, Gloss black

Color 18, White

Color 19, Natural brass

Color 20, Brushed chrome

Color 21, Carmine red

Color 25, Pink

Color 27, Matt black

Color 40, Brushed stainless steel





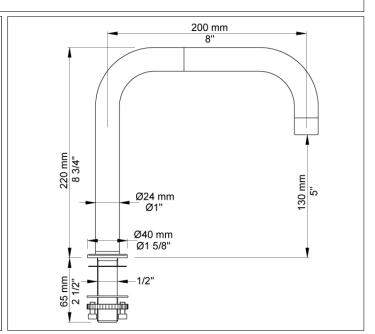


VOLA Specification sheet		2/3
	Date:	
	Client:	
	Project:	

VOLA product: SC11

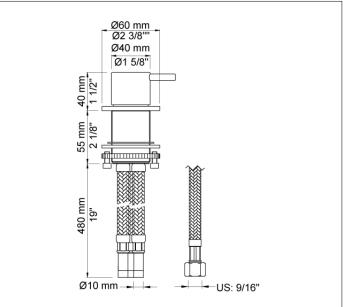


090D 360° double swivel spout. Hole cut out size: 21 mm, max. 29 mm.



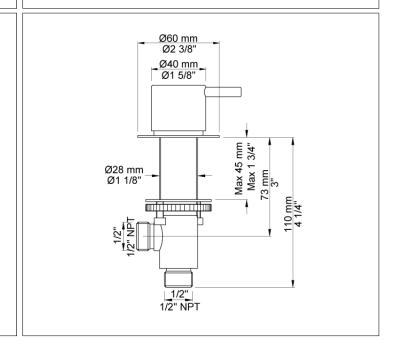


500 One-handle table-mounted mixer.





S50
Stop valve with ¼ turn ceramic disc technology. Includes non-return valve and ½" inlet/outlet. Hole cut out size: 28 mm max 35 mm.



VOLA Specification sheet	3/3	
	Date:	
	Client:	
	Project:	

VOLA product: SC11



T1
Deck mounted pull out hand shower, with 2 m hose.
Work top: Max. 45 mm.
Hole cut out size: 28 mm.

