NEWPORT BRASS

EAST LINEAR

Roman Tub Deck Trim

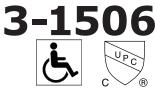
Features

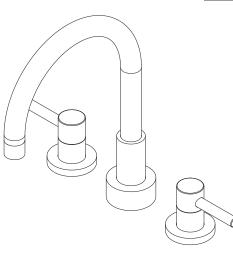
- Solid brass construction
- ADA compliant contemporary lever handles
- 6-7/16" (16.4 cm) spout height at outlet
- 7-7/8" (20.0 cm) spout reach (c-c)
- Intended for use with Newport Brass rough valve kit (Required
- Accessory) which incorporates the following:
 - Brass valve bodies and quick-connect spout fitting
 - Quarter-turn washerless ceramic disc 3/4" valve cartridges

Codes / Standards Compliance

Meets or exceeds the following at date of manufacture:

- ASME A112.18.1/CSA B125.1
- IAPMO/cUPC
- IPC
- ADA
- ICC/ANSI A117.1
- All applicable US Federal and State material regulations
- EPA Watersense





Colors / Finishes

- 15: Polished Nickel
- 15S: Satin Nickel
- 26: Polished Chrome
- 10B: Oil Rubbed Bronze
- Other: Refer to the Newport Brass catalog for additional color/finish options.

Specified Model

Required Accessory:

Model	Description	Colors / Finishes	
3-1506	Roman Tub Deck Trim	□ 15 □ 15S □ 26 □ 10B	Other

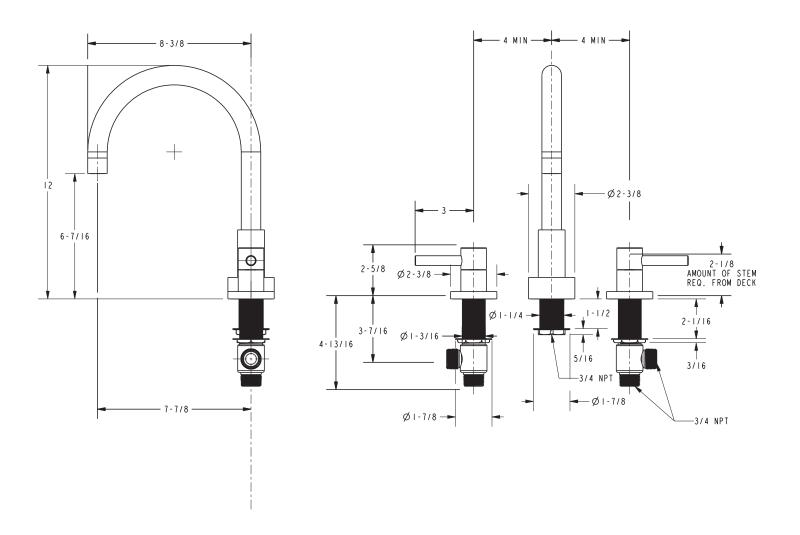
Trim, above, and Rough Valve Kit, below, must both be specified.

Application	Roman Tub			Roman Tub with Handshower					
Description	Hot Valve	Cold Valve	Spout Quick- Connect Fitting	Hot Valve	Cold Valve	Spout Quick- Connect Fitting	Poly-Braided Hose	Handshower Diverter	H/S Flange Hardware
Inlet/Outlet Size	3/4"	3/4"	3/4"	3/4"	3/4"	3/4"	1/2"	1/2" / 3/4"	-
Part Number	1-502			1-503					
Image									
Product Specification: Add "Color / Finish" suffix to Tub Deck Trim model number, below.									

The Roman Tub Deck Trim shall be made of solid brass construction. Roman Tub Deck Trim shall incorporate ADA compliant contemporary lever handles. Product shall incorporate a 6-7/16" (16.4 cm) spout height at outlet and a 7-7/8" (20.0 cm) spout reach (c-c). Rough valve kit shall incorporate brass valve bodies with quarter-turn washerless ceramic disc 3/4" valve cartridges and a quick-connect spout fitting. Roman Tub Deck Trim shall be Newport Brass Model 3-1506/____ and Newport Brass rough valve kit shall be 1-502.

3-1506

Product Dimensions (units are in inches)





t: 949.417.5207 | www.newportbrass.com ©2011 Brasstech, Inc.

page 2 of 2 spec_3-1506