

All brass construction.

FEATURES:

TechData

Specifications

Series 350

St. Michel

Roman Tub Set with Deckmount

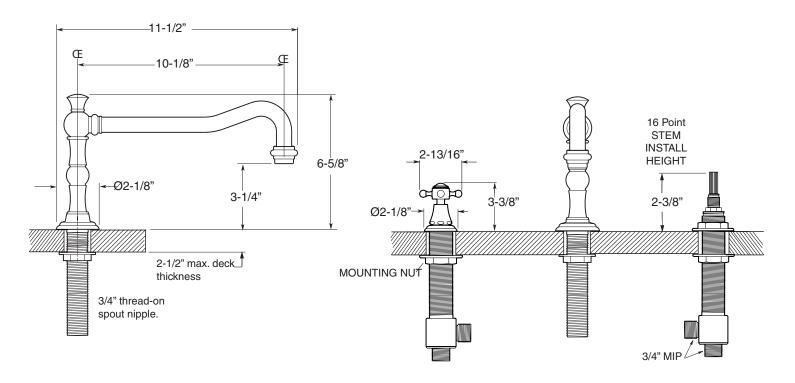
Handshower and Diverter

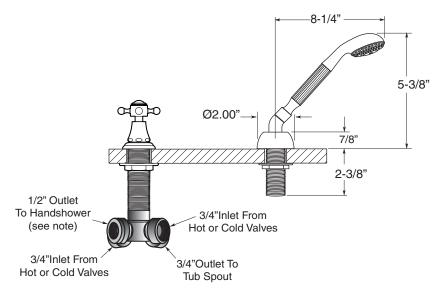
• Available in all finishes. Warranty varies according to finish selection.

• Certified to meet and exceed the following codes and standards: ASME A112.18.1-2005/CSAB 125.1-2005

• Cross handle style with center screw attachment. • 3/4" valve bodies with 1/4-turn ceramic disc cartridge.

> 1.355593 (1.355593T - Trim only)





Spout and valves install through 1-1/4" diameter holes. Plumber to provide 3/4" supply lines to valves

NOTE: 1/2" outlet for in-line vacuum breaker (18.15.055), and 60" chrome spiral hose (18.10.016) - INCLUDED

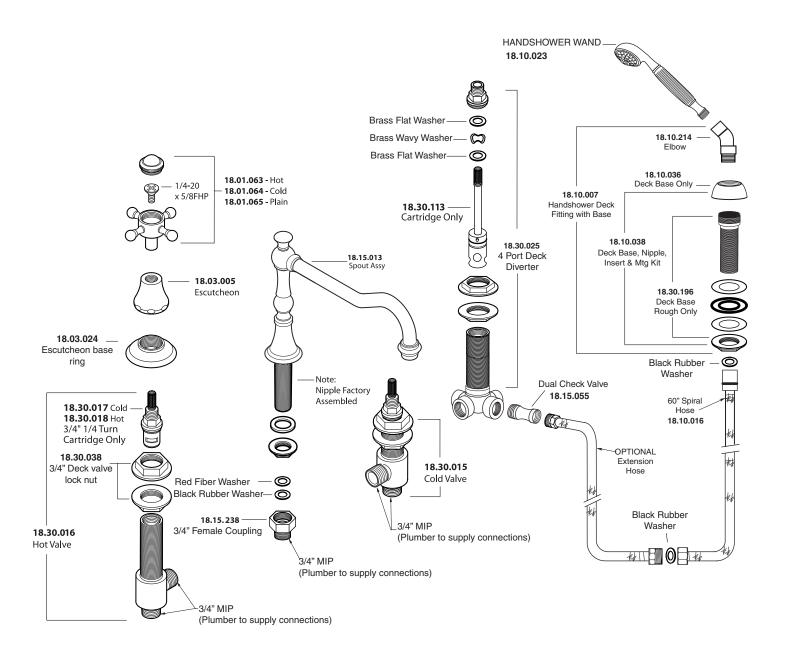
Note: Measurements are subject to change or cancellation. No responsibility is assumed for use of superseded or voided pages.



Parts List

Series 350

St. Michel
Roman Tub Set with Deckmount
Diverter and Handshower



American Faucet & Coatings Corporation.