FAUCET SPECIFICATIONS

BLANCO NAPA[™] with Pull-Down Spray 1.8 Model 441508

BLANCO

FEATURED MODEL

441508 Pull-Down Spray, CHROME

ADDITIONAL MODELS

441509 Pull-Down Spray, STAINLESS STEEL

FEATURES

- · Solid brass body
- Meets CALGREEN requirements for water-saving usage
- Dual pull-down spray
- Ceramic disk cartridge
- 1.8 GPM flow rate saves 20% more water
- Installation in a 1-3/8" hole
- 180 degree spout swivel
- 2-1/4" maxiumum deck thickness
- * Stainless steel finish is a color co-ordinate and not actually made of or in stainless steel

OPTIONAL ACCESSORIES

Deluxe Soap Dispenser: 440006 (Chrome)
Meridian Soap Dispenser: 440059 (Chrome)
Alta Soap Dispenser: 440046 (Chrome)
Milano Soap Dispenser: 440050 (Chrome)
Harvest Soap Dispenser: 440054 (Chrome)

CODE/STANDARDS COMPLIANCE

ASME A112.18.1-2011 IAPMO listed

AB1953 Lead Free

WARRANTY

BLANCO'S kitchen and bar faucets feature a LIMITED LIFETIME WARRANTY to be free of all manufacturing defects under normal use. See our complete warranty for details.

While BLANCO endeavors to provide accurate information, all dimensions are nominal, cannot be guaranteed, and are subject to change or cancellation. BLANCO assumes no responsibility for use of superseded or voided specifications.

JOB INFORMATION

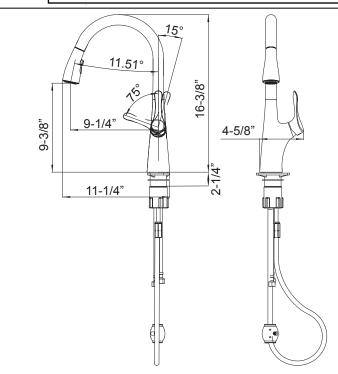
Job Name:	
Contact:	
Date Specified:	
Specifier:	
Contractor:	

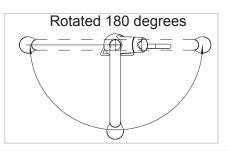


NOMINAL DIMENSIONS

Model 441508 shown

REACH	SPOUT HEIGHT	FAUCET HEIGHT
9-1/4"	9-3/8"	16-3/8"





See next page for exploded parts drawing and parts list. BLANCO AMERICA

800.451.5782

© 2013 BLANCO AMERICA

www.blancoamerica.com

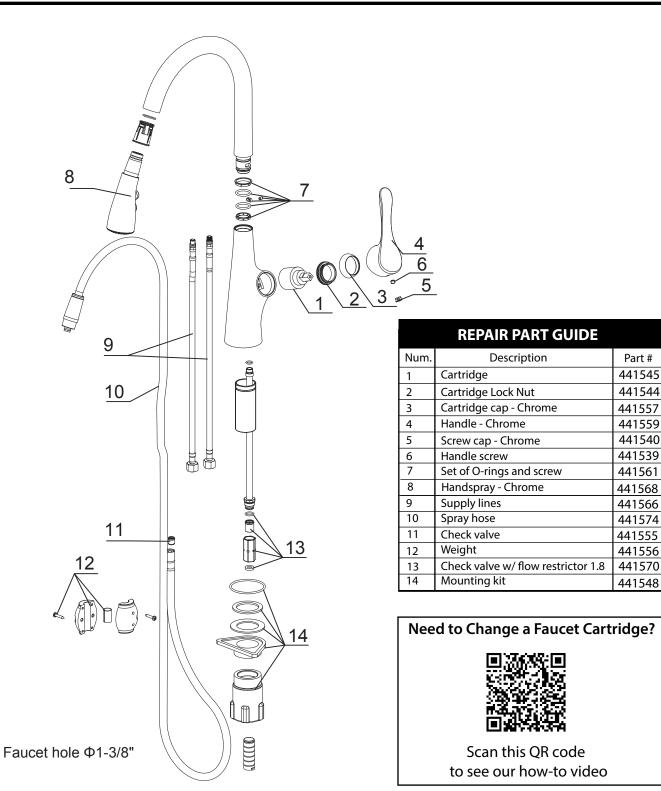
7/13

SPEC-003

FAUCET SPECIFICATIONS

BLANCO NAPA[™] with Pull-Down Spray 1.8 Model 441508





For faucet technical support or questions, please e-mail us at faucets@blancoamerica.com

800.451.5782 www.blancoamerica.com