

SPECIFICATIONS

Flow Rate

20

2 3/4"

2 1.5

0.5

REEF™ SINGLE HANDLE LAVATORY FAUCET

Model

D225533

Design Features

- Ceramic disc valve DA507906N
- · Laminar flow 1.5 gpm maximum aerator @ 60 psi, DA500001N
- · Metal lever handle
- . 50/50 touch-down drain assembly
- Single hole mount, 5 1/4" high spout, 3 7/8" spout length
- Optional 4" deckplate DA607568 available for 3 hole installation (sold separately)
- Optional single hole installation plate DA607569 (sold separately)

Standards



- NSF 61-9
- Energy Policy Act of 1992



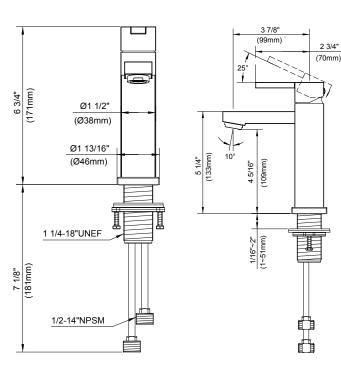
- ASME A112.18.1M/A112.18.1
- NSF/ANSI 372



• ADA Accessibility Guidelines for Buildings and Facilities -4.27.4 Controls and Mechanisms

Warranty

Danze products are covered by a manufacturer's limited "lifetime" warranty for manufacturing defects.





PSI

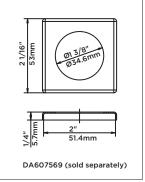
80

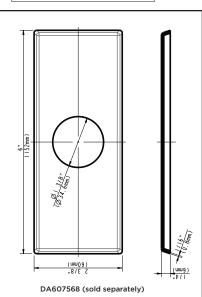


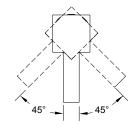


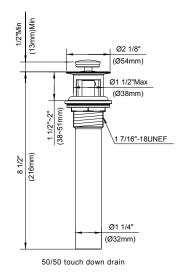
Finishes Available

- Chrome
- · Other: Refer to Price List for additional finish









Submittal Information

Contractor: _

Job Name: _

Location: _ Contact #:_