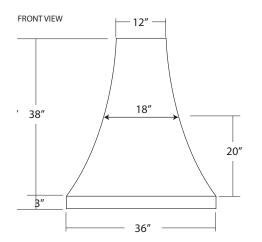
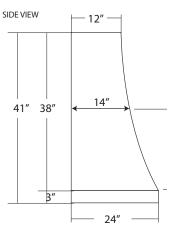


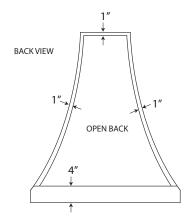
Tel: 800.786.0862 Fax: 805.546.8248 www.nativetrails.net

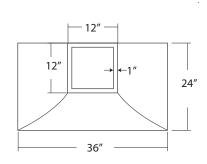
SPECIFICATIONS FOR

CHALET









TOP VIEW



CPR732 - Antique CPR735 - Brushed Nickel

PRODUCT DETAILS

- * 36"w x 24"d x 41"h
- * Hand hammered 16 gauge recycled copper
- * Professional grade ventilation system
- * Highly efficient baffle filtration
- * 600 CFM motor with variable speed control
- * Dimmer controlled Halogen lighting

INSTALLATION

* Wall Mount

STANDARDS COMPLIANCE

* UL Listed

SOUND RATINGS

Internal 600 CFM

High Speed: 5.5 Sones / 62 dBA Low Speed: 3.8 Sones / 50 dBA Background Sound Level 39 dBA (Distance 12" below Filter Intake)

IMPORTANT

Due to the handcrafted nature of this product, it will vary in finish, texture, hammering, andother details. Dimensions may vary up to 1/2". We strongly recommend that youwait for the actual product before makingany installation cuts.