

GENERAL

Highest quality sink bowl seamlessly formed of #18 gauge, type 304 (18-8) nickel bearing stainless steel. Self-rimming.

DESIGN FEATURES

Bowl Depths: 6-1/8" [BLR(Q)1560 and LMR2013], 7-1/8" [all others].

Coved Corners: 1-3/4" vertical and horizontal radius. LMR2013 has 3" vertical and 1-3/4" horizontal radius.

Bowl and Faucet Deck Recess: 3/16" below outside edge of sink.

Finish: Exposed surfaces are hand blended to a lustrous highlighted satin finish.

Underside: Fully undercoated to dampen sound and prevent condensation.

These sinks comply with ANSI Standard A112.19.3M.

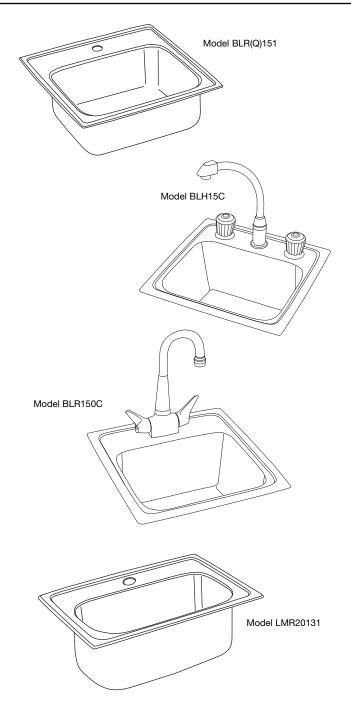
SINK PACKAGES

BLH15C Package includes:

- BLR15 Sink.
- (1) LKA2438 Hi-Arc® two-handle bar faucet with 9" high (deck to aerator) contemporary swing spout.
- (1) LK36 Small basket strainer for 2" drain outlets.
- BLR150C Package includes:
- (1) BLR15 Sink.
- (1) LK2223 Deluxe two-handle bar faucet with 9-7/8" high (deck to aerator) traditional swing spout.
- (1) LK36 Small basket strainer for 2" drain outlets.

OTHER

Drain Openings: 3-1/2" [BLR(Q)1516 and LMR2013], 2" [all others]. NOTE: Unless otherwise specified, sink is furnished with 1 faucet hole as shown.



SEE OTHER SIDE FOR PRODUCT DIMENSIONS.

ALL DIMENSIONS IN INCHES, TO CONVERT TO MILLIMETERS MULTIPLY BY 25.4. This specification describes an Elkay product with design, quality and functional benefits to the user. When making a comparison of other producers' offerings, be certain these features are not

overlooked.

In keeping with our policy of continuing product improvement, Elkay reserves the right to change product specifications without notice.

2222 Camden Court Oak Brook, IL 60523

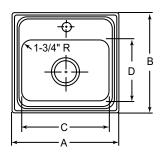
Lustertone[®] Hospitality Sinks and Sink Packages



SINK DIMENSIONS (INCHES)*

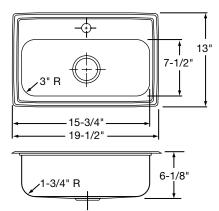
		Overall		Inside Bowl			Cutout in Countertop (11/2" Radius		No. of 11/4" or 11/2" Dia.		
U-Channel Model	Quick-Clip® Model Number	L	W	LW		D	Corners)		Faucet Holes	Minimum Cabinet	Ship. Wt.
Number		Α	В	C	D	Е	L	w	4" Centers	Size	Lbs.
BLH15C	-	15	15	12	9 ¹ / ₄	7 ¹ /8	14 ³ /8	14 ³ /8	3	18	11 ¹ /2
BLR150C	-	15	15	12	9 ¹ / ₄	71/8	14 ³ /8	14 ³ /8	1	18	12
BLR15	BLRQ15	15	15	12	91/4	71/8	14 ³ /8	14 ³ /8	1, 2, MR2 or 3	18	7
BLR1516	BLRQ1516	15	15	12	91/4	71/8	14 ³ /8	14 ³ /8	1, 2, MR2 or 3	18	7
BLR1560	BLRQ1560	15	15	12	91/4	61/8	14 ³ /8	14 ³ /8	1, 2, MR2 or 3	18	7
LMR2013	_	19 ¹ /2	13	15 ³ /4	71/2	6 ¹ /8	18 ⁷ /8	12 ³ /8	1, 2, MR2 or 3	24	8 ¹ /2

*Length is left to right. Width is front to back.



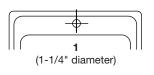


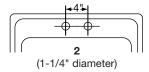
Model BLR151 Illustrated

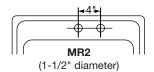


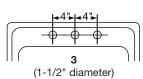
Model LMR20131 Illustrated

HOLE DRILLING CONFIGURATIONS

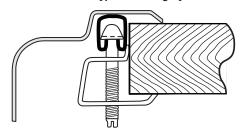








U-Channel Type Mounting System



Quick-Clip[®] Mounting System

