



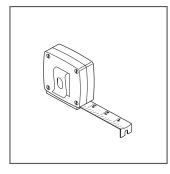
# MODERN FLUSH DOOR PULL

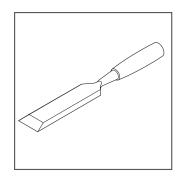
**INSTALLATION INSTRUCTIONS** 



## **MODERN FLUSH DOOR PULL** Recommended Tools



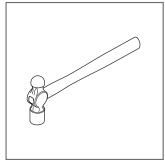




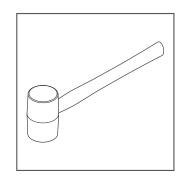
Pencil

Tape Measure

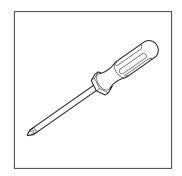
Chisel





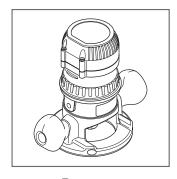


Rubber Mallet

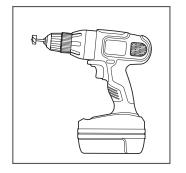


Phillips Screw Driver

## **MODERN FLUSH DOOR PULL** Optional Tools

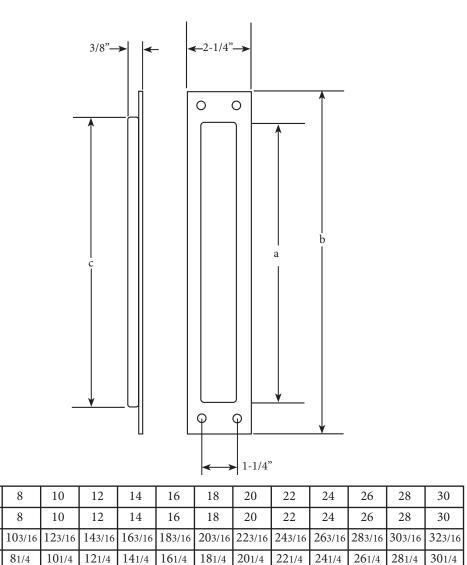


Router



Drill with Forstner Bit

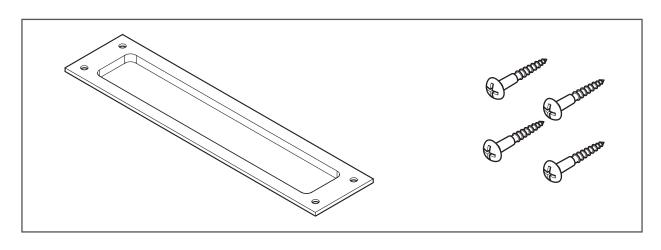
## **MODERN FLUSH DOOR PULL** Specifications



All measurements are shown in inches.

#### **MODERN FLUSH DOOR PULL Parts**

Length



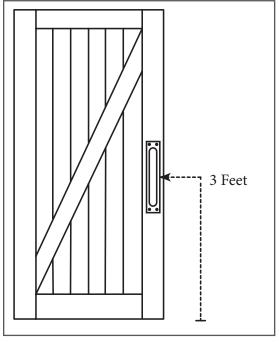


Figure 1

1. Using a measuring tape and pencil, mark the desired location for the door pull. The normal height for a pull is 36" from the bottom of the door (Figure 1).

#### NOTE:

The center point of the door pull should be three feet above the bottom edge of the door. Avoid placing the door pull too close to the edge of the door. Placing the pull too close to the edge can damage both door and pull.

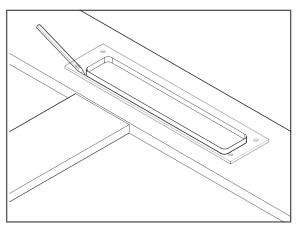


Figure 2

2. Once the pull is in the desired position, trace around the exterior inset surface with a pencil (Figure 2).

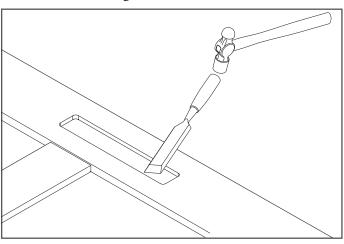
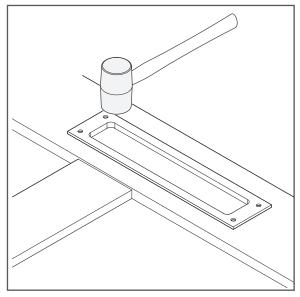


Figure 3

3. Using a hammer and chisel, forstner bit, or router, remove the wood inside the tracing on the door. Be aware of the depth as you work; the depth should be no more than 3/8" (Figure 3).

#### **MODERN FLUSH DOOR PULL** Installation Instructions



4. Using a rubber mallet, gently tap the door pull into the chiseled area for a test fit, correcting depth and shape as needed. The pull should fit snuggly and the lip of the pull should rest evenly on the door surface (Figure 4).

Figure 4

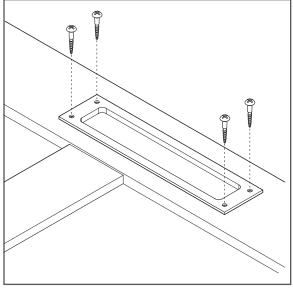


Figure 5

5. Attach the pull to the door using a phillips screw driver and the provided screws (Figure 5).

## WE LOVE WHAT YOU ARE DONE WITH THE PLACE

CONGRATULATIONS ON YOUR DECISION TO BRING HOME AN AMERICAN MADE PRODUCT OF THE HIGHEST QUALITY. WE HOPE YOUR MODERN FLUSH DOOR PULL BRINGS ART AND FUNC-TION INTO YOUR LIFE.

> DESIGNED AND CRAFTED ENTIRELY IN THE



**DON'T BE A STRANGER. FOLLOW US** ON SOCIAL MEDIA.









