

Economic Impact of 2016 Sporting Events in Loudoun County

Presented to Visit Loudoun

Prepared by Lisa Delpy Neirotti, Ph.D. School of Business The George Washington University

Background & Objectives of Study







Loudoun county has a number of high quality sport venues that attract large sport events (19 sport events in 2016)

This study was commissioned to determine:

- The economic impact of 19 sport events held in Loudoun County in 2016
- The number of visitors who traveled 50+ miles to attend these sport events and their demographics.

Research Methodology



- Data for this study was collected from spectators who traveled 50+ miles to attend the USSSA Softball tournament using a random intercept approach.
- A total of 271 surveys were collected from the USSSA Softball tournament.

Demographic Profile

Consumer

Profile

Expenditure

- Age
- Gender
- Income
- Education
- Number of nights spent
- Type of accommodations
- Average party size

Amount spent on:

- Accommodations
- Food & Beverage
- Entertainment
- Merchandise
- Transportation
- Gas

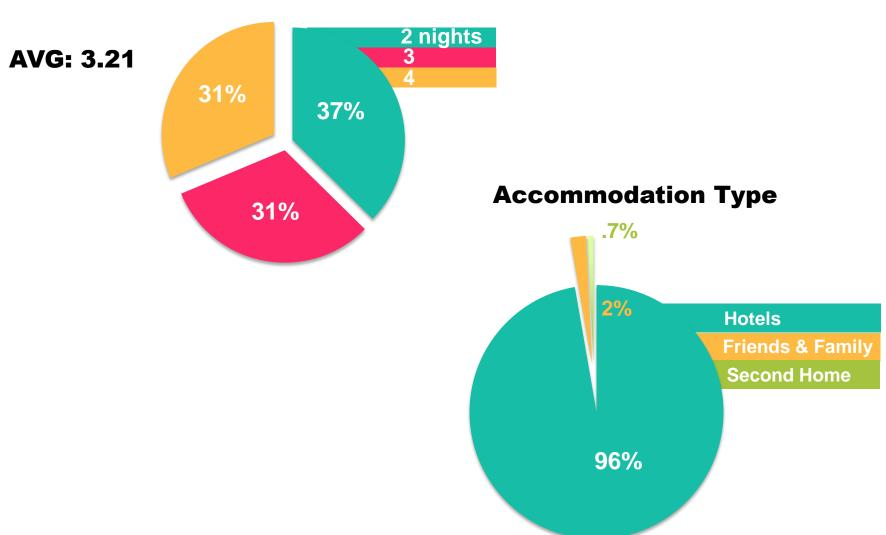
Data Analysis & Extrapolation





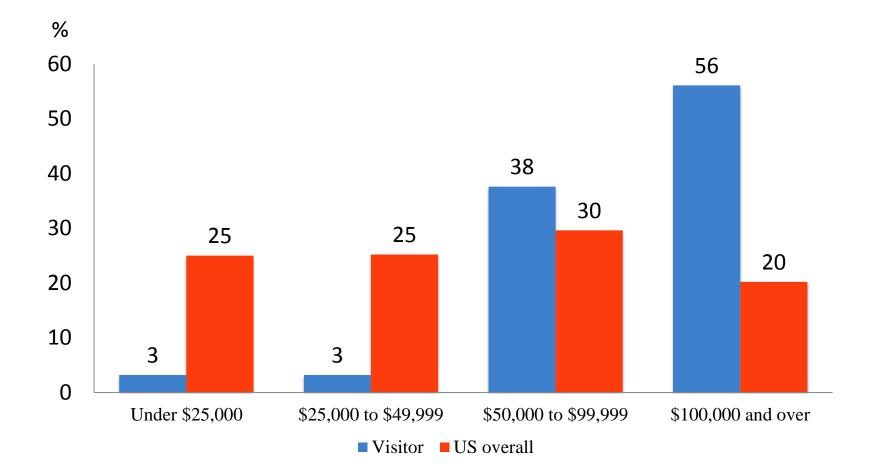
- The economic impact for each of the 19 sport events was calculated then added together for total impact.
- The spending averages from the USSSA data was used when estimating the economic impact of the 18 other sport events held in Loudoun County.
- To estimate the total number of visitors per event, an average of 15 players per team and 1.5 spectators per player were used in the calculations.
- Visitors for the 19 sports tournaments in 2016 booked 19,250 rooms.

Length of Stay and Accommodation Type



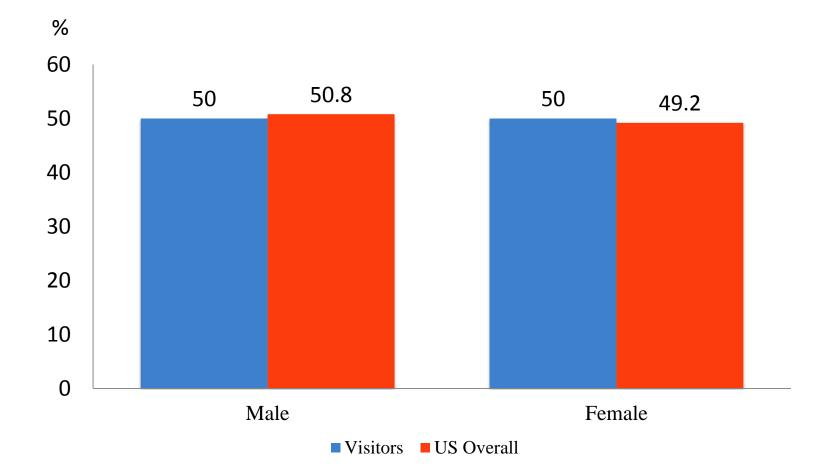
Average Length of Stay of 19 Tournaments

Visitor Characteristics – Household Income



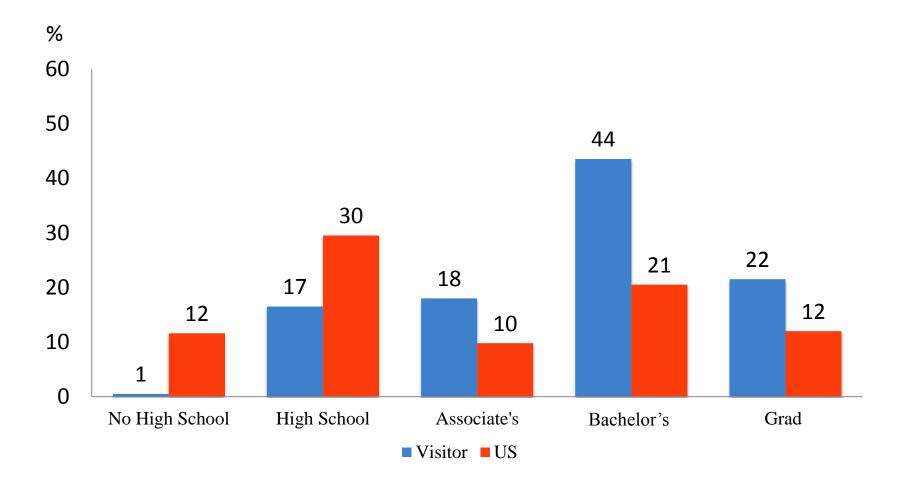
Sport event visitors are much more affluent than the overall U.S. population. These visitors are more than 2.5 times as likely to have household incomes of \$100,000 or more than the average household in the country.

Visitor Characteristics - Gender



The gender distribution of event visitors is similar to the overall U.S. gender distribution.

Visitor Characteristics - Education



Sport event visitors were considerably more educated than the overall U.S. population aged 25 and over. 43.5% of sport visitors had earned a bachelor's degree or higher, about 2.2 times of the proportion of the U.S. population.

Estimated Daily Spending

Ŀ		Spend per party*	Estimated Average Per Sport Visitor Room
	Lodging	\$ 129	\$ 117 (Avg. contracted rate)
" @1	Food & Beverage	\$ 79	\$ 79
	Retail	\$ 74	\$ 74
	Merchandise	\$ 96	N/A
8 2	Entertainment	\$ 55	\$ 55
	Auto Rental	\$ 60	N/A
	Gas	\$ 18	\$18
	Total		\$343

Direct Expenditures & Tax Revenue Generated in 2016

		Expenditure	Tax Revenue
	Lodging (7% TOT)	\$ 7,788,806	\$ 509,548
" @1	Food & Beverage (6%)	\$ 5,559,388	\$ 310,190
Ś	Retail (6%)	\$ 3,095,368	\$ 175,210
	Merchandise (6%)	\$ 1,606,977	\$ 90,961
e,	Entertainment (6%)	\$ 1,136,778	\$ 64,346
	Auto Rental (6%)	\$ 99,937	\$ 9,085
	Gas (6%)	\$ 1,001,831	\$ 56,707
	Total	\$20,289,085	\$1,216,047

Visitor Spend – Other Categories

	Estimated Average Per Sport Visitor Room	
Food & Beverage	\$ 79	
Shopping in local stores	\$ 74	
Local Entertainment	\$ 55	
Gas	\$18	
Total	\$226	

\$226 spend per room (minus hotel rate)

- Assuming 2 people = \$113 spend per person
- Assuming 4 people = \$56.5 spend per person

Summary: Sport Events are an Economic Driver in Loudoun



20,593 people traveled 50+ miles to Loudoun County to watch or participate in 19 major sport tournaments held in 2016.96% stayed in hotels for an average of 3.62 days.



The sport tournaments hosted in Loudoun County contributed approximately \$20.5 million.



\$1.2 M Tax Revenue The visitor expenditures generated approximately \$1.2 million in tax revenue.



Visit Loudoun invested \$110,000 to attract tournaments in 2016.