AIR SERVICE UPDATE August 2018



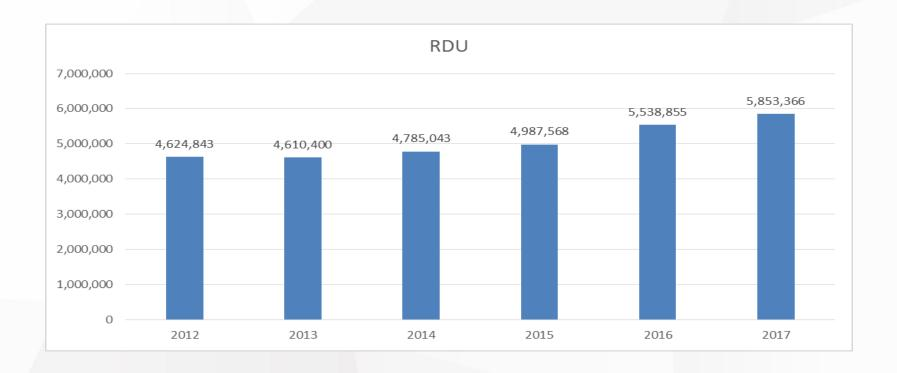
Raleigh-Durham Airport Authority

Unprecedented Growth continued in 2017



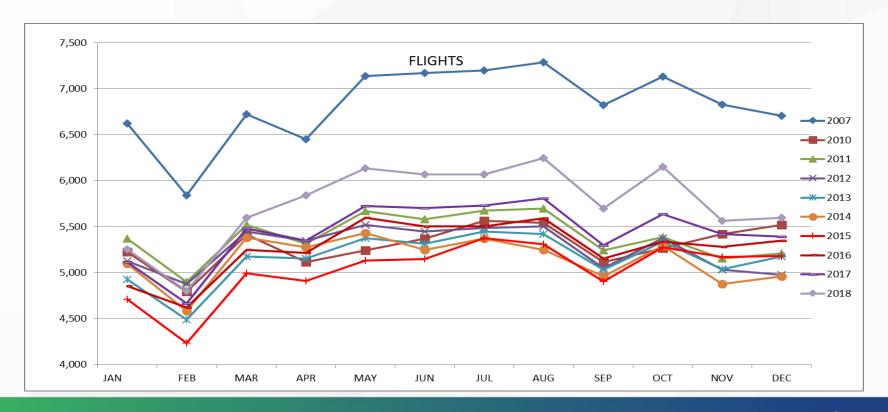
Raleigh-Durham Airport Authority

Enplanements are up 1.2M since 2012



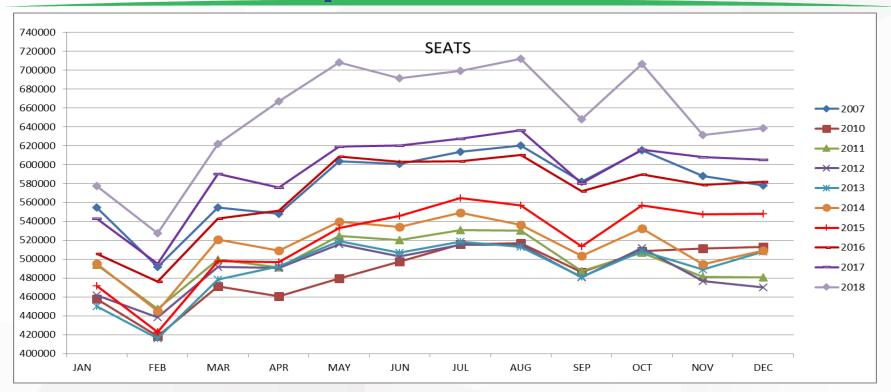


Flights per Month at RDU



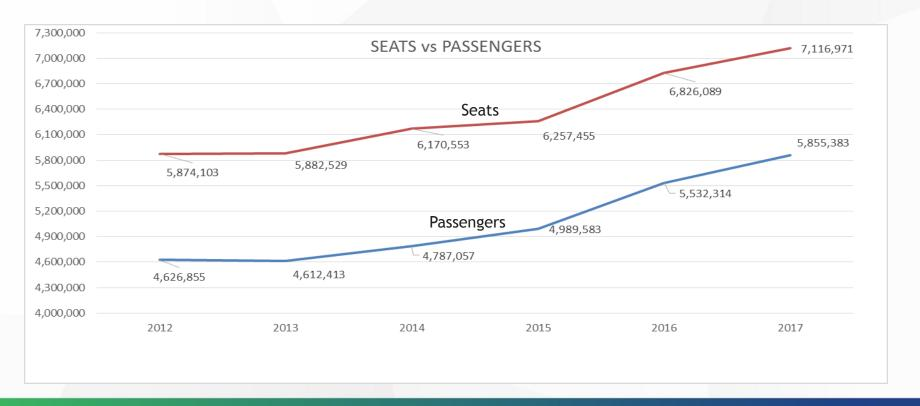


Seats per Month at RDU





Passengers Follow Seats





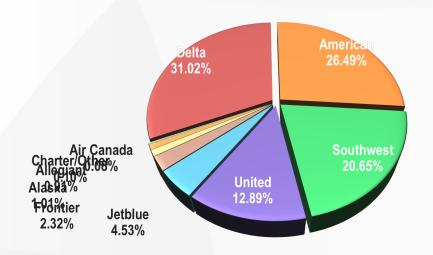
Airline Enplanement Increases CY 2017 vs 2016

- **AIR CANADA +17.6%**
- AMERICAN +2.1%
- **ALASKA +3.5%**
- ALLEGIANT +27.3%
- DELTA +8.9%

- ► FRONTIER +4.7%
- ► JETBLUE +1.8%
- ► SOUTHWEST +3.0%
- ► UNITED +8.7%
- ► TOTAL RDU **+5.6**%



Diversified Airline Mix



Graph based on 2017 data, year ending





Southwest*



jetBlue











2014 Wish list





What is NEW in the last year

- San Juan
- ➤ San Diego
- Buffalo
- Providence
- Syracuse
- Milwaukee
- Punta Cana
- West Palm Beach
- ► Ft Myers

- Montego Bay
- San Antonio
- Kansas City
- Destin, FL
- ► Portland, ME
- ► Harrisburg, PA



62 Non Stop Destinations





Target Markets

- **JACKSONVILLE**
- NASSAU
- BEIJING
- PANAMA CITY, PA
- MEXICO CITY



Thank you!



Raleigh-Durham Airport Authority