

# IMC30-15BPPVC0SA71

**INDUCTIVE PROXIMITY SENSORS** 





#### Ordering information

Туре	Part no.
IMC30-15BPPVC0SA71	1079300

Included in delivery: BEF-MU-M30N (1)

Other models and accessories → www.sick.com/IMC

Illustration may differ



#### Detailed technical data

#### **Features**

Housing	Cylindrical thread design
Thread size	M30 x 1.5
Diameter	Ø 30 mm
Sensing range S <sub>n</sub>	0 mm 15 mm <sup>1)</sup>
Safe sensing range S <sub>a</sub>	12.15 mm
Number of switching points	Up to 4 adjustable switching points or windows
Switching modes	Single point, Window mode, Two point mode, Visual adjustment indicator
Switching frequency Qint.1 / Qint.2 on Pin2	200 Hz
Installation type	Flush
Connection type	Male connector M12, 4-pin <sup>2)</sup>
Switching output	PNP
Output Q/C	Switching output or IO-Link mode
Output MFC	Switching output or input
Output function	NC / NO
Output characteristic	Programmable
Electrical wiring	DC 4-wire
Enclosure rating	IP68 <sup>3)</sup> IP69K <sup>4)</sup>

<sup>1)</sup> Adjustable.

<sup>&</sup>lt;sup>2)</sup> With gold plated contact pins.

<sup>&</sup>lt;sup>3)</sup> According to EN 60529.

 $<sup>^{4)}</sup>$  According to ISO 20653:2013-03.

Special features	Smart Task, Resistant against coolant lubricants, IO-Link
Special applications	Zones with coolants and lubricants, Difficult application conditions
Special characteristic	Resistant against coolant lubricants
Pin 2 configuration	External input, Teach-in, switching signal
Items supplied	Mounting nut, V2A stainless steel, with locking teeth (2x)

<sup>&</sup>lt;sup>1)</sup> Adjustable.

#### Mechanics/electronics

Supply voltage	10 V DC 30 V DC <sup>1)</sup>
Ripple	≤ 10 %
Voltage drop	$\leq$ 2 V $^{2)}$
Hysteresis	Programmable <sup>3)</sup>
Reproducibility	≤ 5 % <sup>4) 5)</sup>
Temperature drift (of S <sub>r</sub> )	± 10 %
EMC	According to EN 60947-5-2
Continuous current I <sub>a</sub>	≤ 200 mA <sup>6)</sup>
Short-circuit protection	✓
Reverse polarity protection	✓
Power-up pulse protection	✓
Shock and vibration resistance	$100\mathrm{g}/2\mathrm{ms}/500$ cycles; 150 g / 1 Mio cycles; 10 Hz 55 Hz / 1 mm; 55 Hz 500 Hz / 60 g
Ambient operating temperature	-40 °C +75 °C
Housing material	Stainless steel V2A, DIN 1.4305 / AISI 303
Sensing face material	Plastic, LCP
Housing length	70 mm
Thread length	52 mm
Tightening torque, max.	Typ. 100 Nm <sup>7)</sup>
UL File No.	E181493
Teach-in accuracy	+/- 3% of Sr
Resolution, typical (range)	25 μm (0 mm 6 mm) 75 μm (6 mm 10 mm) 300 μm (10 mm 15 mm)
Resolution, maximum (area)	50 μm (0 mm 6 mm) 150 μm (6 mm 10 mm) 500 μm (10 mm 15 mm)

<sup>&</sup>lt;sup>1)</sup> IO-Link mode: 18 VDC ... 30 VDC.

<sup>&</sup>lt;sup>2)</sup> With gold plated contact pins.

<sup>3)</sup> According to EN 60529.

<sup>&</sup>lt;sup>4)</sup> According to ISO 20653:2013-03.

<sup>2)</sup> At Ia max.

<sup>3)</sup> To comply with EN 60947-5-2, a hysteresis of approx. 10% must be set.

<sup>&</sup>lt;sup>4)</sup> Supply voltage U<sub>B</sub> and constant ambient temperature Ta.

<sup>&</sup>lt;sup>5)</sup> Of Sr.

<sup>6) 200</sup> mA total for both switching outputs.

 $<sup>^{7)}\,\</sup>mbox{Valid}$  if toothed side of nut is used.

## IMC30-15BPPVC0SA71 | IMC

#### INDUCTIVE PROXIMITY SENSORS

#### Safety-related parameters

MTTF <sub>D</sub>	688 years
<b>DC</b> <sub>avg</sub>	0 %
T <sub>M</sub> (mission time)	20 years

#### Communication interface

Communication Interface detail  Cycle time	IO-Link V1.1 COM2 (38,4 kBaud) 5 ms
Process data length	32 Bit
Process data structure	Bit 0 = switching signal $Q_{L1}$ Bit 1 = switching signal $Q_{L2}$ Bit 2 = switching signal $Q_{Int3}$ Bit 3 = switching signal $Q_{Int4}$ Bit 18 31 = counting value
Factory setting	Switching Point 1: reference value 1 Output: normally open Pin 2 configuration: input

#### Reference values

Note	Reference value in Digits for switching point in mm stored in the sensor
Reference value 1	14 mm
Reference value 2	10 mm
Reference value 3	6 mm
Reference value 4	2 mm

#### **Reduction factors**

Stainless steel (V2A, 304)	Approx. 0.6
Aluminum (AI)	Approx. 0.2
Copper (Cu)	Approx. 0.2
Brass (Br)	Approx. 0.2

#### Installation note

Remark	Associated graphic see "Installation"
В	40 mm
C	30 mm
D	45 mm
F	120 mm

#### **Smart Task**

Smart Task name	Counter + debouncing
Logic function	Window Hysteresis Direct
Timer function	Deactivated On delay Off delay ON and OFF delay

 $<sup>^{1)}\,</sup>SIO\,Logic:\,Sensor\,operation\,in\,standard\,I/O\,mode\,without\,IO-Link\,communication.\,Sensor-internal\,logic\,or\,timing\,parameters\,plus\,Automation\,Functions\,used.$ 

<sup>2)</sup> IOL: Sensor operation with full IO-Link communication and usage of logic, timing and Automation Function parameters.

	Impulse (one shot)
Inverter	Adjustable
Maximum counting frequency	SIO Logic: 200 Hz $^{1)}$ IOL: 200 Hz $^{2)}$
Counter reset	SIO Logic: 500 μs IOL:
Debounce time max.	SIO Logic: $30 \text{ s}^{1)}$ IOL: $30 \text{ s}^{2)}$
Switching signal	
Switching signal Q <sub>L1</sub>	Output type (dependant on the adjusted threshold)
Switching signal Q <sub>L2</sub>	Output type (dependant on the adjusted threshold)
Measuring value	Counting value

<sup>1)</sup> SIO Logic: Sensor operation in standard I/O mode without IO-Link communication. Sensor-internal logic or timing parameters plus Automation Functions used.

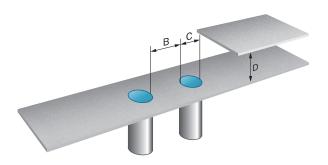
#### Classifications

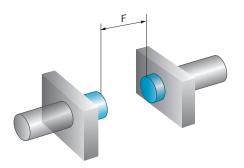
ECLASS 5.0	27270101
ECLASS 5.1.4	27270101
ECLASS 6.0	27270101
ECLASS 6.2	27270101
ECLASS 7.0	27270101
ECLASS 8.0	27270101
ECLASS 8.1	27270101
ECLASS 9.0	27270101
ECLASS 10.0	27270101
ECLASS 11.0	27270101
ECLASS 12.0	27274001
ETIM 5.0	EC002714
ETIM 6.0	EC002714
ETIM 7.0	EC002714
ETIM 8.0	EC002714
UNSPSC 16.0901	39122230

<sup>2)</sup> IOL: Sensor operation with full IO-Link communication and usage of logic, timing and Automation Function parameters.

#### Installation note

Flush installation





#### Connection diagram

Cd-526

$$\begin{array}{c|c} & BN & 1 \\ \hline & & & \\$$

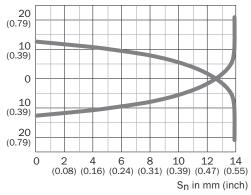
Q<sub>L1</sub>/C = Switching output, IO-Link communication

MF = Multifunction

#### Response diagram

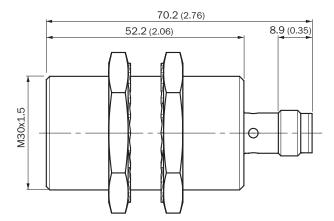
Response diagram

Distance in mm (inch)



#### Dimensional drawing (Dimensions in mm (inch))

IMC30 Standard, connector, M12, flush



#### Recommended accessories

Other models and accessories → www.sick.com/IMC

	Brief description	Туре	Part no.		
Connection modules					
	IO-Link V1.1 Class A port, USB2.0 port, optional external power supply 24V $/$ 1A	IOLA2US-01101 (SiLink2 Master)	1061790		
	EtherCAT IO-Link Master, IO-Link V1.1, Port Class A, power supply via 7/8" cable 24 V / 8 A, fieldbus connection via M12 cable	IOLG2EC-03208R01 (IO-Link Master)	6053254		
	EtherNet/IP IO-Link Master, IO-Link V1.1, Port Class A, power supply via 7/8" cable 24 V / 8 A, fieldbus connection via M12-cable	IOLG2EI-03208R01 (IO-Link Master)	6053255		
	PROFINET IO-Link Master, IO-Link V1.1, Port Class A, power supply via $7/8$ " cable 24 V / 8 A, fieldbus connection via M12 cable	IOLG2PN-03208R01 (IO-Link Master)	6053253		
Universal bar	clamp systems				
	Plate N10 for universal clamp bracket, M30, Zinc plated steel (sheet), Zinc die cast (clamping bracket), Universal clamp (5322626), mounting hardware	BEF-KHS-N10	2062372		
	Plate N11N for universal clamp bracket, Stainless steel 1.4571 (sheet), Stainless steel 1.4408 (clamp), Universal clamp (5322627), mounting hardware	BEF-KHS-N11N	2071081		
Mounting brad	ckets and plates				
	Mounting plate for M30 sensors, steel, zinc coated, without mounting hardware	BEF-WG-M30	5321871		
40	Mounting bracket for M30 sensors, steel, zinc coated, without mounting hardware	BEF-WN-M30	5308445		

Brief description	Туре	Part no.
Connection type head A: Female connector, M12, 4-pin, straight Connection type head B: Flying leads Signal type: Sensor/actuator cable Cable: 2 m, 4-wire, PP Description: Sensor/actuator cable, unshielded Connection systems: Flying leads Note: This product is generally resistant to chemical cleaning agents (see ECOLAB) and other chemical compounds such as H2O2 and CH2O2. Before permanent installation is carried out, the material's resistance to the cleaning agent being used must be checked., Resistant against lactic acid & hydrogen peroxide (H2O2) Application: Hygienic and washdown zones, Drag chain operation	DOL-1204-G02MRN	6058291
<ul> <li>Connection type head A: Female connector, M12, 4-pin, straight</li> <li>Connection type head B: Flying leads</li> <li>Signal type: Sensor/actuator cable</li> <li>Cable: 5 m, 4-wire, PP</li> <li>Description: Sensor/actuator cable, unshielded</li> <li>Connection systems: Flying leads</li> <li>Note: This product is generally resistant to chemical cleaning agents (see ECOLAB) and other chemical compounds such as H2O2 and CH2O2. Before permanent installation is carried out, the material's resistance to the cleaning agent being used must be checked., Resistant against lactic acid &amp; hydrogen peroxide (H2O2)</li> <li>Application: Hygienic and washdown zones, Drag chain operation</li> </ul>	DOL-1204-G05MRN	6058476
<ul> <li>Connection type head A: Female connector, M12, 4-pin, angled</li> <li>Connection type head B: Flying leads</li> <li>Signal type: Sensor/actuator cable</li> <li>Cable: 2 m, 4-wire, PP</li> <li>Description: Sensor/actuator cable, unshielded</li> <li>Connection systems: Flying leads</li> <li>Note: This product is generally resistant to chemical cleaning agents (see ECOLAB) and other chemical compounds such as H2O2 and CH2O2. Before permanent installation is carried out, the material's resistance to the cleaning agent being used must be checked., Resistant against lactic acid &amp; hydrogen peroxide (H2O2)</li> <li>Application: Hygienic and washdown zones, Drag chain operation</li> </ul>	DOL-1204-W02MRN	6058474
<ul> <li>Connection type head A: Female connector, M12, 4-pin, angled</li> <li>Connection type head B: Flying leads</li> <li>Signal type: Sensor/actuator cable</li> <li>Cable: 5 m, 4-wire, PP</li> <li>Description: Sensor/actuator cable, unshielded</li> <li>Connection systems: Flying leads</li> <li>Note: This product is generally resistant to chemical cleaning agents (see ECOLAB) and other chemical compounds such as H2O2 and CH2O2. Before permanent installation is carried out, the material's resistance to the cleaning agent being used must be checked., Resistant against lactic acid &amp; hydrogen peroxide (H2O2)</li> <li>Application: Hygienic and washdown zones, Drag chain operation</li> </ul>	DOL-1204-W05MRN	6058477
<ul> <li>Connection type head A: Female connector, M12, 4-pin, angled</li> <li>Connection type head B: Flying leads</li> <li>Signal type: Sensor/actuator cable</li> <li>Cable: 2 m, 4-wire, PP</li> <li>Description: Sensor/actuator cable, unshielded, LED function display</li> <li>Connection systems: Flying leads</li> <li>Note: This product is generally resistant to chemical cleaning agents (see ECOLAB) and other chemical compounds such as H2O2 and CH2O2. Before permanent installation is carried out, the material's resistance to the cleaning agent being used must be checked., Resistant against lactic acid &amp; hydrogen peroxide (H2O2), only suitable for PNP sensors</li> <li>Application: Hygienic and washdown zones, Drag chain operation</li> </ul>	DOL-1204-LO2MRN	6058482

	Brief description	Туре	Part no.
	<ul> <li>Connection type head A: Female connector, M12, 4-pin, angled</li> <li>Connection type head B: Flying leads</li> <li>Signal type: Sensor/actuator cable</li> <li>Cable: 5 m, 4-wire, PP</li> <li>Description: Sensor/actuator cable, unshielded, LED function display</li> <li>Connection systems: Flying leads</li> <li>Note: This product is generally resistant to chemical cleaning agents (see ECOLAB) and other chemical compounds such as H2O2 and CH2O2. Before permanent installation is carried out, the material's resistance to the cleaning agent being used must be checked., Resistant against lactic acid &amp; hydrogen peroxide (H2O2), only suitable for PNP sensors</li> <li>Application: Hygienic and washdown zones, Drag chain operation</li> </ul>	DOL-1204-L05MRN	6058483
60	<ul> <li>Connection type head A: Female connector, M12, 4-pin, straight</li> <li>Connection type head B: Male connector, M12, 4-pin, straight</li> <li>Signal type: Sensor/actuator cable</li> <li>Cable: 2 m, 4-wire, PP</li> <li>Description: Sensor/actuator cable, unshielded</li> <li>Note: This product is generally resistant to chemical cleaning agents (see ECOLAB) and other chemical compounds such as H2O2 and CH2O2. Before permanent installation is carried out, the material's resistance to the cleaning agent being used must be checked., Resistant against lactic acid &amp; hydrogen peroxide (H2O2)</li> <li>Application: Hygienic and washdown zones, Drag chain operation</li> </ul>	DSL-1204-G02MRN	6058499
100 No.	<ul> <li>Connection type head A: Female connector, M12, 4-pin, straight</li> <li>Connection type head B: Male connector, M12, 4-pin, straight</li> <li>Signal type: Sensor/actuator cable</li> <li>Cable: 5 m, 4-wire, PP</li> <li>Description: Sensor/actuator cable, unshielded</li> <li>Note: This product is generally resistant to chemical cleaning agents (see ECOLAB) and other chemical compounds such as H2O2 and CH2O2. Before permanent installation is carried out, the material's resistance to the cleaning agent being used must be checked., Resistant against lactic acid &amp; hydrogen peroxide (H2O2)</li> <li>Application: Hygienic and washdown zones, Drag chain operation</li> </ul>	DSL-1204-G05MRN	6058500
	<ul> <li>Connection type head A: Female connector, M12, 4-pin, angled</li> <li>Connection type head B: Male connector, M12, 4-pin, straight</li> <li>Signal type: Sensor/actuator cable</li> <li>Cable: 2 m, 4-wire, PP</li> <li>Description: Sensor/actuator cable, unshielded</li> <li>Note: This product is generally resistant to chemical cleaning agents (see ECOLAB) and other chemical compounds such as H2O2 and CH2O2. Before permanent installation is carried out, the material's resistance to the cleaning agent being used must be checked., Resistant against lactic acid &amp; hydrogen peroxide (H2O2)</li> <li>Application: Hygienic and washdown zones, Drag chain operation</li> </ul>	DSL-1204-B02MRN	6058502
	<ul> <li>Connection type head A: Female connector, M12, 4-pin, angled</li> <li>Connection type head B: Male connector, M12, 4-pin, straight</li> <li>Signal type: Sensor/actuator cable</li> <li>Cable: 5 m, 4-wire, PP</li> <li>Description: Sensor/actuator cable, unshielded</li> <li>Note: This product is generally resistant to chemical cleaning agents (see ECOLAB) and other chemical compounds such as H2O2 and CH2O2. Before permanent installation is carried out, the material's resistance to the cleaning agent being used must be checked., Resistant against lactic acid &amp; hydrogen peroxide (H2O2)</li> <li>Application: Hygienic and washdown zones, Drag chain operation</li> </ul>	DSL-1204-B05MRN	6058503

# IMC30-15BPPVC0SA71 | IMC

### INDUCTIVE PROXIMITY SENSORS

#### Recommended services

Additional services → www.sick.com/IMC

	Туре	Part no.
Function Block Factory		
<ul> <li>Description: The Function Block Factory supports common programmable logic controllers (PLCs) from various manufacturers, such as Siemens, Beckhoff, Rockwell Automation and B&amp;R. More information on the FBF can be found <a href="https://fbf.cloud.sick.com" target="_blank">here</a>.</li> <li>Note: You can configure your function block at <a href="https://fbf.cloud.sick.com" target="_blank">Function Block Factory.</a> As a login please use your SICK ID.</li> </ul>	Function Block Factory	On request

## SICK AT A GLANCE

SICK is one of the leading manufacturers of intelligent sensors and sensor solutions for industrial applications. A unique range of products and services creates the perfect basis for controlling processes securely and efficiently, protecting individuals from accidents and preventing damage to the environment.

We have extensive experience in a wide range of industries and understand their processes and requirements. With intelligent sensors, we can deliver exactly what our customers need. In application centers in Europe, Asia and North America, system solutions are tested and optimized in accordance with customer specifications. All this makes us a reliable supplier and development partner.

Comprehensive services complete our offering: SICK LifeTime Services provide support throughout the machine life cycle and ensure safety and productivity.

For us, that is "Sensor Intelligence."

# **WORLDWIDE PRESENCE:**

Contacts and other locations -www.sick.com

