

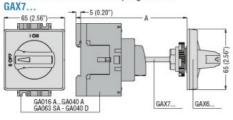
SHAFT EXTENSION FOR DOOR-COUPLING HANDLES GAX61-GAX64, GAX61B-GAX64B, electric GAX67B AND MECHANICAL INTERLOCK TYPE GAX5000, GAX5001 AND COUPLING SYSTEM GAX6000, LENGTH 400MM LONG; □5MM/0.2"

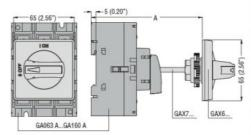
ENERGY AND AUTOMATION



Dimensions

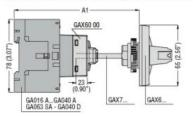
Shaft extensions for door coupling handles

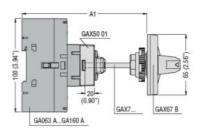




Extension	Length [mm (in)]	A [mm (in)] maximum Type of handle								
		GAX7055	55	99	97	102	116	97	98.5	
	(2.16°)	(3.90°)	(3.82")	(4.01")	(4.57")	(3.82°)	(3.88")			
GAX7070	70	114	112	117	131	112	113.5			
	(2.75°)	(4.49°)	(4.41")	(4.61")	(5.16*)	(4.41")	(4.47°)			
GAX7090	90	134	132	137	151	132	133.5			
	(3.54")	(5.27°)	(5.20°)	(5.39*)	(5.94°)	(5.20")	(5.25°)			
GAX7150	150	194	192	197	211	192	193.5			
	(5.90°)	(7.64°)	(7.56")	(7.75°)	(8.31°)	(7.56°)	(7.62°)			
GAX7200	200	244	242	247	261	242	243.5			
	(7.87°)	(9.61°)	(9.53")	(9.72°)	(10.27°)	(9.53")	(9.59°)			
GAX7300	300	344	342	347	361	342	343.5			
	(11.81")	(13.54")	(13.46")	(13.66")	(14.21")	(13.46")	(13.52"			
GAX7400	400	444	442	447	461	442	443.5			
	(15.75")	(17.48")	(17.40")	(17.60*)	(18.15")	(17.40°)	(17.46°			
GAX7500	500	544	542	547	561	542	543.5			
	(19.68")	(21.42")	(21.34")	(21.53*)	(22.09")	(21.34")	(21.40°			

GAX7... used with GAX50 00, GAX50 01 and GAX60 00





Extension	Length [mm (in)]	A1 [mm (in)] maximum							
				Used with GAX50 00/GAX50 01					
		Type of handle							
		GAX61	GAX62	GAX63	GAX64	GAX68	GAX67 B		
GAX7055	55	116	114	119	133	115.5	114		
	(2.16")	(4.57")	(4.49")	(4.68")	(5.24*)	(4.55")	(4.49")		
GAX7070	70	131	129	134	148	130.5	129		
	(2.75")	(5.16")	(5.08")	(5.27")	(5.83*)	(5.14")	(5.08")		
GAX7090	90	151	149	154	168	150.5	149		
	(3.54")	(5.94°)	(5.87°)	(6.06")	(6.61°)	(5.92")	(5.87")		
GAX7150	150	211	209	214	228	210.5	209		
	(5.90")	(8.31°)	(8.23")	(8.42")	(8.98°)	(8.29")	(8.23")		
GAX7200	200	261	259	264	278	260.5	259		
	(7.87°)	(10.27*)	(10.20°)	(10.39")	(10.94°)	(10.25°)	(10.20")		
GAX7300	300	361	359	364	378	360.5	359		
	(11.81")	(14.21*)	(14.13")	(14.33)	(14.88")	(14.20")	(14.13")		
GAX7400	400	461	459	464	468	460.5	459		
	(15.75°)	(18.15*)	(18.07°)	(18.27")	(18.42")	(18.13")	(18.07")		
GAX7500	500	561	559	564	578	560.5	559		
	(19.68")	(22.09°)	(22.01")	(22.20")	(22.75")	(22.07°)	(22.01")		

Certifications and compliance

Compliance

CSA C22.2

IEC/EN 60947-1

IEC/EN 60947-3

UL508

UL98

Certifications

CCC

cULus according to UL508 /CSA C22.2 n°14

cULus according to UL98 / CSA C22.2 n°4

EAC

ETIM classification

ETIM 8.0

EC002498 -Accessories/spare parts for lowvoltage switch technology