

# DBS36E-BBCP00S25

DBS36/50

**INCREMENTAL ENCODERS** 



Illustration may differ

# Ordering information

Туре	Part no.
DBS36E-BBCP00S25	1077056

Other models and accessories → www.sick.com/DBS36\_50



#### Detailed technical data

#### **Features**

Special device	<b>√</b>
Specialty	Cable, 8-wire universal, 1,0 m, with male connector M12, 8-pin

#### Performance

Pulses per revolution	2,500
Measuring step	90°, electric/pulses per revolution
Measuring step deviation	± 18° / pulses per revolution
Error limits	± 54° / pulses per revolution
Duty cycle	≤ 0.5 ± 5 %

#### Interfaces

Communication interface	Incremental
Communication Interface detail	TTL / RS-422
Number of signal channels	6-channel
Initialization time	< 3 ms
Output frequency	≤ 300 kHz
Load current	≤ 30 mA
Power consumption	≤ 0.5 W (without load)

## Electrical data

Connection type	Cable, 8-wire, with male connector, M12, 8-pin, universal, 1 m
Supply voltage	7 30 V
Reference signal, number	1
Reference signal, position	90°, electric, logically gated with A and B
Reverse polarity protection	✓
Short-circuit protection of the outputs	<b>✓</b> ¹)
MTTFd: mean time to dangerous failure	600 years (EN ISO 13849-1) <sup>2)</sup>

 $<sup>^{1)}\,\</sup>mbox{The short-circuit rating is only given if Us and GND are connected correctly.}$ 

<sup>2)</sup> This product is a standard product and does not constitute a safety component as defined in the Machinery Directive. Calculation based on nominal load of components, average ambient temperature 40°C, frequency of use 8760 h/a. All electronic failures are considered hazardous. For more information, see document no. 8015532.

#### Mechanical data

Mechanical design	Blind hollow shaft		
Shaft diameter	8 mm <sup>1)</sup>		
Weight	+ 150 g (with connecting cable)		
Shaft material	Stainless steel		
Flange material	Aluminum		
Housing material	Aluminum		
Material, cable	PVC		
Start up torque	+ 0.5 Ncm (+20 °C)		
Operating torque	0.4 Ncm (+20 °C)		
Permissible movement static	$\pm$ 0.3 mm (radial) $\pm$ 0.5 mm (axial) <sup>2)</sup>		
Permissible movement dynamic	$\pm$ 0.1 mm (radial) $\pm$ 0.2 mm (axial) <sup>2)</sup>		
Operating speed	6,000 min <sup>-1 3)</sup>		
Maximum operating speed	≤ 8,000 min <sup>-1 4)</sup>		
Moment of inertia of the rotor	0.8 gcm <sup>2</sup>		
Bearing lifetime	2 x 10^9 revolutions		
Angular acceleration	≤ 500,000 rad/s²		

 $<sup>^{1)}</sup>$  Order collets for 5 mm, 6 mm and 1/4" mm separately as accessories.

# Ambient data

EMC	According to EN 61000-6-2 and EN 61000-6-3 (class A)		
Enclosure rating	IP65		
Permissible relative humidity	90 % (Condensation not permitted)		
Operating temperature range	-20 °C +85 °C, -35 °C +95 °C on request		
Storage temperature range	-40 °C +100 °C, without package		
Resistance to shocks	100 g, 6 ms (EN 60068-2-27)		
Resistance to vibration	20 g, 10 Hz 2,000 Hz (EN 60068-2-6)		

## Classifications

eCl@ss 5.0	27270501
eCl@ss 5.1.4	27270501
eCl@ss 6.0	27270590
eCl@ss 6.2	27270590
eCl@ss 7.0	27270501
eCl@ss 8.0	27270501
eCl@ss 8.1	27270501
eCl@ss 9.0	27270501
eCl@ss 10.0	27270501
eCl@ss 11.0	27270501

<sup>&</sup>lt;sup>2)</sup> Higher values are possible using limited bearing life.

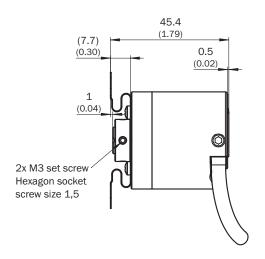
 $<sup>^{3)}</sup>$  Allow for self-heating of 4.7 K per 1,000 rpm when designing the operating temperature range.

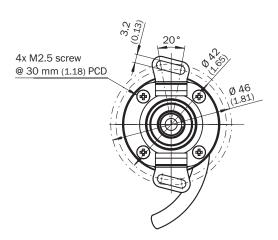
<sup>4)</sup> No permanent operation. Decreasing signal quality.

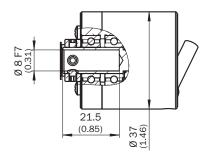
eCl@ss 12.0	27270501
ETIM 5.0	EC001486
ETIM 6.0	EC001486
ETIM 7.0	EC001486
ETIM 8.0	EC001486
UNSPSC 16.0901	41112113

# Dimensional drawing (Dimensions in mm (inch))

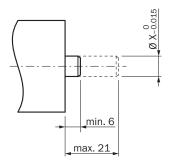
Blind hollow shaft, cable





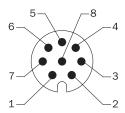


# Attachment specifications



	Encoder	
6 mm	DBS36E-BA	2056390 Premounted
5 mm	DBS36E-BB	2066991
6 mm		2056390
1/4"		On request
8 mm		Not required

# PIN assignment



View of M12 male device connector on cable / housing

Wire colors (ca- ble connection)	Male connector M12, 8-pin	Male connector M23, 12-pin	TTL/HTL 6- channel signal	Explanation
Brown	1	6	A-	Signal wire
White	2	5	A	Signal wire
Black	3	1	B-	Signal wire
Pink	4	8	В	Signal wire
Yellow	5	4	Z-	Signal wire
Purple	6	3	Z	Signal wire
Blue	7	10	GND	Ground connection
Red	8	12	+U <sub>s</sub>	Supply voltage
	-	9	Not assigned	Not assigned
	-	2	Not assigned	Not assigned
	-	11	Not assigned	Not assigned
-	-	7	Not assigned	Not assigned
Screen	Screen	Screen	Screen	Screen connected to encoder housing

# SICK AT A GLANCE

SICK is one of the leading manufacturers of intelligent sensors and sensor solutions for industrial applications. A unique range of products and services creates the perfect basis for controlling processes securely and efficiently, protecting individuals from accidents and preventing damage to the environment.

We have extensive experience in a wide range of industries and understand their processes and requirements. With intelligent sensors, we can deliver exactly what our customers need. In application centers in Europe, Asia and North America, system solutions are tested and optimized in accordance with customer specifications. All this makes us a reliable supplier and development partner.

Comprehensive services complete our offering: SICK LifeTime Services provide support throughout the machine life cycle and ensure safety and productivity.

For us, that is "Sensor Intelligence."

# **WORLDWIDE PRESENCE:**

Contacts and other locations -www.sick.com

