



SURGE PROTECTION DEVICE TYPE 1 AND 2 MONOBLOCK, IEC IMPULSE CURRENT IIMP (10/350MS) 12.5KA PER POLE, 3P+N. WITH REMOTE CONTACT



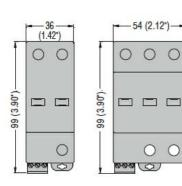
Product designation			Surge Protection Device (SPD)
Product type designation			SA0B
Operating voltage type			AC
Application			AC Power lines
Number of poles			3P+N
Number of DIN modules			4
Relay output			Yes
SPD according to IEC/EN 61643-11			YES
Electrical features			
IEC Maximum continuous voltage Uc		V	320
IEC Impulse current limp 10/350 (L-N/N-PE)		kA	12.5
IEC Maximum discharge current Imax 8/20 (L-N/N-PE)		kA	50 /100
IEC Rated discharge current (IEC) In 8/20 (L-N/N-PE)		kA	20
IEC Voltage protection level Up (L-N/N-PE)		kV	<1.5 / <1.5
Temporary overvoltage (TOV) withstand Ut (L-N for 5s)		V	334
Temporary overvoltage (TOV) safe fail (L-N for 120min)		V	438
Temporary overvoltage (TOV) withstand (N-PE for 200ms)		V/A	1200V / 300A
IEC Follow current If (N-PE) rms		Α	>100
Tripping time ta (L-N/N-PE)		ns	<25 / 100
Thermal insulation protection			YES
IEC Backup protection fuse with supply line fuse >250A (L-N/N-PE)		Class/A	250A gG
IEC Maximum short circuit current at 50Hz		kA	50
Status indicator - operating / end of life			Frontal indication/Aux
			contact
Ambient conditions			
Operating temperature			
	min	°C	-40
	max	°C	+85
Max altitude		m	2000
Mechanical features			
Fixing			Din rail
Conductor section Flexible max (IEC)		mm²	25
Conductor section Rigid max (IEC)		mm²	35
Weight		g	600
Relay output for remote status indication			
Type of contact			CO
Rated current at			
	125V AC	Α	3
	250V AC	Α	0.5
Dimensions			

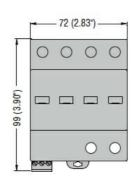


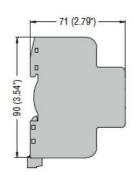


SURGE PROTECTION DEVICE TYPE 1 AND 2 MONOBLOCK, IEC IMPULSE CURRENT IIMP (10/350MS) 12.5KA PER POLE, 3P+N. WITH REMOTE CONTACT

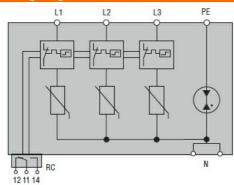
ENERGY AND AUTOMATION







Wiring diagrams



Certifications and compliance

Compliance

IEC/EN 61643-11

Certificates

EAC

ETIM classification

ETIM 8.0

EC000941 -Surge protection device for power supply systems