

PFT-SRB060SG1SEAALSSF



PRESSURE TRANSMITTER

PFT-SRB060SG1SEAALSSF | PFT

PRESSURE TRANSMITTER



Ordering information

Туре	Part no.
PFT-SRB060SG1SEAALSSF	6061724

Other models and accessories -> www.sick.com/PFT





Detailed technical data

Features

Medium	Liquid, gaseous		
Pressure type	Gauge pressure		
Pressure unit	bar		
Measuring range	0 bar 60 bar		
Process temperature	-40 °C +125 °C		
Maximum ohmic load R _A	4 mA 20 mA, 2-wire ($R_A ≤ (L^+ - 10 V) / 0.02 A$ [Ohm]) 0 V 5 V, 3-wire ($R_A > 5$ kOhm) 0 V 10 V, 3-wire ($R_A > 10$ kOhm)		
Output signal	4 mA 20 mA, 2-wire		
Specialty	Free from oil and grease		
Mechanics/electronics			
Process connection	G ¼ A according to DIN 3852-E		
Wetted parts	Standard memrane: Stainless steel 1.4571, stainless steel 1.4534 for measuring ranges > 25 bar		
Internal transmission fluid	Synthetic oil (Not available for version with standard membrane for pressure ranges > 25 bar)		
Pressure port	Standard		
Housing material	Stainless steel 1.4571		
Connection type	L-connector (DIN EN 175301-803 A)		
Supply voltage	10 V DC 30 V DC		
Electrical safety	Overvoltage protection: 36 V DC Short-circuit protection: Q_A towards M Reverse polarity protection: L ⁺ to M Protection class: III		
Dielectric strength	500 V DC, NEC Class 02 power supply (low voltage and low current max. 100 VA even in the event of a fault)		
CE-conformity	Pressure equipment directive: 2014/68/EU EMC directive: 2004/108/EC, EN 61326-2-3		
Weight sensor	Approx. 200 g		

¹⁾ Enclosure rating IP per IEC 60529. The enclosure rating classes specified only apply when connected with female connectors that provide the corresponding enclosure rating.

PFT-SRB060SG1SEAALSSF | PFT

PRESSURE TRANSMITTER

Seal	NBR
Enclosure rating	IP65 ¹⁾
Protection class III	\checkmark
MTTF	403 years

¹⁾ Enclosure rating IP per IEC 60529. The enclosure rating classes specified only apply when connected with female connectors that provide the corresponding enclosure rating.

Performance

Non-linearity	\leq ± 0.2 %, of span (Best Fit Straight Line, BFSL) according to IEC 61298-2		
Accuracy	\leq ± 0.5 % of the span		
Non-repeatability	$\leq \pm 0.1$ % of the span		
Response time (10 % 90 %)	\leq 1 ms \leq 10 ms at medium temperatures below $<$ –30 °C for pressure ranges up to 25 bar or with flush-mounted membrane		
Long-term drift/one-year stability	\leq ± 0.2 % of span (at reference conditions)		
Temperature coefficient in rated tempera- ture range	Mean TC of zero: \leq 0.2 $\%$ of span / 10 K (< 0.4 $\%$ for pressure ranges \leq 0.25 bar) Mean TC of span \leq 0.2 $\%$ of span / 10 K		
Rated temperature range	0 °C +80 °C		
Service life	Minimum 100 Mio. load cycles		
Ambient data			
Ambient temperature	-20 °C +80 °C		
Storage temperature	-40 °C +100 °C, with flush-mounted membrane and cooling element –20 °C +100 °C		
Shock load	1000 g according to IEC 60068-2-27 (mechanical shock) 400 g according to IEC 60068-2-27 (mechanical shock) for version with integrated cooling ele- ment		
Vibration load	20 g according to IEC 60068-2-6 (vibration under resonance) 10 g according to IEC 60068-2-6 (vibration undencr resonae) for version with integrated cool- ing element		

Classifications

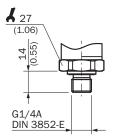
eCl@ss 5.0	27200614
eCl@ss 5.1.4	27200614
eCl@ss 6.0	27200614
eCl@ss 6.2	27200614
eCl@ss 7.0	27200614
eCl@ss 8.0	27200614
eCl@ss 8.1	27200614
eCl@ss 9.0	27200614
eCl@ss 10.0	27200614
eCl@ss 11.0	27200614
eCl@ss 12.0	27200614
ETIM 5.0	EC011478
ETIM 6.0	EC011478
ETIM 7.0	EC011478
ETIM 8.0	EC011478
UNSPSC 16.0901	41112410

PFT-SRB060SG1SEAALSSF | PFT

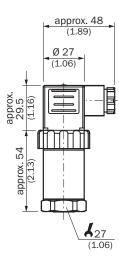
PRESSURE TRANSMITTER

Dimensional drawing (Dimensions in mm (inch))

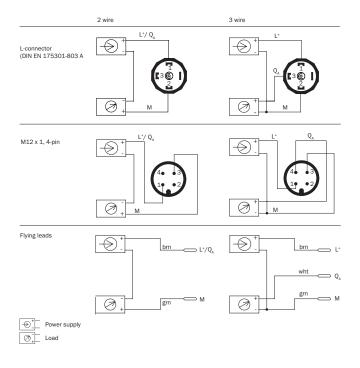
G ¼ A DIN 3852-E



Housing with L-connector (DIN EN 175301-803 A)



Connection type



Recommended accessories

Other models and accessories → www.sick.com/PFT

	Brief description	Туре	Part no.
Mounting brac	ckets and plates		
- Can	Mounting bracket for simple and stable wall mounting of pressure sensors with 27 mm hexagon, Aluminum	BEF-FL-ALUPBS-HLDR	5322501

SICK AT A GLANCE

SICK is one of the leading manufacturers of intelligent sensors and sensor solutions for industrial applications. A unique range of products and services creates the perfect basis for controlling processes securely and efficiently, protecting individuals from accidents and preventing damage to the environment.

We have extensive experience in a wide range of industries and understand their processes and requirements. With intelligent sensors, we can deliver exactly what our customers need. In application centers in Europe, Asia and North America, system solutions are tested and optimized in accordance with customer specifications. All this makes us a reliable supplier and development partner.

Comprehensive services complete our offering: SICK LifeTime Services provide support throughout the machine life cycle and ensure safety and productivity.

For us, that is "Sensor Intelligence."

WORLDWIDE PRESENCE:

Contacts and other locations -www.sick.com



Online data sheet

