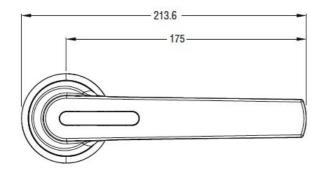


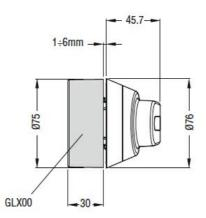
DOOR-COUPLING HANDLE. FOR GMF J600...GMF L800. SCREW FIXING. 175MM/6.89" LEVER LENGTH PISTOL HANDLE - DEFEATABLE (REQ. UL508A). BLACK.

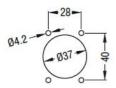
□12MM/0.47"



Dimensions







Certifications and compliance

Compliance

IEC/EN 60947-1

IEC/EN 60947-3

Certifications

cULus

ETIM classification

ETIM 8.0

EC000230 -Door coupling handle for switchgear