ENERGY AND AUTOMATION

electric ROTARY CAM SWITCH GX SERIES, MULTI-STEP 0-1-2, 1 POLE 16A, FOR FRONT MOUNTING WITH BLACK HANDLE, FRONT PLATE 48X48MM

Product designation			Rotary cam switches
Product type designation			GX16
General characteristics			
Switching diagram			107 - Multi-step 0-1-2 1 pole
N° of elements			1
Manager Cons			U - Front
Mounting form			mounting with black handle
Contact characteristics			black flatiule
Rated insulation voltage Ui			
	IEC/EN	V	690
	UL/CSA	V	600
Rated impulse withstand voltage Uimp		kV	6
Conventional free air thermal current Ith			
	IEC/EN	Α	16
	UL/CSA	Α	12
Rated operational voltage		V	440
Rated operational impulse voltage		kV	4
Maximum fuse size for short-circuit protection In (gG)			
	10kA	Α	16
	15kA	Α	16
	25kA	A	16
Rated short time current lcw			
	1s	Α	250
Conductivity			10/5 mA/V
Operational current le IEC/EN			
AC1/AC21A		۸	16
AC15		Α	10
ACTS	110V	Α	10
	220/230V	A	8
	380/400V	A	4
	660/690V	Α	1.5
Rated operational power in AC			
Three-phase AC-3			
·	220/230V	kW	3.5
	380/440V	kW	4.5
	500/690V	kW	5.5
Single-phase AC-3			
	110V	kW	0.55
	220/230V	kW	1.5
	380/440V	kW	2.2
Three-phase AC23A			0.7
	220/230V	kW	3.7
	380/440V	kW	6.5
Cinale phase ACCCA	500/690V	kW	7.5
Single-phase AC23A	110V	J-\^/	0.75
	220/230V	kW kW	0.75 1.8
	380/440V	kW	3
Rated operational current in DC	300/4401	17.4.4	<u> </u>

ENERGY AND AUTOMATION

electric ROTARY CAM SWITCH GX SERIES, MULTI-STEP 0-1-2, 1 POLE 16A, FOR FRONT MOUNTING WITH BLACK HANDLE, FRONT PLATE 48X48MM

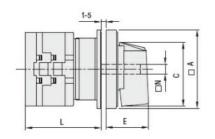
	DC044			
	DC21A	40)/	۸	4.0
		48V	A	16
		60V	A	16
		110V	A	4
		220V	A	0.6
	DC22A (nales in series)	440V	A	0.25
	DC23A (poles in series)	0.41/	٨	40 (4)
		24V	A	16 (1)
		48V	A	16 (2)
		60V	Α	16 (3)
		110V	Α	10 (3)
	B040	220V	Α	7 (4)
	DC13	0.41.7		4.0
		24V	Α	16
		48V	Α	14
		60V	Α	10
		110V	Α	1
		220V	Α	0.4
		440V	Α	0.15
Power dissipation			W	0.6
Mechanical features				
Terminals screw				3M
Tightening torque for te	erminals max		Nm	0.5
Conductor size				
	AWG - Rigid cable			
	Ç	min	AWG	20
		Max	AWG	12
	AWG - Flexible cable			
		min	AWG	20
		Max	AWG	12
	Conductor size (IEC) - Flexible cable	IVIOA	71110	
	Conductor Size (IEO) Trexible cable	min	mm²	0.5
		Max	mm²	2.5
	Conductor size (IEC) - Rigid cable	IVICA	111111	2.0
	Conductor size (IEC) - Rigid Cable	min	mm²	0.5
Markaniantifa		Max	mm²	2.5
Mechanical life UL technical data			cycles	1X10 ⁶
	on line control			
Motor power for direct-				
	for three-phase motor	400) (LID	4.5
		120V	HP	1.5
		240V	HP	3
		480V	HP	5
		600V	HP	5
	for single-phase motor			
		120V	HP	0.75
		240V	HP	1
Ambient conditions				
Temperature				
•				
·	Operating temperature			
·	Operating temperature	min	°C	-25
·	Operating temperature	min max	°C °C	-25 +55
·	Operating temperature Storage temperature		°C	
·				

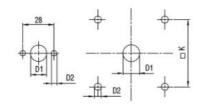


ROTARY CAM SWITCH GX SERIES, MULTI-STEP 0-1-2, 1 POLE 16A, FOR FRONT MOUNTING WITH BLACK HANDLE, FRONT PLATE 48X48MM

ENERGY AND AUTOMATION

	max	°C	+70
Resistance & Protection			
Frontal IP degree			IP65
Terminals IP degree		•	IP20
Dimensions			

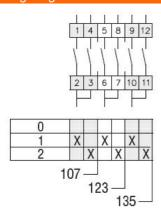




Drillings for 4 screws fixing (4V version).

Series	Dimensions						L Number of elements												
	□A	C	ØD1	ØD2	Е	□K	□N	1	2	3	4	5	6	7	8	9	10	11	12
GX16	48	39.5	12	5	26.5	36	6	43	51.5	60	68.5	77	85.5	94	102.5	111	119.5	128	136.5
GX20	48	39.5	12	5	26.5	36	6	43	51.5	60	68.5	77	85.5	94	102.5	111	119.5	128	136.5
GX32	65	53	14	5	34.5	48	7	51	63	75	85	99	111	123	135	147	159	171	183
GX40	65	53	14	5	34.5	48	7	51	63	75	85	99	111	123	135	147	159	171	183

Wiring diagrams



Certifications and compliance

Compliance

CSA C22.2 n° 14

IEC/EN/BS 60947-1

IEC/EN/BS 60947-3

IEC/EN/BS 60947-5-1

IEC/EN/BS 61058-1

UL60947-4-1

Certificates

cULus

EAC

ETIM classification

ETIM 8.0

EC001029 -Selector switch, complete