

GN31555L ENCLOSED ROTARY CAM SWITCH GN SERIES, CHANGEOVER SWITCH WITHOUT 0, 2 POLES 315A IN METAL ENCLOSURE 250X316MM WITH BLACK HANDLE

Product designation			Enclosed rotary
Product type designation			cam switch GN315
General characteristics			011313
Switching diagram			55 - Changeover switch without 0 2 poles
N° of elements			2
Mounting form			L - Metal enclosure with black handle
Contact characteristics			
Rated insulation voltage Ui			
	IEC/EN UL/CSA	V V	690 600
Rated impulse withstand voltage Uimp		kV	8
Conventional free air thermal current Ith	IEC/EN	A	315
Detector entire el colte en	UL/CSA	<u>A</u>	255
Rated operational voltage		V kV	690
Rated operational impulse voltage Maximum fuse size for short-circuit protection In (gG)		KV	6
Maximum ruse size for short-circuit protection in (gG)	10kA	А	315
	15kA	A	315
Rated short time current Icw	10101	,,	
	1s	А	5200
Operational current le IEC/EN			
AC1/AC21A		А	315
Rated operational power in AC			
Three-phase AC-3			
	220/230V	kW	37
	380/440V	kW	55
	500/690V	kW	69
Single-phase AC-3	4401/	1.1.47	
	110V 220/230V	kW kW	11
	220/230V 380/440V	kW	22 30
Rated operational current in DC	000/110/		00
DC21A			
	48V	А	200
	60V	А	200
	110V	А	35
	220V	А	2.5
	440V	Α	0.9
Power dissipation		W	64.5
Mechanical features Terminals screw			M10
		Nm	
Tightening torque for terminals max Conductor size		Nm	10
AWG - Rigid cable			
	Max	AWG	1XMCM350
AWG - Flexible cable		-	

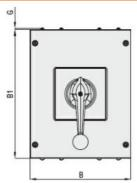
GN31555L

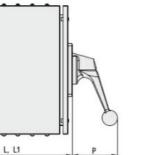


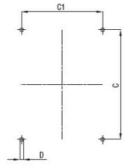
GN31555L ENCLOSED ROTARY CAM SWITCH GN SERIES, CHANGEOVER SWITCH WITHOUT 0, 2 POLES 315A IN METAL ENCLOSURE 250X316MM WITH BLACK HANDLE

		Max	AWG	1XMCM350
	Conductor size (IEC) - Flexible cable		-	
		Max	mm²	1X185
	Conductor size (IEC) - Rigid cable			
		Max	mm²	1X185
Mechanical life			cycles	2X10⁵
UL technical data				
Motor power for direct	-on-line control			
	for three-phase motor			
		120V	HP	30
		240V	HP	50
		480V	HP	100
		600V	HP	75
	for single-phase motor			
		120V	HP	15
		240V	HP	30
Ambient conditions				
Temperature				
	Operating temperature			
		min	°C	-25
		max	°C	+55
	Storage temperature			
		min	°C	-40
		max	°C	+70
Resistance & Protecti	on			
Frontal IP degree				IP54
Terminals IP degree				IP00
Dimensions				

Dimensions





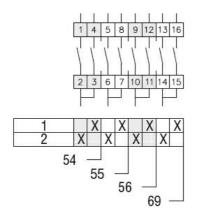


Corioo	Enclosure	Number o	f elements		Dimensions						Protection		
Series	size	L	L1		L1	B	B1	C	C1	D	G	Р	degree
GN200	250x316	1-3	4 - 6	162	252	250	316	270	200	9	4.5	98	IP54
GN315		1-3	4 - 6	162	252	250	316	270	200	9	4.5	98	IP54
Wiring die	ogromo												

Wiring diagrams

GN31555L





Certifications and compliance

Compliance	
	IEC/EN/BS 60947-1
	IEC/EN/BS 60947-3
	IEC/EN/BS 60947-5-1
ETIM classification	

ETIM 8.0

EC001029 -Selector switch, complete



GN31555L