

ENCLOSED ROTARY CAM SWITCH 7GN SERIES, ON-OFF SWITCH 1 POLE 20A IN PLASTIC ENCLOSURE 90X90MM WITH RED/YELLOW HANDLE

Product designation			Enclosed rotary cam switch
Product type designation			7GN20
General characteristics			
Switching diagram			05 - ON/OFF switch 1 pole
N° of elements			1
Mounting form			P25 - Plastic enclosure with red/yellow handle
Contact characteristics			
Rated insulation voltage Ui			
	IEC/EN	V	690
	UL/CSA	V	600
Rated impulse withstand voltage Uimp		kV	6
Conventional free air thermal current Ith	IEC/EN	Α	20
	UL/CSA	A	20
Rated operational voltage	<u> </u>		480
Rated operational impulse voltage		kV	4
Maximum fuse size for short-circuit protection In (gG)			
	10kA	Α	20
	15kA	Α	16
	25kA	Α	16
Rated short time current Icw			
On a directivity.	1s	Α	250
Conductivity Operational current to IEC/EN			10/5 mA/V
Operational current le IEC/EN AC1/AC21A			
AOTAOZIA		Α	20
AC15			
	110V	Α	10
	220/230V	Α	8
	380/400V	Α	6
	660/690V	A	1.5
Rated operational power in AC			
Three-phase AC-3	220/2201/	1.1.0.7	2
	220/230V 380/440V	kW kW	3 5.5
	500/440V	kW	5.5
Single-phase AC-3			0.0
5 1	110V	kW	0.8
	220/230V	kW	2.2
	380/440V	kW	3
Three-phase AC23A	222/222		_
	220/230V	kW	5
	380/440V 500/690V	kW kW	7.5 7.5
Single-phase AC23A	300/0907	r v v	1.5
Single phase A023A	110V	kW	0.8
	220/230V	kW	2.5
	380/440V	kW	3.7



ENCLOSED ROTARY CAM SWITCH 7GN SERIES, ON-OFF SWITCH 1 POLE 20A IN PLASTIC ENCLOSURE 90X90MM WITH RED/YELLOW HANDLE

	DC21A	40) (
		48V	Α	20
		60V	Α	20
		110V	Α	4
		220V	Α	0.6
		440V	Α	0.25
	DC23A (poles in series)			
		24V	Α	20 (1)
		48V	Α	20 (2)
		60V	Α	20 (3)
		110V	Α	10 (3)
		220V	Α	8 (4)
	DC13			_
		24V	Α	20
		48V	Α	16
		60V	Α	12
		110V	Α	1
		220V	Α	0.4
		440V	Α	0.15
Power dissipation			W	0.8
Mechanical features				0.0
Terminals screw				M3
Tightening torque for te	arminals may		Nm	0.5
Conductor size	errilliais max		INIII	0.5
Conductor Size	AWC Bigid coble			
	AWG - Rigid cable		A1A/C	20
		min	AWG	20
		Max	AWG	12
	AWG - Flexible cable			
		min	AWG	20
		Max	AWG	14
	Conductor size (IEC) - Flexible cable			
		min	mm²	0.5
		Max	mm²	2.5
	Conductor size (IEC) - Rigid cable			
		min	mm²	0.5
		Max	mm²	2.5
Mechanical life			cycles	5x10 ⁶
UL technical data				
Motor power for direct-	-on-line control			_
	for three-phase motor			
		120V	HP	1.5
		240V	HP	3
		480V	HP	7.5
		600V	HP	10
	for single-phase motor			
	.	120V	HP	0.75
		240V	HP	2
Ambient conditions		2.00		
Temperature				
· omporatoro	Operating temperature			
	Sporating temperature	min	°C	-25
			°C	-25 +55
	Storage temperature	max	U	+33
	Storage temperature		°C	-40
		min		-40



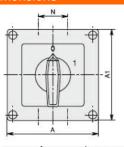
ENERGY AND AUTOMATION

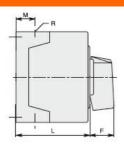
ENCLOSED ROTARY CAM SWITCH 7GN SERIES, ON-OFF SWITCH 1 POLE 20A IN PLASTIC ENCLOSURE 90X90MM WITH RED/YELLOW HANDLE

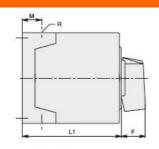
max °C +70

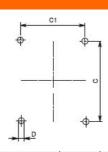
Resistance & Protection	
Frontal IP degree	IP65
Terminals IP degree	IP00

Dimensions



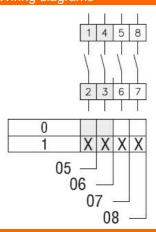






Series	Enclosure size	Number o	f elements	Dimensions								Cable	Protection		
		L	L1	Α	A1	C	C1	D	F	M	N	L	L1	entry	degree
7GN12	75x75	1-2	3 - 4												
7GN20]	1-2	3 - 4	75	75	50	64	4.5	19	14	28	57.5	79.8	4xPG13.5	IP65
7GN25		1	2-3												
7GN12	90x90	1-3	4 - 6												
7GN20]	1-3	4 - 6	0.000	14000					20000		10.27000000			A 4000000000
7GN25		1-2	3 - 4	90	90	79	63	4.5	25	19	30	71.3	98.3	4xPG16	IP65
7GN32		1-2	3 - 4												
7GN40		1	2-3												
7GN12	110x110	1 - 4	5 - 8												270
7GN20		1 - 4	5 - 8												
7GN25		1-3	4 - 5	110	110	98.4	83	4.5	32	21	39.5	85.5	119.5	4xPG21	IP65
7GN32		1-3	4 - 5	110	110	90.4	00	4.5	32	21	39.5	00.0	119.5	417421	1100
7GN40		1-2	3 - 5												
7GN63		1-2	3 - 4												
7GN32	125x175	1 - 3	4 - 5												
7GN40		1 - 2	3 - 4	125	175	146	112	5.5	32	21	68	84.3	118.3	4xPG21	IP65
7GN63		1 - 2	3 - 4	123	1/5	140	112	5.5	32	21	00	04.3	110.3	2xPG11	1100
7GN125		1	2												
7GN32	180x254	1 - 5	6 - 8												
7GN40		1 - 4	5 - 7	180	254	120	190	5.5	32	35	76	121	175	4xPG29	IP65
7GN63]	1 - 3	4 - 6	100	204	120	190	5.5	32	35	10	121	1/5	2xPG11	11.00
7GN125		1 - 2	3 - 4												

Wiring diagrams



Certifications and compliance

Compliance

IEC/EN/BS 60947-1

IEC/EN/BS 60947-3 IEC/EN/BS 60947-5-1

Certificates

EAC

ETIM classification



ENERGY AND AUTOMATION

7GN2005P25

ENCLOSED ROTARY CAM SWITCH 7GN SERIES, ON-OFF SWITCH 1 POLE 20A IN PLASTIC ENCLOSURE 90X90MM WITH RED/YELLOW HANDLE

ETIM 8.0

EC001105 - Offload switch