# DAXTVN-0254CAOKOR00100 DAX



**MAGNETOSTRICTIVE LINEAR ENCODERS** 

MAGNETOSTRICTIVE LINEAR ENCODERS



#### **Ordering information**

	Туре	Part no.
	DAXTVN-0254CA0K0R00100	1136182

Illustration may differ

Accessories not included with delivery, please order separately.

Delivery without position magnet.

Other models and accessories -> www.sick.com/DAX



\_

#### Detailed technical data

Performance	
Linearity	$\leq$ 0.02% F.S. (Minimum 60 $\mu m)^{(1)(2)}$
Repeatability	≤ ± 20 µm
Measured values	Positioning
Measuring range	0 mm 254 mm
Unusable range	
Null zone	50 mm
Damping zone	60 mm
Magnet type	
Magnet shape	C-magnet
Configured for number of magnets	1 piece
Magnet travel speed	Any
Measuring frequency (internal)	< 2 ms

1) Systematic position measurement deviation according to DIN ISO 1319-1 (value includes all systematic errors or deviations from the actual position value, e.g. re-<sup>2)</sup> In principle, the size of the measurement deviation is limited by the resolution of the interface.

#### Interfaces

Communication interface	Analog
Communication Interface detail	Voltage
Output signal	0 V 10 V
Signals	
Number of signals	2 output signals (one output signal + an inverted second output signal)
Sequence of signals	Signal 1: rising, signal 2: falling
Load resistance	> 10 kΩ
Electrical data	
Connection type	Male connector, M12, 5-pin
PIN assignment	1=+24 V DC; 2=Signal 1; 3=Power ground; 4=Signal 2; 5=Output signal ground (0 V)

1) This product is a standard product and does not constitute a safety component as defined in the Machinery Directive. Calculation based on nominal load of components, average ambient temperature 40°C, frequency of use 8760 h/a. All electronic failures are considered hazardous. For more information, see document no. 8015532.

MAGNETOSTRICTIVE LINEAR ENCODERS

Male connector coding	A-coded
Supply voltage	24 V DC (± 20%)
Reverse polarity protection	Up to -30 V DC
Residual ripple	≤ 0.28 V <sub>pp</sub>
Dielectric strength	500 V DC, 0 V against housing
Over voltage protection	≤ 36 V DC
MTTFd: mean time to dangerous failure	123 years <sup>1)</sup>

<sup>1)</sup> This product is a standard product and does not constitute a safety component as defined in the Machinery Directive. Calculation based on nominal load of components, average ambient temperature 40 °C, frequency of use 8760 h/a. All electronic failures are considered hazardous. For more information, see document no. 8015532.

#### Mechanical data

Mechanical design	DAX Threaded
Thread	
Thread shape	3/4"-16UNF
Thread offset	With thread offset
Material	
Pressure pipe	Stainless steel 1.4404 (AISI 316L)
Housing	Aluminum (anodised), zinc, stainless steel, brass
Flange	Stainless steel 1.4305 (AISI 303)

#### Ambient data

EMC	According to EN 61000-6-2 and EN 61000-6-4
Enclosure rating	IP65 / IP67 <sup>1)</sup>
Temperature	
Operating temperature range	-40 °C +85 °C
Storage temperature range	-40 °C +65 °C <sup>2)</sup>
Permissible relative humidity	90 % (Condensation not permitted)
Resistance to shocks	100 g, 6 ms (IEC 60068-2-27)
Resistance to vibration	15 g / 102,000 Hz according to IEC 60068-2-6
Nominal operating pressure (P <sub>N</sub> )	350 bar
Max. overload pressure during operation ( $P_N \times 1.2$ )	420 bar
Max. test pressure in cylinder ( $P_N \times 1.5$ )	530 bar

 $^{\left( 1\right) }$  In correctly assembled mating connector.

<sup>2)</sup> Caused by dry storage of the O-ring in uninstalled state (no coating with oil).

#### General notes

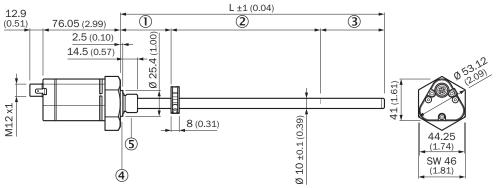
Items supplied	Accessories not included with delivery, please order separately. Delivery without position magnet.
Classifications	
eCl@ss 5.0	27270705
eCl@ss 5.1.4	27270705
eCl@ss 6.0	27270705

MAGNETOSTRICTIVE LINEAR ENCODERS

eCl@ss 6.2	27270705
eCl@ss 7.0	27270705
eCl@ss 8.0	27270705
eCl@ss 8.1	27270705
eCl@ss 9.0	27270705
eCl@ss 10.0	27270705
eCl@ss 11.0	27270705
eCl@ss 12.0	27274304
ETIM 5.0	EC002544
ETIM 6.0	EC002544
ETIM 7.0	EC002544
ETIM 8.0	EC002544
UNSPSC 16.0901	41111613

#### Dimensional drawing (Dimensions in mm (inch))

DAX Threaded



① Null zone

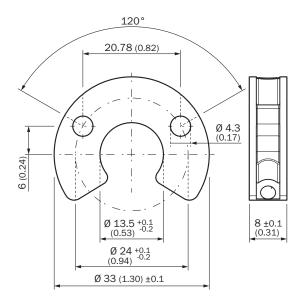
② Measuring range

③ Damping zone

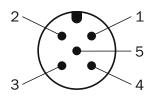
④ Offset support surface

⑤ M18x1.5 / UNF 3/4"-16

C-magnet



#### **PIN** assignment



Male connector M12, 5-pin	Signal
1	+24 V DC
2	Signal 1
3	Power Ground
4	Signal 2
5	Output signal ground (0 V)

#### **Recommended accessories**

Other models and accessories → www.sick.com/DAX

	Brief description	Туре	Part no.
Magnets			
	C-position magnet for magnetostrictive linear encoder, Ø 33.0 mm $^{\rm th}$ max. axial surface pressure 40 N/mm $^2$	MAG-C-330-01	2129169

MAGNETOSTRICTIVE LINEAR ENCODERS

	Brief description	Туре	Part no.	
Plug connecto	Plug connectors and cables			
	Head A: female connector, M12, 5-pin, straight, A-coded Head B: Flying leads Cable: Sensor/actuator cable, PUR, halogen-free, shielded, 1.5 m	YF2A25- 015UB6XLEAX	2095833	
	Head A: female connector, M12, 5-pin, straight, A-coded Head B: Flying leads Cable: Sensor/actuator cable, PUR, halogen-free, shielded, 3 m	YF2A25- 030UB6XLEAX	2095834	
	Head A: female connector, M12, 5-pin, angled, A-coded Head B: Flying leads Cable: Sensor/actuator cable, PUR, halogen-free, shielded, 3 m	YG2A25- 030UB6XLEAX	2095791	
	Head A: female connector, M12, 5-pin, angled, A-coded Head B: Flying leads Cable: Sensor/actuator cable, PUR, halogen-free, shielded, 5 m	YG2A25- 050UB6XLEAX	2095792	
	Head A: female connector, M12, 5-pin, angled, A-coded Head B: Flying leads Cable: Sensor/actuator cable, PUR, halogen-free, shielded, 10 m	YG2A25- 100UB6XLEAX	2095793	
	Head A: female connector, M12, 5-pin, straight Cable: unshielded	DOS-1205-G	6009719	
	Head A: male connector, M12, 5-pin, straight Cable: unshielded For field bus technology	STE-1205-G	6022083	

## SICK AT A GLANCE

SICK is one of the leading manufacturers of intelligent sensors and sensor solutions for industrial applications. A unique range of products and services creates the perfect basis for controlling processes securely and efficiently, protecting individuals from accidents and preventing damage to the environment.

We have extensive experience in a wide range of industries and understand their processes and requirements. With intelligent sensors, we can deliver exactly what our customers need. In application centers in Europe, Asia and North America, system solutions are tested and optimized in accordance with customer specifications. All this makes us a reliable supplier and development partner.

Comprehensive services complete our offering: SICK LifeTime Services provide support throughout the machine life cycle and ensure safety and productivity.

For us, that is "Sensor Intelligence."

## WORLDWIDE PRESENCE:

Contacts and other locations -www.sick.com



Online data sheet

