

PFT-SRB400SGDSSAAMSSZ



PRESSURE TRANSMITTER

PRESSURE TRANSMITTER



Ordering information

| Туре | Part no. |
|-----------------------|----------|
| PFT-SRB400SGDSSAAMSSZ | 6075256 |

Other models and accessories -> www.sick.com/PFT





Detailed technical data

Features

| Medium | Liquid, gaseous | |
|-----------------------------------|----------------------------------------------------------------------------------------------------------------------------------------------------------------------------|--|
| Pressure type | Gauge pressure | |
| Pressure unit | bar | |
| Measuring range | 0 bar 400 bar | |
| Process temperature | -30 °C +100 °C | |
| Maximum ohmic load R _A | 4 mA 20 mA, 2-wire ($R_A \le (L^+ - 10 \text{ V}) / 0.02 \text{ A [Ohm]}$) 0 V 5 V, 3-wire ($R_A > 5 \text{ kOhm}$) 0 V 10 V, 3-wire ($R_A > 10 \text{ kOhm}$) | |
| Output signal | 4 mA 20 mA, 2-wire | |
| Specialty | Without | |
| Mechanics/electronics | | |
| Process connection | G 1/2 B according to EN 837 | |
| Wetted parts | Standard memrane: Stainless steel 1.4571, stainless steel 1.4534 for measuring ranges > 25 bar | |
| Internal transmission fluid | Synthetic oil (Not available for version with standard membrane for pressure ranges > 25 bar) | |
| Pressure port | Standard | |
| Housing material | Stainless steel 1.4571 | |
| Connection type | M12 round connector x 1, 4-pin | |
| Supply voltage | 10 V DC 30 V DC | |
| Electrical safety | Overvoltage protection: 36 V DC Short-circuit protection: Q_A towards M Reverse polarity protection: L ⁺ to M Protection class: III | |
| Dielectric strength | 500 V DC, NEC Class 02 power supply (low voltage and low current max. 100 VA even in the event of a fault) | |
| CE-conformity | Pressure equipment directive: 2014/68/EU EMC directive: 2004/108/EC, EN 61326-2-3 | |
| Weight sensor | Approx. 200 g | |
| | | |

¹⁾ Enclosure rating IP per IEC 60529. The enclosure rating classes specified only apply when connected with female connectors that provide the corresponding enclosure rating.

PRESSURE TRANSMITTER

| Seal | Without seal |
|----------------------|--------------------|
| Enclosure rating | IP67 ¹⁾ |
| Protection class III | \checkmark |
| MTTF | 403 years |

¹⁾ Enclosure rating IP per IEC 60529. The enclosure rating classes specified only apply when connected with female connectors that provide the corresponding enclosure rating.

Performance

| Non-linearity | \leq ± 0.2 %, of span (Best Fit Straight Line, BFSL) according to IEC 61298-2 | |
|---------------------------------------------------------|-----------------------------------------------------------------------------------------------------------------------------------------------------------------------------|--|
| Accuracy | \leq ± 0.5 % of the span | |
| Non-repeatability | $\leq \pm 0.1$ % of the span | |
| Response time (10 % 90 %) | \leq 1 ms \leq 10 ms at medium temperatures below < –30 °C for pressure ranges up to 25 bar or with flush-mounted membrane | |
| Long-term drift/one-year stability | \leq ± 0.2 % of span (at reference conditions) | |
| Temperature coefficient in rated tempera- ture range | Mean TC of zero: \leq 0.2 % of span / 10 K (< 0.4 % for pressure ranges \leq 0.25 bar) Mean TC of span \leq 0.2 % of span / 10 K | |
| Rated temperature range | 0 °C +80 °C | |
| Service life | Minimum 10 Mio. load cycles | |
| Ambient data | | |
| Ambient temperature | -20 °C +80 °C | |
| Storage temperature | -40 °C +100 °C, with flush-mounted membrane and cooling element –20 °C +100 °C | |
| Shock load | 1000 g according to IEC 60068-2-27 (mechanical shock) 400 g according to IEC 60068-2-27 (mechanical shock) for version with integrated cooling ele- ment | |
| Vibration load | 20 g according to IEC 60068-2-6 (vibration under resonance) 10 g according to IEC 60068-2-6 (vibration undencr resonae) for version with integrated cool- ing element | |

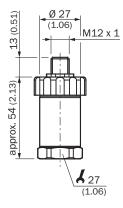
Classifications

| eCl@ss 5.0 | 27200614 |
|----------------|----------|
| eCl@ss 5.1.4 | 27200614 |
| eCl@ss 6.0 | 27200614 |
| eCl@ss 6.2 | 27200614 |
| eCl@ss 7.0 | 27200614 |
| eCl@ss 8.0 | 27200614 |
| eCl@ss 8.1 | 27200614 |
| eCl@ss 9.0 | 27200614 |
| eCl@ss 10.0 | 27200614 |
| eCl@ss 11.0 | 27200614 |
| eCl@ss 12.0 | 27200614 |
| ETIM 5.0 | EC011478 |
| ETIM 6.0 | EC011478 |
| ETIM 7.0 | EC011478 |
| ETIM 8.0 | EC011478 |
| UNSPSC 16.0901 | 41112410 |

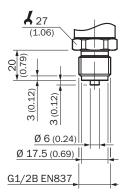
PRESSURE TRANSMITTER

Dimensional drawing (Dimensions in mm (inch))

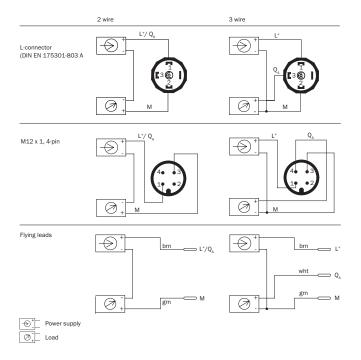
Housing with circular plug-in connector M12 x 1



G $^{1\!\!/_2}$ B according to EN 837



Connection type



Recommended accessories

Other models and accessories → www.sick.com/PFT

| | Brief description | Туре | Part no. | | |
|-------------|-------------------------------------------------------------------------------------------------------------------------------------------------------------------------------------------------------------------------------|------------------------|----------|--|--|
| Heating and | Heating and cooling devices | | | | |
| C. | Cooling element, extension of the process temperature up to 150 °C. Maximum ambient temperature 30 °C. Max. process pressure 200 bar. Not suitable for pressure measurement in steam. Outer thread G 1/2, inner thread G 1/2. | BEF-CE- G12G12-150C | 5324393 | | |
| Mounting br | ackets and plates | | | | |
| Fat | Mounting bracket for simple and stable wall mounting of pressure sensors with 27 mm hexagon, Aluminum | BEF-FL-ALUPBS-HLDR | 5322501 | | |
| Plug connec | tors and cables | | | | |
| | Head A: female connector, M12, 4-pin, angled Head B: Flying leads Cable: Sensor/actuator cable, PVC, unshielded, 5 m | DOL-1204-W05MD | 6020399 | | |
| N O | Head A: female connector, M12, 4-pin, straight, A-coded Head B: Flying leads Cable: Sensor/actuator cable, PUR, halogen-free, unshielded, 2 m | YF2A14- 020UB3XLEAX | 2095607 | | |
| N | Head A: female connector, M12, 4-pin, straight, A-coded Head B: Flying leads Cable: Sensor/actuator cable, PVC, unshielded, 2 m | YF2A14- 020VB3XLEAX | 2096234 | | |
| N o | Head A: female connector, M12, 4-pin, straight, A-coded Head B: Flying leads Cable: Sensor/actuator cable, PUR, halogen-free, unshielded, 5 m | YF2A14- 050UB3XLEAX | 2095608 | | |
| • | Head A: female connector, M12, 4-pin, straight, A-coded Head B: Flying leads Cable: Sensor/actuator cable, PVC, unshielded, 5 m | YF2A14- 050VB3XLEAX | 2096235 | | |
| No. | Head A: female connector, M12, 4-pin, straight, A-coded Head B: Flying leads Cable: Sensor/actuator cable, PUR, halogen-free, unshielded, 10 m | YF2A14- 100UB3XLEAX | 2095609 | | |
| - | Head A: female connector, M12, 4-pin, straight, A-coded Head B: Flying leads Cable: Sensor/actuator cable, PVC, unshielded, 10 m | YF2A14- 100VB3XLEAX | 2096236 | | |
| No. | Head A: female connector, M12, 4-pin, straight, A-coded Head B: Flying leads Cable: Sensor/actuator cable, PUR, halogen-free, unshielded, 15 m | YF2A14- 150UB3XLEAX | 2095610 | | |
| N | Head A: female connector, M12, 4-pin, straight, A-coded Head B: Flying leads Cable: Sensor/actuator cable, PVC, unshielded, 15 m | YF2A14- 150VB3XLEAX | 2096237 | | |
| No. | Head A: female connector, M12, 4-pin, straight, A-coded Head B: Flying leads Cable: Sensor/actuator cable, PUR, halogen-free, unshielded, 20 m | YF2A14- 200UB3XLEAX | 2095611 | | |
| • | Head A: female connector, M12, 4-pin, straight, A-coded Head B: Flying leads Cable: Sensor/actuator cable, PVC, unshielded, 20 m | YF2A14- 200VB3XLEAX | 2096238 | | |
| No. | Head A: female connector, M12, 4-pin, straight, A-coded Head B: Flying leads Cable: Sensor/actuator cable, PUR, halogen-free, unshielded, 25 m | YF2A14- 250UB3XLEAX | 2095615 | | |
| | | | | | |

PRESSURE TRANSMITTER

| Brief description | Туре | Part no. |
|----------------------------------------------------------------------------------------------------------------------------------------------------|------------------------|----------|
| Head A: female connector, M12, 4-pin, angled, A-coded Head B: Flying leads Cable: Sensor/actuator cable, PUR, halogen-free, unshielded, 2 m | YG2A14- 020UB3XLEAX | 2095766 |
| Head A: female connector, M12, 4-pin, angled, A-coded Head B: Flying leads Cable: Sensor/actuator cable, PVC, unshielded, 2 m | YG2A14- 020VB3XLEAX | 2095895 |
| Head A: female connector, M12, 4-pin, angled, A-coded Head B: Flying leads Cable: Sensor/actuator cable, PUR, halogen-free, unshielded, 5 m | YG2A14- 050UB3XLEAX | 2095767 |
| Head A: female connector, M12, 4-pin, angled, A-coded Head B: Flying leads Cable: Sensor/actuator cable, PVC, unshielded, 5 m | YG2A14- 050VB3XLEAX | 2095897 |
| Head A: female connector, M12, 4-pin, angled, A-coded Head B: Flying leads Cable: Sensor/actuator cable, PUR, halogen-free, unshielded, 10 m | YG2A14- 100UB3XLEAX | 2095768 |
| Head A: female connector, M12, 4-pin, angled, A-coded Head B: Flying leads Cable: Sensor/actuator cable, PVC, unshielded, 10 m | YG2A14- 100VB3XLEAX | 2095898 |
| Head A: female connector, M12, 4-pin, angled, A-coded Head B: Flying leads Cable: Sensor/actuator cable, PUR, halogen-free, unshielded, 15 m | YG2A14- 150UB3XLEAX | 2095769 |
| Head A: female connector, M12, 4-pin, angled, A-coded Head B: Flying leads Cable: Sensor/actuator cable, PVC, unshielded, 15 m | YG2A14- 150VB3XLEAX | 2096213 |
| Head A: female connector, M12, 4-pin, angled, A-coded Head B: Flying leads Cable: Sensor/actuator cable, PUR, halogen-free, unshielded, 20 m | YG2A14- 200UB3XLEAX | 2095770 |
| Head A: female connector, M12, 4-pin, angled, A-coded Head B: Flying leads Cable: Sensor/actuator cable, PVC, unshielded, 20 m | YG2A14- 200VB3XLEAX | 2096214 |
| Head A: female connector, M12, 4-pin, angled, A-coded Head B: Flying leads Cable: Sensor/actuator cable, PUR, halogen-free, unshielded, 25 m | YG2A14- 250UB3XLEAX | 2095771 |

SICK AT A GLANCE

SICK is one of the leading manufacturers of intelligent sensors and sensor solutions for industrial applications. A unique range of products and services creates the perfect basis for controlling processes securely and efficiently, protecting individuals from accidents and preventing damage to the environment.

We have extensive experience in a wide range of industries and understand their processes and requirements. With intelligent sensors, we can deliver exactly what our customers need. In application centers in Europe, Asia and North America, system solutions are tested and optimized in accordance with customer specifications. All this makes us a reliable supplier and development partner.

Comprehensive services complete our offering: SICK LifeTime Services provide support throughout the machine life cycle and ensure safety and productivity.

For us, that is "Sensor Intelligence."

WORLDWIDE PRESENCE:

Contacts and other locations -www.sick.com



Online data sheet

