electric ENCLOSED ROTARY CAM SWITCH GX SERIES, MULTI-STEP 1-2-3, 3 POLES 16A IN PLASTIC ENCLOSURE 90X90MM WITH BLACK HANDLE ENERGY AND AUTOMATION

Product designation			Enclosed rotary cam switch
Product type designation General characteristics			GX16
Switching diagram			93 - Multi-step 1- 2-3 3 poles
N° of elements			5
Mounting form			P - Plastic enclosure with black handle
Contact characteristics			
Rated insulation voltage Ui			
	IEC/EN	V	690
	UL/CSA	V	600
Rated impulse withstand voltage Uimp		kV	6
Conventional free air thermal current Ith	1=0/=:		4.0
	IEC/EN	A	16
Poted enerational voltage	UL/CSA	A V	12
Rated operational impulse veltage		V kV	440
Rated operational impulse voltage		KV	4
Maximum fuse size for short-circuit protection In (gG)	10kA	Α	16
	15kA	A	16
	25kA	A	16
Rated short time current lcw	20171		10
Traise differ time during tow	1s	Α	250
Conductivity			10/5 mA/V
Operational current le IEC/EN			
AC1/AC21A			
		Α	16
AC15			
	110V	Α	10
	220/230V	Α	8
	380/400V	Α	4
	660/690V	Α	1.5
Rated operational power in AC			
Three-phase AC-3			
	220/230V	kW	3.5
	380/440V	kW	4.5
0111	500/690V	kW	5.5
Single-phase AC-3	44017	1.1.6.7	0.55
	110V	kW	0.55
	220/230V 380/440V	kW kW	1.5 2.2
Three-phase AC23A	300/4407	r v v	۷.۷
Tillee-pilase AO23A	220/230V	kW	3.7
	380/440V	kW	6.5
	500/440V	kW	7.5
Single-phase AC23A	300,000 V		
g	110V	kW	0.75
	220/230V	kW	1.8
	380/440V	kW	3

electric ENCLOSED ROTARY CAM SWITCH GX SERIES, MULTI-STEP 1-2-3, 3 POLES 16A IN PLASTIC ENCLOSURE 90X90MM WITH BLACK HANDLE

ENE	RGY	AND	AUT	TAMO	ION

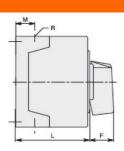
	DO044			
	DC21A	40)/	^	4.0
		48V	A	16
		60V	A	16
		110V 220V	A	4
		220V 440V	A A	0.6 0.25
	DC23A (poles in series)	440 V		0.23
	DOZOA (poles ili selles)	24V	Α	16 (1)
		48V	A	16 (1)
		60V	A	16 (3)
		110V	A	10 (3)
		220V	Α	7 (4)
	DC13			. (' /
		24V	Α	16
		48V	Α	14
		60V	Α	10
		110V	Α	1
		220V	Α	0.4
		440V	Α	0.15
Power dissipation			W	0.6
Mechanical features				
Terminals screw				3M
Tightening torque for te	rminals max		Nm	0.5
Conductor size				
	AWG - Rigid cable			
		min	AWG	20
		Max	AWG	12
	AWG - Flexible cable			-
		min	AWG	20
		Max	AWG	12
	Conductor size (IEC) - Flexible cable			
	,	min	mm²	0.5
		Max	mm²	2.5
	Conductor size (IEC) - Rigid cable			
	· , 3	min	mm²	0.5
		Max	mm²	2.5
Mechanical life			cycles	1X10 ⁶
UL technical data				
Motor power for direct-	on-line control			
·	for three-phase motor			
		120V	HP	1.5
		240V	HP	3
		480V	HP	5
		600V	HP	5
	for single-phase motor			
	for single-phase motor	120V	HP	0.75
	for single-phase motor			0.75 1
Ambient conditions	for single-phase motor	120V	HP	
Ambient conditions Temperature	for single-phase motor	120V	HP	
	for single-phase motor Operating temperature	120V	HP	
		120V	HP HP	
		120V 240V	HP HP	1
		120V 240V	HP HP °C °C	-25
	Operating temperature	120V 240V	HP HP	-25

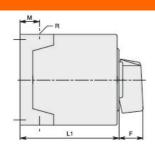
electric ENCLOSED ROTARY CAM SWITCH GX SERIES, MULTI-STEP 1-2-3, 3 POLES 16A IN PLASTIC ENCLOSURE 90X90MM WITH BLACK HANDLE

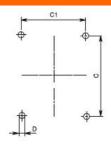
ENERGY AND AUTOMATION



Dimensions

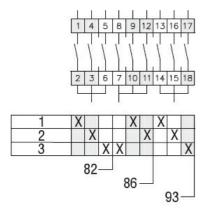






GX16 GX20	90x90	1-2	3-5 3-5	90	90	79	79	4.5	25	19	30	71.3	98.3	4xPG16	IP65
GX16	110x110	1 - 3	4-7							3		3			
GX20		1 - 3	4-7	110	110	00.4	83	4.5	32	01	20.5	05.5	119.5	4xPG21	IP65
GX32		1 - 2	3-4	110	110	98.4	03	4.5	32	21	39.5	85.5	119.5	4XPGZ1	1200
GX40		1 - 2	3-4												

Wiring diagrams



Certifications and compliance

Compliance

IEC/EN/BS 60947-1

IEC/EN/BS 60947-3

IEC/EN/BS 60947-5-1

IEC/EN/BS 61058-1

Certificates

EAC

ETIM classification

ETIM 8.0

EC001029 -Selector switch, complete