

# IME08-02BNSZWDSS59

IME

**INDUCTIVE PROXIMITY SENSORS** 



### Ordering information

| Туре               | Part no. |
|--------------------|----------|
| IME08-02BNSZWDSS59 | 1115033  |

Other models and accessories → www.sick.com/IME

Illustration may differ



#### Detailed technical data

#### **Features**

| Housing                           | Cylindrical thread design                    |
|-----------------------------------|--|
| Housing                           | Standard design                              |
| Thread size                       | M8 x 1                                       |
| Diameter                          | Ø 8 mm                                       |
| Sensing range S <sub>n</sub>      | 2 mm   |
| Safe sensing range S <sub>a</sub> | 1.62 mm                                      |
| Installation type                 | Flush  |
| Switching frequency               | 4,000 Hz                                     |
| Connection type                   | Cable with AMP male connector, 3-pin, 200 mm |
| Switching output                  | NPN  |
| Output function                   | NO   |
| Electrical wiring                 | DC 3-wire                                    |
| Enclosure rating                  | IP67 <sup>1)</sup>                           |
| Items supplied                    | Mounting nut, steel, nickel-plated (2 x)     |

<sup>1)</sup> According to EN 60529.

### Mechanics/electronics

| Supply voltage | 10 V DC 30 V DC    |
|----------------|--------------------|
| Ripple         | ≤ 10 %             |
| Voltage drop   | $\leq$ 2 V $^{1)}$ |

<sup>1)</sup> At I\_ max

 $<sup>^{\</sup>rm 2)}$  Supply voltage  $\rm U_{\rm B}$  and constant ambient temperature Ta.

<sup>3)</sup> Of Sr

 $<sup>^{4)}\,\</sup>text{T}$  drift +/-20% at -30 °C.

| Time delay before availability         | ≤ 100 ms                      |
|--|-------------------------------|
| Hysteresis                             | 5 % 15 %                      |
| Reproducibility                        | ≤ 2 % <sup>2) 3)</sup>        |
| Temperature drift (of S <sub>r</sub> ) | ± 10 %                        |
| EMC                                    | According to EN 60947-5-2     |
| Continuous current I <sub>a</sub>      | ≤ 200 mA                      |
| No load current                        | ≤ 10 mA                       |
| Cable material                         | PVC                           |
| Cable diameter                         | Ø 3.9 mm                      |
| Short-circuit protection               | ✓                             |
| Reverse polarity protection            | ✓                             |
| Power-up pulse protection              | ✓                             |
| Shock and vibration resistance         | 30 g, 11 ms/10 Hz 55 Hz, 1 mm |
| Ambient operating temperature          | -30 °C +75 °C <sup>4)</sup>   |
| Housing material                       | Brass, nickel-plated          |
| Sensing face material                  | Plastic, PA 66                |
| Housing length                         | 71.5 mm                       |
| Thread length                          | 52.5 mm                       |
| Tightening torque, max.                | ≤ 5 Nm                        |
| UL File No.                            | NRKH.E181493                  |

<sup>1)</sup> At I<sub>a</sub> max

# Safety-related parameters

| MTTF <sub>D</sub>             | 1,735 years |
|-------------------------------|-------------|
| DC <sub>avg</sub>             | 0 %         |
| T <sub>M</sub> (mission time) | 20 years    |

### Reduction factors

| Note                       | The values are reference values which may vary |
|----------------------------|--|
| St37 steel (Fe)            | 1  |
| Stainless steel (V2A, 304) | Approx. 0.8                                    |
| Aluminum (AI)              | Approx. 0.45                                   |
| Copper (Cu)                | Approx. 0.4                                    |
| Brass (Br)                 | Approx. 0.4                                    |

#### Installation note

| Remark | Associated graphic see "Installation" |
|--------|---------------------------------------|
| В      | 16 mm                                 |
| C      | 8 mm                                  |
| D      | 6 mm                                  |
| F      | 16 mm                                 |

 $<sup>^{2)}</sup>$  Supply voltage  $\mbox{U}_{\mbox{\footnotesize{B}}}$  and constant ambient temperature Ta.

<sup>&</sup>lt;sup>3)</sup> Of Sr.

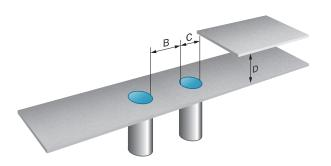
<sup>&</sup>lt;sup>4)</sup> T drift +/-20% at -30 °C.

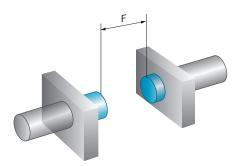
#### Classifications

| FOL 400 F 0    | 07070404 |
|----------------|----------|
| ECLASS 5.0     | 27270101 |
| ECLASS 5.1.4   | 27270101 |
| ECLASS 6.0     | 27270101 |
| ECLASS 6.2     | 27270101 |
| ECLASS 7.0     | 27270101 |
| ECLASS 8.0     | 27270101 |
| ECLASS 8.1     | 27270101 |
| ECLASS 9.0     | 27270101 |
| ECLASS 10.0    | 27270101 |
| ECLASS 11.0    | 27270101 |
| ECLASS 12.0    | 27274001 |
| ETIM 5.0       | EC002714 |
| ETIM 6.0       | EC002714 |
| ETIM 7.0       | EC002714 |
| ETIM 8.0       | EC002714 |
| UNSPSC 16.0901 | 39122230 |

### Installation note

Flush installation



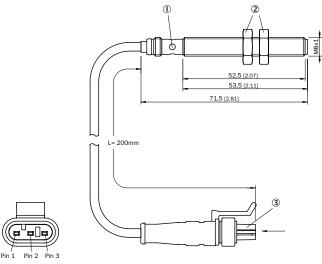


# Connection diagram

Cd-240

### Dimensional drawing (Dimensions in mm (inch))

IME08, advanced, cable with male connector, flush



- Function indicator
- ② Fastening nuts (2x); width across 13, steel nickel-plated
- 3 Male connector: 1 x housing: AMP no.: 282087-1; 3 x receptacle contact AMP no.: 282403-1; 3 x green seal AMP no.: 281934-4

#### Recommended accessories

Other models and accessories  $\rightarrow$  www.sick.com/IME

|                                 | Brief description  | Туре        | Part no. |
|---------------------------------|--|-------------|----------|
| Mounting brackets and plates    |  |             |          |
|                                 | Mounting plate for M8 sensors, steel, zinc coated, without mounting hardware   | BEF-WG-M08  | 5321722  |
|                                 | Mounting bracket for M8 sensors, steel, zinc coated, without mounting hardware   | BEF-WN-M08  | 5321721  |
| Terminal and alignment brackets |  |             |          |
|                                 | Clamping block for round sensors M8, without fixed stop, plastic (PA12), glass-fiber reinforced, mounting hardware included $\frac{1}{2} \frac{1}{2} $ | BEF-KH-M08  | 2051477  |
|                                 | Clamping block for round sensors M8, with fixed stop, plastic (PA12), glass-fiber reinforced, mounting hardware included   | BEF-KHF-M08 | 2051478  |

# SICK AT A GLANCE

SICK is one of the leading manufacturers of intelligent sensors and sensor solutions for industrial applications. A unique range of products and services creates the perfect basis for controlling processes securely and efficiently, protecting individuals from accidents and preventing damage to the environment.

We have extensive experience in a wide range of industries and understand their processes and requirements. With intelligent sensors, we can deliver exactly what our customers need. In application centers in Europe, Asia and North America, system solutions are tested and optimized in accordance with customer specifications. All this makes us a reliable supplier and development partner.

Comprehensive services complete our offering: SICK LifeTime Services provide support throughout the machine life cycle and ensure safety and productivity.

For us, that is "Sensor Intelligence."

# **WORLDWIDE PRESENCE:**

Contacts and other locations -www.sick.com

