**ENERGY AND AUTOMATION** 

# ENCLOSED ROTARY CAM SWITCH GN SERIES, MULTI-STEP 0-1-2, 3 POLES 315A IN METAL ENCLOSURE 250X316MM WITH BLACK HANDLE

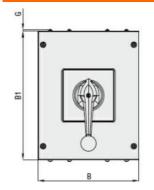
Product designation				Enclosed rotary
Product type designation				cam switch GN315
General characteristics				
Switching diagram				135 - Multi-step 0-1-2 3 poles
N° of elements				3
Mounting form				L - Metal enclosure with black handle
Contact characteristics				
Rated insulation voltage Ui				
		IEC/EN	V	690
		UL/CSA	V	600
Rated impulse withstand voltage Conventional free air thermal cur	•		kV	8
Conventional free air thermal cur	rent ith	IEC/EN	۸	315
		UL/CSA	A A	255
Rated operational voltage		OLIOOK	V	690
Rated operational impulse voltage	de		kV	6
Maximum fuse size for short-circ				
		10kA	Α	315
		15kA	Α	315
Rated short time current lcw				
		1s	Α	5200
Operational current le IEC/EN				
AC1/AC	21A		۸	245
Rated operational power in AC			A	315
	hase AC-3			
Times pi	nase Ao s	220/230V	kW	37
		380/440V	kW	55
		500/690V	kW	69
Single-p	hase AC-3			
		110V	kW	11
		220/230V	kW	22
		380/440V	kW	30
Rated operational current in DC				
DC21A		48V	Α	200
		60V	A	200
		110V	A	35
		220V	Α	2.5
		440V	Α	0.9
Power dissipation			W	64.5
Mechanical features				
Terminals screw		M10		
Tightening torque for terminals m	nax		Nm	10
Conductor size	Naid askla			
AWG - F	Rigid cable	Mary	۸۱۸۷۵	1 VM CM 2 E O
<u> </u>	Flexible cable	Max	AWG	1XMCM350
Avv3 - F	TONIDIO GADIG	Max	AWG	1XMCM350

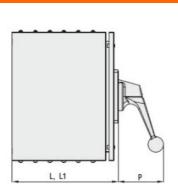
**ENERGY AND AUTOMATION** 

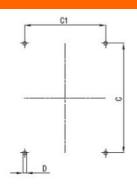
## ENCLOSED ROTARY CAM SWITCH GN SERIES, MULTI-STEP 0-1-2, 3 POLES 315A IN METAL ENCLOSURE 250X316MM WITH BLACK HANDLE

/lax	mm²	1X185
/lax	mm²	1X185
	cycles	2X10⁵
:0V	HP	30
۷0·	HP	50
VO	HP	100
V0	HP	75
		_
:0V	HP	15
۷0·	HP	30
min	°C	-25
nax	°C	+55
		_
min	°C	-40
nax	°C	+70
		IP54
		IP00
	Max  OV OV OV OV OV Thin nax Thin nax	Max mm² cycles  OV HP

#### **Dimensions**





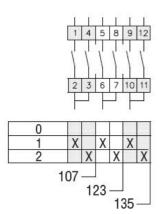


Carios	Enclosure	Number of	f elements	Dimensions							Protection		
Series	size	L	L1	L	L1	В	B1	С	C1	D	G	Р	degree
GN200	250x316	1 - 3	4 - 6	162	252	250	316	270	200	9	4.5	98	IP54
GN315		1 - 3	4 - 6	162	252	250	316	270	200	9	4.5	98	IP54

#### Wiring diagrams

**ENERGY AND AUTOMATION** 

ENCLOSED ROTARY CAM SWITCH GN SERIES, MULTI-STEP 0-1-2, 3 POLES 315A IN METAL ENCLOSURE 250X316MM WITH BLACK HANDLE



### Certifications and compliance

Compliance

IEC/EN/BS 60947-1

IEC/EN/BS 60947-3

IEC/EN/BS 60947-5-1

ETIM classification

ETIM 8.0

EC001029 -Selector switch, complete