ENERGY AND AUTOMATION

electric ROTARY CAM SWITCH GX SERIES, MULTI-STEP 1-2-3, 1 POLE 32A, FOR FRONT MOUNTING WITH BLACK HANDLE, FRONT PLATE 65X65MM

Product designation			Rotary cam switches
Product type designation			GX32
General characteristics			<u> </u>
Switching diagram			82 - Multi-step 1- 2-3 1 pole
N° of elements			2
Mounting form			U - Front mounting with black handle
Contact characteristics			black flatfalc
Rated insulation voltage Ui			
Ç	IEC/EN	V	690
	UL/CSA	V	600
Rated impulse withstand voltage Uimp		kV	6
Conventional free air thermal current Ith			
	IEC/EN	Α	32
	UL/CSA	Α	32
Rated operational voltage		V	440
Rated operational impulse voltage		kV	4
Maximum fuse size for short-circuit protection In (gG)			
	10kA	Α	35
	15kA	Α	35
B. I.I. at	25kA	Α	35
Rated short time current lcw	4	•	4000
01	1s	Α	1000
Conductivity			10/5 mA/V
Operational current le IEC/EN			
AC1/AC21A		Α	32
AC15			32
ACTS	110V	Α	25
	220/230V	A	20
	380/400V	Α	10
	660/690V	Α	2
Rated operational power in AC			
Three-phase AC-3			
·	220/230V	kW	7.5
	380/440V	kW	11
	500/690V	kW	11
Single-phase AC-3			
	110V	kW	1.8
	220/230V	kW	3.5
	380/440V	kW	5.5
Three-phase AC23A			
	220/230V	kW	8
	380/440V	kW	15
<u> </u>	500/690V	kW	15
Single-phase AC23A			
	110V	kW	2.2
	220/230V	kW	3.5
Rated operational current in DC	380/440V	kW	6

ENERGY AND AUTOMATION

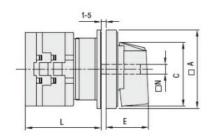
electric ROTARY CAM SWITCH GX SERIES, MULTI-STEP 1-2-3, 1 POLE 32A, FOR FRONT MOUNTING
WITH BLACK HANDLE, FRONT PLATE 65X65MM

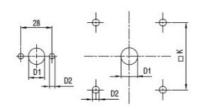
	DC21A				
	DOZTA	48V	Α	32	
		60V	A	32	
		110V	A	5	
		220V	A	0.8	
		440V	A	0.25	
	DC23A (poles in series)			0.20	_
	(F = = = = = = = = = = = = = = = = = =	24V	Α	32 (1)	
		48V	Α	32 (2)	
		60V	Α	32 (3)	
		110V	Α	15 (3)	
		220V	Α	12 (4)	
	DC13				_
		24V	Α	32	
		48V	Α	25	
		60V	Α	14	
		110V	Α	3	
		220V	Α	0.5	
		440V	Α	0.15	
Power dissipation			W	1.6	
Mechanical features					
Terminals screw				M4	
Tightening torque for te	erminals max		Nm	1.2	
Conductor size					
	AWG - Rigid cable				
		min	AWG	16	
		Max	AWG	8	
	AWG - Flexible cable				
		min	AWG	16	
		min Max	AWG AWG	16 10	_
	Conductor size (IEC) - Flexible cable	Max	AWG	10	
	Conductor size (IEC) - Flexible cable	Max min	AWG	1.5	_
		Max	AWG	10	_
	Conductor size (IEC) - Flexible cable Conductor size (IEC) - Rigid cable	Max min Max	AWG mm² mm²	1.5 6	_
		Max min Max min	AWG mm² mm² mm²	1.5 6 1.5	_
		Max min Max	MMG mm² mm² mm² mm²	1.5 6 1.5 1.0	_
Mechanical life		Max min Max min	AWG mm² mm² mm²	1.5 6 1.5	_
UL technical data	Conductor size (IEC) - Rigid cable	Max min Max min	MMG mm² mm² mm² mm²	1.5 6 1.5 1.0	_
	Conductor size (IEC) - Rigid cable	Max min Max min	MMG mm² mm² mm² mm²	1.5 6 1.5 1.0	_
UL technical data	Conductor size (IEC) - Rigid cable	Max min Max min Max	MMG mm² mm² mm² mm² cycles	1.5 6 1.5 10 1X10 ⁶	_
UL technical data	Conductor size (IEC) - Rigid cable	Max min Max min Max	AWG mm² mm² mm² cycles	10 1.5 6 1.5 10 1X10 ⁶	_
UL technical data	Conductor size (IEC) - Rigid cable	Max min Max min Max	AWG mm² mm² mm² cycles HP HP	1.5 6 1.5 10 1X10 ⁶	_
UL technical data	Conductor size (IEC) - Rigid cable	Max min Max min Max 120V 240V 480V	MWG mm² mm² mm² cycles HP HP	1.5 6 1.5 10 1X10 ⁶ 3 7.5 15	_
UL technical data	Conductor size (IEC) - Rigid cable on-line control for three-phase motor	Max min Max min Max	AWG mm² mm² mm² cycles HP HP	1.5 6 1.5 10 1X10 ⁶	
UL technical data	Conductor size (IEC) - Rigid cable	Max min Max min Max 120V 240V 480V 600V	MWG mm² mm² mm² cycles HP HP HP	10 1.5 6 1.5 10 1X10 ⁶ 3 7.5 15	
UL technical data	Conductor size (IEC) - Rigid cable on-line control for three-phase motor	Max min Max min Max 120V 240V 480V 600V	AWG mm² mm² mm² cycles HP HP HP HP	10 1.5 6 1.5 10 1X10 ⁶ 3 7.5 15 15	
UL technical data Motor power for direct-	Conductor size (IEC) - Rigid cable on-line control for three-phase motor	Max min Max min Max 120V 240V 480V 600V	MWG mm² mm² mm² cycles HP HP HP	10 1.5 6 1.5 10 1X10 ⁶ 3 7.5 15	
UL technical data Motor power for direct-	Conductor size (IEC) - Rigid cable on-line control for three-phase motor	Max min Max min Max 120V 240V 480V 600V	AWG mm² mm² mm² cycles HP HP HP HP	10 1.5 6 1.5 10 1X10 ⁶ 3 7.5 15 15	_
UL technical data Motor power for direct-	Conductor size (IEC) - Rigid cable on-line control for three-phase motor for single-phase motor	Max min Max min Max 120V 240V 480V 600V	AWG mm² mm² mm² cycles HP HP HP HP	10 1.5 6 1.5 10 1X10 ⁶ 3 7.5 15 15	
UL technical data Motor power for direct-	Conductor size (IEC) - Rigid cable on-line control for three-phase motor	Max min Max min Max 120V 240V 480V 600V	AWG mm² mm² mm² cycles HP HP HP HP	10 1.5 6 1.5 10 1X10 ⁶ 3 7.5 15 15	
UL technical data Motor power for direct-	Conductor size (IEC) - Rigid cable on-line control for three-phase motor for single-phase motor	Max min Max min Max 120V 240V 480V 600V 120V 240V	AWG mm² mm² mm² cycles HP HP HP HP HP	1.5 6 1.5 10 1X10 ⁶ 3 7.5 15 15	
UL technical data Motor power for direct-	Conductor size (IEC) - Rigid cable on-line control for three-phase motor for single-phase motor	Max min Max min Max 120V 240V 480V 600V 120V 240V	AWG mm² mm² mm² cycles HP HP HP HP HP	10 1.5 6 1.5 10 1X10 ⁶ 3 7.5 15 15 15 1.5 3	
UL technical data Motor power for direct-	Conductor size (IEC) - Rigid cable on-line control for three-phase motor for single-phase motor Operating temperature	Max min Max min Max 120V 240V 480V 600V 120V 240V	AWG mm² mm² mm² cycles HP HP HP HP HP	10 1.5 6 1.5 10 1X10 ⁶ 3 7.5 15 15 15 1.5 3	

ENERGY AND AUTOMATION

ROTARY CAM SWITCH GX SERIES, MULTI-STEP 1-2-3, 1 POLE 32A, FOR FRONT MOUNTING WITH BLACK HANDLE, FRONT PLATE 65X65MM

	max	°C	+70
Resistance & Protection			
Frontal IP degree			IP65
Terminals IP degree			IP20
Dimensions			

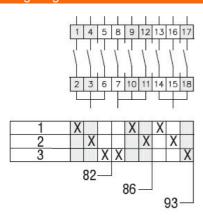




Drillings for 4 screws fixing (4V version).

Series	Dimensions						L Number of elements												
	□A	C	ØD1	ØD2	Е	□K	□N	1	2	3	4	5	6	7	8	9	10	11	12
GX16	48	39.5	12	5	26.5	36	6	43	51.5	60	68.5	77	85.5	94	102.5	111	119.5	128	136.5
GX20	48	39.5	12	5	26.5	36	6	43	51.5	60	68.5	77	85.5	94	102.5	111	119.5	128	136.5
GX32	65	53	14	5	34.5	48	7	51	63	75	85	99	111	123	135	147	159	171	183
GX40	65	53	14	5	34.5	48	7	51	63	75	85	99	111	123	135	147	159	171	183

Wiring diagrams



Certifications and compliance

Compliance

CSA C22.2 n° 14

IEC/EN/BS 60947-1

IEC/EN/BS 60947-3

IEC/EN/BS 60947-5-1

IEC/EN/BS 61058-1

UL60947-4-1

Certificates

cULus

EAC

ETIM classification

ETIM 8.0

EC001029 -Selector switch, complete