



# ENCLOSED ROTARY CAM SWITCH 7GN SERIES, MULTI-STEP 0-1-2-3, 3 POLES 63A IN PLASTIC ENCLOSURE 125X175MM WITH BLACK HANDLE

Product designation				Enclosed rotary
_	0.0			cam switch 7GN63
Product type designati General characteristics				/GN03
Switching diagram				136 - Multi-step 0-1-2-3 3 poles
N° of elements				5
Mounting form				P - Plastic enclosure with black handle
Contact characteristics	S			
Rated insulation voltag	e Ui			
		IEC/EN	V	690
		UL/CSA	V	600
Rated impulse withstar			kV	6
Conventional free air th	nermal current ith	IEC/EN	۸	62
		UL/CSA	A A	63 60
Rated operational volta	age	OLIOUA	V	480
Rated operational impl			kV	4
	short-circuit protection In (gG)			
		10kA	Α	63
		15kA	Α	63
		25kA	Α	63
		50kA	Α	63
Data Internetion		63kA	A	63
Rated short time curre	nt icw	1s	Α	1600
Conductivity		15	A	10/5 mA/V
Operational current le	IEC/EN			10/3 111/4 1
	AC1/AC21A			
			Α	63
	AC15			
		110V	Α	32
		220/230V	Α	25
		380/400V	Α	15
Data d an anti-mal man		660/690V	Α	4
Rated operational pow	er in AC Three-phase AC-3			
	Thies-phase AO-3	220/230V	kW	11
		380/440V	kW	18.5
		500/690V	kW	18.5
	Single-phase AC-3			
		110V	kW	3.7
		220/230V	kW	6.5
		380/440V	kW	11.5
	Three-phase AC23A	000/000	1344	10.5
		220/230V	kW	12.5
		380/440V 500/690V	kW kW	30 30
	Single-phase AC23A	300/0907	r v v	30
	Olligie-pilase AOZOA	110V	kW	3.7
		220/230V	kW	7.5



# ENCLOSED ROTARY CAM SWITCH 7GN SERIES, MULTI-STEP 0-1-2-3, 3 POLES 63A IN PLASTIC ENCLOSURE 125X175MM WITH BLACK HANDLE

		380/440V	kW	12.5
Rated operational cu				
	DC21A		_	
		48V	A	63
		60V	A	50
		110V	A	8
	DCCCA (notes in cories)	220V	A	1
	DC23A (poles in series)	241/	۸	EO (1)
		24V 48V	A A	50 (1)
		60V	A	50 (2) 50 (3)
		110V	A	25 (3)
		220V	A	15 (4)
	DC13	220 V		10 (4)
	DO13	24V	Α	63
		48V	A	40
		60V	A	28
		110V	A	3.3
Power dissipation		1100		3.4
Mechanical features			v v	J. <del>T</del>
Terminals screw				M5
Tightening torque for	terminals may		Nm	2
Conductor size	terminals max		1 1111	
Ochadolor 5/20	AWG - Rigid cable			
	Avve Rigid dubic	min	AWG	14
		Max	AWG	6
	AWG - Flexible cable	TVICAX	71110	
	AVVO TICAIDIC GUDIC	min	AWG	14
		Max	AWG	8
	Conductor size (IEC) - Flexible cable			
	Conductor ciza (120) Trovista dasta	min	mm²	2.5
		Max	mm²	10
	Conductor size (IEC) - Rigid cable			<del>-</del>
	3, 3, 3, 3, 3, 3, 3, 3, 3, 3, 3, 3, 3, 3	min	mm²	2.5
		Max	mm²	16
Mechanical life			cycles	5x10 <sup>6</sup>
UL technical data				
Motor power for dire	ct-on-line control			
•	for three-phase motor			
	·	120V	HP	7.5
		240V	HP	15
		480V	HP	25
		600V	HP	25
	for single-phase motor			
		120V	HP	3
		240V	HP	10
Ambient conditions				
Temperature				
	Operating temperature			
		min	°C	-25
		max	°C	+55
	Storage temperature			
		min	°C	-40
		max	°C	+70

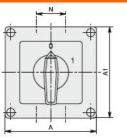
**ENERGY AND AUTOMATION** 

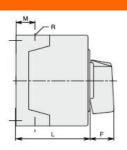
ENCLOSED ROTARY CAM SWITCH 7GN SERIES, MULTI-STEP 0-1-2-3, 3 POLES 63A IN PLASTIC ENCLOSURE 125X175MM WITH BLACK HANDLE

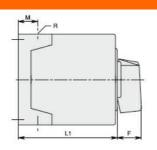
## Resistance & Protection

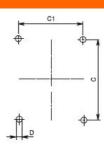
Frontal IP degree IP65
Terminals IP degree IP00

#### **Dimensions**



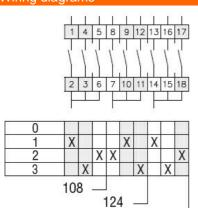






	Enclosure	Number o	f elements	Dimensions							Cable	Protection			
	size	L	L1	Α	A1	C	C1	D	F	M	N	L	L1	entry	degree
7GN12	75x75	1-2	3 - 4	75	75	50	64	4.5	19	14	28	57.5	79.8	4xPG13.5	IP65
7GN20		1-2	3 - 4												
7GN25		1	2-3												
7GN12	90x90	1-3	4 - 6												
7GN20	]	1-3	4 - 6	0-0000	190000		2000			20000					
7GN25		1-2	3 - 4	90	90	79	63	4.5	25	19	30	71.3	98.3	4xPG16	IP65
7GN32		1 - 2	3 - 4												
7GN40		1	2-3												
7GN12	110x110	1 - 4	5 - 8												1
7GN20		1 - 4	5 - 8	] !											
7GN25		1-3	4 - 5	110	110	98.4	83	4.5	32	21	39.5	85.5	119.5	4xPG21	IP65
7GN32		1-3	4 - 5	110	110	30.4	00	4.5	32	21	39.3	00.0	113.5	4/1/021	1100
7GN40		1-2	3 - 5												
7GN63		1-2	3 - 4												
7GN32	125x175	1 - 3	4 - 5												6.8
7GN40		1 - 2	3 - 4	125	175	146	112	5.5	32	21	68	84.3	118.3	4xPG21	IP65
7GN63		1 - 2	3 - 4	120	173	140	112	0.0	32	21	00	04.0	110.5	2xPG11	11 00
7GN125		1	2												
7GN32	180x254	1 - 5	6-8												
7GN40	1	1 - 4	5 - 7	180	254	120	190	5.5	32	35	76	121	175	4xPG29	IP65
7GN63		1 - 3	4 - 6	100	234	120	130	0.0	32	33	10	121	1/3	2xPG11	11 00
7GN125		1-2	3 - 4												

## Wiring diagrams



## Certifications and compliance

## Compliance

IEC/EN/BS 60947-1

IEC/EN/BS 60947-3

IEC/EN/BS 60947-5-1

## Certificates

EAC

136

### ETIM classification



## 7GN63136P

ENCLOSED ROTARY CAM SWITCH 7GN SERIES, MULTI-STEP 0-1-2-3, 3 POLES 63A IN PLASTIC ENCLOSURE 125X175MM WITH BLACK HANDLE

ETIM 8.0

EC001029 -Selector switch, complete