

ENERGY AND AUTOMATION

ENCLOSED ROTARY CAM SWITCH GX SERIES, DAHLANDER MOTOR CONTROL SWITCH 0-1-2, 16A IN PLASTIC ENCLOSURE 90X90MM WITH RED/YELLOW HANDLE

Product designation				Enclosed rotary
_				cam switch
Product type designati General characteristics				GX16
Switching diagram	·			19 - Dahlander motor control switch 0-1-2
N° of elements				4
Mounting form				P25 - Plastic enclosure with red/yellow handle
Contact characteristics				
Rated insulation voltag	e Ui			
		IEC/EN	V	690
		UL/CSA	V	600
Rated impulse withstar			kV	6
Conventional free air the	nermal current Ith	IEO/EN	^	4.0
		IEC/EN UL/CSA	A	16 12
Rated operational volta	200	UL/C3A	A V	440
Rated operational imp			kV	4
	short-circuit protection In (gG)		K V	
Maximum ruse size for	short-circuit protection in (go)	10kA	Α	16
		15kA	Α	16
		25kA	Α	16
Rated short time curre	nt Icw			
		1s	Α	250
Conductivity				10/5 mA/V
Operational current le	IEC/EN			
	AC1/AC21A			
			Α	16
	AC15			
		110V	Α	10
		220/230V	Α	8
		380/400V	A	4
Data Lancert's selection		660/690V	Α	1.5
Rated operational pow				
	Three-phase AC-3	220/230V	kW	3.5
		380/440V	kW	4.5
		500/690V	kW	5.5
	Single-phase AC-3	000,0001		
		110V	kW	0.55
		220/230V	kW	1.5
		380/440V	kW	2.2
	Three-phase AC23A			
		220/230V	kW	3.7
		380/440V	kW	6.5
		500/690V	kW	7.5
	Single-phase AC23A			
		110V	kW	0.75
		220/230V	kW	1.8
		380/440V	kW	3



ENERGY AND AUTOMATION

ENCLOSED ROTARY CAM SWITCH GX SERIES, DAHLANDER MOTOR CONTROL SWITCH 0-1-2, 16A IN PLASTIC ENCLOSURE 90X90MM WITH RED/YELLOW HANDLE

Rated operational curr	rent in DC			
'	DC21A			
	-	48V	Α	16
		60V	Α	16
		110V	Α	4
		220V	Α	0.6
		440V	Α	0.25
	DC23A (poles in series)	-		
	· · · (F - · · · · · · · · · · · · ·)	24V	Α	16 (1)
		48V	Α	16 (2)
		60V	Α	16 (3)
		110V	Α	10 (3)
		220V	A	7 (4)
	DC13		- , ,	, (),
	2010	24V	Α	16
		48V	A	14
		60V	A	10
		110V	A	1
		220V	A	0.4
		440V	A	0.15
Power dissipation		440 V	W	0.6
Mechanical features			VV	0.0
Terminals screw				3M
Tightening torque for t	orminals may		Nm	0.5
Conductor size	eminais max		INIII	0.5
Conductor size	AVAC Digid coble			
	AWG - Rigid cable		A1A/O	00
		min	AWG	20
	ANNO FIGURE AND ANNO FIGURE AND ANNO FIGURE AND	Max	AWG	12
	AWG - Flexible cable		41440	00
		min	AWG	20
	0 1 (50) 51 111	Max	AWG	12
	Conductor size (IEC) - Flexible cable		2	0.5
		min	mm²	0.5
		Max	mm²	2.5
	Conductor size (IEC) - Rigid cable		2	
		min	mm²	0.5
		Max	mm²	2.5
Mechanical life			cycles	1X10 ⁶
UL technical data				
Motor power for direct				
	for three-phase motor			
		120V	HP	1.5
		240V	HP	3
		480V	HP	5
		600V	HP	5
	for single-phase motor			
		120V	HP	0.75
		240V	HP	1
Ambient conditions				
Temperature				
	Operating temperature			
		min	°C	-25
		max	°C	+55
	Storage temperature			

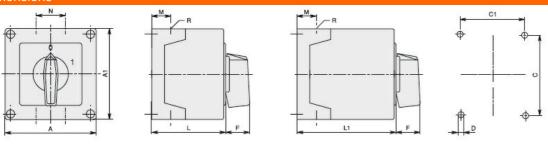


electric ENCLOSED ROTARY CAM SWITCH GX SERIES, DAHLANDER MOTOR CONTROL SWITCH 01-2, 16A IN PLASTIC ENCLOSURE 90X90MM WITH RED/YELLOW HANDLE

min °C -40 max °C +70

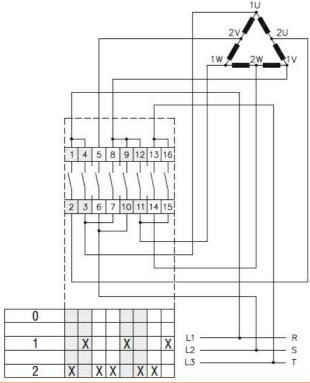
Resistance & Protection Frontal IP degree IP65 Terminals IP degree IP20

Dimensions



GX16	90x90	1-2	3-5	90	90	70	70	4.5	05	19	30	71.0	98.3	4×D016	IDCE
GX20		1 - 2	3-5	90	90	79	79	4.5	25	19	30	71.3	96.3	4xPG16	IP65
GX16	110x110	1-3	4-7												
GX20		1 - 3	4-7	110	110	00.4	00	4.5	32	01	20.5	0F F	119.5	4xPG21	IDGE
GX32		1-2	3 - 4	110	110	98.4	83	4.5	32	21	39.5	85.5	119.5	4XPGZ1	IP65
GX40	1	1 - 2	3 - 4	1	1										

Wiring diagrams



Certifications and compliance

Compliance

IEC/EN/BS 60947-1

IEC/EN/BS 60947-3

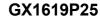
IEC/EN/BS 60947-5-1

IEC/EN/BS 61058-1

Certificates

EAC

ETIM classification





ENERGY AND AUTOMATION

ENCLOSED ROTARY CAM SWITCH GX SERIES, DAHLANDER MOTOR CONTROL SWITCH 0-1-2, 16A IN PLASTIC ENCLOSURE 90X90MM WITH RED/YELLOW HANDLE

ETIM 8.0

EC001029 -Selector switch, complete