



ENCLOSED ROTARY CAM SWITCH GN SERIES, MULTI-STEP 0-1-2-3, 3 POLES 315A IN METAL ENCLOSURE 250X316MM WITH BLACK HANDLE

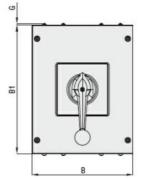
Product designation				Enclosed rotary
_				cam switch
Product type designation General characteristics				GN315
Switching diagram				136 - Multi-step 0-1-2-3 3 poles
N° of elements				5
Mounting form				L - Metal enclosure with black handle
Contact characteristics				
Rated insulation voltage	e Ui			
		IEC/EN	V	690
Data diamenta a critta atau	d coltano I Bara	UL/CSA	V	600
Rated impulse withstar Conventional free air th			kV	8
Conventional free air th	ermai current itri	IEC/EN	Α	315
		UL/CSA	A	255
Rated operational volta	age	02/00/1	V	690
Rated operational impu			kV	6
Maximum fuse size for	short-circuit protection In (gG)			
		10kA	Α	315
		15kA	A	315
Rated short time currer	nt Icw			
0	FO/FN	1s	Α	5200
Operational current le l	AC1/AC21A			
	AC1/AC21A		Α	315
Rated operational power	er in AC		,,	010
	Three-phase AC-3			
	·	220/230V	kW	37
		380/440V	kW	55
		500/690V	kW	69
	Single-phase AC-3			
		110V 220/230V	kW kW	11 22
		380/440V	kW	30
Rated operational curre	ent in DC	300/4401	IX V V	
rator operational carre	DC21A			
		48V	Α	200
		60V	Α	200
		110V	Α	35
		220V	Α	2.5
D. P. P. C. C.		440V	A	0.9
Power dissipation			W	64.5
Mechanical features Terminals screw				M10
Tightening torque for te	erminals max		Nm	10
Conductor size	ao max		. 1111	. •
	AWG - Rigid cable			
	•	Max	AWG	1XMCM350
	AWG - Flexible cable			
		Max	AWG	1XMCM350

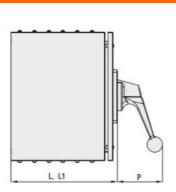


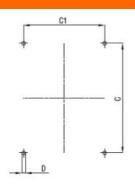
ENCLOSED ROTARY CAM SWITCH GN SERIES, MULTI-STEP 0-1-2-3, 3 POLES 315A IN METAL ENCLOSURE 250X316MM WITH BLACK HANDLE

	Conductor size (IEC) - Flexible cable			
		Max	mm²	1X185
	Conductor size (IEC) - Rigid cable			
		Max	mm²	1X185
Mechanical life			cycles	2X10 ⁵
UL technical data				
Motor power for direct	t-on-line control			
	for three-phase motor			
		120V	HP	30
		240V	HP	50
		480V	HP	100
		600V	HP	75
	for single-phase motor			_
		120V	HP	15
		240V	HP	30
Ambient conditions				
Temperature				
	Operating temperature			
		min	°C	-25
		max	°C	+55
	Storage temperature			
		min	°C	-40
		max	°C	+70
Resistance & Protecti	on			
Frontal IP degree				IP54
Terminals IP degree				IP00
Dimensions				

Dimensions





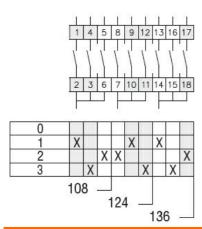


Carios	Enclosure	Number of	f elements	Dimensions							Protection		
Series	size	L	L1	L	L1	В	B1	С	C1	D	G	Р	degree
GN200	250x316	1 - 3	4 - 6	162	252	250	316	270	200	9	4.5	98	IP54
GN315		1 - 3	4 - 6	162	252	250	316	270	200	9	4.5	98	IP54

Wiring diagrams



ENCLOSED ROTARY CAM SWITCH GN SERIES, MULTI-STEP 0-1-2-3, 3 POLES 315A IN METAL ENCLOSURE 250X316MM WITH BLACK HANDLE



Certifications and compliance

Compliance

IEC/EN/BS 60947-1

IEC/EN/BS 60947-3

IEC/EN/BS 60947-5-1

ETIM classification

ETIM 8.0

EC001029 -Selector switch, complete