

7GN2008O electric ROTARY CAM SWITCH 7GN SERIES, ON-OFF SWITCH 4 POLES 20A, FOR REAR MOUNTING WITH BLACK HANDLE, FRONT PLATE 48X48MM

Product designation			Rotary cam
			switches
Product type designation General characteristics			7GN20
			08 - ON/OFF
Switching diagram			switch 4 poles
N° of elements			2
Mounting form			O - Rear
Mounting form			mounting with black handle
Contact characteristics			
Rated insulation voltage Ui			
	IEC/EN	V	690
	UL/CSA	V	600
Rated impulse withstand voltage Uimp		kV	6
Conventional free air thermal current Ith			
	IEC/EN	A	20
	UL/CSA	<u>A</u>	20
Rated operational voltage		V	480
Rated operational impulse voltage		kV	4
Maximum fuse size for short-circuit protection In (gG)	401-4	•	00
	10kA 15kA	A A	20 16
	25kA	A	16
Rated short time current Icw	2017	~	10
	1s	А	250
Conductivity			10/5 mA/V
Operational current le IEC/EN			
AC1/AC21A			
		А	20
AC15			
	110V	А	10
	220/230V	А	8
	380/400V	А	6
	660/690V	Α	1.5
Rated operational power in AC			
Three-phase AC-3	000/0001/	1147	0
	220/230V	kW	3
	380/440V 500/690V	kW kW	5.5 5.5
Single-phase AC-3	500/090V	r v v	0.0
Single phase AC-S	110V	kW	0.8
	220/230V	kW	2.2
	380/440V	kW	3
Three-phase AC23A			
·	220/230V	kW	5
	380/440V	kW	7.5
	500/690V	kW	7.5
Single-phase AC23A			
	110V	kW	0.8
	220/230V	kW	2.5
Rated operational current in DC	380/440V	kW	3.7

Rated operational current in DC

7GN2008O

DC21A

ENERGY AND AUTOMATION

7GN2008O electric ROTARY CAM SWITCH 7GN SERIES, ON-OFF SWITCH 4 POLES 20A, FOR REAR MOUNTING WITH BLACK HANDLE, FRONT PLATE 48X48MM

48V

60V

110V

A

А

А

20

20

4

		1100	~	4
		220V	А	0.6
		440V	А	0.25
	DC23A (poles in series)			
		24V	А	20 (1)
		48V	A	20 (2)
		40V 60V	A	20 (2)
		110V		
			A	10 (3)
	<u> </u>	220V	A	8 (4)
	DC13			
		24V	A	20
		48V	А	16
		60V	А	12
		110V	А	1
		220V	А	0.4
		440V	А	0.15
Power dissipation			W	0.8
Mechanical features				
Terminals screw				M3
Tightening torque for t	erminals may		Nm	0.5
Conductor size				0.5
	AWG - Rigid cable			
		min	AWG	20
		Max	AWG	12
	AWG - Flexible cable			
		min	AWG	20
		Max	AWG	14
	Conductor size (IEC) - Flexible cable			
		min	mm²	0.5
		Max	mm²	2.5
	Conductor size (IEC) - Rigid cable			
		min	mm²	0.5
		Max	mm²	2.5
Mechanical life		IVIAX		
			cycles	5x10⁵
UL technical data				
Motor power for direct				
	for three-phase motor			
		120V	HP	1.5
		240V	HP	3
		480V	HP	7.5
		600V	HP	10
	for single-phase motor			
	U	120V	HP	0.75
		240V	HP	2
Ambient conditions				-
Temperature				
remperature	Operating temporature			
	Operating temperature			

Operating temperature °C -25 min °C +55 max Storage temperature °C -40 min

7GN2008O


The characteristics described in this document are subject to updates or modifications at any time. The descriptions, technical and functional information, illustrations and instructions in this brochure are purely illustrative, and are consequently not contractually binding

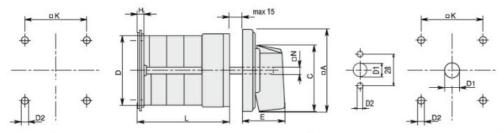


7GN2008O electric ROTARY CAM SWITCH 7GN SERIES, ON-OFF SWITCH 4 POLES 20A, FOR REAR MOUNTING

ENERGY AND AUTOMATION

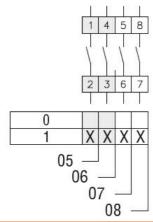
WITH BLACK HANDLE, FRONT PLATE 48X48MM





Series				Dimer	nsions				L Number of elements											
Series	□A	С	ØD	ØD2	Е	Н	۵K	۵N	1	2	3	4	5	6	7	8	9	10	11	12
7GN12	48	39.5	39	5	26.5	5	36	6	38.1	47.8	57.5	67.2	76.9	86.6	96.3	106	115.7	125.4	135.1	144.8
7GN20	48	39.5	39	5	26.5	5	36	6	38.1	47.8	57.5	67.2	76.9	86.6	96.3	106	115.7	125.4	135.1	144.8
7GN25	48	39.5	43	5	26.5	5	36	6	42.5	56.1	69.7	83.3	96.9	110.5	124.1	137.7	151.3	164.9	178.5	192.1
7GN32	65	53	58	5	34.5	5.5	48	7	48.5	63.6	78.7	93.8	108.9	124	139.1	154.2	169.3	184.4	199.5	214.6
7GN40	65	53	58	5	34.5	5.5	48	7	48.5	63.6	78.7	93.8	108.9	124	139.1	154.2	169.3	184.4	199.5	214.6
7GN63	65	53	62	6	34.5	7.5	68	7	53.3	71.4	89.5	107.6	125.7	143.8	161.9	180	198.1	216.2	234.3	252.4
7GN125	90	70.5	86	6	41.4	7.5	68	9	74.8	103.9	133	162.1	191.2	220.3	249.4	278.5	307.6	336.7	365.8	394.9

Wiring diagrams



Certifications and compliance

Compliance		
	CSA C22.2 n° 14	
	IEC/EN/BS 60947-1	
	IEC/EN/BS 60947-3	
	IEC/EN/BS 60947-5-1	
	UL60947-4-1	
Certificates		
	cCSAus	
	EAC	
	UL	
ETIM classification	1	
ETIM 8.0		EC001105 - Off- load switch