



# V3DU3-020RM21A

Ruler3000

**3D MACHINE VISION** 





#### Ordering information

Туре	Part no.
V3DU3-020RM21A	1106166

Other models and accessories → www.sick.com/Ruler3000



#### Detailed technical data

#### **Features**

Task	3D inspection Measuring, 3D
Technology	3D triangulation
Product category	Streaming, pre-calibrated
Shutter technology	Global-Shutter
Working distance	245.5 mm 370.5 mm
Example field of view	190 mm x 50 mm
Exposure mode	Linear HDR
Illumination	Integrated
Illumination color	Red, laser, Visible, 660 nm, ± 15 nm
Laser class	2 (EN 60825-1:2014+A11:2021; IEC 60825-1:2014, Complies with the FDA performance requirements for laser products except for conformance with IEC 60825-1 Ed.3., as described in Laser Notice 56 dated May 8, 2019.)
Data synchronization	Free running, encoder triggered, external triggering
Factory calibrated	✓
3D measurement	✓
Scatter measurement	✓
Reflectance measurement	✓
Ambient light suppression	<b>✓</b> ¹)
Scheimpflug adapter, integrated	✓

<sup>1)</sup> Red bandpass filter.

Width at minimum operating distance	155 mm
Width at maximum operating distance	220 mm
Maximum height range	125 mm

<sup>1)</sup> Red bandpass filter.

### Mechanics/electronics

Connection type	Voltage – I/O: M12, 17-pin male connector Gigabit Ethernet: M12, 8-pin female connector, X-coded
Connector material	M12: Nickel-coated brass
Supply voltage	24 V DC, ± 10 %
Ripple	< 5 V <sub>pp</sub>
Power consumption	≤ 12 W
Current consumption	≤ 1.5 A
Enclosure rating	IP65 IP67
Protection class	III
Housing material	Aluminum
Housing color	Blue
Window material	Float glass, anti-reflective coated
Weight	1.8 kg
Dimensions (L x W x H)	245 mm x 65 mm x 108 mm

#### Performance

Image sensor	CMOS sensor from SICK with ROCC technology, M30
Scan/frame rate	46,000 3D profiles/s, In reduced ROI 7,000 3D profiles/s, full format
Data points/profile	3,200
Repeatability	3.9 µm <sup>1)</sup>
Typical resolution	Z resolution (height): 8 $\mu m$ 16 $\mu m,$ X resolution (width): 65 $\mu m$ 92 $\mu m$

 $<sup>^{1)}</sup>$  Height values measured for different positions in the field of view. 20 measurements are performed at each position. The repeatability value is the 3-fold of the standard deviation (3  $\sigma$ ) for all measurements at all positions.

#### Interfaces

Ethernet	<b>√</b> , UDP/IP
Data transmission rate	≤ 1 Gbit/s
Configuration software	Stream Setup
Operating system	Windows 10
Programming interface	GenAPI, GenTL, Proprietary SICK GenIStream
Inputs/outputs	4 x HIGH = 10 V 28.8 V, configurable
Encoder interface	RS-422 5 V, 2 x HTL single-ended

#### Ambient data

Shock load	15 g, 3 cycles per axis
SHOCK IDAU	15 g, 5 cycles per axis

<sup>&</sup>lt;sup>1)</sup> Non-condensing.

 $<sup>^{2)}</sup>$  Height values measured for different positions in the field of view. 20 measurements are performed at each position. The repeatability value is the 3-fold of the standard deviation (3  $\sigma$ ) for all measurements at all positions.

Vibration load	5 g, 10 Hz 150 Hz (EN 60068-2-6)
Ambient operating temperature	0 °C +50 °C <sup>1)</sup>
Storage temperature	-30 °C +70 °C <sup>1)</sup>
Depth precision	3.9 µm <sup>2)</sup>

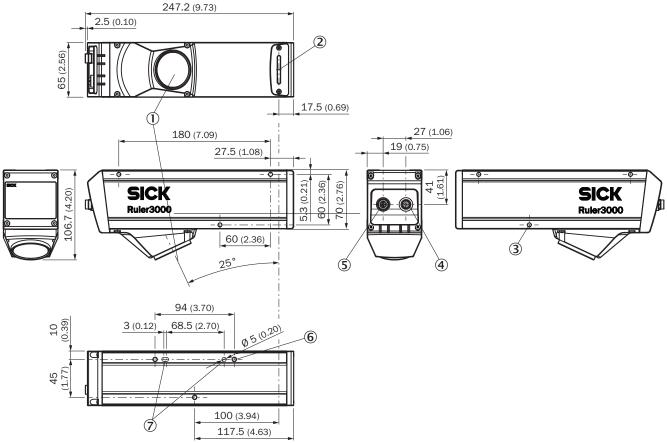
 $<sup>^{1)}</sup>$  Non-condensing.

#### Classifications

ECLASS 5.0	27310205
ECLASS 5.1.4	27310205
ECLASS 6.0	27310205
ECLASS 6.2	27310205
ECLASS 7.0	27310205
ECLASS 8.0	27310205
ECLASS 8.1	27310205
ECLASS 9.0	27310205
ECLASS 10.0	27310205
ECLASS 11.0	27310205
ECLASS 12.0	27310205
ETIM 5.0	EC001820
ETIM 6.0	EC001820
ETIM 7.0	EC001820
ETIM 8.0	EC001820
UNSPSC 16.0901	43211731

Height values measured for different positions in the field of view. 20 measurements are performed at each position. The repeatability value is the 3-fold of the standard deviation (3  $\sigma$ ) for all measurements at all positions.

#### Dimensional drawing (Dimensions in mm (inch))

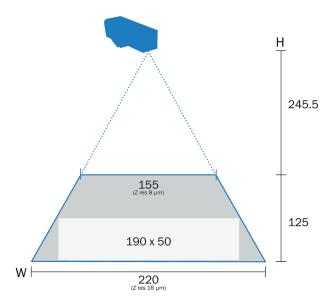


- ① Optical receiver (center)
- ② Optical sender (center)
- ③ Threaded mounting hole (M5, 12 mm deep) with through hole (Ø 4.2 mm)
- Power I/O connection
- ⑤ Connector Gigabit Ethernet (Gig E)
  ⑥ Threaded mounting hole (M5, 9 mm deep)
- Position and alignment hole for locating pins (Ø 5 mm)

#### Field of view

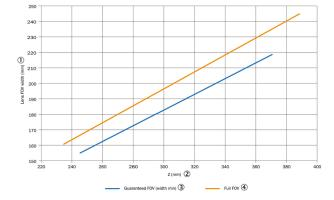
#### Ruler3020

Guaranteed field of view in mm

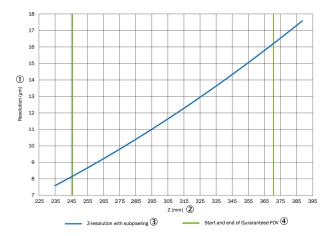


#### Characteristic curve

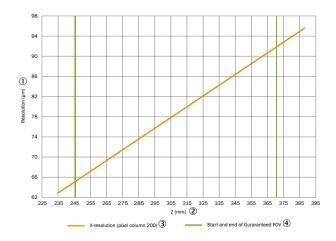
Width of the field of view via the Z position

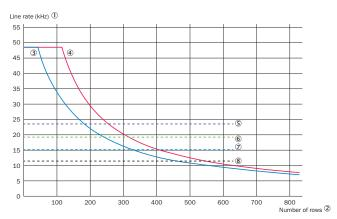


#### Z resolution via Z position



#### X resolution via Z position





The maximum line rate is based on the number of sensor lines used

- ① Line rate (kHz)
- ② Number of lines
- 3 Ruler3000 with activated HDR
- Ruler3000 without activated HDR
- (5) Bandwidth limit for image width 2,560, height range only
- (6) Bandwidth limit for image width 3,072, height range only
- 7 Bandwidth limit for image width 2,560, height range and reflectance
- ® Bandwidth limit for image width 3,072, height range and reflectance

#### Recommended accessories

Other models and accessories → www.sick.com/Ruler3000

	Brief description	Туре	Part no.
Mounting brackets and plates			
	Mounting bracket set consisting of mounting bracket, cooling plate, includes angle display for setting the tilt angle	Mounting bracket	2076735
Plug connecto	ors and cables		
	<ul> <li>Connection type head A: Female connector, M12, 17-pin, straight, A-coded</li> <li>Connection type head B: Flying leads</li> <li>Signal type: Sensor/actuator cable, serial, CANopen, digital I/Os</li> <li>Cable: 3 m, 17-wire, PUR</li> <li>Description: Sensor/actuator cable, serial, CANopen, digital I/Os, twisted pair, shielded</li> <li>Application: Drag chain operation</li> </ul>	YF2A2D- 030UV1XLEAX	6042772
8	<ul> <li>Connection type head A: Male connector, M12, 8-pin, straight, X-coded</li> <li>Connection type head B: Male connector, RJ45, 8-pin, straight</li> <li>Signal type: Ethernet, Gigabit Ethernet</li> <li>Cable: 2 m, 8-wire, PUR, halogen-free</li> <li>Description: Ethernet, Gigabit Ethernet, shielded</li> <li>Application: Zones with oils and lubricants</li> </ul>	YM2X18- 020EG1MRJA8	2106258

#### Recommended services

Additional services → www.sick.com/Ruler3000

	Туре	Part no.
Extended warranty		
<ul> <li>Product area: Identification solutions, machine vision, Detection and ranging solutions, safety camera sensors, Safety laser scanners, Safety radar sensors</li> <li>Range of services: The services correspond to the scope of the statutory manufacturer warranty (SICK general terms of delivery).</li> <li>Duration: Five-year warranty from delivery date.</li> </ul>	Extended warranty for a total of five years from delivery date	1680671

## SICK AT A GLANCE

SICK is one of the leading manufacturers of intelligent sensors and sensor solutions for industrial applications. A unique range of products and services creates the perfect basis for controlling processes securely and efficiently, protecting individuals from accidents and preventing damage to the environment.

We have extensive experience in a wide range of industries and understand their processes and requirements. With intelligent sensors, we can deliver exactly what our customers need. In application centers in Europe, Asia and North America, system solutions are tested and optimized in accordance with customer specifications. All this makes us a reliable supplier and development partner.

Comprehensive services complete our offering: SICK LifeTime Services provide support throughout the machine life cycle and ensure safety and productivity.

For us, that is "Sensor Intelligence."

# **WORLDWIDE PRESENCE:**

Contacts and other locations -www.sick.com

