ENERGY AND AUTOMATION

ENCLOSED ROTARY CAM SWITCH GX SERIES, ON-OFF SWITCH 4 POLES 20A IN PLASTIC ENCLOSURE 90X90MM WITH RED/YELLOW HANDLE

Product designation			Enclosed rotary cam switch
Product type designation			GX20
General characteristics			
Switching diagram			08 - ON/OFF switch 4 poles
N° of elements			2
Mounting form			P25 - Plastic enclosure with
Contact characteristics			red/yellow handle
Contact characteristics Rated insulation voltage Ui			
Nated Insulation voltage of	IEC/EN	V	690
	UL/CSA	V	600
Rated impulse withstand voltage Uimp	<u> </u>	kV	6
Conventional free air thermal current Ith		IX V	
252	IEC/EN	Α	20
	UL/CSA	A	15
Rated operational voltage		V	440
Rated operational impulse voltage		kV	4
Maximum fuse size for short-circuit protection In (gG)			
1 (6 /	10kA	Α	20
	15kA	Α	20
	25kA	Α	20
Rated short time current lcw			
	1s	Α	250
Conductivity			10/5 mA/V
Operational current le IEC/EN			
AC1/AC21A			
		Α	20
AC15			
	110V	Α	10
	220/230V	A	8
	380/400V	A	6
Detect an exetional nerver in AC	660/690V	Α	1.5
Rated operational power in AC			
Three-phase AC-3	220/230V	kW	3.7
	380/440V	kW	5.7 5.5
	500/690V	kW	5.5
Single-phase AC-3	230,000 V		
9 F	110V	kW	0.75
	220/230V	kW	1.8
	380/440V	kW	3
Three-phase AC23A			
	220/230V	kW	4
	380/440V	kW	7.5
	500/690V	kW	7.5
Single-phase AC23A			
	110V	kW	0.75
	220/230V	kW	2.2
Rated operational current in DC	380/440V	kW	3.5



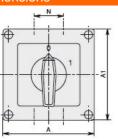
ENCLOSED ROTARY CAM SWITCH GX SERIES, ON-OFF SWITCH 4 POLES 20A IN PLASTIC ENCLOSURE 90X90MM WITH RED/YELLOW HANDLE

	DC24A			
	DC21A	48V	٨	20
		46 V 60 V	A A	20
		110V		
		220V	A	4
		440V	A A	0.6
	DC22 A (polos in parios)	440 V	A	0.25
	DC23A (poles in series)	24V	۸	20 (1)
		48V	A A	20 (1)
		60V	A	20 (2)
		110V	A	20 (3) 10 (3)
		220V	A	8 (4)
	DC13	220 V		0 (4)
	DC13	24V	Α	20
		48V	A	16
		60V	A	12
		110V	A	1
		220V		
			A	0.4
Danier diamination		440V	Α	0.15
Power dissipation			W	0.6
Mechanical features				MO
Terminals screw			NI	M3
Tightening torque for te	erminais max		Nm	0.8
Conductor size				
	AWG - Rigid cable	_		
		min	AWG	20
		Max	AWG	12
	AWG - Flexible cable	_		
		min	AWG	20
	-	Max	AWG	12
	Conductor size (IEC) - Flexible cable	_	_	
		min	mm²	0.5
		Max	mm²	2.5
	Conductor size (IEC) - Rigid cable			
		min	mm²	0.5
		Max	mm²	2.5
Mechanical life			cycles	1X10 ⁶
UL technical data				
Motor power for direct-				
	for three-phase motor			
	for three-phase motor	120V	HP	1.5
	for three-phase motor	240V	HP	3
	for three-phase motor	240V 480V	HP HP	3 5
		240V	HP	3
	for three-phase motor for single-phase motor	240V 480V 600V	HP HP HP	3 5 5
		240V 480V 600V	HP HP HP	3 5 5 0.75
		240V 480V 600V	HP HP HP	3 5 5
Ambient conditions		240V 480V 600V	HP HP HP	3 5 5 0.75
Ambient conditions Temperature	for single-phase motor	240V 480V 600V	HP HP HP	3 5 5 0.75
		240V 480V 600V 120V 240V	HP HP HP HP	3 5 5 0.75 1.5
	for single-phase motor	240V 480V 600V 120V 240V	HP HP HP HP	3 5 5 0.75 1.5
	for single-phase motor Operating temperature	240V 480V 600V 120V 240V	HP HP HP HP	3 5 5 0.75 1.5
	for single-phase motor	240V 480V 600V 120V 240V	HP HP HP HP C °C	3 5 5 0.75 1.5
	for single-phase motor Operating temperature	240V 480V 600V 120V 240V	HP HP HP HP	3 5 5 0.75 1.5

ENERGY AND AUTOMATION

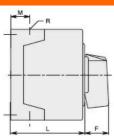
ENCLOSED ROTARY CAM SWITCH GX SERIES, ON-OFF SWITCH 4 POLES 20A IN PLASTIC ENCLOSURE 90X90MM WITH RED/YELLOW HANDLE





90x90

110x110



90

110

3-5

4-7

4-7

3-4

3-4

1-3

1-3

1-2

90

110

79

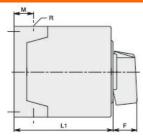
98.4

79

83

4.5

4.5



25

32

19

21

-	→ T → T				
30	71.3	98.3	4xPG16	IP65	
30.5	85.5	1105	4vPG21	IP65	

Wiring diagrams

GX16

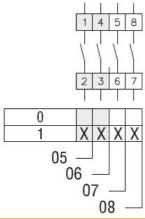
GX20

GX16

GX20

GX32

GX40



Certifications and compliance

Compliance

IEC/EN/BS 60947-1

IEC/EN/BS 60947-3

IEC/EN/BS 60947-5-1

IEC/EN/BS 61058-1

Certificates

EAC

ETIM classification

ETIM 8.0

EC001029 -Selector switch, complete