

GN20053L ENCLOSED ROTARY CAM SWITCH GN SERIES, CHANGEOVER SWITCH 3 POLES 200A IN METAL ENCLOSURE 250X316MM WITH BLACK HANDLE

Product designation				Enclosed rotary
Product type designati	on			cam switch GN200
General characteristics				GN200
Switching diagram	2			53 - Changeover switch 3 poles - 2 speed motor starting with separate windings
N° of elements				3
Mounting form				L - Metal enclosure with black handle
Contact characteristics	3			
Rated insulation voltag		IEC/EN UL/CSA	V V kV	690 600 8
Conventional free air th			ΝV	0
		IEC/EN UL/CSA	A A	200 200
Rated operational volta	-		V	690
Rated operational impo	-		kV	6
Maximum fuse size for	short-circuit protection In (gG)	10kA 15kA	A A	200 200
Rated short time curre	nt Icw	1s	А	3300
Operational current le	IEC/EN AC1/AC21A			
Deted energianel new			A	200
Rated operational pow	Three-phase AC-3	220/230V	kW	27.5
		380/440V	kW	47
Rated operational curre	ent in DC DC21A			
		48V	А	200
		60V	A	200
		110V 220V	A	35
		440V	A A	2.5 0.9
Power dissipation		440 V	W	26
Mechanical features				20
Terminals screw				M10
Tightening torque for te	erminals max		Nm	10
Conductor size				
	AWG - Rigid cable	Max	AWG	1X3
	AWG - Flexible cable	Max	AWG	0
	Conductor size (IEC) - Flexible cable			

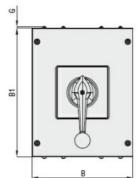
GN20053L

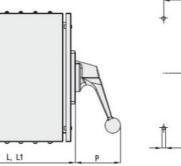


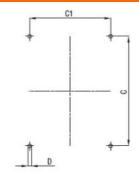
GN20053L ENCLOSED ROTARY CAM SWITCH GN SERIES, CHANGEOVER SWITCH 3 POLES 200A IN METAL ENCLOSURE 250X316MM WITH BLACK HANDLE

		Max	mm²	1X95
	Conductor size (IEC) - Rigid cable			
		Max	mm²	1X95
Mechanical life			cycles	2X10⁵
UL technical data				
Motor power for direct	-on-line control			
	for three-phase motor			
		120V	HP	30
		240V	HP	50
		480V	HP	100
		600V	HP	75
	for single-phase motor			
		120V	HP	15
		240V	HP	30
Ambient conditions				
Temperature				
	Operating temperature			
		min	°C	-25
		max	°C	+55
	Storage temperature			
		min	°C	-40
		max	°C	+70
Resistance & Protecti	on			
Frontal IP degree				IP54
Terminals IP degree				IP00
Dimonoiono				

Dimensions





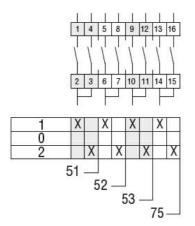


Carico	Series Enclosure Number of elements				Dimensions							Protection	
Series	size	L	L1	L	L1	В	B1	C	C1	D	G	Р	degree
GN200	250x316	1-3	4 - 6	162	252	250	316	270	200	9	4.5	98	IP54
GN315		1-3	4 - 6	162	252	250	316	270	200	9	4.5	98	IP54

Wiring diagrams



GN20053L ENCLOSED ROTARY CAM SWITCH GN SERIES, CHANGEOVER SWITCH 3 POLES 200A IN METAL ENCLOSURE 250X316MM WITH BLACK HANDLE



Certifications and compliance

Compliance

IEC/EN/BS 60947-1	
IEC/EN/BS 60947-3	
IEC/EN/BS 60947-5-1	

ETIM classification

ETIM 8.0

EC001029 -Selector switch, complete