

ENCLOSED ROTARY CAM SWITCH 7GN SERIES, MULTI-STEP 1-2-3-4-5-6, 1 POLE 32A IN PLASTIC ENCLOSURE 90X90MM WITH BLACK HANDLE

Product designation				Enclosed rotary
Product type designati	ion			cam switch 7GN32
General characteristics				701132
Switching diagram				85 - Multi-step 1- 2-3-4-6 1 pole
N° of elements				3
Mounting form				P - Plastic enclosure with black handle
Contact characteristics	5			black Harlaic
Rated insulation voltag				
		IEC/EN	V	690
-		UL/CSA	V	600
Rated impulse withstar			kV	6
Conventional free air the	nermal current Ith		_	
		IEC/EN	A	32
Data d an austional welt		UL/CSA	A	40
Rated operational volta	<u> </u>		V kV	480
Rated operational imp	r short-circuit protection In (gG)		KV	4
Maximum ruse size ioi	short-circuit protection in (gG)	10kA	Α	32
		15kA	A	32
		25kA	Α	32
		50kA	Α	32
Rated short time curre	nt Icw			
		1s	Α	800
Conductivity				10/5 mA/V
Operational current le	IEC/EN			
	AC1/AC21A			
			Α	32
	AC15		_	
		110V	A	25
		220/230V 380/400V	A A	20 10
		660/690V	A	2
Rated operational pow	ver in AC	000/000 V		
rated operational post	Three-phase AC-3			
	Processing Control of	220/230V	kW	7.5
		380/440V	kW	11
		500/690V	kW	11
	Single-phase AC-3			
		110V	kW	2.2
		220/230V	kW	4
	Thurs a hose ACOOA	380/440V	kW	6.5
	Three-phase AC23A	220/230V	kW	8
		380/440V	kW	15
		500/690V	kW	18.5
	Single-phase AC23A	300,030 V	17.4.4	
	5g.o p.1.6.co / 10.20/ 1	110V	kW	2.2
		220/230V	kW	4
		380/440V	kW	7.5

ENERGY AND AUTOMATION

ENCLOSED ROTARY CAM SWITCH 7GN SERIES, MULTI-STEP 1-2-3-4-5-6, 1 POLE 32A IN PLASTIC ENCLOSURE 90X90MM WITH BLACK HANDLE

Rated operational current in DC DC21A 48V A 32 60V A 32 110V A 6	
48V A 32 60V A 32	
60V A 32	
	2
110\/	2
110V A 6	
	9
DC23A (poles in series)	
24V A 32	2 (1)
48V A 32	2 (2)
60V A 32	2 (3)
110V A 15	5 (3)
220V A 12	2 (4)
DC13	
24V A 32	2
48V A 25	5
60V A 16	5
110V A 3	
220V A 0.	5
Power dissipation W 1.	5
Mechanical features	
Terminals screw M	4
Tightening torque for terminals max Nm 1.	2
Conductor size	
AWG - Rigid cable	
min AWG 16	6
Max AWG 8	
AWG - Flexible cable	
min AWG 16	6
Max AWG 10	
Conductor size (IEC) - Flexible cable	
min mm² 1.	5
Max mm ² 4	
Conductor size (IEC) - Rigid cable	
min mm² 1.	5
Max mm ² 6	
	:10 ⁶
JL technical data	_
Motor power for direct-on-line control	
VIOLOI DOMOI IUI UII CUI III IU CUI III III III III	
·	
for three-phase motor)
for three-phase motor 120V HP 5	
for three-phase motor 120V HP 5 240V HP 10	
for three-phase motor 120V HP 5 240V HP 10 480V HP 15	5
for three-phase motor 120V HP 5 240V HP 10 480V HP 15 600V HP 15	5
for three-phase motor 120V HP 5 240V HP 10 480V HP 15 600V HP 15	5
for three-phase motor 120V HP 5 240V HP 10 480V HP 15 600V HP 15 for single-phase motor 120V HP 2	5
for three-phase motor 120V HP 5 240V HP 10 480V HP 15 600V HP 15 for single-phase motor 120V HP 2 240V HP 5	5
for three-phase motor 120V	5
for three-phase motor 120V HP 5 240V HP 10 480V HP 15 600V HP 15 for single-phase motor 120V HP 2 240V HP 5 Ambient conditions Temperature Operating temperature min °C -2 max °C +5	5
for three-phase motor 120V	5 5 5 5 5 5
for three-phase motor 120V HP 5 240V HP 10 480V HP 15 600V HP 15 for single-phase motor 120V HP 2 240V HP 5 Ambient conditions Temperature Operating temperature min °C -2 max °C +5	5 5 5 5 5 5 5 0



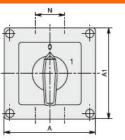
ENERGY AND AUTOMATION

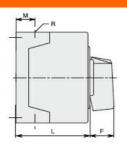
ENCLOSED ROTARY CAM SWITCH 7GN SERIES, MULTI-STEP 1-2-3-4-5-6, 1 POLE 32A IN PLASTIC ENCLOSURE 90X90MM WITH BLACK HANDLE

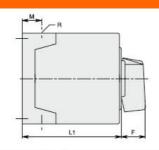
Resistance & Protection

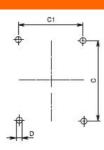
Frontal IP degree IP65
Terminals IP degree IP00

Dimensions



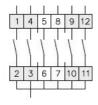






Series Enclosure	Number o	f elements		Dimensions							Cable	Protection			
	size	L	L1	Α	A1	C	C1	D	F	M	N	L	L1	entry	degree
7GN12	75x75	1-2 3-4													
7GN20		1-2	3 - 4	75	75	50	64	4.5	19	14	28	57.5	79.8	4xPG13.5	IP65
7GN25		1	2-3												
7GN12	90x90	1-3	4 - 6												
7GN20]	1-3	4 - 6	0-0000	190000		2000			20000					
7GN25		1-2	3 - 4	90	90	79	63	4.5	25	19	30	71.3	98.3	4xPG16	IP65
7GN32		1 - 2	3 - 4												
7GN40		1	2-3												
7GN12	110x110	1 - 4	5 - 8												1
7GN20		1 - 4	5 - 8												
7GN25		1-3	4 - 5	110	110	98.4	83	4.5	32	21	39.5	85.5	119.5	4xPG21	IP65
7GN32		1-3	4 - 5	110	110	30.4	00	4.5	32	21	39.3	00.0	113.5	4/1/021	1100
7GN40		1-2	3 - 5												
7GN63		1-2	3 - 4												
7GN32	125x175	1 - 3	4 - 5												6.8
7GN40		1 - 2	3 - 4	125	175	146	112	5.5	32	21	68	84.3	118.3	4xPG21	IP65
7GN63		1 - 2	3 - 4	120	173	140	112	0.0	32	21	00	04.0	110.5	2xPG11	11 00
7GN125		1	2												
7GN32	180x254	1 - 5	6-8												
7GN40	1	1 - 4	5 - 7	180	254	120	190	5.5	32	35	76	121	175	4xPG29	IP65
7GN63		1 - 3	4 - 6	100	234	120	130	0.0	32	33	10	121	1/3	2xPG11	11 00
7GN125		1-2	3 - 4												

Wiring diagrams



1	X					
2			χ			
3					Χ	
4		X				
5				Χ		
6						Χ
	26. 3		33		25	

Certifications and compliance

Compliance

IEC/EN/BS 60947-1

IEC/EN/BS 60947-3

IEC/EN/BS 60947-5-1

Certificates

EAC

ETIM classification

ETIM 8.0

EC001029 -Selector switch, complete





ENCLOSED ROTARY CAM SWITCH 7GN SERIES, MULTI-STEP 1-2-3-4-5-6, 1 POLE 32A IN PLASTIC ENCLOSURE 90X90MM WITH BLACK HANDLE