

## GF2082U electric ROTARY CAM SWITCH GF SERIES, MULTI-STEP 1-2-3, 1 POLE 20A, FOR FRONT MOUNTING WITH BLACK HANDLE, FRONT PLATE 48X48MM

Product designation			Rotary cam switches
Product type designation			GF20
General characteristics			
Switching diagram			82 - Multi-step 1- 2-3 1 pole
N° of elements			2
Mounting form			U - Front mounting with black handle
Contact characteristics			
Rated insulation voltage Ui			
	IEC/EN UL/CSA	V V	480 240
Rated impulse withstand voltage Uimp		kV	4
Conventional free air thermal current Ith			
	IEC/EN UL/CSA	A A	20 15
Rated operational voltage		V	480
Rated operational impulse voltage		kV	4
Maximum fuse size for short-circuit protection In (gG)			
	10kA	А	20
	15kA	A	20
	25kA	A	20
Rated short time current Icw	4 -	٨	050
Conductivity	1s	A	250 10/5 mA/V
Operational current le IEC/EN			10/5 IIIA/ V
AC1/AC21A			
		А	20
AC15			
	110V	А	10
	220/230V	А	8
	380/400V	Α	6
Rated operational power in AC			
Three-phase AC-3			_
	220/230V	kW	3
Single-phase AC-3	380/440V	kW	5
Single-phase AC-5	110V	kW	0.5
	220/230V	kW	1.5
	380/440V	kW	2
Three-phase AC23A			
·	220/230V	kW	4
	380/440V	kW	7.5
Single-phase AC23A			
	110V	kW	0.75
	220/230V	kW	2
	380/440V	kW	2.5
Rated operational current in DC			
DC21A	4017	٨	20
	48V 60V	A A	20 20
	00 V	А	20

GF2082U

OVa ENERGY AND AUTOMATION

GF2082U electric ROTARY CAM SWITCH GF SERIES, MULTI-STEP 1-2-3, 1 POLE 20A, FOR FRONT MOUNTING WITH BLACK HANDLE, FRONT PLATE 48X48MM

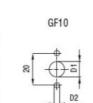
110V	А	4
		0.7
440V		0.2
24V	А	6
48V	А	6
60V	А	3
110V	А	1
220V	А	0.4
440V	А	0.15
	W	0.8
		M3
	Nm	0.5
min	AWG	20
Max	AWG	12
min	AWG	20
Max	AWG	12
min	mm²	0.5
Max	mm²	2.5
min	mm²	0.5
Max	mm²	2.5
	cycles	1x10 <sup>6</sup>
240V	HP	3
240V	HP	1
min	°C	-25
max	°C	+55
min	°C	-40
max	°C	+70
		IP40
		IP20
	24V 48V 60V 110V 220V 440V 440V min Max min Max min Max 240V 240V 240V 240V	220VA24VA48VA60VA110VA220VA440VAWWminAWGMaxAWGMaxAWGMaxAWGMaxmm²Maxmm²MaxHP240VHP240VHP240VHP240VKMax°Cmin°Cmin°Cmin°Cmin°Cmin°Cmin°Cmin°C



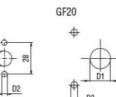
## GF2082U electric ROTARY CAM SWITCH GF SERIES, MULTI-STEP 1-2-3, 1 POLE 20A, FOR FRONT MOUNTING WITH BLACK HANDLE, FRONT PLATE 48X48MM

ENERGY AND AUTOMATION

c



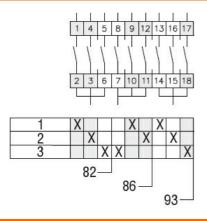
N



Drillings for 4 screws fixing (4V version).

Dimensions					L Number of elements															
Series	□A	С	D	ØD1	ØD2	E	۵K	Ν	1	2	3	4	5	6	7	8	9	10	11	12
GF10	30	24	29	9	3.2	18.5	-	Ø5	40	52	64	76	88	100	112	124	-	-	-	-
GF20	48	39.5	36	12	5	26.5	36	□6	44	57.5	71	84.5	98	111.5	125	138.5	152	165.5	179	192.5

Wiring diagrams



## Certifications and compliance

Compliance

Compliance		
	CSA C22.2 n° 14	
	IEC/EN/BS 60947-1	
	IEC/EN/BS 60947-3	
	IEC/EN/BS 60947-5-1	
	UL60947-4-1	
Certificates		
	cULus	
	EAC	
ETIM classification		
		EC001029 -
ETIM 8.0		Selector switch,

Selector switch, complete