



ROTARY CAM SWITCH GX SERIES, CHANGEOVER SWITCH 2 POLES 16A, FOR FRONT MOUNTING WITHOUT FRONT PLATE WITH KEY OPERATION FOR HOLE Ø22MM FIXING

				Rotary cam
Product designation				switches
Product type designation				GX16
General characteristics				
Switching diagram				52 - Changeover switch 2 poles
N° of elements				2
Mounting form				U12 - Front mounting without front plate with key operation for hole diam. 22mm fixing
Contact characteristics	li			
Rated insulation voltage U		IEC/EN UL/CSA	V V	690 600
Rated impulse withstand			kV	6
Conventional free air ther	mal current Ith	IEC/EN UL/CSA	A A	16 12
Rated operational voltage	;		V	440
Rated operational impuls	e voltage		kV	4
Maximum fuse size for sh	ort-circuit protection In (gG)	10kA 15kA 25kA	A A A	16 16 16
Rated short time current I	CW			
0 1 11 11		1s	A	250
Conductivity	N/FAI			10/5 mA/V
Operational current le IEC				
P	C1/AC21A		Α	16
	.C15			10
·		110V 220/230V 380/400V 660/690V	A A A	10 8 4 1.5
Rated operational power	in AC	000/030 V		1.5
	hree-phase AC-3	220/230V 380/440V 500/690V	kW kW kW	3.5 4.5 5.5
- S	single-phase AC-3	-		
_		110V 220/230V 380/440V	kW kW kW	0.55 1.5 2.2
Т	hree-phase AC23A			
		220/230V	kW	3.7
		380/440V 500/690V	kW kW	6.5 7.5
5	ingle-phase AC23A	110V	kW	0.75



ROTARY CAM SWITCH GX SERIES, CHANGEOVER SWITCH 2 POLES 16A, FOR FRONT MOUNTING WITHOUT FRONT PLATE WITH KEY OPERATION FOR HOLE Ø22MM FIXING

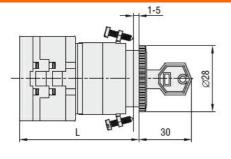
		000/000/		4.0
		220/230V	kW	1.8
Detect on a retional aure	rent in DC	380/440V	kW	3
Rated operational curr	DC21A			
	DCZTA	48V	Α	16
		60V	A	16
		110V	A	4
		220V	A	0.6
		440V	Α	0.25
	DC23A (poles in series)			
	,	24V	Α	16 (1)
		48V	Α	16 (2)
		60V	Α	16 (3)
		110V	Α	10 (3)
		220V	Α	7 (4)
	DC13			, ,
		24V	Α	16
		48V	Α	14
		60V	Α	10
		110V	Α	1
		220V	Α	0.4
		440V	Α	0.15
Power dissipation			W	0.6
Mechanical features				
Terminals screw				3M
Tightening torque for t	terminals max		Nm	0.5
Conductor size				
	AWG - Rigid cable			
		min	AWG	20
		Max	AWG	12
	AWG - Flexible cable			
		min	AWG	20
		Max	AWG	12
	Conductor size (IEC) - Flexible cable		2	
		min	mm²	0.5
	0 1 1 1 (150) Bi i 1 1 1	Max	mm²	2.5
	Conductor size (IEC) - Rigid cable		o	٥٢
		min	mm²	0.5
Machanicallifa		Max	mm²	2.5
Mechanical life UL technical data			cycles	1X10 ⁶
Motor power for direct	t-on-line control			
wotor power for direct	for three-phase motor			
	ioi iiiiee-piiase iiioioi	120V	HP	1.5
		240V	HP	3
		480V	HP	5
		600V	HP	5
	for single-phase motor	000 V	1 11	
	.o. omgre phase motor	120V	HP	0.75
		240V	HP	1
Ambient conditions		Z-70 V		·
Temperature				
3 3 0	Operating temperature			
	1 3 1	min	°C	-25
				-

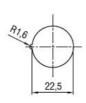


ROTARY CAM SWITCH GX SERIES, CHANGEOVER SWITCH 2 POLES 16A, FOR FRONT MOUNTING WITHOUT FRONT PLATE WITH KEY OPERATION FOR HOLE Ø22MM FIXING

	max	°C	+55
Storage temperature			
	min	°C	-40
	max	°C	+70
Resistance & Protection			
Frontal IP degree			IP65
Terminals IP degree			IP20

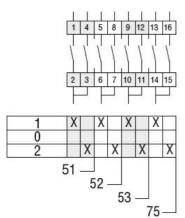
Dimensions





Series	L			
	1	2	3.	8
GX16	54	62.5	71	113.4
GX20	54	62.5	71	113.4

Wiring diagrams



Certifications and compliance

Compliance

CSA C22.2 n° 14

IEC/EN/BS 60947-1

IEC/EN/BS 60947-3

IEC/EN/BS 60947-5-1

IEC/EN/BS 61058-1

UL60947-4-1

Certificates

cULus EAC

ETIM classification

ETIM 8.0

EC001029 -Selector switch, complete