

# ROTARY CAM SWITCH GX SERIES, DAHLANDER MOTOR CONTROL SWITCH 0-1-2, 40A, FOR FRONT MOUNTING WITH BLACK HANDLE, FRONT PLATE 65X65MM

Product designation				Rotary cam
Product type designation	on			switches GX40
General characteristics				GA40
Switching diagram				19 - Dahlander motor control switch 0-1-2
N° of elements				4
Mounting form				U - Front mounting with black handle
Contact characteristics				
Rated insulation voltag	e Ui			
		IEC/EN	V	690
		UL/CSA	V	600
Rated impulse withstar	nd voltage Uimp		kV	6
Conventional free air th	ermal current Ith			
		IEC/EN	Α	40
		UL/CSA	Α	40
Rated operational volta	nge		V	440
Rated operational impu	ulse voltage		kV	4
Maximum fuse size for	short-circuit protection In (gG)			
		10kA	Α	40
		15kA	Α	35
		25kA	Α	35
Rated short time curre	nt Icw			
		1s	Α	1000
Conductivity				10/5 mA/V
Operational current le	IEC/EN			
	AC1/AC21A			
			Α	40
	AC15			
		110V	Α	25
		220/230V	Α	22
		380/400V	Α	12
		660/690V	Α	2
Rated operational pow	er in AC			
	Three-phase AC-3			
		220/230V	kW	7.5
		380/440V	kW	15
		500/690V	kW	15
	Single-phase AC-3			_
		110V	kW	2.2
		220/230V	kW	4.4
		380/440V	kW	7
	Three-phase AC23A			
		220/230V	kW	9
		380/440V	kW	18.5
		500/690V	kW	15
	Single-phase AC23A			
		110V	kW	3
		220/230V	kW	5.2
		380/440V	kW	7.5



# ROTARY CAM SWITCH GX SERIES, DAHLANDER MOTOR CONTROL SWITCH 0-1-2, 40A, FOR FRONT MOUNTING WITH BLACK HANDLE, FRONT PLATE 65X65MM

Rated operational cu				
tatou oporational ou				
	DC21A	40) (		40
		48V	Α	40
		60V	Α	40
		110V	Α	6
		220V	Α	0.8
		440V	Α	0.25
	DC23A (poles in series)			
		24V	Α	40 (1)
		48V	Α	40 (1)
		60V	Α	40 (3)
		110V	Α	40 (3)
		220V	Α	12 (4)
	DC13			
		24V	Α	40
		48V	Α	32
		60V	A	16
		110V	A	3
		220V	A	0.5
		440V	A	0.15
Power dissipation		440 V	W	1.6
Mechanical features			VV	1.0
Terminals screw				M4
	tamainala many		Nima	
Tightening torque for	terminais max		Nm	1.2
Conductor size				
	AWG - Rigid cable			
		min	AWG	16
		Max	AWG	8
	AWG - Flexible cable			
		min	AWG	16
		Max	AWG	10
	Conductor size (IEC) - Flexible cable			
		min	mm²	1.5
		Max	mm²	6
	Conductor size (IEC) - Rigid cable			
		min	mm²	1.5
		Max	mm²	10
Mechanical life		IVICA	cycles	1X10 <sup>6</sup>
VICOLIAL HOAL HIT			oy oles	17.10
II technical data				
	ct-on-line control			
JL technical data Motor power for dired				
	ct-on-line control for three-phase motor	4207	UП	Б
		120V	HP	5
		240V	HP	10
		240V 480V	HP HP	10 15
	for three-phase motor	240V	HP	10
		240V 480V 600V	HP HP HP	10 15 15
	for three-phase motor	240V 480V 600V	HP HP HP	10 15 15 2
Motor power for direc	for three-phase motor	240V 480V 600V	HP HP HP	10 15 15
Motor power for direc	for three-phase motor	240V 480V 600V	HP HP HP	10 15 15 2
	for three-phase motor	240V 480V 600V	HP HP HP	10 15 15 2
Motor power for direct	for three-phase motor	240V 480V 600V	HP HP HP	10 15 15 2
Motor power for direct	for three-phase motor  for single-phase motor	240V 480V 600V	HP HP HP	10 15 15 2 5
Motor power for direct	for three-phase motor  for single-phase motor	240V 480V 600V 120V 240V	HP HP HP HP	10 15 15 2



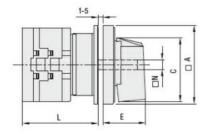
**ENERGY AND AUTOMATION** 

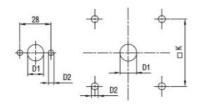
## ROTARY CAM SWITCH GX SERIES, DAHLANDER MOTOR CONTROL SWITCH 0-1-2, 40A, FOR FRONT MOUNTING WITH BLACK HANDLE, FRONT PLATE 65X65MM

min °C -40 max °C +70

Resistance & Protection	
Frontal IP degree	IP65
Terminals IP degree	IP20

## Dimensions

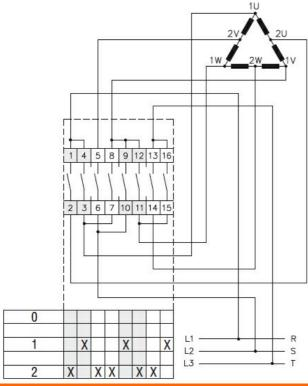




Drillings for 4 screws fixing (4V version).

Carias	Dimensions					L Number of elements													
Series	□A	C	ØD1	ØD2	Е	□K	□N	1	2	3	4	5	6	7	8	9	10	11	12
GX16	48	39.5	12	5	26.5	36	6	43	51.5	60	68.5	77	85.5	94	102.5	111	119.5	128	136.5
GX20	48	39.5	12	5	26.5	36	6	43	51.5	60	68.5	77	85.5	94	102.5	111	119.5	128	136.5
GX32	65	53	14	5	34.5	48	7	51	63	75	85	99	111	123	135	147	159	171	183
GX40	65	53	14	5	34.5	48	7	51	63	75	85	99	111	123	135	147	159	171	183

### Wiring diagrams



### Certifications and compliance

### Compliance

CSA C22.2 n° 14

IEC/EN/BS 60947-1

IEC/EN/BS 60947-3

IEC/EN/BS 60947-5-1

IEC/EN/BS 61058-1

UL60947-4-1

#### Certificates



#### GX4019L

ROTARY CAM SWITCH GX SERIES, DAHLANDER MOTOR CONTROL SWITCH 0-1-2, 40A, FOR FRONT MOUNTING WITH BLACK HANDLE, FRONT PLATE 65X65MM

cULus
EAC

ETIM classification

ETIM 8.0

EC001029 -Selector switch, complete