



# PBS2-RB1K0SG1SSDLMA0Z

PBS plus

**PRESSURE SWITCH** 





### Ordering information

Туре	Part no.
PBS2-RB1K0SG1SSDLMA0Z	6072947

Other models and accessories -> www.sick.com/PBS\_plus

Illustration may differ



#### Detailed technical data

#### **Features**

Medium	Liquid, gaseous
Pressure type	Gauge pressure
Pressure unit	bar
Measuring range	0 bar 1,000 bar 0 psi 14,504 psi
Process temperature	-20 °C +85 °C
Maximum ohmic load R <sub>A</sub>	4 mA 20 mA ( $R_A \le 0.5 \text{ kOhm}$ ) 0 V 10 V, 3-wire ( $R_A > 10 \text{ kOhm}$ )
Zero point adjustment	Max. + 3 % of span
Output signal	IO-Link/PNP/NPN + PNP/NPN
Rotatable housing	Display against housing with electrical connection: 330 ° Housing against process connection: 320 °
Display	14-Segment LED, red, 4-digit, character height 9 mm, can be rotated electronically by $180^\circ$ Update: 1,000, 500, 200, 100 ms (adjustable)

### Mechanics/electronics

Process connection	G ¼ A according to DIN 3852-E
Wetted parts	Pressure connection: stainless steel 316L Pressure sensor: stainless steel 316L (for measurement ranges from 0 bar 10 bar rel stainless steel 13-8 PH)
Internal transmission fluid	Silicone oil (only with pressure ranges < 0 bar 10 bar and $\leq$ 0 bar abs 25 bar abs)
Pressure port	3.5 mm Standard
Housing material	Lower body: stainless steel 304, Plastic head: PC + ABS, Buttons: TPE-E, Display window: PC

<sup>1)</sup> Enclosure rating IP per IEC 60529. The enclosure rating classes specified only apply when connected with female connectors that provide the corresponding enclosure rating.

Connection type       M12 round connector x 1, 4-pin         Supply voltage       15 V DC 35 V DC         Power consumption       45 mA (for configurations without analog output signal) 70 mA (for configurations with analog output signal)         Total current consumption       Max. 600 mA (including switching current)         Electrical safety       Protection class: III Overvoltage protection: 40 V DC Short-circuit protection: QA, Q1, Q2 towards M Reverse polarity protection: L⁺ to M         Isolation voltage       500 V DC         CE-conformity       EMC Directive: 2014/30 / EU (EN 61326-1:2013; EN 61326-2-3:2013), Pressure equipment directive: 2014/68 / EU, Hazardous materials (RoHS): 2011/65 / EU (EN 50581:2012)         Weight sensor       Approx. 220 g         Seal       NBR seal installed, FPM/FKM seal included         Enclosure rating       IP67 ¹) IP67 ¹) IP67 ¹)         Protection class III       ✓         MTTF       104 years		
Power consumption  45 mA (for configurations without analog output signal) 70 mA (for configurations with analog output signal)  Total current consumption  Max. 600 mA (including switching current)  Protection class: III Overvoltage protection: 40 ∨ DC Short-circuit protection: Q <sub>A</sub> , Q <sub>1</sub> , Q <sub>2</sub> towards M Reverse polarity protection: L <sup>+</sup> to M  Isolation voltage  500 ∨ DC  CE-conformity  EMC Directive: 2014/30 / EU (EN 61326-1:2013; EN 61326-2-3:2013), Pressure equipment directive: 2014/68 / EU, Hazardous materials (RoHS): 2011/65 / EU (EN 50581:2012)  Weight sensor  Approx. 220 g  NBR seal installed, FPM/FKM seal included  Enclosure rating  IP67 ¹) IP67 ¹) IP67 ¹) IP67 ¹)	Connection type	M12 round connector x 1, 4-pin
Total current consumption  Max. 600 mA (including switching current)  Protection class: III  Overvoltage protection: 40 V DC Short-circuit protection: Q <sub>A</sub> , Q <sub>1</sub> , Q <sub>2</sub> towards M Reverse polarity protection: L <sup>+</sup> to M  Isolation voltage  EMC Directive: 2014/30 / EU (EN 61326-1:2013; EN 61326-2-3:2013), Pressure equipment directive: 2014/68 / EU, Hazardous materials (RoHS): 2011/65 / EU (EN 50581:2012)  Weight sensor  Approx. 220 g  NBR seal installed, FPM/FKM seal included  Enclosure rating  IP67 1) IP67 1) Protection class III   J	Supply voltage	15 V DC 35 V DC
Electrical safety  Protection class: III  Overvoltage protection: 40 V DC  Short-circuit protection: Q <sub>A</sub> , Q <sub>1</sub> , Q <sub>2</sub> towards M  Reverse polarity protection: L <sup>+</sup> to M  Isolation voltage  500 V DC  EMC Directive: 2014/30 / EU (EN 61326-1:2013; EN 61326-2-3:2013), Pressure equipment directive: 2014/68 / EU, Hazardous materials (RoHS): 2011/65 / EU (EN 50581:2012)  Weight sensor  Approx. 220 g  Seal  NBR seal installed, FPM/FKM seal included  Enclosure rating  IP67 ¹)  IP67 ¹)  Protection class III  ✓	Power consumption	, , , , , , , , , , , , , , , , , , , ,
Overvoltage protection: 40 V DC Short-circuit protection: Q <sub>A</sub> , Q <sub>1</sub> , Q <sub>2</sub> towards M Reverse polarity protection: L <sup>+</sup> to M  Isolation voltage  500 V DC  CE-conformity  EMC Directive: 2014/30 / EU (EN 61326-1:2013; EN 61326-2-3:2013), Pressure equipment directive: 2014/68 / EU, Hazardous materials (RoHS): 2011/65 / EU (EN 50581:2012)  Weight sensor  Approx. 220 g  NBR seal installed, FPM/FKM seal included  Enclosure rating  IP67 1) IP67 1)  Protection class III	Total current consumption	Max. 600 mA (including switching current)
CE-conformity  EMC Directive: 2014/30 / EU (EN 61326-1:2013; EN 61326-2-3:2013), Pressure equipment directive: 2014/68 / EU, Hazardous materials (RoHS): 2011/65 / EU (EN 50581:2012)  Weight sensor  Approx. 220 g  NBR seal installed, FPM/FKM seal included  Enclosure rating  IP67 ¹)  IP67 ¹)  Protection class III  ✓	Electrical safety	Overvoltage protection: 40 V DC Short-circuit protection: Q <sub>A</sub> , Q <sub>1</sub> , Q <sub>2</sub> towards M
directive: 2014/68 / EU, Hazardous materials (RoHS): 2011/65 / EU (EN 50581:2012)  Weight sensor  Approx. 220 g  NBR seal installed, FPM/FKM seal included  Enclosure rating  IP67 ¹)  IP67 ¹)  IP67 ¹)  Protection class III  ✓	Isolation voltage	500 V DC
Seal  NBR seal installed, FPM/FKM seal included  Enclosure rating  IP67 ¹)  IP67 ¹)  Protection class III  ✓	<b>CE-conformity</b>	
Enclosure rating  IP67 ¹)  IP67 ¹)  Protection class III  ✓	Weight sensor	Approx. 220 g
Protection class III   Protection class III	Seal	NBR seal installed, FPM/FKM seal included
	Enclosure rating	
MTTF 104 years	Protection class III	✓
	MTTF	104 years

<sup>&</sup>lt;sup>1)</sup> Enclosure rating IP per IEC 60529. The enclosure rating classes specified only apply when connected with female connectors that provide the corresponding enclosure rating.

#### Performance

Non-linearity	$\leq$ $\pm$ 0.25 %, of span (Best Fit Straight Line, BFSL) according to IEC 61298-2
Accuracy	$\leq$ ± 0.5 % of the span
Setting accuracy of switching outputs	≤ ± 0.5 % of span
Response time	≤ 5 ms
Long-term drift/one-year stability	$\leq$ $\pm$ 0.1 % of the span according to IEC 61298-2 $\leq$ 0.2 % of the span According to IEC 61298-2 for measuring range $\leq$ 0.6 bar or flush-mounted membrane (0 psi 10 psi)
Temperature coefficient in rated temperature range	Average TC of the zero point: $\leq \pm 0.16\%$ of the span / 10 K Average TC of the span $\leq \pm 0.16\%$ of the span / 10 K
Rated temperature range	0 °C +80 °C
Service life	Minimum 100 Mio. load cycles

### Ambient data

Ambient temperature	-20 °C +80 °C
Storage temperature	-20 °C +70 °C
Relative humidity	≤ 75 %
Shock load	50 g, 6 ms according to IEC 60068-2-27 (mechanical shock)
Vibration load	20 g, 10 Hz 2,000 Hz (IEC 60068-2-6, at resonance)

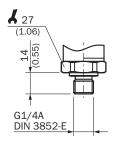
### Classifications

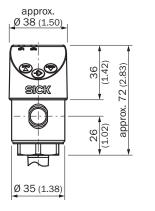
eCl@ss 5.0	27200620
eCl@ss 5.1.4	27200620
eCl@ss 6.0	27200620
eCl@ss 6.2	27200620
eCl@ss 7.0	27200620

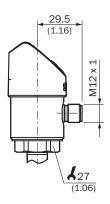
eCl@ss 8.0	27200620
eCl@ss 8.1	27200620
eCl@ss 9.0	27200620
eCl@ss 10.0	27200620
eCl@ss 11.0	27200620
eCl@ss 12.0	27200620
ETIM 5.0	EC000243
ETIM 6.0	EC000243
ETIM 7.0	EC000243
ETIM 8.0	EC000243
UNSPSC 16.0901	41112409

### Dimensional drawing (Dimensions in mm (inch))

G 1/4 A DIN 3852-E







#### Connection type

M12 x 1, 4-pin 2 switch

2 switching outputs/ 1 switching output + 1 analog output



 $L^{+} = 1$ , M = 3,  $Q_{1} = 4$ ,  $Q_{2} = 2$  $C/Q_{1} = 4$ ,  $Q_{A} = 2$  M12 x 1, 5-pin 2 switching outputs + 1 analog output



 $L^{+} = 1$ , M = 3,  $Q_{1} = 4$ ,  $Q_{2} = 2$ ,  $Q_{A} = 5$  $C/Q_{1} = 4$ 

## SICK AT A GLANCE

SICK is one of the leading manufacturers of intelligent sensors and sensor solutions for industrial applications. A unique range of products and services creates the perfect basis for controlling processes securely and efficiently, protecting individuals from accidents and preventing damage to the environment.

We have extensive experience in a wide range of industries and understand their processes and requirements. With intelligent sensors, we can deliver exactly what our customers need. In application centers in Europe, Asia and North America, system solutions are tested and optimized in accordance with customer specifications. All this makes us a reliable supplier and development partner.

Comprehensive services complete our offering: SICK LifeTime Services provide support throughout the machine life cycle and ensure safety and productivity.

For us, that is "Sensor Intelligence."

# **WORLDWIDE PRESENCE:**

Contacts and other locations -www.sick.com

