

ENCLOSED ROTARY CAM SWITCH 7GN SERIES, ON-OFF SWITCH 1 POLE 25A IN PLASTIC ENCLOSURE 90X90MM WITH RED/YELLOW HANDLE

| Product designation | | | Enclosed rotary |
|---|----------|----|--|
| Product type designation | | | cam switch 7GN25 |
| General characteristics | | | 7 01120 |
| Switching diagram | | | 05 - ON/OFF switch 1 pole |
| N° of elements | | | 1 |
| Mounting form | | | P25 - Plastic enclosure with red/yellow handle |
| Contact characteristics | | | . car y chie ii ricaniane |
| Rated insulation voltage Ui | | | |
| | IEC/EN | V | 690 |
| Data Para Jan States Lakes Pro- | UL/CSA | V | 600 |
| Rated impulse withstand voltage Uimp Conventional free air thermal current Ith | | kV | 6 |
| Conventional free all thermal current till | IEC/EN | Α | 25 |
| | UL/CSA | A | 30 |
| Rated operational voltage | <u> </u> | | 480 |
| Rated operational impulse voltage | | kV | 4 |
| Maximum fuse size for short-circuit protection In (gG) | | | |
| , | 10kA | Α | 25 |
| | 15kA | Α | 25 |
| | 25kA | Α | 25 |
| Rated short time current lcw | | | |
| | 1s | Α | 400 |
| Conductivity | | | 10/5 mA/V |
| Operational current le IEC/EN | | | |
| AC1/AC21A | | Α | 25 |
| AC15 | | | 23 |
| AOTO | 110V | Α | 16 |
| | 220/230V | Α | 12 |
| | 380/400V | Α | 8 |
| | 660/690V | Α | 2 |
| Rated operational power in AC | | | |
| Three-phase AC-3 | | | |
| | 220/230V | kW | 5.5 |
| | 380/440V | kW | 7.5 |
| Cingle phase AC 2 | 500/690V | kW | 7.5 |
| Single-phase AC-3 | 110V | kW | 1.5 |
| | 220/230V | kW | 3 |
| | 380/440V | kW | 5.5 |
| Three-phase AC23A | 230/1101 | | |
| , - | 220/230V | kW | 6.5 |
| | 380/440V | kW | 11 |
| | 500/690V | kW | 11 |
| Single-phase AC23A | | | |
| | 110V | kW | 1.5 |
| | 220/230V | kW | 3.7 |
| Rated operational current in DC | 380/440V | kW | 5.5 |



ENCLOSED ROTARY CAM SWITCH 7GN SERIES, ON-OFF SWITCH 1 POLE 25A IN PLASTIC ENCLOSURE 90X90MM WITH RED/YELLOW HANDLE

| | DC21A | 4014 | _ | - |
|--------------------------|---|------|--------|-------------------|
| | | 48V | A | 25 |
| | | 60V | A | 25 |
| | | 110V | A | 4 |
| | DC22A (polos in series) | 220V | Α | 0.7 |
| | DC23A (poles in series) | 24V | ۸ | OF (1) |
| | | 48V | A A | 25 (1) 25 (2) |
| | | 60V | A | 25 (2) 25 (3) |
| | | 110V | A | 12 (3) |
| | | 220V | A | 10 (4) |
| | DC13 | | | |
| | 20.0 | 24V | Α | 25 |
| | | 48V | Α | 20 |
| | | 60V | Α | 16 |
| | | 110V | Α | 1.5 |
| | | 220V | Α | 0.4 |
| Power dissipation | | | W | 1.1 |
| Mechanical features | | | | |
| Terminals screw | | | | M3.5 |
| Tightening torque for te | rminals max | | Nm | 0.8 |
| Conductor size | | | | _ |
| | AWG - Rigid cable | | | |
| | | min | AWG | 20 |
| | | Max | AWG | 10 |
| | AWG - Flexible cable | | | |
| | | min | AWG | 20 |
| | | Max | AWG | 12 |
| | Conductor size (IEC) - Flexible cable | | | |
| | | min | mm² | 0.5 |
| | | Max | mm² | 4 |
| | Conductor size (IEC) - Rigid cable | | 2 | 0.5 |
| | | min | mm² | 0.5 |
| Maril and all Pro- | | Max | mm² | 5.406 |
| Mechanical life | | | cycles | 5x10 ⁶ |
| UL technical data | on line control | | | |
| Motor power for direct- | | | | |
| | for three-phase motor | 120V | HP | 3 |
| | | 240V | HP | 5 |
| | | 480V | HP | 10 |
| | | 600V | HP | 15 |
| | for single-phase motor | 2001 | *** | . • |
| | | 120V | HP | 1.5 |
| | | 240V | HP | 3 |
| Ambient conditions | | | | |
| Temperature | | | | |
| - | Operating temperature | | | |
| | | min | °C | -25 |
| | | max | °C | +55 |
| | Storage temperature | | | |
| | | min | °C | -40 |
| | | max | °C | +70 |
| Resistance & Protectio | n e e e e e e e e e e e e e e e e e e e | | | |



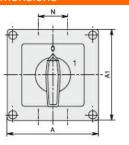
ENERGY AND AUTOMATION

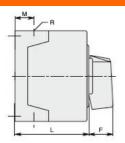
ENCLOSED ROTARY CAM SWITCH 7GN SERIES, ON-OFF SWITCH 1 POLE 25A IN PLASTIC ENCLOSURE 90X90MM WITH RED/YELLOW HANDLE

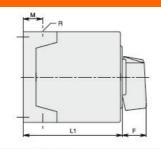
Frontal IP degree IP65

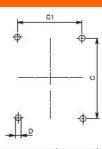
Terminals IP degree IP00

Dimensions



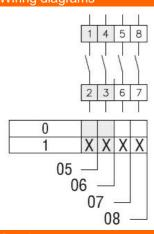






| Series | Enclosure size | Number o | f elements | Dimensions | | | | | | | | Cable | Protection | | |
|--------|-------------------|----------|------------|------------|-------|------|------|-----|----|--------|-------|-----------|------------|----------|--------|
| | | L | L1 | Α | A1 | С | C1 | D | F | M | N | L | L1 | entry | degree |
| 7GN12 | 75x75 | 1-2 | 3 - 4 | | | | | | | | | | | | |
| 7GN20 |] | 1 - 2 | 3 - 4 | 75 | 75 | 50 | 64 | 4.5 | 19 | 14 | 28 | 57.5 | 79.8 | 4xPG13.5 | IP65 |
| 7GN25 | | 1 | 2-3 | | | | | | | | | | | | |
| 7GN12 | 90x90 | 1-3 | 4 - 6 | | | | | | | | | | | | |
| 7GN20 |] | 1-3 | 4 - 6 | 0.000 | 14000 | | 2000 | | | 200000 | 0.000 | 1-3770-20 | | | |
| 7GN25 | | 1-2 | 3 - 4 | 90 | 90 | 79 | 63 | 4.5 | 25 | 19 | 30 | 71.3 | 98.3 | 4xPG16 | IP65 |
| 7GN32 | | 1-2 | 3 - 4 | | | | | | | | | | | | |
| 7GN40 | | 1 | 2-3 | | | | | | | | | | | | |
| 7GN12 | 110x110 | 1 - 4 | 5 - 8 | | | | | | | | | | | | 270 |
| 7GN20 | | 1 - 4 | 5 - 8 | | | | | | | | | | | | |
| 7GN25 | | 1-3 | 4 - 5 | 110 | 110 | 98.4 | 83 | 4.5 | 32 | 21 | 39.5 | 85.5 | 119.5 | 4xPG21 | IP65 |
| 7GN32 | | 1-3 | 4 - 5 | 110 | 110 | 30.4 | 00 | 4.5 | 32 | 21 | 39.3 | 00.0 | 119.5 | 47.021 | 11.02 |
| 7GN40 | | 1 - 2 | 3 - 5 | | | | | | | | | | | | |
| 7GN63 | | 1-2 | 3 - 4 | | | | | | | | | | | | |
| 7GN32 | 125x175 | 1 - 3 | 4 - 5 | | | | | | | | | | | | 630 |
| 7GN40 | | 1 - 2 | 3 - 4 | 125 | 175 | 146 | 112 | 5.5 | 32 | 21 | 68 | 84.3 | 118.3 | 4xPG21 | IP65 |
| 7GN63 | | 1 - 2 | 3 - 4 | 123 | 175 | 140 | 112 | 0.0 | 32 | 21 | 00 | 04.3 | 110.3 | 2xPG11 | 11.02 |
| 7GN125 | | 1 | 2 | | | | | | | | | | | | |
| 7GN32 | 180x254 | 1 - 5 | 6-8 | | | | | | | | | | | | |
| 7GN40 | | 1 - 4 | 5 - 7 | 180 | 254 | 120 | 190 | 5.5 | 32 | 35 | 76 | 121 | 175 | 4xPG29 | IP65 |
| 7GN63 | | 1 - 3 | 4 - 6 | 100 | 234 | 120 | 130 | 0.0 | 32 | 33 | 70 | 121 | 1/3 | 2xPG11 | 11.00 |
| 7GN125 | | 1-2 | 3 - 4 | | | | | | | | | | | | |

Wiring diagrams



Certifications and compliance

Compliance

IEC/EN/BS 60947-1

IEC/EN/BS 60947-3

IEC/EN/BS 60947-5-1

Certificates

EAC

ETIM classification

ETIM 8.0

EC001029 -Selector switch, complete