1SNK508418R0000 - ACTIVE

ENTRELEC | ENTRELEC SNK

TE Internal #: 1SNK508418R0000 Modular Terminal Blocks, Fuse, Screw Clamp Terminal Block, Gray & Dark Gray, Product Spacing .315 in [8 mm], 2 Position, DIN Rail, ENTRELEC SNK

View on TE.com >

Connectors > Terminal Blocks & Strips > Modular Terminal Blocks



Block Function: Fuse

Modular Terminal Block Product Type: Screw Clamp Terminal Block

Rated Cross Section: 10 mm²

Primary Product Color: Gray & Dark Gray

Features

Product Type Features



Modular Terminal Block Product Type	Screw Clamp Terminal Block
Configuration Features	
Gauge Type	A5-B5
Number of Levels	1
Number of Circuits	1
Block Function	Fuse
Number of Positions	2
Electrical Characteristics	
Impulse Withstanding Voltage Rating (IEC)	6000 V
Current Rating (CSA)	22 A
Voltage Rating (IEC)	630 V
Operating Voltage Rating (UL & CSA) (Max) - Main Circuit	600 V
Voltage Rating (CSA)	600 V
Dielectric Test Voltage	2000 V
Current Rating (UL)	22 A

C For support call+1 800 522 6752

02/09/2023 08:46AM | Page 1

Modular Terminal Blocks, Fuse, Screw Clamp Terminal Block, Gray & Dark Gray, Product Spacing .315 in [8 mm], 2 Position, DIN Rail, ENTRELEC SNK



Current Rating (IEC)	10 A	
Body Features		
Product Weight	28.5 g[1.122 oz]	
Primary Product Color	Gray & Dark Gray	
Mechanical Attachment		
DIN Rail Mounting Type	TH35-15, TH35-7.5	
Connector Mounting Type	DIN Rail	
Housing Features		
Housing Material	Polyamide	
Dimensions		
Main Circuit Capacity - Twin Ferrule per Screw Clamp	20 – 12 AWG	
Main Circuit Capacity - 1 Flexible Conductor per Screw Clamp	24 – 6 AWG	
Main Circuit Capacity - 1 Insulated Ferrule per Screw Clamp	24 – 10 AWG	
Main Circuit Capacity - 1 Non-Insulated Ferrule per Screw Clamp	.5 – 10 mm²	
Main Circuit Capacity - 2 Flexible Conductors per Screw Clamp	.5 – 4 mm²	
Main Circuit Capacity - 1 Rigid Stranded Conductor per Screw Clamp	24 – 6 AWG	
Wire Stripping Length	13 mm[.512 in]	
Main Circuit Capacity - 2 Rigid Stranded Conductors per Screw Clamp	.5 – 4 mm²	
Tool Size	4 mm[.157 in]	
Product Depth	76.3 mm	
Product Length	76.3 mm[3 in]	
Product Height	74.3 mm	
Rated Cross Section	10 mm²	
Product Spacing	8 mm[.315 in]	
Usage Conditions		
Storage Temperature Range	-55 – 110 °C[-67 – 230 °F]	
Installation Temperature Range	-5-40 °C[23-104 °F]	
Operating Temperature Range	-55 – 110 °C[-67 – 230 °F]	
Industry Standards		
IP Rating	IP20	
UL Flammability Rating	UL 94V-0	

C For support call+1 800 522 6752

Modular Terminal Blocks, Fuse, Screw Clamp Terminal Block, Gray & Dark Gray, Product Spacing .315 in [8 mm], 2 Position, DIN Rail, ENTRELEC SNK



Product Compliance

For compliance documentation, visit the product page on TE.com>

EU RoHS Directive 2011/65/EU	Compliant
EU ELV Directive 2000/53/EC	Compliant
China RoHS 2 Directive MIIT Order No 32, 2016	No Restricted Materials Above Threshold
EU REACH Regulation (EC) No. 1907/2006	Current ECHA Candidate List: JUNE 2022 (224) Candidate List Declared Against: JUNE 2022 (224) Does not contain REACH SVHC
Halogen Content	Low Halogen - Br, Cl, F, I < 900 ppm per homogenous material. Also BFR/CFR/PVC Free
Solder Process Canability	Not reviewed for solder process capability

Solder Process Capability

Not reviewed for solder process capability

Product Compliance Disclaimer

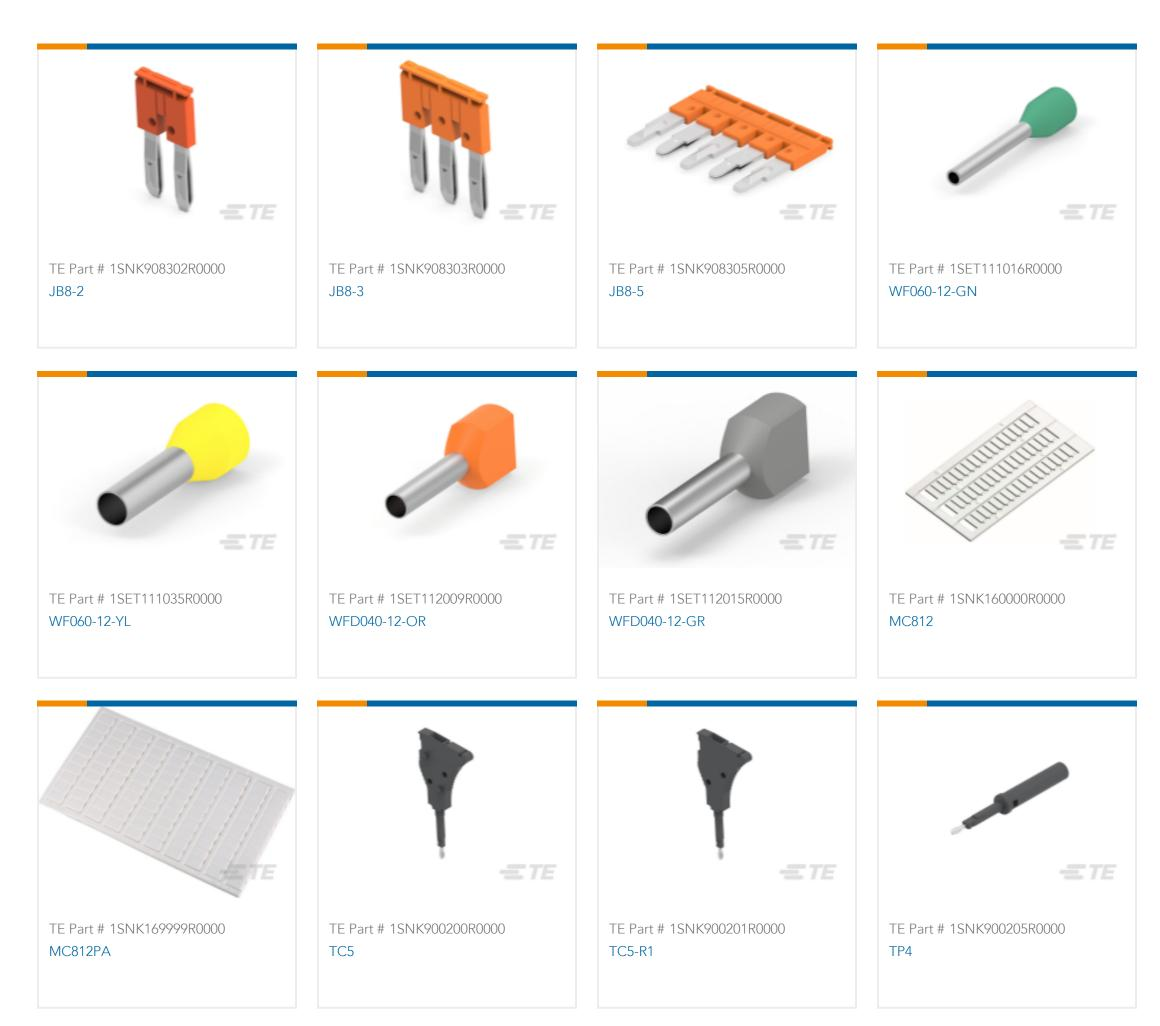
This information is provided based on reasonable inquiry of our suppliers and represents our current actual knowledge based on the information they provided. This information is subject to change. The part numbers that TE has identified as EU RoHS compliant have a maximum concentration of 0.1% by weight in homogenous materials for lead, hexavalent chromium, mercury, PBB, PBDE, DBP, BBP, DEHP, DIBP, and 0.01% for cadmium, or qualify for an exemption to these limits as defined in the Annexes of Directive 2011/65/EU (RoHS2). Finished electrical and electronic equipment products will be CE marked as required by Directive 2011/65/EU. Components may not be CE marked. Additionally, the part numbers that TE has identified as EU ELV compliant have a maximum concentration of 0.1% by weight in homogenous materials for lead, hexavalent chromium, and mercury, and 0.01% for cadmium, or qualify for an exemption to these limits as defined in the Annexes of Directive 2000/53/EC (ELV). Regarding the REACH Regulation, the information TE provides on SVHC in articles for this part number is based on the latest European Chemicals Agency (ECHA) 'Guidance on requirements for substances in articles' posted at this URL: https://echa.europa.eu/guidance-documents/guidance-on-reach

Compatible Parts



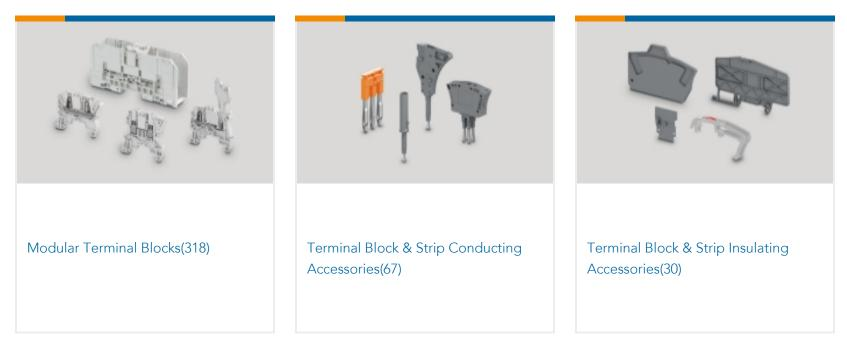
Modular Terminal Blocks, Fuse, Screw Clamp Terminal Block, Gray & Dark Gray, Product Spacing .315 in [8 mm], 2 Position, DIN Rail, ENTRELEC SNK







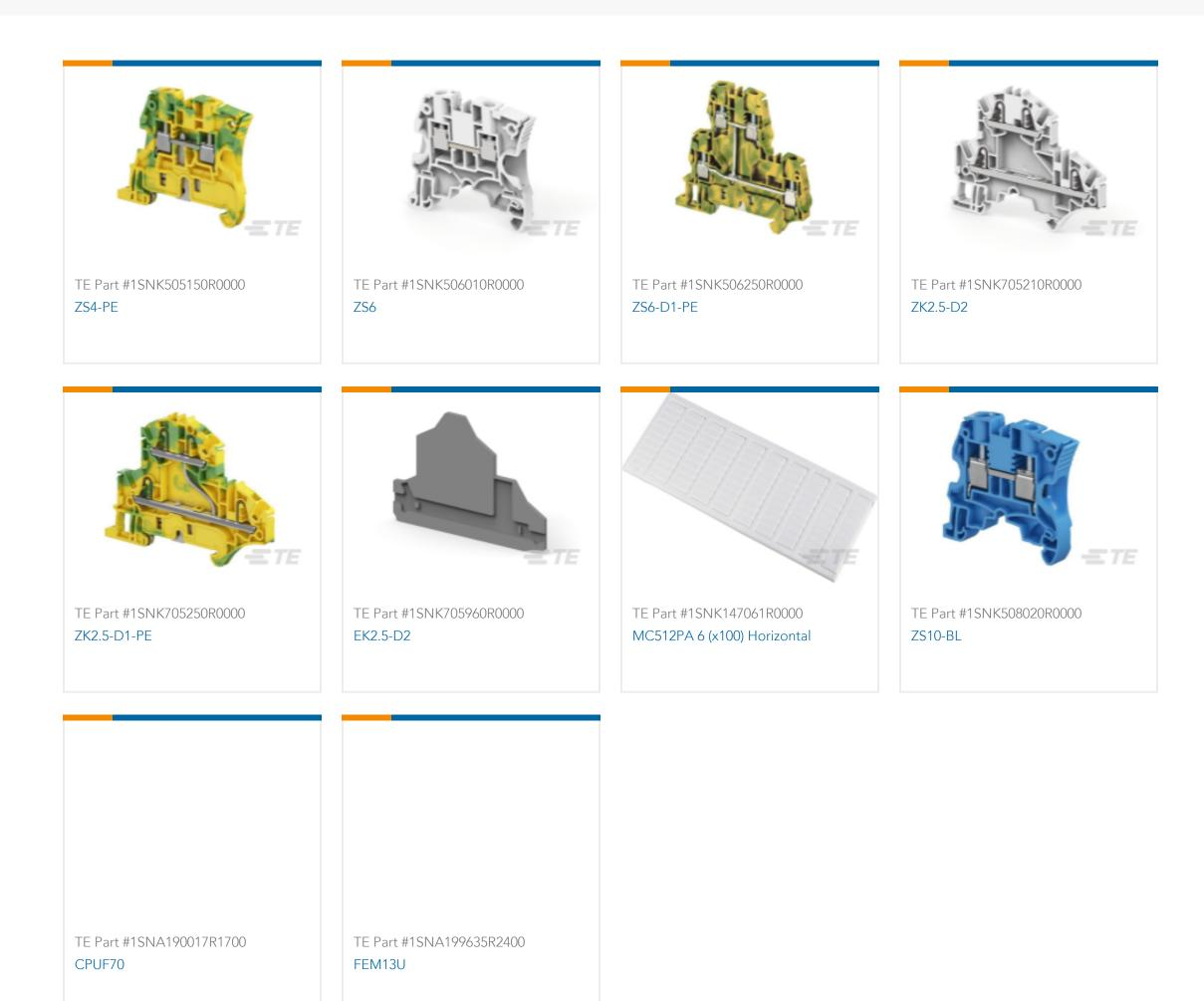
Also in the Series | ENTRELEC SNK



Customers Also Bought

Modular Terminal Blocks, Fuse, Screw Clamp Terminal Block, Gray & Dark Gray, Product Spacing .315 in [8 mm], 2 Position, DIN Rail, ENTRELEC SNK





Documents

CAD Files

3D PDF

3D

Customer View Model ENG_CVM_CVM_1SNK508418R0000_A.2d_dxf.zip English Customer View Model

ENG_CVM_CVM_1SNK508418R0000_A.3d_igs.zip

English

Customer View Model

ENG_CVM_CVM_1SNK508418R0000_A.3d_stp.zip

English

By downloading the CAD file I accept and agree to the **Terms and Conditions** of use.

Datasheets & Catalog Pages ENTRELEC Terminal Block - Master Catalog

English

ZS10-SF

English

C For support call+1 800 522 6752

Modular Terminal Blocks, Fuse, Screw Clamp Terminal Block, Gray & Dark Gray, Product Spacing .315 in [8 mm], 2 Position, DIN Rail, ENTRELEC SNK



SNK SERIES TERMINAL BLOCKS

English

ENTRELEC Terminal Blocks Catalogue (RUS)