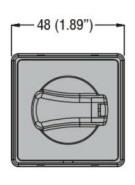
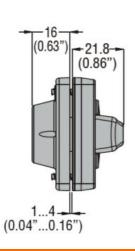


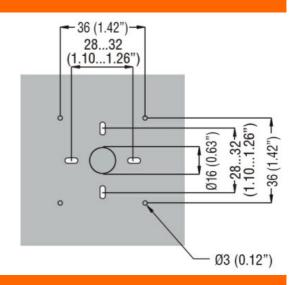
DOOR-COUPLING HANDLE, PADLOCKABLE. BLACK, ROTATING, FOR GA016A...GA063SA, GA040D, GA016C...GA040C AND GD.... SCREW FIXING. LOWERED SELECTOR. 5MM/0.2".



Dimensions







Certifications and compliance

Compliance

CSA C22.2

IEC/EN 60947-1

IEC/EN 60947-3

UL508

UL98

Certifications

cULus

EAC

ETIM classification

ETIM 8.0

EC000230 -Door coupling handle for switchgear