

7GN20860 ROTARY CAM SWITCH 7GN SERIES, MULTI-STEP 1-2-3, 2 POLES 20A, FOR REAR MOUNTING WITH BLACK HANDLE, FRONT PLATE 48X48MM

Product designation			^a Rotary cam
-			switches
Product type designation General characteristics			7GN20
			86 - Multi-step 1-
Switching diagram			2-3 2 poles
N° of elements			3
			O - Rear
Mounting form			mounting with
Contact characteristics			black handle
Rated insulation voltage Ui			
	IEC/EN	V	690
	UL/CSA	V	600
Rated impulse withstand voltage Uimp	01,00,1	kV	6
Conventional free air thermal current Ith			
	IEC/EN	А	20
	UL/CSA	А	20
Rated operational voltage		V	480
Rated operational impulse voltage		kV	4
Maximum fuse size for short-circuit protection In (gG)			
	10kA	А	20
	15kA	А	16
	25kA	Α	16
Rated short time current Icw			
	1s	Α	250
Conductivity			10/5 mA/V
Operational current le IEC/EN			
AC1/AC21A			
1015		A	20
AC15	4401/	•	10
	110V	A	10
	220/230V 380/400V	A A	8 6
	660/690V	A	1.5
Rated operational power in AC	000/030 V	Λ	1.0
Three-phase AC-3			
	220/230V	kW	3
	380/440V	kW	5.5
	500/690V	kW	5.5
Single-phase AC-3			
	110V	kW	0.8
	220/230V	kW	2.2
	380/440V	kW	3
Three-phase AC23A			
	220/230V	kW	5
	380/440V	kW	7.5
	500/690V	kW	7.5
Single-phase AC23A			
	110V	kW	0.8
	220/230V	kW	2.5
Rated operational current in DC	380/440V	kW	3.7

Rated operational current in DC

7GN2086O



7GN2086O ROTARY CAM SWITCH 7GN SERIES, MULTI-STEP 1-2-3, 2 POLES 20A, FOR REAR MOUNTING WITH BLACK HANDLE, FRONT PLATE 48X48MM


	DC21A			
		48V	A	20
		60V	A	20
		110V	A	4
		220V	A	0.6
		440V	A	0.25
	DC23A (poles in series)	2 1 1		
		24V	A	20 (1)
		48V	A	20 (2)
		60V	A	20 (3)
		110V	A	10 (3)
	2010	220V	A	8 (4)
	DC13	0 (1) (
		24V	A	20
		48V	A	16
		60V	A	12
		110V	A	1
		220V	A	0.4
<u> </u>		440V	A	0.15
Power dissipation			W	0.8
Mechanical features				
Terminals screw				M3
Tightening torque for te	erminals max		Nm	0.5
Conductor size				
	AWG - Rigid cable			
		min	AWG	20
		Max	AWG	12
	AWG - Flexible cable			
		min	AWG	20
		Max	AWG	14
	Conductor size (IEC) - Flexible cable			
		min	mm²	0.5
		Max	mm²	2.5
	Conductor size (IEC) - Rigid cable			
		min	mm²	0.5
		Max	mm²	2.5
Mechanical life			cycles	5x10 ⁶
UL technical data				
Motor power for direct-				
	for three-phase motor			
		120V	HP	1.5
		240V	HP	3
		480V	HP	7.5
		600V	HP	10
	for single-phase motor			
		120V	HP	0.75
		240V	HP	2
Ambient conditions				
Temperature				
	Operating temperature			
		min	°C	-25
		max	°C	+55
	Storage temperature			
		min	°C	-40

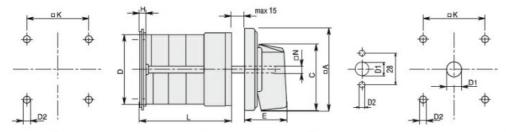
7GN2086O

The characteristics described in this document are subject to updates or modifications at any time. The descriptions, technical and functional information, illustrations and instructions in this brochure are purely illustrative, and are consequently not contractually binding



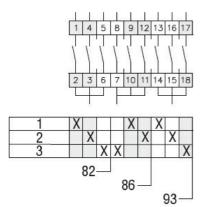
7GN2086O ROTARY CAM SWITCH 7GN SERIES, MULTI-STEP 1-2-3, 2 POLES 20A, FOR REAR MOUNTING WITH BLACK HANDLE, FRONT PLATE 48X48MM





Series	Dimensions						L Number of elements													
Series	□A	С	ØD	ØD2	Е	Н	۵K	۵N	1	2	3	4	5	6	7	8	9	10	11	12
7GN12	48	39.5	39	5	26.5	5	36	6	38.1	47.8	57.5	67.2	76.9	86.6	96.3	106	115.7	125.4	135.1	144.8
7GN20	48	39.5	39	5	26.5	5	36	6	38.1	47.8	57.5	67.2	76.9	86.6	96.3	106	115.7	125.4	135.1	144.8
7GN25	48	39.5	43	5	26.5	5	36	6	42.5	56.1	69.7	83.3	96.9	110.5	124.1	137.7	151.3	164.9	178.5	192.1
7GN32	65	53	58	5	34.5	5.5	48	7	48.5	63.6	78.7	93.8	108.9	124	139.1	154.2	169.3	184.4	199.5	214.6
7GN40	65	53	58	5	34.5	5.5	48	7	48.5	63.6	78.7	93.8	108.9	124	139.1	154.2	169.3	184.4	199.5	214.6
7GN63	65	53	62	6	34.5	7.5	68	7	53.3	71.4	89.5	107.6	125.7	143.8	161.9	180	198.1	216.2	234.3	252.4
7GN125	90	70.5	86	6	41.4	7.5	68	9	74.8	103.9	133	162.1	191.2	220.3	249.4	278.5	307.6	336.7	365.8	394.9

Wiring diagrams



Certifications and compliance

Compliance		
-	CSA C22.2 n° 14	
	IEC/EN/BS 60947-1	
	IEC/EN/BS 60947-3	
	IEC/EN/BS 60947-5-1	
	UL60947-4-1	
Certificates		
	cCSAus	
	EAC	
	UL	
ETIM classification		
ETIM 8.0		EC001029 - Selector switch, complete