





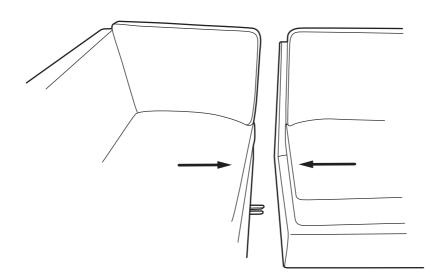


THE LOUNGE CO

Assembly Instructions

MODULAR LINKING UNITS

Please follow the instructions carefully \cdot We recommend two people manoeuvre a sofa



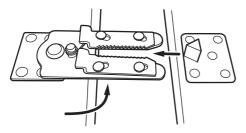
CONNECTING

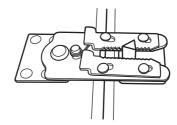
The main bracket swivels for transit, so rotate the bracket out. Position the units so the lug on the small bracket lines up with the jaws of the large bracket. Push the units together firmly, ensuring the lug engages with the jaws

DISCONNECTING

Simply lift up the unit with the small lug bracket, this will pull the lug up through the jaws and uncouple the units. For transporting, fold the large bracket back under the unit

VIEW FROM THE UNDERSIDE





BD061 - 04/16



