

AutoXcarCare

Auto club membership

How to Request a Repair

- - > Take photos as per Photo Guidelines
- Step 2. > Log onto the app & follow the prompts, this can be found on IOS and Android as AutoXCarCare, OR
 - > Visit our website at www.autoxcarcare.com.au and use Your membership login
 - > Send photos to repairs@autoxcarcare.com.au Repair Requests submitted via email must have; name, membership number and a description of the damage and the location of the damage
- Step 3. > One of our Customer Service Representatives will be in contact with You to discuss the outcome of Your Repair Request

PHOTO GUIDELINES

One of the many benefits of Your AutoXCarCare Membership Program is the ability to submit multiple Repair Requests throughout the term of Your Membership Program.

Please follow the photo guidelines to reduce delays in assessing Your Repair Request. We are reliant on the quality of the photos You provide to be able to make an informed decision on whether we are able to repair the damage or not.



Take an up front and close photo, about 30cm away from the damage, making sure You capture all the damage.



Now let's see the complete panel that has the damage, about 1 meter away and directly in front of it



Just so we are sure there is no additional damage, we need an angled photo of the damage about 1 meter away.



Now take a photo that includes the surrounding panels - we need to see the full side

Photo tips to reduce the risk of photos being rejected:



casting shado on the vehicle



the area to be



Daylight is the best lighting when taking photos



To ensure photo are not blurry, allow the camera to focus before taking the phot

Repair Guide Overview



KEY EXCLUSIONS


- Structural damage
- · Horizontal panels such as bonnets roofs or boot lids (other than stone chips)
- Non-painted textured plastic surfaces

Bumper Bar Scrapes \$50 \$350 - \$1000 \$50 \$350 - \$1200 Deep Scratch \$50 \$250 - \$1000 Body Kit Repair \$50 \$200 - \$500 Alloy Wheel Repair

BUMPER BAR

Bumper Bar and Body Kit scuffs and scrapes

up to 50cm on all plastic bumper bars (excludes non-painted textured plastic)







Deep panel scratch or dent with paint damage

up to 6cm in length or diameter on all visible panels, excludes roof, bonnet and top of boot lid (horizontal panels)











Surface scratches and marks

covering up to four painted panels



Side mirror scrapes and scratches

covering one plastic painted mirror casing (no size limit)







Minor dents

up to 6cm in diameter on all flat panels











PAINTED ALLOYS

Alloy wheel scrapes*








AFTER

MACHINED ALLOYS

Alloy wheel scrapes*













AFTER

Repair options with AutoXCarCare



Mobile Repair

We come to You at a convenient time and location



iQurb

World's 1st Mobile Machined Alloy repairs



iQpod

Dealership Locations



Fixed Repair Sites

Repair centre offering members a discount on out of scope repairs













PROTECTING YOUR INVESTMENT



www.autoxcarcare.com.au