## SPECIFICATION SUBMITTAL SHEET



## SQUARE SHOWER DRAIN GRATES

Contractor:

Approval:\_\_\_\_\_

Contractor's PO#: \_\_\_\_\_

Representative:

## **Specifications**

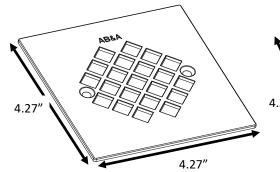
Job Name:

- Tile shower drain grates
- Screws are 2.64" on center
- Available in stamped snap-in, stamped w/screws or cast with screws
- Available in multiple finishes, see chart below

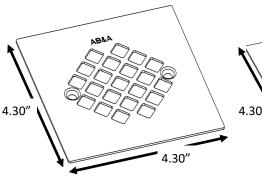
Job Location:\_\_\_\_\_

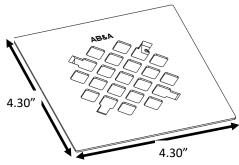
Engineer: \_\_\_\_\_

Approval:\_\_\_\_\_



Cast Screw down (screws included)





Stamped Screw Down (screws included)

Stamped Snap-in

$\checkmark$	IPS Part #	Description	AB&A Model	Units/Case
	63626	Square Stamped Grate w/Screws, CP	ABA44030	12
	63627	Square Stamped Grate w/Screws, SN	ABA44030SN	4
	63628	Square Stamped Grate w/Screws, VB	ABA44030VB	4
	63629	Square Stamped Grate w/Screws, ORB	ABA44030ORB	4
	63639	Square Stamped Snap-In Grate, CP	ABA44050	12
	63632	Square Stamped Snap-In Grate, SN	ABA44050SN	4
	63633	Square Stamped Snap-In Grate, VB	ABA44050VB	4
	63634	Square Stamped Snap-In Grate, ORB	ABA44050ORB	4
	63635	Square Cast Grate w/Screws, CP	ABA44040	4
	63636	Square Cast Grate w/Screws, SN	ABA44040SN	4
	63637	Square Cast Grate w/Screws, VB	ABA44040VB	4
	63638	Square Cast Grate w/Screws, ORB	ABA440400RB	4
	63648	Square Cast Grate w/ Screws CB	ABA44040CB	4
	63645	Square Cast Grate w/ Screws MB	ABA44040MB	4

